

School Performance Fact Sheet 2021-2022 Educational Program: EMT

Student's Name: _	
EMT Academy#	
•	

On-Time Completion Rates (Graduation Rates)

Emergency Medical Technician (EMT) Program (170 Hours)

Calendar Year	Number of Students Who	Students Available	On-Time	On-Time
	Began Program	for Graduation	Graduates	Completion Rate
2022	634	540	540	100%
2021	712	647	647	100%

~	_	
Students Initials	Date	
Diudents initials	Date	

Job Placement Rates (US DOL Occupational Classification Code 29-2041)

Calendar	Number of	Number of	Graduates	Graduates	Placement Rate %
Year	Students Who	Graduates	Available for	Employed in The	Employed in The
	Began Program		Employment	Field	Field
2022	634	540	436	370	85%
2021	712	647	486	329	68%

^{*} You may obtain from the institution a list of the employment positions determined to be in the field for which a student received education and training. To obtain this list, please ask an institutional representative where to view this list.

Students Initials Date	Date
------------------------	------

Gainfully Employed Categories (includes data for the two calendar years prior to reporting)

Part-Time vs. Full-Time

Calendar	Graduate Employed in The	Graduate Employed in The Field	Total Graduates
Year	Field 20-29 Hours Per Week	At Least 30 Hours Per Week	Employed in The Field
2022	57	313	370
2021	Data Not Available	Data Not Available	329

Single Position vs. Concurrent Aggregated Position

Calendar	Graduate Employed in The	Graduate Employed in The Field in	Total Graduates
Year	Field in A Single Position	Concurrent Aggregated Positions	Employed in The Field
2022	367	3	370
2021	327	0	329

Self Employed/Freelance Positions

Calendar	Graduate Employed who are Self- Employed or	Total Graduates Employed in The Field
Year	working Freelance	
2022	0	370
2021	0	329



^{*}Initial only after you have had sufficient time to read and understand the information. *

^{*}Initial only after you have had sufficient time to read and understand the information. *



Institutional Employment

Calendar	Graduates employed in the field who are employed by the	Total Graduates Employed
Year	institution. An employer owned by the institution, or an employer	in The Field
	who shares ownership in the institution	
2022	57	370
2021	75	329

Students Initials _	Date	
*Initial only after	you have had sufficient time to read and understand the information.	×

License Examination Passage Rates

Calendar	Number of	Number of	Number Who	Number Who	Passage
Year	Graduates in A	Students Taking	Passed First	Failed First	Rate %
	Calendar Year	Exam	Available Exam.	Available Exam	
2022	540	475	432	43	91%
2021	647	575	512	63	89%

Licensure examination passage data is not available from the state agency administering the examination. We are unable to collect data from 0 graduates.

Students Initials Date _	
--------------------------	--

Salary and wage information

Calendar Year	Graduates Available for Employment	Graduates Employed in The Field	>30,000	30,001– 35,000	35,001– 40,000	40,001– 45,000	45,001– 50,000	50,001– 55,000	55,001– 60,000	<60,001	Student not Reporting Salary
2022	436	370	9	0	14	38	65	9	4	12	218
2021	486	329	Data Not Available		329						

A list of sources used to substantiate salary disclosures is available from the school. To obtain this list, please ask an institutional representative where to view this list.

Diac	·CIICO	minute			Date				
*Ini	tial c	nlv afte	er vou hav	e had suffi	cient time t	o read and i	understand t	he information.	*

Cost of Educational Program

Students Initials

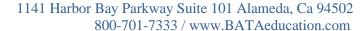
Total charges for the Emergency Medical Technician program for students completing on- time in 2022: \$2,560.00 Additional charges may be incurred if program is not completed on time.

Total charges for the Emergency Medical Te	echnician program for students completing on-time in 2021: \$2,550.00.
Additional charges may be incurred if progr	ram is not completed on time.
Students Initials	Date

^{*}Initial only after you have had sufficient time to read and understand the information. *



^{*}Initial only after you have had sufficient time to read and understand the information. *





Student Loan Information

Students at Bay Area Training Academy are not eligible for federal student loans. This institution does not meet the U.S Department of Education criteria that would allow its students to participate in federal student aid programs.

programs.		
Students Initials*Initial only after you have	Date had sufficient time to read and ur	
may have relating to comple		dary Education. Regardless of any information young salaries, or license exam passage rates, this factlaw.
institution may be directed	to the Bureau for Private Postse	that have not been satisfactorily answered by the econdary Education at: 1747 North Market Blvd. 3.370.7589 or 916.431.6959, F: 916.263.1897.
	d this School Performance Fact h a school official prior to signing	Sheet. The School Performance Fact Sheet wa g an enrollment agreement.
Student Name - Print		
Student Signature		Date
School Official Signature		Date



STUDENT'S RIGHT TO CANCEL

A student has a right to cancel the enrollment agreement and obtain a refund of charges paid through attendance at the first class session or seventh day after enrollment whichever is later. If the student has received federal student financial aid funds, the student is entitled to a refund of monies not paid from federal student financial aid program funds.

CANCELLATION REFUND POLICY

An applicant who provides written notice of cancellation within seven (7) days of executing the enrollment agreement is entitled to a refund of all monies paid, excluding the non-refundable registration fee.

Rejection: An applicant rejected by the school is entitled to a refund of all monies paid. Other Cancellations: An applicant requesting cancellation more than seven (7) days after executing the enrollment agreement and making an initial payment, but prior to the first day of class is entitled to a refund of all monies paid, less the \$550.00 non-refundable registration fee.

Withdrawal Procedure:

- 1. A student choosing to withdraw from the school after the commencement of classes is to provide a written notice to the Chief Academic Officer. The notice must include the expected last date of attendance and be signed and dated by the student.
- 2. If special circumstances arise, a student may request, in writing, a leave of absence, which should include the date the student anticipates the leave beginning and ending. The withdrawal date will be the date the student is scheduled to return to from the leave of absence but fails to do so.
- 3. A student will be determined to be withdrawn from the institution if the student misses three instructional days and all the days are unexcused.
- 4. All refunds must be submitted in writing within 45 days of the determination of the withdrawal date.





Definitions

- 1) "Number of Students Who Began the Program" means the number of students who began a program who were scheduled to complete the program within 100% of the published program length within the reporting calendar year and excludes all students who cancelled during the cancellation period.
- 2) "Students Available for Graduation" is the number of students who began the program minus the number of students who have died, been incarcerated, or been called to active military duty.
- 3) "Number of On-time Graduates" is the number of students who completed the program within 100% of the published program length within the reporting calendar year.
- 4) "On-time Completion Rate" is the number of on-time graduates divided by the number of students available for graduation.
- 5) "150% Graduates" is the number of students who completed the program within 150% of the program length (includes on-time graduates).
- 6) "150% Completion Rate" is the number of students who completed the program in the reported calendar year within 150% of the published program length, including on-time graduates, divided by the number of students available for graduation.
- 7) "Graduates Available for Employment" means the number of graduates minus the number of graduates unavailable for employment.
- 8) "Graduates Unavailable for Employment" means the graduates who, after graduation, die, become incarcerated, are called to active military duty, are international students that leave the United States or do not have a visa allowing employment in the United States, or are continuing their education in an accredited or bureau-approved postsecondary institution.
- 9) "Graduates employed in the Field" means graduates who beginning within six months after a student completes the applicable educational program are gainfully employed, whose employment has been reported, and for whom the institution has documented verification of employment. For occupations for which the state requires passing an examination, the six months period begins after the announcement of the examination results for the first examination available after a student completes an applicable educational program.
- 10) "Placement Rate Employed in the Field" is calculated by dividing the number of graduates gainfully employed in the field by the number of graduates available for employment.
- 11) "Number of Graduates Taking Exam" is the number of graduates who took the first available exam in the reported calendar year.
- 12) "First Available Exam Date" is the date for the first available exam after a student completed a program.
- 13) "Passage Rate" is calculated by dividing the number of graduates who passed the exam by the number of graduates who took the reported licensing exam.
- 14) "Number Who Passed First Available Exam" is the number of graduates who took and passed the first available licensing exam after completing the program.
- 15) "Salary" is as reported by graduate or graduate's employer.
- 16) "No Salary Information Reported" is the number of graduates for whom, after making reasonable attempts, the school was not able to obtain salary information.





School Performance Fact Sheet 2021-2022 Educational Program: CPR

Student's Name:	
EMT Academy#	

On-Time Completion Rates (Graduation Rates)

(Includes data for the two calendar years prior to reporting)

CPR Program (4 Hours)

Calendar Year	Number of Students Who Began Program	Students Available for Graduation	On-Time Graduates	On-Time Completion Rate
2022	244	244	244	100%
2021	435	435	435	100%

Students Initials _____ Date ____

Job Placement Rates (US DOL Occupational Classification Code 29-2041)

(Includes data for the two calendar years prior to reporting)

Calendar	Number of	Number of	Graduates	Graduates	Placement Rate %
Year	Students Who	Graduates	Available for	Employed in	Employed in The
	Began Program		Employment	The Field	Field
2022	244	244	0	0	0%
2021	435	435	0	0	0%

^{*} You may obtain from the institution a list of the employment positions determined to be in the field for which a student received education and training. To obtain this list, please ask an institutional representative where to view this list.

Students Initials _____ Date ____

Gainfully Employed Categories

(Includes data for the two calendar years prior to reporting)

Part-Time vs. Full-Time

Calendar Year	Graduate Employed in The Field 20-29 Hours Per Week	Graduate Employed in The Field At Least 30 Hours Per Week	Total Graduates Employed in The Field
2022	0	0	0
2021	0	0	0

Single Position vs. Concurrent Aggregated Position

Calendar Year	Graduate Employed in The Field in A Single Position	Graduate Employed in The Field in Concurrent Aggregated Positions	Total Graduates Employed in The Field
2022	0	0	0
2021	0	0	0

Self Employed/Freelance Positions

bely Employed Treetance Tostitons							
Calendar Year	Graduate Employed who are Self-	Total Graduates Employed in The Field					
	Employed or working Freelance						
2022	0	0					
2021	0	0					



^{*}Initial only after you have had sufficient time to read and understand the information. *

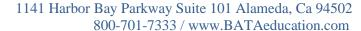
^{*}Initial only after you have had sufficient time to read and understand the information. *



the institution. A				loyed in the field who are employed by in employer owned by the institution, or tho shares ownership in the institution					Total Graduates Employe in The Field		
20)22		<u> </u>		0	•			0		
)21				0				0	İ	
Students 1	Initials	ou have ha		Date							
*Initial or	nly after yo	ou have ha	d sufficient	t time to r	ead and ur	iderstand t	the informa	ation. *			
*Not a sta	ite licensii	tion Pass	requiring e	examinatio							
Students I	lnitials	ou have ha	d sufficient	Date	and and ur		ha informa	otion *			
Salary a	nd wage	informat the two ca	ion						Г		
Calendar Year	Graduates Available for Employment	Graduates Employed in The Field	>30,000	30,001– 35,000	35,001– 40,000	40,001– 45,000	45,001– 50,000	50,001– 55,000	55,001– 60,000	Student not Reporting Salary	
2022	0	0	0	0	0	0	0	0	0	0	
2021	0	0	0	0	0	0	0	0	0	0	
		l to substan tative where			es is availa	ble from th	e school. T	o obtain th	his list, ple	ease ask an	
	_										
*Initial or	nly after yo	ou have ha	d sufficien	t time to r	ead and ur	derstand t	he informa	ation. *			
Total char	ges for the	nal Progr e Emergend ional charg	cy Medical						ime in and	1 2022 and	
Students Initials Date *Initial only after you have had sufficient time to read and understand the information. *											
Student	Loan Inf	ormation	l								
	Departmen	a Training t of Educa	•		_						

Students Initials _____ Date _____*
Initial only after you have had sufficient time to read and understand the information. *







This fact sheet is filed with the Bureau for Private Postsecondary Education. Regardless of any information you may have relating to completion rates, placement rates, starting salaries, or license exam passage rates, this fact sheet contains the information as calculated pursuant to state law.

Any questions a student may have regarding this fact sheet that have not been satisfactorily answered by the institution may be directed to the Bureau for Private Postsecondary Education at: 1747 North Market Blvd., Suite 225, Sacramento, CA 95834, www.bppe.ca.gov, P: 888.370.7589 or 916.431.6959, F: 916.263.1897.

I have read and understand this School Performance Fact Sheet. The School Performance Fact Sheet was reviewed and discussed with a school official prior to signing an enrollment agreement.

Student Name - Print

Student Signature

Date

Date



STUDENT'S RIGHT TO CANCEL

A student has a right to cancel the enrollment agreement and obtain a refund of charges paid through attendance at the first class session or seventh day after enrollment whichever is later. If the student has received federal student financial aid funds, the student is entitled to a refund of monies not paid from federal student financial aid program funds.

CANCELLATION REFUND POLICY

An applicant who provides written notice of cancellation within seven (7) days of executing the enrollment agreement is entitled to a refund of all monies paid, excluding the non-refundable registration fee.

Rejection: An applicant rejected by the school is entitled to a refund of all monies paid. Other Cancellations: An applicant requesting cancellation more than seven (7) days after executing the enrollment agreement and making an initial payment, but prior to the first day of class is entitled to a refund of all monies paid, less the \$80.00 non-refundable registration fee.

Withdrawal Procedure:

- 1. A student choosing to withdraw from the school after the commencement of classes is to provide a written notice to the Chief Academic Officer. The notice must include the expected last date of attendance and be signed and dated by the student.
- 2. If special circumstances arise, a student may request, in writing, a leave of absence, which should include the date the student anticipates the leave beginning and ending. The withdrawal date will be the date the student is scheduled to return to from the leave of absence but fails to do so.
- 3. A student will be determined to be withdrawn from the institution if the student misses three instructional days and all the days are unexcused.
- 4. All refunds must be submitted in writing within 45 days of the determination of the withdrawal date.





Definitions

- 1) "Number of Students Who Began the Program" means the number of students who began a program who were scheduled to complete the program within 100% of the published program length within the reporting calendar year and excludes all students who cancelled during the cancellation period.
- 2) "Students Available for Graduation" is the number of students who began the program minus the number of students who have died, been incarcerated, or been called to active military duty.
- 3) "Number of On-time Graduates" is the number of students who completed the program within 100% of the published program length within the reporting calendar year.
- 4) "On-time Completion Rate" is the number of on-time graduates divided by the number of students available for graduation.
- 5) "150% Graduates" is the number of students who completed the program within 150% of the program length (includes on-time graduates).
- 6) "150% Completion Rate" is the number of students who completed the program in the reported calendar year within 150% of the published program length, including on-time graduates, divided by the number of students available for graduation.
- 7) "Graduates Available for Employment" means the number of graduates minus the number of graduates unavailable for employment.
- 8) "Graduates Unavailable for Employment" means the graduates who, after graduation, die, become incarcerated, are called to active military duty, are international students that leave the United States or do not have a visa allowing employment in the United States, or are continuing their education in an accredited or bureau-approved postsecondary institution.
- 9) "Graduates employed in the Field" means graduates who beginning within six months after a student completes the applicable educational program are gainfully employed, whose employment has been reported, and for whom the institution has documented verification of employment. For occupations for which the state requires passing an examination, the six months period begins after the announcement of the examination results for the first examination available after a student completes an applicable educational program.
- 10) "Placement Rate Employed in the Field" is calculated by dividing the number of graduates gainfully employed in the field by the number of graduates available for employment.
- 11) "Number of Graduates Taking Exam" is the number of graduates who took the first available exam in the reported calendar year.
- 12) "First Available Exam Date" is the date for the first available exam after a student completed a program.
- 13) "Passage Rate" is calculated by dividing the number of graduates who passed the exam by the number of graduates who took the reported licensing exam.
- 14) "Number Who Passed First Available Exam" is the number of graduates who took and passed the first available licensing exam after completing the program.
- "Salary" is as reported by graduate or graduate's employer.
- 16) "No Salary Information Reported" is the number of graduates for whom, after making reasonable attempts, the school was not able to obtain salary information.





School Performance Fact Sheet 2021-2022 Educational Program: CPR Renewal

Student's Name:	
EMT Academy#	

On-Time Completion Rates (Graduation Rates)

(Includes data for the two calendar years prior to reporting)

CPR Renewal Program (4 Hours)

Calendar Year	Number of Students Who Began Program	Students Available for Graduation	On-Time Graduates	On-Time Completion Rate
2022	0	0	0	100%
2021	0	0	0	100%

Students Initials _____ Date ____

Job Placement Rates (US DOL Occupational Classification Code 29-2041)

(Includes data for the two calendar years prior to reporting)

Calendar Year	Number of Students Who Began Program	Number of Graduates	Graduates Available for Employment	Graduates Employed in The Field	Placement Rate % Employed in The Field
2022	0	0	0	0	0%
2021	0	0	0	0	0%

^{*} You may obtain from the institution a list of the employment positions determined to be in the field for which a student received education and training. To obtain this list, please ask an institutional representative where to view this list.

Students Initials _____ Date ____

Gainfully Employed Categories

(Includes data for the two calendar years prior to reporting)

Part-Time vs. Full-Time

Calendar Year	Graduate Employed in The Field 20-29 Hours Per Week	Graduate Employed in The Field At Least 30 Hours Per Week	Total Graduates Employed in The Field
2022	0	0	0
2021	0	0	0

Single Position vs. Concurrent Aggregated Position

Calendar Year	Graduate Employed in The Field in A Single Position	Graduate Employed in The Field in Concurrent Aggregated Positions	Total Graduates Employed in The Field
2022	0	0	0
2021	0	0	0

Self Employed/Freelance Positions

Seif Employed Treedince Tostitons								
Calendar Year	Graduate Employed who are Self-	Total Graduates Employed in The Field						
	Employed or working Freelance							
2022	0	0						
2021	0	0						



^{*}Initial only after you have had sufficient time to read and understand the information. *

^{*}Initial only after you have had sufficient time to read and understand the information. *




	ar Year	Graduates employed in the field who are employed by the institution. An employer owned by the institution, or an employer who shares ownership in the institution							Total Graduates Employed in The Field	
)22	0 0								
	21				0				0	
Students I *Initial or	nitials ily after yo	ou have ha	d sufficien	Date t time to re	ead and un	derstand t	he informa	tion. *		
			age Rates		on					
Students I *Initial or	nitials nly after yo	ou have ha	d sufficien	Date t time to re	ead and un	 derstand t	he informa	tion. *		
-	_	informat the two ca	ion alendar ye	ars prior	to reporti	ng)				
Calendar Year	Graduates Available for Employment	Graduates Employed in The Field	>30,000	30,001– 35,000	35,001– 40,000	40,001– 45,000	45,001– 50,000	50,001– 55,000	55,001– 60,000	Student not Reporting Salary
2022	0	0	0	0	0	0	0	0	0	0
2021	0	0	0	0	0	0	0	0	0	0
institutiona Students I	<i>ll represent</i> nitials	ative where	to view thi	s <i>list</i> . Date			e school. To		nis list, ple	ase ask an
Cost of I	Education	nal Progr	am							
							dents com		n- time in	2022 and
Students I *Initial or	nitials	ou have ha	d sufficien	Datet time to re	ead and un	 derstand t	he informa	tion. *		
Student	Loan Inf	ormation	l							
					11 6 6		lant lagna '			

Students at Bay Area Training Academy are not eligible for federal student loans. This institution does not meet the U.S Department of Education criteria that would allow its students to participate in federal student aid programs.

Students Init	1als		L	oate					
*Initial only	after you	u have had	sufficient	time to 1	read and	understand	the inform	nation. *	k







This fact sheet is filed with the Bureau for Private Postsecondary Education. Regardless of any information you may have relating to completion rates, placement rates, starting salaries, or license exam passage rates, this fact sheet contains the information as calculated pursuant to state law.

Any questions a student may have regarding this fact sheet that have not been satisfactorily answered by the institution may be directed to the Bureau for Private Postsecondary Education at: 1747 North Market Blvd., Suite 225, Sacramento, CA 95834, www.bppe.ca.gov, P: 888.370.7589 or 916.431.6959, F: 916.263.1897.

I have read and understand this School Performance Fact Sheet. The School Performance Fact Sheet we reviewed and discussed with a school official prior to signing an enrollment agreement.				
Student Name - Print				
Student Signature	Date			
School Official Signature	 Date			



STUDENT'S RIGHT TO CANCEL

A student has a right to cancel the enrollment agreement and obtain a refund of charges paid through attendance at the first class session or seventh day after enrollment whichever is later. If the student has received federal student financial aid funds, the student is entitled to a refund of monies not paid from federal student financial aid program funds.

CANCELLATION REFUND POLICY

An applicant who provides written notice of cancellation within seven (7) days of executing the enrollment agreement is entitled to a refund of all monies paid, excluding the non-refundable registration fee.

Rejection: An applicant rejected by the school is entitled to a refund of all monies paid. Other Cancellations: An applicant requesting cancellation more than seven (7) days after executing the enrollment agreement and making an initial payment, but prior to the first day of class is entitled to a refund of all monies paid, less the \$80.00 non-refundable registration fee.

Withdrawal Procedure:

- 1. A student choosing to withdraw from the school after the commencement of classes is to provide a written notice to the Chief Academic Officer. The notice must include the expected last date of attendance and be signed and dated by the student.
- 2. If special circumstances arise, a student may request, in writing, a leave of absence, which should include the date the student anticipates the leave beginning and ending. The withdrawal date will be the date the student is scheduled to return to from the leave of absence but fails to do so.
- 3. A student will be determined to be withdrawn from the institution if the student misses three instructional days and all the days are unexcused.
- 4. All refunds must be submitted in writing within 45 days of the determination of the withdrawal date.



Definitions

- 1) "Number of Students Who Began the Program" means the number of students who began a program who were scheduled to complete the program within 100% of the published program length within the reporting calendar year and excludes all students who cancelled during the cancellation period.
- 2) "Students Available for Graduation" is the number of students who began the program minus the number of students who have died, been incarcerated, or been called to active military duty.
- 3) "Number of On-time Graduates" is the number of students who completed the program within 100% of the published program length within the reporting calendar year.
- 4) "On-time Completion Rate" is the number of on-time graduates divided by the number of students available for graduation.
- 5) "150% Graduates" is the number of students who completed the program within 150% of the program length (includes on-time graduates).
- 6) "150% Completion Rate" is the number of students who completed the program in the reported calendar year within 150% of the published program length, including on-time graduates, divided by the number of students available for graduation.
- 7) "Graduates Available for Employment" means the number of graduates minus the number of graduates unavailable for employment.
- 8) "Graduates Unavailable for Employment" means the graduates who, after graduation, die, become incarcerated, are called to active military duty, are international students that leave the United States or do not have a visa allowing employment in the United States, or are continuing their education in an accredited or bureau-approved postsecondary institution.
- 9) "Graduates employed in the Field" means graduates who beginning within six months after a student completes the applicable educational program are gainfully employed, whose employment has been reported, and for whom the institution has documented verification of employment. For occupations for which the state requires passing an examination, the six months period begins after the announcement of the examination results for the first examination available after a student completes an applicable educational program.
- 10) "Placement Rate Employed in the Field" is calculated by dividing the number of graduates gainfully employed in the field by the number of graduates available for employment.
- 11) "Number of Graduates Taking Exam" is the number of graduates who took the first available exam in the reported calendar year.
- 12) "First Available Exam Date" is the date for the first available exam after a student completed a program.
- 13) "Passage Rate" is calculated by dividing the number of graduates who passed the exam by the number of graduates who took the reported licensing exam.
- 14) "Number Who Passed First Available Exam" is the number of graduates who took and passed the first available licensing exam after completing the program.
- "Salary" is as reported by graduate or graduate's employer.
- 16) "No Salary Information Reported" is the number of graduates for whom, after making reasonable attempts, the school was not able to obtain salary information.

