

SCHOOL PERFORMANCE FACT SHEET CALENDAR YEARS 2021 & 2022

Medical Assistant – 760 Clock Hours

On-Time Completion Rates (Graduation Rates)

Includes data for the two calendar years prior to reporting.

Calendar Year	Number of Students Who Began the Program	Students Available for Graduation	Number of On- Time Graduates	On-Time Completion Rate	
2021	46	46	42	91%	
2022	30	30	28	93%	

Student's Initials	: Date:	

Initial only after you have had sufficient time to read and understand the information.

Job Placement Rates (includes data for the two calendar years prior to reporting)

Calendar Year	Number of Students Who Began Program	Number of Graduates	Graduates Available for Employment	Graduates Employed in the Field	Placement Rate % Employed in the Field
2021	46	42	40	30	75%
2022	30	28	26	23	88%

You may obtain from the institution a list of the employment positions determined to be in the field for which a student received education and training. This information can be found at atacollege.edu/info or directly from Career Services.

Student's Initia	s:Date:	
Initial only after	you have had su	ifficient time to read and understand the information.



Gainfully Employed Categories (includes data for the two calendar years prior to reporting)

Part-Time vs. Full-Time Employment

Calendar Year	Graduate Employed in the Field 20-29 Hours Per Week	Graduates Employed in the Field at Least 30 Hours Per Week	Total Graduates Employed in the Field	
2021	1	22	30	
2022	1	22	23	

Single Position vs. Concurrent Aggregated Position

Calendar Year	Graduates Employed in the Field in a Single Position	Graduates Employed in the Field in Concurrent Aggregated Positions	Total Graduates Employed in the Field	
2021	30	0	30	
2022	23	0	23	

Self-Employed / Freelance Positions


Calendar Year	Graduates Employed who are Self- Employed or Working Freelance	Total Graduates Employed in the Field
2021	0	30
2022	0	23

Institutional Employment

Calendar Year	Graduates Employed in the Field who are Employed by the Institution, an Employer Owned by the Institution, or an Employer who Shares Ownership with the Institution.	Total Graduates Employed in the Field
2021	0	30
2022	0	23

Student's initia	ais:	Date: _			
				-	

Initial only after you have had sufficient time to read and understand the information.





<u>License Examination Passage Rates (includes data for the two calendar years prior to reporting)</u>

This program does not require state Licensure

Calendar Year	Number of Graduates in Calendar Year	Number of Graduates Taking Exam	Number Who Passed First Available Exam	Number Who Failed First Available Exam	Passage Rate
2021	42	N/A	N/A	N/A	N/A
2022	28	N/A	N/A	N/A	N/A

Licensure examination passage data is not available from the state agency administering the examination. We are unable to collect data from 80 graduates.

Student's Initials	:Date:	
Initial only after y	ou have had sufficient ti	me to read and understand the information.

Salary and Wage Information (includes data for the two calendar years prior to reporting) Annual salary and wages reported for graduates employed in the field.

Calendar Year	Graduates Available for Employment		- -	\$30,001 - \$35,000	\$35,001 - \$40,000	\$40,001 - \$45,000	\$60,001 - \$65,000	No Salary Information Reported
2021	40	30	4	10	6	0	0	10
2022	26	23	0	7	10	3	1	2

2022	26	23	0	7	10	3	1	2
A list of sources used to substantiate salary disclosures is available from the school. Students may request to view this information from the Career Services department.								
Student's Initials:Date:Date: Initial only after you have had sufficient time to read and understand the information.								
Cost of Educational Program								
•	for the program					00		
Total charges	for the program	n for students	completing of	on time in 20	022: \$14,625.0	00		

Student's Initials:	Date:	
Initial only after yo	ou have had sufficient tim	ne to read and understand the information.

Total charges may be higher for students that do not complete on time.





Federal Student Loan Debt

	Most recent three	The percentage of enrolled students in	The percentage of	The average amount of federal student loan		
Calendar	year cohort default rate, as reported by	2021/22 receiving	graduates in 2021/22 who took	debt of 2021/22		
Year(s)	the United State	federal student	out federal student	graduates who took out		
. ,	Department of	loans to pay for this	loans to pay for this	federal student loans at		
	Education. ¹	program.	program.	this institution.		
	Education.					
2021		35%	42%	\$3,538		
2022	0%	74%	75%	\$4,423 Default Rate (CDR). It shows		
the percentag	e of this school's students ears of when the first pay	s who were more than 270	days (9 months) behind of	on their federal student loans d by the U.S. Department of		
		ent time to read and unders	stand the information.			
relating to co	This fact sheet is filed with the Bureau for Private Postsecondary Education. Regardless of any information you may have relating to completion rates, placement rates, starting salaries, or license exam passage rates, this fact sheet contains the information as calculated pursuant to state law.					
may be direc	Any questions a student may have regarding this fact sheet that have not been satisfactorily answered by the institution may be directed to the Bureau for Private Postsecondary Education at 1747 N. Market Blvd, Suite 225, Sacramento, CA 95834, www.bppe.ca.gov, toll-free telephone number (888) 370-7589 or by fax (916) 263-1897.					
Student Nan	Student Name - Print					
Student Sigr	nature		Date			
School Offic	ial		Date			



Definitions

- "Number of Students Who Began the Program" means the number of students who began a program who were scheduled to complete the program within 100% of the published program length within the reporting calendar year and excludes all students who canceled during the cancellation period.
- "Students Available for Graduation" is the number of students who began the program minus the number of students who have died, been incarcerated, or been called to active military duty.
- "Number of On-time Graduates" is the number of students who completed the program within 100% of the published program length within the reporting calendar year.
- "On-time Completion Rate" is the number of on-time graduates divided by the number of students available for graduation.
- "150% Graduates" is the number of students who completed the program within 150% of the program length (includes on-time graduates).
- "150% Completion Rate" is the number of students who completed the program in the reported calendar year within 150% of the published program length, including on-time graduates, divided by the number of students available for graduation.
- "Graduates Available for Employment" means the number of graduates minus the number of graduates unavailable for employment.
- "Graduates Unavailable for Employment" means the graduates who, after graduation, die, become incarcerated, are
 called to active military duty, are international students who leave the United States or do not have a visa allowing
 employment in the United States, or are continuing their education in an accredited or bureau-approved postsecondary
 institution.
- "Graduates Employed in the Field" means graduates who beginning within six months after a student completes the applicable educational program are gainfully employed, whose employment has been reported, and for whom the institution has documented verification of employment. For occupations for which the state requires passing an examination, the six-month period begins after the announcement of the examination results for the first examination available after a student completes an applicable educational program.
- "Placement Rate Employed in the Field" is calculated by dividing the number of graduates gainfully employed in the field by the number of graduates available for employment.
- "Number of Graduates Taking Exam" is the number of graduates who took the first available exam in the reported calendar year.
- "First Available Exam Date" is the date for the first available exam after a student completes a program.
- "Passage Rate" is calculated by dividing the number of graduates who passed the exam by the number of graduates who took the reported licensing exam.
- "Number Who Passed First Available Exam" is the number of graduates who took and passed the first available licensing exam after completing the program.
- "Salary" is as reported by the graduate or graduate's employer.
- "No Salary Information Reported" is the number of graduates for whom, after making reasonable attempts, the school was not able to obtain salary information.



STUDENT'S RIGHT TO CANCEL

- 1. You have the right to cancel your agreement for a program of instruction, without any penalty or obligations, through attendance at the first class session or the seventh calendar day after enrollment, whichever is later. After the end of the cancellation period, you also have the right to stop school at any time; and you have the right to receive a pro rata refund if you have completed 60 percent or less of the scheduled hours or days in the current payment period in your program through the last day of attendance.
- Cancellation of this agreement can occur up to:

 Date
- 3. Cancellation may occur when the student provides a written notice of cancellation at the following address: 1810 Gillespie Way, Suite 104, El Cajon, 92020. This can be done by mail or by hand delivery.
- 4. The written notice of cancellation, if sent by mail, is effective when deposited in the mail and properly addressed with proper postage.
- 5. The written notice of cancellation need not take any particular form, and however expressed, it is effective if it shows that the student no longer wishes to be bound by the Enrollment Agreement.
- 6. If the Enrollment Agreement is canceled the school will refund the student any money he/she paid, less a registration or administration fee not to exceed \$100.00. If a student withdraws after the cancellation period, a deduction for equipment not returned in good condition would apply.



SCHOOL PERFORMANCE FACT SHEET CALENDAR YEARS 2021 & 2022

Criminal Justice & Public Safety – 720 Clock Hours

On-Time Completion Rates (Graduation Rates)

Includes data for the two calendar years prior to reporting.

Calendar Year	Number of Students Who Began the Program	Students Available for Graduation	Number of On- Time Graduates	On-Time Completion Rate
2021	12	12	11	91%
2022	2	2	2	100%

Student's Initials:	:Date:	
Initial only after y	ou have had sufficient	time to read and understand the information.

Job Placement Rates (includes data for the two calendar years prior to reporting)

Calendar Year	Number of Students Who Began Program	Number of Graduates	Graduates Available for Employment	Graduates Employed in the Field	Placement Rate % Employed in the Field
2021	12	11	8	5	62%
2022	2	2	2	1	50%

You may obtain from the institution a list of the employment positions determined to be in the field for which a student received education and training. This information can be found at atacollege.edu/info or directly from Career Services.

Student's Initials:	Date:	
Initial only after you	have had sufficie	nt time to read and understand the information.



Gainfully Employed Categories (includes data for the two calendar years prior to reporting)

Part-Time vs. Full-Time Employment

Calendar Year	Graduate Employed in the Field 20-29 Hours Per Week	Graduates Employed in the Field at Least 30 Hours Per Week	Total Graduates Employed in the Field
2021	0	3	5
2022	1	0	1

Single Position vs. Concurrent Aggregated Position

Calendar Year	Graduates Employed in the Field in a Single Position	Graduates Employed in the Field in Concurrent Aggregated Positions	Total Graduates Employed in the Field
2021	5	0	5
2022	1	0	1

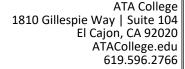
Self-Employed / Freelance Positions

Calendar Year	Graduates Employed who are Self- Employed or Working Freelance	Total Graduates Employed in the Field
2021	0	5
2022	0	1

Institutional Employment

Calendar Year	Graduates Employed in the Field who are Employed by the Institution, an Employer Owned by the Institution, or an Employer who Shares Ownership with the Institution.	Total Graduates Employed in the Field
2021	0	5
2022	0	1

Student's Initials:	Date:	
Initial only after y	ou have had suf	ficient time to read and understand the information.





License Examination Passage Rates (includes data for the two calendar years prior to reporting)

This program does not require state Licensure

Calendar Year	Number of Graduates in Calendar Year	Number of Graduates Taking Exam	Number Who Passed First Available Exam	Number Who Failed First Available Exam	Passage Rate
2021	11	N/A	N/A	N/A	N/A
2022	1	N/A	N/A	N/A	N/A

Licensure examination passage data is not available from the state agency administering the examination. We are unable to collect data from 12 graduates.

Student's Initials:		
Initial only after you have ha	ad sufficient time to read and understand the information	

Salary and Wage Information (includes data for the two calendar years prior to reporting) Annual salary and wages reported for graduates employed in the field.

Calendar Year	Graduates Available for Employment		- -	\$25,001 - \$30,000	\$30,001 - \$35,000	\$35,001 - \$40,000	\$45,001 - \$50,000	No Salary Information Reported
2021	8	5	0	0	0	0	1	4
2022	2	1	1	0	0	0	0	0

2022				U	O	0	J	U
	list of sources used to substantiate salary disclosures is available from the school. Students may request to view this formation from the Career Services department.							
Student's I		Date:	44:	<u> </u>				
Initial only	after you have	nad sufficien	t time to read	and unders	stand the info	rmation.		

Cost of Educational Program

Total charges for the program for students completing on time in 2021: \$14,597.00 Total charges may be higher for students that do not complete on time.

Total charges for the program for students completing on time in 2022: \$14,625.00 Total charges may be higher for students that do not complete on time.

Student's Initials:	Date:	
Initial only after yo	ou have had suff	icient time to read and understand the information





Federal Student Loan Debt

Calendar Year(s)	Most recent three- year cohort default rate, as reported by the United State Department of Education. ¹	The percentage of enrolled students in 2021/22 receiving federal student loans to pay for this program.	The percentage of graduates in 2021/22 who took out federal student loans to pay for this program.	The average amount of federal student loan debt of 2021/22 graduates who took out federal student loans at this institution.			
2021		20%	60%	\$3,538			
2022	0%	50%	50%	\$4,423 Default Rate (CDR). It shows			
within three your Education. Student's Initial only at	the percentage of this school's students who were more than 270 days (9 months) behind on their federal student loans within three years of when the first payment was due. This is the most recent CDR reported by the U.S. Department of Education. Student's Initials:						
relating to co		rates, starting salaries, or li	•	ny information you may have s, this fact sheet contains the			
may be direc	Any questions a student may have regarding this fact sheet that have not been satisfactorily answered by the institution may be directed to the Bureau for Private Postsecondary Education at 1747 N. Market Blvd, Suite 225, Sacramento, CA 95834, www.bppe.ca.gov, toll-free telephone number (888) 370-7589 or by fax (916) 263-1897.						
Student Name - Print							
Student Sigr	Student Signature Date						
School Office	ial		Date				



Definitions

- "Number of Students Who Began the Program" means the number of students who began a program who were scheduled to complete the program within 100% of the published program length within the reporting calendar year and excludes all students who canceled during the cancellation period.
- "Students Available for Graduation" is the number of students who began the program minus the number of students who have died, been incarcerated, or been called to active military duty.
- "Number of On-time Graduates" is the number of students who completed the program within 100% of the published program length within the reporting calendar year.
- "On-time Completion Rate" is the number of on-time graduates divided by the number of students available for graduation.
- "150% Graduates" is the number of students who completed the program within 150% of the program length (includes on-time graduates).
- "150% Completion Rate" is the number of students who completed the program in the reported calendar year within 150% of the published program length, including on-time graduates, divided by the number of students available for graduation.
- "Graduates Available for Employment" means the number of graduates minus the number of graduates unavailable for employment.
- "Graduates Unavailable for Employment" means the graduates who, after graduation, die, become incarcerated, are
 called to active military duty, are international students who leave the United States or do not have a visa allowing
 employment in the United States, or are continuing their education in an accredited or bureau-approved postsecondary
 institution.
- "Graduates Employed in the Field" means graduates who beginning within six months after a student completes the applicable educational program are gainfully employed, whose employment has been reported, and for whom the institution has documented verification of employment. For occupations for which the state requires passing an examination, the six-month period begins after the announcement of the examination results for the first examination available after a student completes an applicable educational program.
- "Placement Rate Employed in the Field" is calculated by dividing the number of graduates gainfully employed in the field by the number of graduates available for employment.
- "Number of Graduates Taking Exam" is the number of graduates who took the first available exam in the reported calendar year.
- "First Available Exam Date" is the date for the first available exam after a student completes a program.
- "Passage Rate" is calculated by dividing the number of graduates who passed the exam by the number of graduates who took the reported licensing exam.
- "Number Who Passed First Available Exam" is the number of graduates who took and passed the first available licensing exam after completing the program.
- "Salary" is as reported by the graduate or graduate's employer.
- "No Salary Information Reported" is the number of graduates for whom, after making reasonable attempts, the school was not able to obtain salary information.



STUDENT'S RIGHT TO CANCEL

- 1. You have the right to cancel your agreement for a program of instruction, without any penalty or obligations, through attendance at the first class session or the seventh calendar day after enrollment, whichever is later. After the end of the cancellation period, you also have the right to stop school at any time; and you have the right to receive a pro-rata refund if you have completed 60 percent or less of the scheduled hours or days in the current payment period in your program through the last day of attendance.
- Cancellation of this agreement can occur up to:

 Date
- 3. Cancellation may occur when the student provides a written notice of cancellation at the following address: 1810 Gillespie Way, Suite 104, El Cajon, 92020. This can be done by mail or by hand delivery.
- 4. The written notice of cancellation, if sent by mail, is effective when deposited in the mail and properly addressed with proper postage.
- 5. The written notice of cancellation need not take any particular form, and however expressed, it is effective if it shows that the student no longer wishes to be bound by the Enrollment Agreement.
- 6. If the Enrollment Agreement is canceled the school will refund the student any money he/she paid, less a registration or administration fee not to exceed \$100.00. If a student withdraws after the cancellation period, a deduction for equipment not returned in good condition would apply.



SCHOOL PERFORMANCE FACT SHEET CALENDAR YEARS 2021 & 2022

HVAC Technician II 900 Clock Hours

On-Time Completion Rates (Graduation Rates)

Includes data for the two calendar years prior to reporting.

Calendar Year	Number of Students Who Began the Program	Students Available for Graduation	Number of On- Time Graduates	On-Time Completion Rate
2021	N/A	N/A	N/A	N/A
2022	N/A	N/A	N/A	N/A

This program is new. Therefore, the number of students who graduate, the number of students who are placed, or the starting salary you can earn after finishing the educational program are unknown at this time. Information regarding general salary and placement statistics may be available from government sources or from the institution but is not equivalent to actual performance data. This program began on 08/23/2021. As of 07/08/2024, two full years of data for this program will be available.

Student's Initials:	Date:			
Initial only after you	ı have had sufficient	time to read and	understand th	e information.

Job Placement Rates (includes data for the two calendar years prior to reporting)

Calendar Year	Number of Students Who Began Program	Number of Graduates	Graduates Available for Employment	Graduates Employed in the Field	Placement Rate % Employed in the Field
2021	N/A	N/A	N/A	N/A	N/A
2022	N/A	N/A	N/A	N/A	N/A

You may obtain from the institution a list of the employment positions determined to be in the field for which a student received education and training. This information can be found at atacollege.edu/info or directly from Career Services.

Student's Initials:	_Date:
Initial only after you have	had sufficient time to read and understand the information.



Gainfully Employed Categories (includes data for the two calendar years prior to reporting)

Part-Time vs. Full-Time Employment

Calendar Year	Graduate Employed in the Field 20-29 Hours Per Week	Graduates Employed in the Field at Least 30 Hours Per Week	Total Graduates Employed in the Field
2021	N/A	N/A	N/A
2022	N/A	N/A	N/A

Single Position vs. Concurrent Aggregated Position

Calendar Year	Graduates Employed in the Field in a Single Position	Graduates Employed in the Field in Concurrent Aggregated Positions	Total Graduates Employed in the Field
2021	N/A	N/A	N/A
2022	N/A	N/A	N/A

Self-Employed / Freelance Positions

Calendar Year	Graduates Employed who are Self- Employed or Working Freelance	Total Graduates Employed in the Field
2021	N/A	N/A
2022	N/A	N/A

Institutional Employment

Calendar Year	Graduates Employed in the Field who are Employed by the Institution, an Employer Owned by the Institution, or an Employer who Shares Ownership with the Institution.	Total Graduates Employed in the Field
2021	N/A	N/A
2022	N/A	N/A

Initial only after you have had sufficient time to read and understand the information.





Calen

License Examination Passage Rates (includes data for the two calendar years prior to reporting) This program does not require state Licensure

	11110 P	rogram doco not re	quire otate Election		
Calendar	Number of	Number of	Number Who	Number Who	Passage
Year	Graduates in Calendar Year	Graduates Taking Exam	Passed First Available Exam	Failed First Available Exam	Rate
2021	N/A	N/A	N/A	N/A	N/A

2022 Licensure examination passage data is not available from the state agency administering the examination. We are unable to collect data from 0 graduates.

Student's Initials:_	Date:	
Initial only after you	u have had sufficient tim	me to read and understand the information.

Salary and Wage Information (includes data for the two calendar years prior to reporting) Annual salary and wages reported for graduates employed in the field.

Calendar Year	Graduates Available for Employment	• •	- -	\$20,001 - \$25,000	\$25,001 - \$30,000	\$30,001 - \$35,000	\$40,001 - \$45,000	No Salary Information Reported
2021	N/A	N/A	N/A	N/A	N/A	N/A	N/A	N/A
2022	N/A	N/A	N/A	N/A	N/A	N/A	N/A	N/A

2021	N/A	N/A	N/A	N/A	N/A	N/A	N/A	N/
2022	N/A	N/A	N/A	N/A	N/A	N/A	N/A	N/
	rces used to sub- from the Career		•	is available	from the schoo	ol. Students ma	ay request to v	iew this
	Initials: after you have				stand the info	rmation.		
			Cost of E	<u>ducationa</u>	l Program			
•	for the program may be higher					00		
•	for the program					00		
	Initials:		t time to read	— 1 and under	stand the info	rmation		





Federal Student Loan Debt

Calendar Year(s)	Most recent three- year cohort default rate, as reported by the United State Department of Education. ¹	The percentage of enrolled students in 2021/22 receiving federal student loans to pay for this program.	The percentage of graduates in 2021/22 who took out federal student loans to pay for this program.	The average amount of federal student loan debt of 2021/22 graduates who took out federal student loans at this institution.
2021		N/A	N/A	\$3,538
2022	0%	N/A	N/A	\$4,423 Default Rate (CDR). It shows
within three y Education. Student's Ini	ears of when the first pay		most recent CDR reporter	on their federal student loans d by the U.S. Department of
relating to co information as Any question may be direct	mpletion rates, placement s calculated pursuant to st s a student may have req ted to the Bureau for Priv	rates, starting salaries, or li ate law. garding this fact sheet that	icense exam passage rates have not been satisfactoril on at 1747 N. Market Blvd,	ny information you may have s, this fact sheet contains the y answered by the institution Suite 225, Sacramento, CA
Student Nan	ne - Print			
Student Sigr	nature		Date	
School Offic	ial		Date	



Definitions

- "Number of Students Who Began the Program" means the number of students who began a program who were scheduled to complete the program within 100% of the published program length within the reporting calendar year and excludes all students who canceled during the cancellation period.
- "Students Available for Graduation" is the number of students who began the program minus the number of students who have died, been incarcerated, or been called to active military duty.
- "Number of On-time Graduates" is the number of students who completed the program within 100% of the published program length within the reporting calendar year.
- "On-time Completion Rate" is the number of on-time graduates divided by the number of students available for graduation.
- "150% Graduates" is the number of students who completed the program within 150% of the program length (includes on-time graduates).
- "150% Completion Rate" is the number of students who completed the program in the reported calendar year within 150% of the published program length, including on-time graduates, divided by the number of students available for graduation.
- "Graduates Available for Employment" means the number of graduates minus the number of graduates unavailable for employment.
- "Graduates Unavailable for Employment" means the graduates who, after graduation, die, become incarcerated, are
 called to active military duty, are international students who leave the United States or do not have a visa allowing
 employment in the United States, or are continuing their education in an accredited or bureau-approved postsecondary
 institution.
- "Graduates Employed in the Field" means graduates who beginning within six months after a student completes the applicable educational program are gainfully employed, whose employment has been reported, and for whom the institution has documented verification of employment. For occupations for which the state requires passing an examination, the six-month period begins after the announcement of the examination results for the first examination available after a student completes an applicable educational program.
- "Placement Rate Employed in the Field" is calculated by dividing the number of graduates gainfully employed in the field by the number of graduates available for employment.
- "Number of Graduates Taking Exam" is the number of graduates who took the first available exam in the reported calendar year.
- "First Available Exam Date" is the date for the first available exam after a student completes a program.
- "Passage Rate" is calculated by dividing the number of graduates who passed the exam by the number of graduates who took the reported licensing exam.
- "Number Who Passed First Available Exam" is the number of graduates who took and passed the first available licensing exam after completing the program.
- "Salary" is as reported by the graduate or graduate's employer.
- "No Salary Information Reported" is the number of graduates for whom, after making reasonable attempts, the school was not able to obtain salary information.



STUDENT'S RIGHT TO CANCEL

- 1. You have the right to cancel your agreement for a program of instruction, without any penalty or obligations, through attendance at the first class session or the seventh calendar day after enrollment, whichever is later. After the end of the cancellation period, you also have the right to stop school at any time; and you have the right to receive a pro-rata refund if you have completed 60 percent or less of the scheduled hours or days in the current payment period in your program through the last day of attendance.
- Cancellation of this agreement can occur up to: ______

 Date
- 3. Cancellation may occur when the student provides a written notice of cancellation at the following address: 1810 Gillespie Way, Suite 104, El Cajon, 92020. This can be done by mail or by hand delivery.
- 4. The written notice of cancellation, if sent by mail, is effective when deposited in the mail and properly addressed with proper postage.
- 5. The written notice of cancellation need not take any particular form, and however expressed, it is effective if it shows that the student no longer wishes to be bound by the Enrollment Agreement.
- 6. If the Enrollment Agreement is canceled the school will refund the student any money he/she paid, less a registration or administration fee not to exceed \$200.00. If a student withdraws after the cancellation period, a deduction for equipment not returned in good condition would apply.



SCHOOL PERFORMANCE FACT SHEET CALENDAR YEARS 2021 & 2022

Software Development & Programming – 720 Clock Hours

On-Time Completion Rates (Graduation Rates)

Includes data for the two calendar years prior to reporting.

Calendar Year	Number of Students Who Began the Program	Students Available for Graduation	Number of On- Time Graduates	On-Time Completion Rate
2021	10	10	7	70%
2022	3	3	3	100%

Student's Initials	:Date:	
Initial only after	you have had sufficient tim	e to read and understand the information.

Job Placement Rates (includes data for the two calendar years prior to reporting)

Calendar Year	Number of Students Who Began Program	Number of Graduates	Graduates Available for Employment	Graduates Employed in the Field	Placement Rate % Employed in the Field
2021	10	7	4	1	25%
2022	3	3	3	1	33%

You may obtain from the institution a list of the employment positions determined to be in the field for which a student received education and training. This information can be found at atacollege.edu/info or directly from Career Services.

Student's Initia	ls:Date:	
Initial only after	you have had su	ufficient time to read and understand the information.



Gainfully Employed Categories (includes data for the two calendar years prior to reporting)

Part-Time vs. Full-Time Employment

Calendar Year	Graduate Employed in the Field 20-29 Hours Per Week	Graduates Employed in the Field at Least 30 Hours Per Week	Total Graduates Employed in the Field	
2021	0	0	1	
2022	0	1	1	

Single Position vs. Concurrent Aggregated Position

Calendar Year	Graduates Employed in the Field in a Single Position	Graduates Employed in the Field in Concurrent Aggregated Positions	Total Graduates Employed in the Field	
2021	1	0	1	
2022	1	0	1	

Self-Employed / Freelance Positions

Calendar Year	Graduates Employed who are Self- Employed or Working Freelance	Total Graduates Employed in the Field
2021	0	1
2022	0	1

Institutional Employment

Calendar Year	Graduates Employed in the Field who are Employed by the Institution, an Employer Owned by the Institution, or an Employer who Shares Ownership with the Institution.	Total Graduates Employed in the Field
2021	0	1
2022	0	1

Student's In	ıtıals:l	Date:					
Initial only a	fter you h	nave had su	fficient time t	o read and	understand	the informa	ation.





<u>License Examination Passage Rates (includes data for the two calendar years prior to reporting)</u>

This program does not require state Licensure

- F - G							
Calendar Year	Number of Graduates in Calendar Year	Number of Graduates Taking Exam	Number Who Passed First Available Exam	Number Who Failed First Available Exam	Passage Rate		
2021	7	N/A	N/A	N/A	N/A		
2022	3	N/A	N/A	N/A	N/A		

2022 3 N/A N/A N/A N/A N/A N/A

Licensure examination passage data is not available from the state agency administering the examination. We are unable to collect data from 10 graduates.

Student's Initials: Date:

Salary and Wage Information (includes data for the two calendar years prior to reporting)
Annual salary and wages reported for graduates employed in the field.

Initial only after you have had sufficient time to read and understand the information.

				<u> </u>		•			
	Calendar Year	Graduates Available for Employment		- -	\$30,001 - \$35,000	\$35,001 - \$40,000	\$45,001 - \$50,000	\$90,001 - \$95,000	No Salary Information Reported
	2021	4	1	0	0	0	0	0	1
·	2022	2	1	0	1	0	0	0	1

A list of sources used to substantinformation from the Career Ser	•	vailable from the school. Stud	lents may request to view this
Student's Initials:D Initial only after you have had		d understand the informatio	n.
	Cost of Educ	ational Program	
otal charges for the program fo otal charges may be higher for	• •		
otal charges for the program fo otal charges may be higher for	, ,		
Student's Initials:D	ate:		

Initial only after you have had sufficient time to read and understand the information.





Federal Student Loan Debt

	Most recent three- The pe		The percentage of graduates in	The average amount of federal student loan				
Calendar	rate, as reported by	2021/22 receiving	2021/22 who took	debt of 2021/22				
Year(s)	the United State	federal student	out federal student	graduates who took out				
	Department of	loans to pay for this	loans to pay for this	federal student loans at				
	Education. ¹	program.	program.	this institution.				
		program.	program.					
2021		40%	60%	\$3,538				
2022	0%	56%	63%	\$4,423				
•	•			Default Rate (CDR). It shows				
				n their federal student loans				
•	ears of when the first pay	ment was due. This is the	most recent CDR reporte	d by the U.S. Department of				
Education.								
Student's In	itials:Date:							
Initial only a	fter you have had sufficie	ent time to read and unders	stand the information.					
This fact she	et is filed with the Bureau	for Private Postsecondary I	Education. Regardless of a	ny information you may have				
		•	· ·	s, this fact sheet contains the				
•	s calculated pursuant to st	•	μ	.,				
	'							
Any guestion	s a student may have red	garding this fact sheet that	have not been satisfactoril	y answered by the institution				
• •	•	,		Suite 225, Sacramento, CA				
•		hone number (888) 370-758						
•		,						
Student Nan	Student Name - Print							
Student Sigr	nature		Date					
School Offic	ial		Date					



Definitions

- "Number of Students Who Began the Program" means the number of students who began a program who were scheduled to complete the program within 100% of the published program length within the reporting calendar year and excludes all students who canceled during the cancellation period.
- "Students Available for Graduation" is the number of students who began the program minus the number of students who have died, been incarcerated, or been called to active military duty.
- "Number of On-time Graduates" is the number of students who completed the program within 100% of the published program length within the reporting calendar year.
- "On-time Completion Rate" is the number of on-time graduates divided by the number of students available for graduation.
- "150% Graduates" is the number of students who completed the program within 150% of the program length (includes on-time graduates).
- "150% Completion Rate" is the number of students who completed the program in the reported calendar year within 150% of the published program length, including on-time graduates, divided by the number of students available for graduation.
- "Graduates Available for Employment" means the number of graduates minus the number of graduates unavailable for employment.
- "Graduates Unavailable for Employment" means the graduates who, after graduation, die, become incarcerated, are
 called to active military duty, are international students who leave the United States or do not have a visa allowing
 employment in the United States, or are continuing their education in an accredited or bureau-approved postsecondary
 institution.
- "Graduates Employed in the Field" means graduates who beginning within six months after a student completes the applicable educational program are gainfully employed, whose employment has been reported, and for whom the institution has documented verification of employment. For occupations for which the state requires passing an examination, the six-month period begins after the announcement of the examination results for the first examination available after a student completes an applicable educational program.
- "Placement Rate Employed in the Field" is calculated by dividing the number of graduates gainfully employed in the field by the number of graduates available for employment.
- "Number of Graduates Taking Exam" is the number of graduates who took the first available exam in the reported calendar year.
- "First Available Exam Date" is the date for the first available exam after a student completes a program.
- "Passage Rate" is calculated by dividing the number of graduates who passed the exam by the number of graduates who took the reported licensing exam.
- "Number Who Passed First Available Exam" is the number of graduates who took and passed the first available licensing exam after completing the program.
- "Salary" is as reported by the graduate or graduate's employer.
- "No Salary Information Reported" is the number of graduates for whom, after making reasonable attempts, the school was not able to obtain salary information.



STUDENT'S RIGHT TO CANCEL

- 1. You have the right to cancel your agreement for a program of instruction, without any penalty or obligations, through attendance at the first class session or the seventh calendar day after enrollment, whichever is later. After the end of the cancellation period, you also have the right to stop school at any time; and you have the right to receive a pro-rata refund if you have completed 60 percent or less of the scheduled hours or days in the current payment period in your program through the last day of attendance.
- Cancellation of this agreement can occur up to:

 Date
- 3. Cancellation may occur when the student provides a written notice of cancellation at the following address: 1810 Gillespie Way, Suite 104, El Cajon, 92020. This can be done by mail or by hand delivery.
- 4. The written notice of cancellation, if sent by mail, is effective when deposited in the mail and properly addressed with proper postage.
- 5. The written notice of cancellation need not take any particular form, and however expressed, it is effective if it shows that the student no longer wishes to be bound by the Enrollment Agreement.
- 6. If the Enrollment Agreement is canceled the school will refund the student any money he/she paid, less a registration or administration fee not to exceed \$100.00. If a student withdraws after the cancellation period, a deduction for equipment not returned in good condition would apply.



SCHOOL PERFORMANCE FACT SHEET CALENDAR YEARS 2021 & 2022

Health Information Technician – 760 Clock Hours

On-Time Completion Rates (Graduation Rates)

Includes data for the two calendar years prior to reporting.

Calendar Year	Number of Students Who Began the Program	Students Available for Graduation	Number of On- Time Graduates	On-Time Completion Rate
2021	8	8	8	100%
2022	2	2	2	100%

Student's Initials	:Date:	
Initial only after y	ou have had sufficient time to	read and understand the information.

Job Placement Rates (includes data for the two calendar years prior to reporting)

Calendar Year	Number of Students Who Began Program	Number of Graduates	Graduates Available for Employment	Graduates Employed in the Field	Placement Rate % Employed in the Field
2021	8	8	8	7	87%
2022	2	2	2	2	100%

You may obtain from the institution a list of the employment positions determined to be in the field for which a student received education and training. This information can be found at atacollege.edu/info or directly from Career Services.

	J	J	•	
Student's Initials:	Date:			
Otaaciit 5 iiittai5.	Butc.			
Initial only after you	have had sufficient tin	ne to read and understand the inform	nation.	



Gainfully Employed Categories (includes data for the two calendar years prior to reporting)

Part-Time vs. Full-Time Employment

Calendar Year	Graduate Employed in the Field 20-29 Hours Per Week	Graduates Employed in the Field at Least 30 Hours Per Week	Total Graduates Employed in the Field
2021	1	5	7
2022	0	2	2

Single Position vs. Concurrent Aggregated Position

Calendar Year	Graduates Employed in the Field in a Single Position	Graduates Employed in the Field in Concurrent Aggregated Positions	Total Graduates Employed in the Field
2021	7	0	7
2022	2	0	2

Self-Employed / Freelance Positions

Calendar Year	Graduates Employed who are Self- Employed or Working Freelance	Total Graduates Employed in the Field
2021	0	7
2022	0	2

Institutional Employment

Calendar Year	Graduates Employed in the Field who are Employed by the Institution, an Employer Owned by the Institution, or an Employer who Shares Ownership with the Institution.	Total Graduates Employed in the Field
2021	0	7
2022	0	2

Student's Initials:	Date:	
Initial only after you	have had	d sufficient time to read and understand the information





Student's Initials: Date:

<u>License Examination Passage Rates (includes data for the two calendar years prior to reporting)</u>

Calendar Year	Number of Graduates in Calendar Year	Number of Graduates Taking Exam	Number Who Passed First Available Exam	Number Who Failed First Available Exam	Passage Rate
2021	8	N/A	N/A	N/A	N/A
2022	2	N/A	N/A	N/A	N/A

Licensure examination passage data is not available from the state agency administering the examination. We are unable to collect data from 10 graduates.

Student's Initials:_	Date:	
Initi	al only after you	have had sufficient time to read and understand the information

Salary and Wage Information (includes data for the two calendar years prior to reporting) Annual salary and wages reported for graduates employed in the field.

Calendar Year	Graduates Available for Employment	• •	\$20,001 - \$25,000	\$25,001 - \$30,000	\$30,001 - \$35,000	\$40,001 - \$45,000	No Salary Information Reported
2021	8	7	1	2	2	1	1
2022	2	2	0	0	0	1	1

2022	2	2	0	0	0	1	1
A list of sources used to substantiate salary disclosures is available from the school. Students may request to view this information from the Career Services department.							
Student's Ini Initial only af				nderstand the i			
otal charges for the program for students completing on time in 2021: \$14,597.00 otal charges may be higher for students that do not complete on time.							
•		or students con		e in 2022: \$14,6 e on time.	25.00		

Initial only after you have had sufficient time to read and understand the information.





Federal Student Loan Debt

Calendar Year(s)	Most recent three year cohort default rate, as reported by the United State Department of Education. 1	The percentage of enrolled students in 2021/22 receiving federal student loans to pay for this program.	The percentage of graduates in 2021/22 who took out federal student loans to pay for this program.	The average amount of federal student loan debt of 2021/22 graduates who took out federal student loans at this institution.				
2021		83%	100%	\$3,538				
2022	0%	50%	50%	\$4,423				
Education. Student's I Initial only This fact shrelating to conformation Any question may be directly and the conformation.	the percentage of this school's students who were more than 270 days (9 months) behind on their federal student loans within three years of when the first payment was due. This is the most recent CDR reported by the U.S. Department of Education. Student's Initials:Date: Initial only after you have had sufficient time to read and understand the information. This fact sheet is filed with the Bureau for Private Postsecondary Education. Regardless of any information you may have relating to completion rates, placement rates, starting salaries, or license exam passage rates, this fact sheet contains the information as calculated pursuant to state law. Any questions a student may have regarding this fact sheet that have not been satisfactorily answered by the institution may be directed to the Bureau for Private Postsecondary Education at 1747 N. Market Blvd, Suite 225, Sacramento, CA							
95834, www.bppe.ca.gov, toll-free telephone number (888) 370-7589 or by fax (916) 263-1897. Student Name - Print Student Signature Date								
School Off	icial		Date					



Definitions

- "Number of Students Who Began the Program" means the number of students who began a program who were scheduled to complete the program within 100% of the published program length within the reporting calendar year and excludes all students who canceled during the cancellation period.
- "Students Available for Graduation" is the number of students who began the program minus the number of students who have died, been incarcerated, or been called to active military duty.
- "Number of On-time Graduates" is the number of students who completed the program within 100% of the published program length within the reporting calendar year.
- "On-time Completion Rate" is the number of on-time graduates divided by the number of students available for graduation.
- "150% Graduates" is the number of students who completed the program within 150% of the program length (includes on-time graduates).
- "150% Completion Rate" is the number of students who completed the program in the reported calendar year within 150% of the published program length, including on-time graduates, divided by the number of students available for graduation.
- "Graduates Available for Employment" means the number of graduates minus the number of graduates unavailable for employment.
- "Graduates Unavailable for Employment" means the graduates who, after graduation, die, become incarcerated, are
 called to active military duty, are international students who leave the United States or do not have a visa allowing
 employment in the United States, or are continuing their education in an accredited or bureau-approved postsecondary
 institution.
- "Graduates Employed in the Field" means graduates who beginning within six months after a student completes the applicable educational program are gainfully employed, whose employment has been reported, and for whom the institution has documented verification of employment. For occupations for which the state requires passing an examination, the six-month period begins after the announcement of the examination results for the first examination available after a student completes an applicable educational program.
- "Placement Rate Employed in the Field" is calculated by dividing the number of graduates gainfully employed in the field by the number of graduates available for employment.
- "Number of Graduates Taking Exam" is the number of graduates who took the first available exam in the reported calendar year.
- "First Available Exam Date" is the date for the first available exam after a student completes a program.
- "Passage Rate" is calculated by dividing the number of graduates who passed the exam by the number of graduates who took the reported licensing exam.
- "Number Who Passed First Available Exam" is the number of graduates who took and passed the first available licensing exam after completing the program.
- "Salary" is as reported by the graduate or graduate's employer.
- "No Salary Information Reported" is the number of graduates for whom, after making reasonable attempts, the school was not able to obtain salary information.



STUDENT'S RIGHT TO CANCEL

- 1. You have the right to cancel your agreement for a program of instruction, without any penalty or obligations, through attendance at the first class session or the seventh calendar day after enrollment, whichever is later. After the end of the cancellation period, you also have the right to stop school at any time; and you have the right to receive a pro-rata refund if you have completed 60 percent or less of the scheduled hours or days in the current payment period in your program through the last day of attendance.
- Cancellation of this agreement can occur up to:

 Date
- Cancellation may occur when the student provides a written notice of cancellation at the following address: 1810 Gillespie Way, Suite 104, El Cajon, 92020. This can be done by mail or by hand delivery.
- 4. The written notice of cancellation, if sent by mail, is effective when deposited in the mail and properly addressed with proper postage.
- 5. The written notice of cancellation need not take any particular form, and however expressed, it is effective if it shows that the student no longer wishes to be bound by the Enrollment Agreement.
- 6. If the Enrollment Agreement is canceled the school will refund the student any money he/she paid, less a registration or administration fee not to exceed \$100.00. If a student withdraws after the cancellation period, a deduction for equipment not returned in good condition would apply.



SCHOOL PERFORMANCE FACT SHEET CALENDAR YEARS 2021 & 2022

Fiber Optics for Professionals – 125 Clock Hours

On-Time Completion Rates (Graduation Rates)

Includes data for the two calendar years prior to reporting.

Calendar Year	Number of Students Who Began the Program	Students Available for Graduation	Number of On- Time Graduates	On-Time Completion Rate	
2021	16	16	16	100%	
2022	10	10	10	100%	

Student's Ini	tials:	
Initial only at	fter you have	had sufficient time to read and understand the information.

Job Placement Rates (includes data for the two calendar years prior to reporting)

Calendar Year	Number of Students Who Began Program	Number of Graduates	Graduates Available for Employment	Graduates Employed in the Field	Placement Rate % Employed in the Field
2021	16	16	16	10	62%
2022	10	10	9	9	100%

You may obtain from the institution a list of the employment positions determined to be in the field for which a student received education and training. This information can be found at atacollege.edu/info or directly from Career Services.

Student's Initials	:Date:	
Initial only after	you have had su	ifficient time to read and understand the information.



Gainfully Employed Categories (includes data for the two calendar years prior to reporting)

Part-Time vs. Full-Time Employment

Calendar Year	Graduate Employed in the Field 20-29 Hours Per Week	in the Field 20-29 Hours Per Hours Per Hours Per Hours Per Hours Per Week	
2021	0	10	10
2022	0	9	9

Single Position vs. Concurrent Aggregated Position

Calendar Year	Graduates Employed in the Field in a Single	Graduates Employed in the Field in Concurrent Aggregated Positions	Total Graduates Employed in the Field	
2021	Position 10	0	10	
2022	9	0	9	

Self-Employed / Freelance Positions

Calendar Year	Graduates Employed who are Self- Employed or Working Freelance	Total Graduates Employed in the Field
2021	0	10
2022	0	9

Institutional Employment

Calendar Year	Graduates Employed in the Field who are Employed by the Institution, an Employer Owned by the Institution, or an Employer who Shares Ownership with the Institution.	Total Graduates Employed in the Field
2021	0	10
2022	0	9

Student's Initials:	Date:
Initial only after you have	had sufficient time to read and understand the information.





<u>License Examination Passage Rates (includes data for the two calendar years prior to reporting)</u>

This program does not require state Licensure

Calendar Year	Number of Graduates in Calendar Year	Number of Graduates Taking Exam	Number Who Passed First Available Exam	Number Who Failed First Available Exam	Passage Rate
2021	16	N/A	N/A	N/A	N/A
2022	9	N/A	N/A	N/A	N/A

Licensure examination passage data is not available from the state agency administering the examination. We are unable to collect data from 25 graduates.

Student's Initials:	_Date:
Initial only after you have h	ad sufficient time to read and understand the information.

Salary and Wage Information (includes data for the two calendar years prior to reporting) Annual salary and wages reported for graduates employed in the field.

Calendar Year	Graduates Available for Employment	• •	- -	\$25,001 - \$30,000	\$30,001 - \$35,000	\$35,001 - \$40,000	\$45,001 - \$50,000	No Salary Information Reported
2021	16	16	0	0	0	0	0	10
2022	9	9	0	0	0	0	0	9

2022	9	9	0	0	0	0	0	9	
	ces used to sub- rom the Career		•	is available	from the schoo	ol. Students ma	ay request to v	iew this	
	Initials: after you have				stand the info	rmation.			
Cost of Educational Program									
•	for the program may be higher				• •)			
•	for the program)			
	nitials: after you have		t time to read	 d and unders	stand the info	rmation.			



ATA College 1810 Gillespie Way | Suite 104 El Cajon, CA 92020 ATACollege.edu 619.596.2766

<u>Federal Student Loan Debt</u>	
ATA College is eligible but chooses not to participate in federal student aid programs. Therefore, students who attend t institution do not have federal student loans.	his
Student's Initials:Date: Initial only after you have had sufficient time to read and understand the information.	
This fact sheet is filed with the Bureau for Private Postsecondary Education. Regardless of any information you may have relating to completion rates, placement rates, starting salaries, or license exam passage rates, this fact sheet contains the information as calculated pursuant to state law.	
Any questions a student may have regarding this fact sheet that have not been satisfactorily answered by the institution may be directed to the Bureau for Private Postsecondary Education at 1747 N. Market Blvd, Suite 225, Sacramento, CA 95834, www.bppe.ca.gov, toll-free telephone number (888) 370-7589 or by fax (916) 263-1897.	
Student Name - Print	
Student Signature Date	
School Official Date	



Definitions

- "Number of Students Who Began the Program" means the number of students who began a program who were scheduled to complete the program within 100% of the published program length within the reporting calendar year and excludes all students who canceled during the cancellation period.
- "Students Available for Graduation" is the number of students who began the program minus the number of students who have died, been incarcerated, or been called to active military duty.
- "Number of On-time Graduates" is the number of students who completed the program within 100% of the published program length within the reporting calendar year.
- "On-time Completion Rate" is the number of on-time graduates divided by the number of students available for graduation.
- "150% Graduates" is the number of students who completed the program within 150% of the program length (includes on-time graduates).
- "150% Completion Rate" is the number of students who completed the program in the reported calendar year within 150% of the published program length, including on-time graduates, divided by the number of students available for graduation.
- "Graduates Available for Employment" means the number of graduates minus the number of graduates unavailable for employment.
- "Graduates Unavailable for Employment" means the graduates who, after graduation, die, become incarcerated, are
 called to active military duty, are international students who leave the United States or do not have a visa allowing
 employment in the United States or are continuing their education in an accredited or bureau-approved postsecondary
 institution.
- "Graduates Employed in the Field" means graduates who begin within six months after a student completes the applicable educational program are gainfully employed, whose employment has been reported, and for whom the institution has documented verification of employment. For occupations for which the state requires passing an examination, the six-month period begins after the announcement of the examination results for the first examination available after a student completes an applicable educational program.
- "Placement Rate Employed in the Field" is calculated by dividing the number of graduates gainfully employed in the field by the number of graduates available for employment.
- "Number of Graduates Taking Exam" is the number of graduates who took the first available exam in the reported calendar year.
- "First Available Exam Date" is the date for the first available exam after a student completes a program.
- "Passage Rate" is calculated by dividing the number of graduates who passed the exam by the number of graduates who took the reported licensing exam.
- "Number Who Passed First Available Exam" is the number of graduates who took and passed the first available licensing exam after completing the program.
- "Salary" is as reported by the graduate or graduate's employer.
- "No Salary Information Reported" is the number of graduates for whom, after making reasonable attempts, the school was not able to obtain salary information.



STUDENT'S RIGHT TO CANCEL

- 1. You have the right to cancel your agreement for a program of instruction, without any penalty or obligations, through attendance at the first class session or the seventh calendar day after enrollment, whichever is later. After the end of the cancellation period, you also have the right to stop school at any time; and you have the right to receive a pro-rata refund if you have completed 60 percent or less of the scheduled hours or days in the current payment period in your program through the last day of attendance.
- Cancellation of this agreement can occur up to:

 Date
- 3. Cancellation may occur when the student provides a written notice of cancellation at the following address: 1810 Gillespie Way, Suite 104, El Cajon, 92020. This can be done by mail or by hand delivery.
- 4. The written notice of cancellation, if sent by mail, is effective when deposited in the mail and properly addressed with proper postage.
- 5. The written notice of cancellation need not take any particular form, and however expressed, it is effective if it shows that the student no longer wishes to be bound by the Enrollment Agreement.
- 6. If the Enrollment Agreement is canceled the school will refund the student any money he/she paid, less a registration or administration fee not to exceed \$100.00. If a student withdraws after the cancellation period, a deduction for equipment not returned in good condition would apply.



SCHOOL PERFORMANCE FACT SHEET CALENDAR YEARS 2021 & 2022

Electrocardiogram Technician – 60 Clock Hours

On-Time Completion Rates (Graduation Rates)

Includes data for the two calendar years prior to reporting.

Calendar Year	Number of Students Who Began the Program	Students Available for Graduation	Number of On- Time Graduates	On-Time Completion Rate
2021	0	0	0	0%
2022	0	0	0	0%

Student's Initials:	Date:
Initial only after you ha	ve had sufficient time to read and understand the information.

Job Placement Rates (includes data for the two calendar years prior to reporting)

Calendar Year	Number of Students Who Began Program	Number of Graduates	Graduates Available for Employment	Graduates Employed in the Field	Placement Rate % Employed in the Field
2021	0	0	0	0	0%
2022	0	0	0	0	0%

You may obtain from the institution a list of the employment positions determined to be in the field for which a student received education and training. This information can be found at atacollege.edu/info or directly from Career Services.

Student's Initia	ls:Date:	
Initial only after	you have had su	ufficient time to read and understand the information.



Gainfully Employed Categories (includes data for the two calendar years prior to reporting)

Part-Time vs. Full-Time Employment

Calendar Year	Graduate Employed in the Field 20-29 Hours Per Week	Graduates Employed in the Field at Least 30 Hours Per Week	Total Graduates Employed in the Field
2021	0	0	0
2022	0	0	0

Single Position vs. Concurrent Aggregated Position

Calendar Year	Graduates Employed in the Field in a Single Position	Graduates Employed in the Field in Concurrent Aggregated Positions	Total Graduates Employed in the Field
2021	0	0	0
2022	0	0	0


Self-Employed / Freelance Positions

Calendar Year	Graduates Employed who are Self- Employed or Working Freelance	Total Graduates Employed in the Field
2021	0	0
2022	0	0

Institutional Employment

Calendar Year	Graduates Employed in the Field who are Employed by the Institution, an Employer Owned by the Institution, or an Employer who Shares Ownership with the Institution.	Total Graduates Employed in the Field
2021	0	0
2022	0	0

Student's Initia	ls: Date:	_
Initial only after	r you have had sufficient tim	e to read and understand the information.





<u>License Examination Passage Rates (includes data for the two calendar years prior to reporting)</u>

This program does n	ot require state Licensure
---------------------	----------------------------

Calendar Year	Number of Graduates in Calendar Year	Number of Graduates Taking Exam	Number Who Passed First Available Exam	Number Who Failed First Available Exam	Passage Rate
2021	0	N/A	N/A	N/A	N/A
2022	0	N/A	N/A	N/A	N/A

Licensure examination passage data is not available from the state agency administering the examination. We are unable to collect data from 0 graduates.

Student's Initials:	Date:		
Initial only after you	have had sufficient t	ime to read and un	derstand the information.

Salary and Wage Information (includes data for the two calendar years prior to reporting) Annual salary and wages reported for graduates employed in the field.

Calendar Year	Graduates Available for Employment	• •	- -	\$25,001 - \$30,000	\$30,001 - \$35,000	\$35,001 - \$40,000	\$45,001 - \$50,000	No Salary Information Reported
2021	0	0	0	0	0	0	0	0
2022	0	0	0	0	0	0	0	0

2022	0	0	0	0	0	0	0	0
	rces used to sub from the Career		•	is available	from the schoo	ol. Students ma	ay request to v	iew this
	Initials: after you have		t time to reac	 l and unders	stand the info	rmation.		
			Cost of E	<u>ducationa</u>	l Program			
•	for the progran may be higher)		
•	for the progran may be higher)		
	Initials:		t time to read	— d and unders	stand the info	rmation.		



ATA College 1810 Gillespie Way | Suite 104 El Cajon, CA 92020 ATACollege.edu 619.596.2766

<u>Federal Student Loan Debt</u>
ATA College is eligible but chooses not to participate in federal student aid programs. Therefore, students who attend th institution do not have federal student loans.
Student's Initials:Date: Initial only after you have had sufficient time to read and understand the information.
This fact sheet is filed with the Bureau for Private Postsecondary Education. Regardless of any information you may have relating to completion rates, placement rates, starting salaries, or license exam passage rates, this fact sheet contains the information as calculated pursuant to state law.
Any questions a student may have regarding this fact sheet that have not been satisfactorily answered by the institution may be directed to the Bureau for Private Postsecondary Education at 1747 N. Market Blvd, Suite 225, Sacramento, CA 95834, www.bppe.ca.gov, toll-free telephone number (888) 370-7589 or by fax (916) 263-1897.
Student Name - Print
Student Signature Date
School Official Date



Definitions

- "Number of Students Who Began the Program" means the number of students who began a program who were scheduled to complete the program within 100% of the published program length within the reporting calendar year and excludes all students who canceled during the cancellation period.
- "Students Available for Graduation" is the number of students who began the program minus the number of students who have died, been incarcerated, or been called to active military duty.
- "Number of On-time Graduates" is the number of students who completed the program within 100% of the published program length within the reporting calendar year.
- "On-time Completion Rate" is the number of on-time graduates divided by the number of students available for graduation.
- "150% Graduates" is the number of students who completed the program within 150% of the program length (includes on-time graduates).
- "150% Completion Rate" is the number of students who completed the program in the reported calendar year within 150% of the published program length, including on-time graduates, divided by the number of students available for graduation.
- "Graduates Available for Employment" means the number of graduates minus the number of graduates unavailable for employment.
- "Graduates Unavailable for Employment" means the graduates who, after graduation, die, become incarcerated, are
 called to active military duty, are international students who leave the United States or do not have a visa allowing
 employment in the United States or are continuing their education in an accredited or bureau-approved postsecondary
 institution.
- "Graduates Employed in the Field" means graduates who begin within six months after a student completes the applicable educational program are gainfully employed, whose employment has been reported, and for whom the institution has documented verification of employment. For occupations for which the state requires passing an examination, the six-month period begins after the announcement of the examination results for the first examination available after a student completes an applicable educational program.
- "Placement Rate Employed in the Field" is calculated by dividing the number of graduates gainfully employed in the field by the number of graduates available for employment.
- "Number of Graduates Taking Exam" is the number of graduates who took the first available exam in the reported calendar year.
- "First Available Exam Date" is the date for the first available exam after a student completes a program.
- "Passage Rate" is calculated by dividing the number of graduates who passed the exam by the number of graduates who took the reported licensing exam.
- "Number Who Passed First Available Exam" is the number of graduates who took and passed the first available licensing exam after completing the program.
- "Salary" is as reported by the graduate or graduate's employer.
- "No Salary Information Reported" is the number of graduates for whom, after making reasonable attempts, the school was not able to obtain salary information.



STUDENT'S RIGHT TO CANCEL

- 1. You have the right to cancel your agreement for a program of instruction, without any penalty or obligations, through attendance at the first class session or the seventh calendar day after enrollment, whichever is later. After the end of the cancellation period, you also have the right to stop school at any time; and you have the right to receive a pro-rata refund if you have completed 60 percent or less of the scheduled hours or days in the current payment period in your program through the last day of attendance.
- Cancellation of this agreement can occur up to:

 Date
- 3. Cancellation may occur when the student provides a written notice of cancellation at the following address: 1810 Gillespie Way, Suite 104, El Cajon, 92020. This can be done by mail or by hand delivery.
- 4. The written notice of cancellation, if sent by mail, is effective when deposited in the mail and properly addressed with proper postage.
- 5. The written notice of cancellation need not take any particular form, and however expressed, it is effective if it shows that the student no longer wishes to be bound by the Enrollment Agreement.
- 6. If the Enrollment Agreement is canceled the school will refund the student any money he/she paid, less a registration or administration fee not to exceed \$100.00. If a student withdraws after the cancellation period, a deduction for equipment not returned in good condition would apply.



SCHOOL PERFORMANCE FACT SHEET CALENDAR YEARS 2021 & 2022

Medical Assistant, Associate of Applied Science 1240 Clock Hours

On-Time Completion Rates (Graduation Rates)

Includes data for the two calendar years prior to reporting.

Calendar Year	Number of Students Who Began the Program	Students Available for Graduation	Number of On- Time Graduates	On-Time Completion Rate
2021	6	6	6	100%
2022	2	2	2	100%

Student's Initials:	
Initial only after you have	had sufficient time to read and understand the information.

Job Placement Rates (includes data for the two calendar years prior to reporting)

Calendar Year	Number of Students Who Began Program	Number of Graduates	Graduates Available for Employment	Graduates Employed in the Field	Placement Rate % Employed in the Field
2021	6	6	6	5	83%
2022	2	2	2	2	100%

You may obtain from the institution a list of the employment positions determined to be in the field for which a student received education and training. This information can be found at atacollege.edu/info or directly from Career Services.

Student's Initial	s:Date:	
Initial only after	you have had su	ufficient time to read and understand the information.



Gainfully Employed Categories (includes data for the two calendar years prior to reporting)

Part-Time vs. Full-Time Employment

Calendar Year	Graduate Employed in the Field 20-29 Hours Per Week	Graduates Employed in the Field at Least 30 Hours Per Week	Total Graduates Employed in the Field
2021	0	4	5
2022	0	2	2

Single Position vs. Concurrent Aggregated Position

Calendar Year	Graduates Employed in the Field in a Single Position	Graduates Employed in the Field in Concurrent Aggregated Positions	Total Graduates Employed in the Field
2021	4	0	5
2022	2	0	2

Self-Employed / Freelance Positions

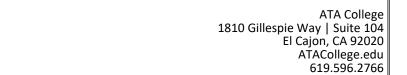
Calendar Year	Graduates Employed who are Self- Employed or Working Freelance	Total Graduates Employed in the Field
2021	0	5
2022	0	2

Institutional Employment

Graduates Employed in the Field who are Employed by the Institution, an Employer Owned by the Institution, or an Employer who Shares Ownership with the Institution.		Total Graduates Employed in the Field
2021	0	5
2022	0	2

Student's Initials:	Date:	

Initial only after you have had sufficient time to read and understand the information.





<u>License Examination Passage Rates (includes data for the two calendar years prior to reporting)</u>

This program does not require state Licensure

Calendar Year	Number of Graduates in Calendar Year	Number of Graduates Taking Exam	Number Who Passed First Available Exam	Number Who Failed First Available Exam	Passage Rate
2021	5	N/A	N/A	N/A	N/A
2022	2	N/A	N/A	N/A	N/A

Licensure examination passage data is not available from the state agency administering the examination. We are unable to collect data from 7 graduates.

Student's Initials:	Date:
Initial only after you have	had sufficient time to read and understand the information.

Salary and Wage Information (includes data for the two calendar years prior to reporting) Annual salary and wages reported for graduates employed in the field.

Calendar Year	Graduates Available for Employment		- -	\$35,001 - \$40,000	\$40,001 - \$45,000	\$50,001 - \$55,000	\$55,001 - \$60,000	No Salary Information Reported
2021	6	5	0	0	0	0	0	5
2022	2	2	0	1	0	0	1	0

2022	2	2	0	1	O	0	1	U
	ces used to sub from the Career		•	is available	from the schoo	ol. Students m	ay request to v	iew this
	nitials: after you have l			 d and unders	stand the info	rmation.		
			Cost of E	ducationa	l Program			
•	for the program may be higher t					00		
•	for the program may be higher t					00		
	nitials: after you have	_	t time to read	 d and under	stand the info	rmation.		



The average amount of



Most recent three

Federal Student Loan Debt

The percentage of

The percentage of

Colombon	year cohort default	enrolled students in	graduates in	federal student loan	
Calendar Year(s)	rate, as reported by	2021/22 receiving	2021/22 who took	debt of 2021/22 graduates who took out	
. ca. (5)	the United State Department of	federal student loans to pay for this	out federal student loans to pay for this	federal student loans at	
	Education. ¹	program.	program.	this institution.	
2021		43%	29%	\$3,538	
2022	0%	75%	78%	\$4,423	
¹ The percenta	ge of students who defaul	ted on their federal student	loans is called the Cohort I	Default Rate (CDR). It shows	
the percentage	e of this school's students	s who were more than 270	days (9 months) behind of	n their federal student loans	
within three ye	ears of when the first pay	ment was due. This is the	most recent CDR reporte	d by the U.S. Department of	
Education.					
Student's Ini	tials:Date:				
Initial only at	fter you have had sufficie	ent time to read and unders	stand the information.		
This fact sheet is filed with the Bureau for Private Postsecondary Education. Regardless of any information you may have relating to completion rates, placement rates, starting salaries, or license exam passage rates, this fact sheet contains the information as calculated pursuant to state law. Any questions a student may have regarding this fact sheet that have not been satisfactorily answered by the institution may be directed to the Bureau for Private Postsecondary Education at 1747 N. Market Blvd, Suite 225, Sacramento, CA 95834, www.bppe.ca.gov, toll-free telephone number (888) 370-7589 or by fax (916) 263-1897.					
Student Nan	ne - Print				
Student Sigr	nature		Date		
School Offici	ial		Date		



Definitions

- "Number of Students Who Began the Program" means the number of students who began a program who were scheduled to complete the program within 100% of the published program length within the reporting calendar year and excludes all students who canceled during the cancellation period.
- "Students Available for Graduation" is the number of students who began the program minus the number of students who have died, been incarcerated, or been called to active military duty.
- "Number of On-time Graduates" is the number of students who completed the program within 100% of the published program length within the reporting calendar year.
- "On-time Completion Rate" is the number of on-time graduates divided by the number of students available for graduation.
- "150% Graduates" is the number of students who completed the program within 150% of the program length (includes on-time graduates).
- "150% Completion Rate" is the number of students who completed the program in the reported calendar year within 150% of the published program length, including on-time graduates, divided by the number of students available for graduation.
- "Graduates Available for Employment" means the number of graduates minus the number of graduates unavailable for employment.
- "Graduates Unavailable for Employment" means the graduates who, after graduation, die, become incarcerated, are
 called to active military duty, are international students who leave the United States or do not have a visa allowing
 employment in the United States, or are continuing their education in an accredited or bureau-approved postsecondary
 institution.
- "Graduates Employed in the Field" means graduates who beginning within six months after a student completes the applicable educational program are gainfully employed, whose employment has been reported, and for whom the institution has documented verification of employment. For occupations for which the state requires passing an examination, the six-month period begins after the announcement of the examination results for the first examination available after a student completes an applicable educational program.
- "Placement Rate Employed in the Field" is calculated by dividing the number of graduates gainfully employed in the field by the number of graduates available for employment.
- "Number of Graduates Taking Exam" is the number of graduates who took the first available exam in the reported calendar year.
- "First Available Exam Date" is the date for the first available exam after a student completes a program.
- "Passage Rate" is calculated by dividing the number of graduates who passed the exam by the number of graduates who took the reported licensing exam.
- "Number Who Passed First Available Exam" is the number of graduates who took and passed the first available licensing exam after completing the program.
- "Salary" is as reported by the graduate or graduate's employer.
- "No Salary Information Reported" is the number of graduates for whom, after making reasonable attempts, the school was not able to obtain salary information.



STUDENT'S RIGHT TO CANCEL

- 1. You have the right to cancel your agreement for a program of instruction, without any penalty or obligations, through attendance at the first class session or the seventh calendar day after enrollment, whichever is later. After the end of the cancellation period, you also have the right to stop school at any time; and you have the right to receive a pro rata refund if you have completed 60 percent or less of the scheduled hours or days in the current payment period in your program through the last day of attendance.
- 2. Cancellation of this agreement can occur up to:
- 3. Cancellation may occur when the student provides a written notice of cancellation at the following address: 1810 Gillespie Way, Suite 104, El Cajon, 92020. This can be done by mail or by hand delivery.
- 4. The written notice of cancellation, if sent by mail, is effective when deposited in the mail and properly addressed with proper postage.
- 5. The written notice of cancellation need not take any particular form, and however expressed, it is effective if it shows that the student no longer wishes to be bound by the Enrollment Agreement.
- 6. If the Enrollment Agreement is canceled the school will refund the student any money he/she paid, less a registration or administration fee not to exceed \$200.00. If a student withdraws after the cancellation period, a deduction for equipment not returned in good condition would apply.



SCHOOL PERFORMANCE FACT SHEET CALENDAR YEARS 2021 & 2022

Associate of Science in Criminal Justice 1200 Clock Hours

On-Time Completion Rates (Graduation Rates)

Includes data for the two calendar years prior to reporting.

Calendar Year	Number of Students Who Began the Program	Students Available for Graduation	Number of On- Time Graduates	On-Time Completion Rate
2021	4	4	4	100%
2022	8	8	8	100%

Student's initials	::Date:	
Initial only after	you have had su	ifficient time to read and understand the information.

Job Placement Rates (includes data for the two calendar years prior to reporting)

Calendar Year	Number of Students Who Began Program	Number of Graduates	Graduates Available for Employment	Graduates Employed in the Field	Placement Rate % Employed in the Field
2021	4	4	4	3	75%
2022	8	8	5	2	40%

You may obtain from the institution a list of the employment positions determined to be in the field for which a student received education and training. This information can be found at atacollege.edu/info or directly from Career Services.

Student's Initials:	_Date:
Initial only after you have	had sufficient time to read and understand the information.



Gainfully Employed Categories (includes data for the two calendar years prior to reporting)

Part-Time vs. Full-Time Employment

Calendar Year	Graduate Employed in the Field 20-29 Hours Per Week	Graduates Employed in the Field at Least 30 Hours Per Week	Total Graduates Employed in the Field
2021	0	2	3
2022	0	2	2

Single Position vs. Concurrent Aggregated Position

Calendar Year	Graduates Employed in the Field in a Single Position	Graduates Employed in the Field in Concurrent Aggregated Positions	Total Graduates Employed in the Field
2021	3	0	3
2022	2	0	2

Self-Employed / Freelance Positions

Calendar Year	Graduates Employed who are Self- Employed or Working Freelance	Total Graduates Employed in the Field	
2021	0	3	0
2022	0	2	

Institutional Employment

Calendar Year	Graduates Employed in the Field who are Employed by the Institution, an Employer Owned by the Institution, or an Employer who Shares Ownership with the Institution.	Total Graduates Employed in the Field	
2021	0	3	0
2022	0	2]

Student's Initials:	Date:	

Initial only after you have had sufficient time to read and understand the information.





<u>License Examination Passage Rates (includes data for the two calendar years prior to reporting)</u>

This program does not require state Licensure

Calendar Year	Number of Graduates in Calendar Year	Number of Graduates Taking Exam	Number Who Passed First Available Exam	Number Who Failed First Available Exam	Passage Rate
2021	4	N/A	N/A	N/A	N/A
2022	2	N/A	N/A	N/A	N/A

Licensure examination passage data is not available from the state agency administering the examination. We are unable to collect data from 6 graduates.

Student's Initials:_	Date:		
Initial only after yo	u have had sufficient tin	me to read and understand the info	rmation.

Salary and Wage Information (includes data for the two calendar years prior to reporting) Annual salary and wages reported for graduates employed in the field.

Calendar Year	Graduates Available for Employment	• •	- -	\$30,001 - \$35,000	\$35,001 - \$40,000	\$40,001 - \$45,000	\$45,001 - \$50,000	No Salary Information Reported
2021	4	3	0	0	1	0	1	1
2022	5	2	0	0	1	0	0	1

2022	5	2	0	0	1	0	0	1
	rces used to sub from the Career		•	is available	from the school	ol. Students ma	ay request to v	iew this
Student's I Initial only	Initials: after you have l	Date: had sufficien	t time to reac	 I and unders	stand the info	rmation.		
Cost of Educational Program								
otal charges for the program for students completing on time in 2022: \$22,001.00 otal charges may be higher for students that do not complete on time.								
otal charges	for the program	n for students	completing (on time in 20	022: \$22,045.0	00		

Student's Initials:_____Date: _____ Initial only after you have had sufficient time to read and understand the information.

Total charges may be higher for students that do not complete on time.





Federal Student Loan Debt

Calendar Year(s)	Most recent three year cohort default rate, as reported by the United State Department of Education. ¹	The percentage of enrolled students in 2021/22 receiving federal student loans to pay for this program.	The percentage of graduates in 2021/22 who took out federal student loans to pay for this program.	The average amount of federal student loan debt of 2021/22 graduates who took out federal student loans at this institution.		
2021		86%	0%	\$3,538		
2022	0%	100%	100%	\$4,423		
¹The percentage of students who defaulted on their federal student loans is called the Cohort Default Rate (CDR). It shows the percentage of this school's students who were more than 270 days (9 months) behind on their federal student loans within three years of when the first payment was due. This is the most recent CDR reported by the U.S. Department of Education. Student's Initials:						
Student Name - Print						
Student Sign	nature		Date			
School Offic	ial		Date			



Definitions

- "Number of Students Who Began the Program" means the number of students who began a program who were scheduled to complete the program within 100% of the published program length within the reporting calendar year and excludes all students who canceled during the cancellation period.
- "Students Available for Graduation" is the number of students who began the program minus the number of students who have died, been incarcerated, or been called to active military duty.
- "Number of On-time Graduates" is the number of students who completed the program within 100% of the published program length within the reporting calendar year.
- "On-time Completion Rate" is the number of on-time graduates divided by the number of students available for graduation.
- "150% Graduates" is the number of students who completed the program within 150% of the program length (includes on-time graduates).
- "150% Completion Rate" is the number of students who completed the program in the reported calendar year within 150% of the published program length, including on-time graduates, divided by the number of students available for graduation.
- "Graduates Available for Employment" means the number of graduates minus the number of graduates unavailable for employment.
- "Graduates Unavailable for Employment" means the graduates who, after graduation, die, become incarcerated, are
 called to active military duty, are international students who leave the United States or do not have a visa allowing
 employment in the United States, or are continuing their education in an accredited or bureau-approved postsecondary
 institution.
- "Graduates Employed in the Field" means graduates who beginning within six months after a student completes the applicable educational program are gainfully employed, whose employment has been reported, and for whom the institution has documented verification of employment. For occupations for which the state requires passing an examination, the six-month period begins after the announcement of the examination results for the first examination available after a student completes an applicable educational program.
- "Placement Rate Employed in the Field" is calculated by dividing the number of graduates gainfully employed in the field by the number of graduates available for employment.
- "Number of Graduates Taking Exam" is the number of graduates who took the first available exam in the reported calendar year.
- "First Available Exam Date" is the date for the first available exam after a student completes a program.
- "Passage Rate" is calculated by dividing the number of graduates who passed the exam by the number of graduates who took the reported licensing exam.
- "Number Who Passed First Available Exam" is the number of graduates who took and passed the first available licensing exam after completing the program.
- "Salary" is as reported by the graduate or graduate's employer.
- "No Salary Information Reported" is the number of graduates for whom, after making reasonable attempts, the school was not able to obtain salary information.



STUDENT'S RIGHT TO CANCEL

- 1. You have the right to cancel your agreement for a program of instruction, without any penalty or obligations, through attendance at the first class session or the seventh calendar day after enrollment, whichever is later. After the end of the cancellation period, you also have the right to stop school at any time; and you have the right to receive a pro rata refund if you have completed 60 percent or less of the scheduled hours or days in the current payment period in your program through the last day of attendance.
- Cancellation of this agreement can occur up to: ______

 Date
- Cancellation may occur when the student provides a written notice of cancellation at the following address: 1810 Gillespie Way, Suite 104, El Cajon, 92020. This can be done by mail or by hand delivery.
- 4. The written notice of cancellation, if sent by mail, is effective when deposited in the mail and properly addressed with proper postage.
- 5. The written notice of cancellation need not take any particular form, and however expressed, it is effective if it shows that the student no longer wishes to be bound by the Enrollment Agreement.
- 6. If the Enrollment Agreement is canceled the school will refund the student any money he/she paid, less a registration or administration fee not to exceed \$200.00. If a student withdraws after the cancellation period, a deduction for equipment not returned in good condition would apply.



SCHOOL PERFORMANCE FACT SHEET
CALENDAR YEARS 2021 & 2022

Health Information Technician, Associate of Applied Science 1240 Clock Hours

On-Time Completion Rates (Graduation Rates)

Includes data for the two calendar years prior to reporting.

Calendar Year	Number of Students Who Began the Program	Students Available for Graduation	Number of On- Time Graduates	On-Time Completion Rate
2021	0	0	0	0%
2022	0	0	0	0%

Student's Initials:	Date:
Initial only after you have	had sufficient time to read and understand the information.

Job Placement Rates (includes data for the two calendar years prior to reporting)

Calendar Year	Number of Students Who Began Program	Number of Graduates	Graduates Available for Employment	Graduates Employed in the Field	Placement Rate % Employed in the Field
2021	0	0	0	0	0%
2022	0	0	0	0	0

You may obtain from the institution a list of the employment positions determined to be in the field for which a student received education and training. This information can be found at atacollege.edu/info or directly from Career Services.

Student's Initials:	Date: _	
Initial only after ye	ou have had su	fficient time to read and understand the information.



Gainfully Employed Categories (includes data for the two calendar years prior to reporting)

Part-Time vs. Full-Time Employment

Calendar Year	Graduate Employed in the Field 20-29 Hours Per Week	Graduates Employed in the Field at Least 30 Hours Per Week	Total Graduates Employed in the Field
2021	0	0	0
2022	0	0	0

Single Position vs. Concurrent Aggregated Position

Calendar Year	Graduates Employed in the Field in a Single Position	Graduates Employed in the Field in Concurrent Aggregated Positions	Total Graduates Employed in the Field
2021	0	0	0
2022	0	0	0

Self-Employed / Freelance Positions


Calendar Year	Graduates Employed who are Self- Employed or Working Freelance	Total Graduates Employed in the Field
2021	0	0
2022	0	0

Institutional Employment

Calendar Year	Graduates Employed in the Field who are Employed by the Institution, an Employer Owned by the Institution, or an Employer who Shares Ownership with the Institution.	Total Graduates Employed in the Field
2021	0	0
2022	0	0

Student's Initials: Date:

Initial only after you have had sufficient time to read and understand the information.





<u>License Examination Passage Rates (includes data for the two calendar years prior to reporting)</u>

This program does not require state Licensure

Calendar Year	Number of Graduates in Calendar Year	Number of Graduates Taking Exam	Number Who Passed First Available Exam	Number Who Failed First Available Exam	Passage Rate
2021	0	N/A	N/A	N/A	N/A
2022	0	N/A	N/A	N/A	N/A

Licensure examination passage data is not available from the state agency administering the examination. We are unable to collect data from 0 graduates.

Student's Initials:	Date:		
Initial only after you	have had sufficient t	ime to read and un	derstand the information.

Salary and Wage Information (includes data for the two calendar years prior to reporting) Annual salary and wages reported for graduates employed in the field.

Calendar Year	Graduates Available for Employment		- -	\$20,001 - \$25,000	\$25,001 - \$30,000	\$30,001 - \$35,000	\$40,001 - \$45,000	No Salary Information Reported
2021	0	0	0	0	0	0	0	0
2022	0	0	0	0	0	0	0	0

2022	0	0	0	0	0	0	0	0
	A list of sources used to substantiate salary disclosures is available from the school. Students may request to view this information from the Career Services department.							
	Student's Initials:Date: Initial only after you have had sufficient time to read and understand the information.							
Cost of Educational Program								
Cost of Educational Program Total charges for the program for students completing on time in 2021: \$22,001.00 Total charges may be higher for students that do not complete on time.								

Total charges for the program for students completing on time in 2022: \$22,045.00

Total charges may be higher for students that do not complete on time.

Student's Initials: Date:

Initial only after you have had sufficient time to read and understand the information.





Federal Student Loan Debt

Calendar Year(s)	Most recent three year cohort default rate, as reported by the United State Department of Education. ¹	The percentage of enrolled students in 2020/21 receiving federal student loans to pay for this program.	The percentage of graduates in 2020/21 who took out federal student loans to pay for this program.	The average amount of federal student loan debt of 2020/21 graduates who took out federal student loans at this institution.		
2021		0%	0%	\$3,538		
2022	0%	0%	0%	\$4,423		
Student's Ini Initial only at	within three years of when the first payment was due. This is the most recent CDR reported by the U.S. Department of Education. Student's Initials:Date: Initial only after you have had sufficient time to read and understand the information. This fact sheet is filed with the Bureau for Private Postsecondary Education. Regardless of any information you may have relating to completion rates, placement rates, starting salaries, or license exam passage rates, this fact sheet contains the					
Any questions a student may have regarding this fact sheet that have not been satisfactorily answered by the institution may be directed to the Bureau for Private Postsecondary Education at 1747 N. Market Blvd, Suite 225, Sacramento, CA 95834, www.bppe.ca.gov, toll-free telephone number (888) 370-7589 or by fax (916) 263-1897.						
Student Nan	ne - Print					
Student Sigr	nature		Date			
School Offici	ial		Date			



Definitions

- "Number of Students Who Began the Program" means the number of students who began a program who were scheduled to complete the program within 100% of the published program length within the reporting calendar year and excludes all students who cancelled during the cancellation period.
- "Students Available for Graduation" is the number of students who began the program minus the number of students who have died, been incarcerated, or been called to active military duty.
- "Number of On-time Graduates" is the number of students who completed the program within 100% of the published program length within the reporting calendar year.
- "On-time Completion Rate" is the number of on-time graduates divided by the number of students available for graduation.
- "150% Graduates" is the number of students who completed the program within 150% of the program length (includes on-time graduates).
- "150% Completion Rate" is the number of students who completed the program in the reported calendar year within 150% of the published program length, including on-time graduates, divided by the number of students available for graduation.
- "Graduates Available for Employment" means the number of graduates minus the number of graduates unavailable for employment.
- "Graduates Unavailable for Employment" means the graduates who, after graduation, die, become incarcerated, are
 called to active military duty, are international students who leave the United States or do not have a visa allowing
 employment in the United States, or are continuing their education in an accredited or bureau-approved postsecondary
 institution.
- "Graduates Employed in the Field" means graduates who beginning within six months after a student completes the applicable educational program are gainfully employed, whose employment has been reported, and for whom the institution has documented verification of employment. For occupations for which the state requires passing an examination, the six-month period begins after the announcement of the examination results for the first examination available after a student completes an applicable educational program.
- "Placement Rate Employed in the Field" is calculated by dividing the number of graduates gainfully employed in the field by the number of graduates available for employment.
- "Number of Graduates Taking Exam" is the number of graduates who took the first available exam in the reported calendar year.
- "First Available Exam Date" is the date for the first available exam after a student completes a program.
- "Passage Rate" is calculated by dividing the number of graduates who passed the exam by the number of graduates who took the reported licensing exam.
- "Number Who Passed First Available Exam" is the number of graduates who took and passed the first available licensing exam after completing the program.
- "Salary" is as reported by the graduate or graduate's employer.
- "No Salary Information Reported" is the number of graduates for whom, after making reasonable attempts, the school was not able to obtain salary information.



STUDENT'S RIGHT TO CANCEL

- 1. You have the right to cancel your agreement for a program of instruction, without any penalty or obligations, through attendance at the first class session or the seventh calendar day after enrollment, whichever is later. After the end of the cancellation period, you also have the right to stop school at any time; and you have the right to receive a pro-rata refund if you have completed 60 percent or less of the scheduled hours or days in the current payment period in your program through the last day of attendance.
- Cancellation of this agreement can occur up to:

 Date
- 3. Cancellation may occur when the student provides a written notice of cancellation at the following address: 1810 Gillespie Way, Suite 104, El Cajon, 92020. This can be done by mail or by hand delivery.
- 4. The written notice of cancellation, if sent by mail, is effective when deposited in the mail and properly addressed with proper postage.
- 5. The written notice of cancellation need not take any particular form, and however expressed, it is effective if it shows that the student no longer wishes to be bound by the Enrollment Agreement.
- 6. If the Enrollment Agreement is canceled the school will refund the student any money he/she paid, less a registration or administration fee not to exceed \$200.00. If a student withdraws after the cancellation period, a deduction for equipment not returned in good condition would apply.



SCHOOL PERFORMANCE FACT SHEET CALENDAR YEARS 2021 & 2022

Software Development & Programming, Associate of Applied Technology 1220 Clock Hours

On-Time Completion Rates (Graduation Rates)

Includes data for the two calendar years prior to reporting.

Calendar Year	Number of Students Who Began the Program	Students Available for Graduation	Number of On- Time Graduates	On-Time Completion Rate
2021	0	0	0	0%
2022	2	2	2	100%

Student's Initials:	Date:
Initial only after you have	had sufficient time to read and understand the information.

Job Placement Rates (includes data for the two calendar years prior to reporting)

Calendar Year	Number of Students Who Began Program	Number of Graduates	Graduates Available for Employment	Graduates Employed in the Field	Placement Rate % Employed in the Field
2021	0	0	0	0	0%
2022	2	2	2	0	0%

You may obtain from the institution a list of the employment positions determined to be in the field for which a student received education and training. This information can be found at atacollege.edu/info or directly from Career Services.

Student's Initials:	Date:			
Initial only after you ha	ve had sufficie	nt time to read a	nd understand tl	he information.



Gainfully Employed Categories (includes data for the two calendar years prior to reporting)

Part-Time vs. Full-Time Employment

Calendar Year	Graduate Employed in the Field 20-29 Hours Per Week	Graduates Employed in the Field at Least 30 Hours Per Week	Total Graduates Employed in the Field
2021	0	0	0
2022	0	0	0

Single Position vs. Concurrent Aggregated Position

Calendar Year	Graduates Employed in the Field in a Single Position	Graduates Employed in the Field in Concurrent Aggregated Positions	Total Graduates Employed in the Field
2021	0	0	0
2022	0	0	0

Self-Employed / Freelance Positions

Calendar Year	Graduates Employed who are Self- Employed or Working Freelance	Total Graduates Employed in the Field	
2021	0	0	
2022	0	0	

Institutional Employment

Calendar Year	Graduates Employed in the Field who are Employed by the Institution, an Employer Owned by the Institution, or an Employer who Shares Ownership with the Institution.	Total Graduates Employed in the Field
2021	0	0
2022	0	0

Student's Initials:	Date:	

Initial only after you have had sufficient time to read and understand the information.





<u>License Examination Passage Rates (includes data for the two calendar years prior to reporting)</u>

This program does not require state Licensure

Calendar Year	Number of Graduates in Calendar Year	Number of Graduates Taking Exam	Number Who Passed First Available Exam	Number Who Failed First Available Exam	Passage Rate
2021	0	N/A	N/A	N/A	N/A
2022	2	N/A	N/A	N/A	N/A

Licensure examination passage data is not available from the state agency administering the examination. We are unable to collect data from 2 graduates.

Student's Initials:_	Date:	
Initial only after you	u have had sufficient tim	me to read and understand the information.

Salary and Wage Information (includes data for the two calendar years prior to reporting) Annual salary and wages reported for graduates employed in the field.

Calendar Year	Graduates Available for Employment	• •	\$35,001 - \$40,000	\$40,001 - \$45,000	\$50,001 - \$55,000	\$85,001 - \$90,000	No Salary Information Reported
2021	0	0	0	0	0	0	0
2022	2	0	0	0	0	0	0

2022 2 0 0 0 0 0
A list of sources used to substantiate salary disclosures is available from the school. Students may request to view this information from the Career Services department.
Student's Initials:Date: Initial only after you have had sufficient time to read and understand the information.
Cost of Educational Program
Total charges for the program for students completing on time in 2021: \$22,001.00 Total charges may be higher for students that do not complete on time.
Total charges for the program for students completing on time in 2022: \$22,045.00 Total charges may be higher for students that do not complete on time.
Student's Initials:Date: Initial only after you have had sufficient time to read and understand the information.





Federal Student Loan Debt

	Most recent three	The percentage of	The percentage of	The average amount of
	year cohort default	enrolled students in	graduates in	federal student loan
Calendar	rate, as reported by	2021/22 receiving	2021/22 who took	debt of 2021/22
Year(s)	the United State	federal student	out federal student	graduates who took out
	Department of	loans to pay for this	loans to pay for this	federal student loans at
	Education. ¹	program.	program.	this institution.
2021		86%	0%	\$3,538
2022	0%	50%	50%	\$4,423
¹ The percenta	ige of students who defaul	ted on their federal student	loans is called the Cohort I	Default Rate (CDR). It shows
			• ,	on their federal student loans d by the U.S. Department of
Student's In	itials: Date:			
		ent time to read and under	stand the information.	
Education R	egardless of any informati	on you may have relating to	completion rates placeme	ent rates, starting salaries, or
	•	heet contains the information		
noonee exam	r passage rates, and last s		The caronates pareaunt to	
may be direc	cted to the Bureau for Priv	ate Postsecondary Educati	on at 1747 N. Market Blvd,	y answered by the institution Suite 225, Sacramento, CA
95834, www.	bppe.ca.gov, toll-free telep	hone number (888) 370-758	39 or by tax (916) 263-1897.	
Student Nar	ma - Print			
Oludeni Nai	ne - i niit			
Student Sign	nature		Date	
· ·				
School Offic	ial		Date	



Definitions

- "Number of Students Who Began the Program" means the number of students who began a program who were scheduled to complete the program within 100% of the published program length within the reporting calendar year and excludes all students who canceled during the cancellation period.
- "Students Available for Graduation" is the number of students who began the program minus the number of students who have died, been incarcerated, or been called to active military duty.
- "Number of On-time Graduates" is the number of students who completed the program within 100% of the published program length within the reporting calendar year.
- "On-time Completion Rate" is the number of on-time graduates divided by the number of students available for graduation.
- "150% Graduates" is the number of students who completed the program within 150% of the program length (includes on-time graduates).
- "150% Completion Rate" is the number of students who completed the program in the reported calendar year within 150% of the published program length, including on-time graduates, divided by the number of students available for graduation.
- "Graduates Available for Employment" means the number of graduates minus the number of graduates unavailable for employment.
- "Graduates Unavailable for Employment" means the graduates who, after graduation, die, become incarcerated, are
 called to active military duty, are international students who leave the United States or do not have a visa allowing
 employment in the United States, or are continuing their education in an accredited or bureau-approved postsecondary
 institution.
- "Graduates Employed in the Field" means graduates who beginning within six months after a student completes the applicable educational program are gainfully employed, whose employment has been reported, and for whom the institution has documented verification of employment. For occupations for which the state requires passing an examination, the six-month period begins after the announcement of the examination results for the first examination available after a student completes an applicable educational program.
- "Placement Rate Employed in the Field" is calculated by dividing the number of graduates gainfully employed in the field by the number of graduates available for employment.
- "Number of Graduates Taking Exam" is the number of graduates who took the first available exam in the reported calendar year.
- "First Available Exam Date" is the date for the first available exam after a student completes a program.
- "Passage Rate" is calculated by dividing the number of graduates who passed the exam by the number of graduates who took the reported licensing exam.
- "Number Who Passed First Available Exam" is the number of graduates who took and passed the first available licensing exam after completing the program.
- "Salary" is as reported by the graduate or graduate's employer.
- "No Salary Information Reported" is the number of graduates for whom, after making reasonable attempts, the school was not able to obtain salary information.



STUDENT'S RIGHT TO CANCEL

- 1. You have the right to cancel your agreement for a program of instruction, without any penalty or obligations, through attendance at the first class session or the seventh calendar day after enrollment, whichever is later. After the end of the cancellation period, you also have the right to stop school at any time; and you have the right to receive a pro-rata refund if you have completed 60 percent or less of the scheduled hours or days in the current payment period in your program through the last day of attendance.
- Cancellation of this agreement can occur up to:

 Date
- 3. Cancellation may occur when the student provides a written notice of cancellation at the following address: 1810 Gillespie Way, Suite 104, El Cajon, 92020. This can be done by mail or by hand delivery.
- 4. The written notice of cancellation, if sent by mail, is effective when deposited in the mail and properly addressed with proper postage.
- 5. The written notice of cancellation need not take any particular form, and however expressed, it is effective if it shows that the student no longer wishes to be bound by the Enrollment Agreement.
- 6. If the Enrollment Agreement is canceled the school will refund the student any money he/she paid, less a registration or administration fee not to exceed \$200.00. If a student withdraws after the cancellation period, a deduction for equipment not returned in good condition would apply.