SCHOOL PERFORMANCE FACT SHEET CALENDAR YEARS 2021 & 2022

Bachelor of Science in Business Administration (24 Months)

On-Time Completion Rates (Graduation Rates)

Includes data for the two calendar years prior to reporting.

Calendar Year	Number of Students Who Began the Program	Students Available for Graduation	Number of On- Time Graduates	On-Time Completion Rate
2022	0	0	0	0%
2021	3	3	3	100%

Student's Initials:	Date:	
Initial only after v	ou have had sufficient time to read and understand the information	۱.



Job Placement Rates (includes data for the two calendar years prior to reporting)

Calendar	Number of	Number of	Graduates	Graduates	Placement Rate %
Year	Students	Graduates	Available for	Employed in the	Employed in the
	Who		Employment	Field	Field
Began					
	Program				
2022	0	0	0	0	0%
2021	3	3	3	3	100%

You may obtain from the institution a list of the employment positions determined to be in the field for which a student received education and training. (Please See Bachelor's Catalog to obtain this information)

Gainfully Employed Categories (includes data for the two calendar years prior to reporting)

Part-Time vs. Full-Time Employment

Calendar Year	Graduate Employed in the Field 20-29 Hours Per Week	Graduates Employed in the Field at Least 30 Hours Per Week	Total Graduates Employed in the Field
2022	0	0	0
2021	0	3	3

Single Position vs. Concurrent Aggregated Position

	Calendar Year	Graduates Employed in the Field in a Single Position	Graduates Employed in the Field in Concurrent Aggregated Positions	Total Graduates Employed in the Field
	2022	0	0	0
Ī	2021	2	1	3

Self-Employed / Freelance Positions

	Calendar Year	Graduates Employed who are Self- Employed or Working Freelance	Total Graduates Employed in the Field
	2022	0	0
ĺ	2021	0	3

Institutional Employment

Calendar Year	Graduates Employed in the Field who are Employed by the Institution, an Employer Owned by the Institution, or an Employer who Shares Ownership with the Institution.	Total Graduates Employed in the Field
2022	0	0
2021	0	3

Student's Initials:	Date:	 		
Initial only after you	have had sufficient	time to read and	understand th	ne information.

License Examination Passage Rates (includes data for the two calendar years prior to reporting)

Calendar Year	Number of Graduates in Caldenar Year	Number of Graduates Taking Exam	Number Who Passed First Available Exam Exam	Number Who Failed First Available Exam	Passage Rate
2022	N/A	N/A	N/A	N/A	N/A
2021	N/A	N/A	N/A	N/A	N/A

Licensure examination passage data is not available from the state agency administering the examination. We are unable to collect data from 0 graduates.

Student's Initials:	_ Date:
Initial only after you have h	ad sufficient time to read and understand the information.



Salary and Wage Information (includes data for the two calendar years prior to reporting)

Annual salary and wages reported for graduates employed in the field.

Calendar Year	Graduates Available for Employment	Employed in	-	\$35,001 - \$40,000	-	-	-		No Salary Information Reported
2022	0	0	0	0	0	0	0	0	0
2021	3	3	0	0	0	0	1	2	0

A list of sources used to substantiate salary disclosures is available from the school. (Contact Dean via email TLBrown@uwla.edu)

Student's Initials: _____ Date: ____ Initial only after you have had sufficient time to read and understand the information.

Cost of Educational Program

The cost of education shall reflect the following format below:

Total charges for the program for students completing on time in 2021: 27,850 Total charges may be higher for students that do not complete on time

Total charges for the program for students completing on time in 2022: 15,590 Total charges may be higher for students that do not complete on time

Student's Initials: ____ Date: ____ Initial only after you have had sufficient time to read and understand the information.



Federal Student Loan Debt

Calendar Year(s)	Most recent three year cohort default rate, as reported by the United State Department of Education.1	The percentage of enrolled students in 2021/22 receiving federal student loans to pay for this program.	Udi icaciai staaciii	The average amount of federal student loan debt of 2021/22 graduates who took out federal student loans at this institution.
2022	0	33%	0	0
2021	0	0	0	0

¹The percentage of students who defaulted on their federal student loans is called the Cohort Default Rate (CDR). It shows the percentage of this school's students who were more than 270 days (9 months) behind on their federal student loans within three years of when the first payment was due. This is the most recent CDR reported by the U.S. Department of Education

Education.	due. This is the most recent obly reported by the o.o. bepartment of
Student's Initials: Date: Initial only after you have had sufficient time to	
	Postsecondary Education. Regardless of any information you may have ng salaries, or license exam passage rates, this fact sheet contains the
, ,	act sheet that have not been satisfactorily answered by the institution ondary Education at 1747 N. Market Blvd, Suite 225, Sacramento, CA per (888) 370-7589 or by fax (916) 263-1897.
Student Name - Print	_
Student Signature	Date
School Official	Date

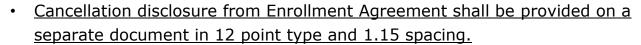
Definitions

- "Number of Students Who Began the Program" means the number of students who began a program who were scheduled to complete the program within 100% of the published program length within the reporting calendar year and excludes all students who cancelled during the cancellation period.
- "Students Available for Graduation" is the number of students who began the program minus the number of students who have died, been incarcerated, or been called to active military duty.
- "Number of On-time Graduates" is the number of students who completed the program within 100% of the published program length within the reporting calendar year.
- "On-time Completion Rate" is the number of on-time graduates divided by the number of students available for graduation.
- "150% Graduates" is the number of students who completed the program within 150% of the program length (includes on-time graduates).
- "150% Completion Rate" is the number of students who completed the program in the reported calendar year within 150% of the published program length, including on-time graduates, divided by the number of students available for graduation.
- "Graduates Available for Employment" means the number of graduates minus the number of graduates unavailable for employment.
- "Graduates Unavailable for Employment" means the graduates who, after graduation, die, become incarcerated, are called to active military duty, are international students that leave the United States or do not have a visa allowing employment in the United States, or are continuing their education in an accredited or bureau-approved postsecondary institution.
- "Graduates Employed in the Field" means graduates who beginning within six months after a student completes the applicable educational program are gainfully employed, whose employment has been reported, and for whom the institution has documented verification of employment. For occupations for which the state requires passing an examination, the six months period begins after the announcement of the examination results for the first examination available after a student completes an applicable educational program.
- "Placement Rate Employed in the Field" is calculated by dividing the number of graduates gainfully employed in the field by the number of graduates available for employment.
- "Number of Graduates Taking Exam" is the number of graduates who took the first available exam in the reported calendar year.



- "First Available Exam Date" is the date for the first available exam after a student completed a program.
- "Passage Rate" is calculated by dividing the number of graduates who passed the exam by the number of graduates who took the reported licensing exam.
- "Number Who Passed First Available Exam" is the number of graduates who took and passed the first available licensing exam after completing the program.
- "Salary" is as reported by graduate or graduate's employer.
- "No Salary Information Reported" is the number of graduates for whom, after making reasonable attempts, the school was not able to obtain salary information.

STUDENT'S RIGHT TO CANCEL



- Caption shall state "STUDENT'S RIGHT TO CANCEL" in bolded 14 point type

STUDENT'S RIGHT TO CANCEL

Each course within the School of Business utilizes a hybrid instructional method.

Students have the right to cancel the enr	ollment agreement and receive a full refund of charges
paid through attendance at the first class	session, or the seventh day after enrollment, whichever
is later. Students have until	_ to exercise their right to cancel or withdraw.
Date	

Cancellation is effective on the date the written notice of cancellation is sent or hand delivered to the Registrar: 9800 S. La Cienega Blvd., 12th Floor, Inglewood, CA 90301. Students may also email their request to cancel to the Registrar at **registrar@uwla.edu**. Refunds will be paid within 45 days of cancellation unless the cancellation occurs after the student has either received class materials, attended the first class session or it has been seven days after enrollment, but prior to those events, in such cases, the institution shall make the refund of all charges paid within 45 days.

- Cancellation must occur within seven days after UWLA admits a student for admission.
- The written notice of cancellation, if sent by mail, is effective on the date when it is deposited in U.S. regular mail properly addressed with proper postage.
- The written notice of cancellation need not take any particular form and, however expressed, it is effective if it shows that the student no longer wishes to be bound by the agreement.

I understand and agree to all of the above terms, conditions, and requirements for cancelling this agreement. _____

Initial

The School of Business shall provide access to the lessons and other materials if the student has fully paid for the educational program. If the School of Business provides access to the lessons and material as the student requests, School of Business shall remain obligated to provide the other educational services and support as previously agreed, but shall not be obligated to pay any refund after access to all of the lessons and materials are granted and on ground meetings commence.

SCHOOL PERFORMANCE FACT SHEET CALENDAR YEARS 2021 & 2022

Bachelor of Science in Business Administration (24 Months)

On-Time Completion Rates (Graduation Rates)

Includes data for the two calendar years prior to reporting.

Calendar Year	Number of Students Who Began the Program	Students Available for Graduation	Number of On- Time Graduates	On-Time Completion Rate
2022	0	0	0	0%
2021	0	0	0	0%

Student's Initials:	Date:	
Initial only after you have	had sufficient time to read and understand the information.	



Job Placement Rates (includes data for the two calendar years prior to reporting)

Calendar	Number of	Number of	Graduates	Graduates	Placement Rate %
Year	Students	Graduates	Available for Employed in the		Employed in the
	Who		Employment Field		Field
	Began				
	Program				
2022	0	0	0	0	0%
2021	0	0	0	0	0%

You may obtain from the institution a list of the employment positions determined to be in the field for which a student received education and training. (Please See Bachelor's Catalog to obtain this information)

Gainfully Employed Categories (includes data for the two calendar years prior to reporting)

Part-Time vs. Full-Time Employment

Calendar Year	Graduate Employed in the Field 20-29 Hours Per Week	Graduates Employed in the Field at Least 30 Hours Per Week	Total Graduates Employed in the Field
2022	0	0	0
2021	0	0	0

Single Position vs. Concurrent Aggregated Position

Calendar Year	Graduates Employed in the Field in a Single Position	Graduates Employed in the Field in Concurrent Aggregated Positions	Total Graduates Employed in the Field
2022	0	0	0
2021	0	0	0

Self-Employed / Freelance Positions

Calendar Year	Graduates Employed who are Self- Employed or Working Freelance	Total Graduates Employed in the Field
2022	0	0
2021	0	0

Institutional Employment

Calendar Year	Graduates Employed in the Field who are Employed by the Institution, an Employer Owned by the Institution, or an Employer who Shares Ownership with the Institution.	Total Graduates Employed in the Field
2022	0	0
2021	0	0

Student's Initials:	Date:	
Initial only after you ha	ave had sufficie	ent time to read and understand the information.

License Examination Passage Rates (includes data for the two calendar years prior to reporting)

Calendar Year	Number of Graduates in Caldenar Year	Number of Graduates Taking Exam	Number Who Passed First Available Exam Exam	Number Who Failed First Available Exam	Passage Rate
2022	N/A	N/A	N/A	N/A	N/A
2021	N/A	N/A	N/A	N/A	N/A

Licensure examination passage data is not available from the state agency administering the examination. We are unable to collect data from 0 graduates.

Student's Initials:	_ Date:
Initial only after you have h	ad sufficient time to read and understand the information.



Salary and Wage Information (includes data for the two calendar years prior to reporting)

Annual salary and wages reported for graduates employed in the field.

Calendar	Graduates	Graduates	\$20,001	\$35,001	\$40,001	\$45,001	\$50,001	4	No Salary
Year	Available for	Employed in	-	-	-	-	-	\$55,001÷	Information
	Employment	Field	\$25,000	\$40,000	\$45,000	\$50,000	\$55,000	150,000	Reported
2022	0	0	0	0	0	0	0	0	0
2021	0	0	0	0	0	0	0	0	0

A list of sources used to substantiate salary disclosures is available from the school. (Contact Dean via email TLBrown@uwla.edu)

Student's Initials: _____ Date: _____
Initial only after you have had sufficient time to read and understand the information.

Cost of Educational Program

The cost of education shall reflect the following format below:

Total charges for the program for students completing on time in 2021: 27,850 Total charges may be higher for students that do not complete on time

Total charges for the program for students completing on time in 2022: 15,590 Total charges may be higher for students that do not complete on time

Student's Initials: _____ Date: _____ Initial only after you have had sufficient time to read and understand the information.



Federal Student Loan Debt

Calendar Year(s)	Most recent three year cohort default rate, as reported by the United State Department of Education.1	The percentage of enrolled students in 2021/22 receiving federal student loans to pay for this program.	Udi icaciai staaciii	The average amount of federal student loan debt of 2021/22 graduates who took out federal student loans at this institution.
2022	0	0	0	0
2021	0	0	0	0

¹The percentage of students who defaulted on their federal student loans is called the Cohort Default Rate (CDR). It shows the percentage of this school's students who were more than 270 days (9 months) behind on their federal student loans within three years of when the first payment was due. This is the most recent CDR reported by the U.S. Department of Education

Education.	due. This is the most recent obly reported by the o.o. bepartment of
Student's Initials: Date: Initial only after you have had sufficient time to	
	Postsecondary Education. Regardless of any information you may have ng salaries, or license exam passage rates, this fact sheet contains the
, ,	act sheet that have not been satisfactorily answered by the institution ondary Education at 1747 N. Market Blvd, Suite 225, Sacramento, CA per (888) 370-7589 or by fax (916) 263-1897.
Student Name - Print	_
Student Signature	Date
School Official	Date


Definitions

- "Number of Students Who Began the Program" means the number of students who began a program who were scheduled to complete the program within 100% of the published program length within the reporting calendar year and excludes all students who cancelled during the cancellation period.
- "Students Available for Graduation" is the number of students who began the program minus the number of students who have died, been incarcerated, or been called to active military duty.
- "Number of On-time Graduates" is the number of students who completed the program within 100% of the published program length within the reporting calendar year.
- "On-time Completion Rate" is the number of on-time graduates divided by the number of students available for graduation.
- "150% Graduates" is the number of students who completed the program within 150% of the program length (includes on-time graduates).
- "150% Completion Rate" is the number of students who completed the program in the reported calendar year within 150% of the published program length, including on-time graduates, divided by the number of students available for graduation.
- "Graduates Available for Employment" means the number of graduates minus the number of graduates unavailable for employment.
- "Graduates Unavailable for Employment" means the graduates who, after graduation, die, become incarcerated, are called to active military duty, are international students that leave the United States or do not have a visa allowing employment in the United States, or are continuing their education in an accredited or bureau-approved postsecondary institution.
- "Graduates Employed in the Field" means graduates who beginning within six months after a student completes the applicable educational program are gainfully employed, whose employment has been reported, and for whom the institution has documented verification of employment. For occupations for which the state requires passing an examination, the six months period begins after the announcement of the examination results for the first examination available after a student completes an applicable educational program.
- "Placement Rate Employed in the Field" is calculated by dividing the number of graduates gainfully employed in the field by the number of graduates available for employment.
- "Number of Graduates Taking Exam" is the number of graduates who took the first available exam in the reported calendar year.



- "First Available Exam Date" is the date for the first available exam after a student completed a program.
- "Passage Rate" is calculated by dividing the number of graduates who passed the exam by the number of graduates who took the reported licensing exam.
- "Number Who Passed First Available Exam" is the number of graduates who took and passed the first available licensing exam after completing the program.
- "Salary" is as reported by graduate or graduate's employer.
- "No Salary Information Reported" is the number of graduates for whom, after making reasonable attempts, the school was not able to obtain salary information.

STUDENT'S RIGHT TO CANCEL



- Caption shall state "STUDENT'S RIGHT TO CANCEL" in bolded 14 point type

STUDENT'S RIGHT TO CANCEL

Each course within the School of Business utilizes a hybrid instructional method.

Students have the right to cancel the enr	ollment agreement and receive a full refund of charges
paid through attendance at the first class	session, or the seventh day after enrollment, whichever
is later. Students have until	_ to exercise their right to cancel or withdraw.
Date	

Cancellation is effective on the date the written notice of cancellation is sent or hand delivered to the Registrar: 9800 S. La Cienega Blvd., 12th Floor, Inglewood, CA 90301. Students may also email their request to cancel to the Registrar at **registrar@uwla.edu**. Refunds will be paid within 45 days of cancellation unless the cancellation occurs after the student has either received class materials, attended the first class session or it has been seven days after enrollment, but prior to those events, in such cases, the institution shall make the refund of all charges paid within 45 days.

- Cancellation must occur within seven days after UWLA admits a student for admission.
- The written notice of cancellation, if sent by mail, is effective on the date when it is deposited in U.S. regular mail properly addressed with proper postage.
- The written notice of cancellation need not take any particular form and, however expressed, it is effective if it shows that the student no longer wishes to be bound by the agreement.

I understand and agree to all of the above terms, conditions, and requirements for cancelling this agreement. _____

Initial

The School of Business shall provide access to the lessons and other materials if the student has fully paid for the educational program. If the School of Business provides access to the lessons and material as the student requests, School of Business shall remain obligated to provide the other educational services and support as previously agreed, but shall not be obligated to pay any refund after access to all of the lessons and materials are granted and on ground meetings commence.

SCHOOL PERFORMANCE FACT SHEET CALENDAR YEARS 2021 & 2022

Business Management Specialization-15 Semester Credits (7 Months)

On-Time Completion Rates (Graduation Rates)

Includes data for the two calendar years prior to reporting.

Calendar Year	Number of Students Who Began the Program	Students Available for Graduation	Number of On- Time Graduates	On-Time Completion Rate
2022	0	0	0	0%
2021	0	0	0	0%

Student's Initials: _	Date:	
Initial only after you	have had sufficient time to re	ad and understand the information.



Job Placement Rates (includes data for the two calendar years prior to reporting)

Calendar	Number of	Number of	Graduates	Graduates	Placement Rate %
Year	Students	Graduates	Available for	Employed in the	Employed in the
	Who		Employment	Field	Field
	Began				
	Program				
2022	0	0	0	0	0
2021	0	0	0	0	0

You may obtain from the institution a list of the employment positions determined to be in the field for which a student received education and training. (Please See the UWLA Catalog to obtain this information)

Gainfully Employed Categories (includes data for the two calendar years prior to reporting)

Part-Time vs. Full-Time Employment

Calendar Year	Graduate Employed in the Field 20-29 Hours Per Week	Graduates Employed in the Field at Least 30 Hours Per Week	Total Graduates Employed in the Field
2022	0	0	0
2021	0	0	0

Single Position vs. Concurrent Aggregated Position

	Calendar Year	Graduates Employed in the Field in a Single Position	Graduates Employed in the Field in Concurrent Aggregated Positions	Total Graduates Employed in the Field
	2022	0	0	0
Ī	2021	0	0	0

Self-Employed / Freelance Positions

Calendar Year	Graduates Employed who are Self- Employed or Working Freelance	Total Graduates Employed in the Field
2022	0	0
2021	0	0

Institutional Employment

Calendar Year	Graduates Employed in the Field who are Employed by the Institution, an Employer Owned by the Institution, or an Employer who Shares Ownership with the Institution.	Total Graduates Employed in the Field
2022	0	0
2021	0	0

Student's Initials:	Date:	
Initial only after you ha	ave had sufficie	ent time to read and understand the information.

License Examination Passage Rates (includes data for the two calendar years prior to reporting)

Calendar Year	Number of Graduates in Caldenar Year	Number of Graduates Taking Exam	Number Who Passed First Available Exam Exam	Number Who Failed First Available Exam	Passage Rate
2022	N/A	N/A	N/A	N/A	N/A
2021	N/A	N/A	N/A	N/A	N/A

Licensure examination passage data is not available from the state agency administering the examination. We are unable to collect data from 0 graduates.

Student's Initials:	Date:
Initial only after you have I	nad sufficient time to read and understand the information.



Salary and Wage Information (includes data for the two calendar years prior to reporting)

Annual salary and wages reported for graduates employed in the field.

Calendar Year	Graduates Available for Employment	Employed in	-	\$35,001 - \$40,000	-	-	-		No Salary Information Reported
2022	0	0	0	0	0	0	0	0	0
2021	0	0	0	0	0	0	0	0	0

A list of sources used to substantiate salary disclosures is available from the school. (Contact Dean via email TLBrown@uwla.edu)

Student's Initials: ____ Date: ____ Initial only after you have had sufficient time to read and understand the information.

Cost of Educational Program

The cost of education shall reflect the following format below:

Total charges for the program for students completing on time in 2021: 9,970

Total charges may be higher for students that do not complete on time

Total charges for the program for students completing on time in 2022: 3,981

Total charges may be higher for students that do not complete on time

Student's Initials: ____ Date: ____ Initial only after you have had sufficient time to read and understand the information.



Federal Student Loan Debt

Calendar Year(s)	Most recent three year cohort default rate, as reported by the United State Department of Education.1	The percentage of enrolled students in 2020/22 receiving federal student loans to pay for this program.	Uul ieueiai Sluueiil	The average amount of federal student loan debt of 2021/22 graduates who took out federal student loans at this institution.
2022	0	0	0	0
2021	0	0	0	0

The percentage of students who defaulted on their federal student loans is called the Cohort Default Rate (CDR). It shows the percentage of this school's students who were more than 270 days (9 months) behind on their federal student loans within three years of when the first payment was due. This is the most recent CDR reported by the U.S. Department of Education

Education.	add. This is the most resent out reported by the c.e. Department of
Student's Initials: Date: Initial only after you have had sufficient time to r	
	ostsecondary Education. Regardless of any information you may have ng salaries, or license exam passage rates, this fact sheet contains the
• •	act sheet that have not been satisfactorily answered by the institution indary Education at 1747 N. Market Blvd, Suite 225, Sacramento, CA er (888) 370-7589 or by fax (916) 263-1897.
Student Name - Print	_
Student Signature	Date
School Official	 Date


Definitions

- "Number of Students Who Began the Program" means the number of students who began a program who were scheduled to complete the program within 100% of the published program length within the reporting calendar year and excludes all students who cancelled during the cancellation period.
- "Students Available for Graduation" is the number of students who began the program minus the number of students who have died, been incarcerated, or been called to active military duty.
- "Number of On-time Graduates" is the number of students who completed the program within 100% of the published program length within the reporting calendar year.
- "On-time Completion Rate" is the number of on-time graduates divided by the number of students available for graduation.
- "150% Graduates" is the number of students who completed the program within 150% of the program length (includes on-time graduates).
- "150% Completion Rate" is the number of students who completed the program in the reported calendar year within 150% of the published program length, including on-time graduates, divided by the number of students available for graduation.
- "Graduates Available for Employment" means the number of graduates minus the number of graduates unavailable for employment.
- "Graduates Unavailable for Employment" means the graduates who, after graduation, die, become incarcerated, are called to active military duty, are international students that leave the United States or do not have a visa allowing employment in the United States, or are continuing their education in an accredited or bureau-approved postsecondary institution.
- "Graduates Employed in the Field" means graduates who beginning within six months after a student completes the applicable educational program are gainfully employed, whose employment has been reported, and for whom the institution has documented verification of employment. For occupations for which the state requires passing an examination, the six months period begins after the announcement of the examination results for the first examination available after a student completes an applicable educational program.
- "Placement Rate Employed in the Field" is calculated by dividing the number of graduates gainfully employed in the field by the number of graduates available for employment.
- "Number of Graduates Taking Exam" is the number of graduates who took the first available exam in the reported calendar year.



- "First Available Exam Date" is the date for the first available exam after a student completed a program.
- "Passage Rate" is calculated by dividing the number of graduates who passed the exam by the number of graduates who took the reported licensing exam.
- "Number Who Passed First Available Exam" is the number of graduates who took and passed the first available licensing exam after completing the program.
- "Salary" is as reported by graduate or graduate's employer.
- "No Salary Information Reported" is the number of graduates for whom, after making reasonable attempts, the school was not able to obtain salary information.

STUDENT'S RIGHT TO CANCEL



- Caption shall state "STUDENT'S RIGHT TO CANCEL" in bolded 14 point type

STUDENT'S RIGHT TO CANCEL

Each course within the School of Business utilizes a hybrid instructional method.

Students have the right to cancel the enr	ollment agreement and receive a full refund of charges
paid through attendance at the first class	session, or the seventh day after enrollment, whichever
is later. Students have until	_ to exercise their right to cancel or withdraw.
Date	

Cancellation is effective on the date the written notice of cancellation is sent or hand delivered to the Registrar: 9800 S. La Cienega Blvd., 12th Floor, Inglewood, CA 90301. Students may also email their request to cancel to the Registrar at **registrar@uwla.edu**. Refunds will be paid within 45 days of cancellation unless the cancellation occurs after the student has either received class materials, attended the first class session or it has been seven days after enrollment, but prior to those events, in such cases, the institution shall make the refund of all charges paid within 45 days.

- Cancellation must occur within seven days after UWLA admits a student for admission.
- The written notice of cancellation, if sent by mail, is effective on the date when it is deposited in U.S. regular mail properly addressed with proper postage.
- The written notice of cancellation need not take any particular form and, however expressed, it is effective if it shows that the student no longer wishes to be bound by the agreement.

I understand and agree to all of the above terms, conditions, and requirements for cancelling this agreement. _____

Initial

The School of Business shall provide access to the lessons and other materials if the student has fully paid for the educational program. If the School of Business provides access to the lessons and material as the student requests, School of Business shall remain obligated to provide the other educational services and support as previously agreed, but shall not be obligated to pay any refund after access to all of the lessons and materials are granted and on ground meetings commence.

SCHOOL PERFORMANCE FACT SHEET CALENDAR YEARS 2021 & 2022

Health Care Management Specialization-15 Semester Credits (7 Months)

On-Time Completion Rates (Graduation Rates)

Includes data for the two calendar years prior to reporting.

Calendar Year	Number of Students Who Began the Program	Students Available for Graduation	Number of On- Time Graduates	On-Time Completion Rate
2022	0	0	0	0%
2021	0	0	0	0%

Student's Initials:	Date:	
Initial only after you h	ave had sufficient time to read and un	derstand the information.



Job Placement Rates (includes data for the two calendar years prior to reporting)

Calendar	Number of	Number of	Graduates	Graduates	Placement Rate %
Year	Students	Graduates	Available for	Employed in the	Employed in the
	Who		Employment	Field	Field
	Began				
	Program				
2022	0	0	0	0	0
2021	0	0	0	0	0

You may obtain from the institution a list of the employment positions determined to be in the field for which a student received education and training. (Please See the UWLA Catalog to obtain this information)

Gainfully Employed Categories (includes data for the two calendar years prior to reporting)

Part-Time vs. Full-Time Employment

Calendar Year	Graduate Employed in the Field 20-29 Hours Per Week	Graduates Employed in the Field at Least 30 Hours Per Week	Total Graduates Employed in the Field
2022	0	0	0
2021	0	0	0

Single Position vs. Concurrent Aggregated Position

	Calendar Year	Graduates Employed in the Field in a Single Position	Graduates Employed in the Field in Concurrent Aggregated Positions	Total Graduates Employed in the Field
	2022	0	0	0
Ī	2021	0	0	0

Self-Employed / Freelance Positions

Calendar Year	Graduates Employed who are Self- Employed or Working Freelance	Total Graduates Employed in the Field
2022	0	0
2021	0	0

Institutional Employment

Calendar Year	Graduates Employed in the Field who are Employed by the Institution, an Employer Owned by the Institution, or an Employer who Shares Ownership with the Institution.	Total Graduates Employed in the Field
2022	0	0
2021	0	0

Student's Initials:	Date:	
Initial only after you ha	ave had sufficie	ent time to read and understand the information.

License Examination Passage Rates (includes data for the two calendar years prior to reporting)

Calendar Year	Number of Graduates in Caldenar Year	Number of Graduates Taking Exam	Number Who Passed First Available Exam Exam	Number Who Failed First Available Exam	Passage Rate
2022	N/A	N/A	N/A	N/A	N/A
2021	N/A	N/A	N/A	N/A	N/A

Licensure examination passage data is not available from the state agency administering the examination. We are unable to collect data from 0 graduates.

Student's Initials:	_ Date:
Initial only after you have h	ad sufficient time to read and understand the information.



Salary and Wage Information (includes data for the two calendar years prior to reporting)

Annual salary and wages reported for graduates employed in the field.

Calendar Year	Graduates Available for Employment	Employed in	-	\$35,001 - \$40,000	-	-	-		No Salary Information Reported
2022	0	0	0	0	0	0	0	0	0
2021	0	0	0	0	0	0	0	0	0

A list of sources used to substantiate salary disclosures is available from the school. (Contact Dean via email TLBrown@uwla.edu)

Student's Initials: ____ Date: ____ Initial only after you have had sufficient time to read and understand the information.

Cost of Educational Program

The cost of education shall reflect the following format below:

Total charges for the program for students completing on time in 2021: 9,970

Total charges may be higher for students that do not complete on time

Total charges for the program for students completing on time in 2022: 3,981

Total charges may be higher for students that do not complete on time

Student's Initials: ____ Date: ____ Initial only after you have had sufficient time to read and understand the information.



Federal Student Loan Debt

Calendar Year(s)	Most recent three year cohort default rate, as reported by the United State Department of Education.1	The percentage of enrolled students in 2021/22 receiving federal student loans to pay for this program.	Uut ledelal Studelit	The average amount of federal student loan debt of 2021/22 graduates who took out federal student loans at this institution.
2022	0	0	0	0
2021	0	0	0	0

¹The percentage of students who defaulted on their federal student loans is called the Cohort Default Rate (CDR). It shows the percentage of this school's students who were more than 270 days (9 months) behind on their federal student loans within three years of when the first payment was due. This is the most recent CDR reported by the U.S. Department of Education

Education.	ade. This is the most recent obty reported by the o.o. Department of
Student's Initials: Date: Initial only after you have had sufficient time to r	read and understand the information.
	ostsecondary Education. Regardless of any information you may have ng salaries, or license exam passage rates, this fact sheet contains the
, ,	nct sheet that have not been satisfactorily answered by the institution indary Education at 1747 N. Market Blvd, Suite 225, Sacramento, CA er (888) 370-7589 or by fax (916) 263-1897.
Student Name - Print	_
Student Signature	Date
School Official	Date


Definitions

- "Number of Students Who Began the Program" means the number of students who began a program who were scheduled to complete the program within 100% of the published program length within the reporting calendar year and excludes all students who cancelled during the cancellation period.
- "Students Available for Graduation" is the number of students who began the program minus the number of students who have died, been incarcerated, or been called to active military duty.
- "Number of On-time Graduates" is the number of students who completed the program within 100% of the published program length within the reporting calendar year.
- "On-time Completion Rate" is the number of on-time graduates divided by the number of students available for graduation.
- "150% Graduates" is the number of students who completed the program within 150% of the program length (includes on-time graduates).
- "150% Completion Rate" is the number of students who completed the program in the reported calendar year within 150% of the published program length, including on-time graduates, divided by the number of students available for graduation.
- "Graduates Available for Employment" means the number of graduates minus the number of graduates unavailable for employment.
- "Graduates Unavailable for Employment" means the graduates who, after graduation, die, become incarcerated, are called to active military duty, are international students that leave the United States or do not have a visa allowing employment in the United States, or are continuing their education in an accredited or bureau-approved postsecondary institution.
- "Graduates Employed in the Field" means graduates who beginning within six months after a student completes the applicable educational program are gainfully employed, whose employment has been reported, and for whom the institution has documented verification of employment. For occupations for which the state requires passing an examination, the six months period begins after the announcement of the examination results for the first examination available after a student completes an applicable educational program.
- "Placement Rate Employed in the Field" is calculated by dividing the number of graduates gainfully employed in the field by the number of graduates available for employment.
- "Number of Graduates Taking Exam" is the number of graduates who took the first available exam in the reported calendar year.



- "First Available Exam Date" is the date for the first available exam after a student completed a program.
- "Passage Rate" is calculated by dividing the number of graduates who passed the exam by the number of graduates who took the reported licensing exam.
- "Number Who Passed First Available Exam" is the number of graduates who took and passed the first available licensing exam after completing the program.
- "Salary" is as reported by graduate or graduate's employer.
- "No Salary Information Reported" is the number of graduates for whom, after making reasonable attempts, the school was not able to obtain salary information.

STUDENT'S RIGHT TO CANCEL



- Caption shall state "STUDENT'S RIGHT TO CANCEL" in bolded 14 point type

STUDENT'S RIGHT TO CANCEL

Each course within the School of Business utilizes a hybrid instructional method.

Students have the right to cancel the enr	ollment agreement and receive a full refund of charges
paid through attendance at the first class	session, or the seventh day after enrollment, whichever
is later. Students have until	_ to exercise their right to cancel or withdraw.
Date	

Cancellation is effective on the date the written notice of cancellation is sent or hand delivered to the Registrar: 9800 S. La Cienega Blvd., 12th Floor, Inglewood, CA 90301. Students may also email their request to cancel to the Registrar at **registrar@uwla.edu**. Refunds will be paid within 45 days of cancellation unless the cancellation occurs after the student has either received class materials, attended the first class session or it has been seven days after enrollment, but prior to those events, in such cases, the institution shall make the refund of all charges paid within 45 days.

- Cancellation must occur within seven days after UWLA admits a student for admission.
- The written notice of cancellation, if sent by mail, is effective on the date when it is deposited in U.S. regular mail properly addressed with proper postage.
- The written notice of cancellation need not take any particular form and, however expressed, it is effective if it shows that the student no longer wishes to be bound by the agreement.

I understand and agree to all of the above terms, conditions, and requirements for cancelling this agreement. _____

Initial

The School of Business shall provide access to the lessons and other materials if the student has fully paid for the educational program. If the School of Business provides access to the lessons and material as the student requests, School of Business shall remain obligated to provide the other educational services and support as previously agreed, but shall not be obligated to pay any refund after access to all of the lessons and materials are granted and on ground meetings commence.

SCHOOL PERFORMANCE FACT SHEET CALENDAR YEARS 2021 & 2022

Human Resource Management Specialization-15 Semester Credits (7 Months)

On-Time Completion Rates (Graduation Rates)

Includes data for the two calendar years prior to reporting.

Calendar Year	Number of Students Who Began the Program	Students Available for Graduation	Number of On- Time Graduates	On-Time Completion Rate
2022	0	0	0	0%
2021	0	0	0	0%

Student's Initials: _	Date:	
Initial only after you	have had sufficient time to re	ad and understand the information.



Job Placement Rates (includes data for the two calendar years prior to reporting)

Calendar	Number of	Number of	Graduates	Graduates	Placement Rate %
Year	Students	Graduates	Available for	Employed in the	Employed in the
	Who		Employment	Field	Field
	Began				
	Program				
2022	0	0	0	0	0
2021	0	0	0	0	0

You may obtain from the institution a list of the employment positions determined to be in the field for which a student received education and training. (Please See the UWLA Catalog to obtain this information)

Gainfully Employed Categories (includes data for the two calendar years prior to reporting)

Part-Time vs. Full-Time Employment

Calendar Year	Graduate Employed in the Field 20-29 Hours Per Week	Graduates Employed in the Field at Least 30 Hours Per Week	Total Graduates Employed in the Field
2022	0	0	0
2021	0	0	0

Single Position vs. Concurrent Aggregated Position

	Calendar Year	Graduates Employed in the Field in a Single Position	Graduates Employed in the Field in Concurrent Aggregated Positions	Total Graduates Employed in the Field
	2022	0	0	0
Ī	2021	0	0	0

Self-Employed / Freelance Positions

Calendar Year	Graduates Employed who are Self- Employed or Working Freelance	Total Graduates Employed in the Field
2022	0	0
2021	0	0

Institutional Employment

Calendar Year	Graduates Employed in the Field who are Employed by the Institution, an Employer Owned by the Institution, or an Employer who Shares Ownership with the Institution.	Total Graduates Employed in the Field
2022	0	0
2021	0	0

Student's Initials: _	Date:	
Initial only after you	have had sufficien	nt time to read and understand the information.

License Examination Passage Rates (includes data for the two calendar years prior to reporting)

Calendar Year	Number of Graduates in Caldenar Year	Number of Graduates Taking Exam	Number Who Passed First Available Exam Exam	Number Who Failed First Available Exam	Passage Rate
2022	N/A	N/A	N/A	N/A	N/A
2021	N/A	N/A	N/A	N/A	N/A

Licensure examination passage data is not available from the state agency administering the examination. We are unable to collect data from 0 graduates.

Student's Initials:	_ Date:
Initial only after you have h	nad sufficient time to read and understand the information.



Salary and Wage Information (includes data for the two calendar years prior to reporting)

Annual salary and wages reported for graduates employed in the field.

Calendar Year	Graduates Available for Employment	Employed in	-	\$35,001 - \$40,000	-	-	-		No Salary Information Reported
2022	0	0	0	0	0	0	0	0	0
2021	0	0	0	0	0	0	0	0	0

A list of sources used to substantiate salary disclosures is available from the school. (Contact Dean via email TLBrown@uwla.edu)

Student's Initials: ____ Date: ____ Initial only after you have had sufficient time to read and understand the information.

Cost of Educational Program

The cost of education shall reflect the following format below:

Total charges for the program for students completing on time in 2021: 9,970

Total charges may be higher for students that do not complete on time

Total charges for the program for students completing on time in 2022: 3,981

Total charges may be higher for students that do not complete on time

Student's Initials: ____ Date: ____ Initial only after you have had sufficient time to read and understand the information.



Federal Student Loan Debt

Calendar Year(s)	Most recent three year cohort default rate, as reported by the United State Department of Education.1	The percentage of enrolled students in 2021/22 receiving federal student loans to pay for this program.	Out icaciai studciit	The average amount of federal student loan debt of 2021/22 graduates who took out federal student loans at this institution.
2022	0	0	0	0
20210	0	0	0	0

¹The percentage of students who defaulted on their federal student loans is called the Cohort Default Rate (CDR). It shows the percentage of this school's students who were more than 270 days (9 months) behind on their federal student loans within three years of when the first payment was due. This is the most recent CDR reported by the U.S. Department of Education

Education.	due. This is the most recent obly reported by the o.o. bepartment of
Student's Initials: Date: Initial only after you have had sufficient time to	
	Postsecondary Education. Regardless of any information you may have ng salaries, or license exam passage rates, this fact sheet contains the
, ,	act sheet that have not been satisfactorily answered by the institution ondary Education at 1747 N. Market Blvd, Suite 225, Sacramento, CA per (888) 370-7589 or by fax (916) 263-1897.
Student Name - Print	_
Student Signature	Date
School Official	 Date


Definitions

- "Number of Students Who Began the Program" means the number of students who began a program who were scheduled to complete the program within 100% of the published program length within the reporting calendar year and excludes all students who cancelled during the cancellation period.
- "Students Available for Graduation" is the number of students who began the program minus the number of students who have died, been incarcerated, or been called to active military duty.
- "Number of On-time Graduates" is the number of students who completed the program within 100% of the published program length within the reporting calendar year.
- "On-time Completion Rate" is the number of on-time graduates divided by the number of students available for graduation.
- "150% Graduates" is the number of students who completed the program within 150% of the program length (includes on-time graduates).
- "150% Completion Rate" is the number of students who completed the program in the reported calendar year within 150% of the published program length, including on-time graduates, divided by the number of students available for graduation.
- "Graduates Available for Employment" means the number of graduates minus the number of graduates unavailable for employment.
- "Graduates Unavailable for Employment" means the graduates who, after graduation, die, become incarcerated, are called to active military duty, are international students that leave the United States or do not have a visa allowing employment in the United States, or are continuing their education in an accredited or bureau-approved postsecondary institution.
- "Graduates Employed in the Field" means graduates who beginning within six months after a student completes the applicable educational program are gainfully employed, whose employment has been reported, and for whom the institution has documented verification of employment. For occupations for which the state requires passing an examination, the six months period begins after the announcement of the examination results for the first examination available after a student completes an applicable educational program.
- "Placement Rate Employed in the Field" is calculated by dividing the number of graduates gainfully employed in the field by the number of graduates available for employment.
- "Number of Graduates Taking Exam" is the number of graduates who took the first available exam in the reported calendar year.



- "First Available Exam Date" is the date for the first available exam after a student completed a program.
- "Passage Rate" is calculated by dividing the number of graduates who passed the exam by the number of graduates who took the reported licensing exam.
- "Number Who Passed First Available Exam" is the number of graduates who took and passed the first available licensing exam after completing the program.
- "Salary" is as reported by graduate or graduate's employer.
- "No Salary Information Reported" is the number of graduates for whom, after making reasonable attempts, the school was not able to obtain salary information.

STUDENT'S RIGHT TO CANCEL



- Caption shall state "STUDENT'S RIGHT TO CANCEL" in bolded 14 point type

STUDENT'S RIGHT TO CANCEL

Each course within the School of Business utilizes a hybrid instructional method.

Students have the right to cancel the enr	ollment agreement and receive a full refund of charges
paid through attendance at the first class	session, or the seventh day after enrollment, whichever
is later. Students have until	_ to exercise their right to cancel or withdraw.
Date	

Cancellation is effective on the date the written notice of cancellation is sent or hand delivered to the Registrar: 9800 S. La Cienega Blvd., 12th Floor, Inglewood, CA 90301. Students may also email their request to cancel to the Registrar at **registrar@uwla.edu**. Refunds will be paid within 45 days of cancellation unless the cancellation occurs after the student has either received class materials, attended the first class session or it has been seven days after enrollment, but prior to those events, in such cases, the institution shall make the refund of all charges paid within 45 days.

- Cancellation must occur within seven days after UWLA admits a student for admission.
- The written notice of cancellation, if sent by mail, is effective on the date when it is deposited in U.S. regular mail properly addressed with proper postage.
- The written notice of cancellation need not take any particular form and, however expressed, it is effective if it shows that the student no longer wishes to be bound by the agreement.

I understand and agree to all of the above terms, conditions, and requirements for cancelling this agreement. _____

Initial

The School of Business shall provide access to the lessons and other materials if the student has fully paid for the educational program. If the School of Business provides access to the lessons and material as the student requests, School of Business shall remain obligated to provide the other educational services and support as previously agreed, but shall not be obligated to pay any refund after access to all of the lessons and materials are granted and on ground meetings commence.

SCHOOL PERFORMANCE FACT SHEET CALENDAR YEARS 2021 & 2022

Law Enforcement Specialization - 15 Semester Credits (7 Months)

On-Time Completion Rates (Graduation Rates)

Includes data for the two calendar years prior to reporting.

Calendar Year	Number of Students Who Began the Program	Students Available for Graduation	Number of On- Time Graduates	On-Time Completion Rate
2022	0	0	0	0%
2021	0	0	0	0%

Student's Initials:	Date:	
Initial only after you have	had sufficient time to read and understand the information.	



Job Placement Rates (includes data for the two calendar years prior to reporting)

Calendar	Number of	Number of	Graduates	Graduates	Placement Rate %
Year	Students	Graduates	Available for	Employed in the	Employed in the
	Who		Employment Field		Field
	Began				
	Program				
2022	0	0	0	0	0
2021	0	0	0	0	0

You may obtain from the institution a list of the employment positions determined to be in the field for which a student received education and training. (Please See the UWLA Catalog to obtain this information)

Gainfully Employed Categories (includes data for the two calendar years prior to reporting)

Part-Time vs. Full-Time Employment

Calendar Year Graduate Employed in the Field 20-29 Hours Per Week		Graduates Employed in the Field at Least 30 Hours Per Week	Total Graduates Employed in the Field
2022	0	0	0
2021	0	0	0

Single Position vs. Concurrent Aggregated Position

	Calendar Year	Graduates Employed in the Field in a Single Position	Graduates Employed in the Field in Concurrent Aggregated Positions	Total Graduates Employed in the Field
	2022	0	0	0
Ī	2021	0	0	0

Self-Employed / Freelance Positions

Calendar Year	Graduates Employed who are Self- Employed or Working Freelance	Total Graduates Employed in the Field
2022	0	0
2021	0	0

Institutional Employment

Calendar Year	Graduates Employed in the Field who are Employed by the Institution, an Employer Owned by the Institution, or an Employer who Shares Ownership with the Institution.	Total Graduates Employed in the Field
2022	0	0
2021	0	0

Student's Initials:	Date:	
Initial only after you ha	ave had sufficie	ent time to read and understand the information.

License Examination Passage Rates (includes data for the two calendar years prior to reporting)

Calendar Year	Number of Graduates in Caldenar Year	Number of Graduates Taking Exam	Number Who Passed First Available Exam Exam	Number Who Failed First Available Exam	Passage Rate
2022	N/A	N/A	N/A	N/A	N/A
2021	N/A	N/A	N/A	N/A	N/A

Licensure examination passage data is not available from the state agency administering the examination. We are unable to collect data from 0 graduates.

Student's Initials:	_ Date:
Initial only after you have h	ad sufficient time to read and understand the information.



Salary and Wage Information (includes data for the two calendar years prior to reporting)

Annual salary and wages reported for graduates employed in the field.

Calendar Year	Graduates Available for Employment	Employed in	-	\$35,001 - \$40,000	-	-	-		No Salary Information Reported
2022	0	0	0	0	0	0	0	0	0
2021	0	0	0	0	0	0	0	0	0

A list of sources used to substantiate salary disclosures is available from the school. (Contact Dean via email TLBrown@uwla.edu)

Student's Initials: ____ Date: ____ Initial only after you have had sufficient time to read and understand the information.

Cost of Educational Program

The cost of education shall reflect the following format below:

Total charges for the program for students completing on time in 2021: 9,970

Total charges may be higher for students that do not complete on time

Total charges for the program for students completing on time in 2022: 3,981

Total charges may be higher for students that do not complete on time

Student's Initials: ____ Date: ____ Initial only after you have had sufficient time to read and understand the information.



Federal Student Loan Debt

Calendar Year(s)	Most recent three year cohort default rate, as reported by the United State Department of Education.1	The percentage of enrolled students in 2021/22 receiving federal student loans to pay for this program.	Uut ledelal Studelit	The average amount of federal student loan debt of 2021/22 graduates who took out federal student loans at this institution.
2022	0	0	0	0
2021	0	0	0	0

¹The percentage of students who defaulted on their federal student loans is called the Cohort Default Rate (CDR). It shows the percentage of this school's students who were more than 270 days (9 months) behind on their federal student loans within three years of when the first payment was due. This is the most recent CDR reported by the U.S. Department of Education

Education.	ade. This is the most recent obty reported by the o.o. Department of
Student's Initials: Date: Initial only after you have had sufficient time to r	read and understand the information.
	ostsecondary Education. Regardless of any information you may have ng salaries, or license exam passage rates, this fact sheet contains the
, ,	nct sheet that have not been satisfactorily answered by the institution indary Education at 1747 N. Market Blvd, Suite 225, Sacramento, CA er (888) 370-7589 or by fax (916) 263-1897.
Student Name - Print	_
Student Signature	Date
School Official	Date


Definitions

- "Number of Students Who Began the Program" means the number of students who began a program who were scheduled to complete the program within 100% of the published program length within the reporting calendar year and excludes all students who cancelled during the cancellation period.
- "Students Available for Graduation" is the number of students who began the program minus the number of students who have died, been incarcerated, or been called to active military duty.
- "Number of On-time Graduates" is the number of students who completed the program within 100% of the published program length within the reporting calendar year.
- "On-time Completion Rate" is the number of on-time graduates divided by the number of students available for graduation.
- "150% Graduates" is the number of students who completed the program within 150% of the program length (includes on-time graduates).
- "150% Completion Rate" is the number of students who completed the program in the reported calendar year within 150% of the published program length, including on-time graduates, divided by the number of students available for graduation.
- "Graduates Available for Employment" means the number of graduates minus the number of graduates unavailable for employment.
- "Graduates Unavailable for Employment" means the graduates who, after graduation, die, become incarcerated, are called to active military duty, are international students that leave the United States or do not have a visa allowing employment in the United States, or are continuing their education in an accredited or bureau-approved postsecondary institution.
- "Graduates Employed in the Field" means graduates who beginning within six months after a student completes the applicable educational program are gainfully employed, whose employment has been reported, and for whom the institution has documented verification of employment. For occupations for which the state requires passing an examination, the six months period begins after the announcement of the examination results for the first examination available after a student completes an applicable educational program.
- "Placement Rate Employed in the Field" is calculated by dividing the number of graduates gainfully employed in the field by the number of graduates available for employment.
- "Number of Graduates Taking Exam" is the number of graduates who took the first available exam in the reported calendar year.



- "First Available Exam Date" is the date for the first available exam after a student completed a program.
- "Passage Rate" is calculated by dividing the number of graduates who passed the exam by the number of graduates who took the reported licensing exam.
- "Number Who Passed First Available Exam" is the number of graduates who took and passed the first available licensing exam after completing the program.
- "Salary" is as reported by graduate or graduate's employer.
- "No Salary Information Reported" is the number of graduates for whom, after making reasonable attempts, the school was not able to obtain salary information.

STUDENT'S RIGHT TO CANCEL



- Caption shall state "STUDENT'S RIGHT TO CANCEL" in bolded 14 point type

STUDENT'S RIGHT TO CANCEL

Each course within the School of Business utilizes a hybrid instructional method.

Students have the right to cancel the enr	ollment agreement and receive a full refund of charges
paid through attendance at the first class	session, or the seventh day after enrollment, whichever
is later. Students have until	_ to exercise their right to cancel or withdraw.
Date	

Cancellation is effective on the date the written notice of cancellation is sent or hand delivered to the Registrar: 9800 S. La Cienega Blvd., 12th Floor, Inglewood, CA 90301. Students may also email their request to cancel to the Registrar at **registrar@uwla.edu**. Refunds will be paid within 45 days of cancellation unless the cancellation occurs after the student has either received class materials, attended the first class session or it has been seven days after enrollment, but prior to those events, in such cases, the institution shall make the refund of all charges paid within 45 days.

- Cancellation must occur within seven days after UWLA admits a student for admission.
- The written notice of cancellation, if sent by mail, is effective on the date when it is deposited in U.S. regular mail properly addressed with proper postage.
- The written notice of cancellation need not take any particular form and, however expressed, it is effective if it shows that the student no longer wishes to be bound by the agreement.

I understand and agree to all of the above terms, conditions, and requirements for cancelling this agreement. _____

Initial

The School of Business shall provide access to the lessons and other materials if the student has fully paid for the educational program. If the School of Business provides access to the lessons and material as the student requests, School of Business shall remain obligated to provide the other educational services and support as previously agreed, but shall not be obligated to pay any refund after access to all of the lessons and materials are granted and on ground meetings commence.

SCHOOL PERFORMANCE FACT SHEET CALENDAR YEARS 2021 & 2022

Legal Studies Specialization - 15 Semester Credits (7 Months)

On-Time Completion Rates (Graduation Rates)

Includes data for the two calendar years prior to reporting.

Calendar Year	Number of Students Who Began the Program	Students Available for Graduation	Number of On- Time Graduates	On-Time Completion Rate
2022	0	0	0	0%
2021	0	0	0	0%

Student's Initials:	Date:	
Initial only after you h	ave had sufficient time to read and un	derstand the information.



Job Placement Rates (includes data for the two calendar years prior to reporting)

Calendar	Number of	Number of	Graduates	Graduates	Placement Rate %
Year	Students	Graduates	Available for	Employed in the	Employed in the
	Who		Employment	Field	Field
	Began				
	Program				
2022	0	0	0	0	0
2021	0	0	0	0	0

You may obtain from the institution a list of the employment positions determined to be in the field for which a student received education and training. (Please See the UWLA Catalog to obtain this information)

Gainfully Employed Categories (includes data for the two calendar years prior to reporting)

Part-Time vs. Full-Time Employment

Calendar Year	Graduate Employed in the Field 20-29 Hours Per Week	Graduates Employed in the Field at Least 30 Hours Per Week	Total Graduates Employed in the Field
2022	0	0	0
2021	0	0	0

Single Position vs. Concurrent Aggregated Position

	Calendar Year	Graduates Employed in the Field in a Single Position	Graduates Employed in the Field in Concurrent Aggregated Positions	Total Graduates Employed in the Field
	2022	0	0	0
Ī	2021	0	0	0

Self-Employed / Freelance Positions

Calendar Year	Graduates Employed who are Self- Employed or Working Freelance	Total Graduates Employed in the Field
2022	0	0
2021	0	0

Institutional Employment

Calendar Year	Graduates Employed in the Field who are Employed by the Institution, an Employer Owned by the Institution, or an Employer who Shares Ownership with the Institution.	Total Graduates Employed in the Field
2022	0	0
2021	0	0

Student's Initials:	Date:	
Initial only after you ha	ave had sufficie	ent time to read and understand the information.

License Examination Passage Rates (includes data for the two calendar years prior to reporting)

Calendar Year	Number of Graduates in Caldenar Year	Number of Graduates Taking Exam	Number Who Passed First Available Exam Exam	Number Who Failed First Available Exam	Passage Rate
2022	N/A	N/A	N/A	N/A	N/A
2021	N/A	N/A	N/A	N/A	N/A

Licensure examination passage data is not available from the state agency administering the examination. We are unable to collect data from 0 graduates.

Student's Initials:	_ Date:
Initial only after you have h	ad sufficient time to read and understand the information.



Salary and Wage Information (includes data for the two calendar years prior to reporting)

Annual salary and wages reported for graduates employed in the field.

Calendar Year	Graduates Available for Employment	Employed in	-	\$35,001 - \$40,000	-	-	-		No Salary Information Reported
2022	0	0	0	0	0	0	0	0	0
2021	0	0	0	0	0	0	0	0	0

A list of sources used to substantiate salary disclosures is available from the school. (Contact Dean via email TLBrown@uwla.edu)

Student's Initials: ____ Date: ____ Initial only after you have had sufficient time to read and understand the information.

Cost of Educational Program

The cost of education shall reflect the following format below:

Total charges for the program for students completing on time in 2021: 9,970

Total charges may be higher for students that do not complete on time

Total charges for the program for students completing on time in 2022: 3,981

Total charges may be higher for students that do not complete on time

Student's Initials: ____ Date: ____ Initial only after you have had sufficient time to read and understand the information.



Federal Student Loan Debt

Calendar Year(s)	Most recent three year cohort default rate, as reported by the United State Department of Education.1	The percentage of enrolled students in 2021/22 receiving federal student loans to pay for this program.	Uut ledelal Studelit	The average amount of federal student loan debt of 2021/22 graduates who took out federal student loans at this institution.
2022	0	0	0	0
2021	0	0	0	0

¹The percentage of students who defaulted on their federal student loans is called the Cohort Default Rate (CDR). It shows the percentage of this school's students who were more than 270 days (9 months) behind on their federal student loans within three years of when the first payment was due. This is the most recent CDR reported by the U.S. Department of Education

Education.	ade. This is the most recent obty reported by the o.o. Department of
Student's Initials: Date: Initial only after you have had sufficient time to r	read and understand the information.
	ostsecondary Education. Regardless of any information you may have ng salaries, or license exam passage rates, this fact sheet contains the
, ,	nct sheet that have not been satisfactorily answered by the institution indary Education at 1747 N. Market Blvd, Suite 225, Sacramento, CA er (888) 370-7589 or by fax (916) 263-1897.
Student Name - Print	_
Student Signature	Date
School Official	Date


Definitions

- "Number of Students Who Began the Program" means the number of students who began a program who were scheduled to complete the program within 100% of the published program length within the reporting calendar year and excludes all students who cancelled during the cancellation period.
- "Students Available for Graduation" is the number of students who began the program minus the number of students who have died, been incarcerated, or been called to active military duty.
- "Number of On-time Graduates" is the number of students who completed the program within 100% of the published program length within the reporting calendar year.
- "On-time Completion Rate" is the number of on-time graduates divided by the number of students available for graduation.
- "150% Graduates" is the number of students who completed the program within 150% of the program length (includes on-time graduates).
- "150% Completion Rate" is the number of students who completed the program in the reported calendar year within 150% of the published program length, including on-time graduates, divided by the number of students available for graduation.
- "Graduates Available for Employment" means the number of graduates minus the number of graduates unavailable for employment.
- "Graduates Unavailable for Employment" means the graduates who, after graduation, die, become incarcerated, are called to active military duty, are international students that leave the United States or do not have a visa allowing employment in the United States, or are continuing their education in an accredited or bureau-approved postsecondary institution.
- "Graduates Employed in the Field" means graduates who beginning within six months after a student completes the applicable educational program are gainfully employed, whose employment has been reported, and for whom the institution has documented verification of employment. For occupations for which the state requires passing an examination, the six months period begins after the announcement of the examination results for the first examination available after a student completes an applicable educational program.
- "Placement Rate Employed in the Field" is calculated by dividing the number of graduates gainfully employed in the field by the number of graduates available for employment.
- "Number of Graduates Taking Exam" is the number of graduates who took the first available exam in the reported calendar year.



- "First Available Exam Date" is the date for the first available exam after a student completed a program.
- "Passage Rate" is calculated by dividing the number of graduates who passed the exam by the number of graduates who took the reported licensing exam.
- "Number Who Passed First Available Exam" is the number of graduates who took and passed the first available licensing exam after completing the program.
- "Salary" is as reported by graduate or graduate's employer.
- "No Salary Information Reported" is the number of graduates for whom, after making reasonable attempts, the school was not able to obtain salary information.

STUDENT'S RIGHT TO CANCEL



- Caption shall state "STUDENT'S RIGHT TO CANCEL" in bolded 14 point type

STUDENT'S RIGHT TO CANCEL

Each course within the School of Business utilizes a hybrid instructional method.

Students have the right to cancel the enr	ollment agreement and receive a full refund of charges
paid through attendance at the first class	session, or the seventh day after enrollment, whichever
is later. Students have until	_ to exercise their right to cancel or withdraw.
Date	

Cancellation is effective on the date the written notice of cancellation is sent or hand delivered to the Registrar: 9800 S. La Cienega Blvd., 12th Floor, Inglewood, CA 90301. Students may also email their request to cancel to the Registrar at **registrar@uwla.edu**. Refunds will be paid within 45 days of cancellation unless the cancellation occurs after the student has either received class materials, attended the first class session or it has been seven days after enrollment, but prior to those events, in such cases, the institution shall make the refund of all charges paid within 45 days.

- Cancellation must occur within seven days after UWLA admits a student for admission.
- The written notice of cancellation, if sent by mail, is effective on the date when it is deposited in U.S. regular mail properly addressed with proper postage.
- The written notice of cancellation need not take any particular form and, however expressed, it is effective if it shows that the student no longer wishes to be bound by the agreement.

I understand and agree to all of the above terms, conditions, and requirements for cancelling this agreement. _____

Initial

The School of Business shall provide access to the lessons and other materials if the student has fully paid for the educational program. If the School of Business provides access to the lessons and material as the student requests, School of Business shall remain obligated to provide the other educational services and support as previously agreed, but shall not be obligated to pay any refund after access to all of the lessons and materials are granted and on ground meetings commence.



SCHOOL PERFORMANCE FACT SHEET CALENDAR YEARS 2021 & 2022

Master of Science in Leadership, Management, and Technology (15 Months)

On-Time Completion Rates (Graduation Rates)

Includes data for the two calendar years prior to reporting.

Calendar Year	Number of Students Who Began the Program	Students Available for Graduation	Number of On- Time Graduates	On-Time Completion Rate
2022	9	9	9	100%
2021	4	4	4	100%

Student's Initials:	Date:	
Initial only after you ha	ave had sufficient	time to read and understand the information.



Job Placement Rates (includes data for the two calendar years prior to reporting)

Calendar	Number of	Number of	Graduates	Graduates	Placement Rate %
Year	Students	Graduates	Available for	Employed in the	. ,
	Who		Employment	Field	Field
	Began				
	Program				
2022	9	9	9	3	33.33%
2021	4	4	4	3	75%

You may obtain from the institution a list of the employment positions determined to be in the field for which a student received education and training. (Please See Master's Catalog to obtain this information)

Gainfully Employed Categories (includes data for the two calendar years prior to reporting)

Part-Time vs. Full-Time Employment

Calendar Year	Graduate Employed in the Field 20-29 Hours Per Week	Graduates Employed in the Field at Least 30 Hours Per Week	Total Graduates Employed in the Field
2022	0	3	3
2021	0	3	3

Single Position vs. Concurrent Aggregated Position

Calendar Year	Graduates Employed in the Field in a Single Position	Graduates Employed in the Field in Concurrent Aggregated Positions	Total Graduates Employed in the Field
2022	3	0	3
2021	3	0	3

Self-Employed / Freelance Positions

Calendar Year	Graduates Employed who are Self- Employed or Working Freelance	Total Graduates Employed in the Field
2022	0	3
2021	0	3

Institutional Employment

Calendar Year	Graduates Employed in the Field who are Employed by the Institution, an Employer Owned by the Institution, or an Employer who Shares Ownership with the Institution.	Total Graduates Employed in the Field
2022	0	3
2021	0	3

Student's Initials:	Date:	
Initial only after you ha	ave had sufficie	ent time to read and understand the information.

License Examination Passage Rates (includes data for the two calendar years prior to reporting)

Calendar Year	Number of Graduates in Caldenar Year	Number of Graduates Taking Exam	Number Who Passed First Available Exam Exam	Number Who Failed First Available Exam	Passage Rate
2022	N/A	N/A	N/A	N/A	N/A
2021	N/A	N/A	N/A	N/A	N/A

Licensure examination passage data is not available from the state agency administering the examination. We are unable to collect date from 0 graduates.

Student's Initials:	Date:	
Initial only after you h	nave had sufficient t	ime to read and understand the information.



Salary and Wage Information (includes data for the two calendar years prior to reporting)

Annual salary and wages reported for graduates employed in the field.

Calendar Year	Graduates Available for Employment	Employed in	-	\$35,001 - \$40,000	-	-	-		No Salary Information Reported
2022	9	3	0	0	0	0	0	3	0
2021	4	3	0	0	0	0	1	2	0

A list of sources used to substantiate salary disclosures is available from the school. (Contact Dean via email TLBrown@uwla.edu)

Student's Initials: _____ Date: _____
Initial only after you have had sufficient time to read and understand the information.

Cost of Educational Program

The cost of education shall reflect the following format below:

Total charges for the program for students completing on time in 2021: 24,444 Total charges may be higher for students that do not complete on time

Total charges for the program for students completing on time in 2022: 24,444 Total charges may be higher for students that do not complete on time

Student's Initials: _____ Date: _____ Initial only after you have had sufficient time to read and understand the information.



Federal Student Loan Debt

Calendar Year(s)	Most recent three year cohort default rate, as reported by the United State Department of Education.1	The percentage of enrolled students in 2021/22 receiving federal student loans to pay for this program.	Uut ledelal Studelit	The average amount of federal student loan debt of 2021/22 graduates who took out federal student loans at this institution.
2022	0	18.6%	62.5%	\$22,333
2021	0	16.3%	0%	\$19,040

¹The percentage of students who defaulted on their federal student loans is called the Cohort Default Rate (CDR). It shows the percentage of this school's students who were more than 270 days (9 months) behind on their federal student loans within three years of when the first payment was due. This is the most recent CDR reported by the U.S. Department of Education

Education.	
Student's Initials: Date: Initial only after you have had sufficient time to	
	Postsecondary Education. Regardless of any information you may have ting salaries, or license exam passage rates, this fact sheet contains the
, ,	fact sheet that have not been satisfactorily answered by the institution condary Education at 1747 N. Market Blvd, Suite 225, Sacramento, CA aber (888) 370-7589 or by fax (916) 263-1897.
Student Name - Print	
Student Signature	 Date
School Official	


Definitions

- "Number of Students Who Began the Program" means the number of students who began a program who were scheduled to complete the program within 100% of the published program length within the reporting calendar year and excludes all students who cancelled during the cancellation period.
- "Students Available for Graduation" is the number of students who began the program minus the number of students who have died, been incarcerated, or been called to active military duty.
- "Number of On-time Graduates" is the number of students who completed the program within 100% of the published program length within the reporting calendar year.
- "On-time Completion Rate" is the number of on-time graduates divided by the number of students available for graduation.
- "150% Graduates" is the number of students who completed the program within 150% of the program length (includes on-time graduates).
- "150% Completion Rate" is the number of students who completed the program in the reported calendar year within 150% of the published program length, including on-time graduates, divided by the number of students available for graduation.
- "Graduates Available for Employment" means the number of graduates minus the number of graduates unavailable for employment.
- "Graduates Unavailable for Employment" means the graduates who, after graduation, die, become incarcerated, are called to active military duty, are international students that leave the United States or do not have a visa allowing employment in the United States, or are continuing their education in an accredited or bureau-approved postsecondary institution.
- "Graduates Employed in the Field" means graduates who beginning within six months after a student completes the applicable educational program are gainfully employed, whose employment has been reported, and for whom the institution has documented verification of employment. For occupations for which the state requires passing an examination, the six months period begins after the announcement of the examination results for the first examination available after a student completes an applicable educational program.
- "Placement Rate Employed in the Field" is calculated by dividing the number of graduates gainfully employed in the field by the number of graduates available for employment.
- "Number of Graduates Taking Exam" is the number of graduates who took the first available exam in the reported calendar year.



- "First Available Exam Date" is the date for the first available exam after a student completed a program.
- "Passage Rate" is calculated by dividing the number of graduates who passed the exam by the number of graduates who took the reported licensing exam.
- "Number Who Passed First Available Exam" is the number of graduates who took and passed the first available licensing exam after completing the program.
- "Salary" is as reported by graduate or graduate's employer.
- "No Salary Information Reported" is the number of graduates for whom, after making reasonable attempts, the school was not able to obtain salary information.

STUDENT'S RIGHT TO CANCEL



- Caption shall state "STUDENT'S RIGHT TO CANCEL" in bolded 14 point type

STUDENT'S RIGHT TO CANCEL

Each course within the School of Business utilizes a hybrid instructional method.

Students have the right to cancel the enr	ollment agreement and receive a full refund of charges
paid through attendance at the first class	session, or the seventh day after enrollment, whichever
is later. Students have until	_ to exercise their right to cancel or withdraw.
Date	

Cancellation is effective on the date the written notice of cancellation is sent or hand delivered to the Registrar: 9800 S. La Cienega Blvd., 12th Floor, Inglewood, CA 90301. Students may also email their request to cancel to the Registrar at **registrar@uwla.edu**. Refunds will be paid within 45 days of cancellation unless the cancellation occurs after the student has either received class materials, attended the first class session or it has been seven days after enrollment, but prior to those events, in such cases, the institution shall make the refund of all charges paid within 45 days.

- Cancellation must occur within seven days after UWLA admits a student for admission.
- The written notice of cancellation, if sent by mail, is effective on the date when it is deposited in U.S. regular mail properly addressed with proper postage.
- The written notice of cancellation need not take any particular form and, however expressed, it is effective if it shows that the student no longer wishes to be bound by the agreement.

I understand and agree to all of the above terms, conditions, and requirements for cancelling this agreement. _____

Initial

The School of Business shall provide access to the lessons and other materials if the student has fully paid for the educational program. If the School of Business provides access to the lessons and material as the student requests, School of Business shall remain obligated to provide the other educational services and support as previously agreed, but shall not be obligated to pay any refund after access to all of the lessons and materials are granted and on ground meetings commence.



SCHOOL PERFORMANCE FACT SHEET CALENDAR YEARS 2021 & 2022

Master of Science in Leadership, Management, and Technology Distance Education (15 Months)

On-Time Completion Rates (Graduation Rates)

Includes data for the two calendar years prior to reporting.

Calendar Year	Number of Students Who Began the Program	Students Available for Graduation	Number of On- Time Graduates	On-Time Completion Rate
2022	0	0	0	0%
2021	0	0	0	0%

Student's Initials:	Date:
Initial only after you have ha	ad sufficient time to read and understand the information.



Job Placement Rates (includes data for the two calendar years prior to reporting)

Calendar	Number of	Number of	Graduates	Graduates	Placement Rate %
Year	Students	Graduates	Available for	Employed in the	Employed in the
	Who		Employment	Field	Field
	Began				
	Program				
2022	0	0	0	0	0%
2021	0	0	0	0	0%

You may obtain from the institution a list of the employment positions determined to be in the field for which a student received education and training. (Please See Master's Catalog to obtain this information)

Gainfully Employed Categories (includes data for the two calendar years prior to reporting)

Part-Time vs. Full-Time Employment

Calendar Year	Graduate Employed in the Field 20-29 Hours Per Week	Graduates Employed in the Field at Least 30 Hours Per Week	Total Graduates Employed in the Field
2022	0	0	0
2021	0	0	0

Single Position vs. Concurrent Aggregated Position

Calendar Year	Graduates Employed in the Field in a Single Position	Graduates Employed in the Field in Concurrent Aggregated Positions	Total Graduates Employed in the Field
2022	0	0	0
2021	0	0	0

Self-Employed / Freelance Positions

Calendar Year	Graduates Employed who are Self- Employed or Working Freelance	Total Graduates Employed in the Field
2022	0	0
2021	0	0

Institutional Employment

Calendar Year	Graduates Employed in the Field who are Employed by the Institution, an Employer Owned by the Institution, or an Employer who Shares Ownership with the Institution.	Total Graduates Employed in the Field
2022	0	0
2021	0	0

Student's Initials: _	Date:	
Initial only after you	have had sufficien	nt time to read and understand the information.

License Examination Passage Rates (includes data for the two calendar years prior to reporting)

Calendar Year	Number of Graduates in Caldenar Year	Number of Graduates Taking Exam	Number Who Passed First Available Exam Exam	Number Who Failed First Available Exam	Passage Rate
2022	N/A	N/A	N/A	N/A	N/A
2021	N/A	N/A	N/A	N/A	N/A

Licensure examination passage data is not available from the state agency administering the examination. We are unable to collect date from 0 graduates.

Student's Initials:	Date:	
Initial only after you h	nave had sufficient t	ime to read and understand the information.



Salary and Wage Information (includes data for the two calendar years prior to reporting)

Annual salary and wages reported for graduates employed in the field.

Calendar Year	Graduates Available for Employment	Employed in	-	\$35,001 - \$40,000	-	-	-		No Salary Information Reported
2022	0	0	0	0	0	0	0	0	0
2021	0	0	0	0	0	0	0	0	0

A list of sources used to substantiate salary disclosures is available from the school. (Contact Dean via email TLBrown@uwla.edu)

Student's Initials: _____ Date: ____ Initial only after you have had sufficient time to read and understand the information.

Cost of Educational Program

The cost of education shall reflect the following format below:

Total charges for the program for students completing on time in 2021: 24,444 Total charges may be higher for students that do not complete on time

Total charges for the program for students completing on time in 2022: 24,444 Total charges may be higher for students that do not complete on time

Student's Initials: _____ Date: ____ Initial only after you have had sufficient time to read and understand the information.



Federal Student Loan Debt

Calendar Year(s)	Most recent three year cohort default rate, as reported by the United State Department of Education. ¹	The percentage of enrolled students in 2021/22 receiving federal student loans to pay for this program.		The average amount of federal student loan debt of 2021/22 graduates who took out federal student loans at this institution.
2022	0	0%	0%	\$0
2021	0	0%	0%	\$0

¹The percentage of students who defaulted on their federal student loans is called the Cohort Default Rate (CDR). It shows the percentage of this school's students who were more than 270 days (9 months) behind on their federal student loans within three years of when the first payment was due. This is the most recent CDR reported by the U.S. Department of Education

Education.	add. The is the most recent objected by the c.e. Bepartment of
Student's Initials: Date: Initial only after you have had sufficient time to i	
	ostsecondary Education. Regardless of any information you may have ng salaries, or license exam passage rates, this fact sheet contains the
, ,	act sheet that have not been satisfactorily answered by the institution undary Education at 1747 N. Market Blvd, Suite 225, Sacramento, CA er (888) 370-7589 or by fax (916) 263-1897.
Student Name - Print	_
Student Signature	Date
School Official	 Date


Definitions

- "Number of Students Who Began the Program" means the number of students who began a program who were scheduled to complete the program within 100% of the published program length within the reporting calendar year and excludes all students who cancelled during the cancellation period.
- "Students Available for Graduation" is the number of students who began the program minus the number of students who have died, been incarcerated, or been called to active military duty.
- "Number of On-time Graduates" is the number of students who completed the program within 100% of the published program length within the reporting calendar year.
- "On-time Completion Rate" is the number of on-time graduates divided by the number of students available for graduation.
- "150% Graduates" is the number of students who completed the program within 150% of the program length (includes on-time graduates).
- "150% Completion Rate" is the number of students who completed the program in the reported calendar year within 150% of the published program length, including on-time graduates, divided by the number of students available for graduation.
- "Graduates Available for Employment" means the number of graduates minus the number of graduates unavailable for employment.
- "Graduates Unavailable for Employment" means the graduates who, after graduation, die, become incarcerated, are called to active military duty, are international students that leave the United States or do not have a visa allowing employment in the United States, or are continuing their education in an accredited or bureau-approved postsecondary institution.
- "Graduates Employed in the Field" means graduates who beginning within six months after a student completes the applicable educational program are gainfully employed, whose employment has been reported, and for whom the institution has documented verification of employment. For occupations for which the state requires passing an examination, the six months period begins after the announcement of the examination results for the first examination available after a student completes an applicable educational program.
- "Placement Rate Employed in the Field" is calculated by dividing the number of graduates gainfully employed in the field by the number of graduates available for employment.
- "Number of Graduates Taking Exam" is the number of graduates who took the first available exam in the reported calendar year.



- "First Available Exam Date" is the date for the first available exam after a student completed a program.
- "Passage Rate" is calculated by dividing the number of graduates who passed the exam by the number of graduates who took the reported licensing exam.
- "Number Who Passed First Available Exam" is the number of graduates who took and passed the first available licensing exam after completing the program.
- "Salary" is as reported by graduate or graduate's employer.
- "No Salary Information Reported" is the number of graduates for whom, after making reasonable attempts, the school was not able to obtain salary information.

STUDENT'S RIGHT TO CANCEL



- Caption shall state "STUDENT'S RIGHT TO CANCEL" in bolded 14 point type

STUDENT'S RIGHT TO CANCEL

Each course within the School of Business utilizes a hybrid instructional method.

Students have the right to cancel the enr	ollment agreement and receive a full refund of charges
paid through attendance at the first class	session, or the seventh day after enrollment, whichever
is later. Students have until	_ to exercise their right to cancel or withdraw.
Date	

Cancellation is effective on the date the written notice of cancellation is sent or hand delivered to the Registrar: 9800 S. La Cienega Blvd., 12th Floor, Inglewood, CA 90301. Students may also email their request to cancel to the Registrar at **registrar@uwla.edu**. Refunds will be paid within 45 days of cancellation unless the cancellation occurs after the student has either received class materials, attended the first class session or it has been seven days after enrollment, but prior to those events, in such cases, the institution shall make the refund of all charges paid within 45 days.

- Cancellation must occur within seven days after UWLA admits a student for admission.
- The written notice of cancellation, if sent by mail, is effective on the date when it is deposited in U.S. regular mail properly addressed with proper postage.
- The written notice of cancellation need not take any particular form and, however expressed, it is effective if it shows that the student no longer wishes to be bound by the agreement.

I understand and agree to all of the above terms, conditions, and requirements for cancelling this agreement. _____

Initial

The School of Business shall provide access to the lessons and other materials if the student has fully paid for the educational program. If the School of Business provides access to the lessons and material as the student requests, School of Business shall remain obligated to provide the other educational services and support as previously agreed, but shall not be obligated to pay any refund after access to all of the lessons and materials are granted and on ground meetings commence.



SCHOOL PERFORMANCE FACT SHEET CALENDAR YEARS 2021 & 2022

Master of Science in Organizational Leadership and Business Innovation in Health Care Management Specialization (15 Months)

On-Time Completion Rates (Graduation Rates)

Includes data for the two calendar years prior to reporting.

Calendar Year	Number of Students Who Began the Program	Students Available for Graduation	Number of On- Time Graduates	On-Time Completion Rate
2022	0	0	0	0%
2021	0	0	0	0%

Student's Initials:	Date:	
Initial only after you have	had sufficient time to read and understand the information.	



Job Placement Rates (includes data for the two calendar years prior to reporting)

Calendar	Number of	Number of	Graduates	Graduates	Placement Rate %
Year	Students	Graduates	Available for	Employed in the	Employed in the
	Who		Employment	Field	Field
	Began				
	Program				
2022	0	0	0	0	0
2021	0	0	0	0	0

You may obtain from the institution a list of the employment positions determined to be in the field for which a student received education and training. (Please see the UWLA Catalog to obtain this information)

Gainfully Employed Categories (includes data for the two calendar years prior to reporting)

Part-Time vs. Full-Time Employment

Calendar Year	Graduate Employed in the Field 20-29 Hours Per Week	Graduates Employed in the Field at Least 30 Hours Per Week	Total Graduates Employed in the Field
2022	0	0	0
2021	0	0	0

Single Position vs. Concurrent Aggregated Position

Calendar Year	Graduates Employed in the Field in a Single Position	Graduates Employed in the Field in Concurrent Aggregated Positions	Total Graduates Employed in the Field
2022	0	0	0
2021	0	0	0

Self-Employed / Freelance Positions

Calendar Year	Graduates Employed who are Self- Employed or Working Freelance	Total Graduates Employed in the Field
2022	0	0
2021	0	0

Institutional Employment

Calendar Year	Graduates Employed in the Field who are Employed by the Institution, an Employer Owned by the Institution, or an Employer who Shares Ownership with the Institution.	Total Graduates Employed in the Field
2022	0	0
2021	0	0

Student's Initials:	Date:	
Initial only after you ha	ave had sufficie	ent time to read and understand the information.

License Examination Passage Rates (includes data for the two calendar years prior to reporting)

Calendar Year	Number of Graduates in Caldenar Year	Number of Graduates Taking Exam	Number Who Passed First Available Exam Exam	Number Who Failed First Available Exam	Passage Rate
2022	N/A	N/A	N/A	N/A	N/A
2021	N/A	N/A	N/A	N/A	N/A

Licensure examination passage data is not available from the state agency administering the examination. We are unable to collect date from 0 graduates.

Student's Initials:	Date:	
Initial only after you h	nave had sufficient t	ime to read and understand the information.



Salary and Wage Information (includes data for the two calendar years prior to reporting)

Annual salary and wages reported for graduates employed in the field.

Calendar Year	Graduates Available for Employment	Employed in	-	\$35,001 - \$40,000	-	-	-		No Salary Information Reported
2022	0	0	0	0	0	0	0	0	0
2021	0	0	0	0	0	0	0	0	0

A list of sources used to substantiate salary disclosures is available from the school. (Contact Dean via email TLBrown@uwla.edu)

Student's Initials: _____ Date: ____ Initial only after you have had sufficient time to read and understand the information.

Cost of Educational Program

The cost of education shall reflect the following format below:

Total charges for the program for students completing on time in 2021: 24,444 Total charges may be higher for students that do not complete on time

Total charges for the program for students completing on time in 2022: 24,444 Total charges may be higher for students that do not complete on time

Student's Initials: _____ Date: ____ Initial only after you have had sufficient time to read and understand the information.



Federal Student Loan Debt

Calendar Year(s)	Most recent three year cohort default rate, as reported by the United State Department of Education.1	The percentage of enrolled students in 2021/22 receiving federal student loans to pay for this program.	UUL IEUEIAI SLUUEIIL	The average amount of federal student loan debt of 2021/22 graduates who took out federal student loans at this institution.
2022	0	0%	0%	0
2021	0	0%	0	0

¹The percentage of students who defaulted on their federal student loans is called the Cohort Default Rate (CDR). It shows the percentage of this school's students who were more than 270 days (9 months) behind on their federal student loans within three years of when the first payment was due. This is the most recent CDR reported by the U.S. Department of Education

Education.	
Student's Initials: Date: Initial only after you have had sufficient time t	
	e Postsecondary Education. Regardless of any information you may have arting salaries, or license exam passage rates, this fact sheet contains the
	s fact sheet that have not been satisfactorily answered by the institution econdary Education at 1747 N. Market Blvd, Suite 225, Sacramento, CAmber (888) 370-7589 or by fax (916) 263-1897.
Student Name - Print	
Student Signature	 Date
School Official	


Definitions

- "Number of Students Who Began the Program" means the number of students who began a program who were scheduled to complete the program within 100% of the published program length within the reporting calendar year and excludes all students who cancelled during the cancellation period.
- "Students Available for Graduation" is the number of students who began the program minus the number of students who have died, been incarcerated, or been called to active military duty.
- "Number of On-time Graduates" is the number of students who completed the program within 100% of the published program length within the reporting calendar year.
- "On-time Completion Rate" is the number of on-time graduates divided by the number of students available for graduation.
- "150% Graduates" is the number of students who completed the program within 150% of the program length (includes on-time graduates).
- "150% Completion Rate" is the number of students who completed the program in the reported calendar year within 150% of the published program length, including on-time graduates, divided by the number of students available for graduation.
- "Graduates Available for Employment" means the number of graduates minus the number of graduates unavailable for employment.
- "Graduates Unavailable for Employment" means the graduates who, after graduation, die, become incarcerated, are called to active military duty, are international students that leave the United States or do not have a visa allowing employment in the United States, or are continuing their education in an accredited or bureau-approved postsecondary institution.
- "Graduates Employed in the Field" means graduates who beginning within six months after a student completes the applicable educational program are gainfully employed, whose employment has been reported, and for whom the institution has documented verification of employment. For occupations for which the state requires passing an examination, the six months period begins after the announcement of the examination results for the first examination available after a student completes an applicable educational program.
- "Placement Rate Employed in the Field" is calculated by dividing the number of graduates gainfully employed in the field by the number of graduates available for employment.
- "Number of Graduates Taking Exam" is the number of graduates who took the first available exam in the reported calendar year.



- "First Available Exam Date" is the date for the first available exam after a student completed a program.
- "Passage Rate" is calculated by dividing the number of graduates who passed the exam by the number of graduates who took the reported licensing exam.
- "Number Who Passed First Available Exam" is the number of graduates who took and passed the first available licensing exam after completing the program.
- "Salary" is as reported by graduate or graduate's employer.
- "No Salary Information Reported" is the number of graduates for whom, after making reasonable attempts, the school was not able to obtain salary information.

STUDENT'S RIGHT TO CANCEL



- Caption shall state "STUDENT'S RIGHT TO CANCEL" in bolded 14 point type

STUDENT'S RIGHT TO CANCEL

Each course within the School of Business utilizes a hybrid instructional method.

Students have the right to cancel the enr	ollment agreement and receive a full refund of charges
paid through attendance at the first class	session, or the seventh day after enrollment, whichever
is later. Students have until	_ to exercise their right to cancel or withdraw.
Date	

Cancellation is effective on the date the written notice of cancellation is sent or hand delivered to the Registrar: 9800 S. La Cienega Blvd., 12th Floor, Inglewood, CA 90301. Students may also email their request to cancel to the Registrar at **registrar@uwla.edu**. Refunds will be paid within 45 days of cancellation unless the cancellation occurs after the student has either received class materials, attended the first class session or it has been seven days after enrollment, but prior to those events, in such cases, the institution shall make the refund of all charges paid within 45 days.

- Cancellation must occur within seven days after UWLA admits a student for admission.
- The written notice of cancellation, if sent by mail, is effective on the date when it is deposited in U.S. regular mail properly addressed with proper postage.
- The written notice of cancellation need not take any particular form and, however expressed, it is effective if it shows that the student no longer wishes to be bound by the agreement.

I understand and agree to all of the above terms, conditions, and requirements for cancelling this agreement. _____

Initial

The School of Business shall provide access to the lessons and other materials if the student has fully paid for the educational program. If the School of Business provides access to the lessons and material as the student requests, School of Business shall remain obligated to provide the other educational services and support as previously agreed, but shall not be obligated to pay any refund after access to all of the lessons and materials are granted and on ground meetings commence.



SCHOOL PERFORMANCE FACT SHEET CALENDAR YEARS 2021 & 2022

Master of Science in Organizational Leadership and Business Innovation in Human Resource Management Specialization (15 Months)

On-Time Completion Rates (Graduation Rates)

Includes data for the two calendar years prior to reporting.

Calendar Year	Number of Students Who Began the Program	Students Available for Graduation	Number of On- Time Graduates	On-Time Completion Rate
2022	0	0	0	0%
2021	0	0	0	0%

Student's Initials: _	Date:	
Initial only after you	have had sufficient time to re	ad and understand the information.



Job Placement Rates (includes data for the two calendar years prior to reporting)

Calendar	Number of	Number of	Graduates	Graduates	Placement Rate %
Year	Students	Graduates	Available for	Employed in the	Employed in the
	Who		Employment	Field	Field
	Began				
	Program				
2022	0	0	0	0	0
2021	0	0	0	0	0

You may obtain from the institution a list of the employment positions determined to be in the field for which a student received education and training. (Please See the UWLA Catalog to obtain this information)

Gainfully Employed Categories (includes data for the two calendar years prior to reporting)

Part-Time vs. Full-Time Employment

Calendar Year	Graduate Employed in the Field 20-29 Hours Per Week	Graduates Employed in the Field at Least 30 Hours Per Week	Total Graduates Employed in the Field
2022	0	0	0
2021	0	0	0

Single Position vs. Concurrent Aggregated Position

	Calendar Year	Graduates Employed in the Field in a Single Position	Graduates Employed in the Field in Concurrent Aggregated Positions	Total Graduates Employed in the Field
	2022	0	0	0
Ī	2021	0	0	0

Self-Employed / Freelance Positions

Calendar Year	Graduates Employed who are Self- Employed or Working Freelance	Total Graduates Employed in the Field
2022	0	0
2021	0	0

Institutional Employment

Calendar Year	Graduates Employed in the Field who are Employed by the Institution, an Employer Owned by the Institution, or an Employer who Shares Ownership with the Institution.	Total Graduates Employed in the Field
2022	0	0
2021	0	0

Student's Initials:	Date:	
Initial only after you ha	ave had sufficie	ent time to read and understand the information.

License Examination Passage Rates (includes data for the two calendar years prior to reporting)

Calendar Year	Number of Graduates in Caldenar Year	Number of Graduates Taking Exam	Number Who Passed First Available Exam Exam	Number Who Failed First Available Exam	Passage Rate
2022	N/A	N/A	N/A	N/A	N/A
2021	N/A	N/A	N/A	N/A	N/A

Licensure examination passage data is not available from the state agency administering the examination. We are unable to collect date from 0 graduates.

Student's Initials:	Date:	
Initial only after you h	nave had sufficient t	ime to read and understand the information.



Salary and Wage Information (includes data for the two calendar years prior to reporting)

Annual salary and wages reported for graduates employed in the field.

Calendar Year	Graduates Available for Employment	Employed in	-	\$35,001 - \$40,000	-	-	-		No Salary Information Reported
2022	0	0	0	0	0	0	0	0	0
2021	0	0	0	0	0	0	0	0	0

A list of sources used to substantiate salary disclosures is available from the school. (Contact Dean via email TLBrown@uwla.edu)

Student's Initials: ____ Date: ____ Initial only after you have had sufficient time to read and understand the information.

Cost of Educational Program

The cost of education shall reflect the following format below:

Total charges for the program for students completing on time in 2022: 24,444 Total charges may be higher for students that do not complete on time

Total charges for the program for students completing on time in 2021: 24,444 Total charges may be higher for students that do not complete on time

Student's Initials: ____ Date: ____ Initial only after you have had sufficient time to read and understand the information.



Federal Student Loan Debt

Calendar Year(s)	Most recent three year cohort default rate, as reported by the United State Department of Education.1	The percentage of enrolled students in 2021/22 receiving federal student loans to pay for this program.	UUL ICUCIAI SLUUCIIL	The average amount of federal student loan debt of 2021/22 graduates who took out federal student loans at this institution.
2022	0	0%	0	0
2021	0	0%	0	0

¹The percentage of students who defaulted on their federal student loans is called the Cohort Default Rate (CDR). It shows the percentage of this school's students who were more than 270 days (9 months) behind on their federal student loans within three years of when the first payment was due. This is the most recent CDR reported by the U.S. Department of Education

Education.	add. This is the most resent out reported by the e.e. Department of
Student's Initials: Date: Initial only after you have had sufficient time to r	
	ostsecondary Education. Regardless of any information you may have ng salaries, or license exam passage rates, this fact sheet contains the
• • • • • • • • • • • • • • • • • • • •	act sheet that have not been satisfactorily answered by the institution and ary Education at 1747 N. Market Blvd, Suite 225, Sacramento, CA er (888) 370-7589 or by fax (916) 263-1897.
Student Name - Print	_
Student Signature	Date
School Official	 Date


Definitions

- "Number of Students Who Began the Program" means the number of students who began a program who were scheduled to complete the program within 100% of the published program length within the reporting calendar year and excludes all students who cancelled during the cancellation period.
- "Students Available for Graduation" is the number of students who began the program minus the number of students who have died, been incarcerated, or been called to active military duty.
- "Number of On-time Graduates" is the number of students who completed the program within 100% of the published program length within the reporting calendar year.
- "On-time Completion Rate" is the number of on-time graduates divided by the number of students available for graduation.
- "150% Graduates" is the number of students who completed the program within 150% of the program length (includes on-time graduates).
- "150% Completion Rate" is the number of students who completed the program in the reported calendar year within 150% of the published program length, including on-time graduates, divided by the number of students available for graduation.
- "Graduates Available for Employment" means the number of graduates minus the number of graduates unavailable for employment.
- "Graduates Unavailable for Employment" means the graduates who, after graduation, die, become incarcerated, are called to active military duty, are international students that leave the United States or do not have a visa allowing employment in the United States, or are continuing their education in an accredited or bureau-approved postsecondary institution.
- "Graduates Employed in the Field" means graduates who beginning within six months after a student completes the applicable educational program are gainfully employed, whose employment has been reported, and for whom the institution has documented verification of employment. For occupations for which the state requires passing an examination, the six months period begins after the announcement of the examination results for the first examination available after a student completes an applicable educational program.
- "Placement Rate Employed in the Field" is calculated by dividing the number of graduates gainfully employed in the field by the number of graduates available for employment.
- "Number of Graduates Taking Exam" is the number of graduates who took the first available exam in the reported calendar year.



- "First Available Exam Date" is the date for the first available exam after a student completed a program.
- "Passage Rate" is calculated by dividing the number of graduates who passed the exam by the number of graduates who took the reported licensing exam.
- "Number Who Passed First Available Exam" is the number of graduates who took and passed the first available licensing exam after completing the program.
- "Salary" is as reported by graduate or graduate's employer.
- "No Salary Information Reported" is the number of graduates for whom, after making reasonable attempts, the school was not able to obtain salary information.

STUDENT'S RIGHT TO CANCEL



- Caption shall state "STUDENT'S RIGHT TO CANCEL" in bolded 14 point type

STUDENT'S RIGHT TO CANCEL

Each course within the School of Business utilizes a hybrid instructional method.

Students have the right to cancel the enr	ollment agreement and receive a full refund of charges
paid through attendance at the first class	session, or the seventh day after enrollment, whichever
is later. Students have until	_ to exercise their right to cancel or withdraw.
Date	

Cancellation is effective on the date the written notice of cancellation is sent or hand delivered to the Registrar: 9800 S. La Cienega Blvd., 12th Floor, Inglewood, CA 90301. Students may also email their request to cancel to the Registrar at **registrar@uwla.edu**. Refunds will be paid within 45 days of cancellation unless the cancellation occurs after the student has either received class materials, attended the first class session or it has been seven days after enrollment, but prior to those events, in such cases, the institution shall make the refund of all charges paid within 45 days.

- Cancellation must occur within seven days after UWLA admits a student for admission.
- The written notice of cancellation, if sent by mail, is effective on the date when it is deposited in U.S. regular mail properly addressed with proper postage.
- The written notice of cancellation need not take any particular form and, however expressed, it is effective if it shows that the student no longer wishes to be bound by the agreement.

I understand and agree to all of the above terms, conditions, and requirements for cancelling this agreement. _____

Initial

The School of Business shall provide access to the lessons and other materials if the student has fully paid for the educational program. If the School of Business provides access to the lessons and material as the student requests, School of Business shall remain obligated to provide the other educational services and support as previously agreed, but shall not be obligated to pay any refund after access to all of the lessons and materials are granted and on ground meetings commence.



SCHOOL PERFORMANCE FACT SHEET CALENDAR YEARS 2021 & 2022

Master of Science in Organizational Leadership and Business Innovation in Law Enforcement Specialization (15 Months)

On-Time Completion Rates (Graduation Rates)

Includes data for the two calendar years prior to reporting.

Calendar Year	Number of Students Who Began the Program	Students Available for Graduation	Number of On- Time Graduates	On-Time Completion Rate
2022	0	0	0	0%
2021	0	0	0	0%

Student's Initials:	Date:
Initial only after you have ha	ad sufficient time to read and understand the information.



Job Placement Rates (includes data for the two calendar years prior to reporting)

Calendar	Number of	Number of	Graduates	Graduates	Placement Rate %
Year	Students	Graduates	Available for	Employed in the	Employed in the
	Who		Employment	Field	Field
	Began				
	Program				
2022	0	0	0	0	0
2021	0	0	0	0	0

You may obtain from the institution a list of the employment positions determined to be in the field for which a student received education and training. (Please See the UWLA Catalog to obtain this information)

Gainfully Employed Categories (includes data for the two calendar years prior to reporting)

Part-Time vs. Full-Time Employment

Calendar Year	Graduate Employed in the Field 20-29 Hours Per Week	Graduates Employed in the Field at Least 30 Hours Per Week	Total Graduates Employed in the Field
2022	0	0	0
2021	0	0	0

Single Position vs. Concurrent Aggregated Position

	Calendar Year	Graduates Employed in the Field in a Single Position	Graduates Employed in the Field in Concurrent Aggregated Positions	Total Graduates Employed in the Field
	2022	0	0	0
Ī	2021	0	0	0

Self-Employed / Freelance Positions

Calendar Year	Graduates Employed who are Self- Employed or Working Freelance	Total Graduates Employed in the Field
2022	0	0
2021	0	0

Institutional Employment

Calendar Year	Graduates Employed in the Field who are Employed by the Institution, an Employer Owned by the Institution, or an Employer who Shares Ownership with the Institution.	Total Graduates Employed in the Field
2022	0	0
2021	0	0

Student's Initials: _	Date:	
Initial only after you	have had sufficien	nt time to read and understand the information.

License Examination Passage Rates (includes data for the two calendar years prior to reporting)

Calendar Year	Number of Graduates in Caldenar Year	Number of Graduates Taking Exam	Number Who Passed First Available Exam Exam	Number Who Failed First Available Exam	Passage Rate
2022	N/A	N/A	N/A	N/A	N/A
2021	N/A	N/A	N/A	N/A	N/A

Licensure examination passage data is not available from the state agency administering the examination. We are unable to collect date from 0 graduates.

Student's Initials:	Date:	
Initial only after you h	nave had sufficient t	ime to read and understand the information.



Salary and Wage Information (includes data for the two calendar years prior to reporting)

Annual salary and wages reported for graduates employed in the field.

Calendar Year	Graduates Available for Employment	Employed in	-	\$35,001 - \$40,000	-	-	-		No Salary Information Reported
2022	0	0	0	0	0	0	0	0	0
2021	0	0	0	0	0	0	0	0	0

A list of sources used to substantiate salary disclosures is available from the school. (Contact Dean via email TLBrown@uwla.edu)

Student's Initials: _____ Date: ____ Initial only after you have had sufficient time to read and understand the information.

Cost of Educational Program

The cost of education shall reflect the following format below:

Total charges for the program for students completing on time in 2021: 24,444 Total charges may be higher for students that do not complete on time

Total charges for the program for students completing on time in 2022: 24,444 Total charges may be higher for students that do not complete on time

Student's Initials: _____ Date: ____ Initial only after you have had sufficient time to read and understand the information.



Federal Student Loan Debt

Calendar Year(s)	Most recent three year cohort default rate, as reported by the United State Department of Education.1	The percentage of enrolled students in 2021/22 receiving federal student loans to pay for this program.	Udi icaciai staaciii	The average amount of federal student loan debt of 2021/22 graduates who took out federal student loans at this institution.
2022	0	0%	0	0
2021	0	0%	0	0

¹The percentage of students who defaulted on their federal student loans is called the Cohort Default Rate (CDR). It shows the percentage of this school's students who were more than 270 days (9 months) behind on their federal student loans within three years of when the first payment was due. This is the most recent CDR reported by the U.S. Department of Education

Education.	add. This is the most resent out reported by the c.e. Department of
Student's Initials: Date: Initial only after you have had sufficient time to r	
	ostsecondary Education. Regardless of any information you may have ng salaries, or license exam passage rates, this fact sheet contains the
• •	act sheet that have not been satisfactorily answered by the institution indary Education at 1747 N. Market Blvd, Suite 225, Sacramento, CA er (888) 370-7589 or by fax (916) 263-1897.
Student Name - Print	_
Student Signature	Date
School Official	 Date


Definitions

- "Number of Students Who Began the Program" means the number of students who began a program who were scheduled to complete the program within 100% of the published program length within the reporting calendar year and excludes all students who cancelled during the cancellation period.
- "Students Available for Graduation" is the number of students who began the program minus the number of students who have died, been incarcerated, or been called to active military duty.
- "Number of On-time Graduates" is the number of students who completed the program within 100% of the published program length within the reporting calendar year.
- "On-time Completion Rate" is the number of on-time graduates divided by the number of students available for graduation.
- "150% Graduates" is the number of students who completed the program within 150% of the program length (includes on-time graduates).
- "150% Completion Rate" is the number of students who completed the program in the reported calendar year within 150% of the published program length, including on-time graduates, divided by the number of students available for graduation.
- "Graduates Available for Employment" means the number of graduates minus the number of graduates unavailable for employment.
- "Graduates Unavailable for Employment" means the graduates who, after graduation, die, become incarcerated, are called to active military duty, are international students that leave the United States or do not have a visa allowing employment in the United States, or are continuing their education in an accredited or bureau-approved postsecondary institution.
- "Graduates Employed in the Field" means graduates who beginning within six months after a student completes the applicable educational program are gainfully employed, whose employment has been reported, and for whom the institution has documented verification of employment. For occupations for which the state requires passing an examination, the six months period begins after the announcement of the examination results for the first examination available after a student completes an applicable educational program.
- "Placement Rate Employed in the Field" is calculated by dividing the number of graduates gainfully employed in the field by the number of graduates available for employment.
- "Number of Graduates Taking Exam" is the number of graduates who took the first available exam in the reported calendar year.



- "First Available Exam Date" is the date for the first available exam after a student completed a program.
- "Passage Rate" is calculated by dividing the number of graduates who passed the exam by the number of graduates who took the reported licensing exam.
- "Number Who Passed First Available Exam" is the number of graduates who took and passed the first available licensing exam after completing the program.
- "Salary" is as reported by graduate or graduate's employer.
- "No Salary Information Reported" is the number of graduates for whom, after making reasonable attempts, the school was not able to obtain salary information.

STUDENT'S RIGHT TO CANCEL



- Caption shall state "STUDENT'S RIGHT TO CANCEL" in bolded 14 point type

STUDENT'S RIGHT TO CANCEL

Each course within the School of Business utilizes a hybrid instructional method.

Students have the right to cancel the enr	ollment agreement and receive a full refund of charges
paid through attendance at the first class	session, or the seventh day after enrollment, whichever
is later. Students have until	_ to exercise their right to cancel or withdraw.
Date	

Cancellation is effective on the date the written notice of cancellation is sent or hand delivered to the Registrar: 9800 S. La Cienega Blvd., 12th Floor, Inglewood, CA 90301. Students may also email their request to cancel to the Registrar at **registrar@uwla.edu**. Refunds will be paid within 45 days of cancellation unless the cancellation occurs after the student has either received class materials, attended the first class session or it has been seven days after enrollment, but prior to those events, in such cases, the institution shall make the refund of all charges paid within 45 days.

- Cancellation must occur within seven days after UWLA admits a student for admission.
- The written notice of cancellation, if sent by mail, is effective on the date when it is deposited in U.S. regular mail properly addressed with proper postage.
- The written notice of cancellation need not take any particular form and, however expressed, it is effective if it shows that the student no longer wishes to be bound by the agreement.

I understand and agree to all of the above terms, conditions, and requirements for cancelling this agreement. _____

Initial

The School of Business shall provide access to the lessons and other materials if the student has fully paid for the educational program. If the School of Business provides access to the lessons and material as the student requests, School of Business shall remain obligated to provide the other educational services and support as previously agreed, but shall not be obligated to pay any refund after access to all of the lessons and materials are granted and on ground meetings commence.



SCHOOL PERFORMANCE FACT SHEET CALENDAR YEARS 2021 & 2022

Master of Science in Organizational Leadership and Business Innovation in Legal Studies Specialization (15 Months)

On-Time Completion Rates (Graduation Rates)

Includes data for the two calendar years prior to reporting.

Calendar Year	Number of Students Who Began the Program	Students Available for Graduation	Number of On- Time Graduates	On-Time Completion Rate
2022	0	0	0	0%
2021	0	0	0	0%

Student's Initials:	Date:	
Initial only after you ha	ave had sufficient	time to read and understand the information.



Job Placement Rates (includes data for the two calendar years prior to reporting)

Calendar	Number of	Number of	Graduates	Graduates	Placement Rate %	
Year	Students	Graduates	Available for	Employed in the	Employed in the	
	Who		Employment	Field	Field	
	Began					
	Program					
2022	0	0	0	0	0	
2021	0	0	0	0	0	

You may obtain from the institution a list of the employment positions determined to be in the field for which a student received education and training. (Please See the UWLA Catalog to obtain this information)

Gainfully Employed Categories (includes data for the two calendar years prior to reporting)

Part-Time vs. Full-Time Employment

in the Field 20-29 Hours Per Week		Graduates Employed in the Field at Least 30 Hours Per Week	Total Graduates Employed in the Field
2022	0	0	0
2021	0	0	0

Single Position vs. Concurrent Aggregated Position

	Calendar Year	Graduates Employed in the Field in a Single Position	Graduates Employed in the Field in Concurrent Aggregated Positions	Total Graduates Employed in the Field
	2022	0	0	0
Ī	2021	0	0	0

Self-Employed / Freelance Positions

Calendar Year	Graduates Employed who are Self- Employed or Working Freelance	Total Graduates Employed in the Field
2022	0	0
2021	0	0

Institutional Employment

Calendar Year	Graduates Employed in the Field who are Employed by the Institution, an Employer Owned by the Institution, or an Employer who Shares Ownership with the Institution.	Total Graduates Employed in the Field
2022	0	0
2021	0	0

Student's Initials:	Date:	
Initial only after you ha	ave had sufficie	ent time to read and understand the information.

License Examination Passage Rates (includes data for the two calendar years prior to reporting)

Calendar Year	Number of Graduates in Caldenar Year	Number of Graduates Taking Exam	Number Who Passed First Available Exam Exam	Number Who Failed First Available Exam	Passage Rate
2022	N/A	N/A	N/A	N/A	N/A
2021	N/A	N/A	N/A	N/A	N/A

Licensure examination passage data is not available from the state agency administering the examination. We are unable to collect date from 0 graduates.

Student's Initials:	Date:		
Initial only after you have had sufficient time to read and understand the information.			



Salary and Wage Information (includes data for the two calendar years prior to reporting)

Annual salary and wages reported for graduates employed in the field.

Calendar Year	Graduates Available for Employment	Employed in	-	\$35,001 - \$40,000	-	-	-		No Salary Information Reported
2022	0	0	0	0	0	0	0	0	0
2021	0	0	0	0	0	0	0	0	0

A list of sources used to substantiate salary disclosures is available from the school. (Contact Dean via email TLBrown@uwla.edu)

Student's Initials: _____ Date: ____ Initial only after you have had sufficient time to read and understand the information.

Cost of Educational Program

The cost of education shall reflect the following format below:

Total charges for the program for students completing on time in 2021: 24,444 Total charges may be higher for students that do not complete on time

Total charges for the program for students completing on time in 2022: 24,444 Total charges may be higher for students that do not complete on time

Student's Initials: _____ Date: ____ Initial only after you have had sufficient time to read and understand the information.



Federal Student Loan Debt

Calendar Year(s)	Most recent three year cohort default rate, as reported by the United State Department of Education. ¹	The percentage of enrolled students in 2021/22 receiving federal student loans to pay for this program.	UUL ICUCIAI SLUUCIIL	The average amount of federal student loan debt of 2021/22 graduates who took out federal student loans at this institution.
2022	0	0%	0	0
2021	0	0%	0	0

¹The percentage of students who defaulted on their federal student loans is called the Cohort Default Rate (CDR). It shows the percentage of this school's students who were more than 270 days (9 months) behind on their federal student loans within three years of when the first payment was due. This is the most recent CDR reported by the U.S. Department of Education

Education.	due. This is the most recent obly reported by the o.o. bepartment of
Student's Initials: Date: Initial only after you have had sufficient time to	
	Postsecondary Education. Regardless of any information you may have ng salaries, or license exam passage rates, this fact sheet contains the
, ,	act sheet that have not been satisfactorily answered by the institution ondary Education at 1747 N. Market Blvd, Suite 225, Sacramento, CA per (888) 370-7589 or by fax (916) 263-1897.
Student Name - Print	_
Student Signature	Date
School Official	Date


Definitions

- "Number of Students Who Began the Program" means the number of students who began a program who were scheduled to complete the program within 100% of the published program length within the reporting calendar year and excludes all students who cancelled during the cancellation period.
- "Students Available for Graduation" is the number of students who began the program minus the number of students who have died, been incarcerated, or been called to active military duty.
- "Number of On-time Graduates" is the number of students who completed the program within 100% of the published program length within the reporting calendar year.
- "On-time Completion Rate" is the number of on-time graduates divided by the number of students available for graduation.
- "150% Graduates" is the number of students who completed the program within 150% of the program length (includes on-time graduates).
- "150% Completion Rate" is the number of students who completed the program in the reported calendar year within 150% of the published program length, including on-time graduates, divided by the number of students available for graduation.
- "Graduates Available for Employment" means the number of graduates minus the number of graduates unavailable for employment.
- "Graduates Unavailable for Employment" means the graduates who, after graduation, die, become incarcerated, are called to active military duty, are international students that leave the United States or do not have a visa allowing employment in the United States, or are continuing their education in an accredited or bureau-approved postsecondary institution.
- "Graduates Employed in the Field" means graduates who beginning within six months after a student completes the applicable educational program are gainfully employed, whose employment has been reported, and for whom the institution has documented verification of employment. For occupations for which the state requires passing an examination, the six months period begins after the announcement of the examination results for the first examination available after a student completes an applicable educational program.
- "Placement Rate Employed in the Field" is calculated by dividing the number of graduates gainfully employed in the field by the number of graduates available for employment.
- "Number of Graduates Taking Exam" is the number of graduates who took the first available exam in the reported calendar year.



- "First Available Exam Date" is the date for the first available exam after a student completed a program.
- "Passage Rate" is calculated by dividing the number of graduates who passed the exam by the number of graduates who took the reported licensing exam.
- "Number Who Passed First Available Exam" is the number of graduates who took and passed the first available licensing exam after completing the program.
- "Salary" is as reported by graduate or graduate's employer.
- "No Salary Information Reported" is the number of graduates for whom, after making reasonable attempts, the school was not able to obtain salary information.

STUDENT'S RIGHT TO CANCEL



- Caption shall state "STUDENT'S RIGHT TO CANCEL" in bolded 14 point type

STUDENT'S RIGHT TO CANCEL

Each course within the School of Business utilizes a hybrid instructional method.

Students have the right to cancel the enr	ollment agreement and receive a full refund of charges
paid through attendance at the first class	session, or the seventh day after enrollment, whichever
is later. Students have until	_ to exercise their right to cancel or withdraw.
Date	

Cancellation is effective on the date the written notice of cancellation is sent or hand delivered to the Registrar: 9800 S. La Cienega Blvd., 12th Floor, Inglewood, CA 90301. Students may also email their request to cancel to the Registrar at **registrar@uwla.edu**. Refunds will be paid within 45 days of cancellation unless the cancellation occurs after the student has either received class materials, attended the first class session or it has been seven days after enrollment, but prior to those events, in such cases, the institution shall make the refund of all charges paid within 45 days.

- Cancellation must occur within seven days after UWLA admits a student for admission.
- The written notice of cancellation, if sent by mail, is effective on the date when it is deposited in U.S. regular mail properly addressed with proper postage.
- The written notice of cancellation need not take any particular form and, however expressed, it is effective if it shows that the student no longer wishes to be bound by the agreement.

I understand and agree to all of the above terms, conditions, and requirements for cancelling this agreement. _____

Initial

The School of Business shall provide access to the lessons and other materials if the student has fully paid for the educational program. If the School of Business provides access to the lessons and material as the student requests, School of Business shall remain obligated to provide the other educational services and support as previously agreed, but shall not be obligated to pay any refund after access to all of the lessons and materials are granted and on ground meetings commence.