

5959 Topanga Cyn Blvd. 110 Woodland Hills, CA 91367 | 818-347-9400 | www.niu-college.com

SCHOOL PERFORMANCE FACT SHEET CALENDAR YEARS 2022 & 2023

Adminitrative Medical Assistant - 240 Hours

On-Time Completion Rates (Graduation Rates)

Includes data for the two calendar years prior to reporting.

Calendar Year	Number of Students Who Began the Program	Students Available for Graduation	Number of On- Time Graduates	On-Time Completion Rate
2022	0	0	0	100%
2023	0	0	0	100%

Student's Initials	:Date: _	
Initial only after y	ou have had suffic	ient time to read and understand the information.

150% TABLE OPTIONAL \

Students Completing Within 150% of the Published Program Length

Calendar Year	Number of Students Who Began the Program	Students Available for Graduation	150% Graduates	150% Completion Rate
2022	0	0	0	0
2023	0	0	0	0
**20XX				
**20XY				

^{**}Included if the program is more than one year in length.

Student's Initials	:Date:	
Initial only after y	ou have had sufficient time	to read and understand the information.

Published: January 1, 2023

Page 1 of 9



5959 Topanga Cyn Blvd. 110 Woodland Hills, CA 91367 | 818-347-9400 | www.niu-college.com

Job Placement Rates (includes data for the two calendar years prior to reporting)

Calendar	Number of	Number of	Graduates	Graduates	Placement Rate %
Year	Students Who Began	Graduates	Available for Employment	Employed in the Field	Employed in the Field
	Program				
2022	0	0	0	0	0%
2023	0	0	0	0	0%

You may obtain from the institution a list of the employment positions determined to be in the field for which a student received education and training. For more information, please contact NIU College at 818-347-9400.

Gainfully Employed Categories (includes data for the two calendar years prior to reporting)

Part-Time vs. Full-Time Employment

Calendar Year	Graduate Employed in the Field 20-29 Hours Per Week	Graduates Employed in the Field at Least 30 Hours Per Week	Total Graduates Employed in the Field
2022	0	0	0
2023	0	0	0

Single Position vs. Concurrent Aggregated Position

Calendar Year	Graduates Employed in the Field in a Single Position	Graduates Employed in the Field in Concurrent Aggregated Positions	Total Graduates Employed in the Field
2022	0	0	0
2023	0	0	0

Published: January 1, 2023

Page 2 of 9



5959 Topanga Cyn Blvd. 110 Woodland Hills, CA 91367 | 818-347-9400 | www.niu-college.com

Self-Employed / Freelance Positions

Calendar Year	Graduates Employed who are Self- Employed or Working Freelance	Total Graduates Employed in the Field
2022	0	0
2023	0	0

Institutional Employment

Calendar Year	Graduates Employed in the Field who are Employed by the Institution, an Employer Owned by the Institution, or an Employer who Shares Ownership with the Institution.	Total Graduates Employed in the Field
2022	0	0
2023	0	0

Student's	Initials	s:Date: _	
Initial only	after y	ou have had suffi	cient time to read and understand the information.

IF the majority of graduates from this program obtain jobs in self-employment or freelance work add:

This program may result in freelance or self-employment.

- The work available to graduates of this program is usually for freelance or self-employment.
- This type of work may not be consistent.
- The period of employment can range from one day to weeks to several months.
- Hours worked in a day or week may be more or less than the traditional 8 hour work day or 40 hour work week.
- You can expect to spend unpaid time expanding your networks, advertising, promoting your services, or honing your skills.
- Once graduates begin to work freelance or are self-employed, they will be asked to provide documentation that they
 are employed as such so that they may be counted as placed for our job placement records.
- Students initialing this disclosure understand that either a majority or all of this school's graduates are employed in this manner and understand what comprises this work style.

Student's Initia	s:Date:	
Only initial afte	you have had suf	icient time to read and understand the information.

Published: January 1, 2023

Page 3 of 9



5959 Topanga Cyn Blvd. 110 Woodland Hills, CA 91367 | 818-347-9400 | www.niu-college.com

License Examination Passage Rates (includes data for the two calendar years prior to reporting)

First Available Exam Date	Date Exam Results Announced	Number of Graduates in Calendar Year	Number of Graduates Taking Exam	Number Who Passed Exam	Number Who Failed Exam	Passage Rate
		N/A	N/A	N/A	N/A	N/A
		N/A	N/A	N/A	N/A	N/A

Licensure examination passage data is not available from the state agency administering the examination. We are unable to collect date from graduates.

Student's Initials:	Date:	_
Initial only after yo	ou have had sufficient time to read	and understand the information.

OR

Calendar Year	Number of Graduates in Calendar Year	Number of Graduates Taking Exam	Number Who Passed First Available Exam Exam	Number Who Failed First Available Exam	Passage Rate
2022	0	0	0	0	0
2023	0	0	0	0	0

Licensure examination passage data is not available from the state agency administering the examination. We are unable to collect date from graduates.

Student's Initials	:Date:	
Initial only after y	ou have had sufficient tir	me to read and understand the information.

Published: January 1, 2023

Page 4 of 9



5959 Topanga Cyn Blvd. 110 Woodland Hills, CA 91367 | 818-347-9400 | www.niu-college.com

Salary and Wage Information (includes data for the two calendar years prior to reporting)

Annual salary and wages reported for graduates employed in the field.

Calendar	Graduates	Graduates	\$20,001	\$35,001	\$40,001	\$45,001	No Salary
Year	Available for	Employed in	-	-	-	-	Information
	Employment	Field	\$25,000	\$40,000	\$45,000	\$50,000	Reported
2022	0	0	0	0	0	0	0
2023	0	0	0	0	0	0	0

A list of sources used to substantiate salary disclosures is available from the school.

Student's Initials:	Date:
Initial only after you have	e had sufficient time to read and understand the information.
	Cost of Educational Program
	n for students completing on-time in 2023: \$4,925.00 Additional ne program is not completed on-time.
	Date: e had sufficient time to read and understand the information.

Federal Student Loan Debt

Most	recent three	The percentage of	The average amount of	The percentage of
year co	ohort default	enrolled students in	federal student loan debt	graduates in 2023
rate, as	reported by	2023 receiving federal	of 2023 graduates who	who took out
the U	nited State	student loans to pay	took out federal student	federal student
Dep	artment of	for this program.	loans at this institution.	loans to pay for this
Ed	ucation.¹			program.
	1.7	0	0	0

¹The percentage of students who defaulted on their federal student loans is called the Cohort Default Rate (CDR). It shows the percentage of this school's students who were more than 270 days (9 months) behind on their federal student loans within three years of when the first payment was due. This is the most recent CDR reported by the U.S. Department of Education.

Published: January 1, 2023

Page 5 of 9

NIU COLLEGE

5959 Topanga Cyn Blvd. 110 Woodland Hills, CA 91367 | 818-347-9400 | www.niu-college.com

Student's Initials:Date:							
Initial only after you have had sufficient time to read and understand the information.							
•	ederal student loans. This institution does not meet the U.S. ts students to participate in federal student aid programs.						
Dopartment of Education officina that would allow to	to stadonic to participato in lodoral stadonicala programo.						
Student's Initials:Date:							
Initial only after you have had sufficient time to	read and understand the information.						
	Postsecondary Education. Regardless of any information you may have ting salaries, or license exam passage rates, this fact sheet contains the						
be directed to the Bureau for Private Postseconda	act sheet that have not been satisfactorily answered by the institution may ary Education at 2535 Capitol Oaks Drive, Suite 400, Sacramento, CA						
95833, www.bppe.ca.gov, toll-free telephone numb	per (888) 370-7589 or by fax (916) 263-1897.						
	_						
Student Name - Print							
Student Signature	 Date						
School Official	 Date						

Published: January 1, 2023

Page 6 of 9

NIU

NIU COLLEGE

5959 Topanga Cyn Blvd. 110 Woodland Hills, CA 91367 | 818-347-9400 | www.niu-college.com

Definitions

- "Number of Students Who Began the Program" means the number of students who began a program who were scheduled to complete the program within 100% of the published program length within the reporting calendar year and excludes all students who cancelled during the cancellation period.
- "Students Available for Graduation" is the number of students who began the program minus the number of students who have died, been incarcerated, or been called to active military duty.
- "Number of On-time Graduates" is the number of students who completed the program within 100% of the published program length within the reporting calendar year.
- "On-time Completion Rate" is the number of on-time graduates divided by the number of students available for graduation.
- "150% Graduates" is the number of students who completed the program within 150% of the program length (includes on-time graduates).
- "150% Completion Rate" is the number of students who completed the program in the reported calendar year within 150% of the published program length, including on-time graduates, divided by the number of students available for graduation.
- "Graduates Available for Employment" means the number of graduates minus the number of graduates unavailable for employment.
- "Graduates Unavailable for Employment" means the graduates who, after graduation, die, become incarcerated, are
 called to active military duty, are international students that leave the United States or do not have a visa allowing
 employment in the United States, or are continuing their education in an accredited or bureau-approved
 postsecondary institution.
- "Graduates Employed in the Field" means graduates who beginning within six months after a student completes the
 applicable educational program are gainfully employed, whose employment has been reported, and for whom the
 institution has documented verification of employment. For occupations for which the state requires passing an
 examination, the six months period begins after the announcement of the examination results for the first examination
 available after a student completes an applicable educational program.
- "Placement Rate Employed in the Field" is calculated by dividing the number of graduates gainfully employed in the field by the number of graduates available for employment.
- "Number of Graduates Taking Exam" is the number of graduates who took the first available exam in the reported calendar year.

Published: January 1, 2023

Page 7 of 9



5959 Topanga Cyn Blvd. 110 Woodland Hills, CA 91367 | 818-347-9400 | www.niu-college.com

- "First Available Exam Date" is the date for the first available exam after a student completed a program.
- "Passage Rate" is calculated by dividing the number of graduates who passed the exam by the number of graduates who took the reported licensing exam.
- "Number Who Passed First Available Exam" is the number of graduates who took and passed the first available licensing exam after completing the program.
- "Salary" is as reported by graduate or graduate's employer.
- "No Salary Information Reported" is the number of graduates for whom, after making reasonable attempts, the school was not able to obtain salary information.

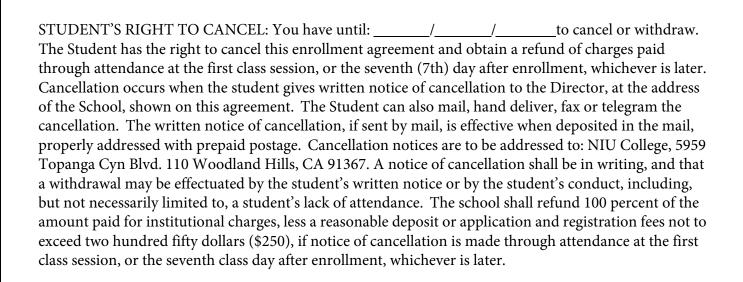
Published: January 1, 2023

Page 8 of 9



5959 Topanga Cyn Blvd. 110 Woodland Hills, CA 91367 | 818-347-9400 | www.niu-college.com

STUDENT'S RIGHT TO CANCEL



Published: January 1, 2023

Page 9 of 9



5959 Topanga Cyn Blvd. 110 Woodland Hills, CA 91367 | 818-347-9400 | www.niu-college.com

SCHOOL PERFORMANCE FACT SHEET CALENDAR YEARS 2022 & 2023

Advanced HVAC Technology - 220 Hours

On-Time Completion Rates (Graduation Rates)

Includes data for the two calendar years prior to reporting.

Calendar Year	Number of Students Who Began the Program	Students Available for Graduation	Number of On- Time Graduates	On-Time Completion Rate
2022	0	0	0	0
2023	4	4	4	100%

Student's Initials:	Date:	
Initial only after ye	ou have had sufficient tim	ne to read and understand the information.

150% TABLE OPTIONAL \

Students Completing Within 150% of the Published Program Length

Calendar Year	Number of Students Who Began the Program	Students Available for Graduation	150% Graduates	150% Completion Rate
2022	0	0	0	0
2023	0	0	0	0
**20XX				
**20XY				

^{**}Included if the program is more than one year in length.

Student's Initials	s:Date:	_
Initial only after y	you have had sufficient time to read	and understand the information.

Published: January 1, 2023

Page 1 of 9



5959 Topanga Cyn Blvd. 110 Woodland Hills, CA 91367 | 818-347-9400 | www.niu-college.com

Job Placement Rates (includes data for the two calendar years prior to reporting)

Calendar	Number of	Number of	Graduates	Graduates	Placement Rate %
Year	Students Who Began Program	Graduates	Available for Employment	Employed in the Field	Employed in the Field
2022	0	0	0	0	0
2023	4	4	4	3	75%

You may obtain from the institution a list of the employment positions determined to be in the field for which a student received education and training. For more information, please contact NIU College at 818-347-9400.

Gainfully Employed Categories (includes data for the two calendar years prior to reporting)

Part-Time vs. Full-Time Employment

Calendar Year	Graduate Employed in the Field 20-29 Hours Per Week	Graduates Employed in the Field at Least 30 Hours Per Week	Total Graduates Employed in the Field
2022	0	0	0
2023	0	3	3

Single Position vs. Concurrent Aggregated Position

Calendar Year	Graduates Employed in the Field in a Single Position	Graduates Employed in the Field in Concurrent Aggregated Positions	Total Graduates Employed in the Field
2022	0	0	0
2023	3	0	3

Published: January 1, 2023

Page 2 of 9



5959 Topanga Cyn Blvd. 110 Woodland Hills, CA 91367 | 818-347-9400 | www.niu-college.com

Self-Employed / Freelance Positions

	Calendar Year	Graduates Employed who are Self- Employed or Working Freelance	Total Graduates Employed in the Field
Ī	2022	0	0
	2023	0	0

Institutional Employment

Calendar Year	Graduates Employed in the Field who are Employed by the Institution, an Employer Owned by the Institution, or an Employer who Shares Ownership with the Institution.	Total Graduates Employed in the Field
2022	0	0
2023	0	0

Student's	Initials	s:Date: _	
Initial only	after y	you have had suffi	cient time to read and understand the information.

IF the majority of graduates from this program obtain jobs in self-employment or freelance work add:

This program may result in freelance or self-employment.

- The work available to graduates of this program is usually for freelance or self-employment.
- This type of work may not be consistent.
- The period of employment can range from one day to weeks to several months.
- Hours worked in a day or week may be more or less than the traditional 8 hour work day or 40 hour work week.
- You can expect to spend unpaid time expanding your networks, advertising, promoting your services, or honing your skills.
- Once graduates begin to work freelance or are self-employed, they will be asked to provide documentation that they
 are employed as such so that they may be counted as placed for our job placement records.
- Students initialing this disclosure understand that either a majority or all of this school's graduates are employed in this manner and understand what comprises this work style.

Student's Initials	::Date:	
Only initial after	you have had sufficient t	me to read and understand the information.

Published: January 1, 2023

Page 3 of 9



5959 Topanga Cyn Blvd. 110 Woodland Hills, CA 91367 | 818-347-9400 | www.niu-college.com

License Examination Passage Rates (includes data for the two calendar years prior to reporting)

First Available Exam Date	Date Exam Results Announced	Number of Graduates in Calendar Year	Number of Graduates Taking Exam	Number Who Passed Exam	Number Who Failed Exam	Passage Rate
		N/A	N/A	N/A	N/A	N/A
		N/A	N/A	N/A	N/A	N/A

Licensure examination passage data is not available from the state agency administering the examination. We are unable to collect date from graduates.

Student's Initials:	Date:	_
Initial only after yo	ou have had sufficient time to read	and understand the information.

OR

Calendar Year	Number of Graduates in Calendar Year	Number of Graduates Taking Exam	Number Who Passed First Available Exam Exam	Number Who Failed First Available Exam	Passage Rate
2022	0	0	0	0	0
2023	4	3	3	0	100%

Licensure examination passage data is not available from the state agency administering the examination. We are unable to collect date from graduates.

Student's Initials:	Date:	
Initial only after yo	ou have had sufficient	t time to read and understand the information.

Published: January 1, 2023

Page 4 of 9



5959 Topanga Cyn Blvd. 110 Woodland Hills, CA 91367 | 818-347-9400 | www.niu-college.com

Salary and Wage Information (includes data for the two calendar years prior to reporting)

Annual salary and wages reported for graduates employed in the field.

Calendar	Graduates	Graduates	\$20,001	\$35,001	\$40,001	\$45,001	No Salary
Year	Available for	Employed in	-	-	-	-	Information
	Employment	Field	\$25,000	\$40,000	\$45,000	\$50,000	Reported
2022	0	0	0	0	0	0	0
2023	4	3	0	0	3	0	0

A list of sources used to substantiate salary disclosures is available from the school.

Student's Initials: Initial only after you ha	Date: ave had sufficient time to read and understand the information.
	Cost of Educational Program
	ram for students completing on-time in 2023: \$13,025.00 Additional f the program is not completed on-time.
	Date:ave had sufficient time to read and understand the information.

Federal Student Loan Debt

Most recent three	The percentage of	The average amount of	The percentage of
year cohort default	enrolled students in	federal student loan debt	graduates in 2023
rate, as reported by	2023 receiving federal	of 2023 graduates who	who took out
the United State	student loans to pay	took out federal student	federal student
Department of	for this program.	loans at this institution.	loans to pay for this
Education. ¹			program.
1.7	0	0	0

¹The percentage of students who defaulted on their federal student loans is called the Cohort Default Rate (CDR). It shows the percentage of this school's students who were more than 270 days (9 months) behind on their federal student loans within three years of when the first payment was due. This is the most recent CDR reported by the U.S. Department of Education.

Published: January 1, 2023

Page 5 of 9

NIU college

NIU COLLEGE

5959 Topanga Cyn Blvd. 110 Woodland Hills, CA 91367 | 818-347-9400 | www.niu-college.com

Student's Initials:	_Date:		
Initial only after you have ha	ad sufficient time to read a	nd understand the information.	
	<u> </u>	student loans. This institution does not meet the U.S.	
Department of Education crite	eria that would allow its stude	ents to participate in federal student aid programs.	
Student's Initials:	_Date:		
Initial only after you have ha	ad sufficient time to read a	nd understand the information.	
	placement rates, starting sal	condary Education. Regardless of any information you may ha aries, or license exam passage rates, this fact sheet contains t	
·		et that have not been satisfactorily answered by the institution m	0 1/
be directed to the Bureau for	r Private Postsecondary Edu	ucation at 2535 Capitol Oaks Drive, Suite 400, Sacramento, O	•
95833, www.bppe.ca.gov, toil	-tree telepnone number (888	3) 370-7589 or by fax (916) 263-1897.	
Student Name - Print			
State Hame Time			
Student Signature		Date	
School Official		Date	

Published: January 1, 2023

Page 6 of 9

NIU

NIU COLLEGE

5959 Topanga Cyn Blvd. 110 Woodland Hills, CA 91367 | 818-347-9400 | www.niu-college.com

Definitions

- "Number of Students Who Began the Program" means the number of students who began a program who were scheduled to complete the program within 100% of the published program length within the reporting calendar year and excludes all students who cancelled during the cancellation period.
- "Students Available for Graduation" is the number of students who began the program minus the number of students who have died, been incarcerated, or been called to active military duty.
- "Number of On-time Graduates" is the number of students who completed the program within 100% of the published program length within the reporting calendar year.
- "On-time Completion Rate" is the number of on-time graduates divided by the number of students available for graduation.
- "150% Graduates" is the number of students who completed the program within 150% of the program length (includes on-time graduates).
- "150% Completion Rate" is the number of students who completed the program in the reported calendar year within 150% of the published program length, including on-time graduates, divided by the number of students available for graduation.
- "Graduates Available for Employment" means the number of graduates minus the number of graduates unavailable for employment.
- "Graduates Unavailable for Employment" means the graduates who, after graduation, die, become incarcerated, are
 called to active military duty, are international students that leave the United States or do not have a visa allowing
 employment in the United States, or are continuing their education in an accredited or bureau-approved
 postsecondary institution.
- "Graduates Employed in the Field" means graduates who beginning within six months after a student completes the
 applicable educational program are gainfully employed, whose employment has been reported, and for whom the
 institution has documented verification of employment. For occupations for which the state requires passing an
 examination, the six months period begins after the announcement of the examination results for the first examination
 available after a student completes an applicable educational program.
- "Placement Rate Employed in the Field" is calculated by dividing the number of graduates gainfully employed in the field by the number of graduates available for employment.
- "Number of Graduates Taking Exam" is the number of graduates who took the first available exam in the reported calendar year.

Published: January 1, 2023

Page 7 of 9



5959 Topanga Cyn Blvd. 110 Woodland Hills, CA 91367 | 818-347-9400 | www.niu-college.com

- "First Available Exam Date" is the date for the first available exam after a student completed a program.
- "Passage Rate" is calculated by dividing the number of graduates who passed the exam by the number of graduates who took the reported licensing exam.
- "Number Who Passed First Available Exam" is the number of graduates who took and passed the first available licensing exam after completing the program.
- "Salary" is as reported by graduate or graduate's employer.
- "No Salary Information Reported" is the number of graduates for whom, after making reasonable attempts, the school was not able to obtain salary information.

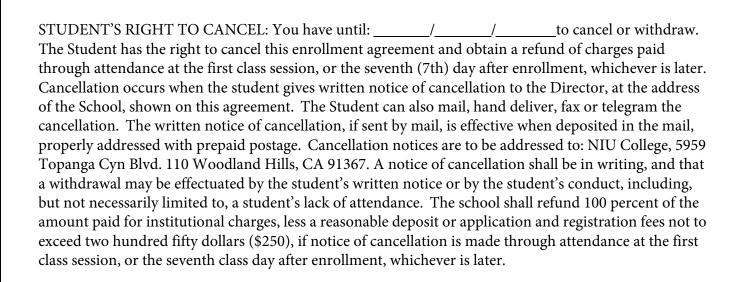
Published: January 1, 2023

Page 8 of 9



5959 Topanga Cyn Blvd. 110 Woodland Hills, CA 91367 | 818-347-9400 | www.niu-college.com

STUDENT'S RIGHT TO CANCEL



Published: January 1, 2023

Page 9 of 9



5959 Topanga Cyn Blvd. 110 Woodland Hills, CA 91367 | 818-347-9400 | www.niu-college.com

SCHOOL PERFORMANCE FACT SHEET CALENDAR YEARS 2022 & 2023

Automotive Technology - 640 Hours

On-Time Completion Rates (Graduation Rates)

Includes data for the two calendar years prior to reporting.

Calendar Year	Number of Students Who Began the Program	Students Available for Graduation	Number of On- Time Graduates	On-Time Completion Rate
2022	0	0	0	0
2023	0	0	0	0

Student's Initials	::Date:	
Initial only after y	ou have had sufficient	time to read and understand the information.

150% TABLE OPTIONAL \

Students Completing Within 150% of the Published Program Length

Calendar	Number of Students	Students	150%	150%
Year	Who Began the	Available for	Graduates	Completion Rate
	Program	Graduation		
2022	0	0	0	0
2023	0	0	0	0
**20XX				
**20XY				

^{**}Included if the program is more than one year in length.

Student's Initials	s:Date:	_
Initial only after y	you have had sufficient time to read	and understand the information.

Published: January 1, 2023

Page 1 of 9



5959 Topanga Cyn Blvd. 110 Woodland Hills, CA 91367 | 818-347-9400 | www.niu-college.com

Job Placement Rates (includes data for the two calendar years prior to reporting)

Calendar	Number of Number		Graduates	Graduates	Placement Rate %
Year	Students Graduates Who		Available for Employment	Employed in the Field	Employed in the Field
	Began		. ,		
	Program				
2022	0	0	0	0	0
2023	0	0	0	0	0

You may obtain from the institution a list of the employment positions determined to be in the field for which a student received education and training. For more information, please contact NIU College at 818-347-9400.

Gainfully Employed Categories (includes data for the two calendar years prior to reporting)

Part-Time vs. Full-Time Employment

Calendar Year	Graduate Employed in the Field 20-29 Hours Per Week	Graduates Employed in the Field at Least 30 Hours Per Week	Total Graduates Employed in the Field
2022	0	0	0
2023	0	0	0

Single Position vs. Concurrent Aggregated Position

Calendar Year	Graduates Employed in the Field in a Single Position	Graduates Employed in the Field in Concurrent Aggregated Positions	Total Graduates Employed in the Field
2022	0	0	0
2023	0	0	0

Published: January 1, 2023

Page 2 of 9



5959 Topanga Cyn Blvd. 110 Woodland Hills, CA 91367 | 818-347-9400 | www.niu-college.com

Self-Employed / Freelance Positions

Calendar Year	Graduates Employed who are Self- Employed or Working Freelance	Total Graduates Employed in the Field
2022	0	0
2023	0	0

Institutional Employment

Calendar Year	Graduates Employed in the Field who are Employed by the Institution, an Employer Owned by the Institution, or an Employer who Shares Ownership with the Institution.	Total Graduates Employed in the Field
2022	0	0
2023	0	0

Student's	Initials	::Date: _	
Initial only	after y	ou have had suffi	cient time to read and understand the information.

IF the majority of graduates from this program obtain jobs in self-employment or freelance work add:

This program may result in freelance or self-employment.

- The work available to graduates of this program is usually for freelance or self-employment.
- This type of work may not be consistent.
- The period of employment can range from one day to weeks to several months.
- Hours worked in a day or week may be more or less than the traditional 8 hour work day or 40 hour work week.
- You can expect to spend unpaid time expanding your networks, advertising, promoting your services, or honing your skills.
- Once graduates begin to work freelance or are self-employed, they will be asked to provide documentation that they
 are employed as such so that they may be counted as placed for our job placement records.
- Students initialing this disclosure understand that either a majority or all of this school's graduates are employed in this manner and understand what comprises this work style.

Student's Initials	::Date:	
Only initial after	you have had sufficient t	me to read and understand the information.

Published: January 1, 2023

Page 3 of 9



5959 Topanga Cyn Blvd. 110 Woodland Hills, CA 91367 | 818-347-9400 | www.niu-college.com

License Examination Passage Rates (includes data for the two calendar years prior to reporting)

First Available Exam Date	Date Exam Results Announced	Number of Graduates in Calendar Year	Number of Graduates Taking Exam	Number Who Passed Exam	Number Who Failed Exam	Passage Rate
		N/A	N/A	N/A	N/A	N/A
		N/A	N/A	N/A	N/A	N/A

Licensure examination passage data is not available from the state agency administering the examination. We are unable to collect date from graduates.

Student's Initials:	Date:	_
Initial only after yo	ou have had sufficient time to read	and understand the information.

OR

Calendar Year	Number of Graduates in Calendar Year	Number of Graduates Taking Exam	Number Who Passed First Available Exam Exam	Number Who Failed First Available Exam	Passage Rate
2022	0	0	0	0	0
2023	0	0	0	0	0

Licensure examination passage data is not available from the state agency administering the examination. We are unable to collect date from graduates.

Student's Initials	:Date:	
Initial only after y	ou have had sufficient tir	me to read and understand the information.

Published: January 1, 2023

Page 4 of 9



5959 Topanga Cyn Blvd. 110 Woodland Hills, CA 91367 | 818-347-9400 | www.niu-college.com

Salary and Wage Information (includes data for the two calendar years prior to reporting)

Annual salary and wages reported for graduates employed in the field.

Calendar	Graduates	Graduates	\$20,001	\$35,001	\$40,001	\$45,001	No Salary
Year	Available for	Employed in	-	-	-	-	Information
	Employment	Field	\$25,000	\$40,000	\$45,000	\$50,000	Reported
2022	0	0	0	0	0	0	0
2023	0	0	0	0	0	0	0

A list of sources used to substantiate salary disclosures is available from the school.

Student's Initials:	Date:		
Initial only after you h	nave had sufficient	time to read and unders	tand the information.
		Cost of Educational	<u>Program</u>
Total charges for the proc charges may be incurred	•	ompleting on-time in 2023: of completed on-time.	\$16,575.00 Additional
Student's Initials:	Date:		

Initial only after you have had sufficient time to read and understand the information.

Federal Student Loan Debt

Most	recent three	The percentage of	The average amount of	The percentage of
year co	ohort default	enrolled students in	federal student loan debt	graduates in 2023
rate, as	reported by	2023 receiving federal	of 2023 graduates who	who took out
the U	nited State	student loans to pay	took out federal student	federal student
Dep	artment of	for this program.	loans at this institution.	loans to pay for this
Ed	ucation.¹			program.
	1.7	0	0	0

¹The percentage of students who defaulted on their federal student loans is called the Cohort Default Rate (CDR). It shows the percentage of this school's students who were more than 270 days (9 months) behind on their federal student loans within three years of when the first payment was due. This is the most recent CDR reported by the U.S. Department of Education.

Published: January 1, 2023

Page 5 of 9

NIU

NIU COLLEGE

5959 Topanga Cyn Blvd. 110 Woodland Hills, CA 91367 | 818-347-9400 | www.niu-college.com

Student's Initials:Date: Initial only after you have had sufficient time to re	
<u> </u>	eral student loans. This institution does not meet the U.S. students to participate in federal student aid programs.
Student's Initials:Date: Initial only after you have had sufficient time to re	
	ostsecondary Education. Regardless of any information you may have g salaries, or license exam passage rates, this fact sheet contains the
	t sheet that have not been satisfactorily answered by the institution may y Education at 2535 Capitol Oaks Drive, Suite 400, Sacramento, CA r (888) 370-7589 or by fax (916) 263-1897.
Student Name - Print	
Student Signature	Date
School Official	Date

Published: January 1, 2023

Page 6 of 9

NIU

NIU COLLEGE

5959 Topanga Cyn Blvd. 110 Woodland Hills, CA 91367 | 818-347-9400 | www.niu-college.com

Definitions

- "Number of Students Who Began the Program" means the number of students who began a program who were scheduled to complete the program within 100% of the published program length within the reporting calendar year and excludes all students who cancelled during the cancellation period.
- "Students Available for Graduation" is the number of students who began the program minus the number of students who have died, been incarcerated, or been called to active military duty.
- "Number of On-time Graduates" is the number of students who completed the program within 100% of the published program length within the reporting calendar year.
- "On-time Completion Rate" is the number of on-time graduates divided by the number of students available for graduation.
- "150% Graduates" is the number of students who completed the program within 150% of the program length (includes on-time graduates).
- "150% Completion Rate" is the number of students who completed the program in the reported calendar year within 150% of the published program length, including on-time graduates, divided by the number of students available for graduation.
- "Graduates Available for Employment" means the number of graduates minus the number of graduates unavailable for employment.
- "Graduates Unavailable for Employment" means the graduates who, after graduation, die, become incarcerated, are
 called to active military duty, are international students that leave the United States or do not have a visa allowing
 employment in the United States, or are continuing their education in an accredited or bureau-approved
 postsecondary institution.
- "Graduates Employed in the Field" means graduates who beginning within six months after a student completes the applicable educational program are gainfully employed, whose employment has been reported, and for whom the institution has documented verification of employment. For occupations for which the state requires passing an examination, the six months period begins after the announcement of the examination results for the first examination available after a student completes an applicable educational program.
- "Placement Rate Employed in the Field" is calculated by dividing the number of graduates gainfully employed in the field by the number of graduates available for employment.
- "Number of Graduates Taking Exam" is the number of graduates who took the first available exam in the reported calendar year.

Published: January 1, 2023

Page 7 of 9



5959 Topanga Cyn Blvd. 110 Woodland Hills, CA 91367 | 818-347-9400 | www.niu-college.com

- "First Available Exam Date" is the date for the first available exam after a student completed a program.
- "Passage Rate" is calculated by dividing the number of graduates who passed the exam by the number of graduates who took the reported licensing exam.
- "Number Who Passed First Available Exam" is the number of graduates who took and passed the first available licensing exam after completing the program.
- "Salary" is as reported by graduate or graduate's employer.
- "No Salary Information Reported" is the number of graduates for whom, after making reasonable attempts, the school was not able to obtain salary information.

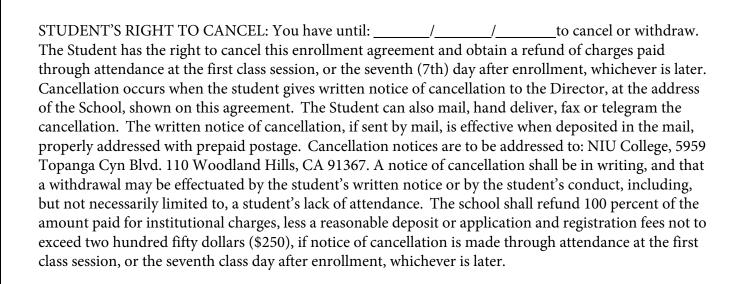
Published: January 1, 2023

Page 8 of 9



5959 Topanga Cyn Blvd. 110 Woodland Hills, CA 91367 | 818-347-9400 | www.niu-college.com

STUDENT'S RIGHT TO CANCEL



Published: January 1, 2023

Page 9 of 9



5959 Topanga Cyn Blvd. 110 Woodland Hills, CA 91367 | 818-347-9400 | www.niu-college.com

SCHOOL PERFORMANCE FACT SHEET CALENDAR YEARS 2022 & 2023

Certified Phlebotomy Technician - 80 Hours

On-Time Completion Rates (Graduation Rates)

Includes data for the two calendar years prior to reporting.

Calendar Year	Number of Students Who Began the Program	Students Available for Graduation	Number of On- Time Graduates	On-Time Completion Rate
2022	78	56	50	89%
2023	25	25	24	95%

Student's Initials:	Date:	
Initial only after ye	ou have had sufficient tim	ne to read and understand the information.

150% TABLE OPTIONAL \

Students Completing Within 150% of the Published Program Length

Calendar	Number of Students	Students	150%	150%
Year	Who Began the	Available for	Graduates	Completion Rate
	Program	Graduation		
2022	0	0	0	0
2023	0	0	0	0
**20XX				
**20XY				

^{**}Included if the program is more than one year in length.

Student's Initials	::Date:	<u> </u>
Initial only after y	ou have had sufficient time to read	and understand the information.

Published: January 1, 2023

Page 1 of 9



5959 Topanga Cyn Blvd. 110 Woodland Hills, CA 91367 | 818-347-9400 | www.niu-college.com

Job Placement Rates (includes data for the two calendar years prior to reporting)

Calendar	Number of	Number of	Graduates	Graduates	Placement Rate %
Year	Students	Graduates	Available for	Employed in the	•
	Who		Employment	Field	Field
	Began				
	Program				
2022	78	68	26	23	88%
2023	25	25	24	19	79%

You may obtain from the institution a list of the employment positions determined to be in the field for which a student received education and training. For more information, please contact NIU College at 818-347-9400.

Gainfully Employed Categories (includes data for the two calendar years prior to reporting)

Part-Time vs. Full-Time Employment

Calendar Year	Graduate Employed in the Field 20-29 Hours Per Week	Graduates Employed in the Field at Least 30 Hours Per Week	Total Graduates Employed in the Field
2022	2	21	23
2023	0	19	19

Single Position vs. Concurrent Aggregated Position

Calendar Year	Graduates Employed in the Field in a Single Position	Graduates Employed in the Field in Concurrent Aggregated Positions	Total Graduates Employed in the Field
2022	23	0	23
2023	19	0	28

Published: January 1, 2023

Page 2 of 9



5959 Topanga Cyn Blvd. 110 Woodland Hills, CA 91367 | 818-347-9400 | www.niu-college.com

Self-Employed / Freelance Positions

	Calendar Year	Graduates Employed who are Self- Employed or Working Freelance	Total Graduates Employed in the Field
Ī	2022	0	0
	2023	0	0

Institutional Employment

Calendar Year	Graduates Employed in the Field who are Employed by the Institution, an Employer Owned by the Institution, or an Employer who Shares Ownership with the Institution.	Total Graduates Employed in the Field
2022	0	0
2023	0	0

Student's	Initials	s:Date: _	
Initial only	after y	you have had suffi	cient time to read and understand the information.

IF the majority of graduates from this program obtain jobs in self-employment or freelance work add:

This program may result in freelance or self-employment.

- The work available to graduates of this program is usually for freelance or self-employment.
- This type of work may not be consistent.
- The period of employment can range from one day to weeks to several months.
- Hours worked in a day or week may be more or less than the traditional 8 hour work day or 40 hour work week.
- You can expect to spend unpaid time expanding your networks, advertising, promoting your services, or honing your skills.
- Once graduates begin to work freelance or are self-employed, they will be asked to provide documentation that they
 are employed as such so that they may be counted as placed for our job placement records.
- Students initialing this disclosure understand that either a majority or all of this school's graduates are employed in this manner and understand what comprises this work style.

Student's Initials	::Date:	
Only initial after	you have had sufficient t	me to read and understand the information.

Published: January 1, 2023

Page 3 of 9



5959 Topanga Cyn Blvd. 110 Woodland Hills, CA 91367 | 818-347-9400 | www.niu-college.com

License Examination Passage Rates (includes data for the two calendar years prior to reporting)

First Available Exam Date	Date Exam Results Announced	Number of Graduates in Calendar Year	Number of Graduates Taking Exam	Number Who Passed Exam	Number Who Failed Exam	Passage Rate
		28	24	23	1	96%
		24	24	20	4	83%

Licensure examination passage data is not available from the state agency administering the examination. We are unable to collect date from graduates.

Student's Initials:	Date:	
Initial only after yo	u have had sufficient time to read and understand	the information.

OR

Calendar Year	Number of Graduates in Calendar Year	Number of Graduates Taking Exam	Number Who Passed First Available Exam Exam	Number Who Failed First Available Exam	Passage Rate
2022	28	24	23	1	96%
2023	24	24	20	4	83%

Licensure examination passage data is not available from the state agency administering the examination. We are unable to collect date from graduates.

Student's Initials	:Date:	
Initial only after y	ou have had sufficient ti	me to read and understand the information.

Published: January 1, 2023

Page 4 of 9



5959 Topanga Cyn Blvd. 110 Woodland Hills, CA 91367 | 818-347-9400 | www.niu-college.com

Salary and Wage Information (includes data for the two calendar years prior to reporting)

Annual salary and wages reported for graduates employed in the field.

Calendar	Graduates	Graduates	\$20,001	\$35,001	\$40,001	\$45,001	No Salary
Year	Available for	Employed in	-	-	-	-	Information
	Employment	Field	\$25,000	\$40,000	\$45,000	\$50,000	Reported
2022	23	23		21	2	0	
2023	20	19	10	9	0	0	

A list of sources used to substantiate salary disclosures is available from the school.

Student's Initials:	Date:	
Initial only after you ha	ve had sufficie	nt time to read and understand the information.
		Cost of Educational Program
Total charges for the progracharges may be incurred if		completing on-time in 2023: \$1,950.00 Additional not completed on-time.
Student's Initials:	Date:	

Initial only after you have had sufficient time to read and understand the information.

Federal Student Loan Debt

Most recent three	The percentage of	The average amount of	The percentage of
year cohort default	enrolled students in	federal student loan debt	graduates in 2023
rate, as reported by	2023 receiving federal	of 2023 graduates who	who took out
the United State	student loans to pay	took out federal student	federal student
Department of	for this program.	loans at this institution.	loans to pay for this
Education. ¹			program.
1.7	0	0	0

¹The percentage of students who defaulted on their federal student loans is called the Cohort Default Rate (CDR). It shows the percentage of this school's students who were more than 270 days (9 months) behind on their federal student loans within three years of when the first payment was due. This is the most recent CDR reported by the U.S. Department of Education.

Published: January 1, 2023

Page 5 of 9

NIU college

NIU COLLEGE

5959 Topanga Cyn Blvd. 110 Woodland Hills, CA 91367 | 818-347-9400 | www.niu-college.com

Student's Initials:Date: Initial only after you have had sufficient time to re	
_	eral student loans. This institution does not meet the U.S. students to participate in federal student aid programs.
Student's Initials:Date: Initial only after you have had sufficient time to re	
	ostsecondary Education. Regardless of any information you may have g salaries, or license exam passage rates, this fact sheet contains the
, ,	t sheet that have not been satisfactorily answered by the institution may y Education at 2535 Capitol Oaks Drive, Suite 400, Sacramento, CA r (888) 370-7589 or by fax (916) 263-1897.
Student Name - Print	
Student Signature	 Date
School Official	Date

Published: January 1, 2023

Page 6 of 9

NIU

NIU COLLEGE

5959 Topanga Cyn Blvd. 110 Woodland Hills, CA 91367 | 818-347-9400 | www.niu-college.com

Definitions

- "Number of Students Who Began the Program" means the number of students who began a program who were scheduled to complete the program within 100% of the published program length within the reporting calendar year and excludes all students who cancelled during the cancellation period.
- "Students Available for Graduation" is the number of students who began the program minus the number of students who have died, been incarcerated, or been called to active military duty.
- "Number of On-time Graduates" is the number of students who completed the program within 100% of the published program length within the reporting calendar year.
- "On-time Completion Rate" is the number of on-time graduates divided by the number of students available for graduation.
- "150% Graduates" is the number of students who completed the program within 150% of the program length (includes on-time graduates).
- "150% Completion Rate" is the number of students who completed the program in the reported calendar year within 150% of the published program length, including on-time graduates, divided by the number of students available for graduation.
- "Graduates Available for Employment" means the number of graduates minus the number of graduates unavailable for employment.
- "Graduates Unavailable for Employment" means the graduates who, after graduation, die, become incarcerated, are
 called to active military duty, are international students that leave the United States or do not have a visa allowing
 employment in the United States, or are continuing their education in an accredited or bureau-approved
 postsecondary institution.
- "Graduates Employed in the Field" means graduates who beginning within six months after a student completes the
 applicable educational program are gainfully employed, whose employment has been reported, and for whom the
 institution has documented verification of employment. For occupations for which the state requires passing an
 examination, the six months period begins after the announcement of the examination results for the first examination
 available after a student completes an applicable educational program.
- "Placement Rate Employed in the Field" is calculated by dividing the number of graduates gainfully employed in the field by the number of graduates available for employment.
- "Number of Graduates Taking Exam" is the number of graduates who took the first available exam in the reported calendar year.

Published: January 1, 2023

Page 7 of 9



5959 Topanga Cyn Blvd. 110 Woodland Hills, CA 91367 | 818-347-9400 | www.niu-college.com

- "First Available Exam Date" is the date for the first available exam after a student completed a program.
- "Passage Rate" is calculated by dividing the number of graduates who passed the exam by the number of graduates who took the reported licensing exam.
- "Number Who Passed First Available Exam" is the number of graduates who took and passed the first available licensing exam after completing the program.
- "Salary" is as reported by graduate or graduate's employer.
- "No Salary Information Reported" is the number of graduates for whom, after making reasonable attempts, the school was not able to obtain salary information.

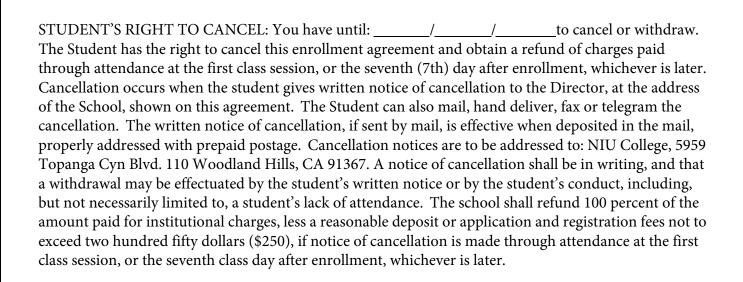
Published: January 1, 2023

Page 8 of 9



5959 Topanga Cyn Blvd. 110 Woodland Hills, CA 91367 | 818-347-9400 | www.niu-college.com

STUDENT'S RIGHT TO CANCEL



Published: January 1, 2023

Page 9 of 9



5959 Topanga Cyn Blvd. 110 Woodland Hills, CA 91367 | 818-347-9400 | www.niu-college.com

SCHOOL PERFORMANCE FACT SHEET CALENDAR YEARS 2022 & 2023

Clinical Medical Assisting - 240 Hours

On-Time Completion Rates (Graduation Rates)

Includes data for the two calendar years prior to reporting.

Calendar Year	Number of Students Who Began the Program	Students Available for Graduation	Number of On- Time Graduates	On-Time Completion Rate
2022	38	38	38	100%
2023	6	6	6	100%

Student's Initials	:Date:	
Initial only after y	ou have had sufficient time	to read and understand the information.

150% TABLE OPTIONAL \

Students Completing Within 150% of the Published Program Length

Calendar	Number of Students	Students	150%	150%
Year	Who Began the	Available for	Graduates	Completion Rate
	Program	Graduation		
2022	0	0	0	0
2023	0	0	0	0
**20XX				
**20XY				

^{**}Included if the program is more than one year in length.

Student's Initials	s:Date:	_
Initial only after y	you have had sufficient time to read	and understand the information.

Published: January 1, 2023

Page 1 of 9



5959 Topanga Cyn Blvd. 110 Woodland Hills, CA 91367 | 818-347-9400 | www.niu-college.com

Job Placement Rates (includes data for the two calendar years prior to reporting)

Calendar	Number of	Number of	Graduates	Graduates	Placement Rate %
Year	Students	Graduates	Available for	Employed in the	Employed in the
	Who		Employment	Field	Field
	Began				
	Program				
2022	38	38	38	36	95%
2023	6	6	6	5	83%

You may obtain from the institution a list of the employment positions determined to be in the field for which a student received education and training. For more information, please contact NIU College at 818-347-9400.

Gainfully Employed Categories (includes data for the two calendar years prior to reporting)

Part-Time vs. Full-Time Employment

Calendar Year	Graduate Employed in the Field 20-29 Hours Per Week	Graduates Employed in the Field at Least 30 Hours Per Week	Total Graduates Employed in the Field
2022	0	36	36
2023	0	5	5

Single Position vs. Concurrent Aggregated Position

Calendar Year	Graduates Employed in the Field in a Single Position	Graduates Employed in the Field in Concurrent Aggregated Positions	Total Graduates Employed in the Field
2022	36	0	28
2023	5	0	5

Published: January 1, 2023

Page 2 of 9



5959 Topanga Cyn Blvd. 110 Woodland Hills, CA 91367 | 818-347-9400 | www.niu-college.com

Self-Employed / Freelance Positions

Calendar Year	Graduates Employed who are Self- Employed or Working Freelance	Total Graduates Employed in the Field
2022	0	0
2023	0	0

Institutional Employment

Calendar Year	Graduates Employed in the Field who are Employed by the Institution, an Employer Owned by the Institution, or an Employer who Shares Ownership with the Institution.	Total Graduates Employed in the Field
2022	0	0
2023	0	0

Student's	Initials	::Date: _	
Initial only	after y	ou have had suffi	cient time to read and understand the information.

IF the majority of graduates from this program obtain jobs in self-employment or freelance work add:

This program may result in freelance or self-employment.

- The work available to graduates of this program is usually for freelance or self-employment.
- This type of work may not be consistent.
- The period of employment can range from one day to weeks to several months.
- Hours worked in a day or week may be more or less than the traditional 8 hour work day or 40 hour work week.
- You can expect to spend unpaid time expanding your networks, advertising, promoting your services, or honing your skills.
- Once graduates begin to work freelance or are self-employed, they will be asked to provide documentation that they
 are employed as such so that they may be counted as placed for our job placement records.
- Students initialing this disclosure understand that either a majority or all of this school's graduates are employed in this manner and understand what comprises this work style.

Student's Initials	:Date: _	
Only initial after y	ou have had suffi	cient time to read and understand the information.

Published: January 1, 2023

Page 3 of 9



5959 Topanga Cyn Blvd. 110 Woodland Hills, CA 91367 | 818-347-9400 | www.niu-college.com

License Examination Passage Rates (includes data for the two calendar years prior to reporting)

First Available Exam Date	Date Exam Results Announced	Number of Graduates in Calendar Year	Number of Graduates Taking Exam	Number Who Passed Exam	Number Who Failed Exam	Passage Rate
		N/A	N/A	N/A	N/A	N/A
		N/A	N/A	N/A	N/A	N/A

Licensure examination passage data is not available from the state agency administering the examination. We are unable to collect date from graduates.

Student's Initials:	Date:	
Initial only after yo	u have had sufficient time to read and understand the in	formation.

OR

Calendar Year	Number of Graduates in Calendar Year	Number of Graduates Taking Exam	Number Who Passed First Available Exam Exam	Number Who Failed First Available Exam	Passage Rate
2022	0	0	0	0	0
2023	0	0	0	0	0

Licensure examination passage data is not available from the state agency administering the examination. We are unable to collect date from graduates.

Student's Initials	:Date:	
Initial only after y	ou have had sufficient tir	ne to read and understand the information.

Published: January 1, 2023

Page 4 of 9



5959 Topanga Cyn Blvd. 110 Woodland Hills, CA 91367 | 818-347-9400 | www.niu-college.com

Salary and Wage Information (includes data for the two calendar years prior to reporting)

Annual salary and wages reported for graduates employed in the field.

Calendar	Graduates	Graduates	\$20,001	\$35,001	\$40,001	\$45,001	No Salary
Year	Available for	Employed in	-	-	-	-	Information
	Employment	Field	\$25,000	\$40,000	\$45,000	\$50,000	Reported
2022	36	36	0	30	5	0	1
2023	6	5		4	1	0	0

A list of sources used to substantiate salary disclosures is available from the school.

Student's Initials:	Date:	
Initial only after you ha	ve had sufficie	nt time to read and understand the information.
		Cost of Educational Program
Total charges for the progr may be incurred if the prog		completing on-time in 2023: \$4,925.00 Additional charges pleted on-time.
Student's Initials:	Date:	

Initial only after you have had sufficient time to read and understand the information.

Federal Student Loan Debt

Most recent three	The percentage of	The average amount of	The percentage of
year cohort default	enrolled students in	federal student loan debt	graduates in 2023
rate, as reported by	2023 receiving federal	of 2023 graduates who	who took out
the United State	student loans to pay	took out federal student	federal student
Department of	for this program.	loans at this institution.	loans to pay for this
Education. ¹			program.
1.7	0	0	0

¹The percentage of students who defaulted on their federal student loans is called the Cohort Default Rate (CDR). It shows the percentage of this school's students who were more than 270 days (9 months) behind on their federal student loans within three years of when the first payment was due. This is the most recent CDR reported by the U.S. Department of Education.

Published: January 1, 2023

Page 5 of 9

NIU

NIU COLLEGE

5959 Topanga Cyn Blvd. 110 Woodland Hills, CA 91367 | 818-347-9400 | www.niu-college.com

Student's Initials: Date: Initial only after you have had sufficient time to re-	
_	eral student loans. This institution does not meet the U.S. students to participate in federal student aid programs.
Student's Initials: Date: Initial only after you have had sufficient time to rea	
	ostsecondary Education. Regardless of any information you may have g salaries, or license exam passage rates, this fact sheet contains the
, ,	sheet that have not been satisfactorily answered by the institution may y Education at 2535 Capitol Oaks Drive, Suite 400, Sacramento, CA r (888) 370-7589 or by fax (916) 263-1897.
Student Name - Print	
Student Signature	Date
School Official	Date

Published: January 1, 2023

Page 6 of 9

NIU

NIU COLLEGE

5959 Topanga Cyn Blvd. 110 Woodland Hills, CA 91367 | 818-347-9400 | www.niu-college.com

Definitions

- "Number of Students Who Began the Program" means the number of students who began a program who were scheduled to complete the program within 100% of the published program length within the reporting calendar year and excludes all students who cancelled during the cancellation period.
- "Students Available for Graduation" is the number of students who began the program minus the number of students who have died, been incarcerated, or been called to active military duty.
- "Number of On-time Graduates" is the number of students who completed the program within 100% of the published program length within the reporting calendar year.
- "On-time Completion Rate" is the number of on-time graduates divided by the number of students available for graduation.
- "150% Graduates" is the number of students who completed the program within 150% of the program length (includes on-time graduates).
- "150% Completion Rate" is the number of students who completed the program in the reported calendar year within 150% of the published program length, including on-time graduates, divided by the number of students available for graduation.
- "Graduates Available for Employment" means the number of graduates minus the number of graduates unavailable for employment.
- "Graduates Unavailable for Employment" means the graduates who, after graduation, die, become incarcerated, are
 called to active military duty, are international students that leave the United States or do not have a visa allowing
 employment in the United States, or are continuing their education in an accredited or bureau-approved
 postsecondary institution.
- "Graduates Employed in the Field" means graduates who beginning within six months after a student completes the applicable educational program are gainfully employed, whose employment has been reported, and for whom the institution has documented verification of employment. For occupations for which the state requires passing an examination, the six months period begins after the announcement of the examination results for the first examination available after a student completes an applicable educational program.
- "Placement Rate Employed in the Field" is calculated by dividing the number of graduates gainfully employed in the field by the number of graduates available for employment.
- "Number of Graduates Taking Exam" is the number of graduates who took the first available exam in the reported calendar year.

Published: January 1, 2023

Page 7 of 9



5959 Topanga Cyn Blvd. 110 Woodland Hills, CA 91367 | 818-347-9400 | www.niu-college.com

- "First Available Exam Date" is the date for the first available exam after a student completed a program.
- "Passage Rate" is calculated by dividing the number of graduates who passed the exam by the number of graduates who took the reported licensing exam.
- "Number Who Passed First Available Exam" is the number of graduates who took and passed the first available licensing exam after completing the program.
- "Salary" is as reported by graduate or graduate's employer.
- "No Salary Information Reported" is the number of graduates for whom, after making reasonable attempts, the school was not able to obtain salary information.

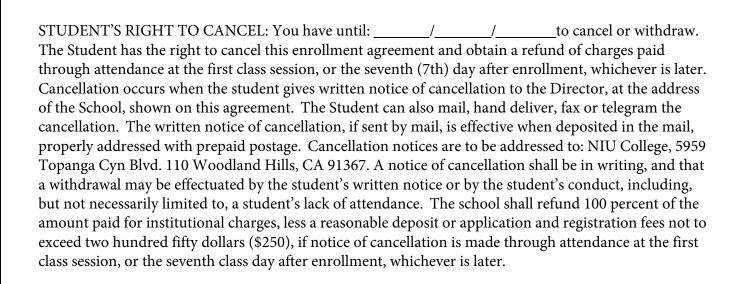
Published: January 1, 2023

Page 8 of 9



5959 Topanga Cyn Blvd. 110 Woodland Hills, CA 91367 | 818-347-9400 | www.niu-college.com

STUDENT'S RIGHT TO CANCEL



Published: January 1, 2023

Page 9 of 9



5959 Topanga Cyn Blvd. 110 Woodland Hills, CA 91367 | 818-347-9400 | www.niu-college.com

SCHOOL PERFORMANCE FACT SHEET CALENDAR YEARS 2022 & 2023

Home Health Aide - 40 Hours

On-Time Completion Rates (Graduation Rates)

Includes data for the two calendar years prior to reporting.

Calendar Year	Number of Students Who Began the Program	Students Available for Graduation	Number of On- Time Graduates	On-Time Completion Rate
2022	7	7	7	100%
2023	3	3	3	100%

Student's Initials:	_Date:
Initial only after you have h	ad sufficient time to read and understand the information.

150% TABLE OPTIONAL \

Students Completing Within 150% of the Published Program Length

Calendar Year	Number of Students Who Began the Program	Students Available for Graduation	150% Graduates	150% Completion Rate
2022	0	0	0	0
2023	0	0	0	0
**20XX				
**20XY				

^{**}Included if the program is more than one year in length.

Student's Initials	s:Date:	<u> </u>
Initial only after y	you have had sufficient time to rea	d and understand the information.

Published: January 1, 2023

Page 1 of 9



5959 Topanga Cyn Blvd. 110 Woodland Hills, CA 91367 | 818-347-9400 | www.niu-college.com

Job Placement Rates (includes data for the two calendar years prior to reporting)

Calendar Year	Number of Students	Number of Graduates	Graduates Available for	Graduates Employed in the	Placement Rate % Employed in the
	Who Began Program		Employment	Field	Field
2022	7	7	7	7	100%
2023	3	3	3	3	100%

You may obtain from the institution a list of the employment positions determined to be in the field for which a student received education and training. For more information, please contact NIU College at 818-347-9400.

Gainfully Employed Categories (includes data for the two calendar years prior to reporting)

Part-Time vs. Full-Time Employment

Calendar Year	Graduate Employed in the Field 20-29 Hours Per Week	Graduates Employed in the Field at Least 30 Hours Per Week	Total Graduates Employed in the Field
2022	0	7	7
2023	0	3	3

Single Position vs. Concurrent Aggregated Position

Calendar Year	Graduates Employed in the Field in a Single Position	Graduates Employed in the Field in Concurrent Aggregated Positions	Total Graduates Employed in the Field
2022	7	0	7
2023	3	0	3

Published: January 1, 2023

Page 2 of 9



5959 Topanga Cyn Blvd. 110 Woodland Hills, CA 91367 | 818-347-9400 | www.niu-college.com

Self-Employed / Freelance Positions

	Calendar Year	Graduates Employed who are Self- Employed or Working Freelance	Total Graduates Employed in the Field
Ī	2022	0	0
	2023	0	0

Institutional Employment

Calendar Year	Graduates Employed in the Field who are Employed by the Institution, an Employer Owned by the Institution, or an Employer who Shares Ownership with the Institution.	Total Graduates Employed in the Field
2022	0	0
2023	0	0

Student's	Initials	s:Date: _	
Initial only	after y	you have had suffi	cient time to read and understand the information.

IF the majority of graduates from this program obtain jobs in self-employment or freelance work add:

This program may result in freelance or self-employment.

- The work available to graduates of this program is usually for freelance or self-employment.
- This type of work may not be consistent.
- The period of employment can range from one day to weeks to several months.
- Hours worked in a day or week may be more or less than the traditional 8 hour work day or 40 hour work week.
- You can expect to spend unpaid time expanding your networks, advertising, promoting your services, or honing your skills.
- Once graduates begin to work freelance or are self-employed, they will be asked to provide documentation that they
 are employed as such so that they may be counted as placed for our job placement records.
- Students initialing this disclosure understand that either a majority or all of this school's graduates are employed in this manner and understand what comprises this work style.

Student's Initials	::Date:	
Only initial after	you have had sufficient t	me to read and understand the information.

Published: January 1, 2023

Page 3 of 9



5959 Topanga Cyn Blvd. 110 Woodland Hills, CA 91367 | 818-347-9400 | www.niu-college.com

License Examination Passage Rates (includes data for the two calendar years prior to reporting)

First Available Exam Date	Date Exam Results Announced	Number of Graduates in Calendar Year	Number of Graduates Taking Exam	Number Who Passed Exam	Number Who Failed Exam	Passage Rate
		N/A	N/A	N/A	N/A	N/A
		N/A	N/A	N/A	N/A	N/A

Licensure examination passage data is not available from the state agency administering the examination. We are unable to collect date from graduates.

Student's Initials:	Date:	
Initial only after yo	u have had sufficient time to read and understand the in	formation.

OR

Calendar Year	Number of Graduates in Calendar Year	Number of Graduates Taking Exam	Number Who Passed First Available Exam Exam	Number Who Failed First Available Exam	Passage Rate
2022	0	0	0	0	0
2023	0	0	0	0	0

Licensure examination passage data is not available from the state agency administering the examination. We are unable to collect date from graduates.

Student's Initials	:Date:	
Initial only after y	ou have had sufficient tir	ne to read and understand the information.

Published: January 1, 2023

Page 4 of 9



C4...d.a...4!a. l.a.!4!a.l.a..

NIU COLLEGE

5959 Topanga Cyn Blvd. 110 Woodland Hills, CA 91367 | 818-347-9400 | www.niu-college.com

Salary and Wage Information (includes data for the two calendar years prior to reporting)

Annual salary and wages reported for graduates employed in the field.

Calendar	Graduates	Graduates	\$20,001	\$35,001	\$40,001	\$45,001	No Salary
Year	Available for	Employed in	-	-	-	-	Information
	Employment	Field	\$25,000	\$40,000	\$45,000	\$50,000	Reported
2022	7	7	0		6	0	1
2023	3	3	0	0	3	0	0

A list of sources used to substantiate salary disclosures is available from the school.

Student's initials:	_Date:
Initial only after you have I	ad sufficient time to read and understand the information.
, ,	
	Cost of Educational Program
	oot or Educational Frogram

Total charges for the program for students completing on-time in 2023: \$600.00 Additional charges may be incurred if the program is not completed on-time.

Student's Initials:	Date:	

Initial only after you have had sufficient time to read and understand the information.

Federal Student Loan Debt

Most recent three	The percentage of	The average amount of	The percentage of
year cohort default	enrolled students in	federal student loan debt	graduates in 2023
rate, as reported by	2023 receiving federal	of 2023 graduates who	who took out
the United State	student loans to pay	took out federal student	federal student
Department of	for this program.	loans at this institution.	loans to pay for this
Education. ¹			program.
1.7	0	0	0

¹The percentage of students who defaulted on their federal student loans is called the Cohort Default Rate (CDR). It shows the percentage of this school's students who were more than 270 days (9 months) behind on their federal student loans within three years of when the first payment was due. This is the most recent CDR reported by the U.S. Department of Education.

Published: January 1, 2023

Page 5 of 9

NIU college

NIU COLLEGE

5959 Topanga Cyn Blvd. 110 Woodland Hills, CA 91367 | 818-347-9400 | www.niu-college.com

Student's Initials: Date: Initial only after you have had sufficient time to re	
_	eral student loans. This institution does not meet the U.S. students to participate in federal student aid programs.
Student's Initials: Date: Initial only after you have had sufficient time to re	
	ostsecondary Education. Regardless of any information you may have ag salaries, or license exam passage rates, this fact sheet contains the
, ,	t sheet that have not been satisfactorily answered by the institution may y Education at 2535 Capitol Oaks Drive, Suite 400, Sacramento, CA r (888) 370-7589 or by fax (916) 263-1897.
Student Name - Print	
Student Signature	 Date
School Official	Date

Published: January 1, 2023

Page 6 of 9

NIU

NIU COLLEGE

5959 Topanga Cyn Blvd. 110 Woodland Hills, CA 91367 | 818-347-9400 | www.niu-college.com

Definitions

- "Number of Students Who Began the Program" means the number of students who began a program who were scheduled to complete the program within 100% of the published program length within the reporting calendar year and excludes all students who cancelled during the cancellation period.
- "Students Available for Graduation" is the number of students who began the program minus the number of students who have died, been incarcerated, or been called to active military duty.
- "Number of On-time Graduates" is the number of students who completed the program within 100% of the published program length within the reporting calendar year.
- "On-time Completion Rate" is the number of on-time graduates divided by the number of students available for graduation.
- "150% Graduates" is the number of students who completed the program within 150% of the program length (includes on-time graduates).
- "150% Completion Rate" is the number of students who completed the program in the reported calendar year within 150% of the published program length, including on-time graduates, divided by the number of students available for graduation.
- "Graduates Available for Employment" means the number of graduates minus the number of graduates unavailable for employment.
- "Graduates Unavailable for Employment" means the graduates who, after graduation, die, become incarcerated, are
 called to active military duty, are international students that leave the United States or do not have a visa allowing
 employment in the United States, or are continuing their education in an accredited or bureau-approved
 postsecondary institution.
- "Graduates Employed in the Field" means graduates who beginning within six months after a student completes the
 applicable educational program are gainfully employed, whose employment has been reported, and for whom the
 institution has documented verification of employment. For occupations for which the state requires passing an
 examination, the six months period begins after the announcement of the examination results for the first examination
 available after a student completes an applicable educational program.
- "Placement Rate Employed in the Field" is calculated by dividing the number of graduates gainfully employed in the field by the number of graduates available for employment.
- "Number of Graduates Taking Exam" is the number of graduates who took the first available exam in the reported calendar year.

Published: January 1, 2023

Page 7 of 9



5959 Topanga Cyn Blvd. 110 Woodland Hills, CA 91367 | 818-347-9400 | www.niu-college.com

- "First Available Exam Date" is the date for the first available exam after a student completed a program.
- "Passage Rate" is calculated by dividing the number of graduates who passed the exam by the number of graduates who took the reported licensing exam.
- "Number Who Passed First Available Exam" is the number of graduates who took and passed the first available licensing exam after completing the program.
- "Salary" is as reported by graduate or graduate's employer.
- "No Salary Information Reported" is the number of graduates for whom, after making reasonable attempts, the school was not able to obtain salary information.

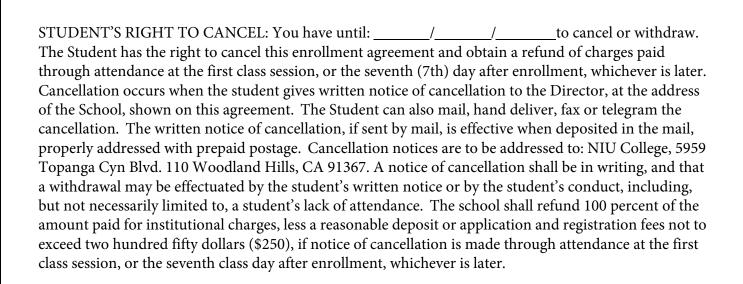
Published: January 1, 2023

Page 8 of 9



5959 Topanga Cyn Blvd. 110 Woodland Hills, CA 91367 | 818-347-9400 | www.niu-college.com

STUDENT'S RIGHT TO CANCEL



Published: January 1, 2023

Page 9 of 9



5959 Topanga Cyn Blvd. 110 Woodland Hills, CA 91367 | 818-347-9400 | www.niu-college.com

SCHOOL PERFORMANCE FACT SHEET CALENDAR YEARS 2022 & 2023

HR Assistant - 99 Hours

On-Time Completion Rates (Graduation Rates)

Includes data for the two calendar years prior to reporting.

Calendar Year	Number of Students Who Began the Program	Students Available for Graduation	Number of On- Time Graduates	On-Time Completion Rate
2022	0	0	0	0
2023	0	0	0	0

Student's Initials:	_Date:
Initial only after you have h	ad sufficient time to read and understand the information.

150% TABLE OPTIONAL \

Students Completing Within 150% of the Published Program Length

Calendar Year	Number of Students Who Began the Program	Students Available for Graduation	150% Graduates	150% Completion Rate
2022	0	0	0	0
2023	0	0	0	0
**20XX				
**20XY				

^{**}Included if the program is more than one year in length.

Student's Initials	::Date:	
Initial only after y	ou have had sufficient time to rea	d and understand the information.

Published: January 1, 2023

Page 1 of 9



5959 Topanga Cyn Blvd. 110 Woodland Hills, CA 91367 | 818-347-9400 | www.niu-college.com

Job Placement Rates (includes data for the two calendar years prior to reporting)

Calendar	Number of	Number of	Graduates	Graduates	Placement Rate %
Year	Students	Graduates	Available for	Employed in the	Employed in the
	Who		Employment	Field	Field
	Began				
	Program				
2022	0	0	0	0	0
2023	0	0	0	0	0

You may obtain from the institution a list of the employment positions determined to be in the field for which a student received education and training. For more information, please contact NIU College at 818-347-9400.

Gainfully Employed Categories (includes data for the two calendar years prior to reporting)

Part-Time vs. Full-Time Employment

Calendar Year	Graduate Employed in the Field 20-29 Hours Per Week	Graduates Employed in the Field at Least 30 Hours Per Week	Total Graduates Employed in the Field
2022	0	0	0
2023	0	0	0

Single Position vs. Concurrent Aggregated Position

Calendar Year	Graduates Employed in the Field in a Single Position	Graduates Employed in the Field in Concurrent Aggregated Positions	Total Graduates Employed in the Field
2022	0	0	0
2023	0	0	0

Published: January 1, 2023

Page 2 of 9



5959 Topanga Cyn Blvd. 110 Woodland Hills, CA 91367 | 818-347-9400 | www.niu-college.com

Self-Employed / Freelance Positions

Calendar Year	Graduates Employed who are Self- Employed or Working Freelance	Total Graduates Employed in the Field
2022	0	0
2023	0	0

Institutional Employment

Calendar Year	Graduates Employed in the Field who are Employed by the Institution, an Employer Owned by the Institution, or an Employer who Shares Ownership with the Institution.	Total Graduates Employed in the Field
2022	0	0
2023	0	0

Student's	Initials	::Date: _	
Initial only	after y	ou have had suffi	cient time to read and understand the information.

IF the majority of graduates from this program obtain jobs in self-employment or freelance work add:

This program may result in freelance or self-employment.

- The work available to graduates of this program is usually for freelance or self-employment.
- This type of work may not be consistent.
- The period of employment can range from one day to weeks to several months.
- Hours worked in a day or week may be more or less than the traditional 8 hour work day or 40 hour work week.
- You can expect to spend unpaid time expanding your networks, advertising, promoting your services, or honing your skills.
- Once graduates begin to work freelance or are self-employed, they will be asked to provide documentation that they
 are employed as such so that they may be counted as placed for our job placement records.
- Students initialing this disclosure understand that either a majority or all of this school's graduates are employed in this manner and understand what comprises this work style.

Student's Initials	::Date:	
Only initial after	you have had sufficient t	me to read and understand the information.

Published: January 1, 2023

Page 3 of 9



5959 Topanga Cyn Blvd. 110 Woodland Hills, CA 91367 | 818-347-9400 | www.niu-college.com

License Examination Passage Rates (includes data for the two calendar years prior to reporting)

First Available Exam Date	Date Exam Results Announced	Number of Graduates in Calendar Year	Number of Graduates Taking Exam	Number Who Passed Exam	Number Who Failed Exam	Passage Rate
		N/A	N/A	N/A	N/A	N/A
		N/A	N/A	N/A	N/A	N/A

Licensure examination passage data is not available from the state agency administering the examination. We are unable to collect date from graduates.

Student's Initials:	Date:	
Initial only after yo	u have had sufficient time to read and understand the in	formation.

OR

Calendar Year	Number of Graduates in Calendar Year	Number of Graduates Taking Exam	Number Who Passed First Available Exam Exam	Number Who Failed First Available Exam	Passage Rate
2022	0	0	0	0	0
2023	0	0	0	0	0

Licensure examination passage data is not available from the state agency administering the examination. We are unable to collect date from graduates.

Student's Initials	:Date:	
Initial only after y	ou have had sufficient tir	ne to read and understand the information.

Published: January 1, 2023

Page 4 of 9



Student's Initials:

NIU COLLEGE

5959 Topanga Cyn Blvd. 110 Woodland Hills, CA 91367 | 818-347-9400 | www.niu-college.com

Salary and Wage Information (includes data for the two calendar years prior to reporting)

Annual salary and wages reported for graduates employed in the field.

Calendar	Graduates	Graduates	\$20,001	\$35,001	\$40,001	\$45,001	No Salary
Year	Available for	Employed in	-	-	-	-	Information
	Employment	Field	\$25,000	\$40,000	\$45,000	\$50,000	Reported
2022	0	0	0	0	0	0	0
2023	0	0	0	0	0	0	0

A list of sources used to substantiate salary disclosures is available from the school.

Data:

oludent s miliais.	Date					
Initial only after you have had sufficient time to read and understand the information						
	Cost of Educational Brogram					
	Cost of Educational Program					
Total charges for the program	for students completing on-time in 2023: \$1,750.00 Additional					
charges may be incurred if the	e program is not completed on-time.					
	programme met compressed on anno-					
Student's Initials:	Date:					
Student 5 milliais.	Dale.					

Initial only after you have had sufficient time to read and understand the information.

Federal Student Loan Debt

Most	recent three	The percentage of	The average amount of	The percentage of
year co	ohort default	enrolled students in	federal student loan debt	graduates in 2023
rate, as	reported by	2023 receiving federal	of 2023 graduates who	who took out
the U	nited State	student loans to pay	took out federal student	federal student
Dep	artment of	for this program.	loans at this institution.	loans to pay for this
Ed	ucation.¹			program.
	1.7	0	0	0

¹The percentage of students who defaulted on their federal student loans is called the Cohort Default Rate (CDR). It shows the percentage of this school's students who were more than 270 days (9 months) behind on their federal student loans within three years of when the first payment was due. This is the most recent CDR reported by the U.S. Department of Education.

Published: January 1, 2023

Page 5 of 9

NIU college

NIU COLLEGE

5959 Topanga Cyn Blvd. 110 Woodland Hills, CA 91367 | 818-347-9400 | www.niu-college.com

Student's Initials: Date: Initial only after you have had sufficient time to re	
_	eral student loans. This institution does not meet the U.S. students to participate in federal student aid programs.
Student's Initials: Date: Initial only after you have had sufficient time to re	
	ostsecondary Education. Regardless of any information you may have ag salaries, or license exam passage rates, this fact sheet contains the
, ,	t sheet that have not been satisfactorily answered by the institution may y Education at 2535 Capitol Oaks Drive, Suite 400, Sacramento, CA r (888) 370-7589 or by fax (916) 263-1897.
Student Name - Print	
Student Signature	Date
School Official	Date

Published: January 1, 2023

Page 6 of 9

NIU

NIU COLLEGE

5959 Topanga Cyn Blvd. 110 Woodland Hills, CA 91367 | 818-347-9400 | www.niu-college.com

Definitions

- "Number of Students Who Began the Program" means the number of students who began a program who were scheduled to complete the program within 100% of the published program length within the reporting calendar year and excludes all students who cancelled during the cancellation period.
- "Students Available for Graduation" is the number of students who began the program minus the number of students who have died, been incarcerated, or been called to active military duty.
- "Number of On-time Graduates" is the number of students who completed the program within 100% of the published program length within the reporting calendar year.
- "On-time Completion Rate" is the number of on-time graduates divided by the number of students available for graduation.
- "150% Graduates" is the number of students who completed the program within 150% of the program length (includes on-time graduates).
- "150% Completion Rate" is the number of students who completed the program in the reported calendar year within 150% of the published program length, including on-time graduates, divided by the number of students available for graduation.
- "Graduates Available for Employment" means the number of graduates minus the number of graduates unavailable for employment.
- "Graduates Unavailable for Employment" means the graduates who, after graduation, die, become incarcerated, are
 called to active military duty, are international students that leave the United States or do not have a visa allowing
 employment in the United States, or are continuing their education in an accredited or bureau-approved
 postsecondary institution.
- "Graduates Employed in the Field" means graduates who beginning within six months after a student completes the
 applicable educational program are gainfully employed, whose employment has been reported, and for whom the
 institution has documented verification of employment. For occupations for which the state requires passing an
 examination, the six months period begins after the announcement of the examination results for the first examination
 available after a student completes an applicable educational program.
- "Placement Rate Employed in the Field" is calculated by dividing the number of graduates gainfully employed in the field by the number of graduates available for employment.
- "Number of Graduates Taking Exam" is the number of graduates who took the first available exam in the reported calendar year.

Published: January 1, 2023

Page 7 of 9



5959 Topanga Cyn Blvd. 110 Woodland Hills, CA 91367 | 818-347-9400 | www.niu-college.com

- "First Available Exam Date" is the date for the first available exam after a student completed a program.
- "Passage Rate" is calculated by dividing the number of graduates who passed the exam by the number of graduates who took the reported licensing exam.
- "Number Who Passed First Available Exam" is the number of graduates who took and passed the first available licensing exam after completing the program.
- "Salary" is as reported by graduate or graduate's employer.
- "No Salary Information Reported" is the number of graduates for whom, after making reasonable attempts, the school was not able to obtain salary information.


Published: January 1, 2023

Page 8 of 9



5959 Topanga Cyn Blvd. 110 Woodland Hills, CA 91367 | 818-347-9400 | www.niu-college.com

STUDENT'S RIGHT TO CANCEL



Published: January 1, 2023

Page 9 of 9



5959 Topanga Cyn Blvd. 110 Woodland Hills, CA 91367 | 818-347-9400 | www.niu-college.com

SCHOOL PERFORMANCE FACT SHEET CALENDAR YEARS 2022 & 2023

HVAC and Refrigeration - 800 Hours

On-Time Completion Rates (Graduation Rates)

Includes data for the two calendar years prior to reporting.

Calendar Year	Number of Students Who Began the Program	Students Available for Graduation	Number of On- Time Graduates	On-Time Completion Rate
2022	0	0	0	0
2023	0	0	0	0

Student's Initials	:Date:	
Initial only after y	ou have had sufficient	time to read and understand the information.

150% TABLE OPTIONAL \

Students Completing Within 150% of the Published Program Length

Calendar Year	Number of Students Who Began the Program	Students Available for Graduation	150% Graduates	150% Completion Rate
2022	0	0	0	0
2023	0	0	0	0
**20XX				
**20XY				

^{**}Included if the program is more than one year in length.

Student's Initials	:Date:	<u></u>
Initial only after y	ou have had sufficient time to read	d and understand the information.

Published: January 1, 2023

Page 1 of 9



5959 Topanga Cyn Blvd. 110 Woodland Hills, CA 91367 | 818-347-9400 | www.niu-college.com

Job Placement Rates (includes data for the two calendar years prior to reporting)

Calendar	Number of	Number of	Graduates	Graduates	Placement Rate %
Year	Students	Graduates	Available for	Employed in the	Employed in the
	Who		Employment	Field	Field
	Began				
	Program				
2022	0	0	0	0	0
2023	0	0	0	0	0

You may obtain from the institution a list of the employment positions determined to be in the field for which a student received education and training. For more information, please contact NIU College at 818-347-9400.

Gainfully Employed Categories (includes data for the two calendar years prior to reporting)

Part-Time vs. Full-Time Employment

Calendar Year	Graduate Employed in the Field 20-29 Hours Per Week	Graduates Employed in the Field at Least 30 Hours Per Week	Total Graduates Employed in the Field
2022	0	0	0
2023	0	0	0

Single Position vs. Concurrent Aggregated Position

Calendar Year	Graduates Employed in the Field in a Single Position	Graduates Employed in the Field in Concurrent Aggregated Positions	Total Graduates Employed in the Field
2022	0	0	0
2023	0	0	0

Published: January 1, 2023

Page 2 of 9



5959 Topanga Cyn Blvd. 110 Woodland Hills, CA 91367 | 818-347-9400 | www.niu-college.com

Self-Employed / Freelance Positions

	Calendar Year	Graduates Employed who are Self- Employed or Working Freelance	Total Graduates Employed in the Field
Ī	2022	0	0
	2023	0	0

Institutional Employment

Calendar Year	Graduates Employed in the Field who are Employed by the Institution, an Employer Owned by the Institution, or an Employer who Shares Ownership with the Institution.	Total Graduates Employed in the Field
2022	0	0
2023	0	0

Student's	Initials	s:Date: _	
Initial only	after y	you have had suffi	cient time to read and understand the information.

IF the majority of graduates from this program obtain jobs in self-employment or freelance work add:

This program may result in freelance or self-employment.

- The work available to graduates of this program is usually for freelance or self-employment.
- This type of work may not be consistent.
- The period of employment can range from one day to weeks to several months.
- Hours worked in a day or week may be more or less than the traditional 8 hour work day or 40 hour work week.
- You can expect to spend unpaid time expanding your networks, advertising, promoting your services, or honing your skills.
- Once graduates begin to work freelance or are self-employed, they will be asked to provide documentation that they
 are employed as such so that they may be counted as placed for our job placement records.
- Students initialing this disclosure understand that either a majority or all of this school's graduates are employed in this manner and understand what comprises this work style.

Student's Initials	::Date:	
Only initial after	you have had sufficient t	me to read and understand the information.

Published: January 1, 2023

Page 3 of 9



5959 Topanga Cyn Blvd. 110 Woodland Hills, CA 91367 | 818-347-9400 | www.niu-college.com

License Examination Passage Rates (includes data for the two calendar years prior to reporting)

First Available Exam Date	Date Exam Results Announced	Number of Graduates in Calendar Year	Number of Graduates Taking Exam	Number Who Passed Exam	Number Who Failed Exam	Passage Rate
		N/A	N/A	N/A	N/A	N/A
		N/A	N/A	N/A	N/A	N/A

Licensure examination passage data is not available from the state agency administering the examination. We are unable to collect date from graduates.

Student's Initials:	Date:	
Initial only after yo	u have had sufficient time to read and understand the in	formation.

OR

Calendar Year	Number of Graduates in Calendar Year	Number of Graduates Taking Exam	Number Who Passed First Available Exam Exam	Number Who Failed First Available Exam	Passage Rate
2022	0	0	0	0	0
2023	0	0	0	0	0

Licensure examination passage data is not available from the state agency administering the examination. We are unable to collect date from graduates.

Student's Initials	:Date:	
Initial only after y	ou have had sufficient tir	ne to read and understand the information.

Published: January 1, 2023

Page 4 of 9



C4...d.a...4!a. l.a.!4!a.l.a..

NIU COLLEGE

5959 Topanga Cyn Blvd. 110 Woodland Hills, CA 91367 | 818-347-9400 | www.niu-college.com

Salary and Wage Information (includes data for the two calendar years prior to reporting)

Annual salary and wages reported for graduates employed in the field.

Calendar	Graduates	Graduates	\$20,001	\$35,001	\$40,001	\$45,001	No Salary
Year	Available for	Employed in	-	-	-	-	Information
	Employment	Field	\$25,000	\$40,000	\$45,000	\$50,000	Reported
2022	0	0	0	0	0	0	0
2023	0	0	0	0	0	0	0

A list of sources used to substantiate salary disclosures is available from the school.

Student's initials.	Date
Initial only after you have	had sufficient time to read and understand the information.
	Cost of Educational Program
	for students completing on-time in 2023: \$17,575.00 Additional e program is not completed on-time.
Student's Initials:	Date:

Initial only after you have had sufficient time to read and understand the information.

Federal Student Loan Debt

Most r	ecent three	The percentage of	The average amount of	The percentage of
year co	hort default	enrolled students in	federal student loan debt	graduates in 2023
rate, as	reported by	2023 receiving federal	of 2023 graduates who	who took out
the U	nited State	student loans to pay	took out federal student	federal student
Depa	artment of	for this program.	loans at this institution.	loans to pay for this
Edi	ucation.1			program.
1	.7	0	0	0

¹The percentage of students who defaulted on their federal student loans is called the Cohort Default Rate (CDR). It shows the percentage of this school's students who were more than 270 days (9 months) behind on their federal student loans within three years of when the first payment was due. This is the most recent CDR reported by the U.S. Department of Education.

Published: January 1, 2023

Page 5 of 9

NIU college

NIU COLLEGE

5959 Topanga Cyn Blvd. 110 Woodland Hills, CA 91367 | 818-347-9400 | www.niu-college.com

Student's Initials:	_ Date:	
Initial only after you have ha	ad sufficient time to read and unders	tand the information.
	_	ans. This institution does not meet the U.S. ticipate in federal student aid programs.
Student's Initials: Initial only after you have ha	_ Date: ad sufficient time to read and unders	stand the information.
	placement rates, starting salaries, or li	ducation. Regardless of any information you may have cense exam passage rates, this fact sheet contains the
be directed to the Bureau for	3 3	e not been satisfactorily answered by the institution may 2535 Capitol Oaks Drive, Suite 400, Sacramento, CA 9 or by fax (916) 263-1897.
Student Name - Print		
Student Signature		Date
School Official		Date

Published: January 1, 2023

Page 6 of 9

NIU

NIU COLLEGE

5959 Topanga Cyn Blvd. 110 Woodland Hills, CA 91367 | 818-347-9400 | www.niu-college.com

Definitions

- "Number of Students Who Began the Program" means the number of students who began a program who were scheduled to complete the program within 100% of the published program length within the reporting calendar year and excludes all students who cancelled during the cancellation period.
- "Students Available for Graduation" is the number of students who began the program minus the number of students who have died, been incarcerated, or been called to active military duty.
- "Number of On-time Graduates" is the number of students who completed the program within 100% of the published program length within the reporting calendar year.
- "On-time Completion Rate" is the number of on-time graduates divided by the number of students available for graduation.
- "150% Graduates" is the number of students who completed the program within 150% of the program length (includes on-time graduates).
- "150% Completion Rate" is the number of students who completed the program in the reported calendar year within 150% of the published program length, including on-time graduates, divided by the number of students available for graduation.
- "Graduates Available for Employment" means the number of graduates minus the number of graduates unavailable for employment.
- "Graduates Unavailable for Employment" means the graduates who, after graduation, die, become incarcerated, are
 called to active military duty, are international students that leave the United States or do not have a visa allowing
 employment in the United States, or are continuing their education in an accredited or bureau-approved
 postsecondary institution.
- "Graduates Employed in the Field" means graduates who beginning within six months after a student completes the
 applicable educational program are gainfully employed, whose employment has been reported, and for whom the
 institution has documented verification of employment. For occupations for which the state requires passing an
 examination, the six months period begins after the announcement of the examination results for the first examination
 available after a student completes an applicable educational program.
- "Placement Rate Employed in the Field" is calculated by dividing the number of graduates gainfully employed in the field by the number of graduates available for employment.
- "Number of Graduates Taking Exam" is the number of graduates who took the first available exam in the reported calendar year.

Published: January 1, 2023

Page 7 of 9



5959 Topanga Cyn Blvd. 110 Woodland Hills, CA 91367 | 818-347-9400 | www.niu-college.com

- "First Available Exam Date" is the date for the first available exam after a student completed a program.
- "Passage Rate" is calculated by dividing the number of graduates who passed the exam by the number of graduates who took the reported licensing exam.
- "Number Who Passed First Available Exam" is the number of graduates who took and passed the first available licensing exam after completing the program.
- "Salary" is as reported by graduate or graduate's employer.
- "No Salary Information Reported" is the number of graduates for whom, after making reasonable attempts, the school was not able to obtain salary information.

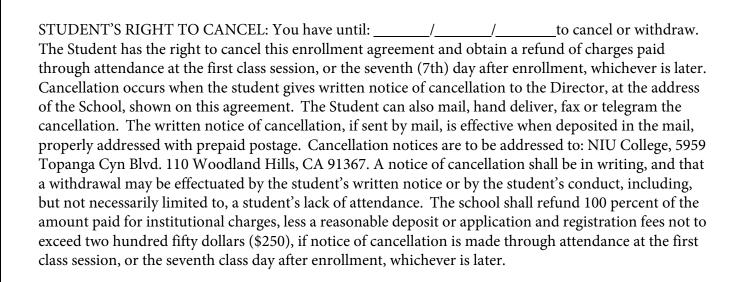
Published: January 1, 2023

Page 8 of 9



5959 Topanga Cyn Blvd. 110 Woodland Hills, CA 91367 | 818-347-9400 | www.niu-college.com

STUDENT'S RIGHT TO CANCEL



Published: January 1, 2023

Page 9 of 9



5959 Topanga Cyn Blvd. 110 Woodland Hills, CA 91367 | 818-347-9400 | www.niu-college.com

SCHOOL PERFORMANCE FACT SHEET CALENDAR YEARS 2022 & 2023

HVAC Technician - 150 Hours

On-Time Completion Rates (Graduation Rates)

Includes data for the two calendar years prior to reporting.

Calendar Year	Number of Students Who Began the Program	Students Available for Graduation	Number of On- Time Graduates	On-Time Completion Rate
2022	0	0	0	0
2023	0	0	0	0

Student's Initials	:Date:	
Initial only after y	ou have had sufficient time	to read and understand the information.

150% TABLE OPTIONAL \

Students Completing Within 150% of the Published Program Length

Calendar	Number of Students	Students	150%	150%
Year	Who Began the	Available for	Graduates	Completion Rate
	Program	Graduation		
2022	0	0	0	0
2023	0	0	0	0
**20XX				
**20XY				

^{**}Included if the program is more than one year in length.

Student's Initials	s:Date:	_
Initial only after y	you have had sufficient time to read	and understand the information.

Published: January 1, 2023

Page 1 of 9



5959 Topanga Cyn Blvd. 110 Woodland Hills, CA 91367 | 818-347-9400 | www.niu-college.com

Job Placement Rates (includes data for the two calendar years prior to reporting)

Calendar	Number of	Number of	Graduates	Graduates	Placement Rate %
Year	Students	Graduates	Available for	Employed in the	Employed in the
	Who		Employment	Field	Field
	Began				
	Program				
2022	0	0	0	0	0
2023	0	0	0	0	0

You may obtain from the institution a list of the employment positions determined to be in the field for which a student received education and training. For more information, please contact NIU College at 818-347-9400.

Gainfully Employed Categories (includes data for the two calendar years prior to reporting)

Part-Time vs. Full-Time Employment

Calendar Year	Graduate Employed in the Field 20-29 Hours Per Week	Graduates Employed in the Field at Least 30 Hours Per Week	Total Graduates Employed in the Field
2022	0	0	0
2023	0	0	0

Single Position vs. Concurrent Aggregated Position

Calendar Year	Graduates Employed in the Field in a Single Position	Graduates Employed in the Field in Concurrent Aggregated Positions	Total Graduates Employed in the Field
2022	0	0	0
2023	0	0	0

Published: January 1, 2023

Page 2 of 9



5959 Topanga Cyn Blvd. 110 Woodland Hills, CA 91367 | 818-347-9400 | www.niu-college.com

Self-Employed / Freelance Positions

Calendar Year	Graduates Employed who are Self- Employed or Working Freelance	Total Graduates Employed in the Field
2022	0	0
2023	0	0

Institutional Employment

Calendar Year	Graduates Employed in the Field who are Employed by the Institution, an Employer Owned by the Institution, or an Employer who Shares Ownership with the Institution.	Total Graduates Employed in the Field
2022	0	0
2023	0	0

Student's	Initials	::Date: _	
Initial only	after y	ou have had suffi	cient time to read and understand the information.

IF the majority of graduates from this program obtain jobs in self-employment or freelance work add:

This program may result in freelance or self-employment.

- The work available to graduates of this program is usually for freelance or self-employment.
- This type of work may not be consistent.
- The period of employment can range from one day to weeks to several months.
- Hours worked in a day or week may be more or less than the traditional 8 hour work day or 40 hour work week.
- You can expect to spend unpaid time expanding your networks, advertising, promoting your services, or honing your skills.
- Once graduates begin to work freelance or are self-employed, they will be asked to provide documentation that they
 are employed as such so that they may be counted as placed for our job placement records.
- Students initialing this disclosure understand that either a majority or all of this school's graduates are employed in this manner and understand what comprises this work style.

Student's Initials	:Date: _	
Only initial after y	ou have had suffi	cient time to read and understand the information.

Published: January 1, 2023

Page 3 of 9



5959 Topanga Cyn Blvd. 110 Woodland Hills, CA 91367 | 818-347-9400 | www.niu-college.com

License Examination Passage Rates (includes data for the two calendar years prior to reporting)

First Available Exam Date	Date Exam Results Announced	Number of Graduates in Calendar Year	Number of Graduates Taking Exam	Number Who Passed Exam	Number Who Failed Exam	Passage Rate
		N/A	N/A	N/A	N/A	N/A
		N/A	N/A	N/A	N/A	N/A

Licensure examination passage data is not available from the state agency administering the examination. We are unable to collect date from graduates.

Student's Initials:	Date:	
Initial only after yo	u have had sufficient time to read and understand the in	formation.

OR

Calendar Year	Number of Graduates in Calendar Year	Number of Graduates Taking Exam	Number Who Passed First Available Exam Exam	Number Who Failed First Available Exam	Passage Rate
2022	0	0	0	0	0
2023	0	0	0	0	0

Licensure examination passage data is not available from the state agency administering the examination. We are unable to collect date from graduates.

Student's Initials	:Date:	
Initial only after y	ou have had sufficient tir	ne to read and understand the information.

Published: January 1, 2023

Page 4 of 9



Student's Initials:

Student's Initials: Date:

NIU COLLEGE

5959 Topanga Cyn Blvd. 110 Woodland Hills, CA 91367 | 818-347-9400 | www.niu-college.com

Salary and Wage Information (includes data for the two calendar years prior to reporting)

Annual salary and wages reported for graduates employed in the field.

Calendar	Graduates Graduates S		\$20,001	\$35,001	\$40,001	\$45,001	No Salary
Year	Available for	Employed in	-	-	-	-	Information
	Employment	Field	\$25,000	\$40,000	\$45,000	\$50,000	Reported
2022	0	0	0	0	0	0	0
2023	0	0	0	0	0	0	0

A list of sources used to substantiate salary disclosures is available from the school.

Data:

Initial only after you ha	ve had sufficient time to read and unders	stand the information.
	Cost of Educational	<u>Program</u>
	am for students completing on-time in 2023: the program is not completed on-time.	\$9,994.00 Additional

Initial only after you have had sufficient time to read and understand the information.

Federal Student Loan Debt

Most	recent three	The percentage of	The average amount of	The percentage of
year co	ohort default	enrolled students in	federal student loan debt	graduates in 2023
rate, as	reported by	2023 receiving federal	of 2023 graduates who	who took out
the U	nited State	student loans to pay	took out federal student	federal student
Dep	artment of	for this program.	loans at this institution.	loans to pay for this
Ed	ucation.¹			program.
	1.7	0	0	0

¹The percentage of students who defaulted on their federal student loans is called the Cohort Default Rate (CDR). It shows the percentage of this school's students who were more than 270 days (9 months) behind on their federal student loans within three years of when the first payment was due. This is the most recent CDR reported by the U.S. Department of Education.

Published: January 1, 2023

Page 5 of 9

NI U

NIU COLLEGE

5959 Topanga Cyn Blvd. 110 Woodland Hills, CA 91367 | 818-347-9400 | www.niu-college.com

Student's Initials: Date: Initial only after you have had sufficient time to re	
_	eral student loans. This institution does not meet the U.S. students to participate in federal student aid programs.
Student's Initials: Date: Initial only after you have had sufficient time to re	
	ostsecondary Education. Regardless of any information you may have ag salaries, or license exam passage rates, this fact sheet contains the
, ,	t sheet that have not been satisfactorily answered by the institution may y Education at 2535 Capitol Oaks Drive, Suite 400, Sacramento, CA r (888) 370-7589 or by fax (916) 263-1897.
Student Name - Print	
Student Signature	Date
School Official	Date

Published: January 1, 2023

Page 6 of 9

NIU

NIU COLLEGE

5959 Topanga Cyn Blvd. 110 Woodland Hills, CA 91367 | 818-347-9400 | www.niu-college.com

Definitions

- "Number of Students Who Began the Program" means the number of students who began a program who were scheduled to complete the program within 100% of the published program length within the reporting calendar year and excludes all students who cancelled during the cancellation period.
- "Students Available for Graduation" is the number of students who began the program minus the number of students who have died, been incarcerated, or been called to active military duty.
- "Number of On-time Graduates" is the number of students who completed the program within 100% of the published program length within the reporting calendar year.
- "On-time Completion Rate" is the number of on-time graduates divided by the number of students available for graduation.
- "150% Graduates" is the number of students who completed the program within 150% of the program length (includes on-time graduates).
- "150% Completion Rate" is the number of students who completed the program in the reported calendar year within 150% of the published program length, including on-time graduates, divided by the number of students available for graduation.
- "Graduates Available for Employment" means the number of graduates minus the number of graduates unavailable for employment.
- "Graduates Unavailable for Employment" means the graduates who, after graduation, die, become incarcerated, are
 called to active military duty, are international students that leave the United States or do not have a visa allowing
 employment in the United States, or are continuing their education in an accredited or bureau-approved
 postsecondary institution.
- "Graduates Employed in the Field" means graduates who beginning within six months after a student completes the applicable educational program are gainfully employed, whose employment has been reported, and for whom the institution has documented verification of employment. For occupations for which the state requires passing an examination, the six months period begins after the announcement of the examination results for the first examination available after a student completes an applicable educational program.
- "Placement Rate Employed in the Field" is calculated by dividing the number of graduates gainfully employed in the field by the number of graduates available for employment.
- "Number of Graduates Taking Exam" is the number of graduates who took the first available exam in the reported calendar year.

Published: January 1, 2023

Page 7 of 9



5959 Topanga Cyn Blvd. 110 Woodland Hills, CA 91367 | 818-347-9400 | www.niu-college.com

- "First Available Exam Date" is the date for the first available exam after a student completed a program.
- "Passage Rate" is calculated by dividing the number of graduates who passed the exam by the number of graduates who took the reported licensing exam.
- "Number Who Passed First Available Exam" is the number of graduates who took and passed the first available licensing exam after completing the program.
- "Salary" is as reported by graduate or graduate's employer.
- "No Salary Information Reported" is the number of graduates for whom, after making reasonable attempts, the school was not able to obtain salary information.


Published: January 1, 2023

Page 8 of 9



5959 Topanga Cyn Blvd. 110 Woodland Hills, CA 91367 | 818-347-9400 | www.niu-college.com

STUDENT'S RIGHT TO CANCEL



Published: January 1, 2023

Page 9 of 9



5959 Topanga Cyn Blvd. 110 Woodland Hills, CA 91367 | 818-347-9400 | www.niu-college.com

SCHOOL PERFORMANCE FACT SHEET CALENDAR YEARS 2022 & 2023

Medical Assisting - 560 Hours

On-Time Completion Rates (Graduation Rates)

Includes data for the two calendar years prior to reporting.

Calendar Year	Number of Students Who Began the Program	Students Available for Graduation	Number of On- Time Graduates	On-Time Completion Rate
2022	15	15	15	100%
2023	0	0	0	0%

Student's Initials	:Date:	
Initial only after y	ou have had sufficient time	to read and understand the information.

150% TABLE OPTIONAL \

Students Completing Within 150% of the Published Program Length

Calendar	Number of Students	Students	150%	150%
Year	Who Began the	Available for	Graduates	Completion Rate
	Program	Graduation		
2022	0	0	0	0
2023	0	0	0	0
**20XX				
**20XY				

^{**}Included if the program is more than one year in length.

Student's Initials	s:Date:	_
Initial only after y	you have had sufficient time to read	and understand the information.

Published: January 1, 2023

Page 1 of 9



5959 Topanga Cyn Blvd. 110 Woodland Hills, CA 91367 | 818-347-9400 | www.niu-college.com

Job Placement Rates (includes data for the two calendar years prior to reporting)

Calendar	Number of	Number of	Graduates	Graduates	Placement Rate %
Year	Students	Graduates	Available for	Employed in the	•
	Who		Employment	Field	Field
	Began				
	Program				
2022	15	15	15	15	100%
2023	0	0	0	0	0%

You may obtain from the institution a list of the employment positions determined to be in the field for which a student received education and training. For more information, please contact NIU College at 818-347-9400.

Gainfully Employed Categories (includes data for the two calendar years prior to reporting)

Part-Time vs. Full-Time Employment

Calendar Year	Graduate Employed in the Field 20-29 Hours Per Week	Graduates Employed in the Field at Least 30 Hours Per Week	Total Graduates Employed in the Field
2022	0	15	15
2023	0	0	0

Single Position vs. Concurrent Aggregated Position

Calendar Year	Graduates Employed in the Field in a Single Position	Graduates Employed in the Field in Concurrent Aggregated Positions	Total Graduates Employed in the Field
2022	15	0	15
2023	0	0	0

Published: January 1, 2023

Page 2 of 9



5959 Topanga Cyn Blvd. 110 Woodland Hills, CA 91367 | 818-347-9400 | www.niu-college.com

Self-Employed / Freelance Positions

	Calendar Year	Graduates Employed who are Self- Employed or Working Freelance	Total Graduates Employed in the Field
Ī	2022	0	0
	2023	0	0

Institutional Employment

Calendar Year	Graduates Employed in the Field who are Employed by the Institution, an Employer Owned by the Institution, or an Employer who Shares Ownership with the Institution.	Total Graduates Employed in the Field
2022	0	0
2023	0	0

Student's	Initials	s:Date: _	
Initial only	after y	you have had suffi	cient time to read and understand the information.

IF the majority of graduates from this program obtain jobs in self-employment or freelance work add:

This program may result in freelance or self-employment.

- The work available to graduates of this program is usually for freelance or self-employment.
- This type of work may not be consistent.
- The period of employment can range from one day to weeks to several months.
- Hours worked in a day or week may be more or less than the traditional 8 hour work day or 40 hour work week.
- You can expect to spend unpaid time expanding your networks, advertising, promoting your services, or honing your skills.
- Once graduates begin to work freelance or are self-employed, they will be asked to provide documentation that they
 are employed as such so that they may be counted as placed for our job placement records.
- Students initialing this disclosure understand that either a majority or all of this school's graduates are employed in this manner and understand what comprises this work style.

Student's Initials	::Date:	
Only initial after	you have had sufficient t	me to read and understand the information.

Published: January 1, 2023

Page 3 of 9



5959 Topanga Cyn Blvd. 110 Woodland Hills, CA 91367 | 818-347-9400 | www.niu-college.com

License Examination Passage Rates (includes data for the two calendar years prior to reporting)

First Available Exam Date	Date Exam Results Announced	Number of Graduates in Calendar Year	Number of Graduates Taking Exam	Number Who Passed Exam	Number Who Failed Exam	Passage Rate
		N/A	N/A	N/A	N/A	N/A
		N/A	N/A	N/A	N/A	N/A

Licensure examination passage data is not available from the state agency administering the examination. We are unable to collect date from graduates.

Student's Initials:	Date:	
Initial only after yo	u have had sufficient time to read and understand the in	formation.

OR

Calendar Year	Number of Graduates in Calendar Year	Number of Graduates Taking Exam	Number Who Passed First Available Exam Exam	Number Who Failed First Available Exam	Passage Rate
2022	0	0	0	0	0
2023	0	0	0	0	0

Licensure examination passage data is not available from the state agency administering the examination. We are unable to collect date from graduates.

Student's Initials	:Date:	
Initial only after y	ou have had sufficient tir	ne to read and understand the information.

Published: January 1, 2023

Page 4 of 9



5959 Topanga Cyn Blvd. 110 Woodland Hills, CA 91367 | 818-347-9400 | www.niu-college.com

Salary and Wage Information (includes data for the two calendar years prior to reporting)

Annual salary and wages reported for graduates employed in the field.

Calendar	Graduates	Graduates	\$20,001	\$35,001	\$40,001	\$45,001	No Salary
Year	Available for	Employed in	-	-	-	-	Information
	Employment	Field	\$25,000	\$40,000	\$45,000	\$50,000	Reported
2022	15	15	0	11	3	0	1
2023	0	0	0	0	0	0	0

A list of sources used to substantiate salary disclosures is available from the school.

Student's Initials:	Date:	
Initial only after you have	ve had sufficier	nt time to read and understand the information.
		Cost of Educational Program

Total charges for the program for students completing on-time in 2023: \$9,775.00 Additional charges may be incurred if the program is not completed on-time.

Student's Initials:	Date:	

Initial only after you have had sufficient time to read and understand the information.

Federal Student Loan Debt

Most recent three	The percentage of	The average amount of	The percentage of
year cohort default	enrolled students in	federal student loan debt	graduates in 2023
rate, as reported by	2023 receiving federal	of 2023 graduates who	who took out
the United State	student loans to pay	took out federal student	federal student
Department of	for this program.	loans at this institution.	loans to pay for this
Education. ¹			program.
1.7	0	0	0

¹The percentage of students who defaulted on their federal student loans is called the Cohort Default Rate (CDR). It shows the percentage of this school's students who were more than 270 days (9 months) behind on their federal student loans within three years of when the first payment was due. This is the most recent CDR reported by the U.S. Department of Education.

Published: January 1, 2023

Page 5 of 9

NIU

NIU COLLEGE

5959 Topanga Cyn Blvd. 110 Woodland Hills, CA 91367 | 818-347-9400 | www.niu-college.com

Student's Initials: Date: Initial only after you have had sufficient time to re-	
_	eral student loans. This institution does not meet the U.S. students to participate in federal student aid programs.
Student's Initials: Date: Initial only after you have had sufficient time to rea	
	ostsecondary Education. Regardless of any information you may have g salaries, or license exam passage rates, this fact sheet contains the
, ,	sheet that have not been satisfactorily answered by the institution may y Education at 2535 Capitol Oaks Drive, Suite 400, Sacramento, CA r (888) 370-7589 or by fax (916) 263-1897.
Student Name - Print	
Student Signature	Date
School Official	Date

Published: January 1, 2023

Page 6 of 9

NIU

NIU COLLEGE

5959 Topanga Cyn Blvd. 110 Woodland Hills, CA 91367 | 818-347-9400 | www.niu-college.com

Definitions

- "Number of Students Who Began the Program" means the number of students who began a program who were scheduled to complete the program within 100% of the published program length within the reporting calendar year and excludes all students who cancelled during the cancellation period.
- "Students Available for Graduation" is the number of students who began the program minus the number of students who have died, been incarcerated, or been called to active military duty.
- "Number of On-time Graduates" is the number of students who completed the program within 100% of the published program length within the reporting calendar year.
- "On-time Completion Rate" is the number of on-time graduates divided by the number of students available for graduation.
- "150% Graduates" is the number of students who completed the program within 150% of the program length (includes on-time graduates).
- "150% Completion Rate" is the number of students who completed the program in the reported calendar year within 150% of the published program length, including on-time graduates, divided by the number of students available for graduation.
- "Graduates Available for Employment" means the number of graduates minus the number of graduates unavailable for employment.
- "Graduates Unavailable for Employment" means the graduates who, after graduation, die, become incarcerated, are
 called to active military duty, are international students that leave the United States or do not have a visa allowing
 employment in the United States, or are continuing their education in an accredited or bureau-approved
 postsecondary institution.
- "Graduates Employed in the Field" means graduates who beginning within six months after a student completes the
 applicable educational program are gainfully employed, whose employment has been reported, and for whom the
 institution has documented verification of employment. For occupations for which the state requires passing an
 examination, the six months period begins after the announcement of the examination results for the first examination
 available after a student completes an applicable educational program.
- "Placement Rate Employed in the Field" is calculated by dividing the number of graduates gainfully employed in the field by the number of graduates available for employment.
- "Number of Graduates Taking Exam" is the number of graduates who took the first available exam in the reported calendar year.

Published: January 1, 2023

Page 7 of 9



5959 Topanga Cyn Blvd. 110 Woodland Hills, CA 91367 | 818-347-9400 | www.niu-college.com

- "First Available Exam Date" is the date for the first available exam after a student completed a program.
- "Passage Rate" is calculated by dividing the number of graduates who passed the exam by the number of graduates who took the reported licensing exam.
- "Number Who Passed First Available Exam" is the number of graduates who took and passed the first available licensing exam after completing the program.
- "Salary" is as reported by graduate or graduate's employer.
- "No Salary Information Reported" is the number of graduates for whom, after making reasonable attempts, the school was not able to obtain salary information.


Published: January 1, 2023

Page 8 of 9



5959 Topanga Cyn Blvd. 110 Woodland Hills, CA 91367 | 818-347-9400 | www.niu-college.com

STUDENT'S RIGHT TO CANCEL



Published: January 1, 2023

Page 9 of 9



5959 Topanga Cyn Blvd. 110 Woodland Hills, CA 91367 | 818-347-9400 | www.niu-college.com

SCHOOL PERFORMANCE FACT SHEET CALENDAR YEARS 2022 & 2023

Medical Billing and Coding - 560 Hours

On-Time Completion Rates (Graduation Rates)

Includes data for the two calendar years prior to reporting.

Calendar Year	Number of Students Who Began the Program	Students Available for Graduation	Number of On- Time Graduates	On-Time Completion Rate
2022	11	11	10	91%
2023	0	0	0	0%

Student's Initials	::Date:	
Initial only after y	ou have had sufficient	time to read and understand the information.

150% TABLE OPTIONAL \

Students Completing Within 150% of the Published Program Length

Calendar	Number of Students	Students	150%	150%
Year	Who Began the	Available for	Graduates	Completion Rate
	Program	Graduation		
2022	0	0	0	0
2023	0	0	0	0
**20XX				
**20XY				

^{**}Included if the program is more than one year in length.

Student's Initials	s:Date:	
Initial only after y	you have had sufficient time to rea	d and understand the information.

Published: January 1, 2023

Page 1 of 9



5959 Topanga Cyn Blvd. 110 Woodland Hills, CA 91367 | 818-347-9400 | www.niu-college.com

Job Placement Rates (includes data for the two calendar years prior to reporting)

Calendar	Number of	Number of	Graduates	Graduates	Placement Rate %
Year	Students Who	Graduates	Available for Employment	Employed in the Field	Employed in the Field
	Began				
	Program				
2022	11	10	10	8	80%
2023	0	0	0	0	0%

You may obtain from the institution a list of the employment positions determined to be in the field for which a student received education and training. For more information, please contact NIU College at 818-347-9400.

Gainfully Employed Categories (includes data for the two calendar years prior to reporting)

Part-Time vs. Full-Time Employment

Calendar Year	Graduate Employed in the Field 20-29 Hours Per Week	Graduates Employed in the Field at Least 30 Hours Per Week	Total Graduates Employed in the Field
2022	0	8	8
2023	0	0	0

Single Position vs. Concurrent Aggregated Position

Calendar Year	Graduates Employed in the Field in a Single Position	Graduates Employed in the Field in Concurrent Aggregated Positions	Total Graduates Employed in the Field
2022	8	0	8
2023	0	0	6

Published: January 1, 2023

Page 2 of 9



5959 Topanga Cyn Blvd. 110 Woodland Hills, CA 91367 | 818-347-9400 | www.niu-college.com

Self-Employed / Freelance Positions

	Calendar Year	Graduates Employed who are Self- Employed or Working Freelance	Total Graduates Employed in the Field
Ī	2022	0	0
	2023	0	0

Institutional Employment

Calendar Year	Graduates Employed in the Field who are Employed by the Institution, an Employer Owned by the Institution, or an Employer who Shares Ownership with the Institution.	Total Graduates Employed in the Field
2022	0	0
2023	0	0

Student's	Initials	s:Date: _	
Initial only	after y	you have had suffi	cient time to read and understand the information.

IF the majority of graduates from this program obtain jobs in self-employment or freelance work add:

This program may result in freelance or self-employment.

- The work available to graduates of this program is usually for freelance or self-employment.
- This type of work may not be consistent.
- The period of employment can range from one day to weeks to several months.
- Hours worked in a day or week may be more or less than the traditional 8 hour work day or 40 hour work week.
- You can expect to spend unpaid time expanding your networks, advertising, promoting your services, or honing your skills.
- Once graduates begin to work freelance or are self-employed, they will be asked to provide documentation that they
 are employed as such so that they may be counted as placed for our job placement records.
- Students initialing this disclosure understand that either a majority or all of this school's graduates are employed in this manner and understand what comprises this work style.

Student's Initials	::Date:	
Only initial after	you have had sufficient t	me to read and understand the information.

Published: January 1, 2023

Page 3 of 9



5959 Topanga Cyn Blvd. 110 Woodland Hills, CA 91367 | 818-347-9400 | www.niu-college.com

License Examination Passage Rates (includes data for the two calendar years prior to reporting)

First Available Exam Date	Date Exam Results Announced	Number of Graduates in Calendar Year	Number of Graduates Taking Exam	Number Who Passed Exam	Number Who Failed Exam	Passage Rate
		N/A	N/A	N/A	N/A	N/A
		N/A	N/A	N/A	N/A	N/A

Licensure examination passage data is not available from the state agency administering the examination. We are unable to collect date from graduates.

Student's Initials:	Date:	
Initial only after yo	u have had sufficient time to read and understand the in	formation.

OR

Calendar Year	Number of Graduates in Calendar Year	Number of Graduates Taking Exam	Number Who Passed First Available Exam Exam	Number Who Failed First Available Exam	Passage Rate
2022	0	0	0	0	0
2023	0	0	0	0	0

Licensure examination passage data is not available from the state agency administering the examination. We are unable to collect date from graduates.

Student's Initials	:Date:	
Initial only after y	ou have had sufficient tir	ne to read and understand the information.

Published: January 1, 2023

Page 4 of 9



Student's Initials: _____Date: __

NIU COLLEGE

5959 Topanga Cyn Blvd. 110 Woodland Hills, CA 91367 | 818-347-9400 | www.niu-college.com

Salary and Wage Information (includes data for the two calendar years prior to reporting)

Annual salary and wages reported for graduates employed in the field.

Calendar	Graduates	Graduates	\$20,001	\$35,001	\$40,001	\$45,001	No Salary
Year	Available for	Employed in	-	-	-	-	Information
	Employment	Field	\$25,000	\$40,000	\$45,000	\$50,000	Reported
2022	10	8	0	8	0	0	0
2023	0	0	0	0	0	0	0

A list of sources used to substantiate salary disclosures is available from the school.

Student's initials:	Date:	
Initial only after you ha	ave had sufficient time to	read and understand the information.
	Cost o	f Educational Program
	ram for students completing e incurred if the program is r	on-time in 2023: \$9,775.00 not completed on-time.

Initial only after you have had sufficient time to read and understand the information.

Federal Student Loan Debt

Most	recent three	The percentage of	The average amount of	The percentage of
year co	ohort default	enrolled students in	federal student loan debt	graduates in 2023
rate, as	reported by	2023 receiving federal	of 2023 graduates who	who took out
the U	nited State	student loans to pay	took out federal student	federal student
Dep	artment of	for this program.	loans at this institution.	loans to pay for this
Ed	ucation.¹			program.
	1.7	0	0	0

¹The percentage of students who defaulted on their federal student loans is called the Cohort Default Rate (CDR). It shows the percentage of this school's students who were more than 270 days (9 months) behind on their federal student loans within three years of when the first payment was due. This is the most recent CDR reported by the U.S. Department of Education.

Published: January 1, 2023

Page 5 of 9

NI U

NIU COLLEGE

5959 Topanga Cyn Blvd. 110 Woodland Hills, CA 91367 | 818-347-9400 | www.niu-college.com

Student's Initials:	_ Date:		
Initial only after you have ha	ad sufficient time to read and und	derstand the information.	
	are not eligible for federal studen eria that would allow its students to		
Student's Initials: Initial only after you have ha	_ Date: ad sufficient time to read and und	derstand the information.	
	ne Bureau for Private Postseconda placement rates, starting salaries, suant to state law.	•	•
be directed to the Bureau for	have regarding this fact sheet that r Private Postsecondary Education I-free telephone number (888) 370-	n at 2535 Capitol Oaks Drive,	Suite 400, Sacramento, CA
Student Name - Print			
Student Signature		Date	
School Official		Date	

Published: January 1, 2023

Page 6 of 9

NIU

NIU COLLEGE

5959 Topanga Cyn Blvd. 110 Woodland Hills, CA 91367 | 818-347-9400 | www.niu-college.com

Definitions

- "Number of Students Who Began the Program" means the number of students who began a program who were scheduled to complete the program within 100% of the published program length within the reporting calendar year and excludes all students who cancelled during the cancellation period.
- "Students Available for Graduation" is the number of students who began the program minus the number of students who have died, been incarcerated, or been called to active military duty.
- "Number of On-time Graduates" is the number of students who completed the program within 100% of the published program length within the reporting calendar year.
- "On-time Completion Rate" is the number of on-time graduates divided by the number of students available for graduation.
- "150% Graduates" is the number of students who completed the program within 150% of the program length (includes on-time graduates).
- "150% Completion Rate" is the number of students who completed the program in the reported calendar year within 150% of the published program length, including on-time graduates, divided by the number of students available for graduation.
- "Graduates Available for Employment" means the number of graduates minus the number of graduates unavailable for employment.
- "Graduates Unavailable for Employment" means the graduates who, after graduation, die, become incarcerated, are
 called to active military duty, are international students that leave the United States or do not have a visa allowing
 employment in the United States, or are continuing their education in an accredited or bureau-approved
 postsecondary institution.
- "Graduates Employed in the Field" means graduates who beginning within six months after a student completes the
 applicable educational program are gainfully employed, whose employment has been reported, and for whom the
 institution has documented verification of employment. For occupations for which the state requires passing an
 examination, the six months period begins after the announcement of the examination results for the first examination
 available after a student completes an applicable educational program.
- "Placement Rate Employed in the Field" is calculated by dividing the number of graduates gainfully employed in the field by the number of graduates available for employment.
- "Number of Graduates Taking Exam" is the number of graduates who took the first available exam in the reported calendar year.

Published: January 1, 2023

Page 7 of 9



5959 Topanga Cyn Blvd. 110 Woodland Hills, CA 91367 | 818-347-9400 | www.niu-college.com

- "First Available Exam Date" is the date for the first available exam after a student completed a program.
- "Passage Rate" is calculated by dividing the number of graduates who passed the exam by the number of graduates who took the reported licensing exam.
- "Number Who Passed First Available Exam" is the number of graduates who took and passed the first available licensing exam after completing the program.
- "Salary" is as reported by graduate or graduate's employer.
- "No Salary Information Reported" is the number of graduates for whom, after making reasonable attempts, the school was not able to obtain salary information.


Published: January 1, 2023

Page 8 of 9



5959 Topanga Cyn Blvd. 110 Woodland Hills, CA 91367 | 818-347-9400 | www.niu-college.com

STUDENT'S RIGHT TO CANCEL



Published: January 1, 2023

Page 9 of 9



5959 Topanga Cyn Blvd. 110 Woodland Hills, CA 91367 | 818-347-9400 | www.niu-college.com

SCHOOL PERFORMANCE FACT SHEET CALENDAR YEARS 2022 & 2023

Medical Billing - 240 Hours

On-Time Completion Rates (Graduation

Includes data for the two calendar years prior to reporting.

Rates)

Calendar Year	Number of Students Who Began the Program	Students Available for Graduation	Number of On- Time Graduates	On-Time Completion Rate
2022	0	0	0	0
2023	0	0	0	0

Student's Initials	:Date:	
Initial only after y	ou have had suffici	ent time to read and understand the information.

150% TABLE OPTIONAL \

Students Completing Within 150% of the Published Program Length

Calendar Year	Number of Students Who Began the Program	Students Available for Graduation	150% Graduates	150% Completion Rate
2022	0	0	0	0
2023	0	0	0	0
**20XX				
**20XY				

^{**}Included if the program is more than one year in length.

Student's Initials	:Date:	<u></u>
Initial only after y	ou have had sufficient time to read	d and understand the information.

Published: January 1, 2023

Page 1 of 9



5959 Topanga Cyn Blvd. 110 Woodland Hills, CA 91367 | 818-347-9400 | www.niu-college.com

Job Placement Rates (includes data for the two calendar years prior to reporting)

Calendar	Number of	Number of	Graduates	Graduates	Placement Rate %
Year	Students	Graduates	Available for	Employed in the	Employed in the
	Who		Employment	Field	Field
	Began				
	Program				
2022	0	0	0	0	0
2023	0	0	0	0	0

You may obtain from the institution a list of the employment positions determined to be in the field for which a student received education and training. For more information, please contact NIU College at 818-347-9400.

Gainfully Employed Categories (includes data for the two calendar years prior to reporting)

Part-Time vs. Full-Time Employment

Calendar Year	Graduate Employed in the Field 20-29 Hours Per Week	Graduates Employed in the Field at Least 30 Hours Per Week	Total Graduates Employed in the Field
2022	0	0	0
2023	0	0	0

Single Position vs. Concurrent Aggregated Position

Calendar Year	Graduates Employed in the Field in a Single Position	Graduates Employed in the Field in Concurrent Aggregated Positions	Total Graduates Employed in the Field
2022	0	0	0
2023	0	0	0

Published: January 1, 2023

Page 2 of 9



5959 Topanga Cyn Blvd. 110 Woodland Hills, CA 91367 | 818-347-9400 | www.niu-college.com

Self-Employed / Freelance Positions

Calendar Year	Graduates Employed who are Self- Employed or Working Freelance	Total Graduates Employed in the Field
2022	0	0
2023	0	0

Institutional Employment

Calendar Year	Graduates Employed in the Field who are Employed by the Institution, an Employer Owned by the Institution, or an Employer who Shares Ownership with the Institution.	Total Graduates Employed in the Field
2022	0	0
2023	0	0

Student's	Initials	::Date: _	
Initial only	after y	ou have had suffi	cient time to read and understand the information.

IF the majority of graduates from this program obtain jobs in self-employment or freelance work add:

This program may result in freelance or self-employment.

- The work available to graduates of this program is usually for freelance or self-employment.
- This type of work may not be consistent.
- The period of employment can range from one day to weeks to several months.
- Hours worked in a day or week may be more or less than the traditional 8 hour work day or 40 hour work week.
- You can expect to spend unpaid time expanding your networks, advertising, promoting your services, or honing your skills.
- Once graduates begin to work freelance or are self-employed, they will be asked to provide documentation that they
 are employed as such so that they may be counted as placed for our job placement records.
- Students initialing this disclosure understand that either a majority or all of this school's graduates are employed in this manner and understand what comprises this work style.

Student's Initials	::Date:	
Only initial after	you have had sufficient t	me to read and understand the information.

Published: January 1, 2023

Page 3 of 9



5959 Topanga Cyn Blvd. 110 Woodland Hills, CA 91367 | 818-347-9400 | www.niu-college.com

License Examination Passage Rates (includes data for the two calendar years prior to reporting)

First Available Exam Date	Date Exam Results Announced	Number of Graduates in Calendar Year	Number of Graduates Taking Exam	Number Who Passed Exam	Number Who Failed Exam	Passage Rate
		N/A	N/A	N/A	N/A	N/A
		N/A	N/A	N/A	N/A	N/A

Licensure examination passage data is not available from the state agency administering the examination. We are unable to collect date from graduates.

Student's Initials:	Date:	
Initial only after yo	u have had sufficient time to read and understand the in	formation.

OR

Calendar Year	Number of Graduates in Calendar Year	Number of Graduates Taking Exam	Number Who Passed First Available Exam Exam	Number Who Failed First Available Exam	Passage Rate
2022	0	0	0	0	0
2023	0	0	0	0	0

Licensure examination passage data is not available from the state agency administering the examination. We are unable to collect date from graduates.

Student's Initials	:Date:	
Initial only after y	ou have had sufficient tir	ne to read and understand the information.

Published: January 1, 2023

Page 4 of 9



5959 Topanga Cyn Blvd. 110 Woodland Hills, CA 91367 | 818-347-9400 | www.niu-college.com

Salary and Wage Information (includes data for the two calendar years prior to reporting)

Annual salary and wages reported for graduates employed in the field.

Calendar	Graduates	Graduates	\$20,001	\$35,001	\$40,001	\$45,001	No Salary
Year	Available for	Employed in	-	-	-	-	Information
	Employment	Field	\$25,000	\$40,000	\$45,000	\$50,000	Reported
2022	0	0	0	0	0	0	0
2023	0	0	0	0	0	0	0

A list of sources used to substantiate salary disclosures is available from the school.

Student's Initials:	Date:	
Initial only after you ha	ve had sufficient	time to read and understand the information.
		Cost of Educational Program

Total charges for the program for students completing on-time in 2023: \$4,925.00 Additional charges may be incurred if the program is not completed on-time.

Student's Initials:	Date:	

Initial only after you have had sufficient time to read and understand the information.

Federal Student Loan Debt

Most recent three	The percentage of	The average amount of	The percentage of
year cohort default	enrolled students in	federal student loan debt	graduates in 2023
rate, as reported by	2023 receiving federal	of 2023 graduates who	who took out
the United State	student loans to pay	took out federal student	federal student
Department of	for this program.	loans at this institution.	loans to pay for this
Education. ¹			program.
1.7	0	0	0

¹The percentage of students who defaulted on their federal student loans is called the Cohort Default Rate (CDR). It shows the percentage of this school's students who were more than 270 days (9 months) behind on their federal student loans within three years of when the first payment was due. This is the most recent CDR reported by the U.S. Department of Education.

Published: January 1, 2023

Page 5 of 9

NI U

NIU COLLEGE

5959 Topanga Cyn Blvd. 110 Woodland Hills, CA 91367 | 818-347-9400 | www.niu-college.com

Student's Initials: Date: Initial only after you have had sufficient time to re	
_	eral student loans. This institution does not meet the U.S. students to participate in federal student aid programs.
Student's Initials: Date: Initial only after you have had sufficient time to re	
	ostsecondary Education. Regardless of any information you may have ag salaries, or license exam passage rates, this fact sheet contains the
, ,	t sheet that have not been satisfactorily answered by the institution may y Education at 2535 Capitol Oaks Drive, Suite 400, Sacramento, CA r (888) 370-7589 or by fax (916) 263-1897.
Student Name - Print	
Student Signature	Date
School Official	Date

Published: January 1, 2023

Page 6 of 9

NIU

NIU COLLEGE

5959 Topanga Cyn Blvd. 110 Woodland Hills, CA 91367 | 818-347-9400 | www.niu-college.com

Definitions

- "Number of Students Who Began the Program" means the number of students who began a program who were scheduled to complete the program within 100% of the published program length within the reporting calendar year and excludes all students who cancelled during the cancellation period.
- "Students Available for Graduation" is the number of students who began the program minus the number of students who have died, been incarcerated, or been called to active military duty.
- "Number of On-time Graduates" is the number of students who completed the program within 100% of the published program length within the reporting calendar year.
- "On-time Completion Rate" is the number of on-time graduates divided by the number of students available for graduation.
- "150% Graduates" is the number of students who completed the program within 150% of the program length (includes on-time graduates).
- "150% Completion Rate" is the number of students who completed the program in the reported calendar year within 150% of the published program length, including on-time graduates, divided by the number of students available for graduation.
- "Graduates Available for Employment" means the number of graduates minus the number of graduates unavailable for employment.
- "Graduates Unavailable for Employment" means the graduates who, after graduation, die, become incarcerated, are
 called to active military duty, are international students that leave the United States or do not have a visa allowing
 employment in the United States, or are continuing their education in an accredited or bureau-approved
 postsecondary institution.
- "Graduates Employed in the Field" means graduates who beginning within six months after a student completes the
 applicable educational program are gainfully employed, whose employment has been reported, and for whom the
 institution has documented verification of employment. For occupations for which the state requires passing an
 examination, the six months period begins after the announcement of the examination results for the first examination
 available after a student completes an applicable educational program.
- "Placement Rate Employed in the Field" is calculated by dividing the number of graduates gainfully employed in the field by the number of graduates available for employment.
- "Number of Graduates Taking Exam" is the number of graduates who took the first available exam in the reported calendar year.

Published: January 1, 2023

Page 7 of 9



5959 Topanga Cyn Blvd. 110 Woodland Hills, CA 91367 | 818-347-9400 | www.niu-college.com

- "First Available Exam Date" is the date for the first available exam after a student completed a program.
- "Passage Rate" is calculated by dividing the number of graduates who passed the exam by the number of graduates who took the reported licensing exam.
- "Number Who Passed First Available Exam" is the number of graduates who took and passed the first available licensing exam after completing the program.
- "Salary" is as reported by graduate or graduate's employer.
- "No Salary Information Reported" is the number of graduates for whom, after making reasonable attempts, the school was not able to obtain salary information.


Published: January 1, 2023

Page 8 of 9



5959 Topanga Cyn Blvd. 110 Woodland Hills, CA 91367 | 818-347-9400 | www.niu-college.com

STUDENT'S RIGHT TO CANCEL



Published: January 1, 2023

Page 9 of 9



5959 Topanga Cyn Blvd. 110 Woodland Hills, CA 91367 | 818-347-9400 | www.niu-college.com

SCHOOL PERFORMANCE FACT SHEET CALENDAR YEARS 2022 & 2023

Medical Coding - 240 Hours

On-Time Completion Rates (Graduation

Includes data for the two calendar years prior to reporting.

Rates)

Calendar Year	Number of Students Who Began the Program	Students Available for Graduation	Number of On- Time Graduates	On-Time Completion Rate
2022	0	0	0	0
2023	0	0	0	0

Student's Initials	s:Date:	<u> </u>
Initial only after	you have had sufficient time to read	d and understand the information.

150% TABLE OPTIONAL \

Students Completing Within 150% of the Published Program Length

Calendar Year	Number of Students Who Began the Program	Students Available for Graduation	150% Graduates	150% Completion Rate
2022	0	0	0	0
2023	0	0	0	0
**20XX				
**20XY				

^{**}Included if the program is more than one year in length.

Student's Initials	s:Date:	_
Initial only after y	you have had sufficient time to read	and understand the information.

Published: January 1, 2023

Page 1 of 9



5959 Topanga Cyn Blvd. 110 Woodland Hills, CA 91367 | 818-347-9400 | www.niu-college.com

Job Placement Rates (includes data for the two calendar years prior to reporting)

Calendar	Number of	Number of	Graduates	Graduates	Placement Rate %
Year	Students Who	Graduates	Available for Employment	Employed in the Field	Employed in the Field
	Began		. ,		
	Program				
2022	0	0	0	0	0
2023	0	0	0	0	0

You may obtain from the institution a list of the employment positions determined to be in the field for which a student received education and training. For more information, please contact NIU College at 818-347-9400.

Gainfully Employed Categories (includes data for the two calendar years prior to reporting)

Part-Time vs. Full-Time Employment

Calendar Year	Graduate Employed in the Field 20-29 Hours Per Week	Graduates Employed in the Field at Least 30 Hours Per Week	Total Graduates Employed in the Field
2022	0	0	0
2023	0	0	0

Single Position vs. Concurrent Aggregated Position

Calendar Year	Graduates Employed in the Field in a Single Position	Graduates Employed in the Field in Concurrent Aggregated Positions	Total Graduates Employed in the Field
2022	0	0	0
2023	0	0	0

Published: January 1, 2023

Page 2 of 9



5959 Topanga Cyn Blvd. 110 Woodland Hills, CA 91367 | 818-347-9400 | www.niu-college.com

Self-Employed / Freelance Positions

	Calendar Year	Graduates Employed who are Self- Employed or Working Freelance	Total Graduates Employed in the Field
Ī	2022	0	0
	2023	0	0

Institutional Employment

Calendar Year	Graduates Employed in the Field who are Employed by the Institution, an Employer Owned by the Institution, or an Employer who Shares Ownership with the Institution.	Total Graduates Employed in the Field
2022	0	0
2023	0	0

Student's	Initials	s:Date: _	
Initial only	after y	you have had suffi	cient time to read and understand the information.

IF the majority of graduates from this program obtain jobs in self-employment or freelance work add:

This program may result in freelance or self-employment.

- The work available to graduates of this program is usually for freelance or self-employment.
- This type of work may not be consistent.
- The period of employment can range from one day to weeks to several months.
- Hours worked in a day or week may be more or less than the traditional 8 hour work day or 40 hour work week.
- You can expect to spend unpaid time expanding your networks, advertising, promoting your services, or honing your skills.
- Once graduates begin to work freelance or are self-employed, they will be asked to provide documentation that they
 are employed as such so that they may be counted as placed for our job placement records.
- Students initialing this disclosure understand that either a majority or all of this school's graduates are employed in this manner and understand what comprises this work style.

Student's Initials	::Date:	
Only initial after	you have had sufficient t	me to read and understand the information.

Published: January 1, 2023

Page 3 of 9



5959 Topanga Cyn Blvd. 110 Woodland Hills, CA 91367 | 818-347-9400 | www.niu-college.com

License Examination Passage Rates (includes data for the two calendar years prior to reporting)

First Available Exam Date	Date Exam Results Announced	Number of Graduates in Calendar Year	Number of Graduates Taking Exam	Number Who Passed Exam	Number Who Failed Exam	Passage Rate
		N/A	N/A	N/A	N/A	N/A
		N/A	N/A	N/A	N/A	N/A

Licensure examination passage data is not available from the state agency administering the examination. We are unable to collect date from graduates.

Student's Initials:	Date:	
Initial only after yo	u have had sufficient time to read and understand the in	formation.

OR

Calendar Year	Number of Graduates in Calendar Year	Number of Graduates Taking Exam	Number Who Passed First Available Exam Exam	Number Who Failed First Available Exam	Passage Rate
2022	0	0	0	0	0
2023	0	0	0	0	0

Licensure examination passage data is not available from the state agency administering the examination. We are unable to collect date from graduates.

Student's Initials	:Date:	
Initial only after y	ou have had sufficient tir	ne to read and understand the information.

Published: January 1, 2023

Page 4 of 9



C4...d.a...4!a. l.a.!4!a.l.a..

Student's Initials: Date:

NIU COLLEGE

5959 Topanga Cyn Blvd. 110 Woodland Hills, CA 91367 | 818-347-9400 | www.niu-college.com

Salary and Wage Information (includes data for the two calendar years prior to reporting)

Annual salary and wages reported for graduates employed in the field.

Calendar	alendar Graduates G		\$20,001	\$35,001	\$40,001	\$45,001	No Salary
Year	Available for	Employed in	-	-	-	-	Information
	Employment	Field	\$25,000	\$40,000	\$45,000	\$50,000	Reported
2022	0	0	0	0	0	0	0
2023	0	0	0	0	0	0	0

A list of sources used to substantiate salary disclosures is available from the school.

Initial only after you have h	ad sufficient time to read and understand the in	formation.
	Cost of Educational Program	
Total charges for the program for may be incurred if the program	or students completing on-time in 2023: \$4,925.00 is not completed on-time.	Additional charges

Initial only after you have had sufficient time to read and understand the information.

Federal Student Loan Debt

Most recent three	The percentage of	The average amount of	The percentage of
year cohort default	enrolled students in	federal student loan debt	graduates in 2023
rate, as reported by	2023 receiving federal	of 2023 graduates who	who took out
the United State	student loans to pay	took out federal student	federal student
Department of	for this program.	loans at this institution.	loans to pay for this
Education. ¹			program.
1.7	0	0	0

¹The percentage of students who defaulted on their federal student loans is called the Cohort Default Rate (CDR). It shows the percentage of this school's students who were more than 270 days (9 months) behind on their federal student loans within three years of when the first payment was due. This is the most recent CDR reported by the U.S. Department of Education.

Published: January 1, 2023

Page 5 of 9

NIU college

NIU COLLEGE

5959 Topanga Cyn Blvd. 110 Woodland Hills, CA 91367 | 818-347-9400 | www.niu-college.com

Student's Initials:	_ Date:		
Initial only after you have ha	ad sufficient time to read and und	derstand the information.	
	are not eligible for federal studen eria that would allow its students to		
Student's Initials: Initial only after you have ha	_ Date: ad sufficient time to read and und	derstand the information.	
	ne Bureau for Private Postseconda placement rates, starting salaries, suant to state law.	•	•
be directed to the Bureau for	have regarding this fact sheet that r Private Postsecondary Education l-free telephone number (888) 370-	n at 2535 Capitol Oaks Drive,	Suite 400, Sacramento, CA
Student Name - Print			
Student Signature		Date	
School Official		Date	

Published: January 1, 2023

Page 6 of 9

NIU

NIU COLLEGE

5959 Topanga Cyn Blvd. 110 Woodland Hills, CA 91367 | 818-347-9400 | www.niu-college.com

Definitions

- "Number of Students Who Began the Program" means the number of students who began a program who were scheduled to complete the program within 100% of the published program length within the reporting calendar year and excludes all students who cancelled during the cancellation period.
- "Students Available for Graduation" is the number of students who began the program minus the number of students who have died, been incarcerated, or been called to active military duty.
- "Number of On-time Graduates" is the number of students who completed the program within 100% of the published program length within the reporting calendar year.
- "On-time Completion Rate" is the number of on-time graduates divided by the number of students available for graduation.
- "150% Graduates" is the number of students who completed the program within 150% of the program length (includes on-time graduates).
- "150% Completion Rate" is the number of students who completed the program in the reported calendar year within 150% of the published program length, including on-time graduates, divided by the number of students available for graduation.
- "Graduates Available for Employment" means the number of graduates minus the number of graduates unavailable for employment.
- "Graduates Unavailable for Employment" means the graduates who, after graduation, die, become incarcerated, are
 called to active military duty, are international students that leave the United States or do not have a visa allowing
 employment in the United States, or are continuing their education in an accredited or bureau-approved
 postsecondary institution.
- "Graduates Employed in the Field" means graduates who beginning within six months after a student completes the
 applicable educational program are gainfully employed, whose employment has been reported, and for whom the
 institution has documented verification of employment. For occupations for which the state requires passing an
 examination, the six months period begins after the announcement of the examination results for the first examination
 available after a student completes an applicable educational program.
- "Placement Rate Employed in the Field" is calculated by dividing the number of graduates gainfully employed in the field by the number of graduates available for employment.
- "Number of Graduates Taking Exam" is the number of graduates who took the first available exam in the reported calendar year.

Published: January 1, 2023

Page 7 of 9



5959 Topanga Cyn Blvd. 110 Woodland Hills, CA 91367 | 818-347-9400 | www.niu-college.com

- "First Available Exam Date" is the date for the first available exam after a student completed a program.
- "Passage Rate" is calculated by dividing the number of graduates who passed the exam by the number of graduates who took the reported licensing exam.
- "Number Who Passed First Available Exam" is the number of graduates who took and passed the first available licensing exam after completing the program.
- "Salary" is as reported by graduate or graduate's employer.
- "No Salary Information Reported" is the number of graduates for whom, after making reasonable attempts, the school was not able to obtain salary information.


Published: January 1, 2023

Page 8 of 9



5959 Topanga Cyn Blvd. 110 Woodland Hills, CA 91367 | 818-347-9400 | www.niu-college.com

STUDENT'S RIGHT TO CANCEL



Published: January 1, 2023

Page 9 of 9



5959 Topanga Cyn Blvd. 110 Woodland Hills, CA 91367 | 818-347-9400 | www.niu-college.com

SCHOOL PERFORMANCE FACT SHEET CALENDAR YEARS 2022 & 2023

Nurse Assistant - 160 Hours

On-Time Completion Rates (Graduation

Includes data for the two calendar years prior to reporting.

Rates)

	Calendar Year	Number of Students Who Began the Program	Students Available for Graduation	Number of On- Time Graduates	On-Time Completion Rate
	2022	52	52	47	90%
ĺ	2023	31	30	30	97%

Student's Initials:	Date:	
Initial only after ye	ou have had sufficient tim	ne to read and understand the information.

150% TABLE OPTIONAL \

Students Completing Within 150% of the Published Program Length

Calendar Year	Number of Students Who Began the Program	Students Available for Graduation	150% Graduates	150% Completion Rate
2022	0	0	0	0
2023	0	0	0	0
**20XX				
**20XY				

^{**}Included if the program is more than one year in length.

Student's Initials	s:Date:	_
Initial only after y	you have had sufficient time to read	and understand the information.

Published: January 1, 2023

Page 1 of 9



5959 Topanga Cyn Blvd. 110 Woodland Hills, CA 91367 | 818-347-9400 | www.niu-college.com

Job Placement Rates (includes data for the two calendar years prior to reporting)

Calendar	Number of	Number of	Graduates	Graduates	Placement Rate %
Year	Students Who	Graduates	Available for Employment	Employed in the Field	Employed in the Field
	Began				
	Program				
2022	52	47	41	38	91%
2023	31	30	30	26	87%

You may obtain from the institution a list of the employment positions determined to be in the field for which a student received education and training. For more information, please contact NIU College at 818-347-9400.

Gainfully Employed Categories (includes data for the two calendar years prior to reporting)

Part-Time vs. Full-Time Employment

Calendar Year	Graduate Employed in the Field 20-29 Hours Per Week	Graduates Employed in the Field at Least 30 Hours Per Week	Total Graduates Employed in the Field
2022	6	32	38
2023	0	26	26

Single Position vs. Concurrent Aggregated Position

Calendar Year	Graduates Employed in the Field in a Single Position	Graduates Employed in the Field in Concurrent Aggregated Positions	Total Graduates Employed in the Field
2022	38	0	38
2023	26	0	26

Published: January 1, 2023

Page 2 of 9



5959 Topanga Cyn Blvd. 110 Woodland Hills, CA 91367 | 818-347-9400 | www.niu-college.com

Self-Employed / Freelance Positions

Calendar Year	Graduates Employed who are Self- Employed or Working Freelance	Total Graduates Employed in the Field
2022	0	0
2023	0	0

Institutional Employment

Calendar Year	Graduates Employed in the Field who are Employed by the Institution, an Employer Owned by the Institution, or an Employer who Shares Ownership with the Institution.	Total Graduates Employed in the Field
2022	0	0
2023	0	0

Student's	Initials	::Date: _	
Initial only	after y	ou have had suffi	cient time to read and understand the information.

IF the majority of graduates from this program obtain jobs in self-employment or freelance work add:

This program may result in freelance or self-employment.

- The work available to graduates of this program is usually for freelance or self-employment.
- This type of work may not be consistent.
- The period of employment can range from one day to weeks to several months.
- Hours worked in a day or week may be more or less than the traditional 8 hour work day or 40 hour work week.
- You can expect to spend unpaid time expanding your networks, advertising, promoting your services, or honing your skills.
- Once graduates begin to work freelance or are self-employed, they will be asked to provide documentation that they
 are employed as such so that they may be counted as placed for our job placement records.
- Students initialing this disclosure understand that either a majority or all of this school's graduates are employed in this manner and understand what comprises this work style.

Student's Initials	:Date: _	
Only initial after y	ou have had suffi	cient time to read and understand the information.

Published: January 1, 2023

Page 3 of 9



5959 Topanga Cyn Blvd. 110 Woodland Hills, CA 91367 | 818-347-9400 | www.niu-college.com

License Examination Passage Rates (includes data for the two calendar years prior to reporting)

First Available Exam Date	Date Exam Results Announced	Number of Graduates in Calendar Year	Number of Graduates Taking Exam	Number Who Passed Exam	Number Who Failed Exam	Passage Rate
		47	47	41	6	87%
		30	30	26	4	87%

Licensure examination passage data is not available from the state agency administering the examination. We are unable to collect date from graduates.

Student's Initials:	Date:	
Initial only after yo	u have had sufficient time to read and understand	the information.

OR

Calendar Year	Number of Graduates in Calendar Year	Number of Graduates Taking Exam	Number Who Passed First Available Exam Exam	Number Who Failed First Available Exam	Passage Rate
2022	47	47	41	6	87%
2023	30	30	26	4	87%

Licensure examination passage data is not available from the state agency administering the examination. We are unable to collect date from graduates.

Student's Initials	:Date:	
Initial only after y	ou have had sufficient	time to read and understand the information.

Published: January 1, 2023

Page 4 of 9



5959 Topanga Cyn Blvd. 110 Woodland Hills, CA 91367 | 818-347-9400 | www.niu-college.com

Salary and Wage Information (includes data for the two calendar years prior to reporting)

Annual salary and wages reported for graduates employed in the field.

Calendar	Graduates	Graduates	\$20,001	\$35,001	\$40,001	\$45,001	No Salary
Year	Available for	Employed in	-	-	-	-	Information
	Employment	Field	\$25,000	\$40,000	\$45,000	\$50,000	Reported
2022	41	38	0	1	37	0	0
2023	30	26	20	6	0	0	0

A list of sources used to substantiate salary disclosures is available from the school.

Student's initials:Date:	
Initial only after you have had sufficient time to read and understand the information.	
Cost of Educational Program	

Total charges for the program for students completing on-time in 2023: \$2,300.00 Additional charges may be incurred if the program is not completed on-time.

Student's Initials:	Date:	

Initial only after you have had sufficient time to read and understand the information.

Federal Student Loan Debt

Most recent three	The percentage of	The average amount of	The percentage of
year cohort default	enrolled students in	federal student loan debt	graduates in 2023
rate, as reported by	2023 receiving federal	of 2023 graduates who	who took out
the United State	student loans to pay	took out federal student	federal student
Department of	for this program.	loans at this institution.	loans to pay for this
Education. ¹			program.
1.7	0	0	0

¹The percentage of students who defaulted on their federal student loans is called the Cohort Default Rate (CDR). It shows the percentage of this school's students who were more than 270 days (9 months) behind on their federal student loans within three years of when the first payment was due. This is the most recent CDR reported by the U.S. Department of Education.

Published: January 1, 2023

Page 5 of 9

NIU college

NIU COLLEGE

5959 Topanga Cyn Blvd. 110 Woodland Hills, CA 91367 | 818-347-9400 | www.niu-college.com

Student's Initials:	_ Date:		
Initial only after you have ha	ad sufficient time to read and und	derstand the information.	
	are not eligible for federal studen eria that would allow its students to		
Student's Initials: Initial only after you have ha	_ Date: ad sufficient time to read and und	derstand the information.	
	ne Bureau for Private Postseconda placement rates, starting salaries, suant to state law.	•	•
be directed to the Bureau for	have regarding this fact sheet that r Private Postsecondary Education l-free telephone number (888) 370-	n at 2535 Capitol Oaks Drive,	Suite 400, Sacramento, CA
Student Name - Print			
Student Signature		Date	
School Official		Date	

Published: January 1, 2023

Page 6 of 9

NIU

NIU COLLEGE

5959 Topanga Cyn Blvd. 110 Woodland Hills, CA 91367 | 818-347-9400 | www.niu-college.com

Definitions

- "Number of Students Who Began the Program" means the number of students who began a program who were scheduled to complete the program within 100% of the published program length within the reporting calendar year and excludes all students who cancelled during the cancellation period.
- "Students Available for Graduation" is the number of students who began the program minus the number of students who have died, been incarcerated, or been called to active military duty.
- "Number of On-time Graduates" is the number of students who completed the program within 100% of the published program length within the reporting calendar year.
- "On-time Completion Rate" is the number of on-time graduates divided by the number of students available for graduation.
- "150% Graduates" is the number of students who completed the program within 150% of the program length (includes on-time graduates).
- "150% Completion Rate" is the number of students who completed the program in the reported calendar year within 150% of the published program length, including on-time graduates, divided by the number of students available for graduation.
- "Graduates Available for Employment" means the number of graduates minus the number of graduates unavailable for employment.
- "Graduates Unavailable for Employment" means the graduates who, after graduation, die, become incarcerated, are
 called to active military duty, are international students that leave the United States or do not have a visa allowing
 employment in the United States, or are continuing their education in an accredited or bureau-approved
 postsecondary institution.
- "Graduates Employed in the Field" means graduates who beginning within six months after a student completes the
 applicable educational program are gainfully employed, whose employment has been reported, and for whom the
 institution has documented verification of employment. For occupations for which the state requires passing an
 examination, the six months period begins after the announcement of the examination results for the first examination
 available after a student completes an applicable educational program.
- "Placement Rate Employed in the Field" is calculated by dividing the number of graduates gainfully employed in the field by the number of graduates available for employment.
- "Number of Graduates Taking Exam" is the number of graduates who took the first available exam in the reported calendar year.

Published: January 1, 2023

Page 7 of 9



5959 Topanga Cyn Blvd. 110 Woodland Hills, CA 91367 | 818-347-9400 | www.niu-college.com

- "First Available Exam Date" is the date for the first available exam after a student completed a program.
- "Passage Rate" is calculated by dividing the number of graduates who passed the exam by the number of graduates who took the reported licensing exam.
- "Number Who Passed First Available Exam" is the number of graduates who took and passed the first available licensing exam after completing the program.
- "Salary" is as reported by graduate or graduate's employer.
- "No Salary Information Reported" is the number of graduates for whom, after making reasonable attempts, the school was not able to obtain salary information.


Published: January 1, 2023

Page 8 of 9



5959 Topanga Cyn Blvd. 110 Woodland Hills, CA 91367 | 818-347-9400 | www.niu-college.com

STUDENT'S RIGHT TO CANCEL



Published: January 1, 2023

Page 9 of 9



5959 Topanga Cyn Blvd. 110 Woodland Hills, CA 91367 | 818-347-9400 | www.niu-college.com

SCHOOL PERFORMANCE FACT SHEET CALENDAR YEARS 2022 & 2023

Paralegal - 449 Hours

On-Time Completion Rates (Graduation

Includes data for the two calendar years prior to reporting.

Rates)

	Calendar Year	Number of Students Who Began the Program	Students Available for Graduation	Number of On- Time Graduates	On-Time Completion Rate
	2022	14	14	14	100%
ĺ	2023	1	1	1	100%

Student's Initials	:Date:	
Initial only after y	ou have had sufficient time t	o read and understand the information.

150% TABLE OPTIONAL \

Students Completing Within 150% of the Published Program Length

Calendar	Number of Students	Students	150%	150%
Year	Who Began the	Available for	Graduates	Completion Rate
	Program	Graduation		
2022	0	0	0	0
2023	0	0	0	0
**20XX				
**20XY				

^{**}Included if the program is more than one year in length.

Student's Initials	::Date:	<u> </u>
Initial only after y	ou have had sufficient time to read	and understand the information.

Published: January 1, 2023

Page 1 of 9



5959 Topanga Cyn Blvd. 110 Woodland Hills, CA 91367 | 818-347-9400 | www.niu-college.com

Job Placement Rates (includes data for the two calendar years prior to reporting)

Calendar	Number of	Number of	Graduates	Graduates	Placement Rate %
Year	Students Who Began	Graduates	Available for Employment	Employed in the Field	Employed in the Field
	Program				
2022	14	14	14	14	100%
2023	1	1	1	1	100%

You may obtain from the institution a list of the employment positions determined to be in the field for which a student received education and training. For more information, please contact NIU College at 818-347-9400.

Gainfully Employed Categories (includes data for the two calendar years prior to reporting)

Part-Time vs. Full-Time Employment

Calendar Year	Graduate Employed in the Field 20-29 Hours Per Week	Graduates Employed in the Field at Least 30 Hours Per Week	Total Graduates Employed in the Field
2022	0	14	14
2023	0	1	1

Single Position vs. Concurrent Aggregated Position

Calendar Year	Graduates Employed in the Field in a Single Position	Graduates Employed in the Field in Concurrent Aggregated Positions	Total Graduates Employed in the Field
2022	14	0	14
2023	1	0	1

Published: January 1, 2023

Page 2 of 9



5959 Topanga Cyn Blvd. 110 Woodland Hills, CA 91367 | 818-347-9400 | www.niu-college.com

Self-Employed / Freelance Positions

	Calendar Year	Graduates Employed who are Self- Employed or Working Freelance	Total Graduates Employed in the Field
Ī	2022	0	0
	2023	0	0

Institutional Employment

Calendar Year	Graduates Employed in the Field who are Employed by the Institution, an Employer Owned by the Institution, or an Employer who Shares Ownership with the Institution.	Total Graduates Employed in the Field
2022	0	0
2023	0	0

Student's	Initials	s:Date: _	
Initial only	y after y	you have had suffi	cient time to read and understand the information.

IF the majority of graduates from this program obtain jobs in self-employment or freelance work add:

This program may result in freelance or self-employment.

- The work available to graduates of this program is usually for freelance or self-employment.
- This type of work may not be consistent.
- The period of employment can range from one day to weeks to several months.
- Hours worked in a day or week may be more or less than the traditional 8 hour work day or 40 hour work week.
- You can expect to spend unpaid time expanding your networks, advertising, promoting your services, or honing your skills.
- Once graduates begin to work freelance or are self-employed, they will be asked to provide documentation that they
 are employed as such so that they may be counted as placed for our job placement records.
- Students initialing this disclosure understand that either a majority or all of this school's graduates are employed in this manner and understand what comprises this work style.

Student's Initials	::Date:	
Only initial after	you have had sufficient	time to read and understand the information.

Published: January 1, 2023

Page 3 of 9



5959 Topanga Cyn Blvd. 110 Woodland Hills, CA 91367 | 818-347-9400 | www.niu-college.com

License Examination Passage Rates (includes data for the two calendar years prior to reporting)

First Available Exam Date	Date Exam Results Announced	Number of Graduates in Calendar Year	Number of Graduates Taking Exam	Number Who Passed Exam	Number Who Failed Exam	Passage Rate
		N/A	N/A	N/A	N/A	N/A
		N/A	N/A	N/A	N/A	N/A

Licensure examination passage data is not available from the state agency administering the examination. We are unable to collect date from graduates.

Student's Initials: _	Date:
Initial only after yo	nave had sufficient time to read and understand the information

OR

Calendar Year	Number of Graduates in Calendar Year	Number of Graduates Taking Exam	Number Who Passed First Available Exam Exam	Number Who Failed First Available Exam	Passage Rate
2022	0	0	0	0	0
2023	0	0	0	0	0

Licensure examination passage data is not available from the state agency administering the examination. We are unable to collect date from graduates.

Student's Initials:	Date:		_	
Initial only after you h	ave had sufficient	time to read	and understand	the information.

Published: January 1, 2023

Page 4 of 9



Student's Initials:

NIU COLLEGE

5959 Topanga Cyn Blvd. 110 Woodland Hills, CA 91367 | 818-347-9400 | www.niu-college.com

Salary and Wage Information (includes data for the two calendar years prior to reporting)

Annual salary and wages reported for graduates employed in the field.

Calendar	Graduates	Graduates	\$20,001	\$35,001	\$40,001	\$45,001	No Salary
Year	Available for	Employed in	-	-	-	-	Information
	Employment	Field	\$25,000	\$40,000	\$45,000	\$50,000	Reported
2022	14	14	0	0	11	0	3
2023	1	1	0	1	0	0	0

A list of sources used to substantiate salary disclosures is available from the school.

Initial only after you ha		ime to read and unders	tand the in	formation.
	<u>(</u>	Cost of Educational	<u>Program</u>	
Total charges for the programay be incurred if the programay		. •	\$5,683.00	Additional charges

Student's Initials: _____Date: ____

Data:

Initial only after you have had sufficient time to read and understand the information.

Federal Student Loan Debt

Most recent three	The percentage of	The average amount of	The percentage of
year cohort default	enrolled students in	federal student loan debt	graduates in 2023
rate, as reported by	2023 receiving federal	of 2023 graduates who	who took out
the United State	student loans to pay	took out federal student	federal student
Department of	for this program.	loans at this institution.	loans to pay for this
Education. ¹			program.
1.7	0	0	0

¹The percentage of students who defaulted on their federal student loans is called the Cohort Default Rate (CDR). It shows the percentage of this school's students who were more than 270 days (9 months) behind on their federal student loans within three years of when the first payment was due. This is the most recent CDR reported by the U.S. Department of Education.

Published: January 1, 2023

Page 5 of 9

NI U

NIU COLLEGE

5959 Topanga Cyn Blvd. 110 Woodland Hills, CA 91367 | 818-347-9400 | www.niu-college.com

Student's Initials:	_ Date:		
Initial only after you have ha	ad sufficient time to read and und	derstand the information.	
	are not eligible for federal studen eria that would allow its students to		
Student's Initials: Initial only after you have ha	_ Date: ad sufficient time to read and und	derstand the information.	
	ne Bureau for Private Postseconda placement rates, starting salaries, suant to state law.	•	•
be directed to the Bureau for	have regarding this fact sheet that r Private Postsecondary Education l-free telephone number (888) 370-	n at 2535 Capitol Oaks Drive,	Suite 400, Sacramento, CA
Student Name - Print			
Student Signature		Date	
School Official		Date	

Published: January 1, 2023

Page 6 of 9

NIU

NIU COLLEGE

5959 Topanga Cyn Blvd. 110 Woodland Hills, CA 91367 | 818-347-9400 | www.niu-college.com

Definitions

- "Number of Students Who Began the Program" means the number of students who began a program who were scheduled to complete the program within 100% of the published program length within the reporting calendar year and excludes all students who cancelled during the cancellation period.
- "Students Available for Graduation" is the number of students who began the program minus the number of students who have died, been incarcerated, or been called to active military duty.
- "Number of On-time Graduates" is the number of students who completed the program within 100% of the published program length within the reporting calendar year.
- "On-time Completion Rate" is the number of on-time graduates divided by the number of students available for graduation.
- "150% Graduates" is the number of students who completed the program within 150% of the program length (includes on-time graduates).
- "150% Completion Rate" is the number of students who completed the program in the reported calendar year within 150% of the published program length, including on-time graduates, divided by the number of students available for graduation.
- "Graduates Available for Employment" means the number of graduates minus the number of graduates unavailable for employment.
- "Graduates Unavailable for Employment" means the graduates who, after graduation, die, become incarcerated, are
 called to active military duty, are international students that leave the United States or do not have a visa allowing
 employment in the United States, or are continuing their education in an accredited or bureau-approved
 postsecondary institution.
- "Graduates Employed in the Field" means graduates who beginning within six months after a student completes the
 applicable educational program are gainfully employed, whose employment has been reported, and for whom the
 institution has documented verification of employment. For occupations for which the state requires passing an
 examination, the six months period begins after the announcement of the examination results for the first examination
 available after a student completes an applicable educational program.
- "Placement Rate Employed in the Field" is calculated by dividing the number of graduates gainfully employed in the field by the number of graduates available for employment.
- "Number of Graduates Taking Exam" is the number of graduates who took the first available exam in the reported calendar year.

Published: January 1, 2023

Page 7 of 9



5959 Topanga Cyn Blvd. 110 Woodland Hills, CA 91367 | 818-347-9400 | www.niu-college.com

- "First Available Exam Date" is the date for the first available exam after a student completed a program.
- "Passage Rate" is calculated by dividing the number of graduates who passed the exam by the number of graduates who took the reported licensing exam.
- "Number Who Passed First Available Exam" is the number of graduates who took and passed the first available licensing exam after completing the program.
- "Salary" is as reported by graduate or graduate's employer.
- "No Salary Information Reported" is the number of graduates for whom, after making reasonable attempts, the school was not able to obtain salary information.

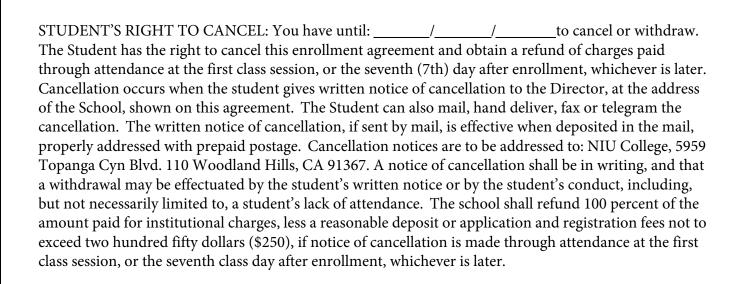
Published: January 1, 2023

Page 8 of 9



5959 Topanga Cyn Blvd. 110 Woodland Hills, CA 91367 | 818-347-9400 | www.niu-college.com

STUDENT'S RIGHT TO CANCEL



Published: January 1, 2023

Page 9 of 9