SCHOOL PERFORMANCE FACT SHEET CALENDAR YEARS 2019 & 2020

Doctor of Philosophy in Family Ministry Program Length – 7 years

On-Time Completion Rates (Graduation Rates)

(includes data for the two calendar years prior to reporting)

Calendar Year	Number of Students Who Began the Program	Students Available for Graduation	Number of On-Time Graduates	On-Time Completion Rate
2019	4	2	1	50%
2020	7	7	6	86%

Student's Initials:	Date:		_	
Initial only after vo	ou have had sufficient ti	me to read and u	ınderstand the information	ı.

Job Placement Rates

(includes data for the two calendar years prior to reporting)

Calendar Year	Number of Students Who Began the Program	Number of Graduates	Graduates Available for Employment	Graduates Employed in the Field	Placement Rate % Employed in the Field
2019	4	2	2	2	100%
2020	7	7	7	7	100%

You may obtain from the institution a list of the employment positions determined to be in the field for which a student received education and training. This is available on request from the Business Office.

Gainfully Employed Categories

(includes data for the two calendar years prior to reporting)

Part-Time vs. Full-Time Employment

Calendar Year	Graduate Employed in the Field 20-29 Hours Per Week	Graduates Employed in the Field at Least 30 Hours Per Week	Total Graduates Employed in the Field
2019	1	1	2
2020	2	5	7

Single Position vs. Concurrent Aggregated Position

Calendar Year	Graduate Employed in the Field in a Single Position	Graduates Employed in the Field in Concurrent Aggregated Positions	Total Graduates Employed in the Field
2019	1	0	2
2020	2	5	7

Self-Employed/Freelance Positions

Calendar Year	Graduate Employed who are Self- Employed or Working Freelance	Total Graduates Employed in the Field
2019	0	2
2020	1	

Institutional Employment

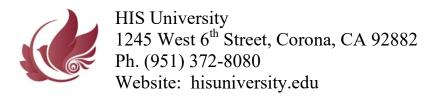
Calendar Year	Graduates Employed in the Field who are Employed by the Institution, an Employer Owned by the Institution, or an Employer who Shares Ownership with the Institution.	Total Graduates Employed in the Field
2019	1	2
2020	3	

Student's Initials:	Date: _		_	
Initial only after y	ou have had suffic	ient time to read and u	understand	the information.

This program may result in freelance or self-employment.

- The work available to graduates of this program is usually for freelance or self-employment.
- This type of work may not be consistent.
- The period of employment can range from one day to weeks to several months.
- Hours worked in a day or week may be more or less than the traditional 8 hour work day or 40 hour work week.
- You can expect to spend unpaid time expanding your networks, advertising, promoting your services, or honing your skills.
- Once graduates begin to work freelance or are self-employed, they will be asked to provide documentation that they are employed as such so that they may be counted as placed for our job placement records.
- Students initialing this disclosure understand that either a majority or all of this school's graduates are employed in this manner and understand what comprises this work style.

Student's Initials:	Date:			
Only initial after ye	ou have had sufficient	time to read and	understand 1	the information.



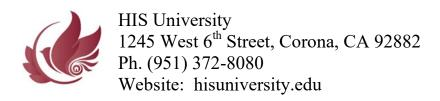
License Examination Passage Rates

(includes data for the two calendar years prior to reporting)

Calendar Year	Number of Graduates in Calendar Year	Number of Graduates Taking Exam	Number Who Passed First Available Exam	Number Who Failed First Available Exam	Passage Rate
2019	n/a	n/a	n/a	n/a	n/a
2020	n/a	n/a	n/a	n/a	n/a

Licensure examination passage data is not available from the state agency administering the examination

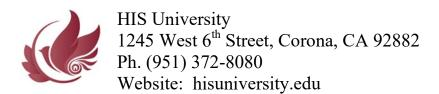
Student's I	ble to collect data nitials: after you have h	_		d and und	oustand th	a informat	•
initial only			and Wage	Informatio	<u>on</u>		
Calendar Year	Graduates Available for Employment	Graduates Employed in Field	\$20,001 - \$25,000	\$35,001 - \$40,000	\$40,001 - \$45,000	\$45,001 - \$50,001	No Salary Information Reported
2019	2	2	0	0	0	0	2
2020	7 rces used to substa	7	0	1	1	3	2
Student's In	ritials.	Data.		Ini	tial only of	tom wou hav	ve had sufficient
	nitials: l and understand	_Date: the informat	ion.	Init		ter you ha	ve had sufficient
time to read otal charges ay be higher otal charges		Date: the informat Cost of I for student at do not con for student	ion. Education s complete mplete on s complet	nal Programmenting on time time.	ram ne in 2019	9: \$39,000). Total charge



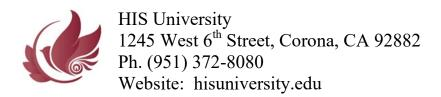
Federal Student Loan Debt

•	<u> </u>	ipate in federal student aid programs. of have federal student loans.
Student's Initials: Initial only after you have	Date: had sufficient time to a	read and understand the information.
information you may have r	elating to completion rate	Postsecondary Education. Regardless of any tes, placement rates, starting salaries, or the information as calculated pursuant to
answered by the institution	may be directed to the B ite 225, Sacramento, CA	ct sheet that have not been satisfactorily Bureau for Private Postsecondary Education 95834, www.bppe.ca.gov, toll-free 63-1897.
Student Name – Print		
Student Signature		Date
Dr. Boo Un Oh, COO		Date

- "Number of Students Who Began the Program" means the number of students who began a program who were scheduled to complete the program within 100% of the published program length within the reporting calendar year and excludes all students who cancelled during the cancellation period.
- "Students Available for Graduation" is the number of students who began the program minus the number of students who have died, been incarcerated, or been called to active military duty.
- "Number of On-time Graduates" is the number of students who completed the program within 100% of the published program length within the reporting calendar year.
- "On-time Completion Rate" is the number of on-time graduates divided by the number of students available for graduation.
- "150% Graduates" is the number of students who completed the program within 150% of the program length (includes on-time graduates).
- "150% Completion Rate" is the number of students who completed the program in the reported calendar year within 150% of the published program length, including on-time graduates, divided by the number of students available for graduation.
- "Graduates Available for Employment" means the number of graduates minus the number of graduates unavailable for employment.
- "Graduates Unavailable for Employment" means the graduates who, after graduation, die, become incarcerated, are called to active military duty, are international students that leave the United States or do not have a visa allowing employment in the United States, or are continuing their education in an accredited or bureau-approved postsecondary institution.
- "Graduates Employed in the Field" means graduates who beginning within six months after a student completes the applicable educational program are gainfully employed, whose employment has been reported, and for whom the institution has documented verification of employment. For occupations for which the state requires passing an examination, the six months period begins after the announcement of the examination results for the first examination available after a student completes an applicable educational program.
- "Placement Rate Employed in the Field" is calculated by dividing the number of graduates gainfully employed in the field by the number of graduates available for employment.
- "Number of Graduates Taking Exam" is the number of graduates who took the first available exam in the reported calendar year.
- "First Available Exam Date" is the date for the first available exam after a student completed a program.
- "Passage Rate" is calculated by dividing the number of graduates who passed the exam by the number of graduates who took the reported licensing exam.
- "Number Who Passed First Available Exam" is the number of graduates who took and passed the first available licensing exam after completing the program.



- "Salary" is as reported by graduate or graduate's employer.
- "No Salary Information Reported" is the number of graduates for whom, after making reasonable attempts, the school was not able to obtain salary information.



STUDENT'S RIGHT TO CANCEL

Students have the right to cancel the enrollment and obtain a refund. If written notice of cancellation is made prior to or on the first day of instruction, or the seventh day after enrollment, whichever is later, the institution shall refund all HIS charges, less the deposit or application fee not to exceed one hundred dollars (\$100). Cancellation shall occur when the student gives dated, written notice of cancellation at the address of HIS University shown on the cover of this enrollment agreement. The written notice of cancellation, if sent by mail, is effective when deposited in the mail, properly addressed with postage prepaid and need not take any particular form. The student should request and keep Proof of Delivery from the post office until their refund is received. Refunds are paid within 30 days from receipt of written notice. If the student has received federal student financial aid funds, the student is entitled to a refund of moneys not paid from federal student financial aid program funds.

SCHOOL PERFORMANCE FACT SHEET CALENDAR YEARS 2019 & 2020

Doctor of Education in Christian Education & Counseling Program Length – 7 years

On-Time Completion Rates (Graduation Rates)

(includes data for the two calendar years prior to reporting)

Calendar Year	Number of Students Who Began the Program	Students Available for Graduation	Number of On-Time Graduates	On-Time Completion Rate
2019	5	2	1	50%
2020	1	1	0	0%

Student's Initials:	Date:		_
Initial only after vo	ou have had sufficie	nt time to read and u	nderstand the information.

Job Placement Rates

(includes data for the two calendar years prior to reporting)

Calendar Year	Number of Students Who Began the Program	Number of Graduates	Graduates Available for Employment	Graduates Employed in the Field	Placement Rate % Employed in the Field
2019	5	2	2	2	100%
2020	1	1	1	1	100%

You may obtain from the institution a list of the employment positions determined to be in the field for which a student received education and training. This is available on request from the Business Office.

Gainfully Employed Categories

(includes data for the two calendar years prior to reporting)

Part-Time vs. Full-Time Employment

Calendar Year	Graduate Employed in the Field 20-29 Hours Per Week	Graduates Employed in the Field at Least 30 Hours Per Week	Total Graduates Employed in the Field
2019	1	1	2
2020	0	1	1

Single Position vs. Concurrent Aggregated Position

Calendar Year	Graduate Employed in the Field in a Single Position	Graduates Employed in the Field in Concurrent Aggregated Positions	Total Graduates Employed in the Field
2019	2	0	2
2020	0	1	1

Self-Employed/Freelance Positions

Calendar Year	Graduate Employed who are Self- Employed or Working Freelance	Total Graduates Employed in the Field
2019	0	2
2020	0	

Institutional Employment

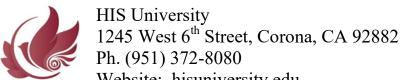
Calendar Year	Graduates Employed in the Field who are Employed by the Institution, an Employer Owned by the Institution, or an Employer who Shares Ownership with the Institution.	Total Graduates Employed in the Field
2019	2	2
2020	0	

Student's Initials:	Date:			
Initial only after vo	ou have had sufficien	t time to read and	understand	the information.

This program may result in freelance or self-employment.

- The work available to graduates of this program is usually for freelance or self-employment.
- This type of work may not be consistent.
- The period of employment can range from one day to weeks to several months.
- Hours worked in a day or week may be more or less than the traditional 8 hour work day or 40 hour work week.
- You can expect to spend unpaid time expanding your networks, advertising, promoting your services, or honing your skills.
- Once graduates begin to work freelance or are self-employed, they will be asked to provide
 documentation that they are employed as such so that they may be counted as placed for our job
 placement records.
- Students initialing this disclosure understand that either a majority or all of this school's graduates are employed in this manner and understand what comprises this work style.

Student's Initials:	Date:
Only initial after you have h	nad sufficient time to read and understand the information.



Website: hisuniversity.edu

License Examination Passage Rates

(includes data for the two calendar years prior to reporting)

Calendar Year 2019 2020 Licensure exan We are unable Student's Initial							
2020 Licensure exan We are unable	Number of Graduates in Calendar Year	Grad	ber of luates g Exam	Number W Passed Fir Available Exam	rst Nu	mber Who ailed First ilable Exan	Passage Rate
Licensure exan We are unable	n/a	n	/a	n/a		n/a	n/a
We are unable	n/a	n	/a	n/a		n/a	n/a
Student's Initials: Date: Initial only after you have had sufficient time to read and understand the information.							
	(includes data			Information		norting)	
ı				, ,		ι <i>Ο</i> ,	
('alendar		Fraduates Employed	\$20,001	\$35,001	\$40,001	\$45,001	No Salary Information

Calendar	Graduates	Graduates	\$20,001	\$35,001	\$40,001	\$45,001	No Salary
Year	Available for	Employed	-	-	-	-	Information
1 ear	Employment	in Field	\$25,000	\$40,000	\$45,000	\$50,001	Reported
2019	2	2	1	0	0	1	0
2020	1	1	0	0	1	0	0

A list of sources used to substantiate salary disclosures is available from the school. This is available on request from the Business Office.


Student's Initials:	Date:	Initial only after you have had sufficient
time to read and under	stand the information.	

Cost of Educational Program

Total charges for the program for students completing on time in 2019: \$39,000. Total charges may be higher for students that do not complete on time.

Total charges for the program for students completing on time in 2020: \$39,000. Total charges may be higher for students that do not complete on time.


Student's Initials:	Date:			
Initial only after y	ou have had sufficien	t time to read and	understand	the information.




Federal Student Loan Debt

•	es not to participate in federal student aid programs. nstitution do not have federal student loans.
Student's Initials: Date: Initial only after you have had suff	:
information you may have relating to	au for Private Postsecondary Education. Regardless of any completion rates, placement rates, starting salaries, or sheet contains the information as calculated pursuant to
answered by the institution may be d	garding this fact sheet that have not been satisfactorily irected to the Bureau for Private Postsecondary Education acramento, CA 95834, www.bppe.ca.gov, toll-free by fax (916) 263-1897.
Student Name – Print	_
Student Signature	Date
Dr. Boo Un Oh, COO	Date

- "Number of Students Who Began the Program" means the number of students who began a program who were scheduled to complete the program within 100% of the published program length within the reporting calendar year and excludes all students who cancelled during the cancellation period.
- "Students Available for Graduation" is the number of students who began the program minus the number of students who have died, been incarcerated, or been called to active military duty.
- "Number of On-time Graduates" is the number of students who completed the program within 100% of the published program length within the reporting calendar year.
- "On-time Completion Rate" is the number of on-time graduates divided by the number of students available for graduation.
- "150% Graduates" is the number of students who completed the program within 150% of the program length (includes on-time graduates).
- "150% Completion Rate" is the number of students who completed the program in the reported calendar year within 150% of the published program length, including on-time graduates, divided by the number of students available for graduation.
- "Graduates Available for Employment" means the number of graduates minus the number of graduates unavailable for employment.
- "Graduates Unavailable for Employment" means the graduates who, after graduation, die, become incarcerated, are called to active military duty, are international students that leave the United States or do not have a visa allowing employment in the United States, or are continuing their education in an accredited or bureau-approved postsecondary institution.
- "Graduates Employed in the Field" means graduates who beginning within six months after a student completes the applicable educational program are gainfully employed, whose employment has been reported, and for whom the institution has documented verification of employment. For occupations for which the state requires passing an examination, the six months period begins after the announcement of the examination results for the first examination available after a student completes an applicable educational program.
- "Placement Rate Employed in the Field" is calculated by dividing the number of graduates gainfully employed in the field by the number of graduates available for employment.
- "Number of Graduates Taking Exam" is the number of graduates who took the first available exam in the reported calendar year.
- "First Available Exam Date" is the date for the first available exam after a student completed a program.
- "Passage Rate" is calculated by dividing the number of graduates who passed the exam by the number of graduates who took the reported licensing exam.
- "Number Who Passed First Available Exam" is the number of graduates who took and passed the first available licensing exam after completing the program.



- "Salary" is as reported by graduate or graduate's employer.
- "No Salary Information Reported" is the number of graduates for whom, after making reasonable attempts, the school was not able to obtain salary information.



STUDENT'S RIGHT TO CANCEL

Students have the right to cancel the enrollment and obtain a refund. If written notice of cancellation is made prior to or on the first day of instruction, or the seventh day after enrollment, whichever is later, the institution shall refund all HIS charges, less the deposit or application fee not to exceed one hundred dollars (\$100). Cancellation shall occur when the student gives dated, written notice of cancellation at the address of HIS University shown on the cover of this enrollment agreement. The written notice of cancellation, if sent by mail, is effective when deposited in the mail, properly addressed with postage prepaid and need not take any particular form. The student should request and keep Proof of Delivery from the post office until their refund is received. Refunds are paid within 30 days from receipt of written notice. If the student has received federal student financial aid funds, the student is entitled to a refund of moneys not paid from federal student financial aid program funds.

SCHOOL PERFORMANCE FACT SHEET CALENDAR YEARS 2019 & 2020

Masters in Marriage and Family Therapy Program Length – 7 years

On-Time Completion Rates (Graduation Rates)

(includes data for the two calendar years prior to reporting)

Calendar Year	Number of Students Who Began the Program	Students Available for Graduation	Number of On-Time Graduates	On-Time Completion Rate
2019	4	1	0	0%
2020	4	4	4	100%

Student's Initials:	Date:		_
Initial only after vo	ou have had sufficie	nt time to read and u	nderstand the information.

Job Placement Rates

(includes data for the two calendar years prior to reporting)

Calendar Year	Number of Students Who Began the Program	Number of Graduates	Graduates Available for Employment	Graduates Employed in the Field	Placement Rate % Employed in the Field
2019	4	1	1	1	100%
2020	4	4	4	4	100%

You may obtain from the institution a list of the employment positions determined to be in the field for which a student received education and training. This is available on request from the Business Office.

Gainfully Employed Categories

(includes data for the two calendar years prior to reporting)

Part-Time vs. Full-Time Employment

Calendar Year	Graduate Employed in the Field 20-29 Hours Per Week	Graduates Employed in the Field at Least 30 Hours Per Week	Total Graduates Employed in the Field
2019	0	1	1
2020	2	2	4

Single Position vs. Concurrent Aggregated Position

Calendar Year	Graduate Employed in the Field in a Single Position	Graduates Employed in the Field in Concurrent Aggregated Positions	Total Graduates Employed in the Field
2019	1	0	1
2020	1	3	4

Self-Employed/Freelance Positions

Calendar Year	Graduate Employed who are Self- Employed or Working Freelance	Total Graduates Employed in the Field
2019	0	1
2020	1	

Institutional Employment

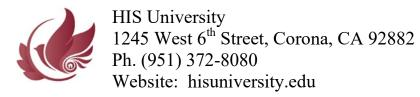
Calendar Year	Graduates Employed in the Field who are Employed by the Institution, an Employer Owned by the Institution, or an Employer who Shares Ownership with the Institution.	Total Graduates Employed in the Field
2019	0	1
2020	2	

Student's Initials:	Date: _		_	
Initial only after yo	ou have had suffic	ient time to read and u	ınderstand tl	ne information.

This program may result in freelance or self-employment.

- The work available to graduates of this program is usually for freelance or self-employment.
- This type of work may not be consistent.
- The period of employment can range from one day to weeks to several months.
- Hours worked in a day or week may be more or less than the traditional 8 hour work day or 40 hour work week.
- You can expect to spend unpaid time expanding your networks, advertising, promoting your services, or honing your skills.
- Once graduates begin to work freelance or are self-employed, they will be asked to provide documentation that they are employed as such so that they may be counted as placed for our job placement records.
- Students initialing this disclosure understand that either a majority or all of this school's graduates are employed in this manner and understand what comprises this work style.

Student's Initials:	Date:		
Only initial after ye	ou have had sufficient t	ime to read and u	inderstand the information.



License Examination Passage Rates


(includes data for the two calendar years prior to reporting)

Calendar Year	Number of Graduates in Calendar Year	Number of Graduates Taking Exam	Number Who Passed First Available Exam	Number Who Failed First Available Exam	Passage Rate
2019	1	3	3	0	100%
2020	4	1	1	0	100%

Licensure examination passage data is not available from the state agency administering the examination.

We are unable to collect data from # graduates.

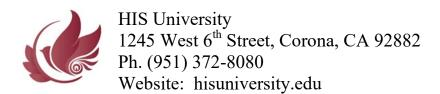
		nitials:	C	ites.				
Ini	itial only	after you have h	ad sufficient	time to rea	d and und	lerstand th	e informat	ion.
		/* 1 1 · ·			Informatio		\	
		(includes o	lata for the t	wo calend	lar years j	prior to re	eporting)	
	alendar Year	Graduates Available for Employment	Graduates Employed in Field	\$20,001 - \$25,000	\$35,001 - \$40,000	\$40,001 - \$45,000	\$45,001 - \$50,001	No Salary Information Reported
	2019	1	1	0	0	0	1	0
	2020	4	4	0	0	0	2	2
Stutim	dent's Ir le to read	nitials: l and understand	the informat	ion.		·	ter you ha	ve had sufficient
			Cost of	Education	nal Program	<u>m</u>		
	_	for the program for students th		-	_	ne in 2019	9: \$40,200). Total charges
	_	for the program for students th		-	_	ne in 2020	0: \$40,200). Total charges
Studen Initial	it's Initia only afte	als: Da r you have had s	nte: ufficient time	to read an	 nd understa	and the inf	formation.	




Federal Student Loan Debt

, ,	ses not to participate in federal student aid programs. institution do not have federal student loans.
Student's Initials: Date Initial only after you have had suf	e: ficient time to read and understand the information.
information you may have relating t	eau for Private Postsecondary Education. Regardless of any o completion rates, placement rates, starting salaries, or sheet contains the information as calculated pursuant to
answered by the institution may be o	egarding this fact sheet that have not been satisfactorily directed to the Bureau for Private Postsecondary Education Sacramento, CA 95834, www.bppe.ca.gov, toll-free r by fax (916) 263-1897.
Student Name – Print	
Student Signature	Date
Dr Boo Un Oh COO	

- "Number of Students Who Began the Program" means the number of students who began a program who were scheduled to complete the program within 100% of the published program length within the reporting calendar year and excludes all students who cancelled during the cancellation period.
- "Students Available for Graduation" is the number of students who began the program minus the number of students who have died, been incarcerated, or been called to active military duty.
- "Number of On-time Graduates" is the number of students who completed the program within 100% of the published program length within the reporting calendar year.
- "On-time Completion Rate" is the number of on-time graduates divided by the number of students available for graduation.
- "150% Graduates" is the number of students who completed the program within 150% of the program length (includes on-time graduates).
- "150% Completion Rate" is the number of students who completed the program in the reported calendar year within 150% of the published program length, including on-time graduates, divided by the number of students available for graduation.
- "Graduates Available for Employment" means the number of graduates minus the number of graduates unavailable for employment.
- "Graduates Unavailable for Employment" means the graduates who, after graduation, die, become incarcerated, are called to active military duty, are international students that leave the United States or do not have a visa allowing employment in the United States, or are continuing their education in an accredited or bureau-approved postsecondary institution.
- "Graduates Employed in the Field" means graduates who beginning within six months after a student completes the applicable educational program are gainfully employed, whose employment has been reported, and for whom the institution has documented verification of employment. For occupations for which the state requires passing an examination, the six months period begins after the announcement of the examination results for the first examination available after a student completes an applicable educational program.
- "Placement Rate Employed in the Field" is calculated by dividing the number of graduates gainfully employed in the field by the number of graduates available for employment.
- "Number of Graduates Taking Exam" is the number of graduates who took the first available exam in the reported calendar year.
- "First Available Exam Date" is the date for the first available exam after a student completed a program.
- "Passage Rate" is calculated by dividing the number of graduates who passed the exam by the number of graduates who took the reported licensing exam.
- "Number Who Passed First Available Exam" is the number of graduates who took and passed the first available licensing exam after completing the program.



- "Salary" is as reported by graduate or graduate's employer.
- "No Salary Information Reported" is the number of graduates for whom, after making reasonable attempts, the school was not able to obtain salary information.



STUDENT'S RIGHT TO CANCEL

Students have the right to cancel the enrollment and obtain a refund. If written notice of cancellation is made prior to or on the first day of instruction, or the seventh day after enrollment, whichever is later, the institution shall refund all HIS charges, less the deposit or application fee not to exceed one hundred dollars (\$100). Cancellation shall occur when the student gives dated, written notice of cancellation at the address of HIS University shown on the cover of this enrollment agreement. The written notice of cancellation, if sent by mail, is effective when deposited in the mail, properly addressed with postage prepaid and need not take any particular form. The student should request and keep Proof of Delivery from the post office until their refund is received. Refunds are paid within 30 days from receipt of written notice. If the student has received federal student financial aid funds, the student is entitled to a refund of moneys not paid from federal student financial aid program funds.

SCHOOL PERFORMANCE FACT SHEET CALENDAR YEARS 2019 & 2020

Masters in Christian Counseling Program Length – 7 years

On-Time Completion Rates (Graduation Rates)

(includes data for the two calendar years prior to reporting)

Calendar Year	Number of Students Who Began the Program	Students Available for Graduation	Number of On-Time Graduates	On-Time Completion Rate
2019	9	6	6	100%
2020	6	6	6	100%

Student's Initials:	Date:		_	
Initial only after vo	ou have had sufficie	nt time to read and u	_ inderstand t	the information.

Job Placement Rates

(includes data for the two calendar years prior to reporting)

Calendar Year	Number of Students Who Began the Program	Number of Graduates	Graduates Available for Employment	Graduates Employed in the Field	Placement Rate % Employed in the Field
2019	9	6	3	3	50%
2020	6	6	3	3	50%

You may obtain from the institution a list of the employment positions determined to be in the field for which a student received education and training. This is available on request from the Business Office.

Gainfully Employed Categories

(includes data for the two calendar years prior to reporting)

Part-Time vs. Full-Time Employment

Calendar Year	Graduate Employed in the Field 20-29 Hours Per Week	Graduates Employed in the Field at Least 30 Hours Per Week	Total Graduates Employed in the Field
2019	2	1	3
2020	1	2	3

Single Position vs. Concurrent Aggregated Position

Calendar Year	Graduate Employed in the Field in a Single Position	Graduates Employed in the Field in Concurrent Aggregated Positions	Total Graduates Employed in the Field
2019	1	0	3
2020	2	1	3

Self-Employed/Freelance Positions

Calendar Year	Graduate Employed who are Self- Employed or Working Freelance	Total Graduates Employed in the Field
2019	0	3
2020	2	

Institutional Employment

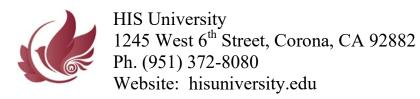
Calendar Year	Graduates Employed in the Field who are Employed by the Institution, an Employer Owned by the Institution, or an Employer who Shares Ownership with the Institution.	Total Graduates Employed in the Field
2019	0	3
2020	0	

Student's Initials:	Date:		_
Initial only after ve	ou have had suffic	ient time to read and u	nderstand the information.

This program may result in freelance or self-employment.

- The work available to graduates of this program is usually for freelance or self-employment.
- This type of work may not be consistent.
- The period of employment can range from one day to weeks to several months.
- Hours worked in a day or week may be more or less than the traditional 8 hour work day or 40 hour work week.
- You can expect to spend unpaid time expanding your networks, advertising, promoting your services, or honing your skills.
- Once graduates begin to work freelance or are self-employed, they will be asked to provide
 documentation that they are employed as such so that they may be counted as placed for our job
 placement records.
- Students initialing this disclosure understand that either a majority or all of this school's graduates are employed in this manner and understand what comprises this work style.

Student's Initials:	Date:		
Only initial after ye	ou have had sufficient t	ime to read and u	inderstand the information.



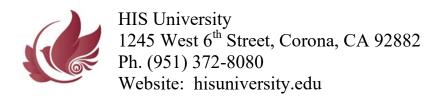
License Examination Passage Rates

(includes data for the two calendar years prior to reporting)

Calendar Year	Number of Graduates in Calendar Year	Number of Graduates Taking Exam	Number Who Passed First Available Exam	Number Who Failed First Available Exam	Passage Rate
2019	n/a	n/a	n/a	n/a	n/a
2020	n/a	n/a	n/a	n/a	n/a

Licensure examination passage data is not available from the state agency administering the examination. We are unable to collect data from # graduates.


We are unable to collect data from # graduates.							
Student's	Initials:	Date:					
Initial onl	Initials: y after you have h	ad sufficient	time to rea	nd and und	lerstand th	e informat	tion.
		Salary :	and Wage	Informatio	on		
	(includes d	lata for the t				eporting)	
Calendar	Graduates	Graduates	\$20,001	\$35,001	\$40,001	\$45,001	No Salary
Year	Available for	Employed	-	-	-	-	Information
	Employment	in Field	\$25,000	\$40,000	\$45,000	\$50,001	Reported
2019	3	1	0	0	0	1	2
2020	3 arces used to substa	3	0	0	1	0	2
Student's I time to rea	nitials: d and understand	the informat	ion.	Ini	·	ter you ha	ve had sufficient
_	s for the progran or for students th		-	•	— ne in 2019	9: \$21,600	0. Total charges
otal charges for the program for students completing on time in 2020: \$21,600. Total charges hay be higher for students that do not complete on time.							
Student's Initi Initial only aft	als: Da er you have had s	nte: ufficient time	to read ar	nd underst	and the inf	formation.	



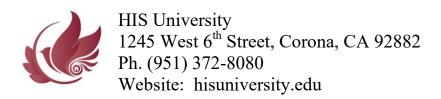
Federal Student Loan Debt

•	O ,	o participate in federal student aid programs. on do not have federal student loans.
	Date:	
Initial only after you h	ave had sufficient time to	read and understand the information.
information you may	y have relating to compl	rivate Postsecondary Education. Regardless of any etion rates, placement rates, starting salaries, or ontains the information as calculated pursuant to
answered by the inst at 1747 N. Market B	itution may be directed	this fact sheet that have not been satisfactorily to the Bureau for Private Postsecondary Education ento, CA 95834, www.bppe.ca.gov, toll-free (916) 263-1897.
Student Name – Prir	nt	
Student Signature		Date
Dr. Boo Un Oh, CO	0	Date

- "Number of Students Who Began the Program" means the number of students who began a program who were scheduled to complete the program within 100% of the published program length within the reporting calendar year and excludes all students who cancelled during the cancellation period.
- "Students Available for Graduation" is the number of students who began the program minus the number of students who have died, been incarcerated, or been called to active military duty.
- "Number of On-time Graduates" is the number of students who completed the program within 100% of the published program length within the reporting calendar year.
- "On-time Completion Rate" is the number of on-time graduates divided by the number of students available for graduation.
- "150% Graduates" is the number of students who completed the program within 150% of the program length (includes on-time graduates).
- "150% Completion Rate" is the number of students who completed the program in the reported calendar year within 150% of the published program length, including on-time graduates, divided by the number of students available for graduation.
- "Graduates Available for Employment" means the number of graduates minus the number of graduates unavailable for employment.
- "Graduates Unavailable for Employment" means the graduates who, after graduation, die, become incarcerated, are called to active military duty, are international students that leave the United States or do not have a visa allowing employment in the United States, or are continuing their education in an accredited or bureau-approved postsecondary institution.
- "Graduates Employed in the Field" means graduates who beginning within six months after a student completes the applicable educational program are gainfully employed, whose employment has been reported, and for whom the institution has documented verification of employment. For occupations for which the state requires passing an examination, the six months period begins after the announcement of the examination results for the first examination available after a student completes an applicable educational program.
- "Placement Rate Employed in the Field" is calculated by dividing the number of graduates gainfully employed in the field by the number of graduates available for employment.
- "Number of Graduates Taking Exam" is the number of graduates who took the first available exam in the reported calendar year.
- "First Available Exam Date" is the date for the first available exam after a student completed a program.
- "Passage Rate" is calculated by dividing the number of graduates who passed the exam by the number of graduates who took the reported licensing exam.
- "Number Who Passed First Available Exam" is the number of graduates who took and passed the first available licensing exam after completing the program.



- "Salary" is as reported by graduate or graduate's employer.
- "No Salary Information Reported" is the number of graduates for whom, after making reasonable attempts, the school was not able to obtain salary information.



STUDENT'S RIGHT TO CANCEL

Students have the right to cancel the enrollment and obtain a refund. If written notice of cancellation is made prior to or on the first day of instruction, or the seventh day after enrollment, whichever is later, the institution shall refund all HIS charges, less the deposit or application fee not to exceed one hundred dollars (\$100). Cancellation shall occur when the student gives dated, written notice of cancellation at the address of HIS University shown on the cover of this enrollment agreement. The written notice of cancellation, if sent by mail, is effective when deposited in the mail, properly addressed with postage prepaid and need not take any particular form. The student should request and keep Proof of Delivery from the post office until their refund is received. Refunds are paid within 30 days from receipt of written notice. If the student has received federal student financial aid funds, the student is entitled to a refund of moneys not paid from federal student financial aid program funds.

SCHOOL PERFORMANCE FACT SHEET CALENDAR YEARS 2019 & 2020

Masters in Christian Education Program Length – 7 years

On-Time Completion Rates (Graduation Rates)

(includes data for the two calendar years prior to reporting)

Calendar Year	Number of Students Who Began the Program	Students Available for Graduation	Number of On-Time Graduates	On-Time Completion Rate
2019	2	1	1	100%
2020	1	1	1	100%

Student's Initials:	Date:		_
Initial only after vo	ou have had sufficie	nt time to read and u	nderstand the information.

Job Placement Rates

(includes data for the two calendar years prior to reporting)

	Calendar Year	Number of Students Who Began the Program	Number of Graduates	Graduates Available for Employment	Graduates Employed in the Field	Placement Rate % Employed in the Field
	2019	2	1	1	1	100%
ĺ	2020	1	1	1	1	100%

You may obtain from the institution a list of the employment positions determined to be in the field for which a student received education and training. This is available on request from the Business Office.

Gainfully Employed Categories

(includes data for the two calendar years prior to reporting)

Part-Time vs. Full-Time Employment

Calendar Year	Graduate Employed in the Field 20-29 Hours Per Week	Graduates Employed in the Field at Least 30 Hours Per Week	Total Graduates Employed in the Field
2019	0	1	1
2020	0	1	1

Single Position vs. Concurrent Aggregated Position

Calendar Year	Graduate Employed in the Field in a Single Position	Graduates Employed in the Field in Concurrent Aggregated Positions	Total Graduates Employed in the Field
2019	1	0	1
2020	1	0	1

Self-Employed/Freelance Positions

Calendar Year	Graduate Employed who are Self- Employed or Working Freelance	Total Graduates Employed in the Field
2019	1	1
2020	1	1

Institutional Employment

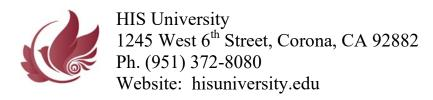
Calendar Year	Graduates Employed in the Field who are Employed by the Institution, an Employer Owned by the Institution, or an Employer who Shares Ownership with the Institution.	Total Graduates Employed in the Field
2019	0	1
2020	0	

Student's Initials:	Date:		_	
Initial only after yo	ou have had sufficie	it time to read and i	ınderstand t	the information.

This program may result in freelance or self-employment.

- The work available to graduates of this program is usually for freelance or self-employment.
- This type of work may not be consistent.
- The period of employment can range from one day to weeks to several months.
- Hours worked in a day or week may be more or less than the traditional 8 hour work day or 40 hour work week.
- You can expect to spend unpaid time expanding your networks, advertising, promoting your services, or honing your skills.
- Once graduates begin to work freelance or are self-employed, they will be asked to provide
 documentation that they are employed as such so that they may be counted as placed for our job
 placement records.
- Students initialing this disclosure understand that either a majority or all of this school's graduates are employed in this manner and understand what comprises this work style.

Student's Initials:	Date:		
Only initial after ye	ou have had sufficient t	ime to read and u	inderstand the information.

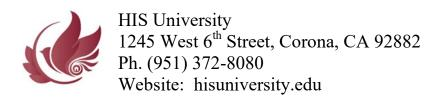


License Examination Passage Rates

(includes data for the two calendar years prior to reporting)

Calendar Year	Number of Graduates in Calendar Year	Number of Graduates Taking Exam	Number Who Passed First Available Exam	Number Who Failed First Available Exam	Passage Rate
2019	n/a	n/a	n/a	n/a	n/a
2020	n/a	n/a	n/a	n/a	n/a


2020	n/a		/a	n/a		n/a	n/a
Licensure e	xamination passag	ge data is not a	available fr	om the state	e agency ac	lministering	g the examination
We are una	ble to collect data	from # gradua	ates.				
Student's I	nitials:	Date:					
Initial only	nitials: after you have h	ad sufficient	time to re	ad and und	erstand th	e informat	tion.
<i>y</i>	,						
		Salary a	and Wage	Informatio	on		
	(includes d	lata for the t				enorting)	
	(includes e	iata 101 tile t	wo caren	dai years i		porting	
	Graduates	Graduates	\$20,001	\$35,001	\$40,001	\$45,001	No Salary
Calendar	Available for	Employed		-	_	-	Information
Year	Employment	in Field	\$25,000	\$40,000	\$45,000	\$50,001	Reported
2019	1	1 1 1 1 Clu	0	0	1	0	0
2020	1	1	0	0	0	1	0
		1	-		-	_	*
	rces used to substa		iisciosures	is available	firom the s	senooi. This	is available on
equest from	the Business Offi	ice.					
	•.• •	.		.			
tudent's Ir	nitials:	_ Date:		Ini	tial only at	ter you ha	ve had sufficient
me to read	l and understand	the informat	ion.				
		Cost of	Education	nal Prograi	<u>m</u>		
al charges	for the program	n for student	s comple	ting on tin	ne in 2019	9: \$21.60	0. Total charge
_	for students th		-	_	0 1	γ=1,00	0. 10.001 01101280
be migher	101 Students th	at do not co	inpicie oi	i tillie.			
al charges	for the program	n for student	s comple	ting on tin	ne in 2020	0: \$21,600	0. Total charge
be higher	for students th	at do not co	mplete or	ı time.			
8			1				
ent's Initia	als: Da	ate.					
al anly ofta	ols: Da or you have had s	uc. ufficient time	to road or	 nd underst	and the inf	formation	
ai only alte	i you have had s	umanant tille	w reau al	na unuti st	anu tiit iiii	oi manull.	




Federal Student Loan Debt

,	· ·	of to participate in federal student and programs. ution do not have federal student loans.
Student's Initials:		to read and understand the information.
information you may hav	ve relating to cor	or Private Postsecondary Education. Regardless of any impletion rates, placement rates, starting salaries, or t contains the information as calculated pursuant to
answered by the institution	on may be direct Suite 225, Sacra	ing this fact sheet that have not been satisfactorily sed to the Bureau for Private Postsecondary Education amento, CA 95834, www.bppe.ca.gov, toll-free fax (916) 263-1897.
Student Name – Print		
Student Signature		Date
Dr. Poo Un Oh COO		Data

- "Number of Students Who Began the Program" means the number of students who began a program who were scheduled to complete the program within 100% of the published program length within the reporting calendar year and excludes all students who cancelled during the cancellation period.
- "Students Available for Graduation" is the number of students who began the program minus the number of students who have died, been incarcerated, or been called to active military duty.
- "Number of On-time Graduates" is the number of students who completed the program within 100% of the published program length within the reporting calendar year.
- "On-time Completion Rate" is the number of on-time graduates divided by the number of students available for graduation.
- "150% Graduates" is the number of students who completed the program within 150% of the program length (includes on-time graduates).
- "150% Completion Rate" is the number of students who completed the program in the reported calendar year within 150% of the published program length, including on-time graduates, divided by the number of students available for graduation.
- "Graduates Available for Employment" means the number of graduates minus the number of graduates unavailable for employment.
- "Graduates Unavailable for Employment" means the graduates who, after graduation, die, become incarcerated, are called to active military duty, are international students that leave the United States or do not have a visa allowing employment in the United States, or are continuing their education in an accredited or bureau-approved postsecondary institution.
- "Graduates Employed in the Field" means graduates who beginning within six months after a student completes the applicable educational program are gainfully employed, whose employment has been reported, and for whom the institution has documented verification of employment. For occupations for which the state requires passing an examination, the six months period begins after the announcement of the examination results for the first examination available after a student completes an applicable educational program.
- "Placement Rate Employed in the Field" is calculated by dividing the number of graduates gainfully employed in the field by the number of graduates available for employment.
- "Number of Graduates Taking Exam" is the number of graduates who took the first available exam in the reported calendar year.
- "First Available Exam Date" is the date for the first available exam after a student completed a program.
- "Passage Rate" is calculated by dividing the number of graduates who passed the exam by the number of graduates who took the reported licensing exam.
- "Number Who Passed First Available Exam" is the number of graduates who took and passed the first available licensing exam after completing the program.



- "Salary" is as reported by graduate or graduate's employer.
- "No Salary Information Reported" is the number of graduates for whom, after making reasonable attempts, the school was not able to obtain salary information.



STUDENT'S RIGHT TO CANCEL

Students have the right to cancel the enrollment and obtain a refund. If written notice of cancellation is made prior to or on the first day of instruction, or the seventh day after enrollment, whichever is later, the institution shall refund all HIS charges, less the deposit or application fee not to exceed one hundred dollars (\$100). Cancellation shall occur when the student gives dated, written notice of cancellation at the address of HIS University shown on the cover of this enrollment agreement. The written notice of cancellation, if sent by mail, is effective when deposited in the mail, properly addressed with postage prepaid and need not take any particular form. The student should request and keep Proof of Delivery from the post office until their refund is received. Refunds are paid within 30 days from receipt of written notice. If the student has received federal student financial aid funds, the student is entitled to a refund of moneys not paid from federal student financial aid program funds.

SCHOOL PERFORMANCE FACT SHEET CALENDAR YEARS 2019 & 2020

Bachelor of Arts in Christian Counseling Program Length – 4 Years

On-Time Completion Rates (Graduation Rates)

(includes data for the two calendar years prior to reporting)

Calendar Year	Number of Students Who Began the Program	Students Available for Graduation	Number of On-Time Graduates	On-Time Completion Rate
2019	3	3	3	100%
2020	4	4	3	75%

Student's Initials:	Date:		_
Initial only after vo	ou have had sufficie	nt time to read and u	inderstand the information.

Job Placement Rates

(includes data for the two calendar years prior to reporting)

Calendar Year	Number of Students Who Began the Program	Number of Graduates	Graduates Available for Employment	Graduates Employed in the Field	Placement Rate % Employed in the Field
2019	3	3	2	2	75%
2020	4	4	4	1	25%

You may obtain from the institution a list of the employment positions determined to be in the field for which a student received education and training. This is available on request from the Business Office.

Gainfully Employed Categories

(includes data for the two calendar years prior to reporting)

Part-Time vs. Full-Time Employment

	Calendar Year	Graduate Employed in the Field 20-29 Hours Per Week	Graduates Employed in the Field at Least 30 Hours Per Week	Total Graduates Employed in the Field
	2019	0	2	2
ſ	2020	0	1	1

Single Position vs. Concurrent Aggregated Position

Calendar Year	Graduate Employed in the Field in a Single Position	Graduates Employed in the Field in Concurrent Aggregated Positions	Total Graduates Employed in the Field
2019	2	0	2
2020	0	1	1

Self-Employed/Freelance Positions

Calendar Year	Graduate Employed who are Self- Employed or Working Freelance	Total Graduates Employed in the Field
2019	0	2
2020	0	

Institutional Employment

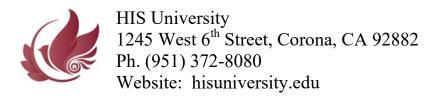
Calendar Year	Graduates Employed in the Field who are Employed by the Institution, an Employer Owned by the Institution, or an Employer who Shares Ownership with the Institution.	Total Graduates Employed in the Field
2019	0	2
2020	0	

Student's Initials:	Date:		_
Initial only after ve	ou have had suffic	ient time to read and u	nderstand the information.

This program may result in freelance or self-employment.

- The work available to graduates of this program is usually for freelance or self-employment.
- This type of work may not be consistent.
- The period of employment can range from one day to weeks to several months.
- Hours worked in a day or week may be more or less than the traditional 8 hour work day or 40 hour work week.
- You can expect to spend unpaid time expanding your networks, advertising, promoting your services, or honing your skills.
- Once graduates begin to work freelance or are self-employed, they will be asked to provide documentation that they are employed as such so that they may be counted as placed for our job placement records.
- Students initialing this disclosure understand that either a majority or all of this school's graduates are employed in this manner and understand what comprises this work style.

Student's Initials:	Date:		
Only initial after ye	ou have had sufficient t	ime to read and u	inderstand the information.




License Examination Passage Rates

(includes data for the two calendar years prior to reporting)

Calendar Year	Number of Graduates in Calendar Year	Number of Graduates Taking Exam	Number Who Passed First Available Exam	Number Who Failed First Available Exam	Passage Rate
2019	n/a	n/a	n/a	n/a	n/a
2020	n/a	n/a	n/a	n/a	n/a

Licensure examination passage data is not available from the state agency administering the examination. We are unable to collect data from # graduates.


	We are unable to collect data from # graduates.							
	Student's I	nitials: after you have h	_ Date: ad sufficient	time to rea	 d and und	erstand th	e informat	ion.
	Salary and Wage Information (includes data for the two calendar years prior to reporting)							
	Calendar Year	Graduates Available for Employment	Graduates Employed in Field	\$20,001 - \$25,000	\$35,001 - \$40,000	\$40,001 - \$45,000	\$45,001 - \$50,001	No Salary Information Reported
	2019	3	2	Ó	ĺ	1	Ó	0
	2020	4	1	0	1	0	0	0
	Student's In time to read	nitials: l and understand	the informat	ion.	Init	v	ter you ha	ve had sufficient
	Total charges for the program for students completing on time in 2019: \$24,000. Total charges may be higher for students that do not complete on time.							
	Total charges for the program for students completing on time in 2020: \$24,000. Total charges may be higher for students that do not complete on time.							
Stu Ini	Student's Initials: Date: nitial only after you have had sufficient time to read and understand the information.							




Federal Student Loan Debt

, .	, ,	stitution do not have federal student loans.
Student's Initials:		
initiai oniy after you na	ve nad sufficient t	ime to read and understand the information.
information you may	have relating to	of for Private Postsecondary Education. Regardless of any completion rates, placement rates, starting salaries, or neet contains the information as calculated pursuant to
answered by the instit at 1747 N. Market Bl	tution may be dir vd, Suite 225, Sa	arding this fact sheet that have not been satisfactorily rected to the Bureau for Private Postsecondary Education cramento, CA 95834, www.bppe.ca.gov, toll-free by fax (916) 263-1897.
Student Name – Print	:	
Student Signature		Date
Dr. Boo Un Oh. COO		Date

- "Number of Students Who Began the Program" means the number of students who began a program who were scheduled to complete the program within 100% of the published program length within the reporting calendar year and excludes all students who cancelled during the cancellation period.
- "Students Available for Graduation" is the number of students who began the program minus the number of students who have died, been incarcerated, or been called to active military duty.
- "Number of On-time Graduates" is the number of students who completed the program within 100% of the published program length within the reporting calendar year.
- "On-time Completion Rate" is the number of on-time graduates divided by the number of students available for graduation.
- "150% Graduates" is the number of students who completed the program within 150% of the program length (includes on-time graduates).
- "150% Completion Rate" is the number of students who completed the program in the reported calendar year within 150% of the published program length, including on-time graduates, divided by the number of students available for graduation.
- "Graduates Available for Employment" means the number of graduates minus the number of graduates unavailable for employment.
- "Graduates Unavailable for Employment" means the graduates who, after graduation, die, become incarcerated, are called to active military duty, are international students that leave the United States or do not have a visa allowing employment in the United States, or are continuing their education in an accredited or bureau-approved postsecondary institution.
- "Graduates Employed in the Field" means graduates who beginning within six months after a student completes the applicable educational program are gainfully employed, whose employment has been reported, and for whom the institution has documented verification of employment. For occupations for which the state requires passing an examination, the six months period begins after the announcement of the examination results for the first examination available after a student completes an applicable educational program.
- "Placement Rate Employed in the Field" is calculated by dividing the number of graduates gainfully employed in the field by the number of graduates available for employment.
- "Number of Graduates Taking Exam" is the number of graduates who took the first available exam in the reported calendar year.
- "First Available Exam Date" is the date for the first available exam after a student completed a program.
- "Passage Rate" is calculated by dividing the number of graduates who passed the exam by the number of graduates who took the reported licensing exam.
- "Number Who Passed First Available Exam" is the number of graduates who took and passed the first available licensing exam after completing the program.



- "Salary" is as reported by graduate or graduate's employer.
- "No Salary Information Reported" is the number of graduates for whom, after making reasonable attempts, the school was not able to obtain salary information.



STUDENT'S RIGHT TO CANCEL

Students have the right to cancel the enrollment and obtain a refund. If written notice of cancellation is made prior to or on the first day of instruction, or the seventh day after enrollment, whichever is later, the institution shall refund all HIS charges, less the deposit or application fee not to exceed one hundred dollars (\$100). Cancellation shall occur when the student gives dated, written notice of cancellation at the address of HIS University shown on the cover of this enrollment agreement. The written notice of cancellation, if sent by mail, is effective when deposited in the mail, properly addressed with postage prepaid and need not take any particular form. The student should request and keep Proof of Delivery from the post office until their refund is received. Refunds are paid within 30 days from receipt of written notice. If the student has received federal student financial aid funds, the student is entitled to a refund of moneys not paid from federal student financial aid program funds.

SCHOOL PERFORMANCE FACT SHEET CALENDAR YEARS 2019 & 2020

Associates of Arts in Counseling Program Length – 2 Years

On-Time Completion Rates (Graduation Rates)

(includes data for the two calendar years prior to reporting)

Calendar Year	Number of Students Who Began the Program	Students Available for Graduation	Number of On-Time Graduates	On-Time Completion Rate
2019	3	3	3	100%
2020	1	1	1	100%

Student's Initials:	Date:		_	
Initial only after vo	ou have had sufficient t	ime to read and v	ınderstand t	he information.

Job Placement Rates

(includes data for the two calendar years prior to reporting)

Calendar Year	Number of Students Who Began the Program	Number of Graduates	Graduates Available for Employment	Graduates Employed in the Field	Placement Rate % Employed in the Field
2019	3	3	0	0	0
2020	1	1	1	0	0

You may obtain from the institution a list of the employment positions determined to be in the field for which a student received education and training. This is available on request from the Business Office.

Gainfully Employed Categories

(includes data for the two calendar years prior to reporting)

Part-Time vs. Full-Time Employment

Calendar Year	Graduate Employed in the Field 20-29 Hours Per Week	Graduates Employed in the Field at Least 30 Hours Per Week	Total Graduates Employed in the Field
2019	0	0	0
2020	0	0	0

Single Position vs. Concurrent Aggregated Position

Calendar Year	Graduate Employed in the Field in a Single Position	Graduates Employed in the Field in Concurrent Aggregated Positions	Total Graduates Employed in the Field
2019	0	0	0
2020	0	0	0

Self-Employed/Freelance Positions

Calendar Year	Graduate Employed who are Self- Employed or Working Freelance	Total Graduates Employed in the Field
2019	0	0
2020	0	0

Institutional Employment

Calendar Year	Graduates Employed in the Field who are Employed by the Institution, an Employer Owned by the Institution, or an Employer who Shares Ownership with the Institution.	Total Graduates Employed in the Field
2019	0	0
2020	0	0

Student's Initials:	Date:		_	
Initial only after yo	ou have had sufficie	nt time to read and u	understand	the information.

This program may result in freelance or self-employment.

- The work available to graduates of this program is usually for freelance or self-employment.
- This type of work may not be consistent.
- The period of employment can range from one day to weeks to several months.
- Hours worked in a day or week may be more or less than the traditional 8 hour work day or 40 hour work week.
- You can expect to spend unpaid time expanding your networks, advertising, promoting your services, or honing your skills.
- Once graduates begin to work freelance or are self-employed, they will be asked to provide documentation that they are employed as such so that they may be counted as placed for our job placement records.
- Students initialing this disclosure understand that either a majority or all of this school's graduates are employed in this manner and understand what comprises this work style.

Student's	Initials:	Date:	

Only initial after you have had sufficient time to read and understand the information.

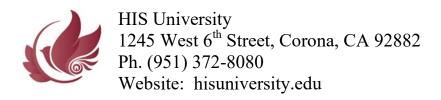
License Examination Passage Rates

(includes data for the two calendar years prior to reporting)

Calendar Year	Number of Graduates in Calendar Year	Number of Graduates Taking Exam	Number Who Passed First Available Exam	Number Who Failed First Available Exam	Passage Rate
2019	n/a	n/a	n/a	n/a	n/a
2020	n/a	n/a	n/a	n/a	n/a

Licensure examination passage data is not available from the state agency administering the examination. We are unable to collect data from # graduates.

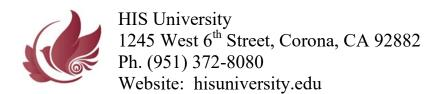
		Salary a	nd Wage	Informa	tion_		
(includes data for the two calendar years prior to reporting)							
Calendar Year	Graduates Available for Employment	Graduates Employed in Field	\$20,001 - \$25,000	\$35,001 - \$40,000	\$40,001 - \$45,000	\$45,001 - \$50,001	No Salary Information Reported
2019	0	0	0	0	0	0	0
2020	1 rces used to substa	0	0	0	0	0	0
time to reac	l and understand			nal Progr	<u>am</u>		
_	for the program r for students th		-	_	ne in 2019	9: \$24,000	0. Total charges
otal charges for the program for students completing on time in 2020: \$24,000. Total charges hay be higher for students that do not complete on time.							



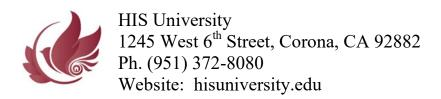
Federal Student Loan Debt

•	es not to participate in federal student aid programs. Institution do not have federal student loans.
Student's Initials: Date: Initial only after you have had suff	icient time to read and understand the information.
information you may have relating to	nu for Private Postsecondary Education. Regardless of any completion rates, placement rates, starting salaries, or sheet contains the information as calculated pursuant to
answered by the institution may be di	garding this fact sheet that have not been satisfactorily irected to the Bureau for Private Postsecondary Education acramento, CA 95834, www.bppe.ca.gov, toll-free by fax (916) 263-1897.
Student Name – Print	-
Student Signature	Date
Dr. Boo Un Oh. COO	- Date

- "Number of Students Who Began the Program" means the number of students who began a program who were scheduled to complete the program within 100% of the published program length within the reporting calendar year and excludes all students who cancelled during the cancellation period.
- "Students Available for Graduation" is the number of students who began the program minus the number of students who have died, been incarcerated, or been called to active military duty.
- "Number of On-time Graduates" is the number of students who completed the program within 100% of the published program length within the reporting calendar year.
- "On-time Completion Rate" is the number of on-time graduates divided by the number of students available for graduation.
- "150% Graduates" is the number of students who completed the program within 150% of the program length (includes on-time graduates).
- "150% Completion Rate" is the number of students who completed the program in the reported calendar year within 150% of the published program length, including on-time graduates, divided by the number of students available for graduation.
- "Graduates Available for Employment" means the number of graduates minus the number of graduates unavailable for employment.
- "Graduates Unavailable for Employment" means the graduates who, after graduation, die, become incarcerated, are called to active military duty, are international students that leave the United States or do not have a visa allowing employment in the United States, or are continuing their education in an accredited or bureau-approved postsecondary institution.
- "Graduates Employed in the Field" means graduates who beginning within six months after a student completes the applicable educational program are gainfully employed, whose employment has been reported, and for whom the institution has documented verification of employment. For occupations for which the state requires passing an examination, the six months period begins after the announcement of the examination results for the first examination available after a student completes an applicable educational program.
- "Placement Rate Employed in the Field" is calculated by dividing the number of graduates gainfully employed in the field by the number of graduates available for employment.
- "Number of Graduates Taking Exam" is the number of graduates who took the first available exam in the reported calendar year.
- "First Available Exam Date" is the date for the first available exam after a student completed a program.
- "Passage Rate" is calculated by dividing the number of graduates who passed the exam by the number of graduates who took the reported licensing exam.
- "Number Who Passed First Available Exam" is the number of graduates who took and passed the first available licensing exam after completing the program.



- "Salary" is as reported by graduate or graduate's employer.
- "No Salary Information Reported" is the number of graduates for whom, after making reasonable attempts, the school was not able to obtain salary information.



STUDENT'S RIGHT TO CANCEL

Students have the right to cancel the enrollment and obtain a refund. If written notice of cancellation is made prior to or on the first day of instruction, or the seventh day after enrollment, whichever is later, the institution shall refund all HIS charges, less the deposit or application fee not to exceed one hundred dollars (\$100). Cancellation shall occur when the student gives dated, written notice of cancellation at the address of HIS University shown on the cover of this enrollment agreement. The written notice of cancellation, if sent by mail, is effective when deposited in the mail, properly addressed with postage prepaid and need not take any particular form. The student should request and keep Proof of Delivery from the post office until their refund is received. Refunds are paid within 30 days from receipt of written notice. If the student has received federal student financial aid funds, the student is entitled to a refund of moneys not paid from federal student financial aid program funds.

SCHOOL PERFORMANCE FACT SHEET CALENDAR YEARS 2019 & 2020

Diploma in Peer Christian Counseling Program Length – 1 Year

On-Time Completion Rates (Graduation Rates)

(includes data for the two calendar years prior to reporting)

Calendar Year	Number of Students Who Began the Program	Students Available for Graduation	Number of On-Time Graduates	On-Time Completion Rate
2019	0	0	0	0
2020	0	0	0	0

Student's Initials:	Date:		_	
Initial only after yo	ou have had sufficient ti	ime to read and u	inderstand the	information.

Job Placement Rates

(includes data for the two calendar years prior to reporting)

Calendar Year	Number of Students Who Began the Program	Number of Graduates	Graduates Available for Employment	Graduates Employed in the Field	Placement Rate % Employed in the Field
2019	0	0	0	0	0
2020	0	0	0	0	0

You may obtain from the institution a list of the employment positions determined to be in the field for which a student received education and training. This is available on request from the Business Office.

Gainfully Employed Categories

(includes data for the two calendar years prior to reporting)

Part-Time vs. Full-Time Employment

Calendar Year	Graduate Employed in the Field 20-29 Hours Per Week	Graduates Employed in the Field at Least 30 Hours Per Week	Total Graduates Employed in the Field
2019	0	0	0
2020	0	0	0

Single Position vs. Concurrent Aggregated Position

Calendar Year	Graduate Employed in the Field in a Single Position	Graduates Employed in the Field in Concurrent Aggregated Positions	Total Graduates Employed in the Field
2019	0	0	0
2020	0	0	0

Self-Employed/Freelance Positions

Calendar Year	Graduate Employed who are Self-Employed or Working Freelance	Total Graduates Employed in the Field
2019	0	0
2020	0	0

Institutional Employment

Calendar Year	Graduates Employed in the Field who are Employed by the Institution, an Employer Owned by the Institution, or an Employer who Shares Ownership with the Institution.	Total Graduates Employed in the Field
2019	0	0
2020	0	0

Student's Initials:	Date:		_	
Initial only after vo	ou have had sufficient ti	ne to read and t	inderstand	the information.

This program may result in freelance or self-employment.

- The work available to graduates of this program is usually for freelance or self-employment.
- This type of work may not be consistent.
- The period of employment can range from one day to weeks to several months.
- Hours worked in a day or week may be more or less than the traditional 8 hour work day or 40 hour work week.
- You can expect to spend unpaid time expanding your networks, advertising, promoting your services, or honing your skills.
- Once graduates begin to work freelance or are self-employed, they will be asked to provide documentation that they are employed as such so that they may be counted as placed for our job placement records.
- Students initialing this disclosure understand that either a majority or all of this school's graduates are employed in this manner and understand what comprises this work style.

Student's Initials:	Date:	
Only initial after ye	ou have had suf	icient time to read and understand the information.

License Examination Passage Rates

(includes data for the two calendar years prior to reporting)

Calendar Year	Number of Graduates in Calendar Year	Number of Graduates Taking Exam	Number Who Passed First Available Exam	Number Who Failed First Available Exam	Passage Rate
2019	n/a	n/a	n/a	n/a	n/a
2020	n/a	n/a	n/a	n/a	n/a

	2020	n/a	n	/a	n/a		n/a	n/a
Licensure examination passage data is not available from the state agency administering the examination.								
	We are unable to collect data from # graduates.							
	Student's Initials: Date:							
In	Initial only after you have had sufficient time to read and understand the information.							
			Salary a	nd Wage	Informa	<u>tion</u>		
		(includes d	lata for the to				eporting)	
		(111010101010		., 5 5001511	J comp	P-101 00 1	P = 1 11118)	
	Calendar	Graduates	Graduates	\$20,001	\$35,001	\$40,001	\$45,001	No Salary
	Year	Available for	Employed	-	-	-	-	Information
		Employment	in Field	\$25,000	\$40,000	\$45,000	\$50,001	Reported
	2019	0	0	0	0	0	0	0
	2020	0	0	0	0	0	0	0
•	A list of sou	rces used to subs	tantiate salary	disclosure	s is availabl	le from the	school. Th	is is available on
		the Business Of						
	1							
St	Student's Initials: Date:							
In	itial only aft	ter you have had	sufficient tim	ne to read	and under	stand the i	informatio	n.
		•						
Cost of Educational Program								
Cost of Educational Frogram								
T (1 1								
Total charges for the program for students completing on time in 2019: \$9,600. Total charges								
may be higher for students that do not complete on time.								
Total charges for the program for students completing on time in 2020: \$9,600. Total charges								
may	be higher	for students th	at do not coi	mplete or	time.			_

Student's Initials: _____ Date: ____ Initial only after you have had sufficient time to read and understand the information.



Federal Student Loan Debt

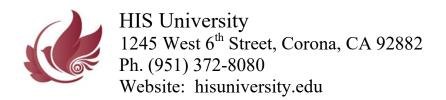
•	es not to participate in federal student and programs. stitution do not have federal student loans.
Student's Initials: Date: Initial only after you have had sufficien	at time to read and understand the information.
information you may have relating to	tu for Private Postsecondary Education. Regardless of any completion rates, placement rates, starting salaries, or sheet contains the information as calculated pursuant to
answered by the institution may be di	garding this fact sheet that have not been satisfactorily frected to the Bureau for Private Postsecondary Education acramento, CA 95834, www.bppe.ca.gov, toll-free by fax (916) 263-1897.
Student Name – Print	-
Student Signature	Date
Dr. Boo Un Oh, COO	Date



- "Number of Students Who Began the Program" means the number of students who began a program who were scheduled to complete the program within 100% of the published program length within the reporting calendar year and excludes all students who cancelled during the cancellation period.
- "Students Available for Graduation" is the number of students who began the program minus the number of students who have died, been incarcerated, or been called to active military duty.
- "Number of On-time Graduates" is the number of students who completed the program within 100% of the published program length within the reporting calendar year.
- "On-time Completion Rate" is the number of on-time graduates divided by the number of students available for graduation.
- "150% Graduates" is the number of students who completed the program within 150% of the program length (includes on-time graduates).
- "150% Completion Rate" is the number of students who completed the program in the reported calendar year within 150% of the published program length, including on-time graduates, divided by the number of students available for graduation.
- "Graduates Available for Employment" means the number of graduates minus the number of graduates unavailable for employment.
- "Graduates Unavailable for Employment" means the graduates who, after graduation, die, become incarcerated, are called to active military duty, are international students that leave the United States or do not have a visa allowing employment in the United States, or are continuing their education in an accredited or bureau-approved postsecondary institution.
- "Graduates Employed in the Field" means graduates who beginning within six months after a student completes the applicable educational program are gainfully employed, whose employment has been reported, and for whom the institution has documented verification of employment. For occupations for which the state requires passing an examination, the six months period begins after the announcement of the examination results for the first examination available after a student completes an applicable educational program.
- "Placement Rate Employed in the Field" is calculated by dividing the number of graduates gainfully employed in the field by the number of graduates available for employment.
- "Number of Graduates Taking Exam" is the number of graduates who took the first available exam in the reported calendar year.
- "First Available Exam Date" is the date for the first available exam after a student completed a program.
- "Passage Rate" is calculated by dividing the number of graduates who passed the exam by the number of graduates who took the reported licensing exam.
- "Number Who Passed First Available Exam" is the number of graduates who took and passed the first available licensing exam after completing the program.



- "Salary" is as reported by graduate or graduate's employer.
- "No Salary Information Reported" is the number of graduates for whom, after making reasonable attempts, the school was not able to obtain salary information.



STUDENT'S RIGHT TO CANCEL

Students have the right to cancel the enrollment and obtain a refund. If written notice of cancellation is made prior to or on the first day of instruction, or the seventh day after enrollment, whichever is later, the institution shall refund all HIS charges, less the deposit or application fee not to exceed one hundred dollars (\$100). Cancellation shall occur when the student gives dated, written notice of cancellation at the address of HIS University shown on the cover of this enrollment agreement. The written notice of cancellation, if sent by mail, is effective when deposited in the mail, properly addressed with postage prepaid and need not take any particular form. The student should request and keep Proof of Delivery from the post office until their refund is received. Refunds are paid within 30 days from receipt of written notice. If the student has received federal student financial aid funds, the student is entitled to a refund of moneys not paid from federal student financial aid program funds.