

706 E. 1st Street Los Angeles, CA 90012 · (213) 253 9999 www.kcbeautyacademy.com

SCHOOL PERFORMANCE FACT SHEET CALENDAR YEARS 2019 & 2020

Esthetician - 600 Clock Hours

On-Time Completion Rates (Graduation Rates)

Includes data for the calendar years prior to reporting.

Calendar Year	Number of Students Who Began the Program	Students Available for Graduation	Number of On- Time Graduates	On-Time Completion Rate
2019	37	37	26	70%
2020	27	27	16	59%

Student's Initials:	Date:	<u> </u>
Initial only after vo	ou have had sufficient time to re	ead and understand information.

Students Completing within 150% of the Published Program Length

Calendar Year	Number of Students Who Began the Program	Students Available for Graduation	Number of On- Time Graduates	On-Time Completion Rate
2019	37	37	33	89%
2020	27	27	23	85%

Student's i	nitiais:		Date:						
Initial only	after y	ou have had	d suffici	ient time to	o read	and u	nderstand	l inforn	nation.

Published: December 1, 2021

Page 1 of 7





Job Placement Rates (includes data for the two calendar years prior to reporting)

Calendar Year	Number of Students Who Began Program	Number of Graduates	Graduates Available for Employment	Graduates Employed in the Field	Placement Rate % Employed in the Field
2019	37	34	33	21	64%
2020	27	23	23	15	65%

You may obtain from the institution a list of the employment positions determined to be in the field for which a student received education and training. Please refer to page 21 of the School Catalog to find a list of employment positions.

Gainfully Employed Categories (includes data for the two calendar years prior to reporting)

Part-Time vs. Full-Time Employment

Calendar Year	Graduates Employed in the Field 20-29 Hours Per Week	Graduates Employed in the Field at Least 30 Hours Per Week	Total Graduates Employed in the Field
2019	5	8	21
2020	0	7	15

Single Position vs. Concurrent Aggregated Position

Calendar Year	Graduates Employed in the Field in a Single Position	Graduates Employed in the Field in Concurrent Aggregated Positions	Total Graduates Employed in the Field
2019	16	0	21
2020	7	0	15

Published: December 1, 2021

Page 2 of 7





Self Employed / Freelance Positions

Calendar	Graduates Employed who are Self-Employed or	Total Graduates Employed in the
Year	Working Freelance	Field
2019	5	21
2020	5	15

Institutional Employment

Calendar	Graduates Employed in the Field who are Employed by the Institution,	Total Graduates
Year	an Employer Owned by the Institution, or an Employer who Shared	Employed in the
	Ownership with the Institution.	Field
2019	2	21
2020	0	15

Student's Initials	: Date:	
Initial only after	vou have had sufficier	t time to read and understand information.

This program may result in freelance or self-employment.

- The work available to graduates of this program is usually for freelance or self-employment.
- This type of work may not be consistent.
- The period of employment can range from one day to weeks to several months.
- Hours worked in a day or week may be more or less than the traditional 8-hour work day or 40-hour work week.
- You can expect to spend unpaid time expanding your networks, advertising, promoting your services, or honing your skills.
- Once graduates begin to work freelance or are self-employed, they will be asked to provide documentation that they are employed as such so that they may be counted as placed for our job placement records.
- Students initialing this disclosure understand that either a majority or all of this school's graduates are employed in this manner and understand what comprises this work style.

Student's Initials:	Date:	<u></u>
Initial only after vo	u have had sufficient time to	read and understand information

Published: December 1, 2021

Page 3 of 7



2020

23

706 E. 1st Street Los Angeles, CA 90012 · (213) 253 9999 www.kcbeautyacademy.com

<u>License Examination Passage Rates (includes data for the two calendar years prior to reporting)</u>

Calendar Year	Number of Graduates in Calendar Year	Number of Graduates Taking Exam	Number Who Passed First Available Exam	Number Who Failed First Available Exam	Passage Rate
2019	34	33	30	3	91%
2020	23	18	13	2	72%

Licensure examination passage data is not available from the state agency administering the examination. We are unable to collect data from 0 graduates.

Student's Initials: Date: Initial only after you have had sufficient time to read and understand information.							
Salary and Wage Information (includes data for the two calendar years prior to reporting) Annual salary and wages reported for graduates employed in the field.							
Calendar Year Bright Graduates Available for Employment the Field Special Calendar Calendar Special Calendar Calend							
2019	33	21	4	1	0	1	15

Students are entitled to a list of the objective sources of information used to substantiate the salary disclosures. To obtain this list, please ask an institutional representative. You may contact our School Manager at rino@kcbeautyacademy.com.

0

Student's Initial	s: Date:	
Initial only after	you have had suffic	ent time to read and understand information.

Cost of Educational Program

Total charges for the program for students completing on-time in 2019: \$6,385.00. Total charges may be higher for students that do not complete on time.

Total charges for the program for students completing on-time in 2020: \$8,460.00 Total charges may be higher for students that do not complete on time.

Student's Initials: _	Date:	
Initial only after yo	u have had sufficient time	to read and understand information.

Published: December 1, 2021

Page 4 of 7

14



School Official

KC Beauty Academy

706 E. 1st Street Los Angeles, CA 90012 · (213) 253 9999 www.kcbeautyacademy.com

Federal Student Loan Debt

Calendar Year(s)	Most recent three year cohort default rate, as reported by the United State Department of Education.1	The percentage of enrolled students in 2019/20 receiving federal student loans to pay for this program.	The percentage of graduates in 2019/20 who took out federal student loans to pay for this program.	The average amount of federal student loan debt of 2019/20 graduates who took out federal student loans at this institution.
2019	N/A	2%	0%	\$0.00
2020	N/A	44%	33%	\$5,142.50
(CDR). It shot their federal reported by Student's In Initial only a This Fact Shot you may have this fact sheet should be a second or should be a secon	¹ The percentage of students who defaulted on their federal student loans is called the Cohort Default Rate (CDR). It shows the percentage of this school's students who were more than 270 days (9 months) behind or their federal student loans within three years of when the first payment is due. This is the most recent CDR reported by the U.S. Department of Education. Student's Initials: Date: Initial only after you have had sufficient time to read and understand information. This Fact Sheet is filed with the Bureau for Private Postsecondary Education. Regardless of any information you may have relating to completion rates, placement rates, starting salaries, or license exam passage rates, this fact sheet contains the information as calculated pursuant to state law. Any questions a student may have regarding this fact sheet that have not been satisfactorily answered by th institution may be directed to the Bureau for Private Postsecondary Education at 1747 N. Market Blvd, Suite 225, Sacramento, CA 95834, www.bppe.ca.gov, toll-free telephone number (888) 370-7589 or by fax (916) 263-1897.			
Student Nan	ne – Print			
Student Sign	nature		Date	

Date

Published: December 1, 2021

Page 5 of 7



706 E. 1st Street Los Angeles, CA 90012 · (213) 253 9999 www.kcbeautyacademy.com

Definitions

- "Number of Students Who Began the Program" means the number of students who began a program who were scheduled to complete the program within 100% of the published program length within the reporting calendar year and excludes all students who cancelled during the cancellation period.
- "Students Available for Graduation" is the number of students who began the program minus the number of students who have died, been incarcerated, or been called to active military duty.
- "Number of On-time Graduates" is the number of students who completed the program within 100% of the published program length within the reporting calendar year.
- "On-time Completion Rate" is the number of on-time graduates divided by the number of students available for graduation.
- "150% Graduates" is the number of students who completed the program within 150% of the program length (includes on-time graduates).
- "150% Completion Rate" is the number of students who completed the program in the reported calendar year within 150% of the published program length, including on-time graduates, divided by the number of students available for graduation.
- "Graduates Available for Employment" means the number of graduates minus the number of graduates unavailable for employment.
- "Graduates Unavailable for Employment" means the graduates who, after graduation, die, become incarcerated, are called to active military duty, are international students that leave the United States or do not have a visa allowing employment in the United States, or are continuing their education in an accredited or bureau-approved postsecondary institution.
- "Graduates Employed in the Field" means graduates who beginning within six months after a student
 completes the applicable educational program are gainfully employed, whose employment has been
 reported, and for whom the institution has documented verification of employment. For occupations for
 which the state requires passing an examination, the six months' period begins after the announcement of
 the examination results for the first examination available after a student completes an applicable
 educational program.
- "Placement Rate Employed in the Field" is calculated by dividing the number of graduates gainfully employed in the field by the number of graduates available for employment.
- "Number of Graduates Taking Exam" is the number of graduates who took the first available exam in the reported calendar year.
- "First Available Exam Date" is the date for the first available exam after a student completed a program.
- "Passage Rate" is calculated by dividing the number of graduates who passed the exam by the number of graduates who took the reported licensing exam.
- "Number Who Passed First Available Exam" is the number of graduates who took and passed the first available licensing exam after completing the program.
- "Salary" is as reported by graduate or graduate's employer.
- "No Salary Information Reported" is the number of graduates for whom, after making reasonable attempts, the school was not able to obtain salary information.

Published: December 1, 2021

Page 6 of 7





STUDENT'S RIGHT TO CANCEL

The student has the right to cancel the enrollment agreement and obtain a refund of charges paid through attendance at the first class session (first day of classes), or the seventh calendar day after enrollment (seven calendar days from the date when enrollment agreement was signed), whichever is later. However, the registration fee of \$100.00 is non-refundable. The notice of cancellation shall be in writing and submitted directly to the School Director, a withdrawal may be initiated by the student's written notice or by the institution due to student's academics or conduct, including but not necessarily limited to student's lack of attendance.

Published: December 1, 2021

Page 7 of 7



706 E. 1st Street Los Angeles, CA 90012 · (213) 253 9999 www.kcbeautyacademy.com

SCHOOL PERFORMANCE FACT SHEET CALENDAR YEARS 2019 & 2020

Barber to Cosmetology Crossover - 300 Clock Hours

On-Time Completion Rates (Graduation Rates)

Includes data for the calendar years prior to reporting.

Calendar Year	Number of Students Who Began the Program	Students Available for Graduation	Number of On- Time Graduates	On-Time Completion Rate
2019	1	1	1	100%
2020	0	0	0	0%

Student's Initials: _	Date:	
Initial only after you	ı have had sufficient time	to read and understand information.

Students Completing within 150% of the Published Program Length

Calendar Year	Number of Students Who Began the Program	Students Available for Graduation	Number of On- Time Graduates	On-Time Completion Rate
2019	1	1	1	100%
2020	0	0	0	0%

Student's i	nitiais:		Date:						
Initial only	after y	ou have had	d suffici	ient time to	o read	and u	nderstand	l inforn	nation.

Published: December 1, 2021

Page 1 of 7





Job Placement Rates (includes data for the two calendar years prior to reporting)

Calendar Year	Number of Students Who Began Program	Number of Graduates	Graduates Available for Employment	Graduates Employed in the Field	Placement Rate % Employed in the Field
2019	1	1	1	1	100%
2020	0	0	0	0	0%

You may obtain from the institution a list of the employment positions determined to be in the field for which a student received education and training. Please refer to page 21 of the School Catalog to find a list of employment positions.

Gainfully Employed Categories (includes data for the two calendar years prior to reporting)

Part-Time vs. Full-Time Employment

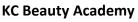
Calendar Year	Graduates Employed in the Field 20-29 Hours Per Week	Graduates Employed in the Field at Least 30 Hours Per Week	Total Graduates Employed in the Field
2019	0	1	1
2020	0	0	0

Single Position vs. Concurrent Aggregated Position

Calendar Year	Graduates Employed in the Field in a Single Position	Graduates Employed in the Field in Concurrent Aggregated Positions	Total Graduates Employed in the Field
2019	1	0	1
2020	0	0	0

Published: December 1, 2021

Page 2 of 7





Self Employed / Freelance Positions

Calendar	Graduates Employed who are Self-Employed or	Total Graduates Employed in the
Year	Working Freelance	Field
2019	0	1
2020	0	0

Institutional Employment

Calendar	Graduates Employed in the Field who are Employed by the Institution,	Total Graduates
Year	an Employer Owned by the Institution, or an Employer who Shared	Employed in the
	Ownership with the Institution.	Field
2019	0	1
2020	0	0

Student's Initials	: Date:		
Initial only after v	ou have had sufficie	nt time to read and understand informatio	n.

This program may result in freelance or self-employment.

- The work available to graduates of this program is usually for freelance or self-employment.
- This type of work may not be consistent.
- The period of employment can range from one day to weeks to several months.
- Hours worked in a day or week may be more or less than the traditional 8-hour work day or 40-hour work week.
- You can expect to spend unpaid time expanding your networks, advertising, promoting your services, or honing your skills.
- Once graduates begin to work freelance or are self-employed, they will be asked to provide documentation that they are employed as such so that they may be counted as placed for our job placement records.
- Students initialing this disclosure understand that either a majority or all of this school's graduates are employed in this manner and understand what comprises this work style.

Student's Initials:	Date:	
Initial only after yo	ou have had sufficient tim	ne to read and understand information.

Published: December 1, 2021

Page 3 of 7



706 E. 1st Street Los Angeles, CA 90012 · (213) 253 9999 www.kcbeautyacademy.com

License Examination Passage Rates (includes data for the two calendar years prior to reporting)

Calendar Year	Number of Graduates in Calendar Year	Number of Graduates Taking Exam	Number Who Passed First Available Exam	Number Who Failed First Available Exam	Passage Rate
2019	1	1	1	0	100%
2020	0	0	0	0	0%

Licensure examination passage data is not available from the state agency administering the examination. We are unable to collect data from 0 graduates.							
Student's Initials: Date:							
Initial only a	ifter you have had	sufficient time	to read and	understand	d informatio	n.	
	Salary and Wage Information (includes data for the two calendar years prior to reporting) Annual salary and wages reported for graduates employed in the field.						
Calendar	Graduates	Graduates	\$20,000 -	\$35,001 -	\$40,001 -	\$45,001 -	No Salary
Year	Available for	Employed in	\$25,000	\$40,000	\$45,000	\$50,000	Information
i cai	Employment	the Field	723,000	, то,ооо	Ş -1 3,000	750,000	Reported
2019	1	1	0	0	0	0	1
2020	0	0	0	0	0	0	0
Students are	entitled to a list o	f the objective s	ources of in	formation u	sed to subst	tantiate the	salary
disclosures.	To obtain this list,	please ask an in:	stitutional re	epresentativ	e. You may	contact our	School Manager
at rino@kcb	eautyacademy.con	n.					
Student's Initials: Date:							
nitial only after you have had sufficient time to read and understand information.							
	Cost of Educational Program						

Total charges for the program for students completing on-time in 2019: \$2,325.00. Total charges may be higher for students that do not complete on time.

Total charges for the program for students completing on-time in 2020: \$4,225.00.

Total charges may be higher for students that do not complete on time.

Student's Initials: _____ Date: ____ Initial only after you have had sufficient time to read and understand information.

Published: December 1, 2021

Page 4 of 7



706 E. 1st Street Los Angeles, CA 90012 · (213) 253 9999 www.kcbeautyacademy.com

Federal Student Loan Debt

KC Beauty Academy is eligible, but chooses not to participate in federal student aid programs. Therefore,

students who attend this i	nstitution do not have fed	deral student loans.	
Student's Initials:	Date:	_	
Initial only after you have	had sufficient time to re	ead and understand information.	
	completion rates, placeme	Postsecondary Education. Regardless of any info ent rates, starting salaries, or license exam pass ed pursuant to state law.	
institution may be directed	d to the Bureau for Privat	ct sheet that have not been satisfactorily answere Postsecondary Education at 1747 N. Market Elefree telephone number (888) 370-7589 or by f	Blvd, Suite
Student Name – Print			
Student Signature		Date	
School Official		 Date	

Published: December 1, 2021

Page 5 of 7



706 E. 1st Street Los Angeles, CA 90012 · (213) 253 9999 www.kcbeautyacademy.com

Definitions

- "Number of Students Who Began the Program" means the number of students who began a program who were scheduled to complete the program within 100% of the published program length within the reporting calendar year and excludes all students who cancelled during the cancellation period.
- "Students Available for Graduation" is the number of students who began the program minus the number of students who have died, been incarcerated, or been called to active military duty.
- "Number of On-time Graduates" is the number of students who completed the program within 100% of the published program length within the reporting calendar year.
- "On-time Completion Rate" is the number of on-time graduates divided by the number of students available for graduation.
- "150% Graduates" is the number of students who completed the program within 150% of the program length (includes on-time graduates).
- "150% Completion Rate" is the number of students who completed the program in the reported calendar year within 150% of the published program length, including on-time graduates, divided by the number of students available for graduation.
- "Graduates Available for Employment" means the number of graduates minus the number of graduates unavailable for employment.
- "Graduates Unavailable for Employment" means the graduates who, after graduation, die, become incarcerated, are called to active military duty, are international students that leave the United States or do not have a visa allowing employment in the United States, or are continuing their education in an accredited or bureau-approved postsecondary institution.
- "Graduates Employed in the Field" means graduates who beginning within six months after a student
 completes the applicable educational program are gainfully employed, whose employment has been
 reported, and for whom the institution has documented verification of employment. For occupations for
 which the state requires passing an examination, the six months' period begins after the announcement of
 the examination results for the first examination available after a student completes an applicable
 educational program.
- "Placement Rate Employed in the Field" is calculated by dividing the number of graduates gainfully employed in the field by the number of graduates available for employment.
- "Number of Graduates Taking Exam" is the number of graduates who took the first available exam in the reported calendar year.
- "First Available Exam Date" is the date for the first available exam after a student completed a program.
- "Passage Rate" is calculated by dividing the number of graduates who passed the exam by the number of graduates who took the reported licensing exam.
- "Number Who Passed First Available Exam" is the number of graduates who took and passed the first available licensing exam after completing the program.
- "Salary" is as reported by graduate or graduate's employer.
- "No Salary Information Reported" is the number of graduates for whom, after making reasonable attempts, the school was not able to obtain salary information.

Published: December 1, 2021

Page 6 of 7





STUDENT'S RIGHT TO CANCEL

The student has the right to cancel the enrollment agreement and obtain a refund of charges paid through attendance at the first class session (first day of classes), or the seventh calendar day after enrollment (seven calendar days from the date when enrollment agreement was signed), whichever is later. However, the registration fee of \$100.00 is non-refundable. The notice of cancellation shall be in writing and submitted directly to the School Director, a withdrawal may be initiated by the student's written notice or by the institution due to student's academics or conduct, including but not necessarily limited to student's lack of attendance.

Published: December 1, 2021

Page 7 of 7



706 E. 1st Street Los Angeles, CA 90012 · (213) 253 9999 www.kcbeautyacademy.com

SCHOOL PERFORMANCE FACT SHEET CALENDAR YEARS 2019 & 2020

Barbering - 1500 Clock Hours

On-Time Completion Rates (Graduation Rates)

Includes data for the calendar years prior to reporting.

Calendar Year	Number of Students Who Began the Program	Students Available for Graduation	Number of On- Time Graduates	On-Time Completion Rate
2019	0	0	0	0%
2020	0	0	0	0%

Student's Initials:	Date:	
Initial only after you	have had sufficient tir	me to read and understand information.

Students Completing within 150% of the Published Program Length

Calendar Year	Number of Students Who Began the Program	Students Available for Graduation	Number of On- Time Graduates	On-Time Completion Rate
2019	0	0	0	0%
2020	0	0	0	0%

Student's Init	ıaıs:	Date:		
Initial only af	ter you have ha	d sufficient time to rea	d and understand inf	ormation.

Published: December 1, 2021

Page 1 of 7





Job Placement Rates (includes data for the two calendar years prior to reporting)

Calendar Year	Number of Students Who Began Program	Number of Graduates	Graduates Available for Employment	Graduates Employed in the Field	Placement Rate % Employed in the Field
2019	0	0	0	0	0%
2020	0	0	0	0	0%

You may obtain from the institution a list of the employment positions determined to be in the field for which a student received education and training. Please refer to page 21 of the School Catalog to find a list of employment positions.

Gainfully Employed Categories (includes data for the two calendar years prior to reporting)

Part-Time vs. Full-Time Employment


Calendar Year	Graduates Employed in the Field 20-29 Hours Per Week	Graduates Employed in the Field at Least 30 Hours Per Week	Total Graduates Employed in the Field
2019	0	0	0
2020	0	0	0

Single Position vs. Concurrent Aggregated Position

Calendar	Graduates Employed in the	Graduates Employed in the Field in	Total Graduates
Year	Field in a Single Position	Concurrent Aggregated Positions	Employed in the Field
2019	0	0	0
2020	0	0	0

Published: December 1, 2021

Page 2 of 7





<u>Self Employed / Freelance Positions</u>

Calendar	Graduates Employed who are Self-Employed or	Total Graduates Employed in the
Year	Working Freelance	Field
2019	0	0
2020	0	0

Institutional Employment

Calendar	Graduates Employed in the Field who are Employed by the Institution,	Total Graduates
Year	an Employer Owned by the Institution, or an Employer who Shared	Employed in the
	Ownership with the Institution.	Field
2019	0	0
2020	0	0

Student's Initials	: Date:	
Initial only after	vou have had sufficier	t time to read and understand information.

This program may result in freelance or self-employment.

- The work available to graduates of this program is usually for freelance or self-employment.
- This type of work may not be consistent.
- The period of employment can range from one day to weeks to several months.
- Hours worked in a day or week may be more or less than the traditional 8-hour work day or 40-hour work week.
- You can expect to spend unpaid time expanding your networks, advertising, promoting your services, or honing your skills.
- Once graduates begin to work freelance or are self-employed, they will be asked to provide documentation that they are employed as such so that they may be counted as placed for our job placement records.
- Students initialing this disclosure understand that either a majority or all of this school's graduates are employed in this manner and understand what comprises this work style.

Student's Initials:	Date:	<u>_</u>
Initial only after vo	u have had sufficient time to re	ead and understand information

Published: December 1, 2021

Page 3 of 7



706 E. 1st Street Los Angeles, CA 90012 · (213) 253 9999 www.kcbeautyacademy.com

<u>License Examination Passage Rates (includes data for the two calendar years prior to</u> reporting)

Calendar Year	Number of Graduates in Calendar Year	Number of Graduates Taking Exam	Number Who Passed First Available Exam	Number Who Failed First Available Exam	Passage Rate
2019	0	0	0	0	0%
2020	0	0	0	0	0%

	amination passage o collect data from		ilable from t	he state age	ency admini	stering the ϵ	examination. We
	itials:I						
Initial only a	ifter you have had	sufficient time	to read and	understand	d informatio	on.	
	nd Wage Inform						to reporting)
Calendar Year	Graduates Available for Employment	Graduates Employed in the Field	\$20,000 - \$25,000	\$35,001 - \$40,000	\$40,001 - \$45,000	\$45,001 - \$50,000	No Salary Information Reported
2019	0	0	0	0	0	0	0
2020	0	0	0	0	0	0	0
disclosures.	e entitled to a list on To obtain this list, eautyacademy.cor	please ask an in					
	itials: l Ifter you have had	·		understand	d informatio	on.	

Cost of Educational Program

Total charges for the program for students completing on-time in 2019: \$11,425.00 Total charges may be higher for students that do not complete on time.

Total charges for the program for students completing on-time in 2020: \$13,200.00 Total charges may be higher for students that do not complete on time.

Student's Init	ials:	Date:	_
Initial only af	ter you have ha	d sufficient time to re	ead and understand information.

Published: December 1, 2021

Page 4 of 7



706 E. 1st Street Los Angeles, CA 90012 · (213) 253 9999 www.kcbeautyacademy.com

Federal Student Loan Debt

KC Beauty Academy is eligible, but chooses not to participate in federal student aid programs. Therefore,

students who attend th	nis institution do not have	e federal student loans.
	Date: ave had sufficient time t	o read and understand information.
you may have relating	to completion rates, plac	ete Postsecondary Education. Regardless of any information rement rates, starting salaries, or license exam passage rates, llated pursuant to state law.
institution may be direc	cted to the Bureau for Pr	is fact sheet that have not been satisfactorily answered by the ivate Postsecondary Education at 1747 N. Market Blvd, Suite toll-free telephone number (888) 370-7589 or by fax (916)
Student Name – Print		
Student Signature		Date
School Official		 Date

Published: December 1, 2021

Page 5 of 7



706 E. 1st Street Los Angeles, CA 90012 · (213) 253 9999 www.kcbeautyacademy.com

Definitions

- "Number of Students Who Began the Program" means the number of students who began a program who were scheduled to complete the program within 100% of the published program length within the reporting calendar year and excludes all students who cancelled during the cancellation period.
- "Students Available for Graduation" is the number of students who began the program minus the number of students who have died, been incarcerated, or been called to active military duty.
- "Number of On-time Graduates" is the number of students who completed the program within 100% of the published program length within the reporting calendar year.
- "On-time Completion Rate" is the number of on-time graduates divided by the number of students available for graduation.
- "150% Graduates" is the number of students who completed the program within 150% of the program length (includes on-time graduates).
- "150% Completion Rate" is the number of students who completed the program in the reported calendar
 year within 150% of the published program length, including on-time graduates, divided by the number of
 students available for graduation.
- "Graduates Available for Employment" means the number of graduates minus the number of graduates unavailable for employment.
- "Graduates Unavailable for Employment" means the graduates who, after graduation, die, become incarcerated, are called to active military duty, are international students that leave the United States or do not have a visa allowing employment in the United States, or are continuing their education in an accredited or bureau-approved postsecondary institution.
- "Graduates Employed in the Field" means graduates who beginning within six months after a student
 completes the applicable educational program are gainfully employed, whose employment has been
 reported, and for whom the institution has documented verification of employment. For occupations for
 which the state requires passing an examination, the six months' period begins after the announcement of
 the examination results for the first examination available after a student completes an applicable
 educational program.
- "Placement Rate Employed in the Field" is calculated by dividing the number of graduates gainfully employed in the field by the number of graduates available for employment.
- "Number of Graduates Taking Exam" is the number of graduates who took the first available exam in the reported calendar year.
- "First Available Exam Date" is the date for the first available exam after a student completed a program.
- "Passage Rate" is calculated by dividing the number of graduates who passed the exam by the number of graduates who took the reported licensing exam.
- "Number Who Passed First Available Exam" is the number of graduates who took and passed the first available licensing exam after completing the program.
- "Salary" is as reported by graduate or graduate's employer.
- "No Salary Information Reported" is the number of graduates for whom, after making reasonable attempts, the school was not able to obtain salary information.

Published: December 1, 2021

Page 6 of 7





STUDENT'S RIGHT TO CANCEL

The student has the right to cancel the enrollment agreement and obtain a refund of charges paid through attendance at the first class session (first day of classes), or the seventh calendar day after enrollment (seven calendar days from the date when enrollment agreement was signed), whichever is later. However, the registration fee of \$100.00 is non-refundable. The notice of cancellation shall be in writing and submitted directly to the School Director, a withdrawal may be initiated by the student's written notice or by the institution due to student's academics or conduct, including but not necessarily limited to student's lack of attendance.

Published: December 1, 2021

Page 7 of 7



706 E. 1st Street Los Angeles, CA 90012 · (213) 253 9999 www.kcbeautyacademy.com

SCHOOL PERFORMANCE FACT SHEET CALENDAR YEARS 2019 & 2020

Cosmetology to Barber Crossover - 200 Clock Hours

On-Time Completion Rates (Graduation Rates)

Includes data for the calendar years prior to reporting.

Calendar Year	Number of Students Who Began the Program	Students Available for Graduation	Number of On- Time Graduates	On-Time Completion Rate
2019	0	0	0	0%
2020	0	0	0	0%

Student's Initials:	Date:	_
Initial only after vo	ou have had sufficient time to re	ead and understand information.

Students Completing within 150% of the Published Program Length

Calendar Year	Number of Students Who Began the Program	Students Available for Graduation	Number of On- Time Graduates	On-Time Completion Rate
2019	0	0	0	0%
2020	0	0	0	0%

Student's Init	ıaıs:	Date:		
Initial only af	ter you have ha	d sufficient time to rea	d and understand inf	ormation.

Published: December 1, 2021

Page 1 of 7





Job Placement Rates (includes data for the two calendar years prior to reporting)

Calendar Year	Number of Students Who Began Program	Number of Graduates	Graduates Available for Employment	Graduates Employed in the Field	Placement Rate % Employed in the Field
2019	0	0	0	0	0%
2020	0	0	0	0	0%

You may obtain from the institution a list of the employment positions determined to be in the field for which a student received education and training. Please refer to page 21 of the School Catalog to find a list of employment positions.

Gainfully Employed Categories (includes data for the two calendar years prior to reporting)

Part-Time vs. Full-Time Employment


Calendar Year	Graduates Employed in the Field 20-29 Hours Per Week	Graduates Employed in the Field at Least 30 Hours Per Week	Total Graduates Employed in the Field
2019	0	0	0
2020	0	0	0

Single Position vs. Concurrent Aggregated Position

Calendar Year	Graduates Employed in the Field in a Single Position	Graduates Employed in the Field in Concurrent Aggregated Positions	Total Graduates Employed in the Field
2019	0	0	0
2020	0	0	0

Published: December 1, 2021

Page 2 of 7





<u>Self Employed / Freelance Positions</u>

Calendar	Graduates Employed who are Self-Employed or	Total Graduates Employed in the
Year	Working Freelance	Field
2019	0	0
2020	0	0

Institutional Employment

Calendar	Graduates Employed in the Field who are Employed by the Institution,	Total Graduates
Year	an Employer Owned by the Institution, or an Employer who Shared	Employed in the
	Ownership with the Institution.	Field
2019	0	0
2020	0	0

Student's Initials	: Date:		
Initial only after v	ou have had sufficie	nt time to read and understand informatio	n.

This program may result in freelance or self-employment.

- The work available to graduates of this program is usually for freelance or self-employment.
- This type of work may not be consistent.
- The period of employment can range from one day to weeks to several months.
- Hours worked in a day or week may be more or less than the traditional 8-hour work day or 40-hour work week.
- You can expect to spend unpaid time expanding your networks, advertising, promoting your services, or honing your skills.
- Once graduates begin to work freelance or are self-employed, they will be asked to provide documentation that they are employed as such so that they may be counted as placed for our job placement records.
- Students initialing this disclosure understand that either a majority or all of this school's graduates are employed in this manner and understand what comprises this work style.

Student's Initials:	Date:	<u></u>
Initial only after vo	u have had sufficient time to	read and understand information

Published: December 1, 2021

Page 3 of 7



706 E. 1st Street Los Angeles, CA 90012 · (213) 253 9999 www.kcbeautyacademy.com

License Examination Passage Rates (includes data for the two calendar years prior to reporting)

Calendar Year	Number of Graduates in Calendar Year	Number of Graduates Taking Exam	Number Who Passed First Available Exam	Number Who Failed First Available Exam	Passage Rate
2019	0	0	0	0	0%
2020	0	0	0	0	0%

Licensure examination passage data is not available from the state agency administering the examination. We

are unable t	o collect data from	0 graduates.			·	_	
Initial only a	itials: Infer you have had	sufficient time	to read and				to reporting)
	lary and wages						<u> </u>
Calendar Year	Graduates Available for Employment	Graduates Employed in the Field	\$20,000 - \$25,000	\$35,001 - \$40,000	\$40,001 - \$45,000	\$45,001 - \$50,000	No Salary Information Reported
2019	0	0	0	0	0	0	0
2020	0	0	0	0	0	0	0
disclosures.	e entitled to a list on To obtain this list, eautyacademy.cor	please ask an in					•
	itials: I after you have had	' <u>'</u>		understand	d informatio	on.	
		Cost of	Education	nal Progra	m		

Cost of Educational Program

Total charges for the program for students completing on-time in 2019: \$1,475.00. Total charges may be higher for students that do not complete on time.

Total charges for the program for students completing on-time in 2020: \$2,800.00. Total charges may be higher for students that do not complete on time.

Student's Initials: _	Date:	
Initial only after you	u have had sufficient tin	ne to read and understand information.

Published: December 1, 2021

Page 4 of 7



706 E. 1st Street Los Angeles, CA 90012 · (213) 253 9999 www.kcbeautyacademy.com

Federal Student Loan Debt

KC Beauty Academy is eligible, but chooses not to participate in federal student aid programs. Therefore,

students who attend this	institution do not ha	ve federal student loans.	
Student's Initials: Initial only after you hav		to read and understand information.	
you may have relating to	completion rates, pl	vate Postsecondary Education. Regardless of any informa acement rates, starting salaries, or license exam passage culated pursuant to state law.	
institution may be directed	ed to the Bureau for	his fact sheet that have not been satisfactorily answered Private Postsecondary Education at 1747 N. Market Blvd, v, toll-free telephone number (888) 370-7589 or by fax (9	, Suite
Student Name – Print			
Student Signature		Date	
School Official		 Date	

Published: December 1, 2021



706 E. 1st Street Los Angeles, CA 90012 · (213) 253 9999 www.kcbeautyacademy.com

Definitions

- "Number of Students Who Began the Program" means the number of students who began a program who
 were scheduled to complete the program within 100% of the published program length within the
 reporting calendar year and excludes all students who cancelled during the cancellation period.
- "Students Available for Graduation" is the number of students who began the program minus the number of students who have died, been incarcerated, or been called to active military duty.
- "Number of On-time Graduates" is the number of students who completed the program within 100% of the published program length within the reporting calendar year.
- "On-time Completion Rate" is the number of on-time graduates divided by the number of students available for graduation.
- "150% Graduates" is the number of students who completed the program within 150% of the program length (includes on-time graduates).
- "150% Completion Rate" is the number of students who completed the program in the reported calendar year within 150% of the published program length, including on-time graduates, divided by the number of students available for graduation.
- "Graduates Available for Employment" means the number of graduates minus the number of graduates unavailable for employment.
- "Graduates Unavailable for Employment" means the graduates who, after graduation, die, become incarcerated, are called to active military duty, are international students that leave the United States or do not have a visa allowing employment in the United States, or are continuing their education in an accredited or bureau-approved postsecondary institution.
- "Graduates Employed in the Field" means graduates who beginning within six months after a student
 completes the applicable educational program are gainfully employed, whose employment has been
 reported, and for whom the institution has documented verification of employment. For occupations for
 which the state requires passing an examination, the six months' period begins after the announcement of
 the examination results for the first examination available after a student completes an applicable
 educational program.
- "Placement Rate Employed in the Field" is calculated by dividing the number of graduates gainfully employed in the field by the number of graduates available for employment.
- "Number of Graduates Taking Exam" is the number of graduates who took the first available exam in the reported calendar year.
- "First Available Exam Date" is the date for the first available exam after a student completed a program.
- "Passage Rate" is calculated by dividing the number of graduates who passed the exam by the number of graduates who took the reported licensing exam.
- "Number Who Passed First Available Exam" is the number of graduates who took and passed the first available licensing exam after completing the program.
- "Salary" is as reported by graduate or graduate's employer.
- "No Salary Information Reported" is the number of graduates for whom, after making reasonable attempts, the school was not able to obtain salary information.

Published: December 1, 2021

Page 6 of 7





STUDENT'S RIGHT TO CANCEL

The student has the right to cancel the enrollment agreement and obtain a refund of charges paid through attendance at the first class session (first day of classes), or the seventh calendar day after enrollment (seven calendar days from the date when enrollment agreement was signed), whichever is later. However, the registration fee of \$100.00 is non-refundable. The notice of cancellation shall be in writing and submitted directly to the School Director, a withdrawal may be initiated by the student's written notice or by the institution due to student's academics or conduct, including but not necessarily limited to student's lack of attendance.

Published: December 1, 2021

Page 7 of 7



706 E. 1st Street Los Angeles, CA 90012 · (213) 253 9999 www.kcbeautyacademy.com

SCHOOL PERFORMANCE FACT SHEET CALENDAR YEARS 2019 & 2020

Cosmetology - 1600 Clock Hours

On-Time Completion Rates (Graduation Rates)

Includes data for the calendar years prior to reporting.

Calendar Year	Number of Students Who Began the Program	Students Available for Graduation	Number of On- Time Graduates	On-Time Completion Rate
2019	16	16	11	69%
2020	10	10	2	20%

Student's Initials:	Date:	
Initial only after you	have had sufficient tim	ne to read and understand information.

Students Completing within 150% of the Published Program Length

Calendar Year	Number of Students Who Began the Program	Students Available for Graduation	Number of On- Time Graduates	On-Time Completion Rate
2019	16	16	15	94%
2020	10	10	4	40%

Student's i	nitiais:		Date:						
Initial only	after y	ou have had	d suffici	ient time to	o read	and u	nderstand	l inforn	nation.

Published: December 1, 2021

Page 1 of 7





Job Placement Rates (includes data for the two calendar years prior to reporting)

Calendar Year	Number of Students Who Began Program	Number of Graduates	Graduates Available for Employment	Graduates Employed in the Field	Placement Rate % Employed in the Field
2019	16	15	9	6	67%
2020	10	4	3	3	100%

You may obtain from the institution a list of the employment positions determined to be in the field for which a student received education and training. Please refer to page 21 of the School Catalog to find a list of employment positions.

Gainfully Employed Categories (includes data for the two calendar years prior to reporting)

Part-Time vs. Full-Time Employment

Calendar Year	Graduates Employed in the Field 20-29 Hours Per Week	Graduates Employed in the Field at Least 30 Hours Per Week	Total Graduates Employed in the Field	
2019	4	2	6	
2020	3	0	3	

Single Position vs. Concurrent Aggregated Position

Calendar Year	Graduates Employed in the Field in a Single Position	Graduates Employed in the Field in Concurrent Aggregated Positions	Total Graduates Employed in the Field
2019	6	1	6
2020	2	1	3

Published: December 1, 2021

Page 2 of 7





Self Employed / Freelance Positions

Calendar	Graduates Employed who are Self-Employed or	Total Graduates Employed in the
Year	Working Freelance	Field
2019	2	6
2020	0	3

Institutional Employment

Calendar	Graduates Employed in the Field who are Employed by the Institution,	Total Graduates
Year	an Employer Owned by the Institution, or an Employer who Shared	Employed in the
	Ownership with the Institution.	Field
2019	1	6
2020	0	3

Student's Initials	: Date:		
Initial only after v	ou have had sufficie	nt time to read and understand informatio	n.

This program may result in freelance or self-employment.

- The work available to graduates of this program is usually for freelance or self-employment.
- This type of work may not be consistent.
- The period of employment can range from one day to weeks to several months.
- Hours worked in a day or week may be more or less than the traditional 8-hour work day or 40-hour work week.
- You can expect to spend unpaid time expanding your networks, advertising, promoting your services, or honing your skills.
- Once graduates begin to work freelance or are self-employed, they will be asked to provide documentation that they are employed as such so that they may be counted as placed for our job placement records.
- Students initialing this disclosure understand that either a majority or all of this school's graduates are employed in this manner and understand what comprises this work style.

Student's Initials:	Date:	<u></u>
Initial only after vo	u have had sufficient time to	read and understand information

Published: December 1, 2021

Page 3 of 7



706 E. 1st Street Los Angeles, CA 90012 · (213) 253 9999 www.kcbeautyacademy.com

License Examination Passage Rates (includes data for the two calendar years prior to reporting)

Calendar Year	Number of Graduates in Calendar Year	Number of Graduates Taking Exam	Number Who Passed First Available Exam	Number Who Failed First Available Exam	Passage Rate
2019	15	12	7	5	58%
2020	4	3	3	0	100%

Licensure examination passage data is not available from the state agency administering the examination. We

are unable t	o collect data from	0 graduates.			,		
tudent's Initials: Date: nitial only after you have had sufficient time to read and understand information. Salary and Wage Information (includes data for the two calendar years prior to reporting)							
	ary and wages						<u> </u>
Calendar Year	Graduates Available for Employment	Graduates Employed in the Field	\$20,000 - \$25,000	\$35,001 - \$40,000	\$40,001 - \$45,000	\$45,001 - \$50,000	No Salary Information Reported
2019	9	6	4	1	0	0	1
2020	3	3	0	0	0	0	3
Students are entitled to a list of the objective sources of information used to substantiate the salary disclosures. To obtain this list, please ask an institutional representative. You may contact our School Manager at rino@kcbeautyacademy.com.							
Student's Initials: Date: nitial only after you have had sufficient time to read and understand information.							

Cost of Educational Program

Total charges for the program for students completing on-time in 2019: \$13,350.00 Total charges may be higher for students that do not complete on time.

Total charges for the program for students completing on-time in 2020: \$15,600.00 Total charges may be higher for students that do not complete on time.

Student's Initials:	Date: _	
Initial only after yo	ou have had sufficie	ent time to read and understand information.

Published: December 1, 2021

Page 4 of 7



Student Name - Print

Student Signature

School Official

KC Beauty Academy

706 E. 1st Street Los Angeles, CA 90012 · (213) 253 9999 www.kcbeautyacademy.com

Federal Student Loan Debt

Calendar Year(s)	Most recent three year cohort default rate, as reported by the United State Department of Education. ¹	The percentage of enrolled students in 2019/20 receiving federal student loans to pay for this program.	The percentage of graduates in 2019/20 who took out federal student loans to pay for this program.	The average amount of federal student loan debt of 2019/20 graduates who took out federal student loans at this institution.
2019	N/A	0%	0%	\$0.00
2019	N/A	8%	0%	\$5,142.50
(CDR). It sho their federal reported by Student's In Initial only a This fact she may have re fact sheet co Any question institution m	lating to completion rate ontains the information a	s school's students who ee years of when the first ducation. ient time to read and ur u for Private Postsecond s, placement rates, start s calculated pursuant to garding this fact sheet the	were more than 270 da st payment is due. This inderstand information. lary Education. Regardle sing salaries, or license e state law. nat have not been satisf andary Education at 174	ys (9 months) behind on is the most recent CDR ess of any information you exam passage rates, this factorily answered by the 47 N. Market Blvd, Suite

Date

Date

Published: December 1, 2021

Page 5 of 7



706 E. 1st Street Los Angeles, CA 90012 · (213) 253 9999 www.kcbeautyacademy.com

Definitions

- "Number of Students Who Began the Program" means the number of students who began a program who
 were scheduled to complete the program within 100% of the published program length within the
 reporting calendar year and excludes all students who cancelled during the cancellation period.
- "Students Available for Graduation" is the number of students who began the program minus the number of students who have died, been incarcerated, or been called to active military duty.
- "Number of On-time Graduates" is the number of students who completed the program within 100% of the published program length within the reporting calendar year.
- "On-time Completion Rate" is the number of on-time graduates divided by the number of students available for graduation.
- "150% Graduates" is the number of students who completed the program within 150% of the program length (includes on-time graduates).
- "150% Completion Rate" is the number of students who completed the program in the reported calendar
 year within 150% of the published program length, including on-time graduates, divided by the number of
 students available for graduation.
- "Graduates Available for Employment" means the number of graduates minus the number of graduates unavailable for employment.
- "Graduates Unavailable for Employment" means the graduates who, after graduation, die, become incarcerated, are called to active military duty, are international students that leave the United States or do not have a visa allowing employment in the United States, or are continuing their education in an accredited or bureau-approved postsecondary institution.
- "Graduates Employed in the Field" means graduates who beginning within six months after a student
 completes the applicable educational program are gainfully employed, whose employment has been
 reported, and for whom the institution has documented verification of employment. For occupations for
 which the state requires passing an examination, the six months' period begins after the announcement of
 the examination results for the first examination available after a student completes an applicable
 educational program.
- "Placement Rate Employed in the Field" is calculated by dividing the number of graduates gainfully employed in the field by the number of graduates available for employment.
- "Number of Graduates Taking Exam" is the number of graduates who took the first available exam in the reported calendar year.
- "First Available Exam Date" is the date for the first available exam after a student completed a program.
- "Passage Rate" is calculated by dividing the number of graduates who passed the exam by the number of graduates who took the reported licensing exam.
- "Number Who Passed First Available Exam" is the number of graduates who took and passed the first available licensing exam after completing the program.
- "Salary" is as reported by graduate or graduate's employer.
- "No Salary Information Reported" is the number of graduates for whom, after making reasonable attempts, the school was not able to obtain salary information.

Published: December 1, 2021

Page 6 of 7





STUDENT'S RIGHT TO CANCEL

The student has the right to cancel the enrollment agreement and obtain a refund of charges paid through attendance at the first class session (first day of classes), or the seventh calendar day after enrollment (seven calendar days from the date when enrollment agreement was signed), whichever is later. However, the registration fee of \$100.00 is non-refundable. The notice of cancellation shall be in writing and submitted directly to the School Director, a withdrawal may be initiated by the student's written notice or by the institution due to student's academics or conduct, including but not necessarily limited to student's lack of attendance.

Published: December 1, 2021

Page 7 of 7



706 E. 1st Street Los Angeles, CA 90012 · (213) 253 9999 www.kcbeautyacademy.com

SCHOOL PERFORMANCE FACT SHEET CALENDAR YEARS 2019 & 2020

Manicuring - 400 Clock Hours

On-Time Completion Rates (Graduation Rates)

Includes data for the calendar years prior to reporting.

Calendar Year	Number of Students Who Began the Program	Students Available for Graduation	Number of On- Time Graduates	On-Time Completion Rate
2019	0	0	0	0%
2020	0	0	0	0%

Student's Initials:	Date:	
Initial only after you h	nave had sufficient t	time to read and understand information

Students Completing within 150% of the Published Program Length

Calendar Year	Number of Students Who Began the Program	Students Available for Graduation	Number of On- Time Graduates	On-Time Completion Rate
2019	0	0	0	0%
2020	0	0	0	0%

Student's i	nitiais:		Date:						
Initial only	after y	ou have had	d suffici	ient time to	o read	and u	nderstand	l inforn	nation.

Published: December 1, 2021

Page 1 of 7





Job Placement Rates (includes data for the two calendar years prior to reporting)

Calendar Year	Number of Students Who Began Program	Number of Graduates	Graduates Available for Employment	Graduates Employed in the Field	Placement Rate % Employed in the Field
2019	0	0	0	0	0%
2020	0	0	0	0	0%

You may obtain from the institution a list of the employment positions determined to be in the field for which a student received education and training. Please refer to page 21 of the School Catalog to find a list of employment positions.

Gainfully Employed Categories (includes data for the two calendar years prior to reporting)

Part-Time vs. Full-Time Employment


Calendar Year	Graduates Employed in the Field 20-29 Hours Per Week	Graduates Employed in the Field at Least 30 Hours Per Week	Total Graduates Employed in the Field
2019	0	0	0
2020	0	0	0

Single Position vs. Concurrent Aggregated Position

Calendar Year	Graduates Employed in the Field in a Single Position	Graduates Employed in the Field in Concurrent Aggregated Positions	Total Graduates Employed in the Field
2019	0	0	0
2020	0	0	0

Published: December 1, 2021

Page 2 of 7





Self Employed / Freelance Positions

Calendar Year	Graduates Employed who are Self-Employed or Working Freelance	Total Graduates Employed in the Field
2019	0	0
2020	0	0

Institutional Employment

Calendar	Graduates Employed in the Field who are Employed by the Institution,	Total Graduates
Year	an Employer Owned by the Institution, or an Employer who Shared	Employed in the
	Ownership with the Institution.	Field
2019	0	0
2020	0	0

Student's Initials	: Date: _	
Initial only after v	you have had sufficie	ent time to read and understand information.

This program may result in freelance or self-employment.

- The work available to graduates of this program is usually for freelance or self-employment.
- This type of work may not be consistent.
- The period of employment can range from one day to weeks to several months.
- Hours worked in a day or week may be more or less than the traditional 8-hour work day or 40-hour work week.
- You can expect to spend unpaid time expanding your networks, advertising, promoting your services, or honing your skills.
- Once graduates begin to work freelance or are self-employed, they will be asked to provide documentation that they are employed as such so that they may be counted as placed for our job placement records.
- Students initialing this disclosure understand that either a majority or all of this school's graduates are employed in this manner and understand what comprises this work style.

Student's Initials:	Date:	<u></u>
Initial only after vo	u have had sufficient time to	read and understand information

Published: December 1, 2021

Page 3 of 7



706 E. 1st Street Los Angeles, CA 90012 · (213) 253 9999 www.kcbeautyacademy.com

<u>License Examination Passage Rates (includes data for the two calendar years prior to reporting)</u>

Calendar Year	Number of Graduates in Calendar Year	Number of Graduates Taking Exam	Number Who Passed First Available Exam	Number Who Failed First Available Exam	Placement Rate
2019	0	0	0	0	0%
2020	0	0	0	0	0%

Licensure examination passage data is not available from the state agency administering the examination. We are unable to collect data from 0 graduates.

Student's Initials:	Date:			
Initial only after you l	nave had sufficient tir	ime to read and underst	tand information.	

Salary and Wage Information (includes data for the two calendar years prior to reporting)

Annual salary and wages reported for graduates employed in the field.

Calendar Year	Graduates Available for Employment	Graduates Employed in the Field	\$20,000 - \$25,000	\$35,001 - \$40,000	\$40,001 - \$45,000	\$45,001 - \$50,000	No Salary Information Reported
2019	0	0	0	0	0	0	0
2020	0	0	0	0	0	0	0

Students are entitled to a list of the objective sources of information used to substantiate the salary disclosures. To obtain this list, please ask an institutional representative. You may contact our School Manager at rino@kcbeautyacademy.com.

Student's Initials:	Date:
Initial only after you have ha	d sufficient time to read and understand information
	Cost of Educational Program
Total charges for the progran	n for students completing on-time in 2019: \$3,575.00.
Total charges may be higher	for students that do not complete on time.
Total charges for the progran	n for students completing on-time in 2020: \$3,600.00.
Total charges may be higher	for students that do not complete on time.
Student's Initials:	_ Date:
Initial only after you have ha	d sufficient time to read and understand information

Published: December 1, 2021

Page 4 of 7



706 E. 1st Street Los Angeles, CA 90012 · (213) 253 9999 www.kcbeautyacademy.com

Federal Student Loan Debt

KC Beauty Academy is	eligible, but chooses not to p	participate in federal student aid programs.	Therefore,
students who attend th	nis institution do not have fe	ederal student loans.	
	Date:		
Initial only after you na	ave had sufficient time to re	ead and understand information.	
you may have relating		Postsecondary Education. Regardless of any nent rates, starting salaries, or license exam sed pursuant to state law.	
institution may be direc	cted to the Bureau for Priva	act sheet that have not been satisfactorily a Ite Postsecondary Education at 1747 N. Mar II-free telephone number (888) 370-7589 or	ket Blvd, Suite
Student Name – Print			
Student Signature		Date	_
School Official	· <u>·</u>	 Date	_

Published: December 1, 2021

Page 5 of 7



706 E. 1st Street Los Angeles, CA 90012 · (213) 253 9999 www.kcbeautyacademy.com

Definitions

- "Number of Students Who Began the Program" means the number of students who began a program who
 were scheduled to complete the program within 100% of the published program length within the
 reporting calendar year and excludes all students who cancelled during the cancellation period.
- "Students Available for Graduation" is the number of students who began the program minus the number of students who have died, been incarcerated, or been called to active military duty.
- "Number of On-time Graduates" is the number of students who completed the program within 100% of the published program length within the reporting calendar year.
- "On-time Completion Rate" is the number of on-time graduates divided by the number of students available for graduation.
- "150% Graduates" is the number of students who completed the program within 150% of the program length (includes on-time graduates).
- "150% Completion Rate" is the number of students who completed the program in the reported calendar year within 150% of the published program length, including on-time graduates, divided by the number of students available for graduation.
- "Graduates Available for Employment" means the number of graduates minus the number of graduates unavailable for employment.
- "Graduates Unavailable for Employment" means the graduates who, after graduation, die, become incarcerated, are called to active military duty, are international students that leave the United States or do not have a visa allowing employment in the United States, or are continuing their education in an accredited or bureau-approved postsecondary institution.
- "Graduates Employed in the Field" means graduates who beginning within six months after a student
 completes the applicable educational program are gainfully employed, whose employment has been
 reported, and for whom the institution has documented verification of employment. For occupations for
 which the state requires passing an examination, the six months' period begins after the announcement of
 the examination results for the first examination available after a student completes an applicable
 educational program.
- "Placement Rate Employed in the Field" is calculated by dividing the number of graduates gainfully employed in the field by the number of graduates available for employment.
- "Number of Graduates Taking Exam" is the number of graduates who took the first available exam in the reported calendar year.
- "First Available Exam Date" is the date for the first available exam after a student completed a program.
- "Passage Rate" is calculated by dividing the number of graduates who passed the exam by the number of graduates who took the reported licensing exam.
- "Number Who Passed First Available Exam" is the number of graduates who took and passed the first available licensing exam after completing the program.
- "Salary" is as reported by graduate or graduate's employer.
- "No Salary Information Reported" is the number of graduates for whom, after making reasonable attempts, the school was not able to obtain salary information.

Published: December 1, 2021

Page 6 of 7





STUDENT'S RIGHT TO CANCEL

The student has the right to cancel the enrollment agreement and obtain a refund of charges paid through attendance at the first class session (first day of classes), or the seventh calendar day after enrollment (seven calendar days from the date when enrollment agreement was signed), whichever is later. However, the registration fee of \$100.00 is non-refundable. The notice of cancellation shall be in writing and submitted directly to the School Director, a withdrawal may be initiated by the student's written notice or by the institution due to student's academics or conduct, including but not necessarily limited to student's lack of attendance.

Published: December 1, 2021

Page 7 of 7