

SCHOOL PERFORMANCE FACT SHEET CALENDAR YEARS 2019 & 2020

ASSOCIATE OF OCCUPATIONAL SCIENCE IN SURGICAL TECHNOLOGY - 61 WEEKS

On-Time Completion Rates (Graduation Rates)							
Includes data for the two calendar years prior to reporting.							
Calendar	lar Number of Students Students Number of On- On-Time						
Year	Who Began the Available for Time Completion						
	Program Graduation Graduates						
2019	0	0	0	0			
2020	0	0	0	0			

This program is new. Therefore, the number of students who graduate, the number of students who are placed, or the starting salary you can earn after finishing the educational program are unknown at this time. Information regarding general salary and placement statistics may be available from government sources or from the institution, but is not equivalent to actual performance data. This program began on 09/28/2020. As of 02/04/2023, two full years of data for this program will be available.

Student's Initials: _____ Date: _____

Initial only after you have had sufficient time to read and understand the information.

Students Completing Within 150% of the Published Program Length

Calendar Year	Number of Students Who Began the Program	Students Available for Graduation	150% Graduates	150% Completion Rate
2019	0	0	0	0
2020	0	0	0	0

Student's Initials: _____ Date: _____



Job Placement Rates (includes data for the two calendar years prior to reporting)

Calendar Year	Number of Students Who Began the Program	Number of Graduates	Graduates Available for Employment	Graduates Employed in the Field	Placement Rate % Employed in the Field
2019	0	0	0	0	0
2020	0	0	0	0	0

You may obtain from the institution a list of the employment positions determined to be in the field for which a student received education and training. (626) 814-2080

Gainfully Employed Categories (includes data for the two calendar years prior to reporting)

Part-Time vs. Full-Time Employment

Calendar Year	Graduate Employed in the Field 20-29 Hours Per Week	Graduates Employed in the Field at Least 30 Hours Per Week	Total Graduates Employed in the Field
2019	0	0	0
2020	0	0	0

Single Position vs. Concurrent Aggregated Position

Calendar Year	Graduate Employed in the Field in a Single Position	Graduates Employed in the Field in Concurrent Aggregated Positions	Total Graduates Employed in the Field
2019	0	0	0
2020	0	0	0

Self-Employed / Freelance Positions

Calendar	Graduates Employed who are Self	Total Graduates Employed in the
Year	Employed or Working Freelance	Field
2019	0	0
2020	0	0



Institutional Employment

Calendar Year	Graduates Employed in the Field who are Employed by the Institution, an Employer Owned by the Institution, or an Employer who Shares Ownership with the Institution	Total Graduates Employed in the Field
2019	0	0
2020	0	0

Student's Initials: _____ Date: _____

Initial only after you have had sufficient time to read and understand the information.

License Examination Passage Rates (includes data for the two calendar years prior to reporting)

Graduates from the <u>Surgical Technician</u> program do not need to pass a state licensing examination in order to work in the field.

Calendar Year	Number of Graduates in Calendar Year	Number of Graduates Taking Exam	Number Who Passed First Available Exam	Number Who Failed First Available Exam	Passage Rate
2019	N/A	N/A	N/A	N/A	N/A
2020	N/A	N/A	N/A	N/A	N/A

Student's Initials: _____ Date: _____



Salary and Wage Information (includes data for the two calendar years prior to reporting)

Calendar Year	Graduates Available for Employment	Graduates Employed in Field	\$20,001 - \$25,000	\$35,001 - \$40,000	\$40,001 - \$45,000	\$45,001 - \$50,000	No Salary Information Reported
2019	0	0	0	0	0	0	0
2020	0	0	0	0	0	0	0

A list of sources used to substantiate salary disclosures is available from the school. <u>To obtain a list please visit the</u> <u>Student and Employee Services Department for additional information.</u>

Student's Initials: _____ Date: _____

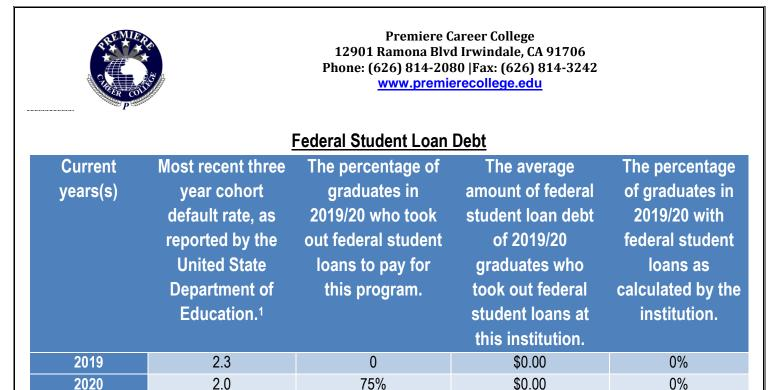
Initial only after you have had sufficient time to read and understand the information.

Cost of Educational Program

Total charges for the program for students completing on-time in **2019**: \$23,255.00. Additional charges may be incurred if the program is not completed on-time.

Total charges for the program for students completing on-time in **2020**: \$23,255.00. Additional charges may be incurred if the program is not completed on-time.

Student's Initials: _____ Date: _____



¹The percentage of students who defaulted on their federal student loans is called the Cohort Default Rate (CDR). It shows the percentage of this school's students who were more than 270 days (9 months) behind on their federal student loans within three years of when the first payment was due. This is the most recent CDR reported by the U.S. Department of Education.

Student's Initials: _____ Date: _____

Initial only after you have had sufficient time to read and understand the information.

This fact sheet is filed with the Bureau for Private Postsecondary Education. Regardless of any information you may have relating to completion rates, placement rates, starting salaries, or license exam passage rates, this fact sheet contains the information as calculated pursuant to state law.

Any questions a student may have regarding this fact sheet that have not been satisfactorily answered by the institution may be directed to the Bureau for Private Postsecondary Education at 1747 N. Market Blvd, Suite 225, Sacramento, CA 95834, www.bppe.ca.gov, toll-free telephone number (888) 370-7589 or by fax (916) 263-1897.

Student Name - Print

Student Signature

Date

School Official

Date

Published : Revised: May 5, 2020 Page 5 of 7



Definitions

- "Number of Students Who Began the Program" means the number of students who began a program who were scheduled to complete the program within 100% of the published program length within the reporting calendar year and excludes all students who cancelled during the cancellation period.
- "Students Available for Graduation" is the number of students who began the program minus the number of students who have died, been incarcerated, or been called to active military duty.
- "Number of On-time Graduates" is the number of students who completed the program within 100% of the published program length within the reporting calendar year.
- "On-time Completion Rate" is the number of on-time graduates divided by the number of students available for graduation.
- "150% Graduates" is the number of students who completed the program within 150% of the program length (includes on-time graduates).
- "150% Completion Rate" is the number of students who completed the program in the reported calendar year within 150% of the published program length, including on-time graduates, divided by the number of students available for graduation.
- "Graduates Available for Employment" means the number of graduates minus the number of graduates unavailable for employment.
- "Graduates Unavailable for Employment" means the graduates who, after graduation, die, become incarcerated, are called to active military duty, are international students that leave the United States or do not have a visa allowing employment in the United States, or are continuing their education in an accredited or bureau-approved postsecondary institution.
- "Graduates Employed in the Field" means graduates who beginning within six months after a student completes the
 applicable educational program are gainfully employed, whose employment has been reported, and for whom the
 institution has documented verification of employment. For occupations for which the state requires passing an
 examination, the six months period begins after the announcement of the examination results for the first examination
 available after a student completes an applicable educational program.
- "Placement Rate Employed in the Field" is calculated by dividing the number of graduates gainfully employed in the field by the number of graduates available for employment.
- "Number of Graduates Taking Exam" is the number of graduates who took the first available exam in the reported calendar year.
- "First Available Exam Date" is the date for the first available exam after a student completed a program.
- "Passage Rate" is calculated by dividing the number of graduates who passed the exam by the number of graduates who took the reported licensing exam.
- "Number Who Passed First Available Exam" is the number of graduates who took and passed the first available licensing exam after completing the program.
- "Salary" is as reported by graduate or graduate's employer.



• "No Salary Information Reported" is the number of graduates for whom, after making reasonable attempts, the school was not able to obtain salary information.

STUDENT'S RIGHT TO CANCEL

- You have the right to cancel your agreement for a program of instruction, without any penalty or obligations, through attendance at the first class session or the seventh calendar day after enrollment (______ to _____), whichever is later. After the end of the cancellation period (______ to _____), you also have the right to stop school at any time; and you have the right to receive a pro-rata refund if you have completed 60 percent or less of the scheduled hours in the current payment period in your program through the last day of attendance.
- Cancellation may occur when the student provides a written notice of cancellation at the following address: PREMIERE CAREER COLLEGE 12901 Ramona Blvd., Irwindale, CA 91706. This can be done by mail or by hand delivery.
- 3. The written notice of cancellation, if sent by mail, is effective when deposited in the mail properly addressed with proper postage.
- 4. The written notice of cancellation need not take any particular form and, however expressed, it is effective if it shows that the student no longer wishes to be bound by the Enrollment Agreement.
- 5. If the Enrollment Agreement is cancelled, the School will refund the student any money paid, less \$75.00 non-refundable registration within 45 days after the notice of cancellation is received.



SCHOOL PERFORMANCE FACT SHEET CALENDAR YEARS 2019 & 2020

FINANCIAL RECORDS PROCESSING – 24 WEEKS

On-Time Completion Rates (Graduation Rates)

Includes data for the two calendar years prior to reporting.

Calendar	Number of Students	Students	Number of On-	On-Time
Year	Who Began the	Available for	Time	Completion Rate
	Program	Graduation	Graduates	
2019	4	4	2	50%
2020	4	4	2	50%

Student's Initials: _____ Date: _____

Initial only after you have had sufficient time to read and understand the information.

Job Placement Rates (includes data for the two calendar years prior to reporting)

Calendar Year	Number of Students Who Began the Program	Number of Graduates	Graduates Available for Employment	Graduates Employed in the Field	Placement Rate % Employed in the Field
2019	4	4	1	1	100%
2020	4	2	1	1	100%

You may obtain from the institution a list of the employment positions determined to be in the field for which a student received education and training. (626) 814-2080



Gainfully Employed Categories (includes data for the two calendar years prior to reporting)

Part-Time vs. Full-Time Employment

Calendar Year	Graduate Employed in the Field 20-29 Hours Per Week	Graduates Employed in the Field at Least 30 Hours Per Week	Total Graduates Employed in the Field
2019	0	1	1
2020	0	1	1

Single Position vs. Concurrent Aggregated Position

Calendar Year	Graduate Employed in the Field in a Single Position	Graduates Employed in the Field in Concurrent Aggregated Positions	Total Graduates Employed in the Field
2019	1	0	1
2020	1	0	1

Self-Employed / Freelance Positions

Calendar	Graduates Employed who are Self	Total Graduates Employed in the
Year	Employed or Working Freelance	Field
2019	0	1
2020	0	1



Institutional Employment

Calendar Year	Graduates Employed in the Field who are Employed by the Institution, an Employer Owned by the Institution, or an Employer who Shares Ownership with the Institution	Total Graduates Employed in the Field
2019	1	1
2020	0	1
Student's Initials	·· Date:	

Student's Initials: _____ Date: ____

Initial only after you have had sufficient time to read and understand the information.

License Examination Passage Rates (includes data for the two calendar years prior to reporting) Graduates from the *Financial Records Processing* program do not need to pass a state licensing

examination in order to work in the field.

Calendar Year	Number of Graduates in Caldendar Year	Number of Graduates Taking Exam	Number Who Passed First Available Exam	Number Who Failed First Available Exam	Passage Rate
2019	N/A	N/A	N/A	N/A	N/A
2020	N/A	N/A	N/A	N/A	N/A

Student's Initials: _____ Date: _____



Salary and Wage Information (includes data for the two calendar years prior to reporting)

Calendar Year	Graduates Available for Employment	Graduates Employed in Field	\$20,001 - \$25,000	\$35,001 - \$40,000	-	\$45,001 - \$50,000	No Salary Information Reported
2019	1	1	1	0	0	0	0
2020	1	1	1	0	0	0	0

A list of sources used to substantiate salary disclosures is available from the school. <u>To obtain a list please visit the</u> <u>Student and Employee Services Department for additional information.</u>

Student's Initials: _____ Date: _____

Initial only after you have had sufficient time to read and understand the information.

Cost of Educational Program

Total charges for the program for students completing on-time in **2019**: \$10,190.00. Additional charges may be incurred if the program is not completed on-time.

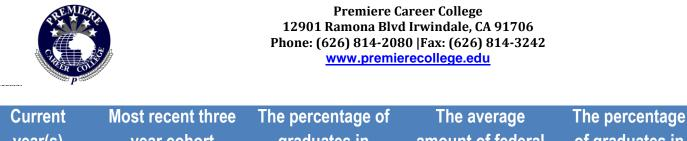
Total charges for the program for students completing on-time in **2020**: \$7,503.50. Additional charges may be incurred if the program is not completed on-time.

Student's Initials: _____ Date: _____

Initial only after you have had sufficient time to read and understand the information.

Federal Student Loan Debt

Published Revised: May 5, 2020 Page 4 of 7



year(s)	year cohort default rate, as reported by the United States Department of Education. ¹	graduates in 2019/20 who took out federal student loans to pay for this program.	amount of federal student loan debt of 2019/20 graduates who took out federal student loans at this institution.	of graduates in 2019/20 with federal student loans as calculated by the institution.
2019	2.3	66.67%	\$2,750.00	100%
2020	2.0	50%	\$5921.00	50%

¹The percentage of students who defaulted on their federal student loans is called the Cohort Default Rate (CDR). It shows the percentage of this school's students who were more than 270 days (9 months) behind on their federal student loans within three years of when the first payment was due. This is the most recent CDR reported by the U.S. Department of Education.

Student's Initials: _____ Date: _____

Initial only after you have had sufficient time to read and understand the information.

This fact sheet is filed with the Bureau for Private Postsecondary Education. Regardless of any information you may have relating to completion rates, placement rates, starting salaries, or license exam passage rates, this fact sheet contains the information as calculated pursuant to state law.

Any questions a student may have regarding this fact sheet that have not been satisfactorily answered by the institution may be directed to the Bureau for Private Postsecondary Education at 1747 N. Market Blvd, Suite 225, Sacramento, CA 95834, www.bppe.ca.gov, toll-free telephone number (888) 370-7589 or by fax (916) 263-1897.

Student Name - Print

Student Signature

Date

School Official

Date

Definitions

Published Revised: May 5, 2020 Page 5 of 7



- "Number of Students Who Began the Program" means the number of students who began a program who were scheduled to complete the program within 100% of the published program length within the reporting calendar year and excludes all students who cancelled during the cancellation period.
- "Students Available for Graduation" is the number of students who began the program minus the number of students who have died, been incarcerated, or been called to active military duty.
- "Number of On-time Graduates" is the number of students who completed the program within 100% of the published program length within the reporting calendar year.
- "On-time Completion Rate" is the number of on-time graduates divided by the number of students available for graduation.
- "150% Graduates" is the number of students who completed the program within 150% of the program length (includes on-time graduates).
- "150% Completion Rate" is the number of students who completed the program in the reported calendar year within 150% of the published program length, including on-time graduates, divided by the number of students available for graduation.
- "Graduates Available for Employment" means the number of graduates minus the number of graduates unavailable for employment.
- "Graduates Unavailable for Employment" means the graduates who, after graduation, die, become incarcerated, are called to active military duty, are international students that leave the United States or do not have a visa allowing employment in the United States, or are continuing their education in an accredited or bureau-approved postsecondary institution.
- "Graduates Employed in the Field" means graduates who beginning within six months after a student completes the
 applicable educational program are gainfully employed, whose employment has been reported, and for whom the
 institution has documented verification of employment. For occupations for which the state requires passing an
 examination, the six months period begins after the announcement of the examination results for the first examination
 available after a student completes an applicable educational program.
- "Placement Rate Employed in the Field" is calculated by dividing the number of graduates gainfully employed in the field by the number of graduates available for employment.
- "Number of Graduates Taking Exam" is the number of graduates who took the first available exam in the reported calendar year.
- "First Available Exam Date" is the date for the first available exam after a student completed a program.
- "Passage Rate" is calculated by dividing the number of graduates who passed the exam by the number of graduates who took the reported licensing exam.
- "Number Who Passed First Available Exam" is the number of graduates who took and passed the first available licensing exam after completing the program.
- "Salary" is as reported by graduate or graduate's employer. "No Salary Information Reported" is the number of graduates for whom, after making reasonable attempts, the school was not able to obtain salary information.



STUDENT'S RIGHT TO CANCEL

- You have the right to cancel your agreement for a program of instruction, without any penalty or obligations, through attendance at the first class session or the seventh calendar day after enrollment (______ to ______), whichever is later. After the end of the cancellation period (______ to ______), you also have the right to stop school at any time; and you have the right to receive a pro-rata refund if you have completed 60 percent or less of the scheduled hours in the current payment period in your program through the last day of attendance.
- Cancellation may occur when the student provides a written notice of cancellation at the following address: PREMIERE CAREER COLLEGE 12901 Ramona Blvd., Irwindale, CA 91706. This can be done by mail or by hand delivery.
- 3. The written notice of cancellation, if sent by mail, is effective when deposited in the mail properly addressed with proper postage.
- 4. The written notice of cancellation need not take any particular form and, however expressed, it is effective if it shows that the student no longer wishes to be bound by the Enrollment Agreement.
- 5. If the Enrollment Agreement is cancelled, the School will refund the student any money paid, less \$75.00 nonrefundable registration within 45 days after the notice of cancellation is received.



SCHOOL PERFORMANCE FACT SHEET CALENDAR YEARS 2019 & 2020

GENERAL OFFICE ASSISTANT/BUSINESS COMPUTER APPLICATION – 24 WEEKS

On-Time Completion Rates (Graduation Rates)

Includes data for the two calendar years prior to reporting.				
Calendar	Number of Students	Students	Number of On-	On-Time
Year	Who Began the	Available for	Time	Completion Rate
	Program	Graduation	Graduates	
2019	Program 3	Graduation 3	Graduates 2	67%

Student's Initials: _____ Date: _____

Initial only after you have had sufficient time to read and understand the information.

Students Completing Within 150% of the Published Program Length

Calendar Year	Number of Students Who Began the Program	Students Available for Graduation	150% Graduates	150% Completion Rate
2019	N/A	N/A	N/A	N/A
2020	4	4	3	75%

Student's Initials: _____ Date: _____



Job Placement Rates (includes data for the two calendar years prior to reporting)

Calendar Year	Number of Students Who Began the Program	Number of Graduates	Graduates Available for Employment	Graduates Employed in the Field	Placement Rate % Employed in the Field
2019	3	2	1	1	100%
2020	4	3	1	1	100%

You may obtain from the institution a list of the employment positions determined to be in the field for which a student received education and training. (626) 814-2080

Gainfully Employed Categories (includes data for the two calendar years prior to reporting)

Calendar Year	Graduate Employed in the Field 20-29 Hours Per Week	Graduates Employed in the Field at Least 30 Hours Per Week	Total Graduates Employed in the Field
2019	0	1	1
2020	0	1	1

Part-Time vs. Full-Time Employment

Single Position vs. Concurrent Aggregated Position

Calendar Year	Graduate Employed in the Field in a Single Position	Graduates Employed in the Field in Concurrent Aggregated Positions	Total Graduates Employed in the Field
2019	1	0	1
2020	1	0	1

Self-Employed / Freelance Positions



Calendar Year	Graduates Employed who are Self Employed or Working Freelance	Total Graduates Employed in the Field
2019	0	1
2020	0	1

Institutional Employment

Calendar Year	Graduates Employed in the Field who are Employed by the Institution, an Employer Owned by the Institution, or an Epmployer who Shares Ownership with the Institution	Total Graduates Employed in the Field
2019	0	1
2020	0	1

Student's Initials: _____ Date: _____

Initial only after you have had sufficient time to read and understand the information.

License Examination Passage Rates (includes data for the two calendar years prior to reporting) Graduates from the <u>General Office Assistant/Business Computer Applications</u> program do not need

	to pass a state l	icensing examinatio	n in order to work	in the field.	
Calendar	Number of	Number of	Number Who	Number Who	Passage
Year	Graduates in Caldendar Year	Graduates Taking Exam	Passed First Available	Failed First Available	Rate
		°	Exam	Exam	
2019	N/A	N/A	N/A	N/A	N/A
2019	IW/A	N/A	N/A	IW/A	NV/A

Student's Initials: _____ Date: _____

Initial only after you have had sufficient time to read and understand the information.

Salary and Wage Information (includes data for the two calendar years prior to reporting)



Calendar	Graduates	Graduates	\$20,001	\$35,001	\$40,001	\$45,001	No Salary
Year	Available for	Employed	-	-	-	-	Information
	Employment	in Field	\$25,000	\$40,000	\$45,000	\$50,000	Reported
2019	1	1	0	0	0	0	1
2020	1	1	1	0	0	0	0

A list of sources used to substantiate salary disclosures is available from the school. <u>To obtain a list please visit the</u> <u>Student and Employee Services Department for additional information.</u>

Student's Initials: _____ Date: _____

Initial only after you have had sufficient time to read and understand the information.

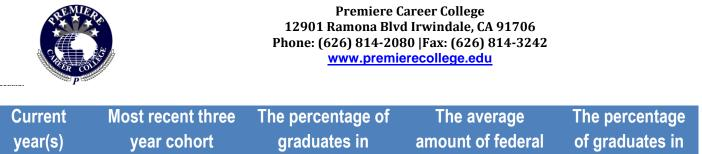
Cost of Educational Program

Total charges for the program for students completing on-time in **2019**: \$9,740.00. Additional charges may be incurred if the program is not completed on-time.

Total charges for the program for students completing on-time in **2020**: \$7,503.00. Additional charges may be incurred if the program is not completed on-time.

Student's Initials: _____ Date: _____ Initial only after you have had sufficient time to read and understand the information.

Federal Student Loan Debt



3,		default rate, as reported by the United State Department of Education. ¹	2019/20 who took out federal student loans to pay for this program.	student loan debt of 2019/20 graduates who took out federal student loans at	2019/20 with federal student loans as calculated by the institution.
				student loans at this institution.	institution.
	2019	2.3	0%	N/A	0%
	2020	2.0	0%	N/A	0%

¹The percentage of students who defaulted on their federal student loans is called the Cohort Default Rate (CDR). It shows the percentage of this school's students who were more than 270 days (9 months) behind on their federal student loans within three years of when the first payment was due. This is the most recent CDR reported by the U.S. Department of Education.

Student's Initials: _____ Date: _____

Initial only after you have had sufficient time to read and understand the information.

This fact sheet is filed with the Bureau for Private Postsecondary Education. Regardless of any information you may have relating to completion rates, placement rates, starting salaries, or license exam passage rates, this fact sheet contains the information as calculated pursuant to state law.

Any questions a student may have regarding this fact sheet that have not been satisfactorily answered by the institution may be directed to the Bureau for Private Postsecondary Education at 1747 N. Market Blvd, Suite 225, Sacramento, CA 95834, www.bppe.ca.gov, toll-free telephone number (888) 370-7589 or by fax (916) 263-1897.

Student Name - Print

Student Signature

Date

School Official

Date

Definitions

Published : Revised: May 5,2020 Page 5 of 8



- "Number of Students Who Began the Program" means the number of students who began a program who were scheduled to complete the program within 100% of the published program length within the reporting calendar year and excludes all students who cancelled during the cancellation period.
- "Students Available for Graduation" is the number of students who began the program minus the number of students who have died, been incarcerated, or been called to active military duty.
- "Number of On-time Graduates" is the number of students who completed the program within 100% of the published program length within the reporting calendar year.
- "On-time Completion Rate" is the number of on-time graduates divided by the number of students available for graduation.
- "150% Graduates" is the number of students who completed the program within 150% of the program length (includes on-time graduates).
- "150% Completion Rate" is the number of students who completed the program in the reported calendar year within 150% of the published program length, including on-time graduates, divided by the number of students available for graduation.
- "Graduates Available for Employment" means the number of graduates minus the number of graduates unavailable for employment.
- "Graduates Unavailable for Employment" means the graduates who, after graduation, die, become incarcerated, are called to active military duty, are international students that leave the United States or do not have a visa allowing employment in the United States, or are continuing their education in an accredited or bureau-approved postsecondary institution.
- "Graduates Employed in the Field" means graduates who beginning within six months after a student completes the
 applicable educational program are gainfully employed, whose employment has been reported, and for whom the
 institution has documented verification of employment. For occupations for which the state requires passing an
 examination, the six months period begins after the announcement of the examination results for the first examination
 available after a student completes an applicable educational program.
- "Placement Rate Employed in the Field" is calculated by dividing the number of graduates gainfully employed in the field by the number of graduates available for employment.
- "Number of Graduates Taking Exam" is the number of graduates who took the first available exam in the reported calendar year.
- "First Available Exam Date" is the date for the first available exam after a student completed a program.
- "Passage Rate" is calculated by dividing the number of graduates who passed the exam by the number of graduates who took the reported licensing exam.
- "Number Who Passed First Available Exam" is the number of graduates who took and passed the first available licensing exam after completing the program.
- "Salary" is as reported by graduate or graduate's employer.



• "No Salary Information Reported" is the number of graduates for whom, after making reasonable attempts, the school was not able to obtain salary information.



STUDENT'S RIGHT TO CANCEL

- You have the right to cancel your agreement for a program of instruction, without any penalty or obligations, through attendance at the first class session or the seventh calendar day after enrollment (______ to _____), whichever is later. After the end of the cancellation period (______ to _____), you also have the right to stop school at any time; and you have the right to receive a pro-rata refund if you have completed 60 percent or less of the scheduled hours in the current payment period in your program through the last day of attendance.
- Cancellation may occur when the student provides a written notice of cancellation at the following address: PREMIERE CAREER COLLEGE 12901 Ramona Blvd., Irwindale, CA 91706. This can be done by mail or by hand delivery.
- 3. The written notice of cancellation, if sent by mail, is effective when deposited in the mail properly addressed with proper postage.
- 4. The written notice of cancellation need not take any particular form and, however expressed, it is effective if it shows that the student no longer wishes to be bound by the Enrollment Agreement.
- 5. If the Enrollment Agreement is cancelled, the School will refund the student any money paid, less \$75.00 nonrefundable registration within 45 days after the notice of cancellation is received.



SCHOOL PERFORMANCE FACT SHEET CALENDAR YEARS 2019 & 2020

HOSPITAL CENTRAL SERVICE TECHNICIAN – 30 WEEKS

On-Time Completion Rates (Graduation Rates)

Includes data for the two calendar years prior to reporting.								
Calendar	Number of Students Students Number of On- On-Time							
Year	Who Began the	Time	Completion Rate					
	Program	Graduation	Graduates					
2019	Program 49	Graduation 49	Graduates 31	63%				

Student's Initials: _____ Date: _____

Initial only after you have had sufficient time to read and understand the information.

Students Completing Within 150% of the Published Program Length

Calendar	Number of Students	Students	150%	150%
Year	Who Began the Program	Available for Graduation	Graduates	Completion Rate
2019	49	49	43	88%
2020	20	20	15	75%

Student's Initials: _____ Date: _____



Job Placement Rates (includes data for the two calendar years prior to reporting)

Calendar Year	Number of Students Who Began the Program	Number of Graduates	Graduates Available for Employment	Graduates Employed in the Field	Placement Rate % Employed in the Field
2019	49	43	40	29	73%
2020	20	16	12	9	75%

You may obtain from the institution a list of the employment positions determined to be in the field for which a student received education and training. (626) 814-2080

Gainfully Employed Categories (includes data for the two calendar years prior to reporting)

Part-Time vs. Full-Time Employment

Calendar	Graduate Employed	Graduates Employed in the	Total Graduates
Year	in the Field 20-29	Field at Least 30 Hours Per	Employed in the Field
	Hours Per Week	Week	
2019	0	29	29
2020	0	9	9

Single Position vs. Concurrent Aggregated Position

Calendar Year	Graduate Employed in the Field in a Single Position	Graduates Employed in the Field in Concurrent Aggregated Positions	Total Graduates Employed in the Field
2019	29	0	29
2020	9	0	9

Self-Employed / Freelance Positions

Calendar	Graduates Employed who are Self	Total Graduates Employed in the
Year	Employed or Working Freelance	Field
2019	0	29

Published : Revised: May 5, 2020 Page 2 of 7

	12901 Ramona B Phone: (626) 814-2	Premiere Career College 12901 Ramona Blvd Irwindale, CA 91706 Phone: (626) 814-2080 Fax: (626) 814-3242 <u>www.premierecollege.edu</u>			
2020	0	9			
Institutional Employment					
Calendar					
Calendar Year	Institutional Employ Graduates Employed in the Field who are Employed by the Institution, an Employer Owned by the Institution, or an Epmployer who Shares Ownership with the Institution	<u>yment</u> Total Graduates Employed in the Field			
	Graduates Employed in the Field who are Employed by the Institution, an Employer Owned by the Institution, or an Epmployer who Shares Ownership	Total Graduates Employed in the			

Student's Initials: _____ Date: _____

Initial only after you have had sufficient time to read and understand the information.

License Examination Passage Rates (includes data for the two calendar years prior to reporting) Graduates from the <u>Hospital Central Service Technician</u> program do not need to pass a state licensing examination in order to work in the field.

Calendar Year	Number of Graduates in Caldendar Year	Number of Graduates Taking Exam	Number Who Passed First Available Exam	Number Who Failed First Available Exam	Passage Rate
2019	N/A	N/A	Exam N/A	Exam N/A	N/A
2020	N/A	N/A	N/A	N/A	N/A

Student's Initials: _____ Date: _____



Salary and Wage Information (includes data for the two calendar years prior to reporting)

Calendar	Graduates	Graduates	\$20,001	\$35,001	\$40,001	\$45,001	No Salary
Year	Available for	Employed	-	-	-	-	Information
	Employment	in Field	\$25,000	\$40,000	\$45,000	\$50,000	Reported
2019	37	29	0	11	8	0	10
2020	12	9	2	3	0	0	4

A list of sources used to substantiate salary disclosures is available from the school. <u>To obtain a list please visit the</u> <u>Student and Employee Services Department for additional information.</u>

Student's Initials: _____ Date: _____

Initial only after you have had sufficient time to read and understand the information.

Cost of Educational Program

Total charges for the program for students completing on-time in **2019**: **\$11,555.00**. Additional charges may be incurred if the program is not completed on-time.

Total charges for the program for students completing on-time in **2020**: **\$11,560.50**. Additional charges may be incurred if the program is not completed on-time.

Student's Initials: _____ Date: _____



Federal Student Loan Debt

Current year(s)	Most recent three year cohort default rate, as reported by the United State Department of Education. ¹	The percentage of graduates in 2019/20 who took out federal student loans to pay for this program.	The average amount of federal student loan debt of 2019/20 graduates who took out federal student loans at this institution.	The percentage of graduates in 2019/20 with federal student loans as calculated by the institution.
2019	23	90%	\$5,415	90%
2020	20.	95%	6448.33	75%

¹The percentage of students who defaulted on their federal student loans is called the Cohort Default Rate (CDR). It shows the percentage of this school's students who were more than 270 days (9 months) behind on their federal student loans within three years of when the first payment was due. This is the most recent CDR reported by the U.S. Department of Education.

Student's Initials: _____ Date: _____

Initial only after you have had sufficient time to read and understand the information.

This fact sheet is filed with the Bureau for Private Postsecondary Education. Regardless of any information you may have relating to completion rates, placement rates, starting salaries, or license exam passage rates, this fact sheet contains the information as calculated pursuant to state law.

Any questions a student may have regarding this fact sheet that have not been satisfactorily answered by the institution may be directed to the Bureau for Private Postsecondary Education at 1747 N. Market Blvd, Suite 225, Sacramento, CA 95834, www.bppe.ca.gov, toll-free telephone number (888) 370-7589 or by fax (916) 263-1897.

Student Name - Print

Student Signature

Date

School Official

Date

Published : Revised: May 5, 2020 Page 5 of 7



Definitions

- "Number of Students Who Began the Program" means the number of students who began a program who were scheduled to complete the program within 100% of the published program length within the reporting calendar year and excludes all students who cancelled during the cancellation period.
- "Students Available for Graduation" is the number of students who began the program minus the number of students who have died, been incarcerated, or been called to active military duty.
- "Number of On-time Graduates" is the number of students who completed the program within 100% of the published program length within the reporting calendar year.
- "On-time Completion Rate" is the number of on-time graduates divided by the number of students available for graduation.
- "150% Graduates" is the number of students who completed the program within 150% of the program length (includes on-time graduates).
- "150% Completion Rate" is the number of students who completed the program in the reported calendar year within 150% of the published program length, including on-time graduates, divided by the number of students available for graduation.
- "Graduates Available for Employment" means the number of graduates minus the number of graduates unavailable for employment.
- "Graduates Unavailable for Employment" means the graduates who, after graduation, die, become incarcerated, are called to active military duty, are international students that leave the United States or do not have a visa allowing employment in the United States, or are continuing their education in an accredited or bureau-approved postsecondary institution.
- "Graduates Employed in the Field" means graduates who beginning within six months after a student completes the
 applicable educational program are gainfully employed, whose employment has been reported, and for whom the
 institution has documented verification of employment. For occupations for which the state requires passing an
 examination, the six months period begins after the announcement of the examination results for the first examination
 available after a student completes an applicable educational program.
- "Placement Rate Employed in the Field" is calculated by dividing the number of graduates gainfully employed in the field by the number of graduates available for employment.
- "Number of Graduates Taking Exam" is the number of graduates who took the first available exam in the reported calendar year.
- "First Available Exam Date" is the date for the first available exam after a student completed a program.
- "Passage Rate" is calculated by dividing the number of graduates who passed the exam by the number of graduates who took the reported licensing exam.
- "Number Who Passed First Available Exam" is the number of graduates who took and passed the first available licensing exam after completing the program.



- "Salary" is as reported by graduate or graduate's employer.
- "No Salary Information Reported" is the number of graduates for whom, after making reasonable attempts, the school was not able to obtain salary information.

STUDENT'S RIGHT TO CANCEL

- You have the right to cancel your agreement for a program of instruction, without any penalty or obligations, through attendance at the first class session or the seventh calendar day after enrollment (______ to _____), whichever is later. After the end of the cancellation period (______ to _____), you also have the right to stop school at any time; and you have the right to receive a pro-rata refund if you have completed 60 percent or less of the scheduled hours in the current payment period in your program through the last day of attendance.
- Cancellation may occur when the student provides a written notice of cancellation at the following address: PREMIERE CAREER COLLEGE 12901 Ramona Blvd., Irwindale, CA 91706. This can be done by mail or by hand delivery.
- 3. The written notice of cancellation, if sent by mail, is effective when deposited in the mail properly addressed with proper postage.
- 4. The written notice of cancellation need not take any particular form and, however expressed, it is effective if it shows that the student no longer wishes to be bound by the Enrollment Agreement.
- 5. If the Enrollment Agreement is cancelled, the School will refund the student any money paid, less \$75.00 nonrefundable registration within 45 days after the notice of cancellation is received.



SCHOOL PERFORMANCE FACT SHEET CALENDAR YEARS 2019 & 2020

MEDICAL ASSISTANT FRONT OFFICE – 28 WEEKS

On-Time Completion Rates (Graduation Rates)

Includes data for the two calendar years prior to reporting.

Calendar	Number of Students	Students	Number of On-	On-Time
Year	Who Began the	Available for	Time	Completion Rate
	Program	Graduation	Graduates	
2019	0	0	0	0
2020	0	0	0	0

Student's Initials: _____ Date: _____

Initial only after you have had sufficient time to read and understand the information.

Students Completing Within 150% of the Published Program Length

Calendar Year	Number of Students Who Began the Program	Students Available for Graduation	150% Graduates	150% Completion Rate
2019	0	0	0	0
2020	0	0	0	0

Student's Initials: _____ Date: _____



Job Placement Rates (includes data for the two calendar years prior to reporting)

Calendar Year	Number of Students Who Began the Program	Number of Graduates	Graduates Available for Employment	Graduates Employed in the Field	Placement Rate % Employed in the Field
2019	0	0	0	0	0
2020	0	0	0	0	0

You may obtain from the institution a list of the employment positions determined to be in the field for which a student received education and training. (626) 814-2080

Student's Initials: _____ Date: _____

Initial only after you have had sufficient time to read and understand the information.

Gainfully Employed Categories (includes data for the two calendar years prior to reporting)

Part-Time vs. Full-Time Employment

Calendar	Graduate Employed	Graduates Employed in the	Total Graduates
Year	in the Field 20-29	Field at Least 30 Hours Per	Employed in the Field
	Hours Per Week	Week	
2019	0	0	0
2020	0	0	0

Single Position vs. Concurrent Aggregated Position



Calendar Year	Graduate Employed in the Field in a Single Position	Graduates Employed in the Field in Concurrent Aggregated Positions	Total Graduates Employed in the Field
2019	0	0	0
2020	0	0	0

Self-Employed / Freelance Positions

Calendar	Graduates Employed who are Self	Total Graduates Employed in the
Year	Employed or Working Freelance	Field
2019	0	0
2020	0	0

Institutional Employment

Calendar Year	Graduates Employed in the Field who are Employed by the Institution, an Employer Owned by the Institution, or an Epmployer who Shares Ownership with the Institution	Total Graduates Employed in the Field
2019	0	0
2020	0	0

Student's Initials: _____ Date: _____



License Examination Passage Rates (includes data for the two calendar years prior to reporting)

Graduates from the <u>Medical Assistant Front Office</u> program do not need to pass a state licensing

Calendar Year	Number of Graduates in Caldendar Year	Number of Graduates Taking Exam	Number Who Passed First Available Exam	Number Who Failed First Available Exam	Passage Rate
2019	N/A	N/A	N/A	N/A	N/A
2020	N/A	N/A	N/A	N/A	N/A

Student's Initials: _____ Date: _____

Initial only after you have had sufficient time to read and understand the information.

Salary and Wage Information (includes data for the two calendar years prior to reporting)

Calendar	Graduates	Graduates	\$20,001	\$35,001	\$40,001	\$45,001	No Salary
Year	Available for	Employed	-	-	-	-	Information
	Employment	in Field	\$25,000	\$40,000	\$45,000	\$50,000	Reported
2019	0	0	0	0	0	0	0
2020	0	0	0	0	0	0	0

A list of sources used to substantiate salary disclosures is available from the school. <u>To obtain a list please visit the</u> <u>Student and Employee Services Department for additional information.</u>

Student's Initials: _____ Date: _____



Cost of Educational Program

Total charges for the program for students completing on-time in **2019**: \$13,345.00. Additional charges may be incurred if the program is not completed on-time.

Total charges for the program for students completing on-time in **2020**: \$9,504.00. Additional charges may be incurred if the program is not completed on-time.

Student's Initials: _____ Date: _____

Initial only after you have had sufficient time to read and understand the information.

Federal Student Loan Debt								
Current year(s)	Most recent three year cohort default rate, as reported by the United State Department of Education. ¹	The percentage of graduates in 2019/20 who took out federal student loans to pay for this program.	The average amount of federal student loan debt of 2019/20 graduates who took out federal student loans at this institution.	The percentage of graduates in 2019/20 with federal student loans as calculated by the institution.				
2019	2.3%	0	0	0				
2020	2.0	0	0	0				

¹The percentage of students who defaulted on their federal student loans is called the Cohort Default Rate (CDR). It shows the percentage of this school's students who were more than 270 days (9 months) behind on their federal student loans within three years of when the first payment was due. This is the most recent CDR reported by the U.S. Department of Education.

Student's Initials: _____ Date: _____

Initial only after you have had sufficient time to read and understand the information.

This fact sheet is filed with the Bureau for Private Postsecondary Education. Regardless of any information you may have relating to completion rates, placement rates, starting salaries, or license exam passage rates, this fact sheet contains the information as calculated pursuant to state law.



Any questions a student may have regarding this fact sheet that have not been satisfactorily answered by the institution may be directed to the Bureau for Private Postsecondary Education at 1747 N. Market Blvd, Suite 225, Sacramento, CA 95834, www.bppe.ca.gov, toll-free telephone number (888) 370-7589 or by fax (916) 263-1897.

Student Name - Print

Student Signature

Date

School Official

Date

Published Revised: May 5, 2020 Page 6 of 8



Definitions

- "Number of Students Who Began the Program" means the number of students who began a program who were scheduled to complete the program within 100% of the published program length within the reporting calendar year and excludes all students who cancelled during the cancellation period.
- "Students Available for Graduation" is the number of students who began the program minus the number of students who have died, been incarcerated, or been called to active military duty.
- "Number of On-time Graduates" is the number of students who completed the program within 100% of the published program length within the reporting calendar year.
- "On-time Completion Rate" is the number of on-time graduates divided by the number of students available for graduation.
- "150% Graduates" is the number of students who completed the program within 150% of the program length (includes on-time graduates).
- "150% Completion Rate" is the number of students who completed the program in the reported calendar year within 150% of the published program length, including on-time graduates, divided by the number of students available for graduation.
- "Graduates Available for Employment" means the number of graduates minus the number of graduates unavailable for employment.
- "Graduates Unavailable for Employment" means the graduates who, after graduation, die, become incarcerated, are called to active military duty, are international students that leave the United States or do not have a visa allowing employment in the United States, or are continuing their education in an accredited or bureau-approved postsecondary institution.
- "Graduates Employed in the Field" means graduates who beginning within six months after a student completes the
 applicable educational program are gainfully employed, whose employment has been reported, and for whom the
 institution has documented verification of employment. For occupations for which the state requires passing an
 examination, the six months period begins after the announcement of the examination results for the first examination
 available after a student completes an applicable educational program.
- "Placement Rate Employed in the Field" is calculated by dividing the number of graduates gainfully employed in the field by the number of graduates available for employment.
- "Number of Graduates Taking Exam" is the number of graduates who took the first available exam in the reported calendar year.
- "First Available Exam Date" is the date for the first available exam after a student completed a program.
- "Passage Rate" is calculated by dividing the number of graduates who passed the exam by the number of graduates who took the reported licensing exam.
- "Number Who Passed First Available Exam" is the number of graduates who took and passed the first available licensing exam after completing the program.
- "Salary" is as reported by graduate or graduate's employer.



• "No Salary Information Reported" is the number of graduates for whom, after making reasonable attempts, the school was not able to obtain salary information.

STUDENT'S RIGHT TO CANCEL

- You have the right to cancel your agreement for a program of instruction, without any penalty or obligations, through attendance at the first class session or the seventh calendar day after enrollment (______ to _____), whichever is later. After the end of the cancellation period (______ to _____), you also have the right to stop school at any time; and you have the right to receive a pro-rata refund if you have completed 60 percent or less of the scheduled hours in the current payment period in your program through the last day of attendance.
- Cancellation may occur when the student provides a written notice of cancellation at the following address: PREMIERE CAREER COLLEGE 12901 Ramona Blvd., Irwindale, CA 91706. This can be done by mail or by hand delivery.
- 3. The written notice of cancellation, if sent by mail, is effective when deposited in the mail properly addressed with proper postage.
- 4. The written notice of cancellation need not take any particular form and, however expressed, it is effective if it shows that the student no longer wishes to be bound by the Enrollment Agreement.
- 5. If the Enrollment Agreement is cancelled, the School will refund the student any money paid, less \$75.00 nonrefundable registration within 45 days after the notice of cancellation is received.



SCHOOL PERFORMANCE FACT SHEET CALENDAR YEARS 2019 & 2020

MEDICAL ASSISTANT FRONT AND BACK OFFICE – 34 WEEKS

On-Time Completion Rates (Graduation Rates)

Includes data for the two calendar years prior to reporting.							
Calendar	Number of Students Students Number of On- On-Time						
Year	Who Began the	Available for	Time	Completion Rate			
	Program	Graduation	Graduates				
2019	Program 9	Graduation 9	Graduates 5	56%			

Student's Initials: _____ Date: _____

Initial only after you have had sufficient time to read and understand the information.

Students Completing Within 150% of the Published Program Length

Calendar Year	Number of Students Who Began the Program	Students Available for Graduation	150% Graduates	150% Completion Rate
2019	9	9	6	67%
2020	11	11	8	73%

Student's Initials: _____ Date: _____



Job Placement Rates (includes data for the two calendar years prior to reporting)

Calendar Year	Number of Students Who Began the Program	Number of Graduates	Graduates Available for Employment	Graduates Employed in the Field	Placement Rate % Employed in the Field
2019	9	6	6	6	100%
2020	11	8	8	8	100%

You may obtain from the institution a list of the employment positions determined to be in the field for which a student received education and training. (626) 814-2080

Gainfully Employed Categories (includes data for the two calendar years prior to reporting)

Part-Time vs. Full-Time Employment

Calendar Year	Graduate Employed in the Field 20-29 Hours Per Week	Graduates Employed in the Field at Least 30 Hours Per Week	Total Graduates Employed in the Field
2019	0	6	6
2020	0	8	8

Single Position vs. Concurrent Aggregated Position

Calendar Year	Graduate Employed in the Field in a Single Position	Graduates Employed in the Field in Concurrent Aggregated Positions	Total Graduates Employed in the Field
2019	6	0	6
2020	8	0	8



Self-Employed / Freelance Positions

Calendar	Graduates Employed who are Self	Total Graduates Employed in the				
Year	Employed or Working Freelance	Field				
2019	0	6				
2020	0	8				
	Institutional Employment					
Calendar	Graduates Employed in the Field who	Total Graduates Employed in the				
Year	are Employed by the Institution, an	Field				
	Employer Owned by the Institution, or					
	an Epmployer who Shares Ownership					
	with the Institution					
2019	0	6				
2020	0	8				

Student's Initials: _____ Date: _____

Initial only after you have had sufficient time to read and understand the information.

License Examination Passage Rates (includes data for the two calendar years prior to reporting)

Graduates from the <u>Medical Assistant Front and Back Office</u> program do not need to pass a state licensing examination in order to work in the field.

Calendar	Number of	Number of	Number Who	Number Who	Passage
Year	Graduates in	Graduates	Passed First	Failed First	Rate
	Caldendar Year	Taking Exam	Available	Available	
			Exam	Exam	
2019	N/A	N/A	N/A	N/A	N/A



Student's Initials: _____ Date: _____

Initial only after you have had sufficient time to read and understand the information.

Salary and Wage Information (includes data for the two calendar years prior to reporting)

Calendar Year	Graduates Available for Employment	Graduates Employed in Field	\$20,001 - \$25,000	\$35,001 - \$40,000	\$40,001 - \$45,000	\$45,001 - \$50,000	No Salary Information Reported
2019	6	6	0	0	0	0	0
							_

A list of sources used to substantiate salary disclosures is available from the school. <u>To obtain a list please visit the</u> <u>Student and Employee Services Department for additional information.</u>

Student's Initials: _____ Date: _____

Initial only after you have had sufficient time to read and understand the information.

Cost of Educational Program

Total charges for the program for students completing on-time in **2019**: \$15,395.00. Additional charges may be incurred if the program is not completed on-time.

Total charges for the program for students completing on-time in **2020**: \$10,005.00. Additional charges may be incurred if the program is not completed on-time.

Student's Initials: _____ Date: _____



Federal Student Loan Debt

Current year(s)	Most recent three year cohort default rate, as reported by the United State Department of Education. ¹	The percentage of graduates in 2019/20 who took out federal student loans to pay for this program.	The average amount of federal student loan debt of 2019/20 graduates who took out federal student loans at this institution.	The percentage of graduates in 2019/20 with federal student loans as calculated by the institution.
2019	2.3	85%	\$10,748.00	100%
2020	2.0	73%	\$8,007.00	78%

¹The percentage of students who defaulted on their federal student loans is called the Cohort Default Rate (CDR). It shows the percentage of this school's students who were more than 270 days (9 months) behind on their federal student loans within three years of when the first payment was due. This is the most recent CDR reported by the U.S. Department of Education.

Student's Initials: _____ Date: _____

Initial only after you have had sufficient time to read and understand the information.

This fact sheet is filed with the Bureau for Private Postsecondary Education. Regardless of any information you may have relating to completion rates, placement rates, starting salaries, or license exam passage rates, this fact sheet contains the information as calculated pursuant to state law.

Any questions a student may have regarding this fact sheet that have not been satisfactorily answered by the institution may be directed to the Bureau for Private Postsecondary Education at 1747 N. Market Blvd, Suite 225, Sacramento, CA 95834, www.bppe.ca.gov, toll-free telephone number (888) 370-7589 or by fax (916) 263-1897.

Student Name - Print

Published : November 27, 2019 Revised: May 5, 2020 Page 5 of 8



Student Signature

School Official

Date

Date

Definitions

- "Number of Students Who Began the Program" means the number of students who began a program who were scheduled to complete the program within 100% of the published program length within the reporting calendar year and excludes all students who cancelled during the cancellation period.
- "Students Available for Graduation" is the number of students who began the program minus the number of students who have died, been incarcerated, or been called to active military duty.
- "Number of On-time Graduates" is the number of students who completed the program within 100% of the published program length within the reporting calendar year.
- "On-time Completion Rate" is the number of on-time graduates divided by the number of students available for graduation.
- "150% Graduates" is the number of students who completed the program within 150% of the program length (includes on-time graduates).
- "150% Completion Rate" is the number of students who completed the program in the reported calendar year within 150% of the published program length, including on-time graduates, divided by the number of students available for graduation.
- "Graduates Available for Employment" means the number of graduates minus the number of graduates unavailable for employment.
- "Graduates Unavailable for Employment" means the graduates who, after graduation, die, become incarcerated, are called to active military duty, are international students that leave the United States or do not have a visa allowing employment in the United States, or are continuing their education in an accredited or bureau-approved postsecondary institution.
- "Graduates Employed in the Field" means graduates who beginning within six months after a student completes the
 applicable educational program are gainfully employed, whose employment has been reported, and for whom the
 institution has documented verification of employment. For occupations for which the state requires passing an
 examination, the six months period begins after the announcement of the examination results for the first examination
 available after a student completes an applicable educational program.
- "Placement Rate Employed in the Field" is calculated by dividing the number of graduates gainfully employed in the field by the number of graduates available for employment.
- "Number of Graduates Taking Exam" is the number of graduates who took the first available exam in the reported calendar year.



- "First Available Exam Date" is the date for the first available exam after a student completed a program.
- "Passage Rate" is calculated by dividing the number of graduates who passed the exam by the number of graduates who took the reported licensing exam.
- "Number Who Passed First Available Exam" is the number of graduates who took and passed the first available licensing exam after completing the program.
- "Salary" is as reported by graduate or graduate's employer.
- "No Salary Information Reported" is the number of graduates for whom, after making reasonable attempts, the school was not able to obtain salary information.



STUDENT'S RIGHT TO CANCEL

- You have the right to cancel your agreement for a program of instruction, without any penalty or obligations, through attendance at the first class session or the seventh calendar day after enrollment (______ to _____), whichever is later. After the end of the cancellation period (______ to _____), you also have the right to stop school at any time; and you have the right to receive a pro-rata refund if you have completed 60 percent or less of the scheduled hours in the current payment period in your program through the last day of attendance.
- Cancellation may occur when the student provides a written notice of cancellation at the following address: PREMIERE CAREER COLLEGE 12901 Ramona Blvd., Irwindale, CA 91706. This can be done by mail or by hand delivery.
- 3. The written notice of cancellation, if sent by mail, is effective when deposited in the mail properly addressed with proper postage.
- 4. The written notice of cancellation need not take any particular form and, however expressed, it is effective if it shows that the student no longer wishes to be bound by the Enrollment Agreement.
- 5. If the Enrollment Agreement is cancelled, the School will refund the student any money paid, less \$75.00 nonrefundable registration within 45 days after the notice of cancellation is received.



SCHOOL PERFORMANCE FACT SHEET CALENDAR YEARS 2019 & 2020

SURGICAL TECHNICIAN – 54 WEEKS

On-Time Completion Rates (Graduation Rates)

Includes data for the two calendar years prior to reporting.

Calendar	Number of Students	Students	Number of On-	On-Time
Year	Who Began the	Available for	Time	Completion Rate
	Program	Graduation	Graduates	
2019	32	32	23	72%
2020	25	25	7	28%

Student's Initials: _____ Date: _____

Initial only after you have had sufficient time to read and understand the information.

Students Completing Within 150% of the Published Program Length

Calendar Year	Number of Students Who Began the Program	Students Available for Graduation	150% Graduates	150% Completion Rate
2019	32	32	26	81%
2020	25	25	16	64%

Student's Initials: _____ Date: _____



Job Placement Rates (includes data for the two calendar years prior to reporting)

Calendar Year	Number of Students Who Began the Program	Number of Graduates	Graduates Available for Employment	Graduates Employed in the Field	Placement Rate % Employed in the Field
2019	32	26	19	15	79%
2020	25	16	14	12	86%

You may obtain from the institution a list of the employment positions determined to be in the field for which a student received education and training. (626) 814-2080

Gainfully Employed Categories (includes data for the two calendar years prior to reporting)

Calendar Year	Graduate Employed in the Field 20-29 Hours Per Week	Graduates Employed in the Field at Least 30 Hours Per Week	Total Graduates Employed in the Field
2019	0	15	15
2020	0	12	12

Part-Time vs. Full-Time Employment

Single Position vs. Concurrent Aggregated Position

Calendar Year	Graduate Employed in the Field in a Single Position	Graduates Employed in the Field in Concurrent Aggregated Positions	Total Graduates Employed in the Field
2019	15	0	15
2020	12	0	12

Self-Employed / Freelance Positions

Calendar	Graduates Employed who are Self	Total Graduates Employed in the
Year	Employed or Working Freelance	Field
2019	0	15
2020	0	12



Institutional Employment

Calendar	Graduates Employed in the Field who	Total Graduates Employed in the
Year	are Employed by the Institution, an Employer Owned by the Institution, or an Epmployer who Shares Ownership with the Institution	Field
2019	0	15
2020	0	12

Student's Initials: _____ Date: _____

Initial only after you have had sufficient time to read and understand the information.

License Examination Passage Rates (includes data for the two calendar years prior to reporting)

Graduates from the <u>Surgical Technician</u> program do not need to pass a state licensing examination in order to work in the field.

Calendar Year	Number of Graduates in Caldendar Year	Number of Graduates Taking Exam	Number Who Passed First Available Exam	Number Who Failed First Available Exam	Passage Rate
2019	N/A	N/A	N/A	N/A	N/A
2020	N/A	N/A	N/A	N/A	N/A

Student's Initials: _____ Date: _____



Salary and Wage Information (includes data for the two calendar years prior to reporting)

Calendar	Graduates	Graduates	\$20,001	\$35,001	\$40,001	\$45,001	No Salary
Year	Available for	Employed	-	-	-	-	Information
	Employment	in Field	\$25,000	\$40,000	\$45,000	\$50,000	Reported
2019	19	15	0	0	0	0	0
2020	14	12	0	6	0	0	6

A list of sources used to substantiate salary disclosures is available from the school. <u>To obtain a list please visit the</u> <u>Student and Employee Services Department for additional information.</u>

Student's Initials: _____ Date: _____

Initial only after you have had sufficient time to read and understand the information.

Cost of Educational Program

Total charges for the program for students completing on-time in **2019**: \$23,255.00. Additional charges may be incurred if the program is not completed on-time.

Total charges for the program for students completing on-time in **2020**: \$23,255.00. Additional charges may be incurred if the program is not completed on-time.

Student's Initials: _____ Date: _____



Federal Student Loan Debt

Current years(s)	Most recent three year cohort default rate, as reported by the United State Department of Education. ¹	The percentage of graduates in 2019/20 who took out federal student loans to pay for this program.	The average amount of federal student loan debt of 2019/20 graduates who took out federal student loans at this institution.	The percentage of graduates in 2019/20 with federal student loans as calculated by the institution.
2019	2.3	92.68%	\$10,951.00	93%
2020	2.0	96%	\$13,595.13	94%

¹The percentage of students who defaulted on their federal student loans is called the Cohort Default Rate (CDR). It shows the percentage of this school's students who were more than 270 days (9 months) behind on their federal student loans within three years of when the first payment was due. This is the most recent CDR reported by the U.S. Department of Education.

Student's Initials: _____ Date: _____

Initial only after you have had sufficient time to read and understand the information.

This fact sheet is filed with the Bureau for Private Postsecondary Education. Regardless of any information you may have relating to completion rates, placement rates, starting salaries, or license exam passage rates, this fact sheet contains the information as calculated pursuant to state law.

Any questions a student may have regarding this fact sheet that have not been satisfactorily answered by the institution may be directed to the Bureau for Private Postsecondary Education at 1747 N. Market Blvd, Suite 225, Sacramento, CA 95834, www.bppe.ca.gov, toll-free telephone number (888) 370-7589 or by fax (916) 263-1897.

Student Name - Print

Student Signature

Date

Published : Revised: May 5, 2020 Page 5 of 7



School Official

Date

Definitions

- "Number of Students Who Began the Program" means the number of students who began a program who were scheduled to complete the program within 100% of the published program length within the reporting calendar year and excludes all students who cancelled during the cancellation period.
- "Students Available for Graduation" is the number of students who began the program minus the number of students who have died, been incarcerated, or been called to active military duty.
- "Number of On-time Graduates" is the number of students who completed the program within 100% of the published program length within the reporting calendar year.
- "On-time Completion Rate" is the number of on-time graduates divided by the number of students available for graduation.
- "150% Graduates" is the number of students who completed the program within 150% of the program length (includes on-time graduates).
- "150% Completion Rate" is the number of students who completed the program in the reported calendar year within 150% of the published program length, including on-time graduates, divided by the number of students available for graduation.
- "Graduates Available for Employment" means the number of graduates minus the number of graduates unavailable for employment.
- "Graduates Unavailable for Employment" means the graduates who, after graduation, die, become incarcerated, are called to active military duty, are international students that leave the United States or do not have a visa allowing employment in the United States, or are continuing their education in an accredited or bureau-approved postsecondary institution.
- "Graduates Employed in the Field" means graduates who beginning within six months after a student completes the
 applicable educational program are gainfully employed, whose employment has been reported, and for whom the
 institution has documented verification of employment. For occupations for which the state requires passing an
 examination, the six months period begins after the announcement of the examination results for the first examination
 available after a student completes an applicable educational program.
- "Placement Rate Employed in the Field" is calculated by dividing the number of graduates gainfully employed in the field by the number of graduates available for employment.
- "Number of Graduates Taking Exam" is the number of graduates who took the first available exam in the reported calendar year.
- "First Available Exam Date" is the date for the first available exam after a student completed a program.
- "Passage Rate" is calculated by dividing the number of graduates who passed the exam by the number of graduates who took the reported licensing exam.
- "Number Who Passed First Available Exam" is the number of graduates who took and passed the first available licensing exam after completing the program.



- "Salary" is as reported by graduate or graduate's employer.
- "No Salary Information Reported" is the number of graduates for whom, after making reasonable attempts, the school was not able to obtain salary information.

STUDENT'S RIGHT TO CANCEL

- You have the right to cancel your agreement for a program of instruction, without any penalty or obligations, through attendance at the first class session or the seventh calendar day after enrollment (______ to _____), whichever is later. After the end of the cancellation period (______ to _____), you also have the right to stop school at any time; and you have the right to receive a pro-rata refund if you have completed 60 percent or less of the scheduled hours in the current payment period in your program through the last day of attendance.
- Cancellation may occur when the student provides a written notice of cancellation at the following address: PREMIERE CAREER COLLEGE 12901 Ramona Blvd., Irwindale, CA 91706. This can be done by mail or by hand delivery.
- 3. The written notice of cancellation, if sent by mail, is effective when deposited in the mail properly addressed with proper postage.
- 4. The written notice of cancellation need not take any particular form and, however expressed, it is effective if it shows that the student no longer wishes to be bound by the Enrollment Agreement.
- 5. If the Enrollment Agreement is cancelled, the School will refund the student any money paid, less \$75.00 non-refundable registration within 45 days after the notice of cancellation is received.



SCHOOL PERFORMANCE FACT SHEET CALENDAR YEARS 2019 & 2020

VOCATIONAL NURSING - 60 WEEKS

On-Time Completion Rates (Graduation Rates)

Includes data for the two calendar years prior to reporting.

Calendar	Number of Students	Students	Number of On-	On-Time
Year	Who Began the	Available for	Time	Completion Rate
	Program	Graduation	Graduates	
2019	105	105	86	82%
2020	107	107	59	55%

Student's Initials: _____ Date: _____

Initial only after you have had sufficient time to read and understand the information.

Students Completing Within 150% of the Published Program Length

Calendar Year	Number of Students Who Began the Program	Students Available for Graduation	150% Graduates	150% Completion Rate
2019	105	105	87	83%
2020	107	107	68	64%

Student's Initials: _____ Date: _____



Job Placement Rates (includes data for the two calendar years prior to reporting)

Calendar Year	Number of Students Who Began the Program	Number of Graduates	Graduates Available for Employment	Graduates Employed in the Field	Placement Rate % Employed in the Field
2019	105	87	52	52	100%
2020	107	68	40	40	100%

You may obtain from the institution a list of the employment positions determined to be in the field for which a student received education and training. (626) 814-2080

Gainfully Employed Categories (includes data for the two calendar years prior to reporting)

Calendar Year	Graduate Employed in the Field 20-29 Hours Per Week	Graduates Employed in the Field at Least 30 Hours Per Week	Total Graduates Employed in the Field
2019	0	52	52
2020	0	40	40

Part-Time vs. Full-Time Employment

Single Position vs. Concurrent Aggregated Position

Calendar Year	Graduate Employed in the Field in a Single Position	Graduates Employed in the Field in Concurrent Aggregated Positions	Total Graduates Employed in the Field
2019	52	0	52
2020	40	0	40

Self-Employed / Freelance Positions



Calendar	Graduates Employed who are Self	Total Graduates Employed in the
Year	Employed or Working Freelance	Field
2019	0	52
2020	0	40

Institutional Employment

Calendar Year	Graduates Employed in the Field who are Employed by the Institution, an Employer Owned by the Institution, or an Epmployer who Shares Ownership with the Institution	Total Graduates Employed in the Field
2019	0	52
2020	0	40

Student's Initials: _____ Date: _____

Initial only after you have had sufficient time to read and understand the information.

License Examination Passage Rates (includes data for the two calendar years prior to reporting)

Calendar Year	Number of Graduates in	Number of Graduates	Number Who Passed First	Number Who Failed First	Passage Rate
	Caldendar Year	Taking Exam	Available Exam	Available Exam	
2019	95	68	42	26	62%
2020	107	42	30	12	71%

Student's Initials: _____ Date: _____

Initial only after you have had sufficient time to read and understand the information.

Salary and Wage Information (includes data for the two calendar years prior to reporting)



Calendar	Graduates	Graduates	\$20,001	\$35,001	\$40,001	\$45,001	No Salary
Year	Available for	Employed	-	-	-	-	Information
	Employment	in Field	\$25,000	\$40,000	\$45,000	\$50,000	Reported
2019	52	52	0	0	0	0	0
2020	40	40	0	0	0	0	0

A list of sources used to substantiate salary disclosures is available from the school. <u>To obtain a list please visit the</u> <u>Student and Employee Services Department for additional information.</u>

Student's Initials: _____ Date: _____

Initial only after you have had sufficient time to read and understand the information.

Cost of Educational Program

Total charges for the program for students completing on-time in **2019**: \$32,590.00. Additional charges may be incurred if the program is not completed on-time.

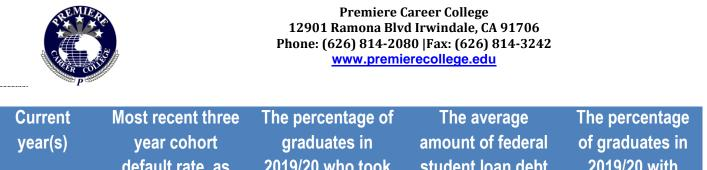
Total charges for the program for students completing on-time in **2020**: \$32,606.00. Additional charges may be incurred if the program is not completed on-time.

Student's Initials: _____ Date: _____

Initial only after you have had sufficient time to read and understand the information.

Federal Student Loan Debt

Published : November 27, 2019 Revised: May 5, 2020 Page 4 of 8



	default rate, as reported by the United State Department of Education. ¹	2019/20 who took out federal student loans to pay for this program.	student loan debt of 2019/20 graduates who took out federal student loans at this institution.	2019/20 with federal student loans as calculated by the institution.
2019	2.3	98%	\$17,313.00	100%
2020	2.0	97%	\$18,365.41	97%

¹The percentage of students who defaulted on their federal student loans is called the Cohort Default Rate (CDR). It shows the percentage of this school's students who were more than 270 days (9 months) behind on their federal student loans within three years of when the first payment was due. This is the most recent CDR reported by the U.S. Department of Education.

Student's Initials: _____ Date: _____

Initial only after you have had sufficient time to read and understand the information.

This fact sheet is filed with the Bureau for Private Postsecondary Education. Regardless of any information you may have relating to completion rates, placement rates, starting salaries, or license exam passage rates, this fact sheet contains the information as calculated pursuant to state law.

Any questions a student may have regarding this fact sheet that have not been satisfactorily answered by the institution may be directed to the Bureau for Private Postsecondary Education at 1747 N. Market Blvd, Suite 225, Sacramento, CA 95834, www.bppe.ca.gov, toll-free telephone number (888) 370-7589 or by fax (916) 263-1897.

Student Name - Print

Student Signature

Date

School Official

Date

Definitions

Published : November 27, 2019 Revised: May 5, 2020 Page 5 of 8



- "Number of Students Who Began the Program" means the number of students who began a program who were scheduled to complete the program within 100% of the published program length within the reporting calendar year and excludes all students who cancelled during the cancellation period.
- "Students Available for Graduation" is the number of students who began the program minus the number of students who have died, been incarcerated, or been called to active military duty.
- "Number of On-time Graduates" is the number of students who completed the program within 100% of the published program length within the reporting calendar year.
- "On-time Completion Rate" is the number of on-time graduates divided by the number of students available for graduation.
- "150% Graduates" is the number of students who completed the program within 150% of the program length (includes on-time graduates).
- "150% Completion Rate" is the number of students who completed the program in the reported calendar year within 150% of the published program length, including on-time graduates, divided by the number of students available for graduation.
- "Graduates Available for Employment" means the number of graduates minus the number of graduates unavailable for employment.
- "Graduates Unavailable for Employment" means the graduates who, after graduation, die, become incarcerated, are called to active military duty, are international students that leave the United States or do not have a visa allowing employment in the United States, or are continuing their education in an accredited or bureau-approved postsecondary institution.
- "Graduates Employed in the Field" means graduates who beginning within six months after a student completes the
 applicable educational program are gainfully employed, whose employment has been reported, and for whom the
 institution has documented verification of employment. For occupations for which the state requires passing an
 examination, the six months period begins after the announcement of the examination results for the first examination
 available after a student completes an applicable educational program.
- "Placement Rate Employed in the Field" is calculated by dividing the number of graduates gainfully employed in the field by the number of graduates available for employment.
- "Number of Graduates Taking Exam" is the number of graduates who took the first available exam in the reported calendar year.
- "First Available Exam Date" is the date for the first available exam after a student completed a program.
- "Passage Rate" is calculated by dividing the number of graduates who passed the exam by the number of graduates who took the reported licensing exam.
- "Number Who Passed First Available Exam" is the number of graduates who took and passed the first available licensing exam after completing the program.
- "Salary" is as reported by graduate or graduate's employer.



• "No Salary Information Reported" is the number of graduates for whom, after making reasonable attempts, the school was not able to obtain salary information.



STUDENT'S RIGHT TO CANCEL

- You have the right to cancel your agreement for a program of instruction, without any penalty or obligations, through attendance at the first class session or the seventh calendar day after enrollment (______ to _____), whichever is later. After the end of the cancellation period (______ to _____), you also have the right to stop school at any time; and you have the right to receive a pro-rata refund if you have completed 60 percent or less of the scheduled hours in the current payment period in your program through the last day of attendance.
- Cancellation may occur when the student provides a written notice of cancellation at the following address: PREMIERE CAREER COLLEGE 12901 Ramona Blvd., Irwindale, CA 91706. This can be done by mail or by hand delivery.
- 3. The written notice of cancellation, if sent by mail, is effective when deposited in the mail properly addressed with proper postage.
- 4. The written notice of cancellation need not take any particular form and, however expressed, it is effective if it shows that the student no longer wishes to be bound by the Enrollment Agreement.
- 5. If the Enrollment Agreement is cancelled, the School will refund the student any money paid, less \$75.00 nonrefundable registration within 45 days after the notice of cancellation is received.