# School Performance Fact Sheets

Calendar Years 2022 & 2023

**© GENERAL ASSEMBLY** 

to read and understand the information.

Page 1 of 7

## SCHOOL PERFORMANCE FACT SHEET CALENDAR YEARS 2022 & 2023

# **Data Science Bootcamp Online (480 Hours)**

# **Cost of Educational Program**

Total charges for the program for students completing on-time in year of 2022: \$15,950 Total charges for the program for students completing on-time in year of 2023: \$16,450 Total charges may be higher for students that do not complete on-time.

Student's Initials	Date	Initial only after you have had sufficient time to read and understand the information.
Federal Aid		
	nined that this ins	ligible for federal student loans. The U.S. Department of titution does not meet the criteria that would allow its ograms.
Student's Initials	Date	Initial only after you have had sufficient time

# **On-time Completion Rates (Graduation rates)**

(includes data for the two calendar years prior to reporting)

Calend Yea		Students Available for Graduation <sup>2</sup>	Number of On-time Graduates <sup>3</sup>	On-time Completion Rate <sup>4</sup>
2022	49	49	38	78%
2023	75	75	41	55%

Student's Initials	Date	Initial only after you have had sufficient time
		to read and understand the information

#### **Job Placement Rates**

(includes data for the two calendar years prior to reporting)

Calendar Year	Number of Students Who Began the Program <sup>1</sup>	Number of On-Time Graduates <sup>3</sup>	Graduates Available for Employment <sup>7</sup>	Graduates Employed in the Field <sup>9</sup>	Placement Rate % Employed in the Field
2022	49	38	38	24	63.00%
2023	75	41	40	15	37.50%



You may obtain from the institution a list of the employment positions determined to be in the field for which a student received education and training by contacting the Admissions team.

# **Gainful employment categories**

(includes data for the two calendar years prior to reporting)

Part Time vs. Full Time Employment

Calendar Year	Graduates Employed in the field 20 to 29 hours per week	Graduates Employed in the field at least 30 hours per week	Total Graduates Employed in the Field
2022	0	24	24
2023	0	15	15

Single Position vs. Concurrent Aggregated Positions

Calendar Year	Graduates Employed in field in a single position	Graduates Employed in the field in concurrent aggregated positions	Total Graduates Employed in the Field
2022	24	0	24
2023	15	0	15

Self-Employed/Freelance Positions

Calendar Year	Graduates Employed who are self-employed or working freelance	Total Graduates Employed in the Field
2022	0	24
2023	0	15

**Institutional Employment** 

Calendar	Graduates Employed who are employed by this institution, an employer owned by the institution, or an employer who shares ownership with the institution	Total Graduates Year Employed in the Field
2022	0	24
2023	0	15

Student's Initials	Date	Initial only after you have had sufficient time
		to read and understand the information.



**License Examination Passage Rates** 

(includes data for the two calendar years prior to reporting)

Calendar Year	First Available Exam Date <sup>14</sup>	No of Graduates in Calendar Year	No. of Graduates Taking Exam <sup>13</sup>	No. who Passed First Available Exam <sup>16</sup>	No. who Failed First Available Exam	Passage Rate 15
2022	-	-	-	-	-	-
2023	-	-	-	-	-	-

Not applicable. This course does not have any licensure examinations as part of its educational goals.

Student's Initials	Date	Initial only after you have had sufficient time
		to read and understand the information.

# **Salary and Wage Information**

Calendar Year	Graduates Available for Employment	Graduates Employed in the Field	Annual Salary Reported by Graduates Employed in the Field 11		
			\$20,000- \$24,999	\$25,000- \$29,999	\$30,000- \$34,999
2022	38	24	0	0	0
2023	40	15	2	0	0
			\$35,000- \$39,999	\$40,000- \$44,999	\$45,000- \$49,999
2022	38	24	0	0	0
2023	40	15	0	0	0
			\$50,000- \$54,999	\$55,000- \$59,999	\$60,000- \$64,999
2022	38	24	0	0	0
2023	40	15	0	0	0
			\$65,000- \$69,999	\$70,000- \$74,999	\$75,000- \$79,999
2022	38	24	0	0	1
2023	40	15	0	0	0



Page 4 of 7

Calendar Year	Graduates Available for Employment	Graduates Employed in the Field	Annual Salary Reported by Graduates Employed in the Field 11		
			\$80,000- \$84,999	\$85,000- \$89,999	\$90,000- \$94,999
2022	38	24	1	0	2
2023	40	15	0	0	0
			\$95,000- \$99,999	Over \$100,000	No Salary Information Reported
2022	38	24	1	4	14
2023	40	15	1	1	11

Student's Initials	Date	Initial only after you have had sufficient time
		to read and understand the information.

A list of sources used to substantiate salary disclosures is available from the school by contacting the Admissions team.

This fact sheet is filed with the Bureau for Private Postsecondary Education. Regardless of any information you may have relating to completion rates, placement rates, starting salaries, or license exam passage rates, this fact sheet contains the information as calculated pursuant to state law.

Any questions a student may have regarding this fact sheet that have not been satisfactorily answered by the institution may be directed to the Bureau for Private Postsecondary Education at 1747 N. Market Blvd., Suite 225, Sacramento, CA 95834, www.bppe.ca.gov, toll- free telephone number (888) 370-7589 or by fax (916) 263-1897.

I have read and understand this School Performance Fact Sheet. The School Performance Fact Sheet was reviewed and discussed with a school official prior to signing an enrollment agreement.

Printed Name of Student		
Signature of Student	Date	
Signature and Title of School Official	Date	



Page 5 of 7

#### **Definitions**

## <sup>1</sup> Number of Students Who Began the Program

The number of students who began a program who were scheduled to complete the program within 100% of the published program length within the reporting calendar year and excludes all students who canceled during the cancellation period.

## <sup>2</sup> Students Available for Graduation

The number of students who began the program minus the number of students who have died, been incarcerated, or been called to active military duty.

#### <sup>3</sup> Number of On-Time Graduates

The number of students who completed the program within 100% of the published program length within the reporting calendar year.

## <sup>4</sup> On-Time Completion Rate

The number of on-time graduates divided by the number of students available for graduation.

#### 5 150% Graduates

The number of students who completed the program within 150% of the program length (includes on-time graduates)—not applicable for GA.

## <sup>6</sup> 150% Completion Rate

The number of students who completed the program in the reported calendar year within 150% of the published program length, including on-time graduates, divided by the number of students available for graduation - not applicable for GA.

## <sup>7</sup> Graduates Available for Employment

The number of graduates minus the number of graduates unavailable for employment.

## <sup>8</sup> Graduates Unavailable for Employment

The graduates who, after graduation, die, become incarcerated, are called to active military duty, are international students that leave the United States or do not have a visa allowing employment in the United States, or are continuing their education in an accredited or bureauapproved postsecondary institution.

## <sup>9</sup> Graduates Employed in the Field

Graduates who beginning within six months after a student completes the applicable educational program are gainfully employed, whose employment has been reported, and for whom the institution has documented verification of employment. For occupations for which the state requires passing an examination, the six-month period begins after the announcement of the examination results for the first examination available after a student completes an applicable educational program.



Page 6 of 7

## <sup>10</sup> Placement Rate Employed in the Field

Calculated by dividing the number of graduates gainfully employed in the field by the number of graduates available for employment.

## <sup>11</sup> Salary

As reported by the graduate or graduate's employer.

# <sup>12</sup> No Salary Information Reported

The number of graduates for whom, after making reasonable attempts, the school was not able to obtain salary information.

# <sup>13</sup> Number of Graduates Taking Exam

The number of graduates who took the first available exam in the reported calendar year - not applicable for GA.

#### <sup>14</sup> First Available Exam Date

The date for the first available exam after a student completed a program - not applicable for GA.

# 15 Passage Rate

The rate calculated by dividing the number of graduates who passed the exam by the number of graduates who took the reported licensing exam - not applicable for GA.

## <sup>16</sup> Number Who Passed First Available Exam

The number of graduates who took and passed the first available licensing exam after completing the program - not applicable for GA.



Page 7 of 7

# **Student's Right to Cancel**

- 1. Cancellation occurs when the student provides a written notice of cancellation at the address of attendance stated on the enrollment agreement. This can be done by email or by hand delivery. The written notice of cancellation, if sent by mail, is effective when deposited in the mail properly addressed with proper postage.
- 2. The written notice of cancellation need not take any particular form and, however expressed, it is effective if it shows that the student no longer wishes to be bound by the Enrollment Agreement.
- 3. You have the right to cancel your course of instruction, without any penalty or obligation, through attendance at the first-class session (the Course Start Date on p. 1 of Enrollment Agreement) or seven days after enrollment (the execution date of EnrollmentAgreement), whichever comes later.
- 4. If the Enrollment Agreement is canceled, the school will refund any money he/she paid, less the registration and course materials received by the student within 30 days after the notice of cancellation is received.

Student's Initials_	Date	Initial only after you have had sufficient time
		to read and understand the information

Page 1 of 7

## SCHOOL PERFORMANCE FACT SHEET CALENDAR YEARS 2022 & 2023

# Software Engineering Bootcamp Online (420 Hours)

## **Cost of Educational Program**

Total charges for the program for students completing on-time in year of 2022: \$15,950 Total charges for the program for students completing on-time in year of 2023: \$16,450 Total charges may be higher for students that do not complete on-time.

Student's Initials	Date	Initial only after you have had sufficient time
		to read and understand the information.

## **Federal Aid**

Students at General Assembly are not eligible for federal student loans. The U.S. Department of Education has determined that this institution does not meet the criteria that would allow its students to participate in federal aid programs.

Student's Initials	Date	Initial only after you have had sufficient time
		to read and understand the information.

# **On-time Completion Rates (Graduation rates)**

(includes data for the two calendar years prior to reporting)

Calendar Year	Number of Students Who Began the Program <sup>1</sup>	Students Available for Graduation <sup>2</sup>	Number of On-time Graduates <sup>3</sup>	On-time Completion Rate <sup>4</sup>
2022	490	490	383	78%
2023	501	501	327	65%

Student's Initials	Date	Initial only after you have had sufficient time
		to read and understand the information

#### **Job Placement Rates**

(includes data for the two calendar years prior to reporting)

Calendar Year	Number of Students Who Began the Program <sup>1</sup>	Number of On-Time Graduates <sup>3</sup>	Graduates Available for Employment <sup>7</sup>	Graduates Employed in the Field <sup>9</sup>	Placement Rate % Employed in the Field
2022	490	383	373	132	35.00%
2023	501	327	318	57	17.92%



You may obtain from the institution a list of the employment positions determined to be in the field for which a student received education and training by contacting the Admissions team.

# **Gainful employment categories**

(includes data for the two calendar years prior to reporting)

Part Time vs. Full Time Employment

Calendar Year	Graduates Employed in the field 20 to 29 hours per week	Graduates Employed in the field at least 30 hours per week	Total Graduates Employed in the Field
2022	18	114	132
2023	3	54	57

Single Position vs. Concurrent Aggregated Positions

Calendar Year	Graduates Employed in field in a single position	Graduates Employed in the field in concurrent aggregated positions	Total Graduates Employed in the Field
2022	132	0	132
2023	57	0	57

Self-Employed/Freelance Positions

Calendar Year	Graduates Employed who are self-employed or working freelance	Total Graduates Employed in the Field
2022	0	132
2023	0	57

**Institutional Employment** 

Calendar	Graduates Employed who are employed by this institution, an employer owned by the institution, or an employer who shares ownership with the institution	Total Graduates Year Employed in the Field
2022	7	132
2023	0	57

Student's Initials\_\_\_\_\_\_Date\_\_\_\_\_Initial only after you have had sufficient time to read and understand the information.



**License Examination Passage Rates** 

(includes data for the two calendar years prior to reporting)

Calendar Year	First Available Exam Date <sup>14</sup>	No of Graduates in Calendar Year	No. of Graduates Taking Exam <sup>13</sup>	No. who Passed First Available Exam <sup>16</sup>	No. who Failed First Available Exam	Passage Rate <sup>15</sup>
2022	-	-	-	-	-	-
2023	-	-	-	-	-	-

Not applicable. This course does not have any licensure examinations as part of its educational goals.

Student's Initials	Date	Initial only after you have had sufficient time
		to read and understand the information.

# **Salary and Wage Information**

Calendar Year	Graduates Available for Employment	Graduates Employed in the Field	Annual Salary Reported by Graduates Employed in the Field 11		tes Employed
			\$20,000- \$24,999	\$25,000- \$29,999	\$30,000- \$34,999
2022	373	132	0	0	0
2023	318	57	3	0	0
			\$35,000- \$39,999	\$40,000- \$44,999	\$45,000- \$49,999
2022	373	132	0	2	1
2023	318	57	0	0	0
			\$50,000- \$54,999	\$55,000- \$59,999	\$60,000- \$64,999
2022	373	132	1	1	1
2023	318	57	0	0	0
			\$65,000- \$69,999	\$70,000- \$74,999	\$75,000- \$79,999
2022	373	132	2	2	5
2023	318	57	0	0	3



Page 4 of 7

Calendar Year	Graduates Available for Employment	Graduates Employed in the Field	Annual Salary Re	ported by Gradua in the Field <sup>11</sup>	ates Employed
			\$80,000- \$84,999	\$85,000- \$89,999	\$90,000- \$94,999
2022	373	132	3	0	2
2023	318	57	0	1	0
			\$95,000- \$99,999	Over \$100,000	No Salary Information Reported
2022	373	132	0	6	103
2023	318	57	0	4	47

Student's Initials	Date	Initial only after you have had sufficient time
		to read and understand the information.

A list of sources used to substantiate salary disclosures is available from the school by contacting the Admissions team.

This fact sheet is filed with the Bureau for Private Postsecondary Education. Regardless of any information you may have relating to completion rates, placement rates, starting salaries, or license exam passage rates, this fact sheet contains the information as calculated pursuant to state law.

Any questions a student may have regarding this fact sheet that have not been satisfactorily answered by the institution may be directed to the Bureau for Private Postsecondary Education at 1747 N. Market Blvd., Suite 225, Sacramento, CA 95834, www.bppe.ca.gov, toll- free telephone number (888) 370-7589 or by fax (916) 263-1897.

I have read and understand this School Performance Fact Sheet. The School Performance Fact Sheet was reviewed and discussed with a school official prior to signing an enrollment agreement.

Printed Name of Student		
Signature of Student	Date	
Signature and Title of School Official	Date	



Page 5 of 7

## **Definitions**

## <sup>1</sup> Number of Students Who Began the Program

The number of students who began a program who were scheduled to complete the program within 100% of the published program length within the reporting calendar year and excludes all students who canceled during the cancellation period.

#### <sup>2</sup> Students Available for Graduation

The number of students who began the program minus the number of students who have died, been incarcerated, or been called to active military duty.

#### <sup>3</sup> Number of On-Time Graduates

The number of students who completed the program within 100% of the published program length within the reporting calendar year.

## <sup>4</sup> On-Time Completion Rate

The number of on-time graduates divided by the number of students available for graduation.

#### 5 150% Graduates

The number of students who completed the program within 150% of the program length (includes on-time graduates)—not applicable for GA.

## <sup>6</sup> 150% Completion Rate

The number of students who completed the program in the reported calendar year within 150% of the published program length, including on-time graduates, divided by the number of students available for graduation - not applicable for GA.

## <sup>7</sup> Graduates Available for Employment

The number of graduates minus the number of graduates unavailable for employment.

## <sup>8</sup> Graduates Unavailable for Employment

The graduates who, after graduation, die, become incarcerated, are called to active military duty, are international students that leave the United States or do not have a visa allowing employment in the United States, or are continuing their education in an accredited or bureauapproved postsecondary institution.

## <sup>9</sup> Graduates Employed in the Field

Graduates who beginning within six months after a student completes the applicable educational program are gainfully employed, whose employment has been reported, and for whom the institution has documented verification of employment. For occupations for which the state requires passing an examination, the six-month period begins after the announcement of the examination results for the first examination available after a student completes an applicable educational program.



Page 6 of 7

## <sup>10</sup> Placement Rate Employed in the Field

Calculated by dividing the number of graduates gainfully employed in the field by the number of graduates available for employment.

## <sup>11</sup> Salary

As reported by the graduate or graduate's employer.

# <sup>12</sup> No Salary Information Reported

The number of graduates for whom, after making reasonable attempts, the school was not able to obtain salary information.

# <sup>13</sup> Number of Graduates Taking Exam

The number of graduates who took the first available exam in the reported calendar year - not applicable for GA.

#### <sup>14</sup> First Available Exam Date

The date for the first available exam after a student completed a program - not applicable for GA.

# 15 Passage Rate

The rate calculated by dividing the number of graduates who passed the exam by the number of graduates who took the reported licensing exam - not applicable for GA.

## <sup>16</sup> Number Who Passed First Available Exam

The number of graduates who took and passed the first available licensing exam after completing the program - not applicable for GA.



Page 7 of 7

# **Student's Right to Cancel**

- 1. Cancellation occurs when the student provides a written notice of cancellation at the address of attendance stated on the enrollment agreement. This can be done by email or by hand delivery. The written notice of cancellation, if sent by mail, is effective when deposited in the mail properly addressed with proper postage.
- 2. The written notice of cancellation need not take any particular form and, however expressed, it is effective if it shows that the student no longer wishes to be bound by the Enrollment Agreement.
- 3. You have the right to cancel your course of instruction, without any penalty or obligation, through attendance at the first-class session (the Course Start Date on p. 1 of Enrollment Agreement) or seven days after enrollment (the execution date of EnrollmentAgreement), whichever comes later.
- 4. If the Enrollment Agreement is canceled, the school will refund any money he/she paid, less the registration and course materials received by the student within 30 days after the notice of cancellation is received.

Student's Initials_	Date	Initial only after you have had sufficient time
		to read and understand the information

Page 1 of 7

# SCHOOL PERFORMANCE FACT SHEET CALENDAR YEARS 2022 & 2023

# **User Experience Design Bootcamp Online (480 Hours)**

## **Cost of Educational Program**

Total charges for the program for students completing on-time in year of 2022: \$15,950 Total charges for the program for students completing on-time in year of 2023: \$16,450 Total charges may be higher for students that do not complete on-time.

Student's Initials	Date	Initial only after you have had sufficient time
		to read and understand the information.
Federal Aid		

Students at General Assembly are not eligible for federal student loans. The U.S. Department of Education has determined that this institution does not meet the criteria that would allow its students to participate in federal aid programs.

Student's Initials_	Date	Initial only after you have had sufficient time
		to read and understand the information.

# **On-time Completion Rates (Graduation rates)**

(includes data for the two calendar years prior to reporting)

Calendar Year	Number of Students Who Began the Program <sup>1</sup>	Students Available for Graduation <sup>2</sup>	Number of On-time Graduates <sup>3</sup>	On-time Completion Rate <sup>4</sup>
2022	266	266	237	89%

Student's Initials	Date	Initial only after you have had sufficient time
		to read and understand the information

#### **Job Placement Rates**

(includes data for the two calendar years prior to reporting)

Calendar Year	Number of Students Who Began the Program <sup>1</sup>	Number of On-Time Graduates <sup>3</sup>	Graduates Available for Employment <sup>7</sup>	Graduates Employed in the Field <sup>9</sup>	Placement Rate % Employed in the Field
2022	266	237	229	80	35.00%
2023	246	201	196	42	21.42%



Page 2 of 7

You may obtain from the institution a list of the employment positions determined to be in the field for which a student received education and training by contacting the Admissions team.

# **Gainful employment categories**

(includes data for the two calendar years prior to reporting)

Part Time vs. Full Time Employment

Calendar Year	Graduates Employed in the field 20 to 29 hours per week	Graduates Employed in the field at least 30 hours per week	Total Graduates Employed in the Field
2022	5	75	80
2023	1	41	42

Single Position vs. Concurrent Aggregated Positions

Calendar Year	Graduates Employed in field in a single position	Graduates Employed in the field in concurrent aggregated positions	Total Graduates Employed in the Field
2022	80	0	80
2023	42	0	42

Self-Employed/Freelance Positions

Calendar Year	Graduates Employed who are self-employed or working freelance	Total Graduates Employed in the Field
2022	0	80
2023	1	42

**Institutional Employment** 

Calendar	Graduates Employed who are employed by this institution, an employer owned by the institution, or an employer who shares ownership with the institution	Total Graduates Year Employed in the Field
2022	0	80
2023	0	42

Student's Initials\_\_\_\_\_\_Date\_\_\_\_\_Initial only after you have had sufficient time to read and understand the information.



**License Examination Passage Rates** 

(includes data for the two calendar years prior to reporting)

Calendar Year	First Available Exam Date <sup>14</sup>	No of Graduates in Calendar Year	No. of Graduates Taking Exam <sup>13</sup>	No. who Passed First Available Exam <sup>16</sup>	No. who Failed First Available Exam	Passage Rate <sup>15</sup>
2022	-	-	-	-	-	-

Not applicable. This course does not have any licensure examinations as part of its educational goals.

Student's Initials	Date	Initial only after you have had sufficient time
		to read and understand the information.

# **Salary and Wage Information**

Calendar Year	Graduates Available for Employment	Graduates Employed in the Field	Annual Salary Reported by Graduates Employed in the Field 11		tes Employed
			\$20,000- \$24,999	\$25,000- \$29,999	\$30,000- \$34,999
2022	229	80	0	0	1
2023	196	42	1	0	0
			\$35,000- \$39,999	\$40,000- \$44,999	\$45,000- \$49,999
2022	229	80	0	2	0
2023	196	42	0	0	0
			\$50,000- \$54,999	\$55,000- \$59,999	\$60,000- \$64,999
2022	229	80	0	0	0
2023	196	42	0	0	0
			\$65,000- \$69,999	\$70,000- \$74,999	\$75,000- \$79,999
2022	229	80	0	0	1
2023	196	42	0	0	1



Page 4 of 7

Calendar Year	Graduates Available for Employment	Graduates Employed in the Field	Annual Salary Reported by Graduates Employed in the Field <sup>11</sup>		ates Employed
			\$80,000- \$84,999	\$85,000- \$89,999	\$90,000- \$94,999
2022	229	80	2	1	0
2023	196	42	1	0	0
			\$95,000- \$99,999	Over \$100,000	No Salary Information Reported
2022	229	80	1	6	61
2023	196	42	0	2	37

Student's Initials	<u>Date</u>	Initial only after you have had sufficient time
	_	to read and understand the information.

A list of sources used to substantiate salary disclosures is available from the school by contacting the Admissions team.

This fact sheet is filed with the Bureau for Private Postsecondary Education. Regardless of any information you may have relating to completion rates, placement rates, starting salaries, or license exam passage rates, this fact sheet contains the information as calculated pursuant to state law.

Any questions a student may have regarding this fact sheet that have not been satisfactorily answered by the institution may be directed to the Bureau for Private Postsecondary Education at 1747 N. Market Blvd., Suite 225, Sacramento, CA 95834, www.bppe.ca.gov, toll- free telephone number (888) 370-7589 or by fax (916) 263-1897.

I have read and understand this School Performance Fact Sheet. The School Performance Fact Sheet was reviewed and discussed with a school official prior to signing an enrollment agreement.

Printed Name of Student		
Signature of Student	Date	
Signature and Title of School Official	Date	



Page 5 of 7

## **Definitions**

## <sup>1</sup> Number of Students Who Began the Program

The number of students who began a program who were scheduled to complete the program within 100% of the published program length within the reporting calendar year and excludes all students who canceled during the cancellation period.

#### <sup>2</sup> Students Available for Graduation

The number of students who began the program minus the number of students who have died, been incarcerated, or been called to active military duty.

#### <sup>3</sup> Number of On-Time Graduates

The number of students who completed the program within 100% of the published program length within the reporting calendar year.

## <sup>4</sup> On-Time Completion Rate

The number of on-time graduates divided by the number of students available for graduation.

#### 5 150% Graduates

The number of students who completed the program within 150% of the program length (includes on-time graduates)—not applicable for GA.

## <sup>6</sup> 150% Completion Rate

The number of students who completed the program in the reported calendar year within 150% of the published program length, including on-time graduates, divided by the number of students available for graduation - not applicable for GA.

## <sup>7</sup> Graduates Available for Employment

The number of graduates minus the number of graduates unavailable for employment.

## <sup>8</sup> Graduates Unavailable for Employment

The graduates who, after graduation, die, become incarcerated, are called to active military duty, are international students that leave the United States or do not have a visa allowing employment in the United States, or are continuing their education in an accredited or bureauapproved postsecondary institution.

## <sup>9</sup> Graduates Employed in the Field

Graduates who beginning within six months after a student completes the applicable educational program are gainfully employed, whose employment has been reported, and for whom the institution has documented verification of employment. For occupations for which the state requires passing an examination, the six-month period begins after the announcement of the examination results for the first examination available after a student completes an applicable educational program.



Page 6 of 7

## <sup>10</sup> Placement Rate Employed in the Field

Calculated by dividing the number of graduates gainfully employed in the field by the number of graduates available for employment.

## <sup>11</sup> Salary

As reported by the graduate or graduate's employer.

# <sup>12</sup> No Salary Information Reported

The number of graduates for whom, after making reasonable attempts, the school was not able to obtain salary information.

# <sup>13</sup> Number of Graduates Taking Exam

The number of graduates who took the first available exam in the reported calendar year - not applicable for GA.

#### <sup>14</sup> First Available Exam Date

The date for the first available exam after a student completed a program - not applicable for GA.

# 15 Passage Rate

The rate calculated by dividing the number of graduates who passed the exam by the number of graduates who took the reported licensing exam - not applicable for GA.

## <sup>16</sup> Number Who Passed First Available Exam

The number of graduates who took and passed the first available licensing exam after completing the program - not applicable for GA.



Page 7 of 7

# **Student's Right to Cancel**

- 1. Cancellation occurs when the student provides a written notice of cancellation at the address of attendance stated on the enrollment agreement. This can be done by email or by hand delivery. The written notice of cancellation, if sent by mail, is effective when deposited in the mail properly addressed with proper postage.
- 2. The written notice of cancellation need not take any particular form and, however expressed, it is effective if it shows that the student no longer wishes to be bound by the Enrollment Agreement.
- 3. You have the right to cancel your course of instruction, without any penalty or obligation, through attendance at the first-class session (the Course Start Date on p. 1 of Enrollment Agreement) or seven days after enrollment (the execution date of EnrollmentAgreement), whichever comes later.
- 4. If the Enrollment Agreement is canceled, the school will refund any money he/she paid, less the registration and course materials received by the student within 30 days after the notice of cancellation is received.

Student's Initials	Date	Initial only after you have had sufficient time
		to read and understand the information

Page 1 of 7

## SCHOOL PERFORMANCE FACT SHEET CALENDAR YEARS 2022 & 2023

# Data Analytics Bootcamp Online (420 Hours)

## **Cost of Educational Program**

Total charges for the program for students completing on-time in year of 2022: \$15,950 Total charges for the program for students completing on-time in year of 2023: \$16.450 Total charges may be higher for students that do not complete on-time.

Student's Initials	Date	Initial only after you have had sufficient time
		to read and understand the information.
Endoral Aid		

## Federal Ald

Students at General Assembly are not eligible for federal student loans. The U.S. Department of Education has determined that this institution does not meet the criteria that would allow its students to participate in federal aid programs.

Student's Initials	Date	Initial only after you have had sufficient time
		to read and understand the information.

# **On-time Completion Rates (Graduation rates)**

(includes data for the two calendar years prior to reporting)

Calendar Year	Number of Students Who Began the Program <sup>1</sup>	Students Available for Graduation <sup>2</sup>	Number of On-time Graduates <sup>3</sup>	On-time Completion Rate <sup>4</sup>
2022	20	20	17	85%
2023	33	33	24	73%

Student's Initials	udent's InitialsDate	Initial only after you have had sufficient time		
		to read and understand the information		

## **Job Placement Rates**

(includes data for the two calendar years prior to reporting)

Calendar Year	Number of Students Who Began the Program <sup>1</sup>	Number of On-Time Graduates <sup>3</sup>	Graduates Available for Employment <sup>7</sup>	Graduates Employed in the Field <sup>9</sup>	Placement Rate % Employed in the Field
2022	20	17	17	8	47.00%
2023	33	24	23	9	39.13%



You may obtain from the institution a list of the employment positions determined to be in the field for which a student received education and training by contacting the Admissions team.

# **Gainful employment categories**

(includes data for the two calendar years prior to reporting)

Part Time vs. Full Time Employment

Calendar Year	Graduates Employed in the field 20 to 29 hours per week	Graduates Employed in the field at least 30 hours per week	Total Graduates Employed in the Field
2022	0	8	8
2023	0	9	9

Single Position vs. Concurrent Aggregated Positions

Calendar Year	Graduates Employed in field in a single position	Graduates Employed in the field in concurrent aggregated positions	Total Graduates Employed in the Field
2022	8	0	8
2023	9	0	9

Self-Employed/Freelance Positions

Calendar Year	Graduates Employed who are self-employed or working freelance	Total Graduates Employed in the Field
2022	0	8
2023	0	9

**Institutional Employment** 

Calendar	Graduates Employed who are employed by this institution, an employer owned by the institution, or an employer who shares ownership with the institution	Total Graduates Year Employed in the Field
2022	0	8
2023	0	9

Student's Initials	Date	Initial only after you have had sufficient time
		to read and understand the information.



**License Examination Passage Rates** 

(includes data for the two calendar years prior to reporting)

Calendar Year	First Available Exam Date <sup>14</sup>	No of Graduates in Calendar Year	No. of Graduates Taking Exam <sup>13</sup>	No. who Passed First Available Exam <sup>16</sup>	No. who Failed First Available Exam	Passage Rate 15
2022	-	-	-	-	-	-
2023	-	-	-	-	-	-

Not applicable. This course does not have any licensure examinations as part of its educational goals.

Student's Initials	Date	Initial only after you have had sufficient time
		to read and understand the information.

# **Salary and Wage Information**

Calendar Year	Graduates Available for Employment	Graduates Employed in the Field	Annual Salary Reported by Graduates Employed in the Field 11		tes Employed
			\$20,000- \$24,999	\$25,000- \$29,999	\$30,000- \$34,999
2022	17	8	0	0	0
2023	23	9	0	0	0
			\$35,000- \$39,999	\$40,000- \$44,999	\$45,000- \$49,999
2022	17	8	0	0	0
2023	23	9	0	0	0
			\$50,000- \$54,999	\$55,000- \$59,999	\$60,000- \$64,999
2022	17	8	0	0	0
2023	23	9	0	0	0
			\$65,000- \$69,999	\$70,000- \$74,999	\$75,000- \$79,999
2022	17	8	0	0	0
2023	23	9	0	0	0



Page 4 of 7

Calendar Year	Graduates Available for Employment	Graduates Employed in the Field	Annual Salary Reported by Graduates Employed in the Field 11		ites Employed
			\$80,000- \$84,999	\$85,000- \$89,999	\$90,000- \$94,999
2022	17	8	1	0	0
2023	23	9	1	0	0
			\$95,000- \$99,999	Over \$100,000	No Salary Information Reported
2022	17	8	0	0	7
2023	23	9	0	1	7

Student's Initials	Date	Initial only after you have had sufficient time
		to read and understand the information.

A list of sources used to substantiate salary disclosures is available from the school by contacting the Admissions team.

This fact sheet is filed with the Bureau for Private Postsecondary Education. Regardless of any information you may have relating to completion rates, placement rates, starting salaries, or license exam passage rates, this fact sheet contains the information as calculated pursuant to state law.

Any questions a student may have regarding this fact sheet that have not been satisfactorily answered by the institution may be directed to the Bureau for Private Postsecondary Education at 1747 N. Market Blvd., Suite 225, Sacramento, CA 95834, www.bppe.ca.gov, toll- free telephone number (888) 370-7589 or by fax (916) 263-1897.

I have read and understand this School Performance Fact Sheet. The School Performance Fact Sheet was reviewed and discussed with a school official prior to signing an enrollment agreement.

Printed Name of Student		
Signature of Student	Date	
Signature and Title of School Official	Date	



Page 5 of 7

#### **Definitions**

## <sup>1</sup> Number of Students Who Began the Program

The number of students who began a program who were scheduled to complete the program within 100% of the published program length within the reporting calendar year and excludes all students who canceled during the cancellation period.

## <sup>2</sup> Students Available for Graduation

The number of students who began the program minus the number of students who have died, been incarcerated, or been called to active military duty.

#### <sup>3</sup> Number of On-Time Graduates

The number of students who completed the program within 100% of the published program length within the reporting calendar year.

## <sup>4</sup> On-Time Completion Rate

The number of on-time graduates divided by the number of students available for graduation.

#### 5 150% Graduates

The number of students who completed the program within 150% of the program length (includes on-time graduates)—not applicable for GA.

## <sup>6</sup> 150% Completion Rate

The number of students who completed the program in the reported calendar year within 150% of the published program length, including on-time graduates, divided by the number of students available for graduation - not applicable for GA.

## <sup>7</sup> Graduates Available for Employment

The number of graduates minus the number of graduates unavailable for employment.

## <sup>8</sup> Graduates Unavailable for Employment

The graduates who, after graduation, die, become incarcerated, are called to active military duty, are international students that leave the United States or do not have a visa allowing employment in the United States, or are continuing their education in an accredited or bureauapproved postsecondary institution.

## <sup>9</sup> Graduates Employed in the Field

Graduates who beginning within six months after a student completes the applicable educational program are gainfully employed, whose employment has been reported, and for whom the institution has documented verification of employment. For occupations for which the state requires passing an examination, the six-month period begins after the announcement of the examination results for the first examination available after a student completes an applicable educational program.



Page 6 of 7

## <sup>10</sup> Placement Rate Employed in the Field

Calculated by dividing the number of graduates gainfully employed in the field by the number of graduates available for employment.

## <sup>11</sup> Salary

As reported by the graduate or graduate's employer.

# <sup>12</sup> No Salary Information Reported

The number of graduates for whom, after making reasonable attempts, the school was not able to obtain salary information.

# <sup>13</sup> Number of Graduates Taking Exam

The number of graduates who took the first available exam in the reported calendar year - not applicable for GA.

#### <sup>14</sup> First Available Exam Date

The date for the first available exam after a student completed a program - not applicable for GA.

# 15 Passage Rate

The rate calculated by dividing the number of graduates who passed the exam by the number of graduates who took the reported licensing exam - not applicable for GA.

## <sup>16</sup> Number Who Passed First Available Exam

The number of graduates who took and passed the first available licensing exam after completing the program - not applicable for GA.



Page 7 of 7

# **Student's Right to Cancel**

- 1. Cancellation occurs when the student provides a written notice of cancellation at the address of attendance stated on the enrollment agreement. This can be done by email or by hand delivery. The written notice of cancellation, if sent by mail, is effective when deposited in the mail properly addressed with proper postage.
- 2. The written notice of cancellation need not take any particular form and, however expressed, it is effective if it shows that the student no longer wishes to be bound by the Enrollment Agreement.
- 3. You have the right to cancel your course of instruction, without any penalty or obligation, through attendance at the first-class session (the Course Start Date on p. 1 of Enrollment Agreement) or seven days after enrollment (the execution date of EnrollmentAgreement), whichever comes later.
- 4. If the Enrollment Agreement is canceled, the school will refund any money he/she paid, less the registration and course materials received by the student within 30 days after the notice of cancellation is received.

Student's Initials_	Date	Initial only after you have had sufficient time
		to read and understand the information



## SCHOOL PERFORMANCE FACT SHEET CALENDAR YEARS 2022 & 2023

# **Data Analytics Short Course Online (40 Hours)**

## **Cost of Educational Program**

Total charges for the program for students completing on-time in year of 2022: \$3,950 Total charges for the program for students completing on-time in year of 2023: \$4,500 Total charges may be higher for students that do not complete on-time.

our charges may be ingher for students that at not complete on time.				
Date	Initial only after you have had sufficient time to read and understand the information.			
ined that this ins	eligible for federal student loans. The U.S. Department of titution does not meet the criteria that would allow its rograms.			
Date	Initial only after you have had sufficient time to read and understand the information.			
	Date			

# **On-time Completion Rates (Graduation rates)**

(includes data for the two calendar years prior to reporting)

Calendar Year	Number of Students Who Began the Program <sup>1</sup>	Students Available for Graduation <sup>2</sup>	Number of On-time Graduates <sup>3</sup>	On-time Completion Rate <sup>4</sup>
2022	85	85	77	91%
2023	58	58	38	66%

Student's Initials	Date	Initial only after you have had sufficient time
		to read and understand the information

## **Job Placement Rates**

(includes data for the two calendar years prior to reporting)

Calend Year		Number of On-Time Graduates <sup>3</sup>	Graduates Available for Employment <sup>7</sup>	Graduates Employed in the Field <sup>9</sup>	Placement Rate % Employed in the Field
202	2 -	-	-	-	-
202	3 -	-	-	-	-

Not applicable. This program does not lead to employment.



If you have any questions about how the data reflected on the above charts was gathered, if you want a list of employment positions determined to be within the field for any specific program for which statistics are reported above, or if you want a list of objective sources of information used to substantiate the salary disclosure reported above, please speak with an Admissions Producer.

# **Gainful employment categories**

(includes data for the two calendar years prior to reporting)

Part Time vs. Full Time Employment

Calendar Year	Graduates Employed in the field 20 to 29 hours per week	Graduates Employed in the field at least 30 hours per week	Total Graduates Employed in the Field
2022	-	-	-
2023	-	-	-

Not applicable. This program does not lead to employment.

Single Position vs. Concurrent Aggregated Positions

Calendar Year	Graduates Employed in field in a single position	Graduates Employed in the field in concurrent aggregated positions	Total Graduates Employed in the Field
2022	-	-	-
2023	-	-	-

Not applicable. This program does not lead to employment.

Self-Employed/Freelance Positions

Calendar Year	Graduates Employed who are self-employed or working freelance	Total Graduates Employed in the Field
2022	-	-
2023	<u>.</u>	_

Not applicable. This program does not lead to employment.

**Institutional Employment** 

the institution, or an employer who shares ownership with the institution		Total Graduates Year Employed in the Field
2022	-	-
2023	-	-

Not applicable. This program does not lead to employment.

Student's Initia	alsDat	te		Initial only afte	r you	have had sufficient	time
General Assembly	San Francisco, CA	+1 (415	) 592-6885	sf@generalasser	nb.ly	generalassemb.ly	



#### to read and understand the information.

# **License Examination Passage Rates**

(includes data for the two calendar years prior to reporting)

Calendar Year	First Available Exam Date <sup>14</sup>	No of Graduates in Calendar Year	No. of Graduates Taking Exam <sup>13</sup>	No. who Passed First Available Exam <sup>16</sup>	No. who Failed First Available Exam	Passage Rate <sup>15</sup>
2022	-	-	-	-	-	-
2023	-	-	-	-	-	-

Not applicable. This course does not have any licensure examinations as part of its educational goals.

Student's Initials	Date	Initial only after you have had sufficient time
		to read and understand the information.

## **Salary and Wage Information**

Calendar	Graduates Available for Employment <sup>7</sup>	Graduates Employed in the Field <sup>9</sup>	Annual Salary Reported by Year Graduates Employed in the Field <sup>11</sup>		
2022	-	-	-		
2023					

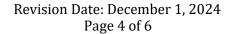
Not applicable. This program does not lead to employment.

Student's Initials	Date	Initial only after you have had sufficient time
		to read and understand the information.

If you have any questions about how the data reflected on the above charts was gathered, if you want a list of employment positions determined to be within the field for any specific program for which statistics are reported above, or if you want a list of objective sources of information used to substantiate the salary disclosure reported above, please speak with an Admissions Producer.

This fact sheet is filed with the Bureau for Private Postsecondary Education. Regardless of any information you may have relating to completion rates, placement rates, starting salaries, or license exam passage rates, this fact sheet contains the information as calculated pursuant to state law.

Any questions a student may have regarding this fact sheet that have not been satisfactorily answered by the institution may be directed to the Bureau for Private Postsecondary Education at 1747 N. Market Blvd., Suite 225, Sacramento, CA 95834, www.bppe.ca.gov, toll- free telephone number (888) 370-7589 or by fax (916) 263-1897.





Sheet was reviewed and discussed with a school official prior to signing an enrollment agreement						
Printed Name of Student						
Signature of Student	Date					
Signature and Title of School Official	Date					

I have read and understand this School Performance Fact Sheet. The School Performance Fact

#### **Definitions**

## <sup>1</sup> Number of Students Who Began the Program

The number of students who began a program who were scheduled to complete the program within 100% of the published program length within the reporting calendar year and excludes all students who canceled during the cancellation period.

#### <sup>2</sup> Students Available for Graduation

The number of students who began the program minus the number of students who have died, been incarcerated, or been called to active military duty.

#### <sup>3</sup> Number of On-Time Graduates

The number of students who completed the program within 100% of the published program length within the reporting calendar year.

#### <sup>4</sup>On-Time Completion Rate

The number of on-time graduates divided by the number of students available for graduation.

## 5 150% Graduates

The number of students who completed the program within 150% of the program length (includes on-time graduates)—not applicable for GA.

#### <sup>6</sup> 150% Completion Rate

The number of students who completed the program in the reported calendar year within 150% of the published program length, including on-time graduates, divided by the number of students available for graduation - not applicable for GA.

## <sup>7</sup> Graduates Available for Employment

The number of graduates minus the number of graduates unavailable for employment.

## <sup>8</sup> Graduates Unavailable for Employment

The graduates who, after graduation, die, become incarcerated, are called to active military duty, General Assembly | San Francisco, CA | +1 (415) 592-6885 | sf@generalassemb.ly | generalassemb.ly



are international students that leave the United States or do not have a visa allowing employment in the United States, or are continuing their education in an accredited or bureau-approved postsecondary institution.

## <sup>9</sup> Graduates Employed in the Field

Graduates who beginning within six months after a student completes the applicable educational program are gainfully employed, whose employment has been reported, and for whom the institution has documented verification of employment. For occupations for which the state requires passing an examination, the six-month period begins after the announcement of the examination results for the first examination available after a student completes an applicable educational program.

## <sup>10</sup> Placement Rate Employed in the Field

Calculated by dividing the number of graduates gainfully employed in the field by the number of graduates available for employment.

## <sup>11</sup> Salary

As reported by the graduate or graduate's employer.

## <sup>12</sup> No Salary Information Reported

The number of graduates for whom, after making reasonable attempts, the school was not able to obtain salary information.

## <sup>13</sup> Number of Graduates Taking Exam

The number of graduates who took the first available exam in the reported calendar year - not applicable for GA.

#### <sup>14</sup> First Available Exam Date

The date for the first available exam after a student completed a program - not applicable for GA.

## <sup>15</sup> Passage Rate

The rate calculated by dividing the number of graduates who passed the exam by the number of graduates who took the reported licensing exam - not applicable for GA.

#### <sup>16</sup> Number Who Passed First Available Exam

The number of graduates who took and passed the first available licensing exam after completing the program - not applicable for GA.



# **Student's Right to Cancel**

- 1. Cancellation occurs when the student provides a written notice of cancellation at the address of attendance stated on the enrollment agreement. This can be done by email or by hand delivery. The written notice of cancellation, if sent by mail, is effective when deposited in the mail properly addressed with proper postage.
- 2. The written notice of cancellation need not take any particular form and, however expressed, it is effective if it shows that the student no longer wishes to be bound by the Enrollment Agreement.
- 3. You have the right to cancel your course of instruction, without any penalty or obligation, through attendance at the first-class session (the Course Start Date on p. 1 of Enrollment Agreement) or seven days after enrollment (the execution date of EnrollmentAgreement), whichever comes later.
- 4. If the Enrollment Agreement is canceled, the school will refund any money he/she paid, less the registration and course materials received by the student within 30 days after the notice of cancellation is received.

Student's Initials_	Date_	Initial only after you have had sufficient time
		to read and understand the information.



## SCHOOL PERFORMANCE FACT SHEET CALENDAR YEARS 2022 & 2023

# **Data Science Short Course Online (60 Hours)**

## **Cost of Educational Program**

Total charges for the program for students completing on-time in year of 2022: \$3,950 Total charges for the program for students completing on-time in year of 2023: \$4,500 Total charges may be higher for students that do not complete on-time.

Student's Initials	Date	Initial only after you have had sufficient time to read and understand the information.
	nined that this inst	igible for federal student loans. The U.S. Department of itution does not meet the criteria that would allow its ograms.
Student's Initials	Date	Initial only after you have had sufficient time to read and understand the information.

# **On-time Completion Rates (Graduation rates)**

(includes data for the two calendar years prior to reporting)

	endar Year	Number of Students Who Began the Program <sup>1</sup>	Students Available for Graduation <sup>2</sup>	Number of On-time Graduates <sup>3</sup>	On-time Completion Rate <sup>4</sup>
20	)22	21	21	19	90%
20	)23	38	38	27	71%

Student's Initials	Date	Initial only after you have had sufficient time
		to read and understand the information

#### **Job Placement Rates**

(includes data for the two calendar years prior to reporting)

Calendar Year	Number of Students Who Began the Program <sup>1</sup>	Number of On-Time Graduates <sup>3</sup>	Graduates Available for Employment <sup>7</sup>	Graduates Employed in the Field <sup>9</sup>	Placement Rate % Employed in the Field
2022	-	-	-	-	-
2023	-	-	-	-	-

Not applicable. This program does not lead to employment.



If you have any questions about how the data reflected on the above charts was gathered, if you want a list of employment positions determined to be within the field for any specific program for which statistics are reported above, or if you want a list of objective sources of information used to substantiate the salary disclosure reported above, please speak with an Admissions Producer.

# **Gainful employment categories**

(includes data for the two calendar years prior to reporting)

Part Time vs. Full Time Employment

Calendar Year	Graduates Employed in the field 20 to 29 hours per week	Graduates Employed in the field at least 30 hours per week	Total Graduates Employed in the Field
2022	-	-	-
2023	-	-	-

Not applicable. This program does not lead to employment.

Single Position vs. Concurrent Aggregated Positions

Calendar Year	Graduates Employed in field in a single position	Graduates Employed in the field in concurrent aggregated positions	Total Graduates Employed in the Field
2022	-	-	-
2023	-	-	-

Not applicable. This program does not lead to employment.

Self-Employed/Freelance Positions

Calendar Year	Graduates Employed who are self-employed or working freelance	Total Graduates Employed in the Field
2022	-	-
2023	<u>.</u>	_

Not applicable. This program does not lead to employment.

**Institutional Employment** 

Calendar	Graduates Employed who are employed by this institution, an employer owned by the institution, or an employer who shares ownership with the institution	Total Graduates Year Employed in the Field
2022	-	-
2023	-	-

Student's Initia	alsDat	te		Initial only afte	r you	have had sufficient	time
General Assembly	San Francisco, CA	+1 (415	) 592-6885	sf@generalasser	nb.ly	generalassemb.ly	



#### to read and understand the information.

## **License Examination Passage Rates**

(includes data for the two calendar years prior to reporting)

Calendar Year	First Available Exam Date <sup>14</sup>	No of Graduates in Calendar Year	No. of Graduates Taking Exam <sup>13</sup>	No. who Passed First Available Exam <sup>16</sup>	No. who Failed First Available Exam	Passage Rate <sup>15</sup>
2022	-	-	-	-	-	-
2023	-	-	-	-	-	-

Not applicable. This course does not have any licensure examinations as part of its educational goals.

Student's Initials	Date	Initial only after you have had sufficient time
		to read and understand the information.

## **Salary and Wage Information**

Calendar	Graduates Available for Employment <sup>7</sup>	Graduates Employed in the Field <sup>9</sup>	Annual Salary Reported by Year Graduates Employed in the Field <sup>11</sup>
2022	-	-	-
2023			

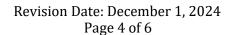
Not applicable. This program does not lead to employment.

Student's Initials	Date	Initial only after you have had sufficient time
		to read and understand the information.

If you have any questions about how the data reflected on the above charts was gathered, if you want a list of employment positions determined to be within the field for any specific program for which statistics are reported above, or if you want a list of objective sources of information used to substantiate the salary disclosure reported above, please speak with an Admissions Producer.

This fact sheet is filed with the Bureau for Private Postsecondary Education. Regardless of any information you may have relating to completion rates, placement rates, starting salaries, or license exam passage rates, this fact sheet contains the information as calculated pursuant to state law.

Any questions a student may have regarding this fact sheet that have not been satisfactorily answered by the institution may be directed to the Bureau for Private Postsecondary Education at 1747 N. Market Blvd., Suite 225, Sacramento, CA 95834, www.bppe.ca.gov, toll- free telephone number (888) 370-7589 or by fax (916) 263-1897.





Sheet was reviewed and discussed with a school official prior to signing an enrollment agreement				
Printed Name of Student				
Signature of Student	Date			
Signature and Title of School Official	Date			

I have read and understand this School Performance Fact Sheet. The School Performance Fact

#### **Definitions**

### <sup>1</sup> Number of Students Who Began the Program

The number of students who began a program who were scheduled to complete the program within 100% of the published program length within the reporting calendar year and excludes all students who canceled during the cancellation period.

#### <sup>2</sup> Students Available for Graduation

The number of students who began the program minus the number of students who have died, been incarcerated, or been called to active military duty.

#### <sup>3</sup> Number of On-Time Graduates

The number of students who completed the program within 100% of the published program length within the reporting calendar year.

#### <sup>4</sup>On-Time Completion Rate

The number of on-time graduates divided by the number of students available for graduation.

### 5 150% Graduates

The number of students who completed the program within 150% of the program length (includes on-time graduates)—not applicable for GA.

#### <sup>6</sup> 150% Completion Rate

The number of students who completed the program in the reported calendar year within 150% of the published program length, including on-time graduates, divided by the number of students available for graduation - not applicable for GA.

#### <sup>7</sup> Graduates Available for Employment

The number of graduates minus the number of graduates unavailable for employment.

### <sup>8</sup> Graduates Unavailable for Employment

The graduates who, after graduation, die, become incarcerated, are called to active military duty, General Assembly | San Francisco, CA | +1 (415) 592-6885 | sf@generalassemb.ly | generalassemb.ly



are international students that leave the United States or do not have a visa allowing employment in the United States, or are continuing their education in an accredited or bureauapproved postsecondary institution.

### <sup>9</sup> Graduates Employed in the Field

Graduates who beginning within six months after a student completes the applicable educational program are gainfully employed, whose employment has been reported, and for whom the institution has documented verification of employment. For occupations for which the state requires passing an examination, the six-month period begins after the announcement of the examination results for the first examination available after a student completes an applicable educational program.

### <sup>10</sup> Placement Rate Employed in the Field

Calculated by dividing the number of graduates gainfully employed in the field by the number of graduates available for employment.

### <sup>11</sup> Salary

As reported by the graduate or graduate's employer.

### <sup>12</sup> No Salary Information Reported

The number of graduates for whom, after making reasonable attempts, the school was not able to obtain salary information.

### <sup>13</sup> Number of Graduates Taking Exam

The number of graduates who took the first available exam in the reported calendar year - not applicable for GA.

#### <sup>14</sup> First Available Exam Date

The date for the first available exam after a student completed a program - not applicable for GA.

### <sup>15</sup> Passage Rate

The rate calculated by dividing the number of graduates who passed the exam by the number of graduates who took the reported licensing exam - not applicable for GA.

#### <sup>16</sup> Number Who Passed First Available Exam

The number of graduates who took and passed the first available licensing exam after completing the program - not applicable for GA.



## **Student's Right to Cancel**

- 1. Cancellation occurs when the student provides a written notice of cancellation at the address of attendance stated on the enrollment agreement. This can be done by email or by hand delivery. The written notice of cancellation, if sent by mail, is effective when deposited in the mail properly addressed with proper postage.
- 2. The written notice of cancellation need not take any particular form and, however expressed, it is effective if it shows that the student no longer wishes to be bound by the Enrollment Agreement.
- 3. You have the right to cancel your course of instruction, without any penalty or obligation, through attendance at the first-class session (the Course Start Date on p. 1 of Enrollment Agreement) or seven days after enrollment (the execution date of Enrollment Agreement), whichever comes later.
- 4. If the Enrollment Agreement is canceled, the school will refund any money he/she paid, less the registration and course materials received by the student within 30 days after the notice of cancellation is received.

Student's Initials	Date	Initial only after you have had sufficient time
		to read and understand the information.



### SCHOOL PERFORMANCE FACT SHEET CALENDAR YEARS 2022 & 2023

# **Digital Marketing Short Course Online (40 Hours)**

## **Cost of Educational Program**

Total charges for the program for students completing on-time in year of 2022: \$3,950 Total charges for the program for students completing on-time in year of 2023: \$4,500 Total charges may be higher for students that do not complete on-time.

Student's Initials	Date	Initial only after you have had sufficient time to read and understand the information.
	nined that this inst	igible for federal student loans. The U.S. Department of itution does not meet the criteria that would allow its ograms.
Student's Initials	Date	Initial only after you have had sufficient time to read and understand the information.

# **On-time Completion Rates (Graduation rates)**

(includes data for the two calendar years prior to reporting)

Calendar Year	Number of Students Who Began the Program <sup>1</sup>	Students Available for Graduation <sup>2</sup>	Number of On-time Graduates <sup>3</sup>	On-time Completion Rate <sup>4</sup>
2022	40	40	33	83%
2023	41	41	30	73%

Student's Initials	Date	Initial only after you have had sufficient time
		to read and understand the information

#### **Job Placement Rates**

(includes data for the two calendar years prior to reporting)

Calend Year		Number of On-Time Graduates <sup>3</sup>	Graduates Available for Employment <sup>7</sup>	Graduates Employed in the Field <sup>9</sup>	Placement Rate % Employed in the Field
202	2 -	-	-	-	-
202	3 -	-	-	-	-



If you have any questions about how the data reflected on the above charts was gathered, if you want a list of employment positions determined to be within the field for any specific program for which statistics are reported above, or if you want a list of objective sources of information used to substantiate the salary disclosure reported above, please speak with an Admissions Producer.

# **Gainful employment categories**

(includes data for the two calendar years prior to reporting)

Part Time vs. Full Time Employment

Calendar Year	Graduates Employed in the field 20 to 29 hours per week	Graduates Employed in the field at least 30 hours per week	Total Graduates Employed in the Field
2022	-	-	-
2023	-	-	-

Not applicable. This program does not lead to employment.

Single Position vs. Concurrent Aggregated Positions

Calendar Year	Graduates Employed in field in a single position	Graduates Employed in the field in concurrent aggregated positions	Total Graduates Employed in the Field
2022	-	-	-
2023	-	-	-

Not applicable. This program does not lead to employment.

Self-Employed/Freelance Positions

Calendar Year	Graduates Employed who are self-employed or working freelance	Total Graduates Employed in the Field
2022	-	-
2023	<u>.</u>	_

Not applicable. This program does not lead to employment.

**Institutional Employment** 

Calendar	Graduates Employed who are employed by this institution, an employer owned by the institution, or an employer who shares ownership with the institution	Total Graduates Year Employed in the Field
2022	-	-
2023	-	-

Student's Initia	alsDat	te		Initial only afte	r you	have had sufficient	time
General Assembly	San Francisco, CA	+1 (415	) 592-6885	sf@generalasser	nb.ly	generalassemb.ly	



#### to read and understand the information.

## **License Examination Passage Rates**

(includes data for the two calendar years prior to reporting)

Calendar Year	First Available Exam Date <sup>14</sup>	No of Graduates in Calendar Year	No. of Graduates Taking Exam <sup>13</sup>	No. who Passed First Available Exam <sup>16</sup>	No. who Failed First Available Exam	Passage Rate <sup>15</sup>
2022	-	-	-	-	-	-
2023	-	-	-	-	-	-

Not applicable. This course does not have any licensure examinations as part of its educational goals.

Student's Initials	Date	Initial only after you have had sufficient time
		to read and understand the information.

## **Salary and Wage Information**

Calendar	Graduates Available for Employment <sup>7</sup>	Graduates Employed in the Field <sup>9</sup>	Annual Salary Reported by Year Graduates Employed in the Field <sup>11</sup>
2022	-	-	-
2023			


Not applicable. This program does not lead to employment.

Student's Initials	Date	Initial only after you have had sufficient time
		to read and understand the information.

If you have any questions about how the data reflected on the above charts was gathered, if you want a list of employment positions determined to be within the field for any specific program for which statistics are reported above, or if you want a list of objective sources of information used to substantiate the salary disclosure reported above, please speak with an Admissions Producer.

This fact sheet is filed with the Bureau for Private Postsecondary Education. Regardless of any information you may have relating to completion rates, placement rates, starting salaries, or license exam passage rates, this fact sheet contains the information as calculated pursuant to state law.

Any questions a student may have regarding this fact sheet that have not been satisfactorily answered by the institution may be directed to the Bureau for Private Postsecondary Education at 1747 N. Market Blvd., Suite 225, Sacramento, CA 95834, www.bppe.ca.gov, toll- free telephone number (888) 370-7589 or by fax (916) 263-1897.





Sheet was reviewed and discussed with a school official prior to signing an enrollment agreement						
Printed Name of Student						
Signature of Student	Date					
Signature and Title of School Official	Date					

I have read and understand this School Performance Fact Sheet. The School Performance Fact

#### **Definitions**

### <sup>1</sup> Number of Students Who Began the Program

The number of students who began a program who were scheduled to complete the program within 100% of the published program length within the reporting calendar year and excludes all students who canceled during the cancellation period.

#### <sup>2</sup> Students Available for Graduation

The number of students who began the program minus the number of students who have died, been incarcerated, or been called to active military duty.

#### <sup>3</sup> Number of On-Time Graduates

The number of students who completed the program within 100% of the published program length within the reporting calendar year.

#### <sup>4</sup>On-Time Completion Rate

The number of on-time graduates divided by the number of students available for graduation.

### 5 150% Graduates

The number of students who completed the program within 150% of the program length (includes on-time graduates)—not applicable for GA.

#### <sup>6</sup> 150% Completion Rate

The number of students who completed the program in the reported calendar year within 150% of the published program length, including on-time graduates, divided by the number of students available for graduation - not applicable for GA.

#### <sup>7</sup> Graduates Available for Employment

The number of graduates minus the number of graduates unavailable for employment.

### <sup>8</sup> Graduates Unavailable for Employment

The graduates who, after graduation, die, become incarcerated, are called to active military duty, General Assembly | San Francisco, CA | +1 (415) 592-6885 | sf@generalassemb.ly | generalassemb.ly



are international students that leave the United States or do not have a visa allowing employment in the United States, or are continuing their education in an accredited or bureauapproved postsecondary institution.

### <sup>9</sup> Graduates Employed in the Field

Graduates who beginning within six months after a student completes the applicable educational program are gainfully employed, whose employment has been reported, and for whom the institution has documented verification of employment. For occupations for which the state requires passing an examination, the six-month period begins after the announcement of the examination results for the first examination available after a student completes an applicable educational program.

### <sup>10</sup> Placement Rate Employed in the Field

Calculated by dividing the number of graduates gainfully employed in the field by the number of graduates available for employment.

### <sup>11</sup> Salary

As reported by the graduate or graduate's employer.

### <sup>12</sup> No Salary Information Reported

The number of graduates for whom, after making reasonable attempts, the school was not able to obtain salary information.

### <sup>13</sup> Number of Graduates Taking Exam

The number of graduates who took the first available exam in the reported calendar year - not applicable for GA.

#### <sup>14</sup> First Available Exam Date

The date for the first available exam after a student completed a program - not applicable for GA.

### <sup>15</sup> Passage Rate

The rate calculated by dividing the number of graduates who passed the exam by the number of graduates who took the reported licensing exam - not applicable for GA.

#### <sup>16</sup> Number Who Passed First Available Exam

The number of graduates who took and passed the first available licensing exam after completing the program - not applicable for GA.



## **Student's Right to Cancel**

- 1. Cancellation occurs when the student provides a written notice of cancellation at the address of attendance stated on the enrollment agreement. This can be done by email or by hand delivery. The written notice of cancellation, if sent by mail, is effective when deposited in the mail properly addressed with proper postage.
- 2. The written notice of cancellation need not take any particular form and, however expressed, it is effective if it shows that the student no longer wishes to be bound by the Enrollment Agreement.
- 3. You have the right to cancel your course of instruction, without any penalty or obligation, through attendance at the first-class session (the Course Start Date on p. 1 of Enrollment Agreement) or seven days after enrollment (the execution date of Enrollment Agreement), whichever comes later.
- 4. If the Enrollment Agreement is canceled, the school will refund any money he/she paid, less the registration and course materials received by the student within 30 days after the notice of cancellation is received.

Student's Initials	Date	Initial only after you have had sufficient time
		to read and understand the information.



### SCHOOL PERFORMANCE FACT SHEET CALENDAR YEARS 2022 & 2023

# Front-End Web Development Short Course Online (60 Hours)

## **Cost of Educational Program**

Total charges for the program for students completing on-time in year of 2022: \$3,950 Total charges for the program for students completing on-time in year of 2023: \$4,500 Total charges may be higher for students that do not complete on-time.

Student's Initials	Date	Initial only after you have had sufficient time to read and understand the information.
	nined that this inst	igible for federal student loans. The U.S. Department of itution does not meet the criteria that would allow its ograms.
Student's Initials	Date	Initial only after you have had sufficient time to read and understand the information.

# **On-time Completion Rates (Graduation rates)**

(includes data for the two calendar years prior to reporting)

Calendar Year	Number of Students Who Began the Program <sup>1</sup>	Students Available for Graduation <sup>2</sup>	Number of On-time Graduates <sup>3</sup>	On-time Completion Rate <sup>4</sup>
2022	51	51	39	76%
2023	40	40	25	63%

Student's Initials	Date	Initial only after you have had sufficient time
		to read and understand the information.

### **Job Placement Rates**

(includes data for the two calendar years prior to reporting)

Calenda Year	Number of Students Who Began the Program <sup>1</sup>	Number of On-Time Graduates <sup>3</sup>	Graduates Available for Employment <sup>7</sup>	Graduates Employed in the Field <sup>9</sup>	Placement Rate % Employed in the Field
2022	-	-	-	-	-
2023	-	-	-	-	-



If you have any questions about how the data reflected on the above charts was gathered, if you want a list of employment positions determined to be within the field for any specific program for which statistics are reported above, or if you want a list of objective sources of information used to substantiate the salary disclosure reported above, please speak with an Admissions Producer.

# **Gainful employment categories**

(includes data for the two calendar years prior to reporting)

Part Time vs. Full Time Employment

Calendar Year	Graduates Employed in the field 20 to 29 hours per week	Graduates Employed in the field at least 30 hours per week	Total Graduates Employed in the Field	
2022	-	-	-	
2023	-	-	-	

Not applicable. This program does not lead to employment.

Single Position vs. Concurrent Aggregated Positions

Calendar Year	Graduates Employed in field in a single position	Graduates Employed in the field in concurrent aggregated positions	Total Graduates Employed in the Field
2022	-	-	-
2023	-	-	-

Not applicable. This program does not lead to employment.

Self-Employed/Freelance Positions

Calendar Year	Graduates Employed who are self-employed or working freelance	Total Graduates Employed in the Field
2022	-	-
2023	<u>.</u>	_

Not applicable. This program does not lead to employment.

**Institutional Employment** 

Calendar	Graduates Employed who are employed by this institution, an employer owned by the institution, or an employer who shares ownership with the institution	Total Graduates Year Employed in the Field
2022	-	-
2023	-	-

Student's Initia	alsDat	te		Initial only afte	r you	have had sufficient	time
General Assembly	San Francisco, CA	+1 (415	) 592-6885	sf@generalasser	nb.ly	generalassemb.ly	



#### to read and understand the information.

## **License Examination Passage Rates**

(includes data for the two calendar years prior to reporting)

Calendar Year	First Available Exam Date <sup>14</sup>	No of Graduates in Calendar Year	No. of Graduates Taking Exam <sup>13</sup>	No. who Passed First Available Exam <sup>16</sup>	No. who Failed First Available Exam	Passage Rate <sup>15</sup>
2022	-	-	-	-	-	-
2023	-	-	-	-	-	-

Not applicable. This course does not have any licensure examinations as part of its educational goals.

Student's Initials	t's InitialsDate	Initial only after you have had sufficient time
		to read and understand the information.

## **Salary and Wage Information**

Calendar	Graduates Available for Employment <sup>7</sup>	Graduates Employed in the Field <sup>9</sup>	Annual Salary Reported by Year Graduates Employed in the Field <sup>11</sup>
2022	-	-	-
2023			


Not applicable. This program does not lead to employment.

Student's Initials	Date	Initial only after you have had sufficient time
		to read and understand the information.

If you have any questions about how the data reflected on the above charts was gathered, if you want a list of employment positions determined to be within the field for any specific program for which statistics are reported above, or if you want a list of objective sources of information used to substantiate the salary disclosure reported above, please speak with an Admissions Producer.

This fact sheet is filed with the Bureau for Private Postsecondary Education. Regardless of any information you may have relating to completion rates, placement rates, starting salaries, or license exam passage rates, this fact sheet contains the information as calculated pursuant to state law.

Any questions a student may have regarding this fact sheet that have not been satisfactorily answered by the institution may be directed to the Bureau for Private Postsecondary Education at 1747 N. Market Blvd., Suite 225, Sacramento, CA 95834, www.bppe.ca.gov, toll- free telephone number (888) 370-7589 or by fax (916) 263-1897.





Sheet was reviewed and discussed with a school official prior to signing an enrollment agreement		
Printed Name of Student		
Signature of Student	Date	
Signature and Title of School Official	Date	

I have read and understand this School Performance Fact Sheet. The School Performance Fact

#### **Definitions**

### <sup>1</sup> Number of Students Who Began the Program

The number of students who began a program who were scheduled to complete the program within 100% of the published program length within the reporting calendar year and excludes all students who canceled during the cancellation period.

#### <sup>2</sup> Students Available for Graduation

The number of students who began the program minus the number of students who have died, been incarcerated, or been called to active military duty.

#### <sup>3</sup> Number of On-Time Graduates

The number of students who completed the program within 100% of the published program length within the reporting calendar year.

#### <sup>4</sup>On-Time Completion Rate

The number of on-time graduates divided by the number of students available for graduation.

### 5 150% Graduates

The number of students who completed the program within 150% of the program length (includes on-time graduates)—not applicable for GA.

#### <sup>6</sup> 150% Completion Rate

The number of students who completed the program in the reported calendar year within 150% of the published program length, including on-time graduates, divided by the number of students available for graduation - not applicable for GA.

#### <sup>7</sup> Graduates Available for Employment

The number of graduates minus the number of graduates unavailable for employment.

### <sup>8</sup> Graduates Unavailable for Employment

The graduates who, after graduation, die, become incarcerated, are called to active military duty, General Assembly | San Francisco, CA | +1 (415) 592-6885 | sf@generalassemb.ly | generalassemb.ly



are international students that leave the United States or do not have a visa allowing employment in the United States, or are continuing their education in an accredited or bureauapproved postsecondary institution.

### <sup>9</sup> Graduates Employed in the Field

Graduates who beginning within six months after a student completes the applicable educational program are gainfully employed, whose employment has been reported, and for whom the institution has documented verification of employment. For occupations for which the state requires passing an examination, the six-month period begins after the announcement of the examination results for the first examination available after a student completes an applicable educational program.

### <sup>10</sup> Placement Rate Employed in the Field

Calculated by dividing the number of graduates gainfully employed in the field by the number of graduates available for employment.

### <sup>11</sup> Salary

As reported by the graduate or graduate's employer.

### <sup>12</sup> No Salary Information Reported

The number of graduates for whom, after making reasonable attempts, the school was not able to obtain salary information.

### <sup>13</sup> Number of Graduates Taking Exam

The number of graduates who took the first available exam in the reported calendar year - not applicable for GA.

#### <sup>14</sup> First Available Exam Date

The date for the first available exam after a student completed a program - not applicable for GA.

### <sup>15</sup> Passage Rate

The rate calculated by dividing the number of graduates who passed the exam by the number of graduates who took the reported licensing exam - not applicable for GA.

#### <sup>16</sup> Number Who Passed First Available Exam

The number of graduates who took and passed the first available licensing exam after completing the program - not applicable for GA.



## **Student's Right to Cancel**

- 1. Cancellation occurs when the student provides a written notice of cancellation at the address of attendance stated on the enrollment agreement. This can be done by email or by hand delivery. The written notice of cancellation, if sent by mail, is effective when deposited in the mail properly addressed with proper postage.
- 2. The written notice of cancellation need not take any particular form and, however expressed, it is effective if it shows that the student no longer wishes to be bound by the Enrollment Agreement.
- 3. You have the right to cancel your course of instruction, without any penalty or obligation, through attendance at the first-class session (the Course Start Date on p. 1 of Enrollment Agreement) or seven days after enrollment (the execution date of Enrollment Agreement), whichever comes later.
- 4. If the Enrollment Agreement is canceled, the school will refund any money he/she paid, less the registration and course materials received by the student within 30 days after the notice of cancellation is received.

Student's Initials	Date	Initial only after you have had sufficient time
		to read and understand the information.



### SCHOOL PERFORMANCE FACT SHEET CALENDAR YEARS 2022 & 2023

# **JavaScript Development Short Course Online (60 Hours)**

### **Cost of Educational Program**

Total charges for the program for students completing on-time in year of 2022: \$3,950 Total charges for the program for students completing on-time in year of 2023: \$4,500 Total charges may be higher for students that do not complete on-time.

Student's Initials	Date	Initial only after you have had sufficient time to read and understand the information.
	nined that this inst	ligible for federal student loans. The U.S. Department of itution does not meet the criteria that would allow its ograms.
Student's Initials	Date	Initial only after you have had sufficient time to read and understand the information.

# **On-time Completion Rates (Graduation rates)**

(includes data for the two calendar years prior to reporting)

Calendar Year	Number of Students Who Began the Program <sup>1</sup>	Students Available for Graduation <sup>2</sup>	Number of On-time Graduates <sup>3</sup>	On-time Completion Rate <sup>4</sup>
2022	13	13	8	62%
2023	9	9	8	89%

tudent's InitialsDate	Date	Initial only after you have had sufficient time
		to read and understand the information.

#### **Job Placement Rates**

(includes data for the two calendar years prior to reporting)

Calend Year		Number of On-Time Graduates <sup>3</sup>	Graduates Available for Employment <sup>7</sup>	Graduates Employed in the Field <sup>9</sup>	Placement Rate % Employed in the Field
202	2 -	-	-	-	-
202	3 -	-	-	-	-



If you have any questions about how the data reflected on the above charts was gathered, if you want a list of employment positions determined to be within the field for any specific program for which statistics are reported above, or if you want a list of objective sources of information used to substantiate the salary disclosure reported above, please speak with an Admissions Producer.

# **Gainful employment categories**

(includes data for the two calendar years prior to reporting)

Part Time vs. Full Time Employment

Calendar Year	Graduates Employed in the field 20 to 29 hours per week	Graduates Employed in the field at least 30 hours per week	Total Graduates Employed in the Field
2022	-	-	-
2023	-	-	-

Not applicable. This program does not lead to employment.

Single Position vs. Concurrent Aggregated Positions

Calendar Year	Graduates Employed in field in a single position	Graduates Employed in the field in concurrent aggregated positions	Total Graduates Employed in the Field
2022	-	-	-
2023	-	-	-

Not applicable. This program does not lead to employment.

Self-Employed/Freelance Positions

Calendar Year	Graduates Employed who are self-employed or working freelance	Total Graduates Employed in the Field
2022	-	-
2023	<u>.</u>	_

Not applicable. This program does not lead to employment.

**Institutional Employment** 

Calendar Graduates Employed who are employed by this institution, an employer owned by the institution, or an employer who shares ownership with the institution		Total Graduates Year Employed in the Field
2022	-	-
2023	-	-

Student's Initia	alsDat	te		Initial only afte	r you	have had sufficient	time
General Assembly	San Francisco, CA	+1 (415	) 592-6885	sf@generalasser	nb.ly	generalassemb.ly	



#### to read and understand the information.

## **License Examination Passage Rates**

(includes data for the two calendar years prior to reporting)

Calendar Year	First Available Exam Date <sup>14</sup>	No of Graduates in Calendar Year	No. of Graduates Taking Exam <sup>13</sup>	No. who Passed First Available Exam <sup>16</sup>	No. who Failed First Available Exam	Passage Rate <sup>15</sup>
2022	-	-	-	-	-	-
2023	-	-	-	-	-	-

Not applicable. This course does not have any licensure examinations as part of its educational goals.

Student's Initials	Date	Initial only after you have had sufficient time
		to read and understand the information.

## **Salary and Wage Information**

Calendar	Graduates Available for Employment <sup>7</sup>	Graduates Employed in the Field <sup>9</sup>	Annual Salary Reported by Year Graduates Employed in the Field <sup>11</sup>
2022	-	-	-
2023			


Not applicable. This program does not lead to employment.

Student's Initials	Date	Initial only after you have had sufficient time
		to read and understand the information.

If you have any questions about how the data reflected on the above charts was gathered, if you want a list of employment positions determined to be within the field for any specific program for which statistics are reported above, or if you want a list of objective sources of information used to substantiate the salary disclosure reported above, please speak with an Admissions Producer.

This fact sheet is filed with the Bureau for Private Postsecondary Education. Regardless of any information you may have relating to completion rates, placement rates, starting salaries, or license exam passage rates, this fact sheet contains the information as calculated pursuant to state law.

Any questions a student may have regarding this fact sheet that have not been satisfactorily answered by the institution may be directed to the Bureau for Private Postsecondary Education at 1747 N. Market Blvd., Suite 225, Sacramento, CA 95834, www.bppe.ca.gov, toll- free telephone number (888) 370-7589 or by fax (916) 263-1897.





Sheet was reviewed and discussed with a school official prior to signing an enrollment agreement						
Printed Name of Student						
Signature of Student	Date					
Signature and Title of School Official	Date					

I have read and understand this School Performance Fact Sheet. The School Performance Fact

#### **Definitions**

### <sup>1</sup> Number of Students Who Began the Program

The number of students who began a program who were scheduled to complete the program within 100% of the published program length within the reporting calendar year and excludes all students who canceled during the cancellation period.

#### <sup>2</sup> Students Available for Graduation

The number of students who began the program minus the number of students who have died, been incarcerated, or been called to active military duty.

#### <sup>3</sup> Number of On-Time Graduates

The number of students who completed the program within 100% of the published program length within the reporting calendar year.

#### <sup>4</sup>On-Time Completion Rate

The number of on-time graduates divided by the number of students available for graduation.

### 5 150% Graduates

The number of students who completed the program within 150% of the program length (includes on-time graduates)—not applicable for GA.

#### <sup>6</sup> 150% Completion Rate

The number of students who completed the program in the reported calendar year within 150% of the published program length, including on-time graduates, divided by the number of students available for graduation - not applicable for GA.

#### <sup>7</sup> Graduates Available for Employment

The number of graduates minus the number of graduates unavailable for employment.

### <sup>8</sup> Graduates Unavailable for Employment

The graduates who, after graduation, die, become incarcerated, are called to active military duty, General Assembly | San Francisco, CA | +1 (415) 592-6885 | sf@generalassemb.ly | generalassemb.ly



are international students that leave the United States or do not have a visa allowing employment in the United States, or are continuing their education in an accredited or bureauapproved postsecondary institution.

### <sup>9</sup> Graduates Employed in the Field

Graduates who beginning within six months after a student completes the applicable educational program are gainfully employed, whose employment has been reported, and for whom the institution has documented verification of employment. For occupations for which the state requires passing an examination, the six-month period begins after the announcement of the examination results for the first examination available after a student completes an applicable educational program.

### <sup>10</sup> Placement Rate Employed in the Field

Calculated by dividing the number of graduates gainfully employed in the field by the number of graduates available for employment.

### <sup>11</sup> Salary

As reported by the graduate or graduate's employer.

### <sup>12</sup> No Salary Information Reported

The number of graduates for whom, after making reasonable attempts, the school was not able to obtain salary information.

### <sup>13</sup> Number of Graduates Taking Exam

The number of graduates who took the first available exam in the reported calendar year - not applicable for GA.

#### <sup>14</sup> First Available Exam Date

The date for the first available exam after a student completed a program - not applicable for GA.

### <sup>15</sup> Passage Rate

The rate calculated by dividing the number of graduates who passed the exam by the number of graduates who took the reported licensing exam - not applicable for GA.

#### <sup>16</sup> Number Who Passed First Available Exam

The number of graduates who took and passed the first available licensing exam after completing the program - not applicable for GA.



## **Student's Right to Cancel**

- 1. Cancellation occurs when the student provides a written notice of cancellation at the address of attendance stated on the enrollment agreement. This can be done by email or by hand delivery. The written notice of cancellation, if sent by mail, is effective when deposited in the mail properly addressed with proper postage.
- 2. The written notice of cancellation need not take any particular form and, however expressed, it is effective if it shows that the student no longer wishes to be bound by the Enrollment Agreement.
- 3. You have the right to cancel your course of instruction, without any penalty or obligation, through attendance at the first-class session (the Course Start Date on p. 1 of Enrollment Agreement) or seven days after enrollment (the execution date of Enrollment Agreement), whichever comes later.
- 4. If the Enrollment Agreement is canceled, the school will refund any money he/she paid, less the registration and course materials received by the student within 30 days after the notice of cancellation is received.

Student's Initials	Date	Initial only after you have had sufficient time
		to read and understand the information.



### SCHOOL PERFORMANCE FACT SHEET CALENDAR YEARS 2022 & 2023

# **Product Management Short Course Online (40 Hours)**

## **Cost of Educational Program**

Total charges for the program for students completing on-time in year of 2022: \$3,950 Total charges for the program for students completing on-time in year of 2023: \$4,500 Total charges may be higher for students that do not complete on-time.

inglier for studen	is that do not complete on time.
Date	Initial only after you have had sufficient time to read and understand the information.
5	ligible for federal student loans. The U.S. Department of titution does not meet the criteria that would allow its ograms.
Date	Initial only after you have had sufficient time to read and understand the information.
	Date

# **On-time Completion Rates (Graduation rates)**

(includes data for the two calendar years prior to reporting)

Calendar Year	Number of Students Who Began the Program <sup>1</sup>	Students Available for Graduation <sup>2</sup>	Number of On-time Graduates <sup>3</sup>	On-time Completion Rate <sup>4</sup>
2022	71	71	61	86%
2023	49	49	45	92%

Student's Initials	Date	Initial only after you have had sufficient time
		to read and understand the information

### **Job Placement Rates**

(includes data for the two calendar years prior to reporting)

Calenda Year	Number of Students Who Began the Program <sup>1</sup>	Number of On-Time Graduates <sup>3</sup>	Graduates Available for Employment <sup>7</sup>	Graduates Employed in the Field <sup>9</sup>	Placement Rate % Employed in the Field
2022	-	-	-	-	-
2023	-	-	-	-	-



If you have any questions about how the data reflected on the above charts was gathered, if you want a list of employment positions determined to be within the field for any specific program for which statistics are reported above, or if you want a list of objective sources of information used to substantiate the salary disclosure reported above, please speak with an Admissions Producer.

# **Gainful employment categories**

(includes data for the two calendar years prior to reporting)

Part Time vs. Full Time Employment

Calendar Year	Graduates Employed in the field 20 to 29 hours per week	Graduates Employed in the field at least 30 hours per week	Total Graduates Employed in the Field
2022	-	-	-
2023	-	-	-

Not applicable. This program does not lead to employment.

Single Position vs. Concurrent Aggregated Positions

Calendar Year	Graduates Employed in field in a single position	Graduates Employed in the field in concurrent aggregated positions	Total Graduates Employed in the Field
2022	-	-	-
2023	-	-	-

Not applicable. This program does not lead to employment.

Self-Employed/Freelance Positions

Calendar Year	Graduates Employed who are self-employed or working freelance	Total Graduates Employed in the Field
2022	-	-
2023	<u>.</u>	_

Not applicable. This program does not lead to employment.

**Institutional Employment** 

Calendar	Graduates Employed who are employed by this institution, an employer owned by the institution, or an employer who shares ownership with the institution	Total Graduates Year Employed in the Field
2022	-	-
2023	-	-

Student's Initia	alsDat	te		Initial only afte	r you	have had sufficient	time
General Assembly	San Francisco, CA	+1 (415	) 592-6885	sf@generalasser	nb.ly	generalassemb.ly	



#### to read and understand the information.

## **License Examination Passage Rates**

(includes data for the two calendar years prior to reporting)

Calendar Year	First Available Exam Date <sup>14</sup>	No of Graduates in Calendar Year	No. of Graduates Taking Exam <sup>13</sup>	No. who Passed First Available Exam <sup>16</sup>	No. who Failed First Available Exam	Passage Rate <sup>15</sup>
2022	-	-	-	-	-	-
2023	-	-	-	-	-	-

Not applicable. This course does not have any licensure examinations as part of its educational goals.

Student's Initials	Date	Initial only after you have had sufficient time
		to read and understand the information.

## **Salary and Wage Information**

Calendar	Graduates Available for Employment <sup>7</sup>	Graduates Employed in the Field <sup>9</sup>	Annual Salary Reported by Year Graduates Employed in the Field <sup>11</sup>
2022	-	-	-
2023			


Not applicable. This program does not lead to employment.

Student's Initials	Date	Initial only after you have had sufficient time
		to read and understand the information.

If you have any questions about how the data reflected on the above charts was gathered, if you want a list of employment positions determined to be within the field for any specific program for which statistics are reported above, or if you want a list of objective sources of information used to substantiate the salary disclosure reported above, please speak with an Admissions Producer.

This fact sheet is filed with the Bureau for Private Postsecondary Education. Regardless of any information you may have relating to completion rates, placement rates, starting salaries, or license exam passage rates, this fact sheet contains the information as calculated pursuant to state law.

Any questions a student may have regarding this fact sheet that have not been satisfactorily answered by the institution may be directed to the Bureau for Private Postsecondary Education at 1747 N. Market Blvd., Suite 225, Sacramento, CA 95834, www.bppe.ca.gov, toll- free telephone number (888) 370-7589 or by fax (916) 263-1897.





Sheet was reviewed and discussed with a school official prior to signing an enrollment agreement				
Printed Name of Student				
Signature of Student	Date			
Signature and Title of School Official	Date			

I have read and understand this School Performance Fact Sheet. The School Performance Fact

#### **Definitions**

### <sup>1</sup> Number of Students Who Began the Program

The number of students who began a program who were scheduled to complete the program within 100% of the published program length within the reporting calendar year and excludes all students who canceled during the cancellation period.

#### <sup>2</sup> Students Available for Graduation

The number of students who began the program minus the number of students who have died, been incarcerated, or been called to active military duty.

#### <sup>3</sup> Number of On-Time Graduates

The number of students who completed the program within 100% of the published program length within the reporting calendar year.

#### <sup>4</sup>On-Time Completion Rate

The number of on-time graduates divided by the number of students available for graduation.

### 5 150% Graduates

The number of students who completed the program within 150% of the program length (includes on-time graduates)—not applicable for GA.

#### <sup>6</sup> 150% Completion Rate

The number of students who completed the program in the reported calendar year within 150% of the published program length, including on-time graduates, divided by the number of students available for graduation - not applicable for GA.

#### <sup>7</sup> Graduates Available for Employment

The number of graduates minus the number of graduates unavailable for employment.

### <sup>8</sup> Graduates Unavailable for Employment

The graduates who, after graduation, die, become incarcerated, are called to active military duty, General Assembly | San Francisco, CA | +1 (415) 592-6885 | sf@generalassemb.ly | generalassemb.ly



are international students that leave the United States or do not have a visa allowing employment in the United States, or are continuing their education in an accredited or bureauapproved postsecondary institution.

### <sup>9</sup> Graduates Employed in the Field

Graduates who beginning within six months after a student completes the applicable educational program are gainfully employed, whose employment has been reported, and for whom the institution has documented verification of employment. For occupations for which the state requires passing an examination, the six-month period begins after the announcement of the examination results for the first examination available after a student completes an applicable educational program.

### <sup>10</sup> Placement Rate Employed in the Field

Calculated by dividing the number of graduates gainfully employed in the field by the number of graduates available for employment.

### <sup>11</sup> Salary

As reported by the graduate or graduate's employer.

### <sup>12</sup> No Salary Information Reported

The number of graduates for whom, after making reasonable attempts, the school was not able to obtain salary information.

### <sup>13</sup> Number of Graduates Taking Exam

The number of graduates who took the first available exam in the reported calendar year - not applicable for GA.

#### <sup>14</sup> First Available Exam Date

The date for the first available exam after a student completed a program - not applicable for GA.

### <sup>15</sup> Passage Rate

The rate calculated by dividing the number of graduates who passed the exam by the number of graduates who took the reported licensing exam - not applicable for GA.

#### <sup>16</sup> Number Who Passed First Available Exam

The number of graduates who took and passed the first available licensing exam after completing the program - not applicable for GA.



## **Student's Right to Cancel**

- 1. Cancellation occurs when the student provides a written notice of cancellation at the address of attendance stated on the enrollment agreement. This can be done by email or by hand delivery. The written notice of cancellation, if sent by mail, is effective when deposited in the mail properly addressed with proper postage.
- 2. The written notice of cancellation need not take any particular form and, however expressed, it is effective if it shows that the student no longer wishes to be bound by the Enrollment Agreement.
- 3. You have the right to cancel your course of instruction, without any penalty or obligation, through attendance at the first-class session (the Course Start Date on p. 1 of Enrollment Agreement) or seven days after enrollment (the execution date of Enrollment Agreement), whichever comes later.
- 4. If the Enrollment Agreement is canceled, the school will refund any money he/she paid, less the registration and course materials received by the student within 30 days after the notice of cancellation is received.

Student's Initials	Date	Initial only after you have had sufficient time
		to read and understand the information.



### SCHOOL PERFORMANCE FACT SHEET CALENDAR YEARS 2022 & 2023

# **User Experience Design Short Course Online (40 Hours)**

## **Cost of Educational Program**

Total charges for the program for students completing on-time in year of 2022: \$3,950 Total charges for the program for students completing on-time in year of 2023: \$4,500 Total charges may be higher for students that do not complete on-time.

Total charges may be	inglier for student	is that do not complete on time.
Student's Initials	Date	Initial only after you have had sufficient time to read and understand the information.
Federal Aid		
	nined that this inst	ligible for federal student loans. The U.S. Department of citution does not meet the criteria that would allow its ograms.
Student's Initials	Date	Initial only after you have had sufficient time to read and understand the information.

# **On-time Completion Rates (Graduation rates)**

(includes data for the two calendar years prior to reporting)

Calendar Year	Number of Students Who Began the Program <sup>1</sup>	Students Available for Graduation <sup>2</sup>	Number of On-time Graduates <sup>3</sup>	On-time Completion Rate <sup>4</sup>
2022	68	68	60	88%
2023	79	79	64	81%

Student's Initials	Date	Initial only after you have had sufficient time
		to read and understand the information

### **Job Placement Rates**

(includes data for the two calendar years prior to reporting)

Calenda Year	Number of Students Who Began the Program <sup>1</sup>	Number of On-Time Graduates <sup>3</sup>	Graduates Available for Employment <sup>7</sup>	Graduates Employed in the Field <sup>9</sup>	Placement Rate % Employed in the Field
2022	-	-	-	-	-
2023	-	-	-	-	-



If you have any questions about how the data reflected on the above charts was gathered, if you want a list of employment positions determined to be within the field for any specific program for which statistics are reported above, or if you want a list of objective sources of information used to substantiate the salary disclosure reported above, please speak with an Admissions Producer.

# **Gainful employment categories**

(includes data for the two calendar years prior to reporting)

Part Time vs. Full Time Employment

Calendar Year	Graduates Employed in the field 20 to 29 hours per week	Graduates Employed in the field at least 30 hours per week	Total Graduates Employed in the Field
2022	-	-	-
2023	-	-	-

Not applicable. This program does not lead to employment.

Single Position vs. Concurrent Aggregated Positions

Calendar Year	Graduates Employed in field in a single position	Graduates Employed in the field in concurrent aggregated positions	Total Graduates Employed in the Field
2022	-	-	-
2023	-	-	-

Not applicable. This program does not lead to employment.

Self-Employed/Freelance Positions

Calendar Year	Graduates Employed who are self-employed or working freelance	Total Graduates Employed in the Field
2022	-	-
2023	<u>.</u>	_

Not applicable. This program does not lead to employment.

**Institutional Employment** 

Calendar	Graduates Employed who are employed by this institution, an employer owned by the institution, or an employer who shares ownership with the institution	Total Graduates Year Employed in the Field
2022	-	-
2023	-	-

Student's Initia	alsDat	te		Initial only afte	r you	have had sufficient	time
General Assembly	San Francisco, CA	+1 (415	) 592-6885	sf@generalasser	nb.ly	generalassemb.ly	



#### to read and understand the information.

## **License Examination Passage Rates**

(includes data for the two calendar years prior to reporting)

Calendar Year	First Available Exam Date <sup>14</sup>	No of Graduates in Calendar Year	No. of Graduates Taking Exam <sup>13</sup>	No. who Passed First Available Exam <sup>16</sup>	No. who Failed First Available Exam	Passage Rate <sup>15</sup>
2022	-	-	-	-	-	-
2023	-	-	-	-	-	-

Not applicable. This course does not have any licensure examinations as part of its educational goals.

Student's Initials	Date	Initial only after you have had sufficient time
		to read and understand the information.

## **Salary and Wage Information**

Calendar	Graduates Available for Employment <sup>7</sup>	Graduates Employed in the Field <sup>9</sup>	Annual Salary Reported by Year Graduates Employed in the Field <sup>11</sup>
2022	-	-	-
2023			


Not applicable. This program does not lead to employment.

Student's Initials	Date	Initial only after you have had sufficient time
		to read and understand the information.

If you have any questions about how the data reflected on the above charts was gathered, if you want a list of employment positions determined to be within the field for any specific program for which statistics are reported above, or if you want a list of objective sources of information used to substantiate the salary disclosure reported above, please speak with an Admissions Producer.

This fact sheet is filed with the Bureau for Private Postsecondary Education. Regardless of any information you may have relating to completion rates, placement rates, starting salaries, or license exam passage rates, this fact sheet contains the information as calculated pursuant to state law.

Any questions a student may have regarding this fact sheet that have not been satisfactorily answered by the institution may be directed to the Bureau for Private Postsecondary Education at 1747 N. Market Blvd., Suite 225, Sacramento, CA 95834, www.bppe.ca.gov, toll- free telephone number (888) 370-7589 or by fax (916) 263-1897.





Sheet was reviewed and discussed with a school official prior to signing an enrollment agreement				
Printed Name of Student				
Signature of Student	Date			
Signature and Title of School Official	Date			

I have read and understand this School Performance Fact Sheet. The School Performance Fact

#### **Definitions**

### <sup>1</sup> Number of Students Who Began the Program

The number of students who began a program who were scheduled to complete the program within 100% of the published program length within the reporting calendar year and excludes all students who canceled during the cancellation period.

#### <sup>2</sup> Students Available for Graduation

The number of students who began the program minus the number of students who have died, been incarcerated, or been called to active military duty.

#### <sup>3</sup> Number of On-Time Graduates

The number of students who completed the program within 100% of the published program length within the reporting calendar year.

#### <sup>4</sup>On-Time Completion Rate

The number of on-time graduates divided by the number of students available for graduation.

### 5 150% Graduates

The number of students who completed the program within 150% of the program length (includes on-time graduates)—not applicable for GA.

#### <sup>6</sup> 150% Completion Rate

The number of students who completed the program in the reported calendar year within 150% of the published program length, including on-time graduates, divided by the number of students available for graduation - not applicable for GA.

#### <sup>7</sup> Graduates Available for Employment

The number of graduates minus the number of graduates unavailable for employment.

### <sup>8</sup> Graduates Unavailable for Employment

The graduates who, after graduation, die, become incarcerated, are called to active military duty, General Assembly | San Francisco, CA | +1 (415) 592-6885 | sf@generalassemb.ly | generalassemb.ly



are international students that leave the United States or do not have a visa allowing employment in the United States, or are continuing their education in an accredited or bureauapproved postsecondary institution.

### <sup>9</sup> Graduates Employed in the Field

Graduates who beginning within six months after a student completes the applicable educational program are gainfully employed, whose employment has been reported, and for whom the institution has documented verification of employment. For occupations for which the state requires passing an examination, the six-month period begins after the announcement of the examination results for the first examination available after a student completes an applicable educational program.

### <sup>10</sup> Placement Rate Employed in the Field

Calculated by dividing the number of graduates gainfully employed in the field by the number of graduates available for employment.

### <sup>11</sup> Salary

As reported by the graduate or graduate's employer.

### <sup>12</sup> No Salary Information Reported

The number of graduates for whom, after making reasonable attempts, the school was not able to obtain salary information.

### <sup>13</sup> Number of Graduates Taking Exam

The number of graduates who took the first available exam in the reported calendar year - not applicable for GA.

#### <sup>14</sup> First Available Exam Date

The date for the first available exam after a student completed a program - not applicable for GA.

### <sup>15</sup> Passage Rate

The rate calculated by dividing the number of graduates who passed the exam by the number of graduates who took the reported licensing exam - not applicable for GA.

#### <sup>16</sup> Number Who Passed First Available Exam

The number of graduates who took and passed the first available licensing exam after completing the program - not applicable for GA.



## **Student's Right to Cancel**

- 1. Cancellation occurs when the student provides a written notice of cancellation at the address of attendance stated on the enrollment agreement. This can be done by email or by hand delivery. The written notice of cancellation, if sent by mail, is effective when deposited in the mail properly addressed with proper postage.
- 2. The written notice of cancellation need not take any particular form and, however expressed, it is effective if it shows that the student no longer wishes to be bound by the Enrollment Agreement.
- 3. You have the right to cancel your course of instruction, without any penalty or obligation, through attendance at the first-class session (the Course Start Date on p. 1 of Enrollment Agreement) or seven days after enrollment (the execution date of Enrollment Agreement), whichever comes later.
- 4. If the Enrollment Agreement is canceled, the school will refund any money he/she paid, less the registration and course materials received by the student within 30 days after the notice of cancellation is received.

Student's Initials	Date	Initial only after you have had sufficient time
		to read and understand the information.



### SCHOOL PERFORMANCE FACT SHEET CALENDAR YEARS 2022 & 2023

# Visual Design Short Course Online (32 Hours)

## **Cost of Educational Program**

Total charges for the program for students completing on-time in year of 2022: \$2,800 Total charges for the program for students completing on-time in year of 2023: \$3,500 Total charges may be higher for students that do not complete on-time.

-	_	
Student's Initials	Date	Initial only after you have had sufficient time to read and understand the information.
	nined that this ins	eligible for federal student loans. The U.S. Department of stitution does not meet the criteria that would allow its rograms.
Student's Initials	Date	Initial only after you have had sufficient time to read and understand the information.

## **On-time Completion Rates (Graduation rates)**

(includes data for the two calendar years prior to reporting)

Calendar Year	Number of Students Who Began the Program <sup>1</sup>	Students Available for Graduation <sup>2</sup>	Number of On-time Graduates <sup>3</sup>	On-time Completion Rate <sup>4</sup>
2022	39	39	33	85%
2023	27	27	18	67%

Student's Initials	Date	Initial only after you have had sufficient time
		to read and understand the information.

#### **Job Placement Rates**

(includes data for the two calendar years prior to reporting)

Calendar Year	Number of Students Who Began the Program <sup>1</sup>	Number of On-Time Graduates <sup>3</sup>	Graduates Available for Employment <sup>7</sup>	Graduates Employed in the Field <sup>9</sup>	Placement Rate % Employed in the Field
2022	-	-	-	-	-
2023	-	-	-	-	-



If you have any questions about how the data reflected on the above charts was gathered, if you want a list of employment positions determined to be within the field for any specific program for which statistics are reported above, or if you want a list of objective sources of information used to substantiate the salary disclosure reported above, please speak with an Admissions Producer.

## **Gainful employment categories**

(includes data for the two calendar years prior to reporting)

Part Time vs. Full Time Employment

Calendar Year	Graduates Employed in the field 20 to 29 hours per week	Graduates Employed in the field at least 30 hours per week	Total Graduates Employed in the Field
2022	-	-	-
2023	-	-	-

Not applicable. This program does not lead to employment.

Single Position vs. Concurrent Aggregated Positions

Calendar Year	Graduates Employed in field in a single position	Graduates Employed in the field in concurrent aggregated positions	Total Graduates Employed in the Field
2022	-	-	-
2023	-	-	-

Not applicable. This program does not lead to employment.

Self-Employed/Freelance Positions

Calendar Year	Graduates Employed who are self-employed or working freelance	Total Graduates Employed in the Field
2022	-	-
2023	<u>.</u>	_

Not applicable. This program does not lead to employment.

**Institutional Employment** 

Calendar	Graduates Employed who are employed by this institution, an employer owned by the institution, or an employer who shares ownership with the institution	Total Graduates Year Employed in the Field
2022	-	-
2023	-	-

Student's Initia	alsDat	te		Initial only afte	r you	have had sufficient	time
General Assembly	San Francisco, CA	+1 (415	) 592-6885	sf@generalasser	nb.ly	generalassemb.ly	



#### to read and understand the information.

## **License Examination Passage Rates**

(includes data for the two calendar years prior to reporting)

Calendar Year	First Available Exam Date <sup>14</sup>	No of Graduates in Calendar Year	No. of Graduates Taking Exam <sup>13</sup>	No. who Passed First Available Exam <sup>16</sup>	No. who Failed First Available Exam	Passage Rate <sup>15</sup>
2022	-	-	-	-	-	-
2023	-	-	-	-	-	-

Not applicable. This course does not have any licensure examinations as part of its educational goals.

Student's Initials	Date	Initial only after you have had sufficient time
		to read and understand the information.

## **Salary and Wage Information**

Calendar	Graduates Available for Employment <sup>7</sup>	Graduates Employed in the Field <sup>9</sup>	Annual Salary Reported by Year Graduates Employed in the Field <sup>11</sup>
2022	-	-	-
2023			


Not applicable. This program does not lead to employment.

Student's Initials	Date	Initial only after you have had sufficient time
		to read and understand the information.

If you have any questions about how the data reflected on the above charts was gathered, if you want a list of employment positions determined to be within the field for any specific program for which statistics are reported above, or if you want a list of objective sources of information used to substantiate the salary disclosure reported above, please speak with an Admissions Producer.

This fact sheet is filed with the Bureau for Private Postsecondary Education. Regardless of any information you may have relating to completion rates, placement rates, starting salaries, or license exam passage rates, this fact sheet contains the information as calculated pursuant to state law.

Any questions a student may have regarding this fact sheet that have not been satisfactorily answered by the institution may be directed to the Bureau for Private Postsecondary Education at 1747 N. Market Blvd., Suite 225, Sacramento, CA 95834, www.bppe.ca.gov, toll- free telephone number (888) 370-7589 or by fax (916) 263-1897.





Sheet was reviewed and discussed with a school official prior to signing an enrollment agreement				
Printed Name of Student				
Signature of Student	Date			
Signature and Title of School Official	Date			

I have read and understand this School Performance Fact Sheet. The School Performance Fact

#### **Definitions**

### <sup>1</sup> Number of Students Who Began the Program

The number of students who began a program who were scheduled to complete the program within 100% of the published program length within the reporting calendar year and excludes all students who canceled during the cancellation period.

#### <sup>2</sup> Students Available for Graduation

The number of students who began the program minus the number of students who have died, been incarcerated, or been called to active military duty.

#### <sup>3</sup> Number of On-Time Graduates

The number of students who completed the program within 100% of the published program length within the reporting calendar year.

#### <sup>4</sup>On-Time Completion Rate

The number of on-time graduates divided by the number of students available for graduation.

## 5 150% Graduates

The number of students who completed the program within 150% of the program length (includes on-time graduates)—not applicable for GA.

#### <sup>6</sup> 150% Completion Rate

The number of students who completed the program in the reported calendar year within 150% of the published program length, including on-time graduates, divided by the number of students available for graduation - not applicable for GA.

### <sup>7</sup> Graduates Available for Employment

The number of graduates minus the number of graduates unavailable for employment.

### <sup>8</sup> Graduates Unavailable for Employment

The graduates who, after graduation, die, become incarcerated, are called to active military duty, General Assembly | San Francisco, CA | +1 (415) 592-6885 | sf@generalassemb.ly | generalassemb.ly



are international students that leave the United States or do not have a visa allowing employment in the United States, or are continuing their education in an accredited or bureauapproved postsecondary institution.

## <sup>9</sup> Graduates Employed in the Field

Graduates who beginning within six months after a student completes the applicable educational program are gainfully employed, whose employment has been reported, and for whom the institution has documented verification of employment. For occupations for which the state requires passing an examination, the six-month period begins after the announcement of the examination results for the first examination available after a student completes an applicable educational program.

### <sup>10</sup> Placement Rate Employed in the Field

Calculated by dividing the number of graduates gainfully employed in the field by the number of graduates available for employment.

### <sup>11</sup> Salary

As reported by the graduate or graduate's employer.

## <sup>12</sup> No Salary Information Reported

The number of graduates for whom, after making reasonable attempts, the school was not able to obtain salary information.

### <sup>13</sup> Number of Graduates Taking Exam

The number of graduates who took the first available exam in the reported calendar year - not applicable for GA.

#### <sup>14</sup> First Available Exam Date

The date for the first available exam after a student completed a program - not applicable for GA.

### <sup>15</sup> Passage Rate

The rate calculated by dividing the number of graduates who passed the exam by the number of graduates who took the reported licensing exam - not applicable for GA.

#### <sup>16</sup> Number Who Passed First Available Exam

The number of graduates who took and passed the first available licensing exam after completing the program - not applicable for GA.



## **Student's Right to Cancel**

- 1. Cancellation occurs when the student provides a written notice of cancellation at the address of attendance stated on the enrollment agreement. This can be done by email or by hand delivery. The written notice of cancellation, if sent by mail, is effective when deposited in the mail properly addressed with proper postage.
- 2. The written notice of cancellation need not take any particular form and, however expressed, it is effective if it shows that the student no longer wishes to be bound by the Enrollment Agreement.
- 3. You have the right to cancel your course of instruction, without any penalty or obligation, through attendance at the first-class session (the Course Start Date on p. 1 of Enrollment Agreement) or seven days after enrollment (the execution date of Enrollment Agreement), whichever comes later.
- 4. If the Enrollment Agreement is canceled, the school will refund any money he/she paid, less the registration and course materials received by the student within 30 days after the notice of cancellation is received.

Student's Initials	Date	Initial only after you have had sufficient time
		to read and understand the information.



## SCHOOL PERFORMANCE FACT SHEET CALENDAR YEARS 2022 & 2023

# **Cybersecurity for Developers Short Course Online (40 Hours)**

## **Cost of Educational Program**

Total charges for the program for students completing on-time in year of 2022: \$3,950 Total charges for the program for students completing on-time in year of 2023: \$4,500 Total charges may be higher for students that do not complete on-time.

i otai chai ges may be	ingher for student	s that do not complete on-time.
Student's Initials	Date	Initial only after you have had sufficient time to read and understand the information.
	nined that this inst	ligible for federal student loans. The U.S. Department of itution does not meet the criteria that would allow its ograms.
Student's Initials	Date	Initial only after you have had sufficient time to read and understand the information.

## **On-time Completion Rates (Graduation rates)**

(includes data for the two calendar years prior to reporting)

Calendar Year	Number of Students Who Began the Program <sup>1</sup>	Students Available for Graduation <sup>2</sup>	Number of On-time Graduates <sup>3</sup>	On-time Completion Rate <sup>4</sup>
2022	0	0	0	0%
2023	0	0	0	0%

Student's Initials	Date	Initial only after you have had sufficient time
		to read and understand the information

## **Job Placement Rates**

(includes data for the two calendar years prior to reporting)

Calenda Year	Number of Students Who Began the Program <sup>1</sup>	Number of On-Time Graduates <sup>3</sup>	Graduates Available for Employment <sup>7</sup>	Graduates Employed in the Field <sup>9</sup>	Placement Rate % Employed in the Field
2022	-	-	-	-	-
2023	-	-	-	-	-



If you have any questions about how the data reflected on the above charts was gathered, if you want a list of employment positions determined to be within the field for any specific program for which statistics are reported above, or if you want a list of objective sources of information used to substantiate the salary disclosure reported above, please speak with an Admissions Producer.

## **Gainful employment categories**

(includes data for the two calendar years prior to reporting)

Part Time vs. Full Time Employment

Calendar Year	Graduates Employed in the field 20 to 29 hours per week	Graduates Employed in the field at least 30 hours per week	Total Graduates Employed in the Field
2022	-	-	-
2023	-	-	-

Not applicable. This program does not lead to employment.

Single Position vs. Concurrent Aggregated Positions

Calendar Year	Graduates Employed in field in a single position	Graduates Employed in the field in concurrent aggregated positions	Total Graduates Employed in the Field
2022	-	-	-
2023	-	-	-

Not applicable. This program does not lead to employment.

Self-Employed/Freelance Positions

Calendar Year	Graduates Employed who are self-employed or working freelance	Total Graduates Employed in the Field
2022	-	-
2023	<u>.</u>	_

Not applicable. This program does not lead to employment.

**Institutional Employment** 

Calendar	Graduates Employed who are employed by this institution, an employer owned by the institution, or an employer who shares ownership with the institution	Total Graduates Year Employed in the Field
2022	-	-
2023	-	-

Student's Initia	alsDat	te		Initial only afte	r you	have had sufficient	time
General Assembly	San Francisco, CA	+1 (415	) 592-6885	sf@generalasser	nb.ly	generalassemb.ly	



#### to read and understand the information.

## **License Examination Passage Rates**

(includes data for the two calendar years prior to reporting)

Calendar Year	First Available Exam Date <sup>14</sup>	No of Graduates in Calendar Year	No. of Graduates Taking Exam <sup>13</sup>	No. who Passed First Available Exam <sup>16</sup>	No. who Failed First Available Exam	Passage Rate <sup>15</sup>
2022	-	-	-	-	-	-
2023	-	-	-	-	-	-

Not applicable. This course does not have any licensure examinations as part of its educational goals.

Student's Initials	Date	Initial only after you have had sufficient time
		to read and understand the information.

## **Salary and Wage Information**

Calendar	Graduates Available for Employment <sup>7</sup>	Graduates Employed in the Field <sup>9</sup>	Annual Salary Reported by Year Graduates Employed in the Field <sup>11</sup>
2022	-	-	-
2023			


Not applicable. This program does not lead to employment.

Student's Initials	Date	Initial only after you have had sufficient time
		to read and understand the information.

If you have any questions about how the data reflected on the above charts was gathered, if you want a list of employment positions determined to be within the field for any specific program for which statistics are reported above, or if you want a list of objective sources of information used to substantiate the salary disclosure reported above, please speak with an Admissions Producer.

This fact sheet is filed with the Bureau for Private Postsecondary Education. Regardless of any information you may have relating to completion rates, placement rates, starting salaries, or license exam passage rates, this fact sheet contains the information as calculated pursuant to state law.

Any questions a student may have regarding this fact sheet that have not been satisfactorily answered by the institution may be directed to the Bureau for Private Postsecondary Education at 1747 N. Market Blvd., Suite 225, Sacramento, CA 95834, www.bppe.ca.gov, toll- free telephone number (888) 370-7589 or by fax (916) 263-1897.





Sheet was reviewed and discussed with a school official prior to signing an enrollment agreement						
Printed Name of Student						
Signature of Student	Date					
Signature and Title of School Official	Date					

I have read and understand this School Performance Fact Sheet. The School Performance Fact

#### **Definitions**

### <sup>1</sup> Number of Students Who Began the Program

The number of students who began a program who were scheduled to complete the program within 100% of the published program length within the reporting calendar year and excludes all students who canceled during the cancellation period.

#### <sup>2</sup> Students Available for Graduation

The number of students who began the program minus the number of students who have died, been incarcerated, or been called to active military duty.

#### <sup>3</sup> Number of On-Time Graduates

The number of students who completed the program within 100% of the published program length within the reporting calendar year.

#### <sup>4</sup>On-Time Completion Rate

The number of on-time graduates divided by the number of students available for graduation.

## 5 150% Graduates

The number of students who completed the program within 150% of the program length (includes on-time graduates)—not applicable for GA.

#### <sup>6</sup> 150% Completion Rate

The number of students who completed the program in the reported calendar year within 150% of the published program length, including on-time graduates, divided by the number of students available for graduation - not applicable for GA.

### <sup>7</sup> Graduates Available for Employment

The number of graduates minus the number of graduates unavailable for employment.

### <sup>8</sup> Graduates Unavailable for Employment

The graduates who, after graduation, die, become incarcerated, are called to active military duty, General Assembly | San Francisco, CA | +1 (415) 592-6885 | sf@generalassemb.ly | generalassemb.ly



are international students that leave the United States or do not have a visa allowing employment in the United States, or are continuing their education in an accredited or bureauapproved postsecondary institution.

## <sup>9</sup> Graduates Employed in the Field

Graduates who beginning within six months after a student completes the applicable educational program are gainfully employed, whose employment has been reported, and for whom the institution has documented verification of employment. For occupations for which the state requires passing an examination, the six-month period begins after the announcement of the examination results for the first examination available after a student completes an applicable educational program.

### <sup>10</sup> Placement Rate Employed in the Field

Calculated by dividing the number of graduates gainfully employed in the field by the number of graduates available for employment.

### <sup>11</sup> Salary

As reported by the graduate or graduate's employer.

## <sup>12</sup> No Salary Information Reported

The number of graduates for whom, after making reasonable attempts, the school was not able to obtain salary information.

### <sup>13</sup> Number of Graduates Taking Exam

The number of graduates who took the first available exam in the reported calendar year - not applicable for GA.

#### <sup>14</sup> First Available Exam Date

The date for the first available exam after a student completed a program - not applicable for GA.

### <sup>15</sup> Passage Rate

The rate calculated by dividing the number of graduates who passed the exam by the number of graduates who took the reported licensing exam - not applicable for GA.

#### <sup>16</sup> Number Who Passed First Available Exam

The number of graduates who took and passed the first available licensing exam after completing the program - not applicable for GA.



## **Student's Right to Cancel**

- 1. Cancellation occurs when the student provides a written notice of cancellation at the address of attendance stated on the enrollment agreement. This can be done by email or by hand delivery. The written notice of cancellation, if sent by mail, is effective when deposited in the mail properly addressed with proper postage.
- 2. The written notice of cancellation need not take any particular form and, however expressed, it is effective if it shows that the student no longer wishes to be bound by the Enrollment Agreement.
- 3. You have the right to cancel your course of instruction, without any penalty or obligation, through attendance at the first-class session (the Course Start Date on p. 1 of Enrollment Agreement) or seven days after enrollment (the execution date of Enrollment Agreement), whichever comes later.
- 4. If the Enrollment Agreement is canceled, the school will refund any money he/she paid, less the registration and course materials received by the student within 30 days after the notice of cancellation is received.

Student's Initials	Date	Initial only after you have had sufficient time
		to read and understand the information.



## SCHOOL PERFORMANCE FACT SHEET CALENDAR YEARS 2022 & 2023

# **Python Programming Short Course Online (40 Hours)**

# **Cost of Educational Program**

Total charges for the program for students completing on-time in year of 2022: \$3,950 Total charges for the program for students completing on-time in year of 2023: \$4,500 Total charges may be higher for students that do not complete on-time.

Student's Initials	Date	Initial only after you have had sufficient time to read and understand the information.
	nined that this inst	ligible for federal student loans. The U.S. Department of itution does not meet the criteria that would allow its ograms.
Student's Initials	Date	Initial only after you have had sufficient time to read and understand the information.

# **On-time Completion Rates (Graduation rates)**

(includes data for the two calendar years prior to reporting)

Calendar Year	Number of Students Who Began the Program <sup>1</sup>	Students Available for Graduation <sup>2</sup>	Number of On-time Graduates <sup>3</sup>	On-time Completion Rate <sup>4</sup>
2022	42	42	35	83%
2023	48	48	30	63%

Student's Initials	Date	Initial only after you have had sufficient time
		to read and understand the information

## **Job Placement Rates**

(includes data for the two calendar years prior to reporting)

Calendar Year	Number of Students Who Began the Program <sup>1</sup>	Number of On-Time Graduates <sup>3</sup>	Graduates Available for Employment <sup>7</sup>	Graduates Employed in the Field <sup>9</sup>	Placement Rate % Employed in the Field
2022	-	-	-	-	-
2023	-	-	-	-	-



If you have any questions about how the data reflected on the above charts was gathered, if you want a list of employment positions determined to be within the field for any specific program for which statistics are reported above, or if you want a list of objective sources of information used to substantiate the salary disclosure reported above, please speak with an Admissions Producer.

## **Gainful employment categories**

(includes data for the two calendar years prior to reporting)

Part Time vs. Full Time Employment

Calendar Year	Graduates Employed in the field 20 to 29 hours per week	Graduates Employed in the field at least 30 hours per week	Total Graduates Employed in the Field	
2022	-	-	-	
2023	-	-	-	

Not applicable. This program does not lead to employment.

Single Position vs. Concurrent Aggregated Positions

Calendar Year	Graduates Employed in field in a single position	Graduates Employed in the field in concurrent aggregated positions	Total Graduates Employed in the Field
2022	-	-	-
2023	-	-	-

Not applicable. This program does not lead to employment.

Self-Employed/Freelance Positions

Calendar Year	Graduates Employed who are self-employed or working freelance	Total Graduates Employed in the Field
2022	-	-
2023	<u>.</u>	_

Not applicable. This program does not lead to employment.

**Institutional Employment** 

Calendar Graduates Employed who are employed by this institution, an employer owned by the institution, or an employer who shares ownership with the institution		Total Graduates Year Employed in the Field
2022	-	-
2023	-	-

Student's Initia	alsDat	te		Initial only afte	r you	have had sufficient	time
General Assembly	San Francisco, CA	+1 (415	) 592-6885	sf@generalasser	nb.ly	generalassemb.ly	



#### to read and understand the information.

## **License Examination Passage Rates**

(includes data for the two calendar years prior to reporting)

Calendar Year	First Available Exam Date <sup>14</sup>	No of Graduates in Calendar Year	No. of Graduates Taking Exam <sup>13</sup>	No. who Passed First Available Exam <sup>16</sup>	No. who Failed First Available Exam	Passage Rate <sup>15</sup>
2022	-	-	-	-	-	-
2023	-	-	-	-	-	-

Not applicable. This course does not have any licensure examinations as part of its educational goals.

Student's Initials	ent's InitialsDate	Initial only after you have had sufficient time
		to read and understand the information.

## **Salary and Wage Information**

Calendar	Graduates Available for Employment <sup>7</sup>	Graduates Employed in the Field <sup>9</sup>	Annual Salary Reported by Year Graduates Employed in the Field <sup>11</sup>
2022	-	-	-
2023			


Not applicable. This program does not lead to employment.

Student's InitialsDate	Date	Initial only after you have had sufficient time
		to read and understand the information.

If you have any questions about how the data reflected on the above charts was gathered, if you want a list of employment positions determined to be within the field for any specific program for which statistics are reported above, or if you want a list of objective sources of information used to substantiate the salary disclosure reported above, please speak with an Admissions Producer.

This fact sheet is filed with the Bureau for Private Postsecondary Education. Regardless of any information you may have relating to completion rates, placement rates, starting salaries, or license exam passage rates, this fact sheet contains the information as calculated pursuant to state law.

Any questions a student may have regarding this fact sheet that have not been satisfactorily answered by the institution may be directed to the Bureau for Private Postsecondary Education at 1747 N. Market Blvd., Suite 225, Sacramento, CA 95834, www.bppe.ca.gov, toll- free telephone number (888) 370-7589 or by fax (916) 263-1897.





Sheet was reviewed and discussed with a school official prior to signing an enrollment agreement		
Printed Name of Student		
Signature of Student	Date	
Signature and Title of School Official	Date	

I have read and understand this School Performance Fact Sheet. The School Performance Fact

#### **Definitions**

### <sup>1</sup> Number of Students Who Began the Program

The number of students who began a program who were scheduled to complete the program within 100% of the published program length within the reporting calendar year and excludes all students who canceled during the cancellation period.

#### <sup>2</sup> Students Available for Graduation

The number of students who began the program minus the number of students who have died, been incarcerated, or been called to active military duty.

#### <sup>3</sup> Number of On-Time Graduates

The number of students who completed the program within 100% of the published program length within the reporting calendar year.

#### <sup>4</sup>On-Time Completion Rate

The number of on-time graduates divided by the number of students available for graduation.

## 5 150% Graduates

The number of students who completed the program within 150% of the program length (includes on-time graduates)—not applicable for GA.

#### <sup>6</sup> 150% Completion Rate

The number of students who completed the program in the reported calendar year within 150% of the published program length, including on-time graduates, divided by the number of students available for graduation - not applicable for GA.

### <sup>7</sup> Graduates Available for Employment

The number of graduates minus the number of graduates unavailable for employment.

### <sup>8</sup> Graduates Unavailable for Employment

The graduates who, after graduation, die, become incarcerated, are called to active military duty, General Assembly | San Francisco, CA | +1 (415) 592-6885 | sf@generalassemb.ly | generalassemb.ly



are international students that leave the United States or do not have a visa allowing employment in the United States, or are continuing their education in an accredited or bureauapproved postsecondary institution.

## <sup>9</sup> Graduates Employed in the Field

Graduates who beginning within six months after a student completes the applicable educational program are gainfully employed, whose employment has been reported, and for whom the institution has documented verification of employment. For occupations for which the state requires passing an examination, the six-month period begins after the announcement of the examination results for the first examination available after a student completes an applicable educational program.

### <sup>10</sup> Placement Rate Employed in the Field

Calculated by dividing the number of graduates gainfully employed in the field by the number of graduates available for employment.

### <sup>11</sup> Salary

As reported by the graduate or graduate's employer.

## <sup>12</sup> No Salary Information Reported

The number of graduates for whom, after making reasonable attempts, the school was not able to obtain salary information.

### <sup>13</sup> Number of Graduates Taking Exam

The number of graduates who took the first available exam in the reported calendar year - not applicable for GA.

#### <sup>14</sup> First Available Exam Date

The date for the first available exam after a student completed a program - not applicable for GA.

### <sup>15</sup> Passage Rate

The rate calculated by dividing the number of graduates who passed the exam by the number of graduates who took the reported licensing exam - not applicable for GA.

#### <sup>16</sup> Number Who Passed First Available Exam

The number of graduates who took and passed the first available licensing exam after completing the program - not applicable for GA.



## **Student's Right to Cancel**

- 1. Cancellation occurs when the student provides a written notice of cancellation at the address of attendance stated on the enrollment agreement. This can be done by email or by hand delivery. The written notice of cancellation, if sent by mail, is effective when deposited in the mail properly addressed with proper postage.
- 2. The written notice of cancellation need not take any particular form and, however expressed, it is effective if it shows that the student no longer wishes to be bound by the Enrollment Agreement.
- 3. You have the right to cancel your course of instruction, without any penalty or obligation, through attendance at the first-class session (the Course Start Date on p. 1 of Enrollment Agreement) or seven days after enrollment (the execution date of Enrollment Agreement), whichever comes later.
- 4. If the Enrollment Agreement is canceled, the school will refund any money he/she paid, less the registration and course materials received by the student within 30 days after the notice of cancellation is received.

Student's Initials	Date	Initial only after you have had sufficient time
		to read and understand the information.



## SCHOOL PERFORMANCE FACT SHEET CALENDAR YEARS 2022 & 2023

# **React Development Short Course Online (40 Hours)**

## **Cost of Educational Program**

Total charges for the program for students completing on-time in year of 2022: \$3,950 Total charges for the program for students completing on-time in year of 2023: \$4,500 Total charges may be higher for students that do not complete on-time.

Total charges may be	ingher for studen	ts that do not complete on time.
Student's Initials	Date	Initial only after you have had sufficient time to read and understand the information.
	nined that this ins	eligible for federal student loans. The U.S. Department of titution does not meet the criteria that would allow its rograms.
Student's Initials	Date	Initial only after you have had sufficient time to read and understand the information.

# **On-time Completion Rates (Graduation rates)**

(includes data for the two calendar years prior to reporting)

Calenda Year		Students Available for Graduation <sup>2</sup>	Number of On-time Graduates <sup>3</sup>	On-time Completion Rate <sup>4</sup>
2022	4	4	2	50%
2023	0	0	0	0%

tudent's InitialsDate	Initial only after you have had sufficient time	
		to read and understand the information.

#### **Job Placement Rates**

(includes data for the two calendar years prior to reporting)

Calendar Year	Number of Students Who Began the Program <sup>1</sup>	Number of On-Time Graduates <sup>3</sup>	Graduates Available for Employment <sup>7</sup>	Graduates Employed in the Field <sup>9</sup>	Placement Rate % Employed in the Field
2022	-	-	-	-	-
2023	-	-	-	-	-



If you have any questions about how the data reflected on the above charts was gathered, if you want a list of employment positions determined to be within the field for any specific program for which statistics are reported above, or if you want a list of objective sources of information used to substantiate the salary disclosure reported above, please speak with an Admissions Producer.

## **Gainful employment categories**

(includes data for the two calendar years prior to reporting)

Part Time vs. Full Time Employment

Calendar Year	Graduates Employed in the field 20 to 29 hours per week	Graduates Employed in the field at least 30 hours per week	Total Graduates Employed in the Field
2022	-	-	-
2023	-	-	-

Not applicable. This program does not lead to employment.

Single Position vs. Concurrent Aggregated Positions

Calendar Year	Graduates Employed in field in a single position	Graduates Employed in the field in concurrent aggregated positions	Total Graduates Employed in the Field
2022	-	-	-
2023	-	-	-

Not applicable. This program does not lead to employment.

Self-Employed/Freelance Positions

Calendar Year	Graduates Employed who are self-employed or working freelance	Total Graduates Employed in the Field
2022	-	-
2023	<u>.</u>	_

Not applicable. This program does not lead to employment.

**Institutional Employment** 

Calendar	Graduates Employed who are employed by this institution, an employer owned by the institution, or an employer who shares ownership with the institution	Total Graduates Year Employed in the Field
2022	-	-
2023	-	-

Student's Initia	alsDat	te		Initial only afte	er you	have had suffice	cient time
General Assembly	San Francisco, CA	+1 (415	) 592-6885	sf@generalasse	mb.ly	generalassemb.ly	y



#### to read and understand the information.

## **License Examination Passage Rates**

(includes data for the two calendar years prior to reporting)

Calendar Year	First Available Exam Date <sup>14</sup>	No of Graduates in Calendar Year	No. of Graduates Taking Exam <sup>13</sup>	No. who Passed First Available Exam <sup>16</sup>	No. who Failed First Available Exam	Passage Rate <sup>15</sup>
2022	-	-	-	-	-	-
2023	-	-	-	-	-	-

Not applicable. This course does not have any licensure examinations as part of its educational goals.

Student's Initials	Date	Initial only after you have had sufficient time
		to read and understand the information.

## **Salary and Wage Information**

Calendar	Graduates Available for Employment <sup>7</sup>	Graduates Employed in the Field <sup>9</sup>	Annual Salary Reported by Year Graduates Employed in the Field <sup>11</sup>
2022	-	-	-
2023	-	-	-


Not applicable. This program does not lead to employment.

Student's Initials	Date	Initial only after you have had sufficient time
		to read and understand the information.

If you have any questions about how the data reflected on the above charts was gathered, if you want a list of employment positions determined to be within the field for any specific program for which statistics are reported above, or if you want a list of objective sources of information used to substantiate the salary disclosure reported above, please speak with an Admissions Producer.

This fact sheet is filed with the Bureau for Private Postsecondary Education. Regardless of any information you may have relating to completion rates, placement rates, starting salaries, or license exam passage rates, this fact sheet contains the information as calculated pursuant to state law.

Any questions a student may have regarding this fact sheet that have not been satisfactorily answered by the institution may be directed to the Bureau for Private Postsecondary Education at 1747 N. Market Blvd., Suite 225, Sacramento, CA 95834, www.bppe.ca.gov, toll- free telephone number (888) 370-7589 or by fax (916) 263-1897.





Sheet was reviewed and discussed with a school official prior to signing an enrollment agreemen			
Printed Name of Student			
Signature of Student	Date		
Signature and Title of School Official	Date		

I have read and understand this School Performance Fact Sheet. The School Performance Fact

#### **Definitions**

### <sup>1</sup> Number of Students Who Began the Program

The number of students who began a program who were scheduled to complete the program within 100% of the published program length within the reporting calendar year and excludes all students who canceled during the cancellation period.

#### <sup>2</sup> Students Available for Graduation

The number of students who began the program minus the number of students who have died, been incarcerated, or been called to active military duty.

#### <sup>3</sup> Number of On-Time Graduates

The number of students who completed the program within 100% of the published program length within the reporting calendar year.

#### <sup>4</sup>On-Time Completion Rate

The number of on-time graduates divided by the number of students available for graduation.

## 5 150% Graduates

The number of students who completed the program within 150% of the program length (includes on-time graduates)—not applicable for GA.

#### <sup>6</sup> 150% Completion Rate

The number of students who completed the program in the reported calendar year within 150% of the published program length, including on-time graduates, divided by the number of students available for graduation - not applicable for GA.

### <sup>7</sup> Graduates Available for Employment

The number of graduates minus the number of graduates unavailable for employment.

### <sup>8</sup> Graduates Unavailable for Employment

The graduates who, after graduation, die, become incarcerated, are called to active military duty, General Assembly | San Francisco, CA | +1 (415) 592-6885 | sf@generalassemb.ly | generalassemb.ly



are international students that leave the United States or do not have a visa allowing employment in the United States, or are continuing their education in an accredited or bureauapproved postsecondary institution.

## <sup>9</sup> Graduates Employed in the Field

Graduates who beginning within six months after a student completes the applicable educational program are gainfully employed, whose employment has been reported, and for whom the institution has documented verification of employment. For occupations for which the state requires passing an examination, the six-month period begins after the announcement of the examination results for the first examination available after a student completes an applicable educational program.

### <sup>10</sup> Placement Rate Employed in the Field

Calculated by dividing the number of graduates gainfully employed in the field by the number of graduates available for employment.

### <sup>11</sup> Salary

As reported by the graduate or graduate's employer.

## <sup>12</sup> No Salary Information Reported

The number of graduates for whom, after making reasonable attempts, the school was not able to obtain salary information.

### <sup>13</sup> Number of Graduates Taking Exam

The number of graduates who took the first available exam in the reported calendar year - not applicable for GA.

#### <sup>14</sup> First Available Exam Date

The date for the first available exam after a student completed a program - not applicable for GA.

### <sup>15</sup> Passage Rate

The rate calculated by dividing the number of graduates who passed the exam by the number of graduates who took the reported licensing exam - not applicable for GA.

#### <sup>16</sup> Number Who Passed First Available Exam

The number of graduates who took and passed the first available licensing exam after completing the program - not applicable for GA.



## **Student's Right to Cancel**

- 1. Cancellation occurs when the student provides a written notice of cancellation at the address of attendance stated on the enrollment agreement. This can be done by email or by hand delivery. The written notice of cancellation, if sent by mail, is effective when deposited in the mail properly addressed with proper postage.
- 2. The written notice of cancellation need not take any particular form and, however expressed, it is effective if it shows that the student no longer wishes to be bound by the Enrollment Agreement.
- 3. You have the right to cancel your course of instruction, without any penalty or obligation, through attendance at the first-class session (the Course Start Date on p. 1 of Enrollment Agreement) or seven days after enrollment (the execution date of Enrollment Agreement), whichever comes later.
- 4. If the Enrollment Agreement is canceled, the school will refund any money he/she paid, less the registration and course materials received by the student within 30 days after the notice of cancellation is received.

Student's Initials	Date	Initial only after you have had sufficient time
		to read and understand the information.