

School Performance Fact Sheet Calendar Years 2019 & 2020

Educational Program: Bachelor of Science in Nursing Program Lengths: 36 months

This program is new, therefore the number of students who graduate, the number who gain employment, and the salaries earned after finishing the program are unknown at this time. Information regarding general salary and placement statistics may be available from government sources or from the institution but is not equivalent to actual performance data. Data for this program is expected to be available for reporting as of 12/1/2022.

On-Time Completion Rates (Graduation Rates)

Includes data for the two calendar years prior to reporting.

Calendar Year	Number of Students Who Began the Program	Students Available for Graduation	Number of On- Time Graduates	On-Time Completion Rate
2019	0	0	0	0
2020	0	0	0	0

Student's Initials:	Date:	
Initial only after y	ou have had sufficient time to rea	d and understand the information.

Students Completing Within 150% of the Published Program Length

Calendar	Number of Students	Students Available	150% Graduates	150% Completion
Year	Who Began the Program	for Graduation		Rate
2019	0	0	0	0
2020	0	0	0	0

St	uder	nt's l	Initials:		 	-	Date:	 			
	_		_	_	 _		_	_	_	_	_

Initial only after you have had sufficient time to read and understand the information.



Job Placement Rates (includes data for the two calendar years prior to reporting)

Calendar Year	Number of Students Who Began the Program	Number of Graduates	Graduates Available for Employment	Graduates Employed in the Field	Placement Rate % Employed in the Field
2019	0	0	0	0	0
2020	0	0	0	0	0

The following information is available upon request from the Career Services Department or Campus Director: a list of the employment positions determined to be within this program's field of study, and used to calculate job placement rates.



Gainfully Employed Categories (includes data for the two calendar years prior to reporting)

Part-Time vs. Full-Time Employment

Calendar Year	Graduate Employed in the Field 20-29 Hours Per Week	Graduates Employed in the Field at Least 30 Hours Per Week	Total Graduates Employed in the Field
2019	0	0	0
2020	0	0	0

Single Position vs. Concurrent Aggregated Position

Calendar Year	Graduates Employed in the Field in a Single Position	Graduates Employed in the Field in Concurrent Aggregated Positions	Total Graduates Employed in the Field
2019	0	0	0
2020	0	0	0

Self-Employed / Freelance Position

Calendar	Graduates Employed who are Self Employed	Total Graduates Employed in the
Year	or Working Freelance	Field
2019	0	0
2020	0	0

Institution Employment

Calendar	Graduates Employed in the Field who are Employed by the	Total Graduates
Year	Institution, an Employer Owned by the Institution, or an	Employed in the
	Employer who Shares Ownership with the Institution	Field
2019	0	0
2020	0	0

Student's Initials:	Date:	

Initial only after you have had sufficient time to read and understand the information



<u>License Examination Pass Rates (includes data for the two calendar year prior to reporting)</u>

Calendar Year	Number of Graduates in Calendar Year	Number of Graduates Taking Exam	Number Who Passed First Available Exam	Number Who Failed First Available Exam	Pass Rate
2019	0	0	0	0	0
2020	0	0	0	0	0

Licensure examination passage data is not available from the state agency administering the examination. We are unable to collect data from 0 graduates.

·	fter you have ha						
Calendar Year	Graduates Available for Employment	Graduates Employed in Field	\$20,001 - \$25,000	-	-	\$45,001 - \$50,000	No Salary Information Reported
2019	0	0	0	0	0	0	0
2020	0	0	0	0	0	0	0
udent's Ini	on request from itials:	Date: _	·		·		ı .
tudent's Ini	itials:	Date: _ ad sufficient tim	e to read a		stand the ii).
tudent's Ini nitial only a otal charge	itials:	Date: ad sufficient time Cost common for students common	ne to read a	and unders	tand the in	nformation	
tudent's Ininitial only a otal charge ncurred if th	itials: fter you have ha	Date: ad sufficient time Cost of the completed on- n for students completed on-	of Educat ompleting time.	ion Progr	am 2020: \$0.0	nformation	nal charges may

Initial only after you have had sufficient time to read and understand the information.



Federal Student Loan Debt

Calendar Years	Most recent three year cohort default rate, as reported by the United State Department of Education ¹	The average amount of federal student loan debt of 2019/2020 graduates who took out federal student loans at this institution	The percentage of graduates in 2019/2020 who took out federal student loans to pay for this program	The percentage of enrolled students in 2019/2020 receiving federal student loans to pay for this program
2019	10%	\$0	0%	0%
2020	6.7%	\$0	0%	0%

¹The percentage of students who defaulted on their federal student loans is called the Cohort Default Rate (CDR). It shows the percentage of this school's students who were more than 270 days (9 months) behind on their federal student loans within three years of when the first payment was due. This is the most recent CDR reported by the U.S. Department of Education for the OPEID of this institution.

This fact sheet is filed with the Bureau for Private Postsecondary Education. Regardless of any information you may have relating to completion rates, placement rates, starting salaries, or license exam passage rates, this fact sheet contains the information as calculated pursuant to state law.

Any questions a student may have regarding this fact sheet that have not been satisfactorily answered by the institution may be directed to the Bureau for Private Postsecondary Education at 1747 N. Market Blvd. Ste 225 Sacramento, CA 95834 or P.O. Box 980818, West Sacramento, CA 95798-0818, www.bppe.ca.gov, toll-free phone number (888) 370-7589 or fax (916) 263-1897.

Student Name – Print	_	
Student Signature	Date	
School Official		



Definitions:

- "Number of Students Who Began the Program" means the number of students who began a program
 who were scheduled to complete the program within 100% of the published program length within the
 reporting calendar year and excludes all students who cancelled during the cancellation period.
- "Students Available for Graduation" is the number of students who began the program minus the number of students who have died, been incarcerated, or been called to active military duty.
- "Number of On-time Graduates" is the number of students who completed the program within 100% of the published program length within the reporting calendar year.
- "On-time Completion Rate" is the number of on-time graduates divided by the number of students available for graduation.
- "150% Graduates" is the number of students who completed the program within 150% of the program length (includes on-time graduates).
- "150% Completion Rate" is the number of students who completed the program in the reported calendar year within 150% of the published program length, including on-time graduates, divided by the number of students available for graduation.
- "Graduates Available for Employment" means the number of graduates minus the number of graduates unavailable for employment.
- "Graduates Unavailable for Employment" means the graduates who, after graduation, die, become incarcerated, are called to active military duty, are international students that leave the United States or do not have a visa allowing employment in the United States, or are continuing their education in an accredited or bureau-approved postsecondary institution.
- "Graduates Employed in the Field" means graduates who beginning within six months after a student
 completes the applicable educational program are gainfully employed, whose employment has been
 reported, and for whom the institution has documented verification of employment. For occupations for
 which the state requires passing an examination, the six months period begins after the announcement of
 the examination results for the first examination available after a student completes an applicable
 educational program.
- "Placement Rate Employed in the Field" is calculated by dividing the number of graduates gainfully employed in the field by the number of graduates available for employment.
- "Number of Graduates Taking Exam" is the number of graduates who took the first available exam in the reported calendar year.
- "First Available Exam Date" is the date for the first available exam after a student completed a program.
- "Passage Rate" is calculated by dividing the number of graduates who passed the exam by the number of graduates who took the reported licensing exam.
- "Number Who Passed First Available Exam" is the number of graduates who took and passed the first available licensing exam after completing the program.
- "Salary" is as reported by graduate or graduate's employer.
- "No Salary Information Reported" is the number of graduates for whom, after making reasonable attempts, the school was not able to obtain salary information.



STUDENT'S RIGHT TO CANCEL

- 1. The student has the right to cancel and obtain a refund of charges paid through attendance at the first class session, or the seventh (7th) day after enrollment, whichever is later.
- 2. "Enrollment" as stated in No. 1 above is defined as the execution of an enrollment agreement signed by all required parties.
- 3. To provide all students in the same class with equal time to cancel after beginning the educational program and to comply with the California Bureau for Private Postsecondary Education (BPPE) requirement in No. 1 above, the College extends the cancellation period and requires that students exercise the right to cancel by the seventh (7th) calendar day after their scheduled program start date.
- 4. Students may withdraw from the School at any time after the cancellation period & receive a pro rata refund if they have completed 60 percent or less of the scheduled days in their program's current payment period through the last day of attendance. The refund will be less a registration or administration fee not to exceed \$150.00. If a Student has completed more than 60 percent of the period of attendance for which the Student was charged, the tuition is considered earned & the Student will not receive a refund.
- 5. Cancellation shall occur when the student provides notice of cancellation at the address of their respective campus. This can be communicated by mail, email or hand delivery.
- 6. A cancellation notice, if sent by mail, is effective when deposited in the mail properly addressed with proper postage.
- 7. A cancellation notice need not take any particular form and, however expressed, it is effective if it shows that the student no longer wishes to be bound by the Enrollment Agreement.
- 8. If an enrollment is cancelled, the school will refund any money paid by the student, less a registration/administration fee not to exceed \$150.00, & less deductions for equipment not returned in good condition, within 45 days after the notice of cancellation is received. Textbooks and Chromebooks which have been opened (e.g. shrink wrap removed, or removed from their original packaging) are not returnable and cannot be refunded, regardless of condition.
- 9. Any registration fee is non-refundable if the cancellation request is received more than 3 days after signing the enrollment agreement.
- 10. Upon cancellation, if the student has received Federal Student Financial Aid funds, the student is entitled to a refund of monies not paid from Federal Student Financial Aid program funds.





School Performance Fact Sheet Calendar Years 2019 & 2020

Educational Program: Medical Assisting **Program Length:** 9 months

On-Time Completion Rates (Graduation Rates)

Includes data for the two calendar years prior to reporting.

Calendar Year	Number of Students Who Began the Program	Students Available for Graduation	Number of On- Time Graduates	On-Time Completion Rate
2019	27	27	19	70%
2020	37	37	21	57%

Student's Initials:	Date:	
Initial only after you have	had sufficient time to read a	nd understand the information.

Students Completing Within 150% of the Published Program Length

Calendar	Number of Students	Students Available	150% Graduates	150% Completion
Year	Who Began the Program	for Graduation		Rate
2019	27	27	19	70%
2020	37	37	23	62%

Student's Initials:	Date:	
Initial only after you have h	had sufficient time to read and	understand the information.

Job Placement Rates (includes data for the two calendar years prior to reporting)

Calendar Year	Number of Students Who Began the Program	Number of Graduates	Graduates Available for Employment	Graduates Employed in the Field	Placement Rate % Employed in the Field
2019	27	19	19	15	79%
2020	37	23	21	17	81%

The following information is available upon request from the Career Services Department or Campus Director: a list of the employment positions determined to be within this program's field of study, and used to calculate job placement rates.



Gainfully Employed Categories (includes data for the two calendar years prior to reporting)

Part-Time vs. Full-Time Employment

Calendar Year	Graduate Employed in the Field 20-29 Hours Per Week	Graduates Employed in the Field at Least 30 Hours Per Week	Total Graduates Employed in the Field
2019	1	14	15
2020	1	16	17

Single Position vs. Concurrent Aggregated Position

Calendar Year	Graduates Employed in the Field in a Single Position	Graduates Employed in the Field in Concurrent Aggregated Positions	Total Graduates Employed in the Field
2019	15	0	15
2020	17	0	17

Self-Employed / Freelance Position

Calendar	Graduates Employed who are Self Employed	Total Graduates Employed in the
Year	or Working Freelance	Field
2019	0	15
2020	0	17

Institution Employment

Calendar	Graduates Employed in the Field who are Employed by the	Total Graduates
Year	Institution, an Employer Owned by the Institution, or an	Employed in the
	Employer who Shares Ownership with the Institution	Field
2019	0	15
2020	0	17

Student's Initials:	Date:

Initial only after you have had sufficient time to read and understand the information

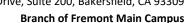


<u>License Examination Pass Rates (includes data for the two calendar year prior to reporting)</u>

Calendar Year	Number of Graduates in Calendar Year	Number of Graduates Taking Exam	Number Who Passed First Available Exam	Number Who Failed First Available Exam	Pass Rate
2019	**	**	**	**	**
2020	**	**	**	**	**

^{**}This program does not lead to employment requiring licensure. Student's Initials: Date: Initial only after you have had sufficient time to read and understand the information. Salary and Wage Information (includes data for the two calendar years prior to reporting) **Graduates** Graduates \$20,001 \$25,001 \$30,001 \$35,001 \$40,001 No Salary Calendar Available for **Employed** in Information Year **Employment** Field \$25,000 \$30,000 \$35,000 \$40,000 \$45,000 Reported 2019 19 15 5 0 0 1 21 17 3 7 6 0 1 0 2020 A list of sources used to substantiate salary disclosures is available from the school. This information can be obtained upon request from the Career Services Department or Campus Director. Student's Initials: _____ Date: ____ Initial only after you have had sufficient time to read and understand the information. **Cost of Education Program** Total charges for the program for students completing on-time in 2020: \$13,340.00. Additional charges may be incurred if the program is not completed on-time. Total charges for the program for students completing on-time in 2019: \$12,870.00. Additional charges may be incurred if the program is not completed on-time. Date: ____ Student's Initials:

Initial only after you have had sufficient time to read and understand the information.





Federal Student Loan Debt

Calendar	Most recent	The average	The percentage	The percentage of
Year	three year cohort	amount of federal	of graduates in	enrolled students in
	default rate, as	student loan debt of	2019/2020 who	2019/2020 receiving
	reported by the	2019/2020	took out federal	federal student
	United State	graduates who took	student loans to	loans to pay for this
	Department of	out federal student	pay for this	program
	Education ¹	loans at this	program	
		institution		
2019	10%	\$5,656	79%	67%
2020	6.7%	\$6,810	96%	76%

¹The percentage of students who defaulted on their federal student loans is called the Cohort Default Rate (CDR). It shows the percentage of this school's students who were more than 270 days (9 months) behind on their federal student loans within three years of when the first payment was due. This is the most recent CDR reported by the U.S. Department of Education for the OPEID of this institution.

This fact sheet is filed with the Bureau for Private Postsecondary Education. Regardless of any information you may have relating to completion rates, placement rates, starting salaries, or license exam passage rates, this fact sheet contains the information as calculated pursuant to state law.

Any questions a student may have regarding this fact sheet that have not been satisfactorily answered by the institution may be directed to the Bureau for Private Postsecondary Education at 1747 N. Market Blvd. Ste 225 Sacramento, CA 95834 or P.O. Box 980818, West Sacramento, CA 95798-0818, www.bppe.ca.gov, toll-free phone number (888) 370-7589 or fax (916) 263-1897.

Student Name – Print		
Student Signature	Date	
School Official	 Date	



Definitions:

- "Number of Students Who Began the Program" means the number of students who began a program who were scheduled to complete the program within 100% of the published program length within the reporting calendar year and excludes all students who cancelled during the cancellation period.
- "Students Available for Graduation" is the number of students who began the program minus the number of students who have died, been incarcerated, or been called to active military duty.
- "Number of On-time Graduates" is the number of students who completed the program within 100% of the published program length within the reporting calendar year.
- "On-time Completion Rate" is the number of on-time graduates divided by the number of students available for graduation.
- "150% Graduates" is the number of students who completed the program within 150% of the program length (includes on-time graduates).
- "150% Completion Rate" is the number of students who completed the program in the reported calendar year within 150% of the published program length, including on-time graduates, divided by the number of students available for graduation.
- "Graduates Available for Employment" means the number of graduates minus the number of graduates unavailable for employment.
- "Graduates Unavailable for Employment" means the graduates who, after graduation, die, become
 incarcerated, are called to active military duty, are international students that leave the United States or
 do not have a visa allowing employment in the United States, or are continuing their education in an
 accredited or bureau-approved postsecondary institution.
- "Graduates Employed in the Field" means graduates who beginning within six months after a student
 completes the applicable educational program are gainfully employed, whose employment has been
 reported, and for whom the institution has documented verification of employment. For occupations for
 which the state requires passing an examination, the six months period begins after the announcement of
 the examination results for the first examination available after a student completes an applicable
 educational program.
- "Placement Rate Employed in the Field" is calculated by dividing the number of graduates gainfully employed in the field by the number of graduates available for employment.
- "Number of Graduates Taking Exam" is the number of graduates who took the first available exam in the reported calendar year.
- "First Available Exam Date" is the date for the first available exam after a student completed a program.
- "Passage Rate" is calculated by dividing the number of graduates who passed the exam by the number of graduates who took the reported licensing exam.
- "Number Who Passed First Available Exam" is the number of graduates who took and passed the first available licensing exam after completing the program.
- "Salary" is as reported by graduate or graduate's employer.
- "No Salary Information Reported" is the number of graduates for whom, after making reasonable attempts, the school was not able to obtain salary information.



STUDENT'S RIGHT TO CANCEL

- 1. The student has the right to cancel and obtain a refund of charges paid through attendance at the first class session, or the seventh (7th) day after enrollment, whichever is later.
- 2. "Enrollment" as stated in No. 1 above is defined as the execution of an enrollment agreement signed by all required parties.
- 3. To provide all students in the same class with equal time to cancel after beginning the educational program and to comply with the California Bureau for Private Postsecondary Education (BPPE) requirement in No. 1 above, the College extends the cancellation period and requires that students exercise the right to cancel by the seventh (7th) calendar day after their scheduled program start date.
- 4. Students may withdraw from the School at any time after the cancellation period & receive a pro rata refund if they have completed 60 percent or less of the scheduled days in their program's current payment period through the last day of attendance. The refund will be less a registration or administration fee not to exceed \$150.00. If a Student has completed more than 60 percent of the period of attendance for which the Student was charged, the tuition is considered earned & the Student will not receive a refund.
- 5. Cancellation shall occur when the student provides notice of cancellation at the address of their respective campus. This can be communicated by mail, email or hand delivery.
- 6. A cancellation notice, if sent by mail, is effective when deposited in the mail properly addressed with proper postage.
- 7. A cancellation notice need not take any particular form and, however expressed, it is effective if it shows that the student no longer wishes to be bound by the Enrollment Agreement.
- 8. If an enrollment is cancelled, the school will refund any money paid by the student, less a registration/administration fee not to exceed \$150.00, & less deductions for equipment not returned in good condition, within 45 days after the notice of cancellation is received. Textbooks and Chromebooks which have been opened (e.g. shrink wrap removed, or removed from their original packaging) are not returnable and cannot be refunded, regardless of condition.
- 9. Any registration fee is non-refundable if the cancellation request is received more than 3 days after signing the enrollment agreement.
- 10. Upon cancellation, if the student has received Federal Student Financial Aid funds, the student is entitled to a refund of monies not paid from Federal Student Financial Aid program funds.





School Performance Fact Sheet Calendar Years 2019 & 2020

Educational Program: Vocational Nursing **Program Lengths:** 1620 Hours

On-Time Completion Rates (Graduation Rates)

Includes data for the two calendar years prior to reporting.

Calendar Year	Number of Students Who Began the Program	Students Available for Graduation	Number of On- Time Graduates	On-Time Completion Rate
2019	87	87	42	48%
2020	99	99	60	61%

Student's Initials:	Date:	
Initial only after you have had	ufficient time to read and understand the info	rmation

Students Completing Within 150% of the Published Program Length

Calendar	Number of Students	Students Available	150% Graduates	150% Completion
Year	Who Began the Program	for Graduation		Rate
2019	87	87	56	64%
2020	99	99	72	73%

Student's Initials:	Date:	
Initial only after you	have had sufficient time to read ar	nd understand the information.

Job Placement Rates (includes data for the two calendar years prior to reporting)

Calendar Year	Number of Students Who Began the Program	Number of Graduates	Graduates Available for Employment	Graduates Employed in the Field	Placement Rate % Employed in the Field
2019	87	58	58	50	86%
2020	99	73	68	42	62%

The following information is available upon request from the Career Services Department or Campus Director: a list of the employment positions determined to be within this program's field of study, and used to calculate job placement rates.



Gainfully Employed Categories (includes data for the two calendar years prior to reporting)

Part-Time vs. Full-Time Employment

Calendar Year	Graduate Employed in the Field 20-29 Hours Per Week	Graduates Employed in the Field at Least 30 Hours Per Week	Total Graduates Employed in the Field
2019	1	49	50
2020	2	40	42

Single Position vs. Concurrent Aggregated Position

Calendar Year	Graduates Employed in the Field in a Single Position	Graduates Employed in the Field in Concurrent Aggregated Positions	Total Graduates Employed in the Field
2019	50	0	50
2020	42	0	42

Self-Employed / Freelance Position

Calendar	Graduates Employed who are Self Employed	Total Graduates Employed in the
Year	or Working Freelance	Field
2019	0	50
2020	0	42

Institution Employment

Calendar	Graduates Employed in the Field who are Employed by the	Total Graduates
Year	Institution, an Employer Owned by the Institution, or an	Employed in the
	Employer who Shares Ownership with the Institution	Field
2019	0	50
2020	0	42

Student's initials:	Date:	
Initial only after you have	had sufficient time to re	ad and understand the information



License Examination Pass Rates (includes data for the two calendar year prior to reporting)

Calendar Year	Number of Graduates in Calendar Year	Number of Graduates Taking Exam	Number Who Passed First Available Exam	Number Who Failed First Available Exam	Pass Rate
2019	58	55	49	7	87%
2020	73	56	54	2	96%

Licensure examination passage data is not available from the state agency administering the examination. We are unable to collect data from 20 graduates.

Student's Initials:	Date:	
Initial only after you ha	ave had sufficient time to rea	d and understand the information.

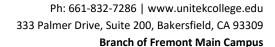
Salary and Wage Information (includes data for the two calendar years prior to reporting)

Calendar Year	Graduates Available for Employment	Graduates Employed in Field	\$25,001 - \$30,000	\$30,001 - \$35,000	\$35,001 - \$40,000	\$40,001 - \$45,000	\$45,001 - \$50,000	\$50,001 - \$55,000
2019	58	50	0	0	0	8	25	14
2020	73	42	0	0	0	7	15	15

Calendar Year	Graduates Available for Employment	Graduates Employed in Field	\$55,001 - \$60,000	\$60,001 - \$65,000	\$65,001 - \$70,000	\$70,001 - \$75,000	\$75,001 - \$80,000	No Salary Information Reported
2019	58	50	2	1	0	0	0	1
2020	73	42	1	2	0	0	1	1

A list of sources used to substantiate salary disclosures is available from the school. This information can be obtained upon request from the Career Services Department or Campus Director.

Student's Initials:	Date:	
Initial only after y	ou have had sufficient tir	me to read and understand the information.





Cost of Education Program

Total charges for the program for students completing on-time in 2020: \$35,384.00 Additional charges may be incurred if the program is not completed on-time.

be incurred if the program	is not completed on-t	ime.	
Student's Initials:	Date:		

Initial only after you have had sufficient time to read and understand the information.



Federal Student Loan Debt

Calendar	Most recent three	The average amount	The percentage of	The percentage of
Year	year cohort default	of federal student loan	graduates in	enrolled students in
	rate, as reported by	debt of 2019/2020	2019/2020 who took	2019/2020 receiving
	the United State	graduates who took	out federal student	federal student
	Department of	out federal student	loans to pay for this	loans to pay for this
	Education ¹	loans at this institution	program	program
2019	10%	\$12,568	81%	81%
2020	6.7%	\$16,464	89%	83%

¹The percentage of students who defaulted on their federal student loans is called the Cohort Default Rate (CDR). It shows the percentage of this school's students who were more than 270 days (9 months) behind on their federal student loans within three years of when the first payment was due. This is the most recent CDR reported by the U.S. Department of Education for the OPEID of this institution.

This fact sheet is filed with the Bureau for Private Postsecondary Education. Regardless of any information you may have relating to completion rates, placement rates, starting salaries, or license exam passage rates, this fact sheet contains the information as calculated pursuant to state law.

Any questions a student may have regarding this fact sheet that have not been satisfactorily answered by the institution may be directed to the Bureau for Private Postsecondary Education at 1747 N. Market Blvd. Ste 225 Sacramento, CA 95834 or P.O. Box 980818, West Sacramento, CA 95798-0818, www.bppe.ca.gov, toll-free phone number (888) 370-7589 or fax (916) 263-1897.

Student Name – Print	-	
Student Signature	Date	
School Official	 Date	



Definitions:

- "Number of Students Who Began the Program" means the number of students who began a program who were scheduled to complete the program within 100% of the published program length within the reporting calendar year and excludes all students who cancelled during the cancellation period.
- "Students Available for Graduation" is the number of students who began the program minus the number of students who have died, been incarcerated, or been called to active military duty.
- "Number of On-time Graduates" is the number of students who completed the program within 100% of the published program length within the reporting calendar year.
- "On-time Completion Rate" is the number of on-time graduates divided by the number of students available for graduation.
- "150% Graduates" is the number of students who completed the program within 150% of the program length (includes on-time graduates).
- "150% Completion Rate" is the number of students who completed the program in the reported calendar year within 150% of the published program length, including on-time graduates, divided by the number of students available for graduation.
- "Graduates Available for Employment" means the number of graduates minus the number of graduates unavailable for employment.
- "Graduates Unavailable for Employment" means the graduates who, after graduation, die, become
 incarcerated, are called to active military duty, are international students that leave the United States or
 do not have a visa allowing employment in the United States, or are continuing their education in an
 accredited or bureau-approved postsecondary institution.
- "Graduates Employed in the Field" means graduates who beginning within six months after a student
 completes the applicable educational program are gainfully employed, whose employment has been
 reported, and for whom the institution has documented verification of employment. For occupations for
 which the state requires passing an examination, the six months period begins after the announcement of
 the examination results for the first examination available after a student completes an applicable
 educational program.
- "Placement Rate Employed in the Field" is calculated by dividing the number of graduates gainfully employed in the field by the number of graduates available for employment.
- "Number of Graduates Taking Exam" is the number of graduates who took the first available exam in the reported calendar year.
- "First Available Exam Date" is the date for the first available exam after a student completed a program.
- "Passage Rate" is calculated by dividing the number of graduates who passed the exam by the number of graduates who took the reported licensing exam.
- "Number Who Passed First Available Exam" is the number of graduates who took and passed the first available licensing exam after completing the program.
- "Salary" is as reported by graduate or graduate's employer.
- "No Salary Information Reported" is the number of graduates for whom, after making reasonable attempts, the school was not able to obtain salary information.



Branch of Fremont Main Campus

STUDENT'S RIGHT TO CANCEL

- 1. The student has the right to cancel and obtain a refund of charges paid through attendance at the first class session, or the seventh (7th) day after enrollment, whichever is later.
- 2. "Enrollment" as stated in No. 1 above is defined as the execution of an enrollment agreement signed by all required parties.
- 3. To provide all students in the same class with equal time to cancel after beginning the educational program and to comply with the California Bureau for Private Postsecondary Education (BPPE) requirement in No. 1 above, the College extends the cancellation period and requires that students exercise the right to cancel by the seventh (7th) calendar day after their scheduled program start date.
- 4. Students may withdraw from the School at any time after the cancellation period & receive a pro rata refund if they have completed 60 percent or less of the scheduled days in their program's current payment period through the last day of attendance. The refund will be less a registration or administration fee not to exceed \$150.00. If a Student has completed more than 60 percent of the period of attendance for which the Student was charged, the tuition is considered earned & the Student will not receive a refund.
- 5. Cancellation shall occur when the student provides notice of cancellation at the address of their respective campus. This can be communicated by mail, email or hand delivery.
- 6. A cancellation notice, if sent by mail, is effective when deposited in the mail properly addressed with proper postage.
- 7. A cancellation notice need not take any particular form and, however expressed, it is effective if it shows that the student no longer wishes to be bound by the Enrollment Agreement.
- 8. If an enrollment is cancelled, the school will refund any money paid by the student, less a registration/administration fee not to exceed \$150.00, & less deductions for equipment not returned in good condition, within 45 days after the notice of cancellation is received. Textbooks and Chromebooks which have been opened (e.g. shrink wrap removed, or removed from their original packaging) are not returnable and cannot be refunded, regardless of condition.
- 9. Any registration fee is non-refundable if the cancellation request is received more than 3 days after signing the enrollment agreement.
- 10. Upon cancellation, if the student has received Federal Student Financial Aid funds, the student is entitled to a refund of monies not paid from Federal Student Financial Aid program funds.



School Performance Fact Sheet Calendar Years 2019 & 2020

Educational Program: Vocational Nursing Prerequisite Course **Program Length:** 1 month

On-Time Completion Rates (Graduation Rates)

Includes data for the two calendar years prior to reporting.

Calendar Year	Number of Students Who Began the Program	Students Available for Graduation	Number of On- Time Graduates	On-Time Completion Rate
2019	145	145	124	86%
2020	172	172	151	88%

Student's Initials:	Date:	
Initial only after you have	had sufficient time to read:	and understand the information

Students Completing Within 150% of the Published Program Length

Calendar	Number of Students	Students Available	150% Graduates	150% Completion
Year	Who Began the Program	for Graduation		Rate
2019	145	145	124	86%
2020	172	172	151	88%

Student's Initials:	Date:
Initial only after y	ou have had sufficient time to read and understand the information.

Job Placement Rates (includes data for the two calendar years prior to reporting)

Calendar Year	Number of Students Who Began the Program	Number of Graduates	Graduates Available for Employment	Graduates Employed in the Field	Placement Rate % Employed in the Field
2019	145	125	125	0	0
2020	172	151	151	0	0

As an avocational course required for admission to the Vocational Nursing program, this course does not lead to employment. The following information is available upon request from the Career Services Department or Campus Director: a list of the employment positions determined to be within this program's field of study, and used to calculate job placement rates.



Gainfully Employed Categories (includes data for the two calendar years prior to reporting)

Part-Time vs. Full-Time Employment

Calendar Year	Graduate Employed in the Field 20-29 Hours Per Week	Graduates Employed in the Field at Least 30 Hours Per Week	Total Graduates Employed in the Field
2019	0	0	0
2020	0	0	0

Single Position vs. Concurrent Aggregated Position

Calendar Year	Graduates Employed in the Field in a Single Position	Graduates Employed in the Field in Concurrent Aggregated Positions	Total Graduates Employed in the Field
2019	0	0	0
2020	0	0	0

Self-Employed / Freelance Position

Calendar	Graduates Employed who are Self Employed	Total Graduates Employed in the
Year	or Working Freelance	Field
2019	0	0
2020	0	0

Institution Employment

Calendar Year	Graduates Employed in the Field who are Employed by the Institution, an Employer Owned by the Institution, or an Employer who Shares Ownership with the Institution	Total Graduates Employed in the Field
2019	0	0
2020	0	0

Student's initials:	Date:	
Initial only after you h	ave had sufficient time to re	ad and understand the information



License Examination Pass Rates (includes data for the two calendar year prior to reporting)

Calendar Year	Number of Graduates in Calendar Year	Number of Graduates Taking Exam	Number Who Passed First Available Exam	Number Who Failed First Available Exam	Pass Rate
2019	**	**	**	**	**
2020	**	**	**	**	**

2019	**	**		**		**	**	
2020	**	**		**		**	**	
*This progr	am does not lead	d to employmen	nt requiring	g licensure.				
tudent's Ini	itials:	Date:						
nitial only a	fter you have ha	d sufficient tim	e to read a	and unders	tand the i	nformation	١.	
•	•							
lary and V	Nage Informat	tion (includes	data for	the two	calendar	years pri	or to reporting	<u>g)</u>
	Graduates	Graduates	\$20,001	\$25,001	\$30,001	\$35,001	No Salary	
Calendar	Available for	Employed in	-	-	-	-	Information	
Year	Employment	Field	\$25,000	\$30,000	\$35,000	\$45,000	Reported	
2019	0	0	0	0	0	0	0	
2020	0	0	0	0	0	0	0	
list of sour	ces used to subs	tantiate salarv d	disclosures	is available	from the	school. Thi	s information ca	n be
	itials:		e to read a		tand the i	nformatior	1.	
		Cost o	of Educat	ion Progr	<u>am</u>			
_	s for the progran ne program is no			on-time in	2020: \$1,0	005.00. Ad	ditional charges	ma
_	s for the progran			on-time in	2019: \$1,0	005.00. Ad	ditional charges	ma
and a set of the	ulala.	Data						
tudent's ini	itials:	Date: _						
nitial only a								



Federal Student Loan Debt

Calendar	Most recent three	The average amount	The percentage of	The percentage of
Year	year cohort default	of federal student loan	graduates in	enrolled students in
	rate, as reported by	debt of 2018/2019	2018/2019 who took	2018/2019 receiving
	the United State	graduates who took	out federal student	federal student
	Department of	out federal student	loans to pay for this	loans to pay for this
	Education ¹	loans at this institution	program	program
2019	10%	0	0	0
2020	6.7%	0	0	0

¹The percentage of students who defaulted on their federal student loans is called the Cohort Default Rate (CDR). It shows the percentage of this school's students who were more than 270 days (9 months) behind on their federal student loans within three years of when the first payment was due. This is the most recent CDR reported by the U.S. Department of Education for the OPEID of this institution.

This fact sheet is filed with the Bureau for Private Postsecondary Education. Regardless of any information you may have relating to completion rates, placement rates, starting salaries, or license exam passage rates, this fact sheet contains the information as calculated pursuant to state law.

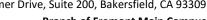
Any questions a student may have regarding this fact sheet that have not been satisfactorily answered by the institution may be directed to the Bureau for Private Postsecondary Education at 2535 Capitol Oaks Drive, Suite 400, Sacramento, CA 95833, www.bppe.ca.gov, toll-free phone number (888) 370-7589 or fax (916) 263-1897.

Student Name – Print		
Student Signature	Date	
School Official	 Date	



Definitions:

- "Number of Students Who Began the Program" means the number of students who began a program
 who were scheduled to complete the program within 100% of the published program length within the
 reporting calendar year and excludes all students who cancelled during the cancellation period.
- "Students Available for Graduation" is the number of students who began the program minus the number of students who have died, been incarcerated, or been called to active military duty.
- "Number of On-time Graduates" is the number of students who completed the program within 100% of the published program length within the reporting calendar year.
- "On-time Completion Rate" is the number of on-time graduates divided by the number of students available for graduation.
- "150% Graduates" is the number of students who completed the program within 150% of the program length (includes on-time graduates).
- "150% Completion Rate" is the number of students who completed the program in the reported calendar year within 150% of the published program length, including on-time graduates, divided by the number of students available for graduation.
- "Graduates Available for Employment" means the number of graduates minus the number of graduates unavailable for employment.
- "Graduates Unavailable for Employment" means the graduates who, after graduation, die, become
 incarcerated, are called to active military duty, are international students that leave the United States or
 do not have a visa allowing employment in the United States, or are continuing their education in an
 accredited or bureau-approved postsecondary institution.
- "Graduates Employed in the Field" means graduates who beginning within six months after a student
 completes the applicable educational program are gainfully employed, whose employment has been
 reported, and for whom the institution has documented verification of employment. For occupations for
 which the state requires passing an examination, the six months period begins after the announcement of
 the examination results for the first examination available after a student completes an applicable
 educational program.
- "Placement Rate Employed in the Field" is calculated by dividing the number of graduates gainfully employed in the field by the number of graduates available for employment.
- "Number of Graduates Taking Exam" is the number of graduates who took the first available exam in the reported calendar year.
- "First Available Exam Date" is the date for the first available exam after a student completed a program.
- "Passage Rate" is calculated by dividing the number of graduates who passed the exam by the number of graduates who took the reported licensing exam.
- "Number Who Passed First Available Exam" is the number of graduates who took and passed the first available licensing exam after completing the program.
- "Salary" is as reported by graduate or graduate's employer.
- "No Salary Information Reported" is the number of graduates for whom, after making reasonable attempts, the school was not able to obtain salary information.





STUDENT'S RIGHT TO CANCEL

- 1. The student has the right to cancel and obtain a refund of charges paid through attendance at the first class session, or the seventh (7th) day after enrollment, whichever is later.
- 2. "Enrollment" as stated in No. 1 above is defined as the execution of an enrollment agreement signed by all required parties.
- 3. To provide all students in the same class with equal time to cancel after beginning the educational program and to comply with the California Bureau for Private Postsecondary Education (BPPE) requirement in No. 1 above, the College extends the cancellation period and requires that students exercise the right to cancel by the seventh (7th) calendar day after their scheduled program start date.
- 4. Students may withdraw from the School at any time after the cancellation period & receive a pro rata refund if they have completed 60 percent or less of the scheduled days in their program's current payment period through the last day of attendance. The refund will be less a registration or administration fee not to exceed \$150.00. If a Student has completed more than 60 percent of the period of attendance for which the Student was charged, the tuition is considered earned & the Student will not receive a refund.
- 5. Cancellation shall occur when the student provides notice of cancellation at the address of their respective campus. This can be communicated by mail, email or hand delivery.
- 6. A cancellation notice, if sent by mail, is effective when deposited in the mail properly addressed with proper postage.
- 7. A cancellation notice need not take any particular form and, however expressed, it is effective if it shows that the student no longer wishes to be bound by the Enrollment Agreement.
- 8. If an enrollment is cancelled, the school will refund any money paid by the student, less a registration/administration fee not to exceed \$150.00, & less deductions for equipment not returned in good condition, within 45 days after the notice of cancellation is received. Textbooks and Chromebooks which have been opened (e.g. shrink wrap removed, or removed from their original packaging) are not returnable and cannot be refunded, regardless of condition.
- 9. Any registration fee is non-refundable if the cancellation request is received more than 3 days after signing the enrollment agreement.
- 10. Upon cancellation, if the student has received Federal Student Financial Aid funds, the student is entitled to a refund of monies not paid from Federal Student Financial Aid program funds.



School Performance Fact Sheet Calendar Years 2019 & 2020

Educational Program: Medical Assisting **Program Length:** 9 months

On-Time Completion Rates (Graduation Rates)

Includes data for the two calendar years prior to reporting.

Calendar Year	Number of Students Who Began the Program	Students Available for Graduation	Number of On- Time Graduates	On-Time Completion Rate
2019	157	157	83	53%
2020	138	138	62	45%

Student's Initials:	Date:
Initial only after you have had suffic	ient time to read and understand the information.

Students Completing Within 150% of the Published Program Length

Calendar	Number of Students	Students Available	150% Graduates	150% Completion
Year	Who Began the Program	for Graduation		Rate
2019	157	157	96	61%
2020	138	138	85	62%

Student's Initials:	Date:
nitial only after you have had suffi	cient time to read and understand the information.

Job Placement Rates (includes data for the two calendar years prior to reporting)

Calendar Year	Number of Students Who Began the Program	Number of Graduates	Graduates Available for Employment	Graduates Employed in the Field	Placement Rate % Employed in the Field
2019	157	101	95	68	72%
2020	138	89	88	52	59%

The following information is available upon request from the Career Services Department or Campus Director: a list of the employment positions determined to be within this program's field of study, and used to calculate job placement rates.



Gainfully Employed Categories (includes data for the two calendar years prior to reporting)

Part-Time vs. Full-Time Employment

Calendar Year	Graduate Employed in the Field 20-29 Hours Per Week	Graduates Employed in the Field at Least 30 Hours Per Week	Total Graduates Employed in the Field	
2019	2	66	68	
2020	3	49	52	

Single Position vs. Concurrent Aggregated Position

Calendar Year	Graduates Employed in the Field in a Single Position	Graduates Employed in the Field in Concurrent Aggregated Positions	Total Graduates Employed in the Field
2019	68	0	68
2020	52	0	52

Self-Employed / Freelance Position

Calendar Year	Graduates Employed who are Self Employed or Working Freelance	Total Graduates Employed in the Field
2019	0	68
2020	0	52

Institution Employment

Calendar Year	Graduates Employed in the Field who are Employed by the Institution, an Employer Owned by the Institution, or an Employer who Shares Ownership with the Institution	Total Graduates Employed in the Field
2019	0	68
2020	0	52

Student's Initials:	Date:	

Initial only after you have had sufficient time to read and understand the information



License Examination Pass Rates (includes data for the two calendar year prior to reporting)

Calendar Year	Number of Graduates in Calendar Year	Number of Graduates Taking Exam	Number Who Passed First Available Exam	Number Who Failed First Available Exam	Pass Rate
2019	**	**	**	**	**
2020	**	**	**	**	**

^{**}This program does not lead to employment requiring licensure.

Student's Initials:	Date:	
Initial only after y	ou have had sufficient time to read and understand the informati	on.

Salary and Wage Information (includes data for the two calendar years prior to reporting)

Calendar Year	Graduates Available for Employment	Graduates Employed in Field	\$25,001 - \$30,000	\$30,001 - \$35,000	\$35,001 - \$40,000	\$40,001 - \$45,000	\$45,001 - \$50,000
2019	95	68	10	23	18	5	3
2020	88	52	3	12	18	9	3

Calendar Year	Graduates Available for Employment	Graduates Employed in Field	\$50,001 - \$55,000	\$55,001 - \$60,000	\$60,001 - \$65,000	No Salary Information Reported
2019	95	68	0	2	2	5
2020	88	52	1	1	2	3

A list of sources used to substantiate salary disclosures is available from the school. This information can be obtained upon request from the Career Services Department or Campus Director.

Student's Initials:	Date:	
Initial only after you have	had sufficient time to read a	nd understand the information.





Cost of Education Program

Total charges for the program for students completing on-time in 2020: \$14,340.00. Additional charges may be incurred if the program is not completed on-time.

, -	·			
Total charges for the program be incurred if the program	•	•	\$13,870.00.	Additional charges may
Student's Initials:	Date:			
Initial only after you have l	nad sufficient time to re	ad and understand t	the informati	on



Federal Student Loan Debt

Year	Most recent three year cohort default rate, as reported by the United State Department of Education ¹	The average amount of federal student loan debt of 2019/2020 graduates who took out federal student loans at this institution	The percentage of graduates in 2019/2020 who took out federal student loans to pay for this program	The percentage of enrolled students in 2019/2020 receiving federal student loans to pay for this program
2019	10%	\$8,698	96%	88%
2020	6.7%	\$7,691	91%	83%

¹The percentage of students who defaulted on their federal student loans is called the Cohort Default Rate (CDR). It shows the percentage of this school's students who were more than 270 days (9 months) behind on their federal student loans within three years of when the first payment was due. This is the most recent CDR reported by the U.S. Department of Education for the OPEID of this institution.

This fact sheet is filed with the Bureau for Private Postsecondary Education. Regardless of any information you may have relating to completion rates, placement rates, starting salaries, or license exam passage rates, this fact sheet contains the information as calculated pursuant to state law.

Any questions a student may have regarding this fact sheet that have not been satisfactorily answered by the institution may be directed to the Bureau for Private Postsecondary Education at 1747 N. Market Blvd. Ste 225 Sacramento, CA 95834 or P.O. Box 980818, West Sacramento, CA 95798-0818, www.bppe.ca.gov, toll-free phone number (888) 370-7589 or fax (916) 263-1897.

Student Name – Print	_	
Student Signature	Date	
School Official		





Definitions:

- "Number of Students Who Began the Program" means the number of students who began a program who were scheduled to complete the program within 100% of the published program length within the reporting calendar year and excludes all students who cancelled during the cancellation period.
- "Students Available for Graduation" is the number of students who began the program minus the number of students who have died, been incarcerated, or been called to active military duty.
- "Number of On-time Graduates" is the number of students who completed the program within 100% of the published program length within the reporting calendar year.
- "On-time Completion Rate" is the number of on-time graduates divided by the number of students available for graduation.
- "150% Graduates" is the number of students who completed the program within 150% of the program length (includes on-time graduates).
- "150% Completion Rate" is the number of students who completed the program in the reported calendar year within 150% of the published program length, including on-time graduates, divided by the number of students available for graduation.
- "Graduates Available for Employment" means the number of graduates minus the number of graduates unavailable for employment.
- "Graduates Unavailable for Employment" means the graduates who, after graduation, die, become
 incarcerated, are called to active military duty, are international students that leave the United States or
 do not have a visa allowing employment in the United States, or are continuing their education in an
 accredited or bureau-approved postsecondary institution.
- "Graduates Employed in the Field" means graduates who beginning within six months after a student
 completes the applicable educational program are gainfully employed, whose employment has been
 reported, and for whom the institution has documented verification of employment. For occupations for
 which the state requires passing an examination, the six months period begins after the announcement of
 the examination results for the first examination available after a student completes an applicable
 educational program.
- "Placement Rate Employed in the Field" is calculated by dividing the number of graduates gainfully employed in the field by the number of graduates available for employment.
- "Number of Graduates Taking Exam" is the number of graduates who took the first available exam in the reported calendar year.
- "First Available Exam Date" is the date for the first available exam after a student completed a program.
- "Passage Rate" is calculated by dividing the number of graduates who passed the exam by the number of graduates who took the reported licensing exam.
- "Number Who Passed First Available Exam" is the number of graduates who took and passed the first available licensing exam after completing the program.
- "Salary" is as reported by graduate or graduate's employer.
- "No Salary Information Reported" is the number of graduates for whom, after making reasonable attempts, the school was not able to obtain salary information.



STUDENT'S RIGHT TO CANCEL

- 1. The student has the right to cancel and obtain a refund of charges paid through attendance at the first class session, or the seventh (7th) day after enrollment, whichever is later.
- 2. "Enrollment" as stated in No. 1 above is defined as the execution of an enrollment agreement signed by all required parties.
- 3. To provide all students in the same class with equal time to cancel after beginning the educational program and to comply with the California Bureau for Private Postsecondary Education (BPPE) requirement in No. 1 above, the College extends the cancellation period and requires that students exercise the right to cancel by the seventh (7th) calendar day after their scheduled program start date.
- 4. Students may withdraw from the School at any time after the cancellation period & receive a pro rata refund if they have completed 60 percent or less of the scheduled days in their program's current payment period through the last day of attendance. The refund will be less a registration or administration fee not to exceed \$150.00. If a Student has completed more than 60 percent of the period of attendance for which the Student was charged, the tuition is considered earned & the Student will not receive a refund.
- 5. Cancellation shall occur when the student provides notice of cancellation at the address of their respective campus. This can be communicated by mail, email or hand delivery.
- 6. A cancellation notice, if sent by mail, is effective when deposited in the mail properly addressed with proper postage.
- 7. A cancellation notice need not take any particular form and, however expressed, it is effective if it shows that the student no longer wishes to be bound by the Enrollment Agreement.
- 8. If an enrollment is cancelled, the school will refund any money paid by the student, less a registration/administration fee not to exceed \$150.00, & less deductions for equipment not returned in good condition, within 45 days after the notice of cancellation is received. Textbooks and Chromebooks which have been opened (e.g. shrink wrap removed, or removed from their original packaging) are not returnable and cannot be refunded, regardless of condition.
- 9. Any registration fee is non-refundable if the cancellation request is received more than 3 days after signing the enrollment agreement.
- 10. Upon cancellation, if the student has received Federal Student Financial Aid funds, the student is entitled to a refund of monies not paid from Federal Student Financial Aid program funds.

School Performance Fact Sheet Calendar Years 2019 & 2020

Educational Program: Medical Office Administration **Program Length:** 9 months

On-Time Completion Rates (Graduation Rates)

Includes data for the two calendar years prior to reporting.

Calendar	Number of Students	Students Available	Number of On-	On-Time
Year	Who Began the Program	for Graduation	Time Graduates	Completion Rate
2019	19	19	12	63%
2020	13	13	5	39%

Student's	Initials	Date: _	
Initial only	, after y	ou have had sufficient time	e to read and understand the information.

Students Completing Within 150% of the Published Program Length

Calendar	Number of Students	Students Available	150% Graduates	150% Completion
Year	Who Began the Program	for Graduation		Rate
2019	19	19	13	68%
2020	13	13	5	39%

Student's Initials:	Date:
Initial only after you have had suffic	ient time to read and understand the information

Job Placement Rates (includes data for the two calendar years prior to reporting)

Calendar Year	Number of Students Who Began the Program	Number of Graduates	Graduates Available for Employment	Graduates Employed in the Field	Placement Rate % Employed in the Field
2019	19	13	11	6	55%
2020	13	5	5	2	40%

The following information is available upon request from the Career Services Department or Campus Director: a list of the employment positions determined to be within this program's field of study, and used to calculate job placement rates.

Gainfully Employed Categories (includes data for the two calendar years prior to reporting)

Part-Time vs. Full-Time Employment

Calendar Year	Graduate Employed in the Field 20-29 Hours Per Week	Graduates Employed in the Field at Least 30 Hours Per Week	Total Graduates Employed in the Field
2019	0	6	6
2020	0	2	2

Single Position vs. Concurrent Aggregated Position

Calendar Year	Graduates Employed in the Field in a Single Position	Graduates Employed in the Field in Concurrent Aggregated Positions	Total Graduates Employed in the Field
2019	6	0	6
2020	2	0	2

Self-Employed / Freelance Position

Calendar	Graduates Employed who are Self Employed	Total Graduates Employed in the	
Year	or Working Freelance	Field	
2019	0	6	
2020	0	2	

Institution Employment

Calendar	Graduates Employed in the Field who are Employed by the	Total Graduates
Year	Institution, an Employer Owned by the Institution, or an	Employed in the
	Employer who Shares Ownership with the Institution	Field
2019	0	6
2020	0	2

Student's Initials:	Date	
Student's initials:	Date:	

Initial only after you have had sufficient time to read and understand the information



License Examination Pass Rates (includes data for the two calendar year prior to reporting)

Calendar Year	Number of Graduates in Calendar Year	Number of Graduates Taking Exam	Number Who Passed First Available Exam	Number Who Failed First Available Exam	Pass Rate
2019	**	**	**	**	**
2020	**	**	**	**	**

^{**}This program does not lead to employment requiring licensure.

Student's Initials: _	Date:	
Initial only after yo	ou have had sufficient time to read and understand t	he information.

Salary and Wage Information (includes data for the two calendar years prior to reporting)

Calendar Year	Graduates Available for Employment	Graduates Employed in Field	\$20,001 - \$25,000	\$25,001 - \$30,000	\$30,001 - \$35,000
2019	11	6	0	0	2
2020	5	2	0	0	0

Calendar Year	Graduates Available for Employment	Graduates Employed in Field	\$35,001 - \$40,000	\$40,001 - \$45,000	No Salary Information Reported
2019	11	6	1	1	2
2020	5	2	0	1	1

A list of sources used to substantiate salary disclosures is available from the school. This information can be obtained upon request from the Career Services Department or Campus Director.

Student's Initials: _	Date:	
Initial only after vo	ou have had sufficient time to read and u	inderstand the information.

Cost of Education Program

Total charges for the program for students completing on-time in 2020: \$13,695.00. Additional charges may be incurred if the program is not completed on-time.

Total charges for the program for students completing on-time in 2019: \$13,225.00.	Additional charges may
be incurred if the program is not completed on-time.	

Student's Initials:	Date:	
Initial only after you ha	ve had sufficient time to read a	nd understand the information.



Federal Student Loan Debt

Calendar	Most recent three	The average amount	The percentage of	The percentage of
Year	year cohort default	of federal student loan	graduates in	enrolled students in
	rate, as reported by	debt of 2019/2020	2019/2020 who took	2019/2020 receiving
	the United State	graduates who took	out federal student	federal student
	Department of	out federal student	loans to pay for this	loans to pay for this
	Education ¹	loans at this institution	program	program
2019	10%	\$7,005	85%	90%
2020	6.7%	\$9,479	100%	77%

¹The percentage of students who defaulted on their federal student loans is called the Cohort Default Rate (CDR). It shows the percentage of this school's students who were more than 270 days (9 months) behind on their federal student loans within three years of when the first payment was due. This is the most recent CDR reported by the U.S. Department of Education for the OPEID of this institution.

This fact sheet is filed with the Bureau for Private Postsecondary Education. Regardless of any information you may have relating to completion rates, placement rates, starting salaries, or license exam passage rates, this fact sheet contains the information as calculated pursuant to state law.

Any questions a student may have regarding this fact sheet that have not been satisfactorily answered by the institution may be directed to the Bureau for Private Postsecondary Education at 1747 N. Market Blvd. Ste 225 Sacramento, CA 95834 or P.O. Box 980818, West Sacramento, CA 95798-0818, www.bppe.ca.gov, toll-free phone number (888) 370-7589 or fax (916) 263-1897.

Student Name – Print	_	
Student Signature	 Date	
School Official	 Date	

Definitions:

- "Number of Students Who Began the Program" means the number of students who began a program who were scheduled to complete the program within 100% of the published program length within the reporting calendar year and excludes all students who cancelled during the cancellation period.
- "Students Available for Graduation" is the number of students who began the program minus the number of students who have died, been incarcerated, or been called to active military duty.
- "Number of On-time Graduates" is the number of students who completed the program within 100% of the published program length within the reporting calendar year.
- "On-time Completion Rate" is the number of on-time graduates divided by the number of students available for graduation.
- "150% Graduates" is the number of students who completed the program within 150% of the program length (includes on-time graduates).
- "150% Completion Rate" is the number of students who completed the program in the reported calendar year within 150% of the published program length, including on-time graduates, divided by the number of students available for graduation.
- "Graduates Available for Employment" means the number of graduates minus the number of graduates unavailable for employment.
- "Graduates Unavailable for Employment" means the graduates who, after graduation, die, become
 incarcerated, are called to active military duty, are international students that leave the United States or
 do not have a visa allowing employment in the United States, or are continuing their education in an
 accredited or bureau-approved postsecondary institution.
- "Graduates Employed in the Field" means graduates who beginning within six months after a student
 completes the applicable educational program are gainfully employed, whose employment has been
 reported, and for whom the institution has documented verification of employment. For occupations for
 which the state requires passing an examination, the six months period begins after the announcement of
 the examination results for the first examination available after a student completes an applicable
 educational program.
- "Placement Rate Employed in the Field" is calculated by dividing the number of graduates gainfully employed in the field by the number of graduates available for employment.
- "Number of Graduates Taking Exam" is the number of graduates who took the first available exam in the reported calendar year.
- "First Available Exam Date" is the date for the first available exam after a student completed a program.
- "Passage Rate" is calculated by dividing the number of graduates who passed the exam by the number of graduates who took the reported licensing exam.
- "Number Who Passed First Available Exam" is the number of graduates who took and passed the first available licensing exam after completing the program.
- "Salary" is as reported by graduate or graduate's employer.
- "No Salary Information Reported" is the number of graduates for whom, after making reasonable attempts, the school was not able to obtain salary information.

STUDENT'S RIGHT TO CANCEL

- 1. The student has the right to cancel and obtain a refund of charges paid through attendance at the first class session, or the seventh (7th) day after enrollment, whichever is later.
- 2. "Enrollment" as stated in No. 1 above is defined as the execution of an enrollment agreement signed by all required parties.
- 3. To provide all students in the same class with equal time to cancel after beginning the educational program and to comply with the California Bureau for Private Postsecondary Education (BPPE) requirement in No. 1 above, the College extends the cancellation period and requires that students exercise the right to cancel by the seventh (7th) calendar day after their scheduled program start date.
- 4. Students may withdraw from the School at any time after the cancellation period & receive a pro rata refund if they have completed 60 percent or less of the scheduled days in their program's current payment period through the last day of attendance. The refund will be less a registration or administration fee not to exceed \$150.00. If a Student has completed more than 60 percent of the period of attendance for which the Student was charged, the tuition is considered earned & the Student will not receive a refund.
- 5. Cancellation shall occur when the student provides notice of cancellation at the address of their respective campus. This can be communicated by mail, email or hand delivery.
- 6. A cancellation notice, if sent by mail, is effective when deposited in the mail properly addressed with proper postage.
- 7. A cancellation notice need not take any particular form and, however expressed, it is effective if it shows that the student no longer wishes to be bound by the Enrollment Agreement.
- 8. If an enrollment is cancelled, the school will refund any money paid by the student, less a registration/administration fee not to exceed \$150.00, & less deductions for equipment not returned in good condition, within 45 days after the notice of cancellation is received. Textbooks and Chromebooks which have been opened (e.g. shrink wrap removed, or removed from their original packaging) are not returnable and cannot be refunded, regardless of condition.
- 9. Any registration fee is non-refundable if the cancellation request is received more than 3 days after signing the enrollment agreement.
- 10. Upon cancellation, if the student has received Federal Student Financial Aid funds, the student is entitled to a refund of monies not paid from Federal Student Financial Aid program funds.



School Performance Fact Sheet Calendar Years 2019 & 2020

Educational Program: Vocational Nursing **Program Lengths:** 1620 Hours

On-Time Completion Rates (Graduation Rates)

Includes data for the two calendar years prior to reporting.

Calendar Year	Number of Students Who Began the Program	Students Available for Graduation	Number of On- Time Graduates	On-Time Completion Rate
2019	95	95	60	63%
2020	212	211	144	68%

Student's Initials:	Date:	
Initial only after you have	had sufficient time to read a	and understand the information.

Students Completing Within 150% of the Published Program Length

Calendar	Number of Students	Students Available	150% Graduates	150% Completion
Year	Who Began the Program	for Graduation		Rate
2019	95	95	70	74%
2020	212	211	162	77%

Student's Initials:	Date:	
Initial only after you have had so	ufficient time to read and understand the information.	

Job Placement Rates (includes data for the two calendar years prior to reporting)

Calendar Year	Number of Students Who Began the Program	Number of Graduates	Graduates Available for Employment	Graduates Employed in the Field	Placement Rate % Employed in the Field
2019	95	77	69	54	78%
2020	212	168	165	109	66%

The following information is available upon request from the Career Services Department or Campus Director: a list of the employment positions determined to be within this program's field of study, and used to calculate job placement rates.



Gainfully Employed Categories (includes data for the two calendar years prior to reporting)

Part-Time vs. Full-Time Employment

Calendar Year	Graduate Employed in the Field 20-29 Hours Per Week	Graduates Employed in the Field at Least 30 Hours Per Week	Total Graduates Employed in the Field
2019	1	53	54
2020	1	108	109

Single Position vs. Concurrent Aggregated Position

Calendar Year	Graduates Employed in the Field in a Single Position	Graduates Employed in the Field in Concurrent Aggregated Positions	Total Graduates Employed in the Field
2019	54	0	54
2020	109	0	109

Self-Employed / Freelance Position

Calendar Year	Graduates Employed who are Self Employed or Working Freelance	Total Graduates Employed in the Field
2019	0	54
2020	0	109

Institution Employment

Calendar	Graduates Employed in the Field who are Employed by the	Total Graduates
Year	Institution, an Employer Owned by the Institution, or an Employer who Shares Ownership with the Institution	Employed in the Field
2019	0	54
2020	0	109

Student's Initials:	Date:	
---------------------	-------	--

Initial only after you have had sufficient time to read and understand the information



License Examination Pass Rates (includes data for the two calendar year prior to reporting)

Calendar Year	Number of Graduates in Calendar Year	Number of Graduates Taking Exam	Number Who Passed First Available Exam	Number Who Failed First Available Exam	Pass Rate
2019	77	76	74	2	97%
2020	168	141	137	4	97%

Licensure examination passage data is not available from the state agency administering the examination. We are unable to collect data from 28 graduates.

Student's Initials:	Date:	
Initial only after you ha	ave had sufficient time to read	and understand the information.

Salary and Wage Information (includes data for the two calendar years prior to reporting)

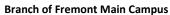
Calendar Year	Graduates Available for Employment	Graduates Employed in Field	\$40,001 - \$45,000	\$45,001 - \$50,000	\$50,001 - \$55,000	\$55,001 - \$60,000	\$60,001 - \$65,000	\$65,001 - \$70,000
2019	69	54	1	1	12	14	18	0
2020	164	109	2	4	10	32	28	10

Calendar Year	Graduates Available for Employment	Graduates Employed in Field	\$70,001 - \$75,000	\$75,001 - \$80,000	\$80,001 - \$85,000	\$85,001 - \$90,000	No Salary Information Reported
2019	69	54	4	18	18	0	4
2020	164	109	6	2	6	1	3

A list of sources used to substantiate salary disclosures is available from the school. This information can be obtained upon request from the Career Services Department or Campus Director.

Student's Initials: _	Date: _		
Initial only after yo	ou have had sufficient tin	ne to read and understand	the information.







Cost of Education Program

Total charges for the program for students completing on-time in 2020: \$36,334.00. Additional charges may be incurred if the program is not completed on-time.

nitial only after you have had sufficient time to read and understand the information.						
Student's Initials: Date:						
be incurred if the program is not completed on-time.						
Total charges for the program for students completing on-time in	n 2019: \$36,254.00. Additional charges may					



Federal Student Loan Debt

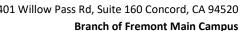
Calendar	Most recent three	The average amount	The percentage of	The percentage of
Year	year cohort default	of federal student loan	graduates in	enrolled students in
	rate, as reported by	debt of 2019/2020	2019/2020 who took	2019/2020 receiving
	the United State	graduates who took	out federal student	federal student
	Department of	out federal student	loans to pay for this	loans to pay for this
	Education ¹	loans at this institution	program	program
2019	10%	\$17,578	90%	88%
2020	6.7%	\$16,974	90%	88%

¹The percentage of students who defaulted on their federal student loans is called the Cohort Default Rate (CDR). It shows the percentage of this school's students who were more than 270 days (9 months) behind on their federal student loans within three years of when the first payment was due. This is the most recent CDR reported by the U.S. Department of Education for the OPEID of this institution.

This fact sheet is filed with the Bureau for Private Postsecondary Education. Regardless of any information you may have relating to completion rates, placement rates, starting salaries, or license exam passage rates, this fact sheet contains the information as calculated pursuant to state law.

Any questions a student may have regarding this fact sheet that have not been satisfactorily answered by the institution may be directed to the Bureau for Private Postsecondary Education at 1747 N. Market Blvd. Ste 225 Sacramento, CA 95834 or P.O. Box 980818, West Sacramento, CA 95798-0818, www.bppe.ca.gov, toll-free phone number (888) 370-7589 or fax (916) 263-1897.

Student Name – Print		
Student Signature	. Date	
School Official	 Date	





Definitions:

- "Number of Students Who Began the Program" means the number of students who began a program who were scheduled to complete the program within 100% of the published program length within the reporting calendar year and excludes all students who cancelled during the cancellation period.
- "Students Available for Graduation" is the number of students who began the program minus the number of students who have died, been incarcerated, or been called to active military duty.
- "Number of On-time Graduates" is the number of students who completed the program within 100% of the published program length within the reporting calendar year.
- "On-time Completion Rate" is the number of on-time graduates divided by the number of students available for graduation.
- "150% Graduates" is the number of students who completed the program within 150% of the program length (includes on-time graduates).
- "150% Completion Rate" is the number of students who completed the program in the reported calendar year within 150% of the published program length, including on-time graduates, divided by the number of students available for graduation.
- "Graduates Available for Employment" means the number of graduates minus the number of graduates unavailable for employment.
- "Graduates Unavailable for Employment" means the graduates who, after graduation, die, become incarcerated, are called to active military duty, are international students that leave the United States or do not have a visa allowing employment in the United States, or are continuing their education in an accredited or bureau-approved postsecondary institution.
- "Graduates Employed in the Field" means graduates who beginning within six months after a student completes the applicable educational program are gainfully employed, whose employment has been reported, and for whom the institution has documented verification of employment. For occupations for which the state requires passing an examination, the six months period begins after the announcement of the examination results for the first examination available after a student completes an applicable educational program.
- "Placement Rate Employed in the Field" is calculated by dividing the number of graduates gainfully employed in the field by the number of graduates available for employment.
- "Number of Graduates Taking Exam" is the number of graduates who took the first available exam in the reported calendar year.
- "First Available Exam Date" is the date for the first available exam after a student completed a program.
- "Passage Rate" is calculated by dividing the number of graduates who passed the exam by the number of graduates who took the reported licensing exam.
- "Number Who Passed First Available Exam" is the number of graduates who took and passed the first available licensing exam after completing the program.
- "Salary" is as reported by graduate or graduate's employer.
- "No Salary Information Reported" is the number of graduates for whom, after making reasonable attempts, the school was not able to obtain salary information.



STUDENT'S RIGHT TO CANCEL

- 1. The student has the right to cancel and obtain a refund of charges paid through attendance at the first class session, or the seventh (7th) day after enrollment, whichever is later.
- 2. "Enrollment" as stated in No. 1 above is defined as the execution of an enrollment agreement signed by all required parties.
- 3. To provide all students in the same class with equal time to cancel after beginning the educational program and to comply with the California Bureau for Private Postsecondary Education (BPPE) requirement in No. 1 above, the College extends the cancellation period and requires that students exercise the right to cancel by the seventh (7th) calendar day after their scheduled program start date.
- 4. Students may withdraw from the School at any time after the cancellation period & receive a pro rata refund if they have completed 60 percent or less of the scheduled days in their program's current payment period through the last day of attendance. The refund will be less a registration or administration fee not to exceed \$150.00. If a Student has completed more than 60 percent of the period of attendance for which the Student was charged, the tuition is considered earned & the Student will not receive a refund.
- 5. Cancellation shall occur when the student provides notice of cancellation at the address of their respective campus. This can be communicated by mail, email or hand delivery.
- 6. A cancellation notice, if sent by mail, is effective when deposited in the mail properly addressed with proper postage.
- 7. A cancellation notice need not take any particular form and, however expressed, it is effective if it shows that the student no longer wishes to be bound by the Enrollment Agreement.
- 8. If an enrollment is cancelled, the school will refund any money paid by the student, less a registration/administration fee not to exceed \$150.00, & less deductions for equipment not returned in good condition, within 45 days after the notice of cancellation is received. Textbooks and Chromebooks which have been opened (e.g. shrink wrap removed, or removed from their original packaging) are not returnable and cannot be refunded, regardless of condition.
- 9. Any registration fee is non-refundable if the cancellation request is received more than 3 days after signing the enrollment agreement.
- 10. Upon cancellation, if the student has received Federal Student Financial Aid funds, the student is entitled to a refund of monies not paid from Federal Student Financial Aid program funds.



School Performance Fact Sheet Calendar Years 2019 & 2020

Educational Program: Vocational Nursing Prerequisite Course **Program Length:** 1 month

On-Time Completion Rates (Graduation Rates)

Includes data for the two calendar years prior to reporting.

Calendar	Number of Students	Students Available	Number of On-	On-Time
Year	Who Began the Program	for Graduation	Time Graduates	Completion Rate
2019	288	288	242	84%
2020	316	316	268	85%

Student's Initials:	Date:	
Initial only after you have	ad sufficient time to read and understand the information	

Students Completing Within 150% of the Published Program Length

Calendar	Number of Students	Students Available	150% Graduates	150% Completion
Year	Who Began the Program	for Graduation		Rate
2019	288	288	242	84%
2020	316	316	268	85%

Student's Initials:	_ Date:	
Initial only after you have had su	ufficient time to read and understand the information	า.

Job Placement Rates (includes data for the two calendar years prior to reporting)

Calendar Year	Number of Students Who Began the Program	Number of Graduates	Graduates Available for Employment	Graduates Employed in the Field	Placement Rate % Employed in the Field
2019	288	242	241	0	0
2020	316	268	268	0	0

As an avocational course required for admission to the Vocational Nursing program, this course does not lead to employment. The following information is available upon request from the Career Services Department or Campus Director: a list of the employment positions determined to be within this program's field of study, and used to calculate job placement rates.

Gainfully Employed Categories (includes data for the two calendar years prior to reporting)

Part-Time vs. Full-Time Employment

Calendar Year	Graduate Employed in the Field 20-29 Hours Per Week	Graduates Employed in the Field at Least 30 Hours Per Week	Total Graduates Employed in the Field
2019	0	0	0
2020	0	0	0

Single Position vs. Concurrent Aggregated Position

Calendar Year	Graduates Employed in the Field in a Single Position	Graduates Employed in the Field in Concurrent Aggregated Positions	Total Graduates Employed in the Field
2019	0	0	0
2020	0	0	0

Self-Employed / Freelance Position

Calendar	Graduates Employed who are Self Employed	Total Graduates Employed in the
Year	or Working Freelance	Field
2019	0	0
2020	0	0

Institution Employment

Calendar	Graduates Employed in the Field who are Employed by the	Total Graduates
Year	Institution, an Employer Owned by the Institution, or an	Employed in the
	Employer who Shares Ownership with the Institution	Field
2019	0	0
2020	0	0

Student's Initials:	Date:
otaaciit o iiiitiaio.	Date.

Initial only after you have had sufficient time to read and understand the information



License Examination Pass Rates (includes data for the two calendar year prior to reporting)

Calendar Year	Number of Graduates in Calendar Year	Number of Graduates Taking Exam	Number Who Passed First Available Exam	Number Who Failed First Available Exam	Pass Rate
2019	**	**	**	**	**
2020	**	**	**	**	**

Student's Initials: _____ Date: _____ Initial only after you have had sufficient time to read and understand the information. Salary and Wage Information (includes data for the two calendar years prior to reporting) **Graduates Graduates** \$20,001 \$25,001 \$30,001 **No Salary** \$35,001 Calendar **Employed in** Available for Information Year **Employment** Field \$25,000 \$30,000 \$35,000 \$45,000 Reported 2019 0 176 0 2020 269 0 0 0 0 0 0 A list of sources used to substantiate salary disclosures is available from the school. This information can be

obtained upon request from the Career Services Department or Campus Director.

Student's Initials:	Oate:

**This program does not lead to employment requiring licensure.

Initial only after you have had sufficient time to read and understand the information.

Cost of Education Program

Total charges for the program for students completing on-time in 2020: \$1,655.00. Additional charges may be incurred if the program is not completed on-time.

Total charges for the program for students completing on-time in 2019: \$1,655.00. Additional charges may be incurred if the program is not completed on-time.

Student's Initials:	Date:

Initial only after you have had sufficient time to read and understand the information.



Federal Student Loan Debt

Calendar	Most recent three	The average	The percentage of	The percentage
Year	year cohort default	amount of federal	graduates in	of enrolled
	rate, as reported by	student loan debt	2019/2020 who took	students in
	the United State	of 2019/2020	out federal student	2019/2020
	Department of	graduates who	loans to pay for this	receiving federal
	Education ¹	took out federal	program	student loans to
		student loans at		pay for this
		this institution		program
2019	10%	\$0	0%	0%
2020	6.7%	\$0	0%	0%

¹The percentage of students who defaulted on their federal student loans is called the Cohort Default Rate (CDR). It shows the percentage of this school's students who were more than 270 days (9 months) behind on their federal student loans within three years of when the first payment was due. This is the most recent CDR reported by the U.S. Department of Education for the OPEID of this institution.

This fact sheet is filed with the Bureau for Private Postsecondary Education. Regardless of any information you may have relating to completion rates, placement rates, starting salaries, or license exam passage rates, this fact sheet contains the information as calculated pursuant to state law.

Any questions a student may have regarding this fact sheet that have not been satisfactorily answered by the institution may be directed to the Bureau for Private Postsecondary Education at 1747 N. Market Blvd. Ste 225 Sacramento, CA 95834 or P.O. Box 980818, West Sacramento, CA 95798-0818, www.bppe.ca.gov, toll-free phone number (888) 370-7589 or fax (916) 263-1897.

 Student Name – Print	-	
Student Name – Filit		
Student Signature	Date	
 School Official	- — — — — — — — — — — — — — — — — — — —	

Definitions:

- "Number of Students Who Began the Program" means the number of students who began a program who were scheduled to complete the program within 100% of the published program length within the reporting calendar year and excludes all students who cancelled during the cancellation period.
- "Students Available for Graduation" is the number of students who began the program minus the number of students who have died, been incarcerated, or been called to active military duty.
- "Number of On-time Graduates" is the number of students who completed the program within 100% of the published program length within the reporting calendar year.
- "On-time Completion Rate" is the number of on-time graduates divided by the number of students available for graduation.
- "150% Graduates" is the number of students who completed the program within 150% of the program length (includes on-time graduates).
- "150% Completion Rate" is the number of students who completed the program in the reported calendar year within 150% of the published program length, including on-time graduates, divided by the number of students available for graduation.
- "Graduates Available for Employment" means the number of graduates minus the number of graduates unavailable for employment.
- "Graduates Unavailable for Employment" means the graduates who, after graduation, die, become
 incarcerated, are called to active military duty, are international students that leave the United States or
 do not have a visa allowing employment in the United States, or are continuing their education in an
 accredited or bureau-approved postsecondary institution.
- "Graduates Employed in the Field" means graduates who beginning within six months after a student
 completes the applicable educational program are gainfully employed, whose employment has been
 reported, and for whom the institution has documented verification of employment. For occupations for
 which the state requires passing an examination, the six months period begins after the announcement of
 the examination results for the first examination available after a student completes an applicable
 educational program.
- "Placement Rate Employed in the Field" is calculated by dividing the number of graduates gainfully employed in the field by the number of graduates available for employment.
- "Number of Graduates Taking Exam" is the number of graduates who took the first available exam in the reported calendar year.
- "First Available Exam Date" is the date for the first available exam after a student completed a program.
- "Passage Rate" is calculated by dividing the number of graduates who passed the exam by the number of graduates who took the reported licensing exam.
- "Number Who Passed First Available Exam" is the number of graduates who took and passed the first available licensing exam after completing the program.
- "Salary" is as reported by graduate or graduate's employer.
- "No Salary Information Reported" is the number of graduates for whom, after making reasonable attempts, the school was not able to obtain salary information.

STUDENT'S RIGHT TO CANCEL

- 1. The student has the right to cancel and obtain a refund of charges paid through attendance at the first class session, or the seventh (7th) day after enrollment, whichever is later.
- 2. "Enrollment" as stated in No. 1 above is defined as the execution of an enrollment agreement signed by all required parties.
- 3. To provide all students in the same class with equal time to cancel after beginning the educational program and to comply with the California Bureau for Private Postsecondary Education (BPPE) requirement in No. 1 above, the College extends the cancellation period and requires that students exercise the right to cancel by the seventh (7th) calendar day after their scheduled program start date.
- 4. Students may withdraw from the School at any time after the cancellation period & receive a pro rata refund if they have completed 60 percent or less of the scheduled days in their program's current payment period through the last day of attendance. The refund will be less a registration or administration fee not to exceed \$150.00. If a Student has completed more than 60 percent of the period of attendance for which the Student was charged, the tuition is considered earned & the Student will not receive a refund.
- 5. Cancellation shall occur when the student provides notice of cancellation at the address of their respective campus. This can be communicated by mail, email or hand delivery.
- 6. A cancellation notice, if sent by mail, is effective when deposited in the mail properly addressed with proper postage.
- 7. A cancellation notice need not take any particular form and, however expressed, it is effective if it shows that the student no longer wishes to be bound by the Enrollment Agreement.
- 8. If an enrollment is cancelled, the school will refund any money paid by the student, less a registration/administration fee not to exceed \$150.00, & less deductions for equipment not returned in good condition, within 45 days after the notice of cancellation is received. Textbooks and Chromebooks which have been opened (e.g. shrink wrap removed, or removed from their original packaging) are not returnable and cannot be refunded, regardless of condition.
- 9. Any registration fee is non-refundable if the cancellation request is received more than 3 days after signing the enrollment agreement.
- 10. Upon cancellation, if the student has received Federal Student Financial Aid funds, the student is entitled to a refund of monies not paid from Federal Student Financial Aid program funds.





School Performance Fact Sheet Calendar Years 2019 & 2020

Educational Program: Dental Assisting **Program Length:** 10 months

On-Time Completion Rates (Graduation Rates)

Includes data for the two calendar years prior to reporting.

Calendar Year	Number of Students Who Began the Program	Students Available for Graduation	Number of On- Time Graduates	On-Time Completion Rate
2019	38	38	28	74%
2020	33	33	11	33%

2019	38	38	28	74%
2020	33	33	11	33%

Student's Initials: _____ Date: _____

Initial only after you have had sufficient time to read and understand the information.

Calendar	Number of Students	Students Available	150% Graduates	150% Completion
Year	Who Began the Program	for Graduation		Rate
2019	38	38	32	84%
2020	33	33	25	76%

Students Completing Within 150% of the Published Program Length

Student's Initials:	Date:
---------------------	-------

Initial only after you have had sufficient time to read and understand the information.

Job Placement Rates (includes data for the two calendar years prior to reporting)

Calendar Year	Number of Students Who Began the Program	Number of Graduates	Graduates Available for Employment	Graduates Employed in the Field	Placement Rate % Employed in the Field
2019	38	32	32	25	78%
2020	33	27	27	18	67%

The following information is available upon request from the Career Services Department or Campus Director: a list of the employment positions determined to be within this program's field of study, and used to calculate job placement rates.



Gainfully Employed Categories (includes data for the two calendar years prior to reporting)

Part-Time vs. Full-Time Employment

Calendar	Graduates Employed in the	Graduates Employed in the Field	Total Graduates	
Year	Field 20-29 Hours Per Week	at Least 30 Hours Per Week	Employed in the Field	
2019	1	24	25	
2020	2	16	18	

Single Position vs. Concurrent Aggregated Position

Calendar Year	Graduates Employed in the Field in a Single Position	Graduates Employed in the Field in Concurrent Aggregated Positions	Total Graduates Employed in the Field
2019	25	0	25
2020	18	0	18

Self-Employed / Freelance Position

Calendar Year	Graduates Employed who are Self Employed or Working Freelance	Total Graduates Employed in the Field
2019	0	25
2020	0	18

Institution Employment

Calendar	Graduates Employed in the Field who are Employed by the	Total Graduates
Year	Institution, an Employer Owned by the Institution, or an Employer who Shares Ownership with the Institution	Employed in the Field
2019	0	25
2020	0	18

Student's Initials:	Date:	
Student's initials.	Date.	

Initial only after you have had sufficient time to read and understand the information



License Examination Pass Rates (includes data for the two calendar year prior to reporting)

Calendar Year	Number of Graduates in Calendar Year	Number of Graduates Taking Exam	Number Who Passed First Available Exam	Number Who Failed First Available Exam	Pass Rate
2019	**	**	**	**	**
2020	**	**	**	**	**

^{**}This program does not lead to employment requiring licensure.

Student's Initials:	Date:	
Initial only after you	ı have had sufficient time to r	ead and understand the information.

Salary and Wage Information (includes data for the two calendar years prior to reporting)

Calendar Year	Graduates Available for Employment	Graduates Employed in Field	\$20,001 - \$25,000	\$25,001 - \$30,000	\$30,001 - \$35,000	\$35,001 - \$40,000
2019	32	25	0	0	7	15
2020	27	18	0	1	2	11

Calendar Year	Graduates Available for Employment	Graduates Employed in Field	\$40,001 - \$45,000	\$45,001 - \$50,000	\$50,001 - \$55,000	No Salary Information Reported
2019	32	25	1	0	1	1
2020	27	18	3	0	1	0

A list of sources used to substantiate salary disclosures is available from the school. This information can be obtained upon request from the Career Services Department or Campus Director.

Student's Initials:	Date:	
Initial only after you have I	had sufficient time to read	and understand the information.





Cost of Education Program

Total charges for the program for students completing on-time in 2020: \$15,980.00. Additional charges may be incurred if the program is not completed on-time.

Total charges for the program for students completing on-time in 2019: \$15,980.00.	Additional charges may
be incurred if the program is not completed on-time.	

Student's Initials:	Date:	
Initial only after you have	had sufficient time to read	and understand the information.



Federal Student Loan Debt

Calendar	Most recent three	The average amount	The percentage of	The percentage of
Year	year cohort default	of federal student loan	graduates in	enrolled students in
	rate, as reported by	debt of 2019/2020	2019/2020 who took	2019/2020 receiving
	the United State	graduates who took	out federal student	federal student
	Department of	out federal student	loans to pay for this	loans to pay for this
	Education ¹	loans at this institution	program	program
2019	10%	\$9,417	94%	95%
2020	6.7%	\$8,343	85%	82%

¹The percentage of students who defaulted on their federal student loans is called the Cohort Default Rate (CDR). It shows the percentage of this school's students who were more than 270 days (9 months) behind on their federal student loans within three years of when the first payment was due. This is the most recent CDR reported by the U.S. Department of Education for the OPEID of this institution.

This fact sheet is filed with the Bureau for Private Postsecondary Education. Regardless of any information you may have relating to completion rates, placement rates, starting salaries, or license exam passage rates, this fact sheet contains the information as calculated pursuant to state law.

Any questions a student may have regarding this fact sheet that have not been satisfactorily answered by the institution may be directed to the Bureau for Private Postsecondary Education at 1747 N. Market Blvd. Ste 225 Sacramento, CA 95834 or P.O. Box 980818, West Sacramento, CA 95798-0818, www.bppe.ca.gov, toll-free phone number (888) 370-7589 or fax (916) 263-1897.

Student Name – Print		
Student Signature	Date	
School Official	 Date	



Definitions:

- "Number of Students Who Began the Program" means the number of students who began a program
 who were scheduled to complete the program within 100% of the published program length within the
 reporting calendar year and excludes all students who cancelled during the cancellation period.
- "Students Available for Graduation" is the number of students who began the program minus the number of students who have died, been incarcerated, or been called to active military duty.
- "Number of On-time Graduates" is the number of students who completed the program within 100% of the published program length within the reporting calendar year.
- "On-time Completion Rate" is the number of on-time graduates divided by the number of students available for graduation.
- "150% Graduates" is the number of students who completed the program within 150% of the program length (includes on-time graduates).
- "150% Completion Rate" is the number of students who completed the program in the reported calendar year within 150% of the published program length, including on-time graduates, divided by the number of students available for graduation.
- "Graduates Available for Employment" means the number of graduates minus the number of graduates unavailable for employment.
- "Graduates Unavailable for Employment" means the graduates who, after graduation, die, become
 incarcerated, are called to active military duty, are international students that leave the United States or
 do not have a visa allowing employment in the United States, or are continuing their education in an
 accredited or bureau-approved postsecondary institution.
- "Graduates Employed in the Field" means graduates who beginning within six months after a student
 completes the applicable educational program are gainfully employed, whose employment has been
 reported, and for whom the institution has documented verification of employment. For occupations for
 which the state requires passing an examination, the six months period begins after the announcement of
 the examination results for the first examination available after a student completes an applicable
 educational program.
- "Placement Rate Employed in the Field" is calculated by dividing the number of graduates gainfully employed in the field by the number of graduates available for employment.
- "Number of Graduates Taking Exam" is the number of graduates who took the first available exam in the reported calendar year.
- "First Available Exam Date" is the date for the first available exam after a student completed a program.
- "Passage Rate" is calculated by dividing the number of graduates who passed the exam by the number of graduates who took the reported licensing exam.
- "Number Who Passed First Available Exam" is the number of graduates who took and passed the first available licensing exam after completing the program.
- "Salary" is as reported by graduate or graduate's employer.
- "No Salary Information Reported" is the number of graduates for whom, after making reasonable attempts, the school was not able to obtain salary information.



UnitekCOLLEGE

STUDENT'S RIGHT TO CANCEL

- 1. The student has the right to cancel and obtain a refund of charges paid through attendance at the first class session, or the seventh (7th) day after enrollment, whichever is later.
- 2. "Enrollment" as stated in No. 1 above is defined as the execution of an enrollment agreement signed by all required parties.
- 3. To provide all students in the same class with equal time to cancel after beginning the educational program and to comply with the California Bureau for Private Postsecondary Education (BPPE) requirement in No. 1 above, the College extends the cancellation period and requires that students exercise the right to cancel by the seventh (7th) calendar day after their scheduled program start date.
- 4. Students may withdraw from the School at any time after the cancellation period & receive a pro rata refund if they have completed 60 percent or less of the scheduled days in their program's current payment period through the last day of attendance. The refund will be less a registration or administration fee not to exceed \$150.00. If a Student has completed more than 60 percent of the period of attendance for which the Student was charged, the tuition is considered earned & the Student will not receive a refund.
- 5. Cancellation shall occur when the student provides notice of cancellation at the address of their respective campus. This can be communicated by mail, email or hand delivery.
- 6. A cancellation notice, if sent by mail, is effective when deposited in the mail properly addressed with proper postage.
- 7. A cancellation notice need not take any particular form and, however expressed, it is effective if it shows that the student no longer wishes to be bound by the Enrollment Agreement.
- 8. If an enrollment is cancelled, the school will refund any money paid by the student, less a registration/administration fee not to exceed \$150.00, & less deductions for equipment not returned in good condition, within 45 days after the notice of cancellation is received. Textbooks and Chromebooks which have been opened (e.g. shrink wrap removed, or removed from their original packaging) are not returnable and cannot be refunded, regardless of condition.
- 9. Any registration fee is non-refundable if the cancellation request is received more than 3 days after signing the enrollment agreement.
- 10. Upon cancellation, if the student has received Federal Student Financial Aid funds, the student is entitled to a refund of monies not paid from Federal Student Financial Aid program funds.



School Performance Fact Sheet Calendar Years 2019 & 2020

Educational Program: Information Technology **Program Length:** 9 months

On-Time Completion Rates (Graduation Rates)

Includes data for the two calendar years prior to reporting.

Calendar	Number of Students	Students Available	Number of On-	On-Time
Year	Who Began the Program	for Graduation	Time Graduates	Completion Rate
2019	29	29	18	62%
2020	31	31	18	58%

Student's Initials:	Date:
Initial only after you have had suffi	icient time to read and understand the information.

Students Completing Within 150% of the Published Program Length

Calendar	Number of Students	Students Available	150% Graduates	150% Completion
Year	Who Began the Program	for Graduation		Rate
2019	29	29	20	69%
2020	31	31	23	74%

Student's Initials:	Date:	
Initial only after you	u have had sufficient time to read and	understand the information.

Job Placement Rates (includes data for the two calendar years prior to reporting)

Calendar Year	Number of Students Who Began the Program	Number of Graduates	Graduates Available for Employment	Graduates Employed in the Field	Placement Rate % Employed in the Field
2019	29	20	19	8	42%
2020	31	23	19	9	47%

The following information is available upon request from the Career Services Department or Campus Director: a list of the employment positions determined to be within this program's field of study, and used to calculate job placement rates.



Gainfully Employed Categories (includes data for the two calendar years prior to reporting)

Part-Time vs. Full-Time Employment

Calendar Year	Graduate Employed in the Field 20-29 Hours Per Week	Graduates Employed in the Field at Least 30 Hours Per Week	Total Graduates Employed in the Field
2019	2	6	8
2020	1	8	9

Single Position vs. Concurrent Aggregated Position

Calendar Year	Graduates Employed in the Field in a Single Position	Graduates Employed in the Field in Concurrent Aggregated Positions	Total Graduates Employed in the Field
2019	8	0	8
2020	9	0	9

Self-Employed / Freelance Position

Calendar Year	Graduates Employed who are Self Employed or Working Freelance	Total Graduates Employed in the Field
	or working Freelance	rielu
2019	0	8
2020	0	9

Institution Employment

Calendar Year	Graduates Employed in the Field who are Employed by the Institution, an Employer Owned by the Institution, or an Employer who Shares Ownership with the Institution	Total Graduates Employed in the Field
2019	0	8
2020	0	9

Student's Initials:	Date:	

Initial only after you have had sufficient time to read and understand the information



<u>License Examination Pass Rates (includes data for the two calendar year prior to reporting)</u>

Calendar Year	Number of Graduates in Calendar Year	Number of Graduates Taking Exam	Number Who Passed First Available Exam	Number Who Failed First Available Exam	Pass Rate
2019	**	**	**	**	**
2020	**	**	**	**	**

 $[\]hbox{\tt **This program does not lead to employment requiring licensure}.$

Student's Initials:	Date:	
Initial only after you	ou have had sufficient time to read and understand the i	nformation.

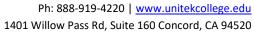
Salary and Wage Information (includes data for the two calendar years prior to reporting)


Calendar Year	Graduates Available for Employment	Graduates Employed in Field	\$25,001 - \$30,000	\$30,001 - \$35,000	\$35,001 - \$40,000	\$40,001 - \$45,000	\$45,001 - \$50,000
2019	19	8	0	1	3	2	0
2020	19	9	0	2	2	3	0

Calendar	Graduates	Graduates	\$50,001	\$55,001	\$60,001	\$65,001	No Salary
Year	Available for	Employed in	-	-	-	-	Information
real	Employment	Field	\$55,000	\$60,000	\$65,000	\$70,000	Reported
2019	19	8	1	0	0	1	0
2020	19	9	1	1	0	0	0

A list of sources used to substantiate salary disclosures is available from the school. This information can	be
obtained upon request from the Career Services Department or Campus Director.	

Student's Initials:	Date:
Initial only after you have had suffic	cient time to read and understand the information.







Cost of Education Program

Total charges for the program for students completing on-time in 2020: \$16,560.00. Additional charges may be incurred if the program is not completed on-time.

Total charges for the program be incurred if the program	•	•	\$16,560.00.	Additional charges (may
Student's Initials:	Date:				
Initial only after you have	had sufficient time to	read and understand	the informati	on.	



Federal Student Loan Debt

Calendar	Most recent three	The average amount	The percentage of	The percentage of
Year	year cohort default	of federal student	graduates in	enrolled students
	rate, as reported by	loan debt of	2019/2020 who took	in 2019/2020
	the United State	2019/2020	out federal student	receiving federal
	Department of	graduates who took	loans to pay for this	student loans to
	Education ¹	out federal student	program	pay for this
		loans at this		program
		institution		
2019	10%	\$9,284	80%	76%
2020	6.7%	\$6,202	74%	56%

¹The percentage of students who defaulted on their federal student loans is called the Cohort Default Rate (CDR). It shows the percentage of this school's students who were more than 270 days (9 months) behind on their federal student loans within three years of when the first payment was due. This is the most recent CDR reported by the U.S. Department of Education for the OPEID of this institution.

This fact sheet is filed with the Bureau for Private Postsecondary Education. Regardless of any information you may have relating to completion rates, placement rates, starting salaries, or license exam passage rates, this fact sheet contains the information as calculated pursuant to state law.

Any questions a student may have regarding this fact sheet that have not been satisfactorily answered by the institution may be directed to the Bureau for Private Postsecondary Education at 1747 N. Market Blvd. Ste 225 Sacramento, CA 95834 or P.O. Box 980818, West Sacramento, CA 95798-0818, www.bppe.ca.gov, toll-free phone number (888) 370-7589 or fax (916) 263-1897.

Student Name – Print	_
Student Signature	
School Official	



Definitions:

- "Number of Students Who Began the Program" means the number of students who began a program
 who were scheduled to complete the program within 100% of the published program length within the
 reporting calendar year and excludes all students who cancelled during the cancellation period.
- "Students Available for Graduation" is the number of students who began the program minus the number of students who have died, been incarcerated, or been called to active military duty.
- "Number of On-time Graduates" is the number of students who completed the program within 100% of the published program length within the reporting calendar year.
- "On-time Completion Rate" is the number of on-time graduates divided by the number of students available for graduation.
- "150% Graduates" is the number of students who completed the program within 150% of the program length (includes on-time graduates).
- "150% Completion Rate" is the number of students who completed the program in the reported calendar
 year within 150% of the published program length, including on-time graduates, divided by the number of
 students available for graduation.
- "Graduates Available for Employment" means the number of graduates minus the number of graduates unavailable for employment.
- "Graduates Unavailable for Employment" means the graduates who, after graduation, die, become
 incarcerated, are called to active military duty, are international students that leave the United States or
 do not have a visa allowing employment in the United States, or are continuing their education in an
 accredited or bureau-approved postsecondary institution.
- "Graduates Employed in the Field" means graduates who beginning within six months after a student
 completes the applicable educational program are gainfully employed, whose employment has been
 reported, and for whom the institution has documented verification of employment. For occupations for
 which the state requires passing an examination, the six months period begins after the announcement of
 the examination results for the first examination available after a student completes an applicable
 educational program.
- "Placement Rate Employed in the Field" is calculated by dividing the number of graduates gainfully employed in the field by the number of graduates available for employment.
- "Number of Graduates Taking Exam" is the number of graduates who took the first available exam in the reported calendar year.
- "First Available Exam Date" is the date for the first available exam after a student completed a program.
- "Passage Rate" is calculated by dividing the number of graduates who passed the exam by the number of graduates who took the reported licensing exam.
- "Number Who Passed First Available Exam" is the number of graduates who took and passed the first available licensing exam after completing the program.
- "Salary" is as reported by graduate or graduate's employer.
- "No Salary Information Reported" is the number of graduates for whom, after making reasonable attempts, the school was not able to obtain salary information.



STUDENT'S RIGHT TO CANCEL

- 1. The student has the right to cancel and obtain a refund of charges paid through attendance at the first class session, or the seventh (7th) day after enrollment, whichever is later.
- 2. "Enrollment" as stated in No. 1 above is defined as the execution of an enrollment agreement signed by all required parties.
- 3. To provide all students in the same class with equal time to cancel after beginning the educational program and to comply with the California Bureau for Private Postsecondary Education (BPPE) requirement in No. 1 above, the College extends the cancellation period and requires that students exercise the right to cancel by the seventh (7th) calendar day after their scheduled program start date.
- 4. Students may withdraw from the School at any time after the cancellation period & receive a pro rata refund if they have completed 60 percent or less of the scheduled days in their program's current payment period through the last day of attendance. The refund will be less a registration or administration fee not to exceed \$150.00. If a Student has completed more than 60 percent of the period of attendance for which the Student was charged, the tuition is considered earned & the Student will not receive a refund.
- 5. Cancellation shall occur when the student provides notice of cancellation at the address of their respective campus. This can be communicated by mail, email or hand delivery.
- 6. A cancellation notice, if sent by mail, is effective when deposited in the mail properly addressed with proper postage.
- 7. A cancellation notice need not take any particular form and, however expressed, it is effective if it shows that the student no longer wishes to be bound by the Enrollment Agreement.
- 8. If an enrollment is cancelled, the school will refund any money paid by the student, less a registration/administration fee not to exceed \$150.00, & less deductions for equipment not returned in good condition, within 45 days after the notice of cancellation is received. Textbooks and Chromebooks which have been opened (e.g. shrink wrap removed, or removed from their original packaging) are not returnable and cannot be refunded, regardless of condition.
- 9. Any registration fee is non-refundable if the cancellation request is received more than 3 days after signing the enrollment agreement.
- 10. Upon cancellation, if the student has received Federal Student Financial Aid funds, the student is entitled to a refund of monies not paid from Federal Student Financial Aid program funds.



School Performance Fact Sheet Calendar Years 2019 & 2020

Educational Program: Associate of Science in Nursing **Program Length:** 9 months

On-Time Completion Rates (Graduation Rates)

Includes data for the two calendar years prior to reporting.

Calendar Year	Number of Students Who Began the Program	Students Available for Graduation	Number of On- Time Graduates	On-Time Completion Rate
2019	162	162	128	79%
2020	11	11	8	73%

Student's Initials:	Date:
Initial only after you have had suffic	ient time to read and understand the information.

Students Completing Within 150% of the Published Program Length

Calendar	Number of Students	Students Available	150% Graduates	150% Completion
Year	Who Began the Program	for Graduation		Rate
2019	162	162	141	87%
2020	11	11	8	73%

Student's Initials:	Date:	
Initial only after you have had suffici	ient time to read and understand the information.	

Job Placement Rates (includes data for the two calendar years prior to reporting)

Calendar Year	Number of Students Who Began the Program	Number of Graduates	Graduates Available for Employment	Graduates Employed in the Field	Placement Rate % Employed in the Field
2019	162	144	140	90	64%
2020	11	8	8	5	63%

The following information is available upon request from the Career Services Department or Campus Director: a list of the employment positions determined to be within this program's field of study, and used to calculate job placement rates.

Gainfully Employed Categories (includes data for the two calendar years prior to reporting)

Part-Time vs. Full-Time Employment

Calendar Year	Graduate Employed in the Field 20-29 Hours Per Week	Graduates Employed in the Field at Least 30 Hours Per Week	Total Graduates Employed in the Field
2019	5	85	90
2020	0	5	5

Single Position vs. Concurrent Aggregated Position

Calendar Year	Graduates Employed in the Field in a Single Position	Graduates Employed in the Field in Concurrent Aggregated Positions	Total Graduates Employed in the Field
2019	90	0	90
2020	5	0	5

Self-Employed / Freelance Position

Calendar	Graduates Employed who are Self Employed	Total Graduates Employed in the	
Year	or Working Freelance	ng Freelance Field	
2019	0	90	
2020	0	5	

Institution Employment

Calendar	Graduates Employed in the Field who are Employed by the	Total Graduates
Year	Institution, an Employer Owned by the Institution, or an	Employed in the
	Employer who Shares Ownership with the Institution	Field
2019	0	90
2020	0	5

Student's Initials: .	 Date:	

Initial only after you have had sufficient time to read and understand the information



<u>License Examination Pass Rates (includes data for the two calendar year prior to reporting)</u>

Calendar Year	Number of Graduates in Calendar Year	Number of Graduates Taking Exam	Number Who Passed First Available Exam	Number Who Failed First Available Exam	Pass Rate
2019	144	138	135	3	98%
2020	8	7	7	0	100%

Licensure examination passage data is not available from the state agency administering the examination. We are unable to collect data from 7 graduates.

Student's Initials:	Date:
Initial only after you have had suff	icient time to read and understand the information



Salary and Wage Information (includes data for the two calendar years prior to reporting)

Calendar Year	Graduates Available for Employment	Graduates Employed in Field	\$55,001 - \$60,000	\$60,001 - \$65,000	\$65,001 - \$70,000	\$70,001 - \$75,000	\$75,001 - \$80,000	\$80,001 - \$85,000
2019	140	90	2	2	4	3	14	10
2020	8	5	0	1	1	0	0	1

	Graduates	Graduates	\$85,001	\$90,001	\$95,001	\$100,001	No Salary
Calendar	Available for	Employed in	-	-	-	-	Information
Year	Employment	Field	\$90,000	\$95,000	\$100,000	+	Reported
2019	140	90	12	8	4	21	10
2020	8	5	1	0	0	0	1

A list of sources used to substantiate salary disclosures is available from the school. This information can be obtained upon request from the Career Services Department or Campus Director.

Student's Initials:	Date:
Initial only after you have had suffic	cient time to read and understand the information.
	Cost of Education Program
Total charges for the program for stube incurred if the program is not cor	udents completing on-time in 2020: \$92,855.00. Additional charges may mpleted on-time.
Total charges for the program for sti	udents completing on-time in 2019: \$92,855.00. Additional charges may
be incurred if the program is not cor	
Student's Initials:	Date:
Initial only after you have had suffic	cient time to read and understand the information.



Federal Student Loan Debt

Calendar Year	Most recent three year cohort default rate, as reported by the United State Department of Education ¹	The average amount of federal student loan debt of 2019/2020 graduates who took out federal student loans at this institution	The percentage of graduates in 2019/2020 who took out federal student loans to pay for this program	The percentage of enrolled students in 2019/2020 receiving federal student loans to pay for this program
2019	10%	\$12,981	82%	83%
2020	6.7%	\$29,166	75%	73%

¹The percentage of students who defaulted on their federal student loans is called the Cohort Default Rate (CDR). It shows the percentage of this school's students who were more than 270 days (9 months) behind on their federal student loans within three years of when the first payment was due. This is the most recent CDR reported by the U.S. Department of Education for the OPEID of this institution.

This fact sheet is filed with the Bureau for Private Postsecondary Education. Regardless of any information you may have relating to completion rates, placement rates, starting salaries, or license exam passage rates, this fact sheet contains the information as calculated pursuant to state law.

Any questions a student may have regarding this fact sheet that have not been satisfactorily answered by the institution may be directed to the Bureau for Private Postsecondary Education at 1747 N. Market Blvd. Ste 225 Sacramento, CA 95834 or P.O. Box 980818, West Sacramento, CA 95798-0818, www.bppe.ca.gov, toll-free phone number (888) 370-7589 or fax (916) 263-1897.

Student Name – Print	
Student Signature	Date
School Official	 Date



Definitions:

- "Number of Students Who Began the Program" means the number of students who began a program who were scheduled to complete the program within 100% of the published program length within the reporting calendar year and excludes all students who cancelled during the cancellation period.
- "Students Available for Graduation" is the number of students who began the program minus the number of students who have died, been incarcerated, or been called to active military duty.
- "Number of On-time Graduates" is the number of students who completed the program within 100% of the published program length within the reporting calendar year.
- "On-time Completion Rate" is the number of on-time graduates divided by the number of students available for graduation.
- "150% Graduates" is the number of students who completed the program within 150% of the program length (includes on-time graduates).
- "150% Completion Rate" is the number of students who completed the program in the reported calendar year within 150% of the published program length, including on-time graduates, divided by the number of students available for graduation.
- "Graduates Available for Employment" means the number of graduates minus the number of graduates unavailable for employment.
- "Graduates Unavailable for Employment" means the graduates who, after graduation, die, become
 incarcerated, are called to active military duty, are international students that leave the United States or
 do not have a visa allowing employment in the United States, or are continuing their education in an
 accredited or bureau-approved postsecondary institution.
- "Graduates Employed in the Field" means graduates who beginning within six months after a student
 completes the applicable educational program are gainfully employed, whose employment has been
 reported, and for whom the institution has documented verification of employment. For occupations for
 which the state requires passing an examination, the six months period begins after the announcement of
 the examination results for the first examination available after a student completes an applicable
 educational program.
- "Placement Rate Employed in the Field" is calculated by dividing the number of graduates gainfully employed in the field by the number of graduates available for employment.
- "Number of Graduates Taking Exam" is the number of graduates who took the first available exam in the reported calendar year.
- "First Available Exam Date" is the date for the first available exam after a student completed a program.
- "Passage Rate" is calculated by dividing the number of graduates who passed the exam by the number of graduates who took the reported licensing exam.
- "Number Who Passed First Available Exam" is the number of graduates who took and passed the first available licensing exam after completing the program.
- "Salary" is as reported by graduate or graduate's employer.
- "No Salary Information Reported" is the number of graduates for whom, after making reasonable attempts, the school was not able to obtain salary information.



STUDENT'S RIGHT TO CANCEL

- 1. The student has the right to cancel and obtain a refund of charges paid through attendance at the first class session, or the seventh (7th) day after enrollment, whichever is later.
- 2. "Enrollment" as stated in No. 1 above is defined as the execution of an enrollment agreement signed by all required parties.
- 3. To provide all students in the same class with equal time to cancel after beginning the educational program and to comply with the California Bureau for Private Postsecondary Education (BPPE) requirement in No. 1 above, the College extends the cancellation period and requires that students exercise the right to cancel by the seventh (7th) calendar day after their scheduled program start date.
- 4. Students may withdraw from the School at any time after the cancellation period & receive a pro rata refund if they have completed 60 percent or less of the scheduled days in their program's current payment period through the last day of attendance. The refund will be less a registration or administration fee not to exceed \$150.00. If a Student has completed more than 60 percent of the period of attendance for which the Student was charged, the tuition is considered earned & the Student will not receive a refund.
- 5. Cancellation shall occur when the student provides notice of cancellation at the address of their respective campus. This can be communicated by mail, email or hand delivery.
- 6. A cancellation notice, if sent by mail, is effective when deposited in the mail properly addressed with proper postage.
- 7. A cancellation notice need not take any particular form and, however expressed, it is effective if it shows that the student no longer wishes to be bound by the Enrollment Agreement.
- 8. If an enrollment is cancelled, the school will refund any money paid by the student, less a registration/administration fee not to exceed \$150.00, & less deductions for equipment not returned in good condition, within 45 days after the notice of cancellation is received. Textbooks and Chromebooks which have been opened (e.g. shrink wrap removed, or removed from their original packaging) are not returnable and cannot be refunded, regardless of condition.
- 9. Any registration fee is non-refundable if the cancellation request is received more than 3 days after signing the enrollment agreement.
- 10. Upon cancellation, if the student has received Federal Student Financial Aid funds, the student is entitled to a refund of monies not paid from Federal Student Financial Aid program funds.



School Performance Fact Sheet Calendar Years 2019 & 2020

Educational Program: Associate of Science, Vocational Nursing Program Length: 12 months

On-Time Completion Rates (Graduation Rates)

Includes data for the two calendar years prior to reporting.

Calendar Year	Number of Students Who Began the Program	Students Available for Graduation	Number of On- Time Graduates	On-Time Completion Rate
2019	405	405	299	74%
2020	271	271	176	65%

Student's Initials:	Date:	
Initial only after you have	had sufficient time to read and	understand the information.

Students Completing Within 150% of the Published Program Length

Calendar Year	Number of Students Who Began the Program	Students Available for Graduation	150% Graduates	150% Completion Rate
2019	405	405	314	78%
2020	271	271	189	70%

Student's Initials:	Date:
Initial only after y	ou have had sufficient time to read and understand the information.

Job Placement Rates (includes data for the two calendar years prior to reporting)

Calendar Year	Number of Students Who Began the Program	Number of Graduates	Graduates Available for Employment	Graduates Employed in the Field	Placement Rate % Employed in the Field
2019	405	316	259	146	56%
2020	271	192	156	104	67%

The following information is available upon request from the Career Services Department or Campus Director: a list of the employment positions determined to be within this program's field of study, and used to calculate job placement rates.



Gainfully Employed Categories (includes data for the two calendar years prior to reporting)

Part-Time vs. Full-Time Employment

Calendar Year	Graduates Employed in the Field 20-29 Hours Per Week	Graduates Employed in the Field at Least 30 Hours Per Week	Total Graduates Employed in the Field
2019	7	139	146
2020	2	102	104

Single Position vs. Concurrent Aggregated Position

Calendar Year	Graduates Employed in the Field in a Single Position	Graduates Employed in the Field in Concurrent Aggregated Positions	Total Graduates Employed in the Field
2019	146	0	146
2020	104	0	104

Self-Employed / Freelance Position

Calendar Year	Graduates Employed who are Self Employed or Working Freelance	Total Graduates Employed in the Field
2019	0	146
202	0	104

Institution Employment

Calendar Year	Graduates Employed in the Field who are Employed by the Institution, an Employer Owned by the Institution, or an Employer who Shares Ownership with the Institution	Total Graduates Employed in the Field
2019	0	146
2020	0	104

Student's Initials:	Date:
---------------------	-------

Initial only after you have had sufficient time to read and understand the information



License Examination Pass Rates (includes data for the two calendar year prior to reporting)

Calendar Year	Number of Graduates in Calendar Year	Number of Graduates Taking Exam	Number Who Passed First Available Exam	Number Who Failed First Available Exam	Pass Rate
2019	**	**	**	**	**
2020	**	**	**	**	**

^{**}This is a post-licensure nursing program.

Student's Initials:	Date:
Initial only after you have had suffice	cient time to read and understand the information.

Salary and Wage Information (includes data for the two calendar years prior to reporting)

Calendar	Graduates	Graduates	\$35,001	\$40,001	\$45,001	\$50,001	\$55,001
	Available for	Employed in	-	-	-	-	-
Year	Employment	Field	\$40,000	\$45,000	\$50,000	\$55,000	\$60,000
2019	259	146	0	0	5	9	11
2020	156	104	1	2	4	10	15

Calendar Year	Graduates Available for Employment	Graduates Employed in Field	\$60,001 - \$65,000	\$65,001 - \$70,000	\$70,001 - \$75,000	\$75,001 - \$80,000	\$80,001 - \$85,000
2019	259	146	33	16	14	14	8
2020	156	104	16	14	14	Q	4

Calendar Year	Graduates Available for Employment	Graduates Employed in Field	\$85,001 - \$90,000	\$90,001 - \$95,000	\$95,001 - \$100,000	\$100,001 - +	No Salary Information Reported
2019	259	146	6	2	3	2	13
2020	156	104	6	2	0	0	7

A list of sources used to substantiate salary disclosures is available from the school. This information can be obtained upon request from the Career Services Department or Campus Director.

Student's Initials:	Dat	:e:
	·	

Initial only after you have had sufficient time to read and understand the information.



Cost of Education Program

Total charges for the program for students completing on-time in 2020: \$18,287.00. Additional charges may be incurred if the program is not completed on-time.

Total charges for the program for students completing on-time in 2019: \$18,287.00. Additional charges may be incurred if the program is not completed on-time.

Student's Initials:	Date:	
Initial only after you have had	sufficient time to	to read and understand the information.



Federal Student Loan Debt

Calendar	Most recent	The average	The percentage	The percentage
Year	three year	amount of federal	of graduates in	of enrolled
	cohort default	student loan debt	2019/2020 who	students in
	rate, as	of 2019/2020	took out	2019/2020
	reported by the	graduates who took	federal student	receiving
	United State	out federal student	loans to pay for	federal student
	Department of	loans at this	this program	loans to pay for
	Education ¹	institution		this program
2019	10%	\$7,099	75%	75%
2020	6.7%	\$9,056	80%	78%

¹The percentage of students who defaulted on their federal student loans is called the Cohort Default Rate (CDR). It shows the percentage of this school's students who were more than 270 days (9 months) behind on their federal student loans within three years of when the first payment was due. This is the most recent CDR reported by the U.S. Department of Education for the OPEID of this institution.

This fact sheet is filed with the Bureau for Private Postsecondary Education. Regardless of any information you may have relating to completion rates, placement rates, starting salaries, or license exam passage rates, this fact sheet contains the information as calculated pursuant to state law.

Any questions a student may have regarding this fact sheet that have not been satisfactorily answered by the institution may be directed to the Bureau for Private Postsecondary Education at 1747 N. Market Blvd. Ste 225 Sacramento, CA 95834 or P.O. Box 980818, West Sacramento, CA 95798-0818, www.bppe.ca.gov, toll-free phone number (888) 370-7589 or fax (916) 263-1897.

Student Name – Print		
Student Signature	Date	
School Official	 Date	



Definitions:

- "Number of Students Who Began the Program" means the number of students who began a program who were scheduled to complete the program within 100% of the published program length within the reporting calendar year and excludes all students who cancelled during the cancellation period.
- "Students Available for Graduation" is the number of students who began the program minus the number
 of students who have died, been incarcerated, or been called to active military duty.
- "Number of On-time Graduates" is the number of students who completed the program within 100% of the published program length within the reporting calendar year.
- "On-time Completion Rate" is the number of on-time graduates divided by the number of students available for graduation.
- "150% Graduates" is the number of students who completed the program within 150% of the program length (includes on-time graduates).
- "150% Completion Rate" is the number of students who completed the program in the reported calendar year within 150% of the published program length, including on-time graduates, divided by the number of students available for graduation.
- "Graduates Available for Employment" means the number of graduates minus the number of graduates unavailable for employment.
- "Graduates Unavailable for Employment" means the graduates who, after graduation, die, become incarcerated, are called to active military duty, are international students that leave the United States or do not have a visa allowing employment in the United States, or are continuing their education in an accredited or bureau-approved postsecondary institution.
- "Graduates Employed in the Field" means graduates who beginning within six months after a student
 completes the applicable educational program are gainfully employed, whose employment has been
 reported, and for whom the institution has documented verification of employment. For occupations for
 which the state requires passing an examination, the six months period begins after the announcement of
 the examination results for the first examination available after a student completes an applicable
 educational program.
- "Placement Rate Employed in the Field" is calculated by dividing the number of graduates gainfully employed in the field by the number of graduates available for employment.
- "Number of Graduates Taking Exam" is the number of graduates who took the first available exam in the reported calendar year.
- "First Available Exam Date" is the date for the first available exam after a student completed a program.
- "Passage Rate" is calculated by dividing the number of graduates who passed the exam by the number of graduates who took the reported licensing exam.
- "Number Who Passed First Available Exam" is the number of graduates who took and passed the first available licensing exam after completing the program.
- "Salary" is as reported by graduate or graduate's employer.
- "No Salary Information Reported" is the number of graduates for whom, after making reasonable attempts, the school was not able to obtain salary information.



STUDENT'S RIGHT TO CANCEL

- 1. The student has the right to cancel and obtain a refund of charges paid through attendance at the first class session, or the seventh (7th) day after enrollment, whichever is later.
- 2. "Enrollment" as stated in No. 1 above is defined as the execution of an enrollment agreement signed by all required parties.
- 3. To provide all students in the same class with equal time to cancel after beginning the educational program and to comply with the California Bureau for Private Postsecondary Education (BPPE) requirement in No. 1 above, the College extends the cancellation period and requires that students exercise the right to cancel by the seventh (7th) calendar day after their scheduled program start date.
- 4. Students may withdraw from the School at any time after the cancellation period & receive a pro rata refund if they have completed 60 percent or less of the scheduled days in their program's current payment period through the last day of attendance. The refund will be less a registration or administration fee not to exceed \$150.00. If a Student has completed more than 60 percent of the period of attendance for which the Student was charged, the tuition is considered earned & the Student will not receive a refund.
- 5. Cancellation shall occur when the student provides notice of cancellation at the address of their respective campus. This can be communicated by mail, email or hand delivery.
- 6. A cancellation notice, if sent by mail, is effective when deposited in the mail properly addressed with proper postage.
- 7. A cancellation notice need not take any particular form and, however expressed, it is effective if it shows that the student no longer wishes to be bound by the Enrollment Agreement.
- 8. If an enrollment is cancelled, the school will refund any money paid by the student, less a registration/administration fee not to exceed \$150.00, & less deductions for equipment not returned in good condition, within 45 days after the notice of cancellation is received. Textbooks and Chromebooks which have been opened (e.g. shrink wrap removed, or removed from their original packaging) are not returnable and cannot be refunded, regardless of condition.
- 9. Any registration fee is non-refundable if the cancellation request is received more than 3 days after signing the enrollment agreement.
- 10. Upon cancellation, if the student has received Federal Student Financial Aid funds, the student is entitled to a refund of monies not paid from Federal Student Financial Aid program funds.

School Performance Fact Sheet Calendar Years 2019-2020

Educational Program: Information Technology **Program Length:** 9 months

On-Time Completion Rates (Graduation Rates)

Includes data for the two calendar years prior to reporting.

Calendar Year	Number of Students Who Began the Program	Students Available for Graduation	Number of On- Time Graduates	On-Time Completion Rate
2019	22	22	17	77%
2020	27	27	14	52%

Student's Initials:	Date:
Initial only after you have had suffic	ient time to read and understand the information.

Students Completing Within 150% of the Published Program Length

Calendar	Number of Students	Students Available	150% Graduates	150% Completion
Year	Who Began the Program	for Graduation		Rate
2019	22	22	18	82%
2020	27	27	22	85%

Student's Initials:	Date:
Initial only after you have had suffic	cient time to read and understand the information.

Job Placement Rates (includes data for the two calendar years prior to reporting)

Calendar Year	Number of Students Who Began the Program	Number of Graduates	Graduates Available for Employment	Graduates Employed in the Field	Placement Rate % Employed in the Field
2019	22	18	18	12	67%
2020	27	22	21	12	57%

The following information is available upon request from the Career Services Department or Campus Director: a list of the employment positions determined to be within this program's field of study, and used to calculate job placement rates.

Gainfully Employed Categories (includes data for the two calendar years prior to reporting)

Part-Time vs. Full-Time Employment

Calendar Year	Graduate Employed in the Field 20-29 Hours Per Week	Graduates Employed in the Field at Least 30 Hours Per Week	Total Graduates Employed in the Field
2019	0	12	12
2020	0	12	12

Single Position vs. Concurrent Aggregated Position

Calendar Year	Graduates Employed in the Field in a Single Position	Graduates Employed in the Field in Concurrent Aggregated Positions	Total Graduates Employed in the Field
2019	12	0	12
2020	12	0	12

Self-Employed / Freelance Position

Calendar Year	Graduates Employed who are Self Employed or Working Freelance	Total Graduates Employed in the Field
2019	0	12
2020	0	12

Institution Employment

Calendar	Graduates Employed in the Field who are Employed by the	Total Graduates
Year	Institution, an Employer Owned by the Institution, or an	Employed in the
	Employer who Shares Ownership with the Institution	Field
2019	0	12
2020	0	12

Student's Initials:	Date:
---------------------	-------

Initial only after you have had sufficient time to read and understand the information



License Examination Pass Rates (includes data for the two calendar year prior to reporting)

Calendar Year	Number of Graduates in Calendar Year	Number of Graduates Taking Exam	Number Who Passed First Available Exam	Number Who Failed First Available Exam	Pass Rate
2019	**	**	**	**	**
2020	**	**	**	**	**

^{**}This program does not lead to employment requiring licensure.

Student's Initials:	Date:	
Initial only after you have had	sufficient time to read and understand the information.	

Salary and Wage Information (includes data for the two calendar years prior to reporting)

Calendar Year	Graduates Available for Employment	Graduates Employed in Field	\$20,001 - \$25,000	\$25,001 - \$30,000	\$30,001 - \$35,000	\$35,001 - \$40,000	\$40,001 - \$45,000	\$45,001 - \$50,000
2019	18	12	0	0	2	4	2	1
2020	21	12	1	0	0	4	2	0

Calendar Year	Graduates Available for Employment	Graduates Employed in Field	\$50,001 - \$55,000	\$55,001 - \$60,000	\$60,001 - \$65,000	\$65,001 - \$70,000	\$70,001 - \$75,000
2019	18	12	0	0	1	0	0
2020	21	12	2	0	0	0	0

Calendar	Graduates Available for	Graduates Employed in	\$75,001 -	\$80,001	\$85,001	\$90,001 -	No Salary Information
Year	Employment	Field	\$80,000	\$85,000	\$90,000	\$95,000	Reported
2019	18	12	0	0	0	1	1
2020	21	12	0	0	0	0	2

A list of sources used to substantiate salary disclosures is available from the school. This information can be obtained upon request from the Career Services Department or Campus Director.

Student's Initials:	Date:	
Initial only after you have	ve had sufficient time to read a	nd understand the information.



Cost of Education Program

Total charges for the program for students completing on-time in 2020: \$16,560.00. Additional charges may be incurred if the program is not completed on-time.

Total charges for the progr be incurred if the program			me in 2019:	\$16,560.00.	Additional cha	rges may
Student's Initials:	Date	e:				
Initial only after you have	had sufficient	time to read and i	understand	the informati	on.	

Federal Student Loan Debt

Calendar	Most recent three	The average	The	The percentage
Year	year cohort	amount of	percentage of	of enrolled
	default rate, as	federal student	graduates in	students in
	reported by the	loan debt of	2019/2020	2019/2020
	United State	2019/2020	who took out	receiving
	Department of	graduates who	federal	federal student
	Education ¹	took out federal	student loans	loans to pay for
		student loans at	to pay for this	this program
		this institution	program	
2019	10%	\$5,474	61%	64%
2020	6.7%	\$6,236	73%	74%

¹The percentage of students who defaulted on their federal student loans is called the Cohort Default Rate (CDR). It shows the percentage of this school's students who were more than 270 days (9 months) behind on their federal student loans within three years of when the first payment was due. This is the most recent CDR reported by the U.S. Department of Education for the OPEID of this institution.

This fact sheet is filed with the Bureau for Private Postsecondary Education. Regardless of any information you may have relating to completion rates, placement rates, starting salaries, or license exam passage rates, this fact sheet contains the information as calculated pursuant to state law.

Any questions a student may have regarding this fact sheet that have not been satisfactorily answered by the institution may be directed to the Bureau for Private Postsecondary Education at 1747 N. Market Blvd. Ste 225 Sacramento, CA 95834 or P.O. Box 980818, West Sacramento, CA 95798-0818, www.bppe.ca.gov, toll-free phone number (888) 370-7589 or fax (916) 263-1897.

Student Name – Print		
Student Signature	Date	
School Official	Date	



Definitions:

- "Number of Students Who Began the Program" means the number of students who began a program who were scheduled to complete the program within 100% of the published program length within the reporting calendar year and excludes all students who cancelled during the cancellation period.
- "Students Available for Graduation" is the number of students who began the program minus the number of students who have died, been incarcerated, or been called to active military duty.
- "Number of On-time Graduates" is the number of students who completed the program within 100% of the published program length within the reporting calendar year.
- "On-time Completion Rate" is the number of on-time graduates divided by the number of students available for graduation.
- "150% Graduates" is the number of students who completed the program within 150% of the program length (includes on-time graduates).
- "150% Completion Rate" is the number of students who completed the program in the reported calendar year within 150% of the published program length, including on-time graduates, divided by the number of students available for graduation.
- "Graduates Available for Employment" means the number of graduates minus the number of graduates unavailable for employment.
- "Graduates Unavailable for Employment" means the graduates who, after graduation, die, become incarcerated, are called to active military duty, are international students that leave the United States or do not have a visa allowing employment in the United States, or are continuing their education in an accredited or bureau-approved postsecondary institution.
- "Graduates Employed in the Field" means graduates who beginning within six months after a student completes the applicable educational program are gainfully employed, whose employment has been reported, and for whom the institution has documented verification of employment. For occupations for which the state requires passing an examination, the six months period begins after the announcement of the examination results for the first examination available after a student completes an applicable educational program.
- "Placement Rate Employed in the Field" is calculated by dividing the number of graduates gainfully employed in the field by the number of graduates available for employment.
- "Number of Graduates Taking Exam" is the number of graduates who took the first available exam in the reported calendar year.
- "First Available Exam Date" is the date for the first available exam after a student completed a program.
- "Passage Rate" is calculated by dividing the number of graduates who passed the exam by the number of graduates who took the reported licensing exam.
- "Number Who Passed First Available Exam" is the number of graduates who took and passed the first available licensing exam after completing the program.
- "Salary" is as reported by graduate or graduate's employer.
- "No Salary Information Reported" is the number of graduates for whom, after making reasonable attempts, the school was not able to obtain salary information.



STUDENT'S RIGHT TO CANCEL

- 1. The student has the right to cancel and obtain a refund of charges paid through attendance at the first class session, or the seventh (7th) day after enrollment, whichever is later.
- 2. "Enrollment" as stated in No. 1 above is defined as the execution of an enrollment agreement signed by all required parties.
- 3. To provide all students in the same class with equal time to cancel after beginning the educational program and to comply with the California Bureau for Private Postsecondary Education (BPPE) requirement in No. 1 above, the College extends the cancellation period and requires that students exercise the right to cancel by the seventh (7th) calendar day after their scheduled program start date.
- 4. Students may withdraw from the School at any time after the cancellation period & receive a pro rata refund if they have completed 60 percent or less of the scheduled days in their program's current payment period through the last day of attendance. The refund will be less a registration or administration fee not to exceed \$150.00. If a Student has completed more than 60 percent of the period of attendance for which the Student was charged, the tuition is considered earned & the Student will not receive a refund.
- 5. Cancellation shall occur when the student provides notice of cancellation at the address of their respective campus. This can be communicated by mail, email or hand delivery.
- 6. A cancellation notice, if sent by mail, is effective when deposited in the mail properly addressed with proper postage.
- 7. A cancellation notice need not take any particular form and, however expressed, it is effective if it shows that the student no longer wishes to be bound by the Enrollment Agreement.
- 8. If an enrollment is cancelled, the school will refund any money paid by the student, less a registration/administration fee not to exceed \$150.00, & less deductions for equipment not returned in good condition, within 45 days after the notice of cancellation is received. Textbooks and Chromebooks which have been opened (e.g. shrink wrap removed, or removed from their original packaging) are not returnable and cannot be refunded, regardless of condition.
- 9. Any registration fee is non-refundable if the cancellation request is received more than 3 days after signing the enrollment agreement.
- 10. Upon cancellation, if the student has received Federal Student Financial Aid funds, the student is entitled to a refund of monies not paid from Federal Student Financial Aid program funds.



School Performance Fact Sheet Calendar Years 2019 & 2020

Educational Program: Medical Assisting **Program Length:** 9 months

On-Time Completion Rates (Graduation Rates)

Includes data for the two calendar years prior to reporting.

Calendar Year	Number of Students Who Began the Program	Students Available for Graduation	Number of On- Time Graduates	On-Time Completion Rate
2019	164	164	118	72%
2020	115	115	75	65%

Student's Initials:	Date:
Initial only after you have had suffici	ent time to read and understand the information.

Students Completing Within 150% of the Published Program Length

Calendar Year	Number of Students Who Began the Program	Students Available for Graduation	150% Graduates	150% Completion Rate
2019	164	164	125	76%
2020	115	115	81	70%

Student's Initials:	Date:	
Initial only after you have I	had sufficient time to read and	d understand the information.

Job Placement Rates (includes data for the two calendar years prior to reporting)

Calendar Year	Number of Students Who Began the Program	Number of Graduates	Graduates Available for Employment	Graduates Employed in the Field	Placement Rate % Employed in the Field
2019	164	129	126	67	53%
2020	115	84	81	42	52%

The following information is available upon request from the Career Services Department or Campus Director: a list of the employment positions determined to be within this program's field of study, and used to calculate job placement rates.



Caudanala Initiala.

Gainfully Employed Categories (includes data for the two calendar years prior to reporting)

Part-Time vs. Full-Time Employment

Calendar Year	Graduates Employed in the Field 20-29 Hours Per Week	Graduates Employed in the Field at Least 30 Hours Per Week	Total Graduates Employed in the Field
2019	3	64	67
2020	1	41	41

Single Position vs. Concurrent Aggregated Position

Calendar Year	Graduates Employed in the Field in a Single Position	Graduates Employed in the Field in Concurrent Aggregated Positions	Total Graduates Employed in the Field
2019	67	0	67
2020	42	0	42

Self-Employed / Freelance Position

Calendar Year	Graduates Employed who are Self Employed or Working Freelance	Total Graduates Employed in the Field
2019	0	67
2020	0	42

Institution Employment

Calendar	Graduates Employed in the Field who are Employed by the	Total Graduates
Year	Institution, an Employer Owned by the Institution, or an	Employed in the
	Employer who Shares Ownership with the Institution	Field
2019	0	67
2020	0	42

Student's initials:	Date:	
Initial only after you	have had sufficient time to rea	d and understand the information



License Examination Pass Rates (includes data for the two calendar year prior to reporting)

Calendar Year	Number of Graduates in Calendar Year	Number of Graduates Taking Exam	Number Who Passed First Available Exam	Number Who Failed First Available Exam	Pass Rate
2019	**	**	**	**	**
2020	**	**	**	**	**

^{**}This program does not lead to employment requiring licensure.

Student's Initials:	: Date:	
Initial only after y	you have had sufficient time to read and un	derstand the information.

Salary and Wage Information (includes data for the two calendar years prior to reporting)

Calendar Year	Graduates Available for Employment	Graduates Employed in Field	\$25,001 - \$30,000	\$30,001 - \$35,000	\$35,001 - \$40,000	\$40,001 - \$45,000	\$45,001 - \$50,000
2019	126	67	2	17	28	2	8
2020	81	42	0	9	13	8	5

Calendar Year	Graduates Available for Employment	Graduates Employed in Field	\$50,001 - \$55,000	\$55,001 - \$60,000	\$60,001 - \$65,000	No Salary Information Reported
2019	126	67	2	4	1	3
2020	81	42	1	3	0	3

A list of sources used to substantiate salary disclosures is available from the school. This information can be obtained upon request from the Career Services Department or Campus Director.

Student's Initials:	Date:	
Initial only after you have h	and sufficient time to read a	nd understand the information



Cost of Education Program

Total charges for the program for students completing on-time in 2020: \$14,340.00. Additional charges may be incurred if the program is not completed on-time.

Total charges for the program for students completing on-time in 2019: \$14,870.00. Additional charges may be incurred if the program is not completed on-time.

Student's Initials:	Date:	
Initial only after you have h	nad sufficient time to read a	nd understand the information.



Federal Student Loan Debt

Calendar	Most recent three	The average amount	The percentage	The percentage of
Year	year cohort default	of federal student	of graduates in	enrolled students in
	rate, as reported by	loan debt of	2019/2020 who	2019/2020 receiving
	the United State	2019/2020 graduates	took out	federal student loans
	Department of	who took out federal	federal student	to pay for this
	Education ¹	student loans at this	loans to pay for	program
		institution	this program	
2019	10%	\$12,982	82%	83%
2020	6.7%	\$7,394	85%	78%

¹The percentage of students who defaulted on their federal student loans is called the Cohort Default Rate (CDR). It shows the percentage of this school's students who were more than 270 days (9 months) behind on their federal student loans within three years of when the first payment was due. This is the most recent CDR reported by the U.S. Department of Education for the OPEID of this institution.

This fact sheet is filed with the Bureau for Private Postsecondary Education. Regardless of any information you may have relating to completion rates, placement rates, starting salaries, or license exam passage rates, this fact sheet contains the information as calculated pursuant to state law.

Any questions a student may have regarding this fact sheet that have not been satisfactorily answered by the institution may be directed to the Bureau for Private Postsecondary Education at 1747 N. Market Blvd. Ste 225 Sacramento, CA 95834 or P.O. Box 980818, West Sacramento, CA 95798-0818, www.bppe.ca.gov, toll-free phone number (888) 370-7589 or fax (916) 263-1897.

Student Name – Print	-	
Student Signature	 Date	
School Official	 Date	



Definitions:

- "Number of Students Who Began the Program" means the number of students who began a program who were scheduled to complete the program within 100% of the published program length within the reporting calendar year and excludes all students who cancelled during the cancellation period.
- "Students Available for Graduation" is the number of students who began the program minus the number of students who have died, been incarcerated, or been called to active military duty.
- "Number of On-time Graduates" is the number of students who completed the program within 100% of the published program length within the reporting calendar year.
- "On-time Completion Rate" is the number of on-time graduates divided by the number of students available for graduation.
- "150% Graduates" is the number of students who completed the program within 150% of the program length (includes on-time graduates).
- "150% Completion Rate" is the number of students who completed the program in the reported calendar year within 150% of the published program length, including on-time graduates, divided by the number of students available for graduation.
- "Graduates Available for Employment" means the number of graduates minus the number of graduates unavailable for employment.
- "Graduates Unavailable for Employment" means the graduates who, after graduation, die, become incarcerated, are called to active military duty, are international students that leave the United States or do not have a visa allowing employment in the United States, or are continuing their education in an accredited or bureau-approved postsecondary institution.
- "Graduates Employed in the Field" means graduates who beginning within six months after a student
 completes the applicable educational program are gainfully employed, whose employment has been
 reported, and for whom the institution has documented verification of employment. For occupations for
 which the state requires passing an examination, the six months period begins after the announcement of
 the examination results for the first examination available after a student completes an applicable
 educational program.
- "Placement Rate Employed in the Field" is calculated by dividing the number of graduates gainfully employed in the field by the number of graduates available for employment.
- "Number of Graduates Taking Exam" is the number of graduates who took the first available exam in the reported calendar year.
- "First Available Exam Date" is the date for the first available exam after a student completed a program.
- "Passage Rate" is calculated by dividing the number of graduates who passed the exam by the number of graduates who took the reported licensing exam.
- "Number Who Passed First Available Exam" is the number of graduates who took and passed the first available licensing exam after completing the program.
- "Salary" is as reported by graduate or graduate's employer.
- "No Salary Information Reported" is the number of graduates for whom, after making reasonable attempts, the school was not able to obtain salary information.



STUDENT'S RIGHT TO CANCEL

- 1. The student has the right to cancel and obtain a refund of charges paid through attendance at the first class session, or the seventh (7th) day after enrollment, whichever is later.
- 2. "Enrollment" as stated in No. 1 above is defined as the execution of an enrollment agreement signed by all required parties.
- 3. To provide all students in the same class with equal time to cancel after beginning the educational program and to comply with the California Bureau for Private Postsecondary Education (BPPE) requirement in No. 1 above, the College extends the cancellation period and requires that students exercise the right to cancel by the seventh (7th) calendar day after their scheduled program start date.
- 4. Students may withdraw from the School at any time after the cancellation period & receive a pro rata refund if they have completed 60 percent or less of the scheduled days in their program's current payment period through the last day of attendance. The refund will be less a registration or administration fee not to exceed \$150.00. If a Student has completed more than 60 percent of the period of attendance for which the Student was charged, the tuition is considered earned & the Student will not receive a refund.
- 5. Cancellation shall occur when the student provides notice of cancellation at the address of their respective campus. This can be communicated by mail, email or hand delivery.
- 6. A cancellation notice, if sent by mail, is effective when deposited in the mail properly addressed with proper postage.
- 7. A cancellation notice need not take any particular form and, however expressed, it is effective if it shows that the student no longer wishes to be bound by the Enrollment Agreement.
- 8. If an enrollment is cancelled, the school will refund any money paid by the student, less a registration/administration fee not to exceed \$150.00, & less deductions for equipment not returned in good condition, within 45 days after the notice of cancellation is received. Textbooks and Chromebooks which have been opened (e.g. shrink wrap removed, or removed from their original packaging) are not returnable and cannot be refunded, regardless of condition.
- 9. Any registration fee is non-refundable if the cancellation request is received more than 3 days after signing the enrollment agreement.
- 10. Upon cancellation, if the student has received Federal Student Financial Aid funds, the student is entitled to a refund of monies not paid from Federal Student Financial Aid program funds.



School Performance Fact Sheet Calendar Years 2019 & 2020

Educational Program: Medical Office Administration Program Length: 9 months

On-Time Completion Rates (Graduation Rates)

Includes data for the two calendar years prior to reporting.

Calendar Year	Number of Students Who Began the Program	Students Available for Graduation	Number of On- Time Graduates	On-Time Completion Rate
2019	19	19	12	63%
2020	8	8	6	75%

Student's Initials:	Date:	
Initial only after you	have had sufficient time to read a	nd understand the information.

Students Completing Within 150% of the Published Program Length

Calendar	Number of Students	Students Available	150% Graduates	150% Completion
Year	Who Began the Program	for Graduation		Rate
2019	19	19	13	68%
2020	8	8	6	75%

Student's Initials:	Date:
Initial only after you have had suf	fficient time to read and understand the information.

Job Placement Rates (includes data for the two calendar years prior to reporting)

Calendar Year	Number of Students Who Began the Program	Number of Graduates	Graduates Available for Employment	Graduates Employed in the Field	Placement Rate % Employed in the Field
2019	19	14	13	9	69%
2020	8	6	6	1	17%

The following information is available upon request from the Career Services Department or Campus Director: a list of the employment positions determined to be within this program's field of study, and used to calculate job placement rates.

Gainfully Employed Categories (includes data for the two calendar years prior to reporting)

Part-Time vs. Full-Time Employment

Calendar Year	Graduate Employed in the Field 20-29 Hours Per Week	Graduates Employed in the Field at Least 30 Hours Per Week	Total Graduates Employed in the Field
2019	0	9	9
2020	0	1	1

Single Position vs. Concurrent Aggregated Position

Calendar Year	Graduates Employed in the Field in a Single Position	Graduates Employed in the Field in Concurrent Aggregated Positions	Total Graduates Employed in the Field
2019	9	0	9
2020	1	0	1

Self-Employed / Freelance Position

Calendar Year	Graduates Employed who are Self Employed or Working Freelance	Total Graduates Employed in the Field
2019	0	9
2020	0	1

Institution Employment

Calendar	Graduates Employed in the Field who are Employed by the	Total Graduates
Year	Institution, an Employer Owned by the Institution, or an Employer who Shares Ownership with the Institution	Employed in the Field
2019	0	9
2020	0	1

Student's Initials:	Date:

Initial only after you have had sufficient time to read and understand the information



License Examination Pass Rates (includes data for the two calendar year prior to reporting)

Calendar Year	Number of Graduates in Calendar Year	Number of Graduates Taking Exam	Number Who Passed First Available Exam	Number Who Failed First Available Exam	Pass Rate		
2019	**	**	**	**	**		
2020	**	**	**	**	**		
**This progr	**This program does not lead to employment requiring licensure.						

Student's Initials: Date:

Initial only after you have had sufficient time to read and understand the information.

Salary and Wage Information (includes data for the two calendar years prior to reporting)

Calendar Year	Graduates Available for Employment	Graduates Employed in Field	\$30,001 - \$35,000	\$35,001 - \$40,000	\$40,001 - \$45,000	\$45,001 - \$50,000
2019	13	9	1	6	0	1
2020	6	1	0	1	0	0

Calendar Year	Graduates Available for Employment	Graduates Employed in Field	\$50,001 - \$55,000	\$55,001 - \$60,000	\$60,001 - \$65,000	No Salary Information Reported
2019	13	9	0	0	1	0
2020	6	1	0	0	0	0

A list of sources used to substantiate salary disclosures is available from the school. This information can be obtained upon request from the Career Services Department or Campus Director.

Student's Initials:	Date:	
Initial only after you have	had sufficient time to read	and understand the information.

Cost of Education Program

Total charges for the program for students completing on-time in 2020: \$13,695.00. Additional charges may be incurred if the program is not completed on-time.

Total charges for the program for students completing on-time in 2019: \$14,225.00. Additional charges may be incurred if the program is not completed on-time.

Student's Initials:	Date:
Initial only ofter you have had suff	ficient time to read and understand the infor

initial only after you have had sufficient time to read and understand the information.



Federal Student Loan Debt

Calendar	Most recent	The average amount	The percentage	The percentage of
Year	three year cohort	of federal student	of graduates in	enrolled students
	default rate, as	loan debt of	2019/2020 who	in 2019/2020
	reported by the	2019/2020 graduates	took out federal	receiving federal
	United State	who took out federal	student loans to	student loans to
	Department of	student loans at this	pay for this	pay for this
	Education ¹	institution	program	program
2019	10%	\$4,580	50%	58%
2020	6.7%	\$8,019	100%	88%

¹The percentage of students who defaulted on their federal student loans is called the Cohort Default Rate (CDR). It shows the percentage of this school's students who were more than 270 days (9 months) behind on their federal student loans within three years of when the first payment was due. This is the most recent CDR reported by the U.S. Department of Education for the OPEID of this institution.

This fact sheet is filed with the Bureau for Private Postsecondary Education. Regardless of any information you may have relating to completion rates, placement rates, starting salaries, or license exam passage rates, this fact sheet contains the information as calculated pursuant to state law.

Any questions a student may have regarding this fact sheet that have not been satisfactorily answered by the institution may be directed to the Bureau for Private Postsecondary Education at 1747 N. Market Blvd. Ste 225 Sacramento, CA 95834 or P.O. Box 980818, West Sacramento, CA 95798-0818, www.bppe.ca.gov, toll-free phone number (888) 370-7589 or fax (916) 263-1897.

Student Name – Print	_	
Student Signature	Date	
School Official		



Definitions:

- "Number of Students Who Began the Program" means the number of students who began a program who were scheduled to complete the program within 100% of the published program length within the reporting calendar year and excludes all students who cancelled during the cancellation period.
- "Students Available for Graduation" is the number of students who began the program minus the number
 of students who have died, been incarcerated, or been called to active military duty.
- "Number of On-time Graduates" is the number of students who completed the program within 100% of the published program length within the reporting calendar year.
- "On-time Completion Rate" is the number of on-time graduates divided by the number of students available for graduation.
- "150% Graduates" is the number of students who completed the program within 150% of the program length (includes on-time graduates).
- "150% Completion Rate" is the number of students who completed the program in the reported calendar
 year within 150% of the published program length, including on-time graduates, divided by the number of
 students available for graduation.
- "Graduates Available for Employment" means the number of graduates minus the number of graduates unavailable for employment.
- "Graduates Unavailable for Employment" means the graduates who, after graduation, die, become
 incarcerated, are called to active military duty, are international students that leave the United States or
 do not have a visa allowing employment in the United States, or are continuing their education in an
 accredited or bureau-approved postsecondary institution.
- "Graduates Employed in the Field" means graduates who beginning within six months after a student
 completes the applicable educational program are gainfully employed, whose employment has been
 reported, and for whom the institution has documented verification of employment. For occupations for
 which the state requires passing an examination, the six months period begins after the announcement of
 the examination results for the first examination available after a student completes an applicable
 educational program.
- "Placement Rate Employed in the Field" is calculated by dividing the number of graduates gainfully employed in the field by the number of graduates available for employment.
- "Number of Graduates Taking Exam" is the number of graduates who took the first available exam in the reported calendar year.
- "First Available Exam Date" is the date for the first available exam after a student completed a program.
- "Passage Rate" is calculated by dividing the number of graduates who passed the exam by the number of graduates who took the reported licensing exam.
- "Number Who Passed First Available Exam" is the number of graduates who took and passed the first available licensing exam after completing the program.
- "Salary" is as reported by graduate or graduate's employer.
- "No Salary Information Reported" is the number of graduates for whom, after making reasonable attempts, the school was not able to obtain salary information.



STUDENT'S RIGHT TO CANCEL

- 1. The student has the right to cancel and obtain a refund of charges paid through attendance at the first class session, or the seventh (7th) day after enrollment, whichever is later.
- 2. "Enrollment" as stated in No. 1 above is defined as the execution of an enrollment agreement signed by all required parties.
- 3. To provide all students in the same class with equal time to cancel after beginning the educational program and to comply with the California Bureau for Private Postsecondary Education (BPPE) requirement in No. 1 above, the College extends the cancellation period and requires that students exercise the right to cancel by the seventh (7th) calendar day after their scheduled program start date.
- 4. Students may withdraw from the School at any time after the cancellation period & receive a pro rata refund if they have completed 60 percent or less of the scheduled days in their program's current payment period through the last day of attendance. The refund will be less a registration or administration fee not to exceed \$150.00. If a Student has completed more than 60 percent of the period of attendance for which the Student was charged, the tuition is considered earned & the Student will not receive a refund.
- 5. Cancellation shall occur when the student provides notice of cancellation at the address of their respective campus. This can be communicated by mail, email or hand delivery.
- 6. A cancellation notice, if sent by mail, is effective when deposited in the mail properly addressed with proper postage.
- 7. A cancellation notice need not take any particular form and, however expressed, it is effective if it shows that the student no longer wishes to be bound by the Enrollment Agreement.
- 8. If an enrollment is cancelled, the school will refund any money paid by the student, less a registration/administration fee not to exceed \$150.00, & less deductions for equipment not returned in good condition, within 45 days after the notice of cancellation is received. Textbooks and Chromebooks which have been opened (e.g. shrink wrap removed, or removed from their original packaging) are not returnable and cannot be refunded, regardless of condition.
- 9. Any registration fee is non-refundable if the cancellation request is received more than 3 days after signing the enrollment agreement.
- 10. Upon cancellation, if the student has received Federal Student Financial Aid funds, the student is entitled to a refund of monies not paid from Federal Student Financial Aid program funds.



School Performance Fact Sheet Calendar Years 2019 & 2020

Educational Program: RN-to-BSN **Program Length:** 40 months

On-Time Completion Rates (Graduation Rates)

Includes data for the two calendar years prior to reporting.

Calendar Year	Number of Students Who Began the Program	Students Available for Graduation	Number of On- Time Graduates	On-Time Completion Rate
2019	7	7	1	14%
2020	14	14	12	86%

Student's Initials:	Date:
Initial only after you have had suffi	icient time to read and understand the information.

Students Completing Within 150% of the Published Program Length

Calendar	Number of Students	Students Available	150% Graduates	150% Completion	
Year	Who Began the Program	for Graduation		Rate	
2019	7	7	2	29%	
2020	14	14	13	93%	

Student's Initial	s:	Date:	
Initial only after	you have had suffici	ent time to read a	and understand the information.

Job Placement Rates (includes data for the two calendar years prior to reporting)

Calendar	Number of Students	Number of	Graduates	Graduates	Placement Rate
Year	Who Began the	Graduates	Available for	Employed in	% Employed in
	Program		Employment	the Field	the Field
2019	7	5	5	2	40%
2020	14	13	13	3	23%

The following information is available upon request from the Career Services Department or Campus Director: a list of the employment positions determined to be within this program's field of study, and used to calculate job placement rates.



Gainfully Employed Categories (includes data for the two calendar years prior to reporting)

Part-Time vs. Full-Time Employment

Calendar Year	Graduates Employed in the Field 20-29 Hours Per Week	Graduates Employed in the Field at Least 30 Hours Per Week	Total Graduates Employed in the Field	
2019	0	2	2	
2020	0	3	3	

Single Position vs. Concurrent Aggregated Position

Calendar Year	Graduates Employed in the Field in a Single Position	Graduates Employed in the Field in Concurrent Aggregated Positions	Total Graduates Employed in the Field
2019	2	0	2
2020	3	0	3

Self-Employed / Freelance Position

Calendar	Graduates Employed who are Self Employed	Total Graduates Employed in the
Year	or Working Freelance	Field
2019	0	2
2020	0	3

Institution Employment

Calendar	Graduates Employed in the Field who are Employed by the	Total Graduates
Year	Institution, an Employer Owned by the Institution, or an	Employed in the
	Employer who Shares Ownership with the Institution	Field
2019	0	2
2020	0	3

Student's Initials:	Date:	

Initial only after you have had sufficient time to read and understand the information



<u>License Examination Pass Rates (includes data for the two calendar year prior to reporting)</u>

Calendar Year	Number of Graduates in Calendar Year	Number of Graduates Taking Exam	Number Who Passed First Available Exam	Number Who Failed First Available Exam	Pass Rate
2019	**	**	**	**	**
2020	**	**	**	**	**

^{**}This is a post-licensure nursing program.

Student's Initials	: Date:	
Initial only after	you have had sufficient ti	me to read and understand the information.

Salary and Wage Information (includes data for the two calendar years prior to reporting)

Calendar Year	Graduates Available for Employment	Graduates Employed in Field	\$70,001 - \$75,000	\$75,001 - \$80,000	\$80,001 - \$85,000	\$80,001 - \$85,000	\$85,001 - \$90,000
2019	5	2	0	0	0	0	0
2020	13	3	0	1	0	0	0

Calendar Year	Graduates Available for Employment	Graduates Employed in Field	\$85,001 - \$90,000	\$90,001 - \$95,000	\$95,001 - \$100,000	\$100,001 - +	No Salary Information Reported
2019	5	2	0	0	0	2	0
2020	13	3	0	0	0	1	1

A list of sources used to substantiate salary disclosures is available from the school. This information can be obtained upon request from the Career Services Department or Campus Director.

Student's Initials:	Date:
Initial only after you have had suffi	icient time to read and understand the information.
	Cost of Education Program
Total charges for the program for st be incurred if the program is not co	cudents completing on-time in 2020: \$22,025.00. Additional charges may mpleted on-time.
Total charges for the program for st be incurred if the program is not co	tudents completing on-time in 2019: \$22,025.00. Additional charges may mpleted on-time.
Student's Initials:	Date:
Initial only after you have had suffi	icient time to read and understand the information.



Federal Student Loan Debt

Calendar	Most recent three	The average	The	The percentage
Year	year cohort	amount of federal	percentage of	of enrolled
	default rate, as	student loan debt	graduates in	students in
	reported by the	of 2019/2020	2019/2020	2019/2020
	United State	graduates who	who took out	receiving
	Department of	took out federal	federal	federal student
	Education ¹	student loans at	student loans	loans to pay for
		this institution	to pay for this	this program
			program	
2019	10%	\$6,783	40%	43%
2020	6.7%	\$8,940	69%	71%

¹The percentage of students who defaulted on their federal student loans is called the Cohort Default Rate (CDR). It shows the percentage of this school's students who were more than 270 days (9 months) behind on their federal student loans within three years of when the first payment was due. This is the most recent CDR reported by the U.S. Department of Education for the OPEID of this institution.

This fact sheet is filed with the Bureau for Private Postsecondary Education. Regardless of any information you may have relating to completion rates, placement rates, starting salaries, or license exam passage rates, this fact sheet contains the information as calculated pursuant to state law.

Any questions a student may have regarding this fact sheet that have not been satisfactorily answered by the institution may be directed to the Bureau for Private Postsecondary Education at 1747 N. Market Blvd. Ste 225 Sacramento, CA 95834 or P.O. Box 980818, West Sacramento, CA 95798-0818, www.bppe.ca.gov, toll-free phone number (888) 370-7589 or fax (916) 263-1897.

Student Name – Print		
Student Signature	Date	
School Official	 Date	



Definitions:

- "Number of Students Who Began the Program" means the number of students who began a program who were scheduled to complete the program within 100% of the published program length within the reporting calendar year and excludes all students who cancelled during the cancellation period.
- "Students Available for Graduation" is the number of students who began the program minus the number of students who have died, been incarcerated, or been called to active military duty.
- "Number of On-time Graduates" is the number of students who completed the program within 100% of the published program length within the reporting calendar year.
- "On-time Completion Rate" is the number of on-time graduates divided by the number of students available for graduation.
- "150% Graduates" is the number of students who completed the program within 150% of the program length (includes on-time graduates).
- "150% Completion Rate" is the number of students who completed the program in the reported calendar year within 150% of the published program length, including on-time graduates, divided by the number of students available for graduation.
- "Graduates Available for Employment" means the number of graduates minus the number of graduates unavailable for employment.
- "Graduates Unavailable for Employment" means the graduates who, after graduation, die, become
 incarcerated, are called to active military duty, are international students that leave the United States or
 do not have a visa allowing employment in the United States, or are continuing their education in an
 accredited or bureau-approved postsecondary institution.
- "Graduates Employed in the Field" means graduates who beginning within six months after a student
 completes the applicable educational program are gainfully employed, whose employment has been
 reported, and for whom the institution has documented verification of employment. For occupations for
 which the state requires passing an examination, the six months period begins after the announcement of
 the examination results for the first examination available after a student completes an applicable
 educational program.
- "Placement Rate Employed in the Field" is calculated by dividing the number of graduates gainfully employed in the field by the number of graduates available for employment.
- "Number of Graduates Taking Exam" is the number of graduates who took the first available exam in the reported calendar year.
- "First Available Exam Date" is the date for the first available exam after a student completed a program.
- "Passage Rate" is calculated by dividing the number of graduates who passed the exam by the number of graduates who took the reported licensing exam.
- "Number Who Passed First Available Exam" is the number of graduates who took and passed the first available licensing exam after completing the program.
- "Salary" is as reported by graduate or graduate's employer.
- "No Salary Information Reported" is the number of graduates for whom, after making reasonable attempts, the school was not able to obtain salary information.

STUDENT'S RIGHT TO CANCEL

- 1. The student has the right to cancel and obtain a refund of charges paid through attendance at the first class session, or the seventh (7th) day after enrollment, whichever is later.
- 2. "Enrollment" as stated in No. 1 above is defined as the execution of an enrollment agreement signed by all required parties.
- 3. To provide all students in the same class with equal time to cancel after beginning the educational program and to comply with the California Bureau for Private Postsecondary Education (BPPE) requirement in No. 1 above, the College extends the cancellation period and requires that students exercise the right to cancel by the seventh (7th) calendar day after their scheduled program start date.
- 4. Students may withdraw from the School at any time after the cancellation period & receive a pro rata refund if they have completed 60 percent or less of the scheduled days in their program's current payment period through the last day of attendance. The refund will be less a registration or administration fee not to exceed \$150.00. If a Student has completed more than 60 percent of the period of attendance for which the Student was charged, the tuition is considered earned & the Student will not receive a refund.
- 5. Cancellation shall occur when the student provides notice of cancellation at the address of their respective campus. This can be communicated by mail, email or hand delivery.
- 6. A cancellation notice, if sent by mail, is effective when deposited in the mail properly addressed with proper postage.
- 7. A cancellation notice need not take any particular form and, however expressed, it is effective if it shows that the student no longer wishes to be bound by the Enrollment Agreement.
- 8. If an enrollment is cancelled, the school will refund any money paid by the student, less a registration/administration fee not to exceed \$150.00, & less deductions for equipment not returned in good condition, within 45 days after the notice of cancellation is received. Textbooks and Chromebooks which have been opened (e.g. shrink wrap removed, or removed from their original packaging) are not returnable and cannot be refunded, regardless of condition.
- 9. Any registration fee is non-refundable if the cancellation request is received more than 3 days after signing the enrollment agreement.
- 10. Upon cancellation, if the student has received Federal Student Financial Aid funds, the student is entitled to a refund of monies not paid from Federal Student Financial Aid program funds.

School Performance Fact Sheet Calendar Years 2019 & 2020

Educational Program: Vocational Nursing Program Lengths: 1620 Hours

On-Time Completion Rates (Graduation Rates)

Includes data for the two calendar years prior to reporting.

Calendar Year	Number of Students Who Began the Program	Students Available for Graduation	Number of On- Time Graduates	On-Time Completion Rate
2019	224	224	109	49%
2020	226	226	142	63%

i cai	Who began the Hobrani	TOT GTAGAGGOTT		completion rate
2019	224	224	109	49%
2020	226	226	142	63%

Student's initials:	Date:	

Initial only after you have had sufficient time to read and understand the information.

Students Completing Within 150% of the Published Program Length

Calendar	Number of Students	Students Available	150% Graduates	150% Completion	
Year	Who Began the Program	for Graduation		Rate	
2019	224	224	151	67%	
2020	226	226	169	75%	

Carrala mada Induiada.	Data.	
Student's Initials:	Date:	

Initial only after you have had sufficient time to read and understand the information.

Job Placement Rates (includes data for the two calendar years prior to reporting)

Calendar Year	Number of Students Who Began the Program	Number of Graduates	Graduates Available for Employment	Graduates Employed in the Field	Placement Rate % Employed in the Field
2019	224	157	152	102	67%
2020	226	173	164	110	67%

The following information is available upon request from the Career Services Department or Campus Director: a list of the employment positions determined to be within this program's field of study, and used to calculate job placement rates.



Gainfully Employed Categories (includes data for the two calendar years prior to reporting)

Part-Time vs. Full-Time Employment

Calendar Year	Graduate Employed in the Field 20-29 Hours Per Week	Graduates Employed in the Field at Least 30 Hours Per Week	Total Graduates Employed in the Field
2019	9	93	102
2020	7	103	110

Single Position vs. Concurrent Aggregated Position

Calendar Year	Graduates Employed in the Field in a Single Position	Graduates Employed in the Field in Concurrent Aggregated Positions	Total Graduates Employed in the Field
2019	102	0	102
2020	110	0	110

Self-Employed / Freelance Position

Calendar Year	Graduates Employed who are Self Employed or Working Freelance	Total Graduates Employed in the Field
2019	0	102
2020	0	110

Institution Employment

Calendar Year	Graduates Employed in the Field who are Employed by the Institution, an Employer Owned by the Institution, or an Employer who Shares Ownership with the Institution	Total Graduates Employed in the Field
2019	0	102
2020	0	110

Student's Initials:	Date:
---------------------	-------

Initial only after you have had sufficient time to read and understand the information



<u>License Examination Pass Rates (includes data for the two calendar year prior to reporting)</u>

Calendar Year	Number of Graduates in Calendar Year	Number of Graduates Taking Exam	Number Who Passed First Available Exam	Number Who Failed First Available Exam	Pass Rate
2019	157	143	130	13	91%
2020	173	147	128	19	87%

Licensure examination passage data is not available from the state agency administering the examination. We are unable to collect data from 40 graduates.

Student's Initials:	Date:	
Initial only after you have had	ufficient time to read and understand the inform	nation



Salary and Wage Information (includes data for the two calendar years prior to reporting)

Calendar Year	Graduates Available for Employment	Graduates Employed in Field	\$40,001 - \$45,000	\$45,001 - \$50,000	\$50,001 - \$55,000	\$55,001 - \$60,000	\$60,001 - \$65,000
2019	152	102	2	5	11	33	22
2020	165	110	0	1	9	17	34

Calendar Year	Graduates Available for Employment	Graduates Employed in Field	\$65,001 - \$70,000	\$70,001 - \$75,000	\$75,001 - \$80,000	\$80,001 - \$85,000	\$85,001 - \$90,000
2019	152	102	11	7	1	3	1
2020	165	110	15	9	4	16	0

Calendar	Graduates	Graduates	\$90,001	\$95,001	\$100,00	No Salary
Year	Available for	Employed in	-	-	-	Information
Teal	Employment	Field	\$95,000	\$100,000	+	Reported
2019	152	102	0	0	1	5
2020	165	110	1	0	2	2

A list of sources used to substantiate salary disclosures is available from the school. This information can be obtained upon request from the Career Services Department or Campus Director.

Student's Initials:	Date:	
Initial only after you have	had sufficient time to rea	d and understand the information.



Cost of Education Program

Total charges for the program for students completing on-time in 2020: \$36,334.00. Additional charges may be incurred if the program is not completed on-time.

Total charges for the program is no	•	•	\$36,254.00.	Additional c	harges may
Student's Initials:	Date:				

Initial only after you have had sufficient time to read and understand the information.



Federal Student Loan Debt

Calendar	Most recent	The average	The percentage	The percentage
Year	three year	amount of federal	of graduates in	of enrolled
	cohort default	student loan debt of	2019/2020 who	students in
	rate, as	2019/2020	took out	2019/2020
	reported by the	graduates who took	federal student	receiving federal
	United State	out federal student	loans to pay for	student loans to
	Department of	loans at this	this program	pay for this
	Education ¹	institution		program
2019	10%	\$15,393	86%	83%
2020	6.7%	\$16,933	84%	82%

¹The percentage of students who defaulted on their federal student loans is called the Cohort Default Rate (CDR). It shows the percentage of this school's students who were more than 270 days (9 months) behind on their federal student loans within three years of when the first payment was due. This is the most recent CDR reported by the U.S. Department of Education for the OPEID of this institution.

This fact sheet is filed with the Bureau for Private Postsecondary Education. Regardless of any information you may have relating to completion rates, placement rates, starting salaries, or license exam passage rates, this fact sheet contains the information as calculated pursuant to state law.

Any questions a student may have regarding this fact sheet that have not been satisfactorily answered by the institution may be directed to the Bureau for Private Postsecondary Education at 1747 N. Market Blvd. Ste 225 Sacramento, CA 95834 or P.O. Box 980818, West Sacramento, CA 95798-0818, www.bppe.ca.gov, toll-free phone number (888) 370-7589 or fax (916) 263-1897.

Student Name – Print		
Student Signature	Date	
School Official	Date	



Definitions:

- "Number of Students Who Began the Program" means the number of students who began a program
 who were scheduled to complete the program within 100% of the published program length within the
 reporting calendar year and excludes all students who cancelled during the cancellation period.
- "Students Available for Graduation" is the number of students who began the program minus the number
 of students who have died, been incarcerated, or been called to active military duty.
- "Number of On-time Graduates" is the number of students who completed the program within 100% of the published program length within the reporting calendar year.
- "On-time Completion Rate" is the number of on-time graduates divided by the number of students available for graduation.
- "150% Graduates" is the number of students who completed the program within 150% of the program length (includes on-time graduates).
- "150% Completion Rate" is the number of students who completed the program in the reported calendar
 year within 150% of the published program length, including on-time graduates, divided by the number of
 students available for graduation.
- "Graduates Available for Employment" means the number of graduates minus the number of graduates unavailable for employment.
- "Graduates Unavailable for Employment" means the graduates who, after graduation, die, become
 incarcerated, are called to active military duty, are international students that leave the United States or
 do not have a visa allowing employment in the United States, or are continuing their education in an
 accredited or bureau-approved postsecondary institution.
- "Graduates Employed in the Field" means graduates who beginning within six months after a student
 completes the applicable educational program are gainfully employed, whose employment has been
 reported, and for whom the institution has documented verification of employment. For occupations for
 which the state requires passing an examination, the six months period begins after the announcement of
 the examination results for the first examination available after a student completes an applicable
 educational program.
- "Placement Rate Employed in the Field" is calculated by dividing the number of graduates gainfully employed in the field by the number of graduates available for employment.
- "Number of Graduates Taking Exam" is the number of graduates who took the first available exam in the reported calendar year.
- "First Available Exam Date" is the date for the first available exam after a student completed a program.
- "Passage Rate" is calculated by dividing the number of graduates who passed the exam by the number of graduates who took the reported licensing exam.
- "Number Who Passed First Available Exam" is the number of graduates who took and passed the first available licensing exam after completing the program.
- "Salary" is as reported by graduate or graduate's employer.
- "No Salary Information Reported" is the number of graduates for whom, after making reasonable attempts, the school was not able to obtain salary information.



STUDENT'S RIGHT TO CANCEL

- 1. The student has the right to cancel and obtain a refund of charges paid through attendance at the first class session, or the seventh (7th) day after enrollment, whichever is later.
- 2. "Enrollment" as stated in No. 1 above is defined as the execution of an enrollment agreement signed by all required parties.
- 3. To provide all students in the same class with equal time to cancel after beginning the educational program and to comply with the California Bureau for Private Postsecondary Education (BPPE) requirement in No. 1 above, the College extends the cancellation period and requires that students exercise the right to cancel by the seventh (7th) calendar day after their scheduled program start date.
- 4. Students may withdraw from the School at any time after the cancellation period & receive a pro rata refund if they have completed 60 percent or less of the scheduled days in their program's current payment period through the last day of attendance. The refund will be less a registration or administration fee not to exceed \$150.00. If a Student has completed more than 60 percent of the period of attendance for which the Student was charged, the tuition is considered earned & the Student will not receive a refund.
- 5. Cancellation shall occur when the student provides notice of cancellation at the address of their respective campus. This can be communicated by mail, email or hand delivery.
- 6. A cancellation notice, if sent by mail, is effective when deposited in the mail properly addressed with proper postage.
- 7. A cancellation notice need not take any particular form and, however expressed, it is effective if it shows that the student no longer wishes to be bound by the Enrollment Agreement.
- 8. If an enrollment is cancelled, the school will refund any money paid by the student, less a registration/administration fee not to exceed \$150.00, & less deductions for equipment not returned in good condition, within 45 days after the notice of cancellation is received. Textbooks and Chromebooks which have been opened (e.g. shrink wrap removed, or removed from their original packaging) are not returnable and cannot be refunded, regardless of condition.
- 9. Any registration fee is non-refundable if the cancellation request is received more than 3 days after signing the enrollment agreement.
- 10. Upon cancellation, if the student has received Federal Student Financial Aid funds, the student is entitled to a refund of monies not paid from Federal Student Financial Aid program funds.



School Performance Fact Sheet Calendar Years 2019 & 2020

Educational Program: Vocational Nursing Prerequisite Course Program Length: 1 month

On-Time Completion Rates (Graduation Rates)

Includes data for the two calendar years prior to reporting.

Calendar Year	Number of Students Who Began the Program	Students Available for Graduation	Number of On- Time Graduates	On-Time Completion Rate
2019	260	260	232	89%
2020	381	381	346	91%

Student's Initials:	Date:
Initial only after you have had suffic	ient time to read and understand the information.

Students Completing Within 150% of the Published Program Length

Calendar	Number of Students	Students Available	150% Graduates	150% Completion
Year	Who Began the Program	for Graduation		Rate
2019	260	260	232	89%
2020	381	381	345	91%

Student's Initials:	Date:
Initial only after you have had sufficient	ent time to read and understand the information.

Job Placement Rates (includes data for the two calendar years prior to reporting)

Calendar Year	Number of Students Who Began the Program	Number of Graduates	Graduates Available for Employment	Graduates Employed in the Field	Placement Rate % Employed in the Field
2019	260	232	232	0	0
2020	381	346	346	0	0

As an avocational course required for admission to the Vocational Nursing program, this course does not lead to employment. The following information is available upon request from the Career Services Department or Campus Director: a list of the employment positions determined to be within this program's field of study, and used to calculate job placement rates.



Gainfully Employed Categories (includes data for the two calendar years prior to reporting)

Part-Time vs. Full-Time Employment

Calendar Year	Graduate Employed in the Field 20-29 Hours Per Week	Graduates Employed in the Field at Least 30 Hours Per Week	Total Graduates Employed in the Field
2019	0	0	0
2020	0	0	0

Single Position vs. Concurrent Aggregated Position

Calendar Year	Graduates Employed in the Field in a Single Position	Graduates Employed in the Field in Concurrent Aggregated Positions	Total Graduates Employed in the Field
2019	0	0	0
2020	0	0	0

Self-Employed / Freelance Position

Calendar Year	Graduates Employed who are Self Employed or Working Freelance	Total Graduates Employed in the Field
2019	0	0
2020	0	0

Institution Employment

Calendar Year	Graduates Employed in the Field who are Employed by the Institution, an Employer Owned by the Institution, or an Employer who Shares Ownership with the Institution	Total Graduates Employed in the Field
2019	0	0
2020	0	0

Student's Initials:	Date:	
Initial only after you have h	had sufficient time to read	and understand the information

License Examination Pass Rates (includes data for the two calendar year prior to reporting)

Calendar Year	Number of Graduates in Calendar Year	Number of Graduates Taking Exam	Number Who Passed First Available Exam	Number Who Failed First Available Exam	Pass Rate
2019	**	**	**	**	**
2020	**	**	**	**	**

THIS PLOSI	ani does not lead	u to employmer	it requiring	g licerisure.				
Student's In	itials:	Date: _						
Initial only a	after you have ha	ad sufficient tim	ne to read a	and unders	tand the i	nformation	1.	
, , ,	,							
alary and \	Nage Informat	tion <i>(includes</i>	data for	the two	<u>calendar</u>	years pri	or to reportin	<u>g)</u>
	Graduates	Graduates	\$20,001	\$35,001	\$40,001	\$45,001	No Salary	1
Calendar	Available for	Employed in	-	-	-	-	Information	
Year	Employment	Field	\$35,000	\$40,000	\$45,000	\$50,000	Reported	
2019	275	0	0	0	0	0	0	_
2020	346	0	0	0	0	0	0	
	itials:				tand the i	nformation	ı .	
		Cost o	of Educat	ion Progr	<u>am</u>			
	es for the progran			on-time in	2020: \$1,6	55.00. Add	itional charges	may be
_	es for the programe ne program is no			on-time in	2019: \$1,0	655.00. Ad	ditional charges	s may b
Student's In	itials:	Date: _						
Initial only a	ofter vou have ha	nd sufficient tim	e to read a	and unders	tand the i	nformation	1 _	



Federal Student Loan Debt

Calendar	Most recent	The average	The percentage of	The percentage of
Year	three year	amount of federal	graduates in	enrolled students
	cohort default	student loan debt	2019/2020 who	in 2019/2020
	rate, as reported	of 2019/2020	took out federal	receiving federal
	by the United	graduates who	student loans to	student loans to
	State	took out federal	pay for this	pay for this
	Department of	student loans at	program	program
	Education ¹	this institution		
2019	10%	\$0	0%	0%
2020	6.7%	\$0	0%	0%

¹The percentage of students who defaulted on their federal student loans is called the Cohort Default Rate (CDR). It shows the percentage of this school's students who were more than 270 days (9 months) behind on their federal student loans within three years of when the first payment was due. This is the most recent CDR reported by the U.S. Department of Education for the OPEID of this institution.

This fact sheet is filed with the Bureau for Private Postsecondary Education. Regardless of any information you may have relating to completion rates, placement rates, starting salaries, or license exam passage rates, this fact sheet contains the information as calculated pursuant to state law.

Any questions a student may have regarding this fact sheet that have not been satisfactorily answered by the institution may be directed to the Bureau for Private Postsecondary Education at 1747 N. Market Blvd. Ste 225 Sacramento, CA 95834 or P.O. Box 980818, West Sacramento, CA 95798-0818, www.bppe.ca.gov, toll-free phone number (888) 370-7589 or fax (916) 263-1897.

Student Name – Print		
Student Signature	Date	
School Official	Date	



Definitions:

- "Number of Students Who Began the Program" means the number of students who began a program who were scheduled to complete the program within 100% of the published program length within the reporting calendar year and excludes all students who cancelled during the cancellation period.
- "Students Available for Graduation" is the number of students who began the program minus the number of students who have died, been incarcerated, or been called to active military duty.
- "Number of On-time Graduates" is the number of students who completed the program within 100% of the published program length within the reporting calendar year.
- "On-time Completion Rate" is the number of on-time graduates divided by the number of students available for graduation.
- "150% Graduates" is the number of students who completed the program within 150% of the program length (includes on-time graduates).
- "150% Completion Rate" is the number of students who completed the program in the reported calendar year within 150% of the published program length, including on-time graduates, divided by the number of students available for graduation.
- "Graduates Available for Employment" means the number of graduates minus the number of graduates unavailable for employment.
- "Graduates Unavailable for Employment" means the graduates who, after graduation, die, become
 incarcerated, are called to active military duty, are international students that leave the United States or
 do not have a visa allowing employment in the United States, or are continuing their education in an
 accredited or bureau-approved postsecondary institution.
- "Graduates Employed in the Field" means graduates who beginning within six months after a student
 completes the applicable educational program are gainfully employed, whose employment has been
 reported, and for whom the institution has documented verification of employment. For occupations for
 which the state requires passing an examination, the six months period begins after the announcement of
 the examination results for the first examination available after a student completes an applicable
 educational program.
- "Placement Rate Employed in the Field" is calculated by dividing the number of graduates gainfully employed in the field by the number of graduates available for employment.
- "Number of Graduates Taking Exam" is the number of graduates who took the first available exam in the reported calendar year.
- "First Available Exam Date" is the date for the first available exam after a student completed a program.
- "Passage Rate" is calculated by dividing the number of graduates who passed the exam by the number of graduates who took the reported licensing exam.
- "Number Who Passed First Available Exam" is the number of graduates who took and passed the first available licensing exam after completing the program.
- "Salary" is as reported by graduate or graduate's employer.
- "No Salary Information Reported" is the number of graduates for whom, after making reasonable attempts, the school was not able to obtain salary information.



STUDENT'S RIGHT TO CANCEL

- 1. The student has the right to cancel and obtain a refund of charges paid through attendance at the first class session, or the seventh (7th) day after enrollment, whichever is later.
- 2. "Enrollment" as stated in No. 1 above is defined as the execution of an enrollment agreement signed by all required parties.
- 3. To provide all students in the same class with equal time to cancel after beginning the educational program and to comply with the California Bureau for Private Postsecondary Education (BPPE) requirement in No. 1 above, the College extends the cancellation period and requires that students exercise the right to cancel by the seventh (7th) calendar day after their scheduled program start date.
- 4. Students may withdraw from the School at any time after the cancellation period & receive a pro rata refund if they have completed 60 percent or less of the scheduled days in their program's current payment period through the last day of attendance. The refund will be less a registration or administration fee not to exceed \$150.00. If a Student has completed more than 60 percent of the period of attendance for which the Student was charged, the tuition is considered earned & the Student will not receive a refund.
- 5. Cancellation shall occur when the student provides notice of cancellation at the address of their respective campus. This can be communicated by mail, email or hand delivery.
- 6. A cancellation notice, if sent by mail, is effective when deposited in the mail properly addressed with proper postage.
- 7. A cancellation notice need not take any particular form and, however expressed, it is effective if it shows that the student no longer wishes to be bound by the Enrollment Agreement.
- 8. If an enrollment is cancelled, the school will refund any money paid by the student, less a registration/administration fee not to exceed \$150.00, & less deductions for equipment not returned in good condition, within 45 days after the notice of cancellation is received. Textbooks and Chromebooks which have been opened (e.g. shrink wrap removed, or removed from their original packaging) are not returnable and cannot be refunded, regardless of condition.
- 9. Any registration fee is non-refundable if the cancellation request is received more than 3 days after signing the enrollment agreement.
- 10. Upon cancellation, if the student has received Federal Student Financial Aid funds, the student is entitled to a refund of monies not paid from Federal Student Financial Aid program funds.



School Performance Fact Sheet Calendar Years 2019 & 2020

Educational Program: Dental Assisting Program Length: 10 months

On-Time Completion Rates (Graduation Rates)

Includes data for the two calendar years prior to reporting.

Calendar Year	Number of Students Who Began the Program	Students Available for Graduation	Number of On- Time Graduates	On-Time Completion Rate
2019	25	25	16	64%
2020	26	26	11	42%

Student's Initials:	Date:	
Initial only after you have	had sufficient time to read:	and understand the information

Students Completing Within 150% of the Published Program Length

Calendar	Number of Students	Students Available	150% Graduates	150% Completion
Year	Who Began the Program	for Graduation		Rate
2019	25	25	18	72%
2020	26	26	17	65%

Student's initials:	Date:	
Initial only after you have ha	d sufficient time to read ar	nd understand the information.

Job Placement Rates (includes data for the two calendar years prior to reporting)

Calendar Year	Number of Students Who Began the Program	Number of Graduates	Graduates Available for Employment	Graduates Employed in the Field	Placement Rate % Employed in the Field
2019	25	18	18	16	89%
2020	26	19	19	16	84%

The following information is available upon request from the Career Services Department or Campus Director: a list of the employment positions determined to be within this program's field of study, and used to calculate job placement rates.



Gainfully Employed Categories (includes data for the two calendar years prior to reporting)

Part-Time vs. Full-Time Employment

Calendar Year	Graduates Employed in the Field 20-29 Hours Per Week	Graduates Employed in the Field at Least 30 Hours Per Week	Total Graduates Employed in the Field
2019	0	16	16
2020	0	16	16

Single Position vs. Concurrent Aggregated Position

Calendar Year	Graduates Employed in the Field in a Single Position	Graduates Employed in the Field in Concurrent Aggregated Positions	Total Graduates Employed in the Field
2019	16	0	16
2020	16	0	16

Self-Employed / Freelance Position

Calendar Year	Graduates Employed who are Self Employed or Working Freelance	Total Graduates Employed in the Field
2019	0	16
2020	0	16

Institution Employment

Calendar Year	Graduates Employed in the Field who are Employed by the Institution, an Employer Owned by the Institution, or an	Total Graduates Employed in the
	Employer who Shares Ownership with the Institution	Field
2019	0	16
2020	0	16

Student's Initials: Date:
Student's Initials: Date:

Initial only after you have had sufficient time to read and understand the information



<u>License Examination Pass Rates (includes data for the two calendar year prior to reporting)</u>

Calendar Year	Number of Graduates in Calendar Year	Number of Graduates Taking Exam	Number Who Passed First Available Exam	Number Who Failed First Available Exam	Pass Rate		
2019	**	**	**	**	**		
2020	**	**	**	**	**		
**This program does not lead to employment requiring licensure.							

Student's Ini	itials:	Date: _					
nitial only a	fter you have ha	nd sufficient tim	e to read a	and unders	tand the i	nformation	1.
lary and V	Vage Informat	tion <i>(includes</i>	data for	the two	<u>calendar</u>	years prid	or to reportin
	Graduates	Graduates	\$20,001	\$25,001	\$30,001	\$35,001	No Salary
Calendar	Available for	Employed in	-	-	-	-	Information
Year	Employment	Field	\$25,000	\$30,000	\$35,000	\$40,000	Reported
2019	18	16	1	4	7	4	0
2020	19	16	0	5	8	3	0
iitial only a	fter you have ha	id sufficient tim	e to read a	and unders	tand the i	nformation).
		Cost o	of Educat	ion Progr	<u>am</u>		
_	s for the progran f the program is			on-time in	2020: \$15	,980.00. A	dditional charge
_	s for the progran f the program is		-	on-time in	2019: \$15	,980.00. A	dditional charge
Student's Ini	tials:	Date: _					

Initial only after you have had sufficient time to read and understand the information.



Federal Student Loan Debt

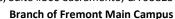
Calendar	Most recent three	The average amount	The percentage of	The percentage of
Year	year cohort default	of federal student loan	graduates in	enrolled students in
	rate, as reported by	debt of 2019/2020	2019/2020 who took	2019/2020 receiving
	the United State	graduates who took	out federal student	federal student
	Department of	out federal student	loans to pay for this	loans to pay for this
	Education ¹	loans at this institution	program	program
2019	10%	\$8,187	100%	100%
2020	6.7%	\$7,014	79%	77%

¹The percentage of students who defaulted on their federal student loans is called the Cohort Default Rate (CDR). It shows the percentage of this school's students who were more than 270 days (9 months) behind on their federal student loans within three years of when the first payment was due. This is the most recent CDR reported by the U.S. Department of Education for the OPEID of this institution

This fact sheet is filed with the Bureau for Private Postsecondary Education. Regardless of any information you may have relating to completion rates, placement rates, starting salaries, or license exam passage rates, this fact sheet contains the information as calculated pursuant to state law.

Any questions a student may have regarding this fact sheet that have not been satisfactorily answered by the institution may be directed to the Bureau for Private Postsecondary Education at 1747 N. Market Blvd. Ste 225 Sacramento, CA 95834 or P.O. Box 980818, West Sacramento, CA 95798-0818, www.bppe.ca.gov, toll-free phone number (888) 370-7589 or fax (916) 263-1897.

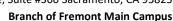
Student Name – Print		
Student Signature	Date	
School Official	 Date	





Definitions:

- "Number of Students Who Began the Program" means the number of students who began a program
 who were scheduled to complete the program within 100% of the published program length within the
 reporting calendar year and excludes all students who cancelled during the cancellation period.
- "Students Available for Graduation" is the number of students who began the program minus the number of students who have died, been incarcerated, or been called to active military duty.
- "Number of On-time Graduates" is the number of students who completed the program within 100% of the published program length within the reporting calendar year.
- "On-time Completion Rate" is the number of on-time graduates divided by the number of students available for graduation.
- "150% Graduates" is the number of students who completed the program within 150% of the program length (includes on-time graduates).
- "150% Completion Rate" is the number of students who completed the program in the reported calendar year within 150% of the published program length, including on-time graduates, divided by the number of students available for graduation.
- "Graduates Available for Employment" means the number of graduates minus the number of graduates unavailable for employment.
- "Graduates Unavailable for Employment" means the graduates who, after graduation, die, become
 incarcerated, are called to active military duty, are international students that leave the United States or
 do not have a visa allowing employment in the United States, or are continuing their education in an
 accredited or bureau-approved postsecondary institution.
- "Graduates Employed in the Field" means graduates who beginning within six months after a student
 completes the applicable educational program are gainfully employed, whose employment has been
 reported, and for whom the institution has documented verification of employment. For occupations for
 which the state requires passing an examination, the six months period begins after the announcement of
 the examination results for the first examination available after a student completes an applicable
 educational program.
- "Placement Rate Employed in the Field" is calculated by dividing the number of graduates gainfully employed in the field by the number of graduates available for employment.
- "Number of Graduates Taking Exam" is the number of graduates who took the first available exam in the reported calendar year.
- "First Available Exam Date" is the date for the first available exam after a student completed a program.
- "Passage Rate" is calculated by dividing the number of graduates who passed the exam by the number of graduates who took the reported licensing exam.
- "Number Who Passed First Available Exam" is the number of graduates who took and passed the first available licensing exam after completing the program.
- "Salary" is as reported by graduate or graduate's employer.
- "No Salary Information Reported" is the number of graduates for whom, after making reasonable attempts, the school was not able to obtain salary information.





STUDENT'S RIGHT TO CANCEL

- 1. The student has the right to cancel and obtain a refund of charges paid through attendance at the first class session, or the seventh (7th) day after enrollment, whichever is later.
- 2. "Enrollment" as stated in No. 1 above is defined as the execution of an enrollment agreement signed by all required parties.
- 3. To provide all students in the same class with equal time to cancel after beginning the educational program and to comply with the California Bureau for Private Postsecondary Education (BPPE) requirement in No. 1 above, the College extends the cancellation period and requires that students exercise the right to cancel by the seventh (7th) calendar day after their scheduled program start date.
- 4. Students may withdraw from the School at any time after the cancellation period & receive a pro rata refund if they have completed 60 percent or less of the scheduled days in their program's current payment period through the last day of attendance. The refund will be less a registration or administration fee not to exceed \$150.00. If a Student has completed more than 60 percent of the period of attendance for which the Student was charged, the tuition is considered earned & the Student will not receive a refund.
- 5. Cancellation shall occur when the student provides notice of cancellation at the address of their respective campus. This can be communicated by mail, email or hand delivery.
- 6. A cancellation notice, if sent by mail, is effective when deposited in the mail properly addressed with proper postage.
- 7. A cancellation notice need not take any particular form and, however expressed, it is effective if it shows that the student no longer wishes to be bound by the Enrollment Agreement.
- 8. If an enrollment is cancelled, the school will refund any money paid by the student, less a registration/administration fee not to exceed \$150.00, & less deductions for equipment not returned in good condition, within 45 days after the notice of cancellation is received. Textbooks and Chromebooks which have been opened (e.g. shrink wrap removed, or removed from their original packaging) are not returnable and cannot be refunded, regardless of condition.
- 9. Any registration fee is non-refundable if the cancellation request is received more than 3 days after signing the enrollment agreement.
- 10. Upon cancellation, if the student has received Federal Student Financial Aid funds, the student is entitled to a refund of monies not paid from Federal Student Financial Aid program funds.





School Performance Fact Sheet Calendar Years 2019 & 2020

Educational Program: Information Technology **Program Length:** 9 months

On-Time Completion Rates (Graduation Rates)

Includes data for the two calendar years prior to reporting.

Calendar Year	Number of Students Who Began the Program	Students Available for Graduation	Number of On- Time Graduates	On-Time Completion Rate
2019	11	11	2	18%
2020	0	0	0	0%

Student's Initials:	Date:
Initial only after you have had suffic	cient time to read and understand the information.

Students Completing Within 150% of the Published Program Length

Calendar	Number of Students	Students Available	150% Graduates	150% Completion
Year	Who Began the Program	for Graduation		Rate
2019	11	11	3	27%
2020	0	0	0	0%

Student's Initials:	Date:	
Initial only after you have h	ad sufficient time to read and	d understand the information.

Job Placement Rates (includes data for the two calendar years prior to reporting)

Calendar Year	Number of Students Who Began the Program	Number of Graduates	Graduates Available for Employment	Graduates Employed in the Field	Placement Rate % Employed in the Field
2019	11	3	3	1	33%
2020	0	0	0	0	0%

The following information is available upon request from the Career Services Department or Campus Director: a list of the employment positions determined to be within this program's field of study, and used to calculate job placement rates.



Gainfully Employed Categories (includes data for the two calendar years prior to reporting)

Part-Time vs. Full-Time Employment

Calendar	Graduates Employed in the	Graduates Employed in the Field	Total Graduates
Year	Field 20-29 Hours Per Week	at Least 30 Hours Per Week	Employed in the Field
2019	1	0	1
2020	0	0	0

Single Position vs. Concurrent Aggregated Position

Calendar Year	Graduates Employed in the Field in a Single Position	Graduates Employed in the Field in Concurrent Aggregated Positions	Total Graduates Employed in the Field
2019	1	0	1
2020	0	0	0

Self-Employed / Freelance Position

Calendar	Graduates Employed who are Self Employed	Total Graduates Employed in the
Year	or Working Freelance	Field
2019	0	1
2020	0	0

Institution Employment

Calendar Year	Graduates Employed in the Field who are Employed by the Institution, an Employer Owned by the Institution, or an Employer who Shares Ownership with the Institution	Total Graduates Employed in the Field
2019	0	1
2020	0	0

Student's Initials:	Date:	

Initial only after you have had sufficient time to read and understand the information



<u>License Examination Pass Rates (includes data for the two calendar year prior to reporting)</u>

Calendar Year	Number of Graduates in Calendar Year	Number of Graduates Taking Exam	Number Who Passed First Available Exam	Number Who Failed First Available Exam	Pass Rate
2019	**	**	**	**	**
2020	**	**	**	**	**

**This progr	am does not lead	d to employmer	nt requiring	g licensure.				_
Student's Ini	itials:	Date: _		_				
·	fter you have ha							a)
Calendar Year	Graduates Available for Employment	Graduates Employed in Field	\$20,001	\$25,001 -	\$30,001	\$35,001 -	No Salary Information Reported	<u>97</u>
2019	3	1	0	1	0	0	0	
2020	0	0	0	0	0	0	0	
Initial only a	fter you have ha			and unders		nformation	ı .	
be incurred i	s for the progran f the program is s for the progran	not completed	on-time.				_	
Student's Ini	f the program is itials: fter you have ha	Date: _			tand the i	oformation		



Federal Student Loan Debt

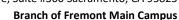
Calendar	Most recent three	The average amount	The percentage of	The percentage of
Year	year cohort default	of federal student loan	graduates in	enrolled students in
	rate, as reported by	debt of 2019/2020	2019/2020 who took	2019/2020 receiving
	the United State	graduates who took	out federal student	federal student
	Department of	out federal student	loans to pay for this	loans to pay for this
	Education ¹	loans at this institution	program	program
2019	10%	\$9,981	67%	64%
2020	6.7%	\$0	0%	0%

¹The percentage of students who defaulted on their federal student loans is called the Cohort Default Rate (CDR). It shows the percentage of this school's students who were more than 270 days (9 months) behind on their federal student loans within three years of when the first payment was due. This is the most recent CDR reported by the U.S. Department of Education for the OPEID of this institution.

This fact sheet is filed with the Bureau for Private Postsecondary Education. Regardless of any information you may have relating to completion rates, placement rates, starting salaries, or license exam passage rates, this fact sheet contains the information as calculated pursuant to state law.

Any questions a student may have regarding this fact sheet that have not been satisfactorily answered by the institution may be directed to the Bureau for Private Postsecondary Education at 1747 N. Market Blvd. Ste 225 Sacramento, CA 95834 or P.O. Box 980818, West Sacramento, CA 95798-0818, www.bppe.ca.gov, toll-free phone number (888) 370-7589 or fax (916) 263-1897.

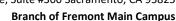
Student Name – Print		
Student Signature	Date	
School Official	 Date	





Definitions:

- "Number of Students Who Began the Program" means the number of students who began a program who were scheduled to complete the program within 100% of the published program length within the reporting calendar year and excludes all students who cancelled during the cancellation period.
- "Students Available for Graduation" is the number of students who began the program minus the number of students who have died, been incarcerated, or been called to active military duty.
- "Number of On-time Graduates" is the number of students who completed the program within 100% of the published program length within the reporting calendar year.
- "On-time Completion Rate" is the number of on-time graduates divided by the number of students available for graduation.
- "150% Graduates" is the number of students who completed the program within 150% of the program length (includes on-time graduates).
- "150% Completion Rate" is the number of students who completed the program in the reported calendar year within 150% of the published program length, including on-time graduates, divided by the number of students available for graduation.
- "Graduates Available for Employment" means the number of graduates minus the number of graduates unavailable for employment.
- "Graduates Unavailable for Employment" means the graduates who, after graduation, die, become
 incarcerated, are called to active military duty, are international students that leave the United States or
 do not have a visa allowing employment in the United States, or are continuing their education in an
 accredited or bureau-approved postsecondary institution.
- "Graduates Employed in the Field" means graduates who beginning within six months after a student
 completes the applicable educational program are gainfully employed, whose employment has been
 reported, and for whom the institution has documented verification of employment. For occupations for
 which the state requires passing an examination, the six months period begins after the announcement of
 the examination results for the first examination available after a student completes an applicable
 educational program.
- "Placement Rate Employed in the Field" is calculated by dividing the number of graduates gainfully employed in the field by the number of graduates available for employment.
- "Number of Graduates Taking Exam" is the number of graduates who took the first available exam in the reported calendar year.
- "First Available Exam Date" is the date for the first available exam after a student completed a program.
- "Passage Rate" is calculated by dividing the number of graduates who passed the exam by the number of graduates who took the reported licensing exam.
- "Number Who Passed First Available Exam" is the number of graduates who took and passed the first available licensing exam after completing the program.
- "Salary" is as reported by graduate or graduate's employer.
- "No Salary Information Reported" is the number of graduates for whom, after making reasonable attempts, the school was not able to obtain salary information.





STUDENT'S RIGHT TO CANCEL

- 1. The student has the right to cancel and obtain a refund of charges paid through attendance at the first class session, or the seventh (7th) day after enrollment, whichever is later.
- 2. "Enrollment" as stated in No. 1 above is defined as the execution of an enrollment agreement signed by all required parties.
- 3. To provide all students in the same class with equal time to cancel after beginning the educational program and to comply with the California Bureau for Private Postsecondary Education (BPPE) requirement in No. 1 above, the College extends the cancellation period and requires that students exercise the right to cancel by the seventh (7th) calendar day after their scheduled program start date.
- 4. Students may withdraw from the School at any time after the cancellation period & receive a pro rata refund if they have completed 60 percent or less of the scheduled days in their program's current payment period through the last day of attendance. The refund will be less a registration or administration fee not to exceed \$150.00. If a Student has completed more than 60 percent of the period of attendance for which the Student was charged, the tuition is considered earned & the Student will not receive a refund.
- 5. Cancellation shall occur when the student provides notice of cancellation at the address of their respective campus. This can be communicated by mail, email or hand delivery.
- 6. A cancellation notice, if sent by mail, is effective when deposited in the mail properly addressed with proper postage.
- 7. A cancellation notice need not take any particular form and, however expressed, it is effective if it shows that the student no longer wishes to be bound by the Enrollment Agreement.
- 8. If an enrollment is cancelled, the school will refund any money paid by the student, less a registration/administration fee not to exceed \$150.00, & less deductions for equipment not returned in good condition, within 45 days after the notice of cancellation is received. Textbooks and Chromebooks which have been opened (e.g. shrink wrap removed, or removed from their original packaging) are not returnable and cannot be refunded, regardless of condition.
- 9. Any registration fee is non-refundable if the cancellation request is received more than 3 days after signing the enrollment agreement.
- 10. Upon cancellation, if the student has received Federal Student Financial Aid funds, the student is entitled to a refund of monies not paid from Federal Student Financial Aid program funds.



School Performance Fact Sheet Calendar Years 2019 & 2020

Educational Program: Medical Assisting **Program Length:** 9 months

On-Time Completion Rates (Graduation Rates)

Includes data for the two calendar years prior to reporting.

Calendar Year	Number of Students Who Began the Program	Students Available for Graduation	Number of On- Time Graduates	On-Time Completion Rate
2019	164	164	113	69%
2020	184	184	119	65%

Student's Initials:	Date:	
Initial only after you have	had sufficient time to read:	and understand the information

Students Completing Within 150% of the Published Program Length

Calendar	Number of Students	Students Available	150% Graduates	150% Completion
Year	Who Began the Program	for Graduation		Rate
2019	164	164	123	75%
2020	184	184	132	72%

Student's Initials:	Date:	
Initial only after you ha	eve had sufficient time to read	and understand the information

Job Placement Rates (includes data for the two calendar years prior to reporting)

Calendar Year	Number of Students Who Began the Program	Number of Graduates	Graduates Available for Employment	Graduates Employed in the Field	Placement Rate % Employed in the Field
2019	164	124	122	79	65%
2020	184	134	134	90	67%

The following information is available upon request from the Career Services Department or Campus Director: a list of the employment positions determined to be within this program's field of study, and used to calculate job placement rates.



Gainfully Employed Categories (includes data for the two calendar years prior to reporting)

Part-Time vs. Full-Time Employment

Calendar Year	Graduates Employed in the Field 20-29 Hours Per Week	Graduates Employed in the Field at Least 30 Hours Per Week	Total Graduates Employed in the Field
2019	10	69	79
2020	10	80	90

Single Position vs. Concurrent Aggregated Position

Calendar Year	Graduates Employed in the Field in a Single Position	Graduates Employed in the Field in Concurrent Aggregated Positions	Total Graduates Employed in the Field
2019	79	0	79
2020	90	0	90

Self-Employed / Freelance Position

Calendar Year	Graduates Employed who are Self Employed or Working Freelance	Total Graduates Employed in the Field
2019	0	79
2020	90	0

Institution Employment

Calendar Year	Graduates Employed in the Field who are Employed by the Institution, an Employer Owned by the Institution, or an Employer who Shares Ownership with the Institution	Total Graduates Employed in the Field
2019	0	79
2020	0	9

Student's Initials:	•	Date:

Initial only after you have had sufficient time to read and understand the information



License Examination Pass Rates (includes data for the two calendar year prior to reporting)

Calendar Year	Number of Graduates in Calendar Year	Number of Graduates Taking Exam	Number Who Passed First Available Exam	Number Who Failed First Available Exam	Pass Rate
2019	**	**	**	**	**
2020	**	**	**	**	**

Student's Initials: _____ Date: _____
Initial only after you have had sufficient time to read and understand the information.

**This program does not lead to employment requiring licensure.

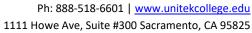
Salary and Wage Information (includes data for the two calendar years prior to reporting)

Calendar	Graduates Available for	Graduates Employed in	\$20,001 -	\$25,001 -	\$30,001	\$35,001 -	\$40,001 -
Year	Employment	Field	\$25,000	\$30,000	\$35,000	\$40,000	\$45,000
2019	122	79	10	30	22	3	1
2020	134	90	3	31	38	14	3

Calendar Year	Graduates Available for Employment	Graduates Employed in Field	\$45,001 - \$50,000	\$50,001 - \$55,000	\$55,001 - \$60,000	\$60,001 - \$65,000	No Salary Information Reported
2019	122	79	1	0	1	0	1
2020	134	90	0	0	0	1	0

A list of sources used to substantiate salary disclosures is available from the school. This information can be obtained upon request from the Career Services Department or Campus Director.

Student's Initials:	Date:	
Initial only after you h	ave had sufficient time to read	and understand the information.







Cost of Education Program

Total charges for the program for students completing on-time in 2020: \$13,340.00. Additional charges may be incurred if the program is not completed on-time.

Total charges for the program for st be incurred if the program is not co	. 3	\$12,870.00. Additional charges may
Student's Initials:	Date:	
Initial only after you have had suffi	cient time to read and understand t	he information.



Federal Student Loan Debt

Calendar	Most recent three	The average amount	The percentage of	The percentage of
Year	year cohort default	of federal student	graduates in	enrolled students
	rate, as reported by	loan debt of	2019/2020 who took	in 2019/2020
	the United State	2019/2020	out federal student	receiving federal
	Department of	graduates who took	loans to pay for this	student loans to
	Education ¹	out federal student	program	pay for this
		loans at this		program
		institution		
2019	10%	\$7,031	90%	87%
2020	6.7%	\$6,888	87%	85%

¹The percentage of students who defaulted on their federal student loans is called the Cohort Default Rate (CDR). It shows the percentage of this school's students who were more than 270 days (9 months) behind on their federal student loans within three years of when the first payment was due. This is the most recent CDR reported by the U.S. Department of Education for the OPEID of this institution.

This fact sheet is filed with the Bureau for Private Postsecondary Education. Regardless of any information you may have relating to completion rates, placement rates, starting salaries, or license exam passage rates, this fact sheet contains the information as calculated pursuant to state law.

Any questions a student may have regarding this fact sheet that have not been satisfactorily answered by the institution may be directed to the Bureau for Private Postsecondary Education at 1747 N. Market Blvd. Ste 225 Sacramento, CA 95834 or P.O. Box 980818, West Sacramento, CA 95798-0818, www.bppe.ca.gov, toll-free phone number (888) 370-7589 or fax (916) 263-1897.

Student Name – Print	_	
Student Signature		
School Official		





Definitions:

- "Number of Students Who Began the Program" means the number of students who began a program who were scheduled to complete the program within 100% of the published program length within the reporting calendar year and excludes all students who cancelled during the cancellation period.
- "Students Available for Graduation" is the number of students who began the program minus the number of students who have died, been incarcerated, or been called to active military duty.
- "Number of On-time Graduates" is the number of students who completed the program within 100% of the published program length within the reporting calendar year.
- "On-time Completion Rate" is the number of on-time graduates divided by the number of students available for graduation.
- "150% Graduates" is the number of students who completed the program within 150% of the program length (includes on-time graduates).
- "150% Completion Rate" is the number of students who completed the program in the reported calendar year within 150% of the published program length, including on-time graduates, divided by the number of students available for graduation.
- "Graduates Available for Employment" means the number of graduates minus the number of graduates unavailable for employment.
- "Graduates Unavailable for Employment" means the graduates who, after graduation, die, become
 incarcerated, are called to active military duty, are international students that leave the United States or
 do not have a visa allowing employment in the United States, or are continuing their education in an
 accredited or bureau-approved postsecondary institution.
- "Graduates Employed in the Field" means graduates who beginning within six months after a student
 completes the applicable educational program are gainfully employed, whose employment has been
 reported, and for whom the institution has documented verification of employment. For occupations for
 which the state requires passing an examination, the six months period begins after the announcement of
 the examination results for the first examination available after a student completes an applicable
 educational program.
- "Placement Rate Employed in the Field" is calculated by dividing the number of graduates gainfully employed in the field by the number of graduates available for employment.
- "Number of Graduates Taking Exam" is the number of graduates who took the first available exam in the reported calendar year.
- "First Available Exam Date" is the date for the first available exam after a student completed a program.
- "Passage Rate" is calculated by dividing the number of graduates who passed the exam by the number of graduates who took the reported licensing exam.
- "Number Who Passed First Available Exam" is the number of graduates who took and passed the first available licensing exam after completing the program.
- "Salary" is as reported by graduate or graduate's employer.
- "No Salary Information Reported" is the number of graduates for whom, after making reasonable attempts, the school was not able to obtain salary information.



STUDENT'S RIGHT TO CANCEL

- 1. The student has the right to cancel and obtain a refund of charges paid through attendance at the first class session, or the seventh (7th) day after enrollment, whichever is later.
- 2. "Enrollment" as stated in No. 1 above is defined as the execution of an enrollment agreement signed by all required parties.
- 3. To provide all students in the same class with equal time to cancel after beginning the educational program and to comply with the California Bureau for Private Postsecondary Education (BPPE) requirement in No. 1 above, the College extends the cancellation period and requires that students exercise the right to cancel by the seventh (7th) calendar day after their scheduled program start date.
- 4. Students may withdraw from the School at any time after the cancellation period & receive a pro rata refund if they have completed 60 percent or less of the scheduled days in their program's current payment period through the last day of attendance. The refund will be less a registration or administration fee not to exceed \$150.00. If a Student has completed more than 60 percent of the period of attendance for which the Student was charged, the tuition is considered earned & the Student will not receive a refund.
- 5. Cancellation shall occur when the student provides notice of cancellation at the address of their respective campus. This can be communicated by mail, email or hand delivery.
- 6. A cancellation notice, if sent by mail, is effective when deposited in the mail properly addressed with proper postage.
- 7. A cancellation notice need not take any particular form and, however expressed, it is effective if it shows that the student no longer wishes to be bound by the Enrollment Agreement.
- 8. If an enrollment is cancelled, the school will refund any money paid by the student, less a registration/administration fee not to exceed \$150.00, & less deductions for equipment not returned in good condition, within 45 days after the notice of cancellation is received. Textbooks and Chromebooks which have been opened (e.g. shrink wrap removed, or removed from their original packaging) are not returnable and cannot be refunded, regardless of condition.
- 9. Any registration fee is non-refundable if the cancellation request is received more than 3 days after signing the enrollment agreement.
- 10. Upon cancellation, if the student has received Federal Student Financial Aid funds, the student is entitled to a refund of monies not paid from Federal Student Financial Aid program funds.



School Performance Fact Sheet Calendar Years 2019 & 2020

Educational Program: Medical Office Administration **Program Length:** 9 months

On-Time Completion Rates (Graduation Rates)

Includes data for the two calendar years prior to reporting.

Calendar Year	Number of Students Who Began the Program	Students Available for Graduation	Number of On- Time Graduates	On-Time Completion Rate
2019	11	11	7	64%
2020	26	26	14	54%

Student's Initials:	Date:	
Initial only after you have had	d sufficient time to rea	ad and understand the information.

Students Completing Within 150% of the Published Program Length

Calendar	Number of Students	Students Available	150% Graduates	150% Completion
Year	Who Began the Program	for Graduation		Rate
2019	11	11	8	73%
2020	26	26	17	65%

Student's Initials:	Date:	
Initial only after you have	had sufficient time to read	and understand the information.

Job Placement Rates (includes data for the two calendar years prior to reporting)

Calendar Year	Number of Students Who Began the Program	Number of Graduates	Graduates Available for Employment	Graduates Employed in the Field	Placement Rate % Employed in the Field
2019	11	8	7	5	71%
2020	26	17	17	13	77%

The following information is available upon request from the Career Services Department or Campus Director: a list of the employment positions determined to be within this program's field of study, and used to calculate job placement rates.



Gainfully Employed Categories (includes data for the two calendar years prior to reporting)

Part-Time vs. Full-Time Employment

Calendar Year	Graduate Employed in the Field 20-29 Hours Per Week	Graduates Employed in the Field at Least 30 Hours Per Week	Total Graduates Employed in the Field
2019	0	5	5
2020	1	12	13

Single Position vs. Concurrent Aggregated Position

Calendar Year	Graduates Employed in the Field in a Single Position	Graduates Employed in the Field in Concurrent Aggregated Positions	Total Graduates Employed in the Field
2019	5	0	5
2020	13	0	13

Self-Employed / Freelance Position

Calendar	Graduates Employed who are Self Employed	Total Graduates Employed in the	
Year	or Working Freelance	Field	
2019	0	5	
2020	0	13	

Institution Employment

Calendar	Graduates Employed in the Field who are Employed by the	Total Graduates
Year	Institution, an Employer Owned by the Institution, or an	Employed in the Field
	Employer who Shares Ownership with the Institution	Field
2019	0	5
2020	0	13

Student's Initials: Date	e:
--------------------------	----

Initial only after you have had sufficient time to read and understand the information



<u>License Examination Pass Rates (includes data for the two calendar year prior to reporting)</u>

Calendar Year	Number of Graduates in Calendar Year	Number of Graduates Taking Exam	Number Who Passed First Available Exam	Number Who Failed First Available Exam	Pass Rate
2019	**	**	**	**	**
2020	**	**	**	**	**

**This program does not lead to employment requiring licensure.

Student's Initials: Date: __ Initial only after you have had sufficient time to read and understand the information. Salary and Wage Information (includes data for the two calendar years prior to reporting) Graduates Graduates \$20,001 \$25,001 \$30,001 \$35,001 \$40,001 No Salary Calendar **Employed** in Information Available for Year **Employment** Field \$25,000 \$30,000 \$35,000 | \$40,000 | \$45,000 Reported 5 3 1 0 1 0 2019 7 0 17 13 0 2 10 1 2020 0 0 A list of sources used to substantiate salary disclosures is available from the school. This information can be obtained upon request from the Career Services Department or Campus Director. Student's Initials: Date: _____ Initial only after you have had sufficient time to read and understand the information. **Cost of Education Program** Total charges for the program for students completing on-time in 2020: \$12,695.00. Additional charges may be incurred if the program is not completed on-time. Total charges for the program for students completing on-time in 2019: \$12,225.00. Additional charges may be incurred if the program is not completed on-time. Student's Initials: _____ Date: ____ Initial only after you have had sufficient time to read and understand the information.



Federal Student Loan Debt

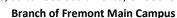
Calendar	Most recent three	The average amount	The percentage of	The percentage of
Year	year cohort default	of federal student loan	graduates in	enrolled students in
	rate, as reported by	debt of 2019/2020	2019/2020 who took	2019/2020 receiving
	the United State	graduates who took	out federal student	federal student
	Department of	out federal student	loans to pay for this	loans to pay for this
	Education ¹	loans at this institution	program	program
2019	10%	\$6,187	86%	73%
2020	6.7%	\$6,730	94%	85%

¹The percentage of students who defaulted on their federal student loans is called the Cohort Default Rate (CDR). It shows the percentage of this school's students who were more than 270 days (9 months) behind on their federal student loans within three years of when the first payment was due. This is the most recent CDR reported by the U.S. Department of Education for the OPEID of this institution.

This fact sheet is filed with the Bureau for Private Postsecondary Education. Regardless of any information you may have relating to completion rates, placement rates, starting salaries, or license exam passage rates, this fact sheet contains the information as calculated pursuant to state law.

Any questions a student may have regarding this fact sheet that have not been satisfactorily answered by the institution may be directed to the Bureau for Private Postsecondary Education at 1747 N. Market Blvd. Ste 225 Sacramento, CA 95834 or P.O. Box 980818, West Sacramento, CA 95798-0818, www.bppe.ca.gov, toll-free phone number (888) 370-7589 or fax (916) 263-1897.


Student Name – Print	-	
Student Signature	Date	
School Official	 Date	





Definitions:

- "Number of Students Who Began the Program" means the number of students who began a program who were scheduled to complete the program within 100% of the published program length within the reporting calendar year and excludes all students who cancelled during the cancellation period.
- "Students Available for Graduation" is the number of students who began the program minus the number of students who have died, been incarcerated, or been called to active military duty.
- "Number of On-time Graduates" is the number of students who completed the program within 100% of the published program length within the reporting calendar year.
- "On-time Completion Rate" is the number of on-time graduates divided by the number of students available for graduation.
- "150% Graduates" is the number of students who completed the program within 150% of the program length (includes on-time graduates).
- "150% Completion Rate" is the number of students who completed the program in the reported calendar year within 150% of the published program length, including on-time graduates, divided by the number of students available for graduation.
- "Graduates Available for Employment" means the number of graduates minus the number of graduates unavailable for employment.
- "Graduates Unavailable for Employment" means the graduates who, after graduation, die, become
 incarcerated, are called to active military duty, are international students that leave the United States or
 do not have a visa allowing employment in the United States, or are continuing their education in an
 accredited or bureau-approved postsecondary institution.
- "Graduates Employed in the Field" means graduates who beginning within six months after a student
 completes the applicable educational program are gainfully employed, whose employment has been
 reported, and for whom the institution has documented verification of employment. For occupations for
 which the state requires passing an examination, the six months period begins after the announcement of
 the examination results for the first examination available after a student completes an applicable
 educational program.
- "Placement Rate Employed in the Field" is calculated by dividing the number of graduates gainfully employed in the field by the number of graduates available for employment.
- "Number of Graduates Taking Exam" is the number of graduates who took the first available exam in the reported calendar year.
- "First Available Exam Date" is the date for the first available exam after a student completed a program.
- "Passage Rate" is calculated by dividing the number of graduates who passed the exam by the number of graduates who took the reported licensing exam.
- "Number Who Passed First Available Exam" is the number of graduates who took and passed the first available licensing exam after completing the program.
- "Salary" is as reported by graduate or graduate's employer.
- "No Salary Information Reported" is the number of graduates for whom, after making reasonable attempts, the school was not able to obtain salary information.





STUDENT'S RIGHT TO CANCEL

- 1. The student has the right to cancel and obtain a refund of charges paid through attendance at the first class session, or the seventh (7th) day after enrollment, whichever is later.
- 2. "Enrollment" as stated in No. 1 above is defined as the execution of an enrollment agreement signed by all required parties.
- 3. To provide all students in the same class with equal time to cancel after beginning the educational program and to comply with the California Bureau for Private Postsecondary Education (BPPE) requirement in No. 1 above, the College extends the cancellation period and requires that students exercise the right to cancel by the seventh (7th) calendar day after their scheduled program start date.
- 4. Students may withdraw from the School at any time after the cancellation period & receive a pro rata refund if they have completed 60 percent or less of the scheduled days in their program's current payment period through the last day of attendance. The refund will be less a registration or administration fee not to exceed \$150.00. If a Student has completed more than 60 percent of the period of attendance for which the Student was charged, the tuition is considered earned & the Student will not receive a refund.
- 5. Cancellation shall occur when the student provides notice of cancellation at the address of their respective campus. This can be communicated by mail, email or hand delivery.
- 6. A cancellation notice, if sent by mail, is effective when deposited in the mail properly addressed with proper postage.
- 7. A cancellation notice need not take any particular form and, however expressed, it is effective if it shows that the student no longer wishes to be bound by the Enrollment Agreement.
- 8. If an enrollment is cancelled, the school will refund any money paid by the student, less a registration/administration fee not to exceed \$150.00, & less deductions for equipment not returned in good condition, within 45 days after the notice of cancellation is received. Textbooks and Chromebooks which have been opened (e.g. shrink wrap removed, or removed from their original packaging) are not returnable and cannot be refunded, regardless of condition.
- 9. Any registration fee is non-refundable if the cancellation request is received more than 3 days after signing the enrollment agreement.
- 10. Upon cancellation, if the student has received Federal Student Financial Aid funds, the student is entitled to a refund of monies not paid from Federal Student Financial Aid program funds.



School Performance Fact Sheet Calendar Years 2019 & 2020

Educational Program: Vocational Nursing **Program Lengths:** 1620 Hours

On-Time Completion Rates (Graduation Rates)

Includes data for the two calendar years prior to reporting.

Calendar Year	Number of Students Who Began the Program	Students Available for Graduation	Number of On- Time Graduates	On-Time Completion Rate
2019	182	182	60	33%
2020	255	255	165	65%

Student's Initials:	Date:
Initial only after you have had suffici	ent time to read and understand the information.

Students Completing Within 150% of the Published Program Length

Calendar	Number of Students	Students Available	150% Graduates	150% Completion
Year	Who Began the Program	for Graduation		Rate
2019	182	182	89	49%
2020	255	255	198	78%

Student's Initials:	Date:	
Initial only after you have h	ad sufficient time to read and	d understand the information.

Job Placement Rates (includes data for the two calendar years prior to reporting)

Calendar Year	Number of Students Who Began the Program	Number of Graduates	Graduates Available for Employment	Graduates Employed in the Field	Placement Rate % Employed in the Field
2019	182	104	104	69	63%
2020	255	202	199	122	61%

The following information is available upon request from the Career Services Department or Campus Director: a list of the employment positions determined to be within this program's field of study, and used to calculate job placement rates.



Gainfully Employed Categories (includes data for the two calendar years prior to reporting)

Part-Time vs. Full-Time Employment

Calendar Year	Graduate Employed in the Field 20-29 Hours Per Week	Graduates Employed in the Field at Least 30 Hours Per Week	Total Graduates Employed in the Field
2019	8	58	69
2020	5	117	122

Single Position vs. Concurrent Aggregated Position

Calendar Year	Graduates Employed in the Field in a Single Position	Graduates Employed in the Field in Concurrent Aggregated Positions	Total Graduates Employed in the Field
2019	69	0	69
2020	122	0	122

Self-Employed / Freelance Position

Calendar	Graduates Employed who are Self Employed	Total Graduates Employed in the
Year	or Working Freelance	Field
2019	0	69
2020	0	122

Institution Employment

Calendar	Graduates Employed in the Field who are Employed by the	Total Graduates
Year	Institution, an Employer Owned by the Institution, or an	Employed in the
	Employer who Shares Ownership with the Institution	Field
2019	0	69
2020	0	122

Student's Initials:	Date:
---------------------	-------

Initial only after you have had sufficient time to read and understand the information



<u>License Examination Pass Rates (includes data for the two calendar year prior to reporting)</u>

Calendar Year	Number of Graduates in Calendar Year	Number of Graduates Taking Exam	Number Who Passed First Available Exam	Number Who Failed First Available Exam	Pass Rate
2019	104	101	98	3	97%
2020	202	180	172	8	96%

Licensure examination passage data is not available from the state agency administering the examination. We are unable to collect data from 4 graduates.

Student's Initials	: Date:	
Initial only after	you have had sufficient time to read and understand the informati	on.

Salary and Wage Information (includes data for the two calendar years prior to reporting)

Calendar	Graduates Available for	Graduates Employed	\$40,001	\$45,001	\$50,001 -	\$55,001 -	\$60,001	\$65,001 -	\$70,001 -
Year	Employment	in Field	\$45,000	\$50,000	\$55,000	\$60,000	\$65,000	\$70,000	\$75,000
2019	104	69	0	19	32	10	2	1	0
2020	202	122	2	10	47	30	8	3	1

Calendar Year	Graduates Available for Employment	Graduates Employed in Field	\$75,001 - \$80,000	\$80,001 - \$85,000	\$85,001 - \$90,000	\$90,001 - \$95,000	\$95,001 - \$100,000	\$100,000	No Salary Information Reported
2019	104	69	0	3	0	0	0	0	2
2020	202	122	0	11	0	1	0	1	8

A list of sources used to substantiate salary disclosures is available from the school. This information can be obtained upon request from the Career Services Department or Campus Director.

Student's Initials:	Date:

Initial only after you have had sufficient time to read and understand the information.





Cost of Education Program

Total charges for the program for students completing on-time in 2020: \$35,384.00. Additional charges may be incurred if the program is not completed on-time.

Total charges for the program for students completing	on-time in 2019:	\$35,304.00.	Additional	charges may
be incurred if the program is not completed on-time.				

Student's Initials:	Date:	
Initial only after you have l	had sufficient time to read a	and understand the information.



Federal Student Loan Debt

Calendar	Most recent three	The average	The percentage of	The percentage of
Year	year cohort	amount of federal	graduates in	enrolled students in
	default rate, as	student loan debt	2019/2020 who took	2019/2020 receiving
	reported by the	of 2019/2020	out federal student	federal student
	United State	graduates who	loans to pay for this	loans to pay for this
	Department of	took out federal	program	program
	Education ¹	student loans at		
		this institution		
2019	10%	\$16,973	94%	87%
2020	6.7%	\$16,623	89%	87%

¹The percentage of students who defaulted on their federal student loans is called the Cohort Default Rate (CDR). It shows the percentage of this school's students who were more than 270 days (9 months) behind on their federal student loans within three years of when the first payment was due. This is the most recent CDR reported by the U.S. Department of Education for the OPEID of this institution.

This fact sheet is filed with the Bureau for Private Postsecondary Education. Regardless of any information you may have relating to completion rates, placement rates, starting salaries, or license exam passage rates, this fact sheet contains the information as calculated pursuant to state law.

Any questions a student may have regarding this fact sheet that have not been satisfactorily answered by the institution may be directed to the Bureau for Private Postsecondary Education at 1747 N. Market Blvd. Ste 225 Sacramento, CA 95834 or P.O. Box 980818, West Sacramento, CA 95798-0818, www.bppe.ca.gov, toll-free phone number (888) 370-7589 or fax (916) 263-1897.

Student Name – Print		
Student Signature	Date	
 School Official	 Date	





Definitions:

- "Number of Students Who Began the Program" means the number of students who began a program who were scheduled to complete the program within 100% of the published program length within the reporting calendar year and excludes all students who cancelled during the cancellation period.
- "Students Available for Graduation" is the number of students who began the program minus the number of students who have died, been incarcerated, or been called to active military duty.
- "Number of On-time Graduates" is the number of students who completed the program within 100% of the published program length within the reporting calendar year.
- "On-time Completion Rate" is the number of on-time graduates divided by the number of students available for graduation.
- "150% Graduates" is the number of students who completed the program within 150% of the program length (includes on-time graduates).
- "150% Completion Rate" is the number of students who completed the program in the reported calendar year within 150% of the published program length, including on-time graduates, divided by the number of students available for graduation.
- "Graduates Available for Employment" means the number of graduates minus the number of graduates unavailable for employment.
- "Graduates Unavailable for Employment" means the graduates who, after graduation, die, become
 incarcerated, are called to active military duty, are international students that leave the United States or
 do not have a visa allowing employment in the United States, or are continuing their education in an
 accredited or bureau-approved postsecondary institution.
- "Graduates Employed in the Field" means graduates who beginning within six months after a student
 completes the applicable educational program are gainfully employed, whose employment has been
 reported, and for whom the institution has documented verification of employment. For occupations for
 which the state requires passing an examination, the six months period begins after the announcement of
 the examination results for the first examination available after a student completes an applicable
 educational program.
- "Placement Rate Employed in the Field" is calculated by dividing the number of graduates gainfully employed in the field by the number of graduates available for employment.
- "Number of Graduates Taking Exam" is the number of graduates who took the first available exam in the reported calendar year.
- "First Available Exam Date" is the date for the first available exam after a student completed a program.
- "Passage Rate" is calculated by dividing the number of graduates who passed the exam by the number of graduates who took the reported licensing exam.
- "Number Who Passed First Available Exam" is the number of graduates who took and passed the first available licensing exam after completing the program.
- "Salary" is as reported by graduate or graduate's employer.
- "No Salary Information Reported" is the number of graduates for whom, after making reasonable attempts, the school was not able to obtain salary information.





STUDENT'S RIGHT TO CANCEL

- 1. The student has the right to cancel and obtain a refund of charges paid through attendance at the first class session, or the seventh (7th) day after enrollment, whichever is later.
- 2. "Enrollment" as stated in No. 1 above is defined as the execution of an enrollment agreement signed by all required parties.
- 3. To provide all students in the same class with equal time to cancel after beginning the educational program and to comply with the California Bureau for Private Postsecondary Education (BPPE) requirement in No. 1 above, the College extends the cancellation period and requires that students exercise the right to cancel by the seventh (7th) calendar day after their scheduled program start date.
- 4. Students may withdraw from the School at any time after the cancellation period & receive a pro rata refund if they have completed 60 percent or less of the scheduled days in their program's current payment period through the last day of attendance. The refund will be less a registration or administration fee not to exceed \$150.00. If a Student has completed more than 60 percent of the period of attendance for which the Student was charged, the tuition is considered earned & the Student will not receive a refund.
- 5. Cancellation shall occur when the student provides notice of cancellation at the address of their respective campus. This can be communicated by mail, email or hand delivery.
- 6. A cancellation notice, if sent by mail, is effective when deposited in the mail properly addressed with proper postage.
- 7. A cancellation notice need not take any particular form and, however expressed, it is effective if it shows that the student no longer wishes to be bound by the Enrollment Agreement.
- 8. If an enrollment is cancelled, the school will refund any money paid by the student, less a registration/administration fee not to exceed \$150.00, & less deductions for equipment not returned in good condition, within 45 days after the notice of cancellation is received. Textbooks and Chromebooks which have been opened (e.g. shrink wrap removed, or removed from their original packaging) are not returnable and cannot be refunded, regardless of condition.
- 9. Any registration fee is non-refundable if the cancellation request is received more than 3 days after signing the enrollment agreement.
- 10. Upon cancellation, if the student has received Federal Student Financial Aid funds, the student is entitled to a refund of monies not paid from Federal Student Financial Aid program funds.



School Performance Fact Sheet Calendar Years 2019 & 2020

Educational Program: Vocational Nursing Prerequisite Course **Program Length:** 1 month

On-Time Completion Rates (Graduation Rates)

Includes data for the two calendar years prior to reporting.

Calendar Year	Number of Students Who Began the Program	Students Available for Graduation	Number of On- Time Graduates	On-Time Completion Rate
2019	330	330	314	95%
2020	412	412	384	93%

Year	Who Began the Program	for Graduation	Time Graduates	Completion Rate
2019	330	330	314	95%
2020	412	412	384	93%

Student's Initials: _____ Date: _____

Initial only after you have had sufficient time to read and understand the information.

Students Completing Within 150% of the Published Program Length

Calendar	Number of Students	Number of Students		150% Completion
Year	Who Began the Program	for Graduation		Rate
2019	330	330	314	95%
2020	412	412	384	93%

Student's Initials: Date:	
---------------------------	--

Initial only after you have had sufficient time to read and understand the information.

Job Placement Rates (includes data for the two calendar years prior to reporting)

Calendar Year	Number of Students Who Began the Program	Number of Graduates	Graduates Available for Employment	Graduates Employed in the Field	Placement Rate % Employed in the Field
2019	330	314	314	0	0
2020	412	385	385	0	0

As an avocational course required for admission to the Vocational Nursing program, this course does not lead to employment. The following information is available upon request from the Career Services Department or Campus Director: a list of the employment positions determined to be within this program's field of study, and used to calculate job placement rates.



Gainfully Employed Categories (includes data for the two calendar years prior to reporting)

Part-Time vs. Full-Time Employment

Calendar Year	Graduate Employed in the Field 20-29 Hours Per Week	Graduates Employed in the Field at Least 30 Hours Per Week	Total Graduates Employed in the Field
2019	0	0	0
2020	0	0	0

Single Position vs. Concurrent Aggregated Position

Calendar Year	Graduates Employed in the Field in a Single Position	Graduates Employed in the Field in Concurrent Aggregated Positions	Total Graduates Employed in the Field
2019	0	0	0
2020	0	0	0

Self-Employed / Freelance Position

Calendar Year	Graduates Employed who are Self Employed or Working Freelance	Total Graduates Employed in the Field
2019	0	0
2020	0	0

Institution Employment

Calendar Year	Graduates Employed in the Field who are Employed by the Institution, an Employer Owned by the Institution, or an	Total Graduates Employed in the
	Employer who Shares Ownership with the Institution	Field
2019	0	0
2020	0	0

Student's initials:	Date:	
Initial only after you have	had sufficient time to rea	d and understand the information



Student's Initials: _____

<u>License Examination Pass Rates (includes data for the two calendar year prior to reporting)</u>

Calendar Year	Number of Graduates in Calendar Year	Number of Graduates Taking Exam	Number Who Passed First Available Exam	Number Who Failed First Available Exam	Pass Rate
2019	**	**	**	**	**
2020	**	**	**	**	**

;	**This progr	am does not lead	d to employmen	nt requiring	g licensure.				•
9	Student's Ini	itials:	Date:						
I	nitial only a	fter you have ha	d sufficient tim	e to read a	and unders	tand the in	nformation	1.	
<u>Sa</u>	alary and V	Vage Informat	tion (includes	data for	the two	calendar	years prid	or to reporting	<u>a)</u>
	Calendar	Graduates	Graduates	\$20,001	\$25,001	\$30,001	\$35,001	No Salary	
	Year	Available for	Employed in	-	-	-	-	Information	
	2010	Employment	Field	\$25,000	\$30,000 0	\$35,000	\$40,000 0	Reported	
	2019 2020	314 385	0	0	0	0	0	0	
		ces used to subs		_	_	_	_	_	n ha
		on request from						s illioi illation ca	II be
		qu		. осо – орол					
9	Student's Ini	itials:	Date:						
							-f		
	initial only a	fter you have ha	ia sufficient tim	e to read a	ana unaers	tand the II	normation	1.	
			Cost	of Educati	ion Progr	am			
			COST C	n Luucati	ion Flogi	<u> </u>			
	_	for the program e program is not o			-time in 202	20: \$1,655.	00. Additioi	nal charges may l	be
	_	s for the progran ne program is not			on-time in	2019: \$1,6	555.00. Ad	ditional charges	may be

Date: _____

Initial only after you have had sufficient time to read and understand the information.



Federal Student Loan Debt


Calendar	Most recent three	The average amount	The percentage of	The percentage of
Year	year cohort default	of federal student	graduates in	enrolled students
	rate, as reported by	loan debt of	2019/2020 who	in 2019/2020
	the United State	2019/2020 graduates	took out federal	receiving federal
	Department of	who took out federal	student loans to	student loans to
	Education ¹	student loans at this	pay for this	pay for this
		institution	program	program
2019	10%	\$0	0%	0%
2020	6.7%	\$0	0%	0%

¹The percentage of students who defaulted on their federal student loans is called the Cohort Default Rate (CDR). It shows the percentage of this school's students who were more than 270 days (9 months) behind on their federal student loans within three years of when the first payment was due. This is the most recent CDR reported by the U.S. Department of Education for the OPEID of this institution.

This fact sheet is filed with the Bureau for Private Postsecondary Education. Regardless of any information you may have relating to completion rates, placement rates, starting salaries, or license exam passage rates, this fact sheet contains the information as calculated pursuant to state law.

Any questions a student may have regarding this fact sheet that have not been satisfactorily answered by the institution may be directed to the Bureau for Private Postsecondary Education at 1747 N. Market Blvd. Ste 225 Sacramento, CA 95834 or P.O. Box 980818, West Sacramento, CA 95798-0818, www.bppe.ca.gov, toll-free phone number (888) 370-7589 or fax (916) 263-1897.


Student Name – Print		
Student Signature	Date	
 School Official	 Date	





Definitions:

- "Number of Students Who Began the Program" means the number of students who began a program who were scheduled to complete the program within 100% of the published program length within the reporting calendar year and excludes all students who cancelled during the cancellation period.
- "Students Available for Graduation" is the number of students who began the program minus the number of students who have died, been incarcerated, or been called to active military duty.
- "Number of On-time Graduates" is the number of students who completed the program within 100% of the published program length within the reporting calendar year.
- "On-time Completion Rate" is the number of on-time graduates divided by the number of students available for graduation.
- "150% Graduates" is the number of students who completed the program within 150% of the program length (includes on-time graduates).
- "150% Completion Rate" is the number of students who completed the program in the reported calendar year within 150% of the published program length, including on-time graduates, divided by the number of students available for graduation.
- "Graduates Available for Employment" means the number of graduates minus the number of graduates unavailable for employment.
- "Graduates Unavailable for Employment" means the graduates who, after graduation, die, become
 incarcerated, are called to active military duty, are international students that leave the United States or
 do not have a visa allowing employment in the United States, or are continuing their education in an
 accredited or bureau-approved postsecondary institution.
- "Graduates Employed in the Field" means graduates who beginning within six months after a student
 completes the applicable educational program are gainfully employed, whose employment has been
 reported, and for whom the institution has documented verification of employment. For occupations for
 which the state requires passing an examination, the six months period begins after the announcement of
 the examination results for the first examination available after a student completes an applicable
 educational program.
- "Placement Rate Employed in the Field" is calculated by dividing the number of graduates gainfully employed in the field by the number of graduates available for employment.
- "Number of Graduates Taking Exam" is the number of graduates who took the first available exam in the reported calendar year.
- "First Available Exam Date" is the date for the first available exam after a student completed a program.
- "Passage Rate" is calculated by dividing the number of graduates who passed the exam by the number of graduates who took the reported licensing exam.
- "Number Who Passed First Available Exam" is the number of graduates who took and passed the first available licensing exam after completing the program.
- "Salary" is as reported by graduate or graduate's employer.
- "No Salary Information Reported" is the number of graduates for whom, after making reasonable attempts, the school was not able to obtain salary information.





STUDENT'S RIGHT TO CANCEL

- 1. The student has the right to cancel and obtain a refund of charges paid through attendance at the first class session, or the seventh (7th) day after enrollment, whichever is later.
- 2. "Enrollment" as stated in No. 1 above is defined as the execution of an enrollment agreement signed by all required parties.
- 3. To provide all students in the same class with equal time to cancel after beginning the educational program and to comply with the California Bureau for Private Postsecondary Education (BPPE) requirement in No. 1 above, the College extends the cancellation period and requires that students exercise the right to cancel by the seventh (7th) calendar day after their scheduled program start date.
- 4. Students may withdraw from the School at any time after the cancellation period & receive a pro rata refund if they have completed 60 percent or less of the scheduled days in their program's current payment period through the last day of attendance. The refund will be less a registration or administration fee not to exceed \$150.00. If a Student has completed more than 60 percent of the period of attendance for which the Student was charged, the tuition is considered earned & the Student will not receive a refund.
- 5. Cancellation shall occur when the student provides notice of cancellation at the address of their respective campus. This can be communicated by mail, email or hand delivery.
- 6. A cancellation notice, if sent by mail, is effective when deposited in the mail properly addressed with proper postage.
- 7. A cancellation notice need not take any particular form and, however expressed, it is effective if it shows that the student no longer wishes to be bound by the Enrollment Agreement.
- 8. If an enrollment is cancelled, the school will refund any money paid by the student, less a registration/administration fee not to exceed \$150.00, & less deductions for equipment not returned in good condition, within 45 days after the notice of cancellation is received. Textbooks and Chromebooks which have been opened (e.g. shrink wrap removed, or removed from their original packaging) are not returnable and cannot be refunded, regardless of condition.
- 9. Any registration fee is non-refundable if the cancellation request is received more than 3 days after signing the enrollment agreement.
- 10. Upon cancellation, if the student has received Federal Student Financial Aid funds, the student is entitled to a refund of monies not paid from Federal Student Financial Aid program funds.



School Performance Fact Sheet Calendar Years 2019 & 2020

Educational Program: Dental Assisting Program Length: 10 months

On-Time Completion Rates (Graduation Rates)

Includes data for the two calendar years prior to reporting.

Calendar Year	Number of Students Who Began the Program	Students Available for Graduation	Number of On- Time Graduates	On-Time Completion Rate
2019	17	17	13	76%
2020	24	24	8	33%

Student's Initials:	Date:

Initial only after you have had sufficient time to read and understand the information.

Students Completing Within 150% of the Published Program Length

Calendar Year	Number of Students Who Began the Program	Students Available for Graduation	150% Graduates	150% Completion Rate
2019	17	17	13	77%
2020	24	24	17	71%

Student's Initia	als:	Date:	
Initial only afte	er you have had suffici	ent time to read and	understand the information.

Job Placement Rates (includes data for the two calendar years prior to reporting)

Calendar Year	Number of Students Who Began the Program	Number of Graduates	Graduates Available for Employment	Graduates Employed in the Field	Placement Rate % Employed in the Field
2019	7	13	13	13	100%
2020	24	21	21	19	91%

The following information is available upon request from the Career Services Department or Campus Director: a list of the employment positions determined to be within this program's field of study, and used to calculate job placement rates.



Gainfully Employed Categories (includes data for the two calendar years prior to reporting)

Part-Time vs. Full-Time Employment

Calendar Year	Graduate Employed in the Field 20-29 Hours Per Week	Graduates Employed in the Field at Least 30 Hours Per Week	Total Graduates Employed in the Field
2019	2	11	13
2020	5	14	19

Single Position vs. Concurrent Aggregated Position

Calendar Year	Graduates Employed in the Field in a Single Position	Graduates Employed in the Field in Concurrent Aggregated Positions	Total Graduates Employed in the Field
2019	13	0	13
2020	19	0	19

Self-Employed / Freelance Position

Calendar Year	Graduates Employed who are Self Employed or Working Freelance	Total Graduates Employed in the Field
2019	0	13
2020	0	19

Institution Employment

Calendar Year	Graduates Employed in the Field who are Employed by the Institution, an Employer Owned by the Institution, or an	Total Graduates Employed in the
	Employer who Shares Ownership with the Institution	Field
2019	0	13
2020	0	19

Student's Initials: Date	e:
--------------------------	----

Initial only after you have had sufficient time to read and understand the information



License Examination Pass Rates (includes data for the two calendar year prior to reporting)

Calendar Year	Number of Graduates in Calendar Year	Number of Graduates Taking Exam	Number Who Passed First Available Exam	Number Who Failed First Available Exam	Pass Rate
2019	**	**	**	**	**
2020	**	**	**	**	**

^{**}This program does not lead to employment requiring licensure. Student's Initials: _____ Date: _____ Initial only after you have had sufficient time to read and understand the information. Salary and Wage Information (includes data for the two calendar years prior to reporting) \$35,001 Graduates Graduates \$30,001 \$40,001 \$45,001 **No Salary** Calendar **Available for Employed** in Information Year **Employment Field** \$35,000 \$40,000 \$45,000 \$50,000 Reported 2019 13 13 1 1 1 6 19 5 2020 21 6 4 1 A list of sources used to substantiate salary disclosures is available from the school. This information can be obtained upon request from the Career Services Department or Campus Director. Student's Initials: Date: Initial only after you have had sufficient time to read and understand the information. **Cost of Education Program** Total charges for the program for students completing on-time in 2020: \$15,980.00. Additional charges may be incurred if the program is not completed on-time. Total charges for the program for students completing on-time in 2019: \$15,980.00. Additional charges may be incurred if the program is not completed on-time. Student's Initials: Date: _____ Initial only after you have had sufficient time to read and understand the information.





Federal Student Loan Debt

Calendar	Most recent three	The average amount	The percentage of	The percentage of
Year	year cohort default	of federal student loan	graduates in	enrolled students in
	rate, as reported by	debt of 2019/2020	2019/2020 who took	2019/2020 receiving
	the United State	graduates who took	out federal student	federal student
	Department of	out federal student	loans to pay for this	loans to pay for this
	Education ¹	loans at this institution	program	program
2019	10%	\$8,920	85%	82%
2020	6.7%	\$6,697	81%	75%

¹The percentage of students who defaulted on their federal student loans is called the Cohort Default Rate (CDR). It shows the percentage of this school's students who were more than 270 days (9 months) behind on their federal student loans within three years of when the first payment was due. This is the most recent CDR reported by the U.S. Department of Education for the OPEID of this institution.

This fact sheet is filed with the Bureau for Private Postsecondary Education. Regardless of any information you may have relating to completion rates, placement rates, starting salaries, or license exam passage rates, this fact sheet contains the information as calculated pursuant to state law.

Any questions a student may have regarding this fact sheet that have not been satisfactorily answered by the institution may be directed to the Bureau for Private Postsecondary Education at 1747 N. Market Blvd. Ste 225 Sacramento, CA 95834 or P.O. Box 980818, West Sacramento, CA 95798-0818, www.bppe.ca.gov, toll-free phone number (888) 370-7589 or fax (916) 263-1897.

Student Name – Print	=	
Student Signature	Date	
School Official		





Definitions:

- "Number of Students Who Began the Program" means the number of students who began a program who were scheduled to complete the program within 100% of the published program length within the reporting calendar year and excludes all students who cancelled during the cancellation period.
- "Students Available for Graduation" is the number of students who began the program minus the number of students who have died, been incarcerated, or been called to active military duty.
- "Number of On-time Graduates" is the number of students who completed the program within 100% of the published program length within the reporting calendar year.
- "On-time Completion Rate" is the number of on-time graduates divided by the number of students available for graduation.
- "150% Graduates" is the number of students who completed the program within 150% of the program length (includes on-time graduates).
- "150% Completion Rate" is the number of students who completed the program in the reported calendar year within 150% of the published program length, including on-time graduates, divided by the number of students available for graduation.
- "Graduates Available for Employment" means the number of graduates minus the number of graduates unavailable for employment.
- "Graduates Unavailable for Employment" means the graduates who, after graduation, die, become
 incarcerated, are called to active military duty, are international students that leave the United States or
 do not have a visa allowing employment in the United States, or are continuing their education in an
 accredited or bureau-approved postsecondary institution.
- "Graduates Employed in the Field" means graduates who beginning within six months after a student
 completes the applicable educational program are gainfully employed, whose employment has been
 reported, and for whom the institution has documented verification of employment. For occupations for
 which the state requires passing an examination, the six months period begins after the announcement of
 the examination results for the first examination available after a student completes an applicable
 educational program.
- "Placement Rate Employed in the Field" is calculated by dividing the number of graduates gainfully employed in the field by the number of graduates available for employment.
- "Number of Graduates Taking Exam" is the number of graduates who took the first available exam in the reported calendar year.
- "First Available Exam Date" is the date for the first available exam after a student completed a program.
- "Passage Rate" is calculated by dividing the number of graduates who passed the exam by the number of graduates who took the reported licensing exam.
- "Number Who Passed First Available Exam" is the number of graduates who took and passed the first available licensing exam after completing the program.
- "Salary" is as reported by graduate or graduate's employer.
- "No Salary Information Reported" is the number of graduates for whom, after making reasonable attempts, the school was not able to obtain salary information.





STUDENT'S RIGHT TO CANCEL

- 1. The student has the right to cancel and obtain a refund of charges paid through attendance at the first class session, or the seventh (7th) day after enrollment, whichever is later.
- 2. "Enrollment" as stated in No. 1 above is defined as the execution of an enrollment agreement signed by all required parties.
- 3. To provide all students in the same class with equal time to cancel after beginning the educational program and to comply with the California Bureau for Private Postsecondary Education (BPPE) requirement in No. 1 above, the College extends the cancellation period and requires that students exercise the right to cancel by the seventh (7th) calendar day after their scheduled program start date.
- 4. Students may withdraw from the School at any time after the cancellation period & receive a pro rata refund if they have completed 60 percent or less of the scheduled days in their program's current payment period through the last day of attendance. The refund will be less a registration or administration fee not to exceed \$150.00. If a Student has completed more than 60 percent of the period of attendance for which the Student was charged, the tuition is considered earned & the Student will not receive a refund.
- 5. Cancellation shall occur when the student provides notice of cancellation at the address of their respective campus. This can be communicated by mail, email or hand delivery.
- 6. A cancellation notice, if sent by mail, is effective when deposited in the mail properly addressed with proper postage.
- 7. A cancellation notice need not take any particular form and, however expressed, it is effective if it shows that the student no longer wishes to be bound by the Enrollment Agreement.
- 8. If an enrollment is cancelled, the school will refund any money paid by the student, less a registration/administration fee not to exceed \$150.00, & less deductions for equipment not returned in good condition, within 45 days after the notice of cancellation is received. Textbooks and Chromebooks which have been opened (e.g. shrink wrap removed, or removed from their original packaging) are not returnable and cannot be refunded, regardless of condition.
- 9. Any registration fee is non-refundable if the cancellation request is received more than 3 days after signing the enrollment agreement.
- 10. Upon cancellation, if the student has received Federal Student Financial Aid funds, the student is entitled to a refund of monies not paid from Federal Student Financial Aid program funds.



School Performance Fact Sheet Calendar Years 2019 & 2020

Educational Program: Information Technology **Program Length:** 9 months

On-Time Completion Rates (Graduation Rates)

Includes data for the two calendar years prior to reporting.

Calendar Year	Number of Students Who Began the Program	Students Available for Graduation	Number of On- Time Graduates	On-Time Completion Rate
2019	12	12	6	50%
2020	0	0	0	0%

Student's Initials:	Date:
Initial only after you have had suffici	ent time to read and understand the information.

Students Completing Within 150% of the Published Program Length

Calendar	Number of Students Students Availab		150% Graduates	150% Completion
Year	Who Began the Program	for Graduation		Rate
2019	12	12	7	58%
2020	0	0	0	0%

Student's Initials:	Date:	
Initial only after you have ha	d sufficient time to read	and understand the information.

Job Placement Rates (includes data for the two calendar years prior to reporting)

Calendar Year	Number of Students Who Began the Program	Number of Graduates	Graduates Available for Employment	Graduates Employed in the Field	Placement Rate % Employed in the Field
2019	12	7	7	7	100%
2020	0	0	0	0	0%

The following information is available upon request from the Career Services Department or Campus Director: a list of the employment positions determined to be within this program's field of study, and used to calculate job placement rates.



Gainfully Employed Categories (includes data for the two calendar years prior to reporting)

Part-Time vs. Full-Time Employment

Calendar Year	Graduate Employed in the Field 20-29 Hours Per Week	Graduates Employed in the Field at Least 30 Hours Per Week	Total Graduates Employed in the Field
2019	2	5	7
2020	0	0	0

Single Position vs. Concurrent Aggregated Position

Calendar Year	Graduates Employed in the Field in a Single Position	Graduates Employed in the Field in Concurrent Aggregated Positions	Total Graduates Employed in the Field
2019	7	0	7
2020	0	0	0

Self-Employed / Freelance Position

Calendar Year	Graduates Employed who are Self Employed or Working Freelance	Total Graduates Employed in the Field
2019	0	7
2020	0	0

Institution Employment

Calendar	Graduates Employed in the Field who are Employed by the	Total Graduates
Year	Institution, an Employer Owned by the Institution, or an Employer who Shares Ownership with the Institution	Employed in the Field
2019	0	7
2020	0	0

Student's Initials:	Date:	

Initial only after you have had sufficient time to read and understand the information





License Examination Pass Rates (includes data for the two calendar year prior to reporting)

Calendar Year	Number of Graduates in Calendar Year	Number of Graduates Taking Exam	Number Who Passed First Available Exam	Number Who Failed First Available Exam	Pass Rate		
2019	**	**	**	**	**		
2020	**	**	**	**	**		
**This program does not lead to employment requiring licensure.							

Student's Ini	itials:	Date: _						
Initial only a	fter you have ha	nd sufficient tim	e to read a	and unders	tand the ii	nformation	1.	
•	-							
Calam, and V		tion <i>lindud</i> os	data for	4b a 4a				 1
salary and v	Vage Informat	tion (<i>includes</i>	aata jor	tne two c	<u>caienaar</u>	years pric	or to reporting	<u>9)</u>
Calendar	Graduates	Graduates	\$30,001	\$35,001	\$40,001	\$45,001	No Salary	
Year	Available for	Employed in	-	-	-	-	Information	
i cai	Employment	Field	\$35,000	\$40,000	\$45,000	\$55,000	Reported	
2019	7	7	1	5	1	0	0	
2020	0	0	0	0	0	0	0	
	itials: fter you have ha				tand the i	nformation).	
		Cost of	<u>Educatio</u>	n Prograi	<u>m</u>			
_	for the program e program is not			-time in 20	20: \$16,560).00. Additio	onal charges may	/ be
_	s for the progran f the program is			on-time in	2019: \$16	,560.00. A	dditional charge	es may
Student's Ini	itials:	Date: _						
Initial only a	fter you have ha	nd sufficient tim	e to read a	and unders	tand the i	nformation).	





Federal Student Loan Debt

Calendar	Most recent three	The average amount	The percentage of	The percentage of
Year	year cohort default	of federal student	graduates in	enrolled students in
	rate, as reported by	loan debt of	2019/2020 who	2019/2020 receiving
	the United State	2019/2020 graduates	took out federal	federal student loans
	Department of	who took out federal	student loans to	to pay for this
	Education ¹	student loans at this	pay for this	program
		institution	program	
2019	10%	\$6,524	71%	67%
2020	6.7\$	\$0	0%	0%

¹The percentage of students who defaulted on their federal student loans is called the Cohort Default Rate (CDR). It shows the percentage of this school's students who were more than 270 days (9 months) behind on their federal student loans within three years of when the first payment was due. This is the most recent CDR reported by the U.S. Department of Education for the OPEID of this institution.

This fact sheet is filed with the Bureau for Private Postsecondary Education. Regardless of any information you may have relating to completion rates, placement rates, starting salaries, or license exam passage rates, this fact sheet contains the information as calculated pursuant to state law.

Any questions a student may have regarding this fact sheet that have not been satisfactorily answered by the institution may be directed to the Bureau for Private Postsecondary Education at 1747 N. Market Blvd. Ste 225 Sacramento, CA 95834 or P.O. Box 980818, West Sacramento, CA 95798-0818, www.bppe.ca.gov, toll-free phone number (888) 370-7589 or fax (916) 263-1897.

Student Name – Print	_	
Student Signature		
School Official		





Definitions:

- "Number of Students Who Began the Program" means the number of students who began a program who were scheduled to complete the program within 100% of the published program length within the reporting calendar year and excludes all students who cancelled during the cancellation period.
- "Students Available for Graduation" is the number of students who began the program minus the number of students who have died, been incarcerated, or been called to active military duty.
- "Number of On-time Graduates" is the number of students who completed the program within 100% of the published program length within the reporting calendar year.
- "On-time Completion Rate" is the number of on-time graduates divided by the number of students available for graduation.
- "150% Graduates" is the number of students who completed the program within 150% of the program length (includes on-time graduates).
- "150% Completion Rate" is the number of students who completed the program in the reported calendar year within 150% of the published program length, including on-time graduates, divided by the number of students available for graduation.
- "Graduates Available for Employment" means the number of graduates minus the number of graduates unavailable for employment.
- "Graduates Unavailable for Employment" means the graduates who, after graduation, die, become
 incarcerated, are called to active military duty, are international students that leave the United States or
 do not have a visa allowing employment in the United States, or are continuing their education in an
 accredited or bureau-approved postsecondary institution.
- "Graduates Employed in the Field" means graduates who beginning within six months after a student
 completes the applicable educational program are gainfully employed, whose employment has been
 reported, and for whom the institution has documented verification of employment. For occupations for
 which the state requires passing an examination, the six months period begins after the announcement of
 the examination results for the first examination available after a student completes an applicable
 educational program.
- "Placement Rate Employed in the Field" is calculated by dividing the number of graduates gainfully employed in the field by the number of graduates available for employment.
- "Number of Graduates Taking Exam" is the number of graduates who took the first available exam in the reported calendar year.
- "First Available Exam Date" is the date for the first available exam after a student completed a program.
- "Passage Rate" is calculated by dividing the number of graduates who passed the exam by the number of graduates who took the reported licensing exam.
- "Number Who Passed First Available Exam" is the number of graduates who took and passed the first available licensing exam after completing the program.
- "Salary" is as reported by graduate or graduate's employer.
- "No Salary Information Reported" is the number of graduates for whom, after making reasonable attempts, the school was not able to obtain salary information.





STUDENT'S RIGHT TO CANCEL

- 1. The student has the right to cancel and obtain a refund of charges paid through attendance at the first class session, or the seventh (7th) day after enrollment, whichever is later.
- 2. "Enrollment" as stated in No. 1 above is defined as the execution of an enrollment agreement signed by all required parties.
- 3. To provide all students in the same class with equal time to cancel after beginning the educational program and to comply with the California Bureau for Private Postsecondary Education (BPPE) requirement in No. 1 above, the College extends the cancellation period and requires that students exercise the right to cancel by the seventh (7th) calendar day after their scheduled program start date.
- 4. Students may withdraw from the School at any time after the cancellation period & receive a pro rata refund if they have completed 60 percent or less of the scheduled days in their program's current payment period through the last day of attendance. The refund will be less a registration or administration fee not to exceed \$150.00. If a Student has completed more than 60 percent of the period of attendance for which the Student was charged, the tuition is considered earned & the Student will not receive a refund.
- 5. Cancellation shall occur when the student provides notice of cancellation at the address of their respective campus. This can be communicated by mail, email or hand delivery.
- 6. A cancellation notice, if sent by mail, is effective when deposited in the mail properly addressed with proper postage.
- 7. A cancellation notice need not take any particular form and, however expressed, it is effective if it shows that the student no longer wishes to be bound by the Enrollment Agreement.
- 8. If an enrollment is cancelled, the school will refund any money paid by the student, less a registration/administration fee not to exceed \$150.00, & less deductions for equipment not returned in good condition, within 45 days after the notice of cancellation is received. Textbooks and Chromebooks which have been opened (e.g. shrink wrap removed, or removed from their original packaging) are not returnable and cannot be refunded, regardless of condition.
- 9. Any registration fee is non-refundable if the cancellation request is received more than 3 days after signing the enrollment agreement.
- 10. Upon cancellation, if the student has received Federal Student Financial Aid funds, the student is entitled to a refund of monies not paid from Federal Student Financial Aid program funds.



School Performance Fact Sheet Calendar Years 2019 & 2020

Educational Program: Medical Assisting **Program Length:** 9 months

On-Time Completion Rates (Graduation Rates)

Includes data for the two calendar years prior to reporting.

Calendar	Number of Students	Students Available	Number of On-	On-Time
Year	Who Began the Program	for Graduation	Time Graduates	Completion Rate
2019	95	95	72	76%
2020	157	156	97	62%

2019	95	95	72	76%
2020	157	156	97	62%

Student's Initials: _____ Date: _____

Initial only after you have had sufficient time to read and understand the information.

Students Completing Within 150% of the Published Program Length

Calendar	Number of Students	Students Available	150% Graduates	150% Completion
Year	Who Began the Program	for Graduation		Rate
2019	95	95	76	80%
2020	157	165	120	77%

Student's Initials:	Date	
Student's initials:	Date:	

Initial only after you have had sufficient time to read and understand the information.

Job Placement Rates (includes data for the two calendar years prior to reporting)

Calendar Year	Number of Students Who Began the Program	Number of Graduates	Graduates Available for Employment	Graduates Employed in the Field	Placement Rate % Employed in the Field
2019	95	78	77	64	83%
2020	157	124	118	73	62%

The following information is available upon request from the Career Services Department or Campus Director: a list of the employment positions determined to be within this program's field of study, and used to calculate job placement rates.



Gainfully Employed Categories (includes data for the two calendar years prior to reporting)

Part-Time vs. Full-Time Employment

Calendar Year	Graduate Employed in the Field 20-29 Hours Per Week	Graduates Employed in the Field at Least 30 Hours Per Week	Total Graduates Employed in the Field
2019	3	61	64
2020	8	65	73

Single Position vs. Concurrent Aggregated Position

Calendar Year	Graduates Employed in the Field in a Single Position	Graduates Employed in the Field in Concurrent Aggregated Positions	Total Graduates Employed in the Field
2019	64	0	64
2020	73	0	73

Self-Employed / Freelance Position

Calendar Year	Graduates Employed who are Self Employed or Working Freelance	Total Graduates Employed in the Field
2019	0	64
2020	0	73

Institution Employment

Calendar Year	Graduates Employed in the Field who are Employed by the Institution, an Employer Owned by the Institution, or an Employer who Shares Ownership with the Institution	Total Graduates Employed in the Field
2019	0	64
2020	0	73

Student's Initials:	Date:	
Initial and after you have h	ad aufficient time to read	and understand the infe

Initial only after you have had sufficient time to read and understand the information



<u>License Examination Pass Rates (includes data for the two calendar year prior to reporting)</u>

Calendar Year	Number of Graduates in Calendar Year	Number of Graduates Taking Exam	Number Who Passed First Available Exam	Number Who Failed First Available Exam	Pass Rate
2019	**	**	**	**	**
2020	**	**	**	**	**

^{**}This program does not lead to employment requiring licensure.

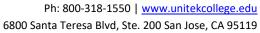
Student's Initials:	Date:
Initial only after you have had s	ufficient time to read and understand the information.
Salary and Wage Information	n (includes data for the two calendar years prior to reporting)

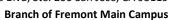
Calendar Year	Graduates Available for Employment	Graduates Employed in Field	\$20,001 - \$25,000	\$25,001 - \$30,000	\$30,001 - \$35,000	\$35,001 - \$40,000	\$40,001 - \$45,000
2019	77	64	1	0	25	23	6
2020	118	73	0	0	9	36	18

Calendar Year	Graduates Available for Employment	Graduates Employed in Field	\$45,001 - \$50,000	\$50,001 - \$55,000	\$55,001 - \$60,000	\$60,001 - \$65,000	No Salary Information Reported
2019	77	64	3	1	0	1	4
2020	118	73	5	1	2	1	1

A list of sources used to substantiate salary disclosures is available from the school. This information can be obtained upon request from the Career Services Department or Campus Director.

Student's Initials:	Date:	
Initial only after you	have had sufficient time to read	and understand the information.







Cost of Education Program

Total charges for the program for students completing on-time in 2020: \$14,340.00. Additional charges may be incurred if the program is not completed on-time.

Total charges for the program for stonic be incurred if the program is not cor		\$12,870.00.	Additional charges may
Student's Initials:	Date:		

Initial only after you have had sufficient time to read and understand the information.

Branch of Fremont Main Campus





Federal Student Loan Debt

Calendar	Most recent three	The average amount	The percentage of	The percentage of
Year	year cohort default	of federal student loan	graduates in	enrolled students
	rate, as reported by	debt of 2019/2020	2019/2020 who took	in 2019/2020
	the United State	graduates who took	out federal student	receiving federal
	Department of	out federal student	loans to pay for this	student loans to
	Education ¹	loans at this institution	program	pay for this
				program
2019	10%	\$6,758	77%	75%
2020	6.7%	\$5,919	73%	74%

¹The percentage of students who defaulted on their federal student loans is called the Cohort Default Rate (CDR). It shows the percentage of this school's students who were more than 270 days (9 months) behind on their federal student loans within three years of when the first payment was due. This is the most recent CDR reported by the U.S. Department of Education for the OPEID of this institution.

This fact sheet is filed with the Bureau for Private Postsecondary Education. Regardless of any information you may have relating to completion rates, placement rates, starting salaries, or license exam passage rates, this fact sheet contains the information as calculated pursuant to state law.

Any questions a student may have regarding this fact sheet that have not been satisfactorily answered by the institution may be directed to the Bureau for Private Postsecondary Education at 1747 N. Market Blvd. Ste 225 Sacramento, CA 95834 or P.O. Box 980818, West Sacramento, CA 95798-0818, www.bppe.ca.gov, toll-free phone number (888) 370-7589 or fax (916) 263-1897.

Student Name – Print	_	
Student Signature		
School Official		





Definitions:

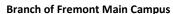
- "Number of Students Who Began the Program" means the number of students who began a program who were scheduled to complete the program within 100% of the published program length within the reporting calendar year and excludes all students who cancelled during the cancellation period.
- "Students Available for Graduation" is the number of students who began the program minus the number of students who have died, been incarcerated, or been called to active military duty.
- "Number of On-time Graduates" is the number of students who completed the program within 100% of the published program length within the reporting calendar year.
- "On-time Completion Rate" is the number of on-time graduates divided by the number of students available for graduation.
- "150% Graduates" is the number of students who completed the program within 150% of the program length (includes on-time graduates).
- "150% Completion Rate" is the number of students who completed the program in the reported calendar year within 150% of the published program length, including on-time graduates, divided by the number of students available for graduation.
- "Graduates Available for Employment" means the number of graduates minus the number of graduates unavailable for employment.
- "Graduates Unavailable for Employment" means the graduates who, after graduation, die, become
 incarcerated, are called to active military duty, are international students that leave the United States or
 do not have a visa allowing employment in the United States, or are continuing their education in an
 accredited or bureau-approved postsecondary institution.
- "Graduates Employed in the Field" means graduates who beginning within six months after a student
 completes the applicable educational program are gainfully employed, whose employment has been
 reported, and for whom the institution has documented verification of employment. For occupations for
 which the state requires passing an examination, the six months period begins after the announcement of
 the examination results for the first examination available after a student completes an applicable
 educational program.
- "Placement Rate Employed in the Field" is calculated by dividing the number of graduates gainfully employed in the field by the number of graduates available for employment.
- "Number of Graduates Taking Exam" is the number of graduates who took the first available exam in the reported calendar year.
- "First Available Exam Date" is the date for the first available exam after a student completed a program.
- "Passage Rate" is calculated by dividing the number of graduates who passed the exam by the number of graduates who took the reported licensing exam.
- "Number Who Passed First Available Exam" is the number of graduates who took and passed the first available licensing exam after completing the program.
- "Salary" is as reported by graduate or graduate's employer.
- "No Salary Information Reported" is the number of graduates for whom, after making reasonable attempts, the school was not able to obtain salary information.



Branch of Fremont Main Campus

STUDENT'S RIGHT TO CANCEL

- 1. The student has the right to cancel and obtain a refund of charges paid through attendance at the first class session, or the seventh (7th) day after enrollment, whichever is later.
- 2. "Enrollment" as stated in No. 1 above is defined as the execution of an enrollment agreement signed by all required parties.
- 3. To provide all students in the same class with equal time to cancel after beginning the educational program and to comply with the California Bureau for Private Postsecondary Education (BPPE) requirement in No. 1 above, the College extends the cancellation period and requires that students exercise the right to cancel by the seventh (7th) calendar day after their scheduled program start date.
- 4. Students may withdraw from the School at any time after the cancellation period & receive a pro rata refund if they have completed 60 percent or less of the scheduled days in their program's current payment period through the last day of attendance. The refund will be less a registration or administration fee not to exceed \$150.00. If a Student has completed more than 60 percent of the period of attendance for which the Student was charged, the tuition is considered earned & the Student will not receive a refund.
- 5. Cancellation shall occur when the student provides notice of cancellation at the address of their respective campus. This can be communicated by mail, email or hand delivery.
- 6. A cancellation notice, if sent by mail, is effective when deposited in the mail properly addressed with proper postage.
- 7. A cancellation notice need not take any particular form and, however expressed, it is effective if it shows that the student no longer wishes to be bound by the Enrollment Agreement.
- 8. If an enrollment is cancelled, the school will refund any money paid by the student, less a registration/administration fee not to exceed \$150.00, & less deductions for equipment not returned in good condition, within 45 days after the notice of cancellation is received. Textbooks and Chromebooks which have been opened (e.g. shrink wrap removed, or removed from their original packaging) are not returnable and cannot be refunded, regardless of condition.
- 9. Any registration fee is non-refundable if the cancellation request is received more than 3 days after signing the enrollment agreement.
- 10. Upon cancellation, if the student has received Federal Student Financial Aid funds, the student is entitled to a refund of monies not paid from Federal Student Financial Aid program funds.





School Performance Fact Sheet Calendar Years 2019 & 2020

Educational Program: Medical Office Administration **Program Length:** 9 months

On-Time Completion Rates (Graduation Rates)

Includes data for the two calendar years prior to reporting.

Calendar Year	Number of Students Who Began the Program	Students Available for Graduation	Number of On- Time Graduates	On-Time Completion Rate
2019	9	9	5	56%
2020	15	15	9	60%

Student's Initials:	Date:
Initial only after y	ou have had sufficient time to read and understand the information.

Students Completing Within 150% of the Published Program Length

Calendar	Number of Students	Students Available	150% Graduates	150% Completion
Year	Who Began the Program	for Graduation		Rate
2019	9	9	5	56%
2020	15	15	11	73%

Student's Initials:	Date:	
Initial only after you have	e had sufficient time to read	and understand the information.

Job Placement Rates (includes data for the two calendar years prior to reporting)

Calendar Year	Number of Students Who Began the Program	Number of Graduates	Graduates Available for Employment	Graduates Employed in the Field	Placement Rate % Employed in the Field
2019	9	5	5	3	60%
2020	15	11	10	7	70%

The following information is available upon request from the Career Services Department or Campus Director: a list of the employment positions determined to be within this program's field of study, and used to calculate job placement rates.



C4...d.a...4/a.l.a.!4!a.l.a.

Gainfully Employed Categories (includes data for the two calendar years prior to reporting)

Part-Time vs. Full-Time Employment

Calendar Year	Graduate Employed in the Field 20-29 Hours Per Week	Graduates Employed in the Field at Least 30 Hours Per Week	Total Graduates Employed in the Field
2019	0	3	3
2020	1	6	7

Single Position vs. Concurrent Aggregated Position

Calendar Year	Graduates Employed in the Field in a Single Position	Graduates Employed in the Field in Concurrent Aggregated Positions	Total Graduates Employed in the Field
2019	3	0	3
2020	7	0	7

Self-Employed / Freelance Position

Calendar	Graduates Employed who are Self Employed	Total Graduates Employed in the
Year	or Working Freelance	Field
2019	0	3
2020	0	7

Institution Employment

Calendar	Graduates Employed in the Field who are Employed by the	Total Graduates
Year	Institution, an Employer Owned by the Institution, or an	Employed in the
	Employer who Shares Ownership with the Institution	Field
2019	0	3
2020	0	7

Student's initials:	Date:	
Initial only after you have	e had sufficient time to rea	d and understand the informati

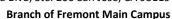
D-4--



License Examination Pass Rates (includes data for the two calendar year prior to reporting)

Calendar Year	Number of Graduates in Calendar Year	Number of Graduates Taking Exam	Number Who Passed First Available Exam	Number Who Failed First Available Exam	Pass Rate
2019	**	**	**	**	**
2020	**	**	**	**	**

^{**}This program does not lead to employment requiring licensure. Student's Initials: Date: ___ Initial only after you have had sufficient time to read and understand the information. Salary and Wage Information (includes data for the two calendar years prior to reporting) **Graduates Graduates** \$20,001 \$25,001 \$30,001 \$35,001 \$40,001 **No Salary** Calendar Available for **Employed** in Information Year Field \$25,000 \$30,000 \$35.000 \$40.000 \$45,000 **Employment** Reported 2019 3 0 5 0 3 0 0 0 10 7 0 0 1 4 2 0 2020 A list of sources used to substantiate salary disclosures is available from the school. This information can be obtained upon request from the Career Services Department or Campus Director. Student's Initials: _____ Date: ____ Initial only after you have had sufficient time to read and understand the information. **Cost of Education Program** Total charges for the program for students completing on-time in 2020: \$13,695.00. Additional charges may be incurred if the program is not completed on-time. Total charges for the program for students completing on-time in 2019: \$13,225.00. Additional charges may be incurred if the program is not completed on-time. Student's Initials: _____ Date: _____ Initial only after you have had sufficient time to read and understand the information.





Federal Student Loan Debt

Calendar	Most recent three	The average	The percentage	The percentage of
Year	year cohort default	amount of federal	of graduates in	enrolled students
	rate, as reported by	student loan debt	2019/2020 who	in 2019/2020
	the United State	of 2019/2020	took out federal	receiving federal
	Department of	graduates who	student loans to	student loans to
	Education ¹	took out federal	pay for this	pay for this
		student loans at	program	program
		this institution		
2019	10%	\$9,381	100%	89%
2020	6.7%	\$6,380	73%	67%

¹The percentage of students who defaulted on their federal student loans is called the Cohort Default Rate (CDR). It shows the percentage of this school's students who were more than 270 days (9 months) behind on their federal student loans within three years of when the first payment was due. This is the most recent CDR reported by the U.S. Department of Education for the OPEID of this institution.

This fact sheet is filed with the Bureau for Private Postsecondary Education. Regardless of any information you may have relating to completion rates, placement rates, starting salaries, or license exam passage rates, this fact sheet contains the information as calculated pursuant to state law.

Any questions a student may have regarding this fact sheet that have not been satisfactorily answered by the institution may be directed to the Bureau for Private Postsecondary Education at 1747 N. Market Blvd. Ste 225 Sacramento, CA 95834 or P.O. Box 980818, West Sacramento, CA 95798-0818, www.bppe.ca.gov, toll-free phone number (888) 370-7589 or fax (916) 263-1897.

Student Name – Print	_	
Student Signature		
School Official	 Date	





Definitions:

- "Number of Students Who Began the Program" means the number of students who began a program who were scheduled to complete the program within 100% of the published program length within the reporting calendar year and excludes all students who cancelled during the cancellation period.
- "Students Available for Graduation" is the number of students who began the program minus the number of students who have died, been incarcerated, or been called to active military duty.
- "Number of On-time Graduates" is the number of students who completed the program within 100% of the published program length within the reporting calendar year.
- "On-time Completion Rate" is the number of on-time graduates divided by the number of students available for graduation.
- "150% Graduates" is the number of students who completed the program within 150% of the program length (includes on-time graduates).
- "150% Completion Rate" is the number of students who completed the program in the reported calendar year within 150% of the published program length, including on-time graduates, divided by the number of students available for graduation.
- "Graduates Available for Employment" means the number of graduates minus the number of graduates unavailable for employment.
- "Graduates Unavailable for Employment" means the graduates who, after graduation, die, become
 incarcerated, are called to active military duty, are international students that leave the United States or
 do not have a visa allowing employment in the United States, or are continuing their education in an
 accredited or bureau-approved postsecondary institution.
- "Graduates Employed in the Field" means graduates who beginning within six months after a student
 completes the applicable educational program are gainfully employed, whose employment has been
 reported, and for whom the institution has documented verification of employment. For occupations for
 which the state requires passing an examination, the six months period begins after the announcement of
 the examination results for the first examination available after a student completes an applicable
 educational program.
- "Placement Rate Employed in the Field" is calculated by dividing the number of graduates gainfully employed in the field by the number of graduates available for employment.
- "Number of Graduates Taking Exam" is the number of graduates who took the first available exam in the reported calendar year.
- "First Available Exam Date" is the date for the first available exam after a student completed a program.
- "Passage Rate" is calculated by dividing the number of graduates who passed the exam by the number of graduates who took the reported licensing exam.
- "Number Who Passed First Available Exam" is the number of graduates who took and passed the first available licensing exam after completing the program.
- "Salary" is as reported by graduate or graduate's employer.
- "No Salary Information Reported" is the number of graduates for whom, after making reasonable attempts, the school was not able to obtain salary information.





STUDENT'S RIGHT TO CANCEL

- 1. The student has the right to cancel and obtain a refund of charges paid through attendance at the first class session, or the seventh (7th) day after enrollment, whichever is later.
- 2. "Enrollment" as stated in No. 1 above is defined as the execution of an enrollment agreement signed by all required parties.
- 3. To provide all students in the same class with equal time to cancel after beginning the educational program and to comply with the California Bureau for Private Postsecondary Education (BPPE) requirement in No. 1 above, the College extends the cancellation period and requires that students exercise the right to cancel by the seventh (7th) calendar day after their scheduled program start date.
- 4. Students may withdraw from the School at any time after the cancellation period & receive a pro rata refund if they have completed 60 percent or less of the scheduled days in their program's current payment period through the last day of attendance. The refund will be less a registration or administration fee not to exceed \$150.00. If a Student has completed more than 60 percent of the period of attendance for which the Student was charged, the tuition is considered earned & the Student will not receive a refund.
- 5. Cancellation shall occur when the student provides notice of cancellation at the address of their respective campus. This can be communicated by mail, email or hand delivery.
- 6. A cancellation notice, if sent by mail, is effective when deposited in the mail properly addressed with proper postage.
- 7. A cancellation notice need not take any particular form and, however expressed, it is effective if it shows that the student no longer wishes to be bound by the Enrollment Agreement.
- 8. If an enrollment is cancelled, the school will refund any money paid by the student, less a registration/administration fee not to exceed \$150.00, & less deductions for equipment not returned in good condition, within 45 days after the notice of cancellation is received. Textbooks and Chromebooks which have been opened (e.g. shrink wrap removed, or removed from their original packaging) are not returnable and cannot be refunded, regardless of condition.
- 9. Any registration fee is non-refundable if the cancellation request is received more than 3 days after signing the enrollment agreement.
- 10. Upon cancellation, if the student has received Federal Student Financial Aid funds, the student is entitled to a refund of monies not paid from Federal Student Financial Aid program funds.



School Performance Fact Sheet Calendar Years 2019 & 2020

Educational Program: Vocational Nursing **Program Lengths:** 1620 Hours

On-Time Completion Rates (Graduation Rates)

Includes data for the two calendar years prior to reporting.

Calendar Year	Number of Students Who Began the Program	Students Available for Graduation	Number of On- Time Graduates	On-Time Completion Rate
2019	216	216	147	68%
2020	242	242	186	77%

Student's Initials:	Date:	
Initial only after you have	had sufficient time to read an	d understand the information.

Students Completing Within 150% of the Published Program Length

Calendar Year	Number of Students Who Began the Program	Students Available for Graduation	150% Graduates	150% Completion Rate
2019	216	216	147	81%
2020	242	242	195	81%

Student's Initials:	Date:		
Initial only after you have had sufficient time to read and understand the information.			

Job Placement Rates (includes data for the two calendar years prior to reporting)

Calendar Year	Number of Students Who Began the Program	Number of Graduates	Graduates Available for Employment	Graduates Employed in the Field	Placement Rate % Employed in the Field
2019	216	180	174	115	66%
2020	242	205	196	116	59%

The following information is available upon request from the Career Services Department or Campus Director: a list of the employment positions determined to be within this program's field of study, and used to calculate job placement rates.



Gainfully Employed Categories (includes data for the two calendar years prior to reporting)

Part-Time vs. Full-Time Employment

Calendar Year	Graduate Employed in the Field 20-29 Hours Per Week	Graduates Employed in the Field at Least 30 Hours Per Week	Total Graduates Employed in the Field
2019	0	115	115
2020	4	112	116

Single Position vs. Concurrent Aggregated Position

Calendar Year	Graduates Employed in the Field in a Single Position	Graduates Employed in the Field in Concurrent Aggregated Positions	Total Graduates Employed in the Field
2019	115	0	115
2020	116	0	116

Self-Employed / Freelance Position

Calendar Year	Graduates Employed who are Self Employed or Working Freelance	Total Graduates Employed in the Field
2019	0	115
2020	0	116

Institution Employment

Calendar	Graduates Employed in the Field who are Employed by the	Total Graduates
Year	Institution, an Employer Owned by the Institution, or an Employer who Shares Ownership with the Institution	Employed in the Field
2019	0	115
2020	0	116

Student's Initials:	Date:

Initial only after you have had sufficient time to read and understand the information



License Examination Pass Rates (includes data for the two calendar year prior to reporting)

Calendar Year	Number of Graduates in Calendar Year	Number of Graduates Taking Exam	Number Who Passed First Available Exam	Number Who Failed First Available Exam	Pass Rate
2019	180	152	125	27	82%
2020	205	150	140	10	93%

Licensure examination passage data is not available from the state agency administering the examination. We are unable to collect data from 83 graduates.

Student's initials:		Date:		
Initial only after ve	ou have had suffi	cient time to re	ad and understand the	information

Salary and Wage Information (includes data for the two calendar years prior to reporting)

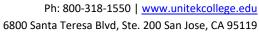
Calendar Year	Graduates Available for Employment	Graduates Employed in Field	\$30,001 - \$35,000	\$35,001 - \$40,000	\$45,001 - \$50,000	\$50,001 - \$55,000	\$55,001 - \$60,000	\$60,001 - \$65,000
2019	174	115	0	0	3	1	17	28
2020	196	116	1	0	1	3	15	29

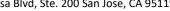
Calendar Year	Graduates Available for Employment	Graduates Employed in Field	\$65,001 - \$70,000	\$70,001 - \$75,000	\$75,001 - \$80,000	\$80,001 - \$85,000	\$85,001 - \$90,000
2019	174	115	4	8	2	3	0
2020	196	116	22	24	4	9	0

Calendar Year	Graduates Available for Employment	Graduates Employed in Field	\$90,001 - \$95,000	\$95,001 - \$100,000	No Salary Information Reported
2019	174	115	0	0	49
2020	196	116	0	1	7

A list of sources used to substantiate salary disclosures is available from the school. This information can be obtained upon request from the Career Services Department or Campus Director.

Student's Initials:	Date:	
Initial only after you have	had sufficient time to read	and understand the information.









Cost of Education Program

Total charges for the program for students completing on-time in 2020: \$36,334.00.	Additional charges may
be incurred if the program is not completed on-time.	
Total charges for the program for students completing on-time in 2019: \$36,254.00.	Additional charges may
be incurred if the program is not completed on-time.	

Student's Initials:	Date:	
Initial only after you have	had sufficient time to rea	d and understand the information.

Branch of Fremont Main Campus



Federal Student Loan Debt

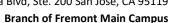
Calendar	Most recent three	The average amount	The percentage of	The percentage of
Year	year cohort default	of federal student loan	graduates in	enrolled students in
	rate, as reported by	debt of 2019/2020	2019/2020 who took	2019/2020 receiving
	the United State	graduates who took	out federal student	federal student
	Department of	out federal student	loans to pay for this	loans to pay for this
	Education ¹	loans at this institution	program	program
2019	10%	\$16,733	83%	81%
2020	6.7%	\$15,221	80%	79%

¹The percentage of students who defaulted on their federal student loans is called the Cohort Default Rate (CDR). It shows the percentage of this school's students who were more than 270 days (9 months) behind on their federal student loans within three years of when the first payment was due. This is the most recent CDR reported by the U.S. Department of Education for the OPEID of this institution.

This fact sheet is filed with the Bureau for Private Postsecondary Education. Regardless of any information you may have relating to completion rates, placement rates, starting salaries, or license exam passage rates, this fact sheet contains the information as calculated pursuant to state law.

Any questions a student may have regarding this fact sheet that have not been satisfactorily answered by the institution may be directed to the Bureau for Private Postsecondary Education at 1747 N. Market Blvd. Ste 225 Sacramento, CA 95834 or P.O. Box 980818, West Sacramento, CA 95798-0818, www.bppe.ca.gov, toll-free phone number (888) 370-7589 or fax (916) 263-1897.

Student Name – Print		
Student Signature	Date	
School Official	 Date	





Definitions:

- "Number of Students Who Began the Program" means the number of students who began a program who were scheduled to complete the program within 100% of the published program length within the reporting calendar year and excludes all students who cancelled during the cancellation period.
- "Students Available for Graduation" is the number of students who began the program minus the number of students who have died, been incarcerated, or been called to active military duty.
- "Number of On-time Graduates" is the number of students who completed the program within 100% of the published program length within the reporting calendar year.
- "On-time Completion Rate" is the number of on-time graduates divided by the number of students available for graduation.
- "150% Graduates" is the number of students who completed the program within 150% of the program length (includes on-time graduates).
- "150% Completion Rate" is the number of students who completed the program in the reported calendar year within 150% of the published program length, including on-time graduates, divided by the number of students available for graduation.
- "Graduates Available for Employment" means the number of graduates minus the number of graduates unavailable for employment.
- "Graduates Unavailable for Employment" means the graduates who, after graduation, die, become
 incarcerated, are called to active military duty, are international students that leave the United States or
 do not have a visa allowing employment in the United States, or are continuing their education in an
 accredited or bureau-approved postsecondary institution.
- "Graduates Employed in the Field" means graduates who beginning within six months after a student
 completes the applicable educational program are gainfully employed, whose employment has been
 reported, and for whom the institution has documented verification of employment. For occupations for
 which the state requires passing an examination, the six months period begins after the announcement of
 the examination results for the first examination available after a student completes an applicable
 educational program.
- "Placement Rate Employed in the Field" is calculated by dividing the number of graduates gainfully employed in the field by the number of graduates available for employment.
- "Number of Graduates Taking Exam" is the number of graduates who took the first available exam in the reported calendar year.
- "First Available Exam Date" is the date for the first available exam after a student completed a program.
- "Passage Rate" is calculated by dividing the number of graduates who passed the exam by the number of graduates who took the reported licensing exam.
- "Number Who Passed First Available Exam" is the number of graduates who took and passed the first available licensing exam after completing the program.
- "Salary" is as reported by graduate or graduate's employer.
- "No Salary Information Reported" is the number of graduates for whom, after making reasonable attempts, the school was not able to obtain salary information.



Branch of Fremont Main Campus

STUDENT'S RIGHT TO CANCEL

- 1. The student has the right to cancel and obtain a refund of charges paid through attendance at the first class session, or the seventh (7th) day after enrollment, whichever is later.
- 2. "Enrollment" as stated in No. 1 above is defined as the execution of an enrollment agreement signed by all required parties.
- 3. To provide all students in the same class with equal time to cancel after beginning the educational program and to comply with the California Bureau for Private Postsecondary Education (BPPE) requirement in No. 1 above, the College extends the cancellation period and requires that students exercise the right to cancel by the seventh (7th) calendar day after their scheduled program start date.
- 4. Students may withdraw from the School at any time after the cancellation period & receive a pro rata refund if they have completed 60 percent or less of the scheduled days in their program's current payment period through the last day of attendance. The refund will be less a registration or administration fee not to exceed \$150.00. If a Student has completed more than 60 percent of the period of attendance for which the Student was charged, the tuition is considered earned & the Student will not receive a refund.
- 5. Cancellation shall occur when the student provides notice of cancellation at the address of their respective campus. This can be communicated by mail, email or hand delivery.
- 6. A cancellation notice, if sent by mail, is effective when deposited in the mail properly addressed with proper postage.
- 7. A cancellation notice need not take any particular form and, however expressed, it is effective if it shows that the student no longer wishes to be bound by the Enrollment Agreement.
- 8. If an enrollment is cancelled, the school will refund any money paid by the student, less a registration/administration fee not to exceed \$150.00, & less deductions for equipment not returned in good condition, within 45 days after the notice of cancellation is received. Textbooks and Chromebooks which have been opened (e.g. shrink wrap removed, or removed from their original packaging) are not returnable and cannot be refunded, regardless of condition.
- 9. Any registration fee is non-refundable if the cancellation request is received more than 3 days after signing the enrollment agreement.
- 10. Upon cancellation, if the student has received Federal Student Financial Aid funds, the student is entitled to a refund of monies not paid from Federal Student Financial Aid program funds.



School Performance Fact Sheet Calendar Years 2019 & 2020

Educational Program: Vocational Nursing Prerequisite Course Program Length: 1 month

On-Time Completion Rates (Graduation Rates)

Includes data for the two calendar years prior to reporting.

Calendar Year	Number of Students Who Began the Program	Students Available for Graduation	Number of On- Time Graduates	On-Time Completion Rate
2019	317	317	280	88%
2020	440	440	389	88%

Student's Initials:	Date:
Initial only after you have had suffic	ient time to read and understand the information.

Students Completing Within 150% of the Published Program Length

Calendar Year	Number of Students Who Began the Program	Students Available for Graduation	150% Graduates	150% Completion Rate
2019	317	317	280	88%
2020	440	440	389	88%

Student's Initials:	Date:
Initial only after you have had suffic	ient time to read and understand the information.

Job Placement Rates (includes data for the two calendar years prior to reporting)

Calendar Year	Number of Students Who Began the Program	Number of Graduates	Graduates Available for Employment	Graduates Employed in the Field	Placement Rate % Employed in the Field
2019	317	280	280	0	0
2020	440	389	389	0	0

As an avocational course required for admission to the Vocational Nursing program, this course does not lead to employment. The following information is available upon request from the Career Services Department or Campus Director: a list of the employment positions determined to be within this program's field of study, and used to calculate job placement rates.



Gainfully Employed Categories (includes data for the two calendar years prior to reporting)

Part-Time vs. Full-Time Employment

Calendar Year	Graduate Employed in the Field 20-29 Hours Per Week	Graduates Employed in the Field at Least 30 Hours Per Week	Total Graduates Employed in the Field
2019	0	0	0
2020	0	0	0

Single Position vs. Concurrent Aggregated Position

Calendar Year	Graduates Employed in the Field in a Single Position	Graduates Employed in the Field in Concurrent Aggregated Positions	Total Graduates Employed in the Field
2019	0	0	0
2020	0	0	0

Self-Employed / Freelance Position

Calendar	Graduates Employed who are Self Employed	Total Graduates Employed in the
Year	or Working Freelance	Field
2019	0	0
2020	0	0

Institution Employment

Calendar Year	Graduates Employed in the Field who are Employed by the Institution, an Employer Owned by the Institution, or an Employer who Shares Ownership with the Institution	Total Graduates Employed in the Field
2019	0	0
2020	0	0

Student's Initials	: Date:	
Initial only after	you have had sufficient time to read	and understand the information



Student's Initials: _____

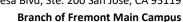
License Examination Pass Rates (includes data for the two calendar year prior to reporting)

Calendar Year	Number of Graduates in Calendar Year	Number of Graduates Taking Exam	Number Who Passed First Available Exam	Number Who Failed First Available Exam	Pass Rate
2019	**	**	**	**	**
2020	**	**	**	**	**

^{**}This program does not lead to employment requiring licensure. Student's Initials: Date: ____ Initial only after you have had sufficient time to read and understand the information. Salary and Wage Information (includes data for the two calendar years prior to reporting) Graduates Graduates \$20,001 \$25,001 \$30,001 \$35,001 No Salary Calendar Available for Information **Employed** in Year \$30,000 \$40,000 **Employment** Field \$25,000 \$35,000 Reported 2019 280 0 0 0 0 0 2020 388 0 0 0 0 0 0 A list of sources used to substantiate salary disclosures is available from the school. This information can be obtained upon request from the Career Services Department or Campus Director. Student's Initials: Date: Initial only after you have had sufficient time to read and understand the information. **Cost of Education Program** Total charges for the program for students completing on-time in 2020: \$1,655.00. Additional charges may be incurred if the program is not completed on-time. Total charges for the program for students completing on-time in 2019: \$1,655.00. Additional charges may be incurred if the program is not completed on-time.

Date: _____

Initial only after you have had sufficient time to read and understand the information.





Federal Student Loan Debt

Calendar	Most recent three	The average amount	The percentage of	The percentage of
Year	year cohort default	of federal student loan	graduates in	enrolled students in
	rate, as reported by	debt of 2019/2020	2019/2020 who took	2019/2020 receiving
	the United State	graduates who took	out federal student	federal student
	Department of	out federal student	loans to pay for this	loans to pay for this
	Education ¹	loans at this institution	program	program
2019	10%	\$0	0%	0%
2020	6.7%	\$0	0%	0%

¹The percentage of students who defaulted on their federal student loans is called the Cohort Default Rate (CDR). It shows the percentage of this school's students who were more than 270 days (9 months) behind on their federal student loans within three years of when the first payment was due. This is the most recent CDR reported by the U.S. Department of Education for the OPEID of this institution.

This fact sheet is filed with the Bureau for Private Postsecondary Education. Regardless of any information you may have relating to completion rates, placement rates, starting salaries, or license exam passage rates, this fact sheet contains the information as calculated pursuant to state law.

Any questions a student may have regarding this fact sheet that have not been satisfactorily answered by the institution may be directed to the Bureau for Private Postsecondary Education at 1747 N. Market Blvd. Ste 225 Sacramento, CA 95834 or P.O. Box 980818, West Sacramento, CA 95798-0818, www.bppe.ca.gov, toll-free phone number (888) 370-7589 or fax (916) 263-1897.

Student Name – Print		
Student Signature	 Date	
School Official	 Date	





Definitions:

- "Number of Students Who Began the Program" means the number of students who began a program who were scheduled to complete the program within 100% of the published program length within the reporting calendar year and excludes all students who cancelled during the cancellation period.
- "Students Available for Graduation" is the number of students who began the program minus the number of students who have died, been incarcerated, or been called to active military duty.
- "Number of On-time Graduates" is the number of students who completed the program within 100% of the published program length within the reporting calendar year.
- "On-time Completion Rate" is the number of on-time graduates divided by the number of students available for graduation.
- "150% Graduates" is the number of students who completed the program within 150% of the program length (includes on-time graduates).
- "150% Completion Rate" is the number of students who completed the program in the reported calendar year within 150% of the published program length, including on-time graduates, divided by the number of students available for graduation.
- "Graduates Available for Employment" means the number of graduates minus the number of graduates unavailable for employment.
- "Graduates Unavailable for Employment" means the graduates who, after graduation, die, become
 incarcerated, are called to active military duty, are international students that leave the United States or
 do not have a visa allowing employment in the United States, or are continuing their education in an
 accredited or bureau-approved postsecondary institution.
- "Graduates Employed in the Field" means graduates who beginning within six months after a student
 completes the applicable educational program are gainfully employed, whose employment has been
 reported, and for whom the institution has documented verification of employment. For occupations for
 which the state requires passing an examination, the six months period begins after the announcement of
 the examination results for the first examination available after a student completes an applicable
 educational program.
- "Placement Rate Employed in the Field" is calculated by dividing the number of graduates gainfully employed in the field by the number of graduates available for employment.
- "Number of Graduates Taking Exam" is the number of graduates who took the first available exam in the reported calendar year.
- "First Available Exam Date" is the date for the first available exam after a student completed a program.
- "Passage Rate" is calculated by dividing the number of graduates who passed the exam by the number of graduates who took the reported licensing exam.
- "Number Who Passed First Available Exam" is the number of graduates who took and passed the first available licensing exam after completing the program.
- "Salary" is as reported by graduate or graduate's employer.
- "No Salary Information Reported" is the number of graduates for whom, after making reasonable attempts, the school was not able to obtain salary information.





STUDENT'S RIGHT TO CANCEL

- 1. The student has the right to cancel and obtain a refund of charges paid through attendance at the first class session, or the seventh (7th) day after enrollment, whichever is later.
- 2. "Enrollment" as stated in No. 1 above is defined as the execution of an enrollment agreement signed by all required parties.
- 3. To provide all students in the same class with equal time to cancel after beginning the educational program and to comply with the California Bureau for Private Postsecondary Education (BPPE) requirement in No. 1 above, the College extends the cancellation period and requires that students exercise the right to cancel by the seventh (7th) calendar day after their scheduled program start date.
- 4. Students may withdraw from the School at any time after the cancellation period & receive a pro rata refund if they have completed 60 percent or less of the scheduled days in their program's current payment period through the last day of attendance. The refund will be less a registration or administration fee not to exceed \$150.00. If a Student has completed more than 60 percent of the period of attendance for which the Student was charged, the tuition is considered earned & the Student will not receive a refund.
- 5. Cancellation shall occur when the student provides notice of cancellation at the address of their respective campus. This can be communicated by mail, email or hand delivery.
- 6. A cancellation notice, if sent by mail, is effective when deposited in the mail properly addressed with proper postage.
- 7. A cancellation notice need not take any particular form and, however expressed, it is effective if it shows that the student no longer wishes to be bound by the Enrollment Agreement.
- 8. If an enrollment is cancelled, the school will refund any money paid by the student, less a registration/administration fee not to exceed \$150.00, & less deductions for equipment not returned in good condition, within 45 days after the notice of cancellation is received. Textbooks and Chromebooks which have been opened (e.g. shrink wrap removed, or removed from their original packaging) are not returnable and cannot be refunded, regardless of condition.
- 9. Any registration fee is non-refundable if the cancellation request is received more than 3 days after signing the enrollment agreement.
- 10. Upon cancellation, if the student has received Federal Student Financial Aid funds, the student is entitled to a refund of monies not paid from Federal Student Financial Aid program funds.