SCHOOL PERFORMANCE FACT SHEET CALENDAR YEARS 2018 & 2019

Bachelor of Arts, International Policy 4 semesters

On-Time Completion Rates (Graduation Rates)

Includes data for the two calendar years prior to reporting.

Calendar Year	Number of Students Who Began the Program	Students Available for Graduation	Number of On- Time Graduates	On-Time Completion Rate
2018	n/a	n/a	n/a	%
2019	11	11	4	36%

Student's Initials	:Date:			
Initial only after v	ou have had suffic	eient time to read and	understand	the information.

Job Placement Rates (includes data for the two calendar years prior to reporting)

This program does not lead to employment in a specific job.

Calendar	Number of	Number of	Graduates	Graduates	Placement Rate %
Year	Students	Graduates	Available for	Employed in the	Employed in the
	Who		Employment	Field	Field
	Began				
	Program				
2018	N/A	N/A	N/A	N/A	N/A
2019	N/A	N/A	N/A	N/A	N/A

You may obtain from the institution a list of the employment positions determined to be in the field for which a student received education and training by contacting your academic advisor or a campus staff member.

Gainfully Employed Categories (includes data for the two calendar years prior to reporting)

Part-Time vs. Full-Time Employment

Calendar Year	Graduate Employed in the Field 20-29 Hours Per Week	Graduates Employed in the Field at Least 30 Hours Per Week	Total Graduates Employed in the Field
2018	N/A	N/A	N/A
2019	N/A	N/A	N/A

Single Position vs. Concurrent Aggregated Position

	Calendar Year	Graduates Employed in the Field in a Single Position	Graduates Employed in the Field in Concurrent Aggregated Positions	Total Graduates Employed in the Field
	2018	N/A	N/A	N/A
Ī	2019	N/A	N/A	N/A

b
u Self-Employed / Freelance Position
M

Calendar Year	Graduates Employed who are Self-	Total Graduates
	Employed or Working Freelance	Employed in the Field
2018	N/A	N/A
2019	N/A	N/A

Institutional Employment

Calendar Year	Graduates Employed in the Field who are Employed by the Institution, an Employer Owned by the Institution, or an Employer who Shares Ownership with the Institution.	Total Graduates Employed in the Field
2018	N/A	N/A
2019	N/A	N/A

Student's Initials:	Date:			
Initial only after vo	ou have had sufficient t	time to read and u	understand the i	information.

License Examination Passage Rates (includes data for the two calendar years prior to reporting)

Calendar	Number of	Number of	Number Who	Number Who	Passage
Year	Graduates in	Graduates	Passed First	Failed First	Rate
	Calendar Year	Taking Exam	Available Exam	Available	
				Exam	
2018	N/A	N/A	N/A	N/A	N/A
2019	N/A	N/A	N/A	N/A	N/A

Licensure examination passage data is not available from the state agency administering the examination. We are unable to collect date from # graduates.

Student's Initials:	Date:	
Initial only after y	ou have had sufficient	time to read and understand the information.

Salary and Wage Information (includes data for the two calendar years prior to reporting)

Annual salary and wages reported for graduates employed in the field.

	, ,						
Calendar	Graduates	Graduates	\$20,001	\$35,001	\$40,001	\$45,001	No Salary
Year	Available for	Employed in	-	-	-	-	Information
	Employment	Field	\$25,000	\$40,000	\$45,000	\$50,000	Reported
2018	N/A	N/A	N/A	N/A	N/A	N/A	N/A
2019	N/A	N/A	N/A	N/A	N/A	N/A	N/A

A list of sources used to substantiate salary disclosures is available from the school by contacting your academic advisor or a campus staff member.

Student's Initials:Date: Initial only after you have had sufficient time to read and understand the information.
Cost of Educational Program
Total charges for the program for students completing on-time in 2019: \$124,782. Additional charges may be incurred if the program is not completed on-time.
Student's Initials:Date: Initial only after you have had sufficient time to read and understand the information.



Federal Student Loan Debt

	wost recent three	The percentage of	The average amount of	The percentage of			
	year cohort default	enrolled students in	federal student loan debt	graduates in 2019			
	rate, as reported by	2019-20 receiving	of 2019 graduates who	who took out			
	the United State	federal student loans	took out federal student	federal student			
	Department of	to pay for this	loans at this institution.	loans to pay for this			
	Education. ¹	program.		program.			
	1.0%	33%	\$66,908	46%			
	¹ The percentage of students v	who defaulted on their federal st	tudent loans is called the Cohort	Default Rate (CDR). It shows			
	the percentage of this school's	s students who were more than 2	70 days (9 months) behind on the	ir federal student loans within			
	three years of when the first p	ayment was due. This is the mo	st recent CDR reported by the U.	S. Department of Education.			
	Student's Initials:Date:						
	Initial only after you have had sufficient time to read and understand the information.						
T	his fact sheet is filed with the	Bureau for Private Postsecond	lary Education. Regardless of ar	ny information you may have			
re	elating to completion rates, pl	acement rates, starting salaries	, or license exam passage rates	, this fact sheet contains the			
in	formation as calculated pursu	ant to state law.					
			at have not been satisfactorily and				
		-	at 2535 Capitol Oaks Drive, Suite	400, Sacramento, CA 95833,			
W	ww.bppe.ca.gov, toll-free tele	ohone number (888) 370-7589 o	or by fax (916) 263-1897.				
	Student Name - Print						
	 Student Signature		 Date				
	otadont oignataro		Duio				
	^						
	Seamus Durrica	_	05/24/2021				
		School Official	Date				



Definitions

- "Number of Students Who Began the Program" means the number of students who began a program who were scheduled to complete the program within 100% of the published program length within the reporting calendar year and excludes all students who cancelled during the cancellation period.
- "Students Available for Graduation" is the number of students who began the program minus the number of students who have died, been incarcerated, or been called to active military duty.
- "Number of On-time Graduates" is the number of students who completed the program within 100% of the published program length within the reporting calendar year.
- "On-time Completion Rate" is the number of on-time graduates divided by the number of students available for graduation.
- "150% Graduates" is the number of students who completed the program within 150% of the program length (includes on-time graduates).
- "150% Completion Rate" is the number of students who completed the program in the reported calendar year within 150% of the published program length, including on-time graduates, divided by the number of students available for graduation.
- "Graduates Available for Employment" means the number of graduates minus the number of graduates unavailable for employment.
- "Graduates Unavailable for Employment" means the graduates who, after graduation, die, become incarcerated, are
 called to active military duty, are international students that leave the United States or do not have a visa allowing
 employment in the United States, or are continuing their education in an accredited or bureau-approved
 postsecondary institution.
- "Graduates Employed in the Field" means graduates who beginning within six months after a student completes the
 applicable educational program are gainfully employed, whose employment has been reported, and for whom the
 institution has documented verification of employment. For occupations for which the state requires passing an
 examination, the six months period begins after the announcement of the examination results for the first examination
 available after a student completes an applicable educational program.
- "Placement Rate Employed in the Field" is calculated by dividing the number of graduates gainfully employed in the field by the number of graduates available for employment.
- "Number of Graduates Taking Exam" is the number of graduates who took the first available exam in the reported calendar year.



- student completed a program.
- "Passage Rate" is calculated by dividing the number of graduates who passed the exam by the number of graduates who took the reported licensing exam.
- "Number Who Passed First Available Exam" is the number of graduates who took and passed the first available licensing exam after completing the program.
- "Salary" is as reported by graduate or graduate's employer.
- "No Salary Information Reported" is the number of graduates for whom, after making reasonable attempts, the school was not able to obtain salary information.

e b

STUDENT'S RIGHT TO CANCEL

STUDENT'S RIGHT TO CANCEL

Students have the right to cancel their enrollment without any penalty or obligations and receive a full refund of charges paid through attendance at the first class session, or the seventh day after enrollment, whichever is later. After the end of the cancellation period, you also have the right to stop school at any time; and you have the right to receive a pro rata refund if you have completed 60 per cent or less of the scheduled days in the current payment period in your program through the last day of attendance.

A student who wishes to withdraw from the Middlebury Institute for academic or personal reasons may petition to do so at any time before the end of any semester. The petition may be obtained from the Records Office. Any refund of tuition will be based on the date of withdrawal. If you are using federal student financial aid funds to pay any portion of your tuition, you are only entitled to a refund of moneys not paid from federal student financial aid program funds. Cancellation shall occur when the student gives a dated, written notice of cancellation to MIIS. The written notice of cancellation, if sent by mail, is effective when deposited in the mail, properly addressed with postage prepaid, and does not require any particular form, so long as it is signed and dated. The student should keep proof of delivery from the post office until any tuition refund is received. If you are using federal student financial aid funds to pay any portion of your tuition, you are only entitled to a refund of moneys not paid from federal student financial aid program funds.

For the purpose of determining a refund under this section, a student shall be deemed to have withdrawn from a program of instruction when any of the following occurs:

- The student notifies the institution of the student's withdrawal or as of the date of the student's withdrawal, whichever is later.
- The institution terminates the student's enrollment for failure to maintain satisfactory progress; failure to abide
 by the rules and regulations of the institution; absences in excess of maximum set forth by the institution;
 and/or failure to meet financial obligations to the School.

NOTICE: YOU MAY ASSERT AGAINST THE HOLDER OF THE PROMISSORY NOTE YOU SIGNED IN ORDER TO FINANCE THE COST OF THE EDUCATIONAL PROGRAM ALL OF THE CLAIMS AND DEFENSES THAT YOU COULD ASSERT AGAINST THIS INSTITUTION, UP TO THE AMOUNT YOU HAVE ALREADY PAID UNDER THE PROMISSORY NOTE.

SCHOOL PERFORMANCE FACT SHEET CALENDAR YEARS 2018 & 2019

Master of Arts, Conference Interpretation 4 semesters

On-Time Completion Rates (Graduation Rates)

Includes data for the two calendar years prior to reporting.

Calendar Year	Number of Students Who Began the Program	Students Available for Graduation	Number of On- Time Graduates	On-Time Completion Rate
2018	29	29	21	72%
2019	21	21	13	62%

Student's Initials	:Date:	
Initial only after y	ou have had sufficient t	time to read and understand the information.

Job Placement Rates (includes data for the two calendar years prior to reporting) This job does not lead to employment in a specific job.

Calenda Year	Number of Students Who Began Program	Number of Graduates	Graduates Available for Employment	Graduates Employed in the Field	Placement Rate % Employed in the Field
2018	N/A	N/A	N/A	N/A	N/A
2019	N/A	N/A	N/A	N/A	N/A

You may obtain from the institution a list of the employment positions determined to be in the field for which a student received education and training by contacting your academic advisor or a campus staff member.

Gainfully Employed Categories (includes data for the two calendar years prior to reporting)

Part-Time vs. Full-Time Employment

Calendar Year	Graduate Employed in the Field 20-29 Hours Per Week	Graduates Employed in the Field at Least 30 Hours Per Week	Employed in the Field	
2018	N/A	N/A	N/A	
2019	N/A	N/A	N/A	

Single Position vs. Concurrent Aggregated Position

Calendar Year	Graduates Employed in the Field in a Single Position	Graduates Employed in the Field in Concurrent Aggregated Positions	Total Graduates Employed in the Field	
2018	N/A	N/A	N/A	
2019	N/A	N/A	N/A	

b
u Self-Employed / Freelance Position

Calendar Year	Graduates Employed who are Self- Total Gradu	
	Employed or Working Freelance	Employed in the Field
2018	N/A	N/A
2019	N/A	N/A

Institutional Employment

Calendar Year	Graduates Employed in the Field who are Employed by the Institution, an Employer Owned by the Institution, or an Employer who Shares Ownership with the Institution.	Total Graduates Employed in the Field
2018	N/A	N/A
2019	N/A	N/A

Student's Initials:	Date:		
Initial only after vo	ou have had sufficient tim	e to read and understa	nd the information.

License Examination Passage Rates (includes data for the two calendar years prior to reporting)

Calendar	Number of	Number of	Number Who	Number Who	Passage
Year	Graduates in Calendar Year			Failed First Available Exam	Rate
2018	N/A	N/A	N/A	N/A	N/A
2019	N/A	N/A	N/A	N/A	N/A

Licensure examination passage data is not available from the state agency administering the examination. We are unable to collect date from # graduates.

Student's Initials:	Date:			
Initial only after y	ou have had sufficier	it time to read and	l understand	the information.

Salary and Wage Information (includes data for the two calendar years prior to reporting)

Annual salary and wages reported for graduates employed in the field.

	, , ,	9					
Calendar	Graduates	Graduates	\$20,001	\$35,001	\$40,001	\$45,001	No Salary
Year	Available for	Employed in	-	-	-	-	Information
	Employment	Field	\$25,000	\$40,000	\$45,000	\$50,000	Reported
2018	N/A	N/A	N/A	N/A	N/A	N/A	N/A
2019	N/A	N/A	N/A	N/A	N/A	N/A	N/A


A list of sources used to substantiate salary disclosures is available from the school by contacting your academic advisor or a campus staff member.

Student's Initials:Date: Initial only after you have had sufficient time to read and understand the information.
Cost of Educational Program
Total charges for the program for students completing on-time in 2019: \$83,188. Additional charges may be incurred if the program is not completed on-time.
Student's Initials:Date: Initial only after you have had sufficient time to read and understand the information.



Federal Student Loan Debt

	Most recent three	The percentage of	The average amount of	The percentage of
	year cohort default	enrolled students in	federal student loan debt	graduates in 2019
r	rate, as reported by	2019-20 receiving	of 2019 graduates who	who took out
	the United State	federal student loans	took out federal student	federal student
	Department of	to pay for this	loans at this institution.	loans to pay for this
	Education. ¹	program.		program.
	1.0%	33%	\$66, 908	46%
the	percentage of this school's	students who were more than	tudent loans is called the Cohort 270 days (9 months) behind on the ost recent CDR reported by the U.	eir federal student loans within
St	tudent's Initials:	Date:		
			I understand the information.	
In i ⊺his elati	fact sheet is filed with the	Bureau for Private Postsecon acement rates, starting salaries	dary Education. Regardless of ar s, or license exam passage rates	
Ini Fhis elati nform Any de di vwww	fact sheet is filed with the ing to completion rates, planation as calculated pursual questions a student may hardered to the Bureau for Princeted to the Bureau for Princeted to the student may hardered to the Bureau for Princeted to the student may hardered to the student may hard	Bureau for Private Postsecon acement rates, starting salaries ant to state law. ave regarding this fact sheet th	dary Education. Regardless of ar s, or license exam passage rates at have not been satisfactorily an at 2535 Capitol Oaks Drive, Suite	, this fact sheet contains the swered by the institution may
Ini This relati Inform Any oe di www S	fact sheet is filed with the ing to completion rates, planation as calculated pursual questions a student may harected to the Bureau for Probable ca.gov, toll-free teleptons.	Bureau for Private Postsecon acement rates, starting salaries ant to state law. ave regarding this fact sheet the vate Postsecondary Education	dary Education. Regardless of ar s, or license exam passage rates at have not been satisfactorily an at 2535 Capitol Oaks Drive, Suite	, this fact sheet contains the swered by the institution may



Definitions

- "Number of Students Who Began the Program" means the number of students who began a program who were scheduled to complete the program within 100% of the published program length within the reporting calendar year and excludes all students who cancelled during the cancellation period.
- "Students Available for Graduation" is the number of students who began the program minus the number of students who have died, been incarcerated, or been called to active military duty.
- "Number of On-time Graduates" is the number of students who completed the program within 100% of the published program length within the reporting calendar year.
- "On-time Completion Rate" is the number of on-time graduates divided by the number of students available for graduation.
- "150% Graduates" is the number of students who completed the program within 150% of the program length (includes on-time graduates).
- "150% Completion Rate" is the number of students who completed the program in the reported calendar year within 150% of the published program length, including on-time graduates, divided by the number of students available for graduation.
- "Graduates Available for Employment" means the number of graduates minus the number of graduates unavailable for employment.
- "Graduates Unavailable for Employment" means the graduates who, after graduation, die, become incarcerated, are
 called to active military duty, are international students that leave the United States or do not have a visa allowing
 employment in the United States, or are continuing their education in an accredited or bureau-approved
 postsecondary institution.
- "Graduates Employed in the Field" means graduates who beginning within six months after a student completes the
 applicable educational program are gainfully employed, whose employment has been reported, and for whom the
 institution has documented verification of employment. For occupations for which the state requires passing an
 examination, the six months period begins after the announcement of the examination results for the first examination
 available after a student completes an applicable educational program.
- "Placement Rate Employed in the Field" is calculated by dividing the number of graduates gainfully employed in the field by the number of graduates available for employment.
- "Number of Graduates Taking Exam" is the number of graduates who took the first available exam in the reported calendar year.



- student completed a program.
- "Passage Rate" is calculated by dividing the number of graduates who passed the exam by the number of graduates who took the reported licensing exam.
- "Number Who Passed First Available Exam" is the number of graduates who took and passed the first available licensing exam after completing the program.
- "Salary" is as reported by graduate or graduate's employer.
- "No Salary Information Reported" is the number of graduates for whom, after making reasonable attempts, the school was not able to obtain salary information.

e b

STUDENT'S RIGHT TO CANCEL

STUDENT'S RIGHT TO CANCEL

Students have the right to cancel their enrollment without any penalty or obligations and receive a full refund of charges paid through attendance at the first class session, or the seventh day after enrollment, whichever is later. After the end of the cancellation period, you also have the right to stop school at any time; and you have the right to receive a pro rata refund if you have completed 60 per cent or less of the scheduled days in the current payment period in your program through the last day of attendance.

A student who wishes to withdraw from the Middlebury Institute for academic or personal reasons may petition to do so at any time before the end of any semester. The petition may be obtained from the Records Office. Any refund of tuition will be based on the date of withdrawal. If you are using federal student financial aid funds to pay any portion of your tuition, you are only entitled to a refund of moneys not paid from federal student financial aid program funds. Cancellation shall occur when the student gives a dated, written notice of cancellation to MIIS. The written notice of cancellation, if sent by mail, is effective when deposited in the mail, properly addressed with postage prepaid, and does not require any particular form, so long as it is signed and dated. The student should keep proof of delivery from the post office until any tuition refund is received. If you are using federal student financial aid funds to pay any portion of your tuition, you are only entitled to a refund of moneys not paid from federal student financial aid program funds.

For the purpose of determining a refund under this section, a student shall be deemed to have withdrawn from a program of instruction when any of the following occurs:

- The student notifies the institution of the student's withdrawal or as of the date of the student's withdrawal, whichever is later.
- The institution terminates the student's enrollment for failure to maintain satisfactory progress; failure to abide by the rules and regulations of the institution; absences in excess of maximum set forth by the institution; and/or failure to meet financial obligations to the School.

NOTICE: YOU MAY ASSERT AGAINST THE HOLDER OF THE PROMISSORY NOTE YOU SIGNED IN ORDER TO FINANCE THE COST OF THE EDUCATIONAL PROGRAM ALL OF THE CLAIMS AND DEFENSES THAT YOU COULD ASSERT AGAINST THIS INSTITUTION, UP TO THE AMOUNT YOU HAVE ALREADY PAID UNDER THE PROMISSORY NOTE.

SCHOOL PERFORMANCE FACT SHEET CALENDAR YEARS 2018 & 2019

Certificate, Financial Crime Management 2 semesters

On-Time Completion Rates (Graduation Rates)

Includes data for the two calendar years prior to reporting.

Calendar Year	Number of Students Who Began the	Students Available for	Number of On- Time	On-Time Completion Rate
	Program	Graduation	Graduates	
2018	0	0	0	0
2019	1	1	1	100%

Student's Initia	lls:Date:	
Initial only afte	r you have had suf	ficient time to read and understand the information.

Job Placement Rates (includes data for the two calendar years prior to reporting) This program does not lead to employment in a specific job.

Calendar	Number of	Number of	Graduates	Graduates	Placement Rate %
Year	Students	Graduates	Available for	Employed in the	Employed in the
	Who		Employment	Field	Field
	Began				
	Program				
2018	N/A	N/A	N/A	N/A	N/A
2019	N/A	N/A	N/A	N/A	N/A

You may obtain from the institution a list of the employment positions determined to be in the field for which a student received education and training by contacting your academic advisor or a campus staff member.

Gainfully Employed Categories (includes data for the two calendar years prior to reporting)

Part-Time vs. Full-Time Employment

Calendar Year	Graduate Employed in the Field 20-29 Hours Per Week	Graduates Employed in the Field at Least 30 Hours Per Week	Total Graduates Employed in the Field
2018	N/A	N/A	N/A
2019	N/A	N/A	N/A

Single Position vs. Concurrent Aggregated Position

Calendar Year	Graduates Employed in the Field in a Single Position	Graduates Employed in the Field in Concurrent Aggregated Positions	Total Graduates Employed in the Field
2018	N/A	N/A	N/A
2019	N/A	N/A	N/A

b
u Self-Employed / Freelance Position
M

Calendar Year	Graduates Employed who are Self-	Total Graduates
	Employed or Working Freelance	Employed in the Field
2018	N/A	N/A
2019	N/A	N/A

Institutional Employment

Calendar Year	Graduates Employed in the Field who are Employed by the Institution, an Employer Owned by the Institution, or an Employer who Shares Ownership with the Institution.	Total Graduates Employed in the Field
2018	N/A	N/A
2019	N/A	N/A

Student's Initials:	Date:			
Initial only after vo	ou have had sufficient t	time to read and u	understand the i	information.

License Examination Passage Rates (includes data for the two calendar years prior to reporting)

Calendar	Number of	Number of	Number Who	Number Who	Passage
Year	Graduates in	Graduates	Passed First	Failed First	Rate
	Calendar Year	Taking Exam	Available Exam	Available	
				Exam	
2018	N/A	N/A	N/A	N/A	N/A
2019	N/A	N/A	N/A	N/A	N/A

Licensure examination passage data is not available from the state agency administering the examination. We are unable to collect date from # graduates.

Student's Initials:	Date:	_
Initial only after y	ou have had sufficient time to read	and understand the information.

Salary and Wage Information (includes data for the two calendar years prior to reporting)

Annual salary and wages reported for graduates employed in the field.

	, ,						
Calendar	Graduates	Graduates	\$20,001	\$35,001	\$40,001	\$45,001	No Salary
Year	Available for	Employed in	-	-	-	-	Information
	Employment	Field	\$25,000	\$40,000	\$45,000	\$50,000	Reported
2018	N/A	N/A	N/A	N/A	N/A	N/A	N/A
2019	N/A	N/A	N/A	N/A	N/A	N/A	N/A

A list of sources used to substantiate salary disclosures is available from the school by contacting your academic advisor or a campus staff member.

Student's Initials:Date: Initial only after you have had sufficient time to read and understand the information.					
		Cost of Educational Program			
Total charges for the program is not completed		ts completing on-time in 2019: \$21,317. Additional charges may be incurred if the			
Student's Initials: Initial only after you hav		nt time to read and understand the information.			



Federal Student Loan Debt

	Most recent three	The percentage of	The average amount of	The percentage of		
	year cohort default	enrolled students in	federal student loan debt	graduates in 2019		
	rate, as reported by	2019-20 receiving	of 2019 graduates who	who took out		
	the United State	federal student loans	took out federal student	federal student		
	Department of	to pay for this	loans at this institution.	loans to pay for this		
	Education. ¹	program.		program.		
	1.0%	n/a	n/a	n/a		
	the percentage of this school's	students who were more than 2	tudent loans is called the Cohort 270 days (9 months) behind on the st recent CDR reported by the U.	eir federal student loans within		
	Student's Initials: Initial only after you have h	_Date: _ ad sufficient time to read and	understand the information.			
re in A	This fact sheet is filed with the Bureau for Private Postsecondary Education. Regardless of any information you may have relating to completion rates, placement rates, starting salaries, or license exam passage rates, this fact sheet contains the information as calculated pursuant to state law. Any questions a student may have regarding this fact sheet that have not been satisfactorily answered by the institution may be directed to the Bureau for Private Postsecondary Education at 2535 Capitol Oaks Drive, Suite 400, Sacramento, CA 95833, www.bppe.ca.gov, toll-free telephone number (888) 370-7589 or by fax (916) 263-1897.					
	Student Name - Print					
	Student Signature Date					
	Seams Durrier 5/24/2021					
		School Official	Date			



Definitions

- "Number of Students Who Began the Program" means the number of students who began a program who were scheduled to complete the program within 100% of the published program length within the reporting calendar year and excludes all students who cancelled during the cancellation period.
- "Students Available for Graduation" is the number of students who began the program minus the number of students who have died, been incarcerated, or been called to active military duty.
- "Number of On-time Graduates" is the number of students who completed the program within 100% of the published program length within the reporting calendar year.
- "On-time Completion Rate" is the number of on-time graduates divided by the number of students available for graduation.
- "150% Graduates" is the number of students who completed the program within 150% of the program length (includes on-time graduates).
- "150% Completion Rate" is the number of students who completed the program in the reported calendar year within 150% of the published program length, including on-time graduates, divided by the number of students available for graduation.
- "Graduates Available for Employment" means the number of graduates minus the number of graduates unavailable for employment.
- "Graduates Unavailable for Employment" means the graduates who, after graduation, die, become incarcerated, are
 called to active military duty, are international students that leave the United States or do not have a visa allowing
 employment in the United States, or are continuing their education in an accredited or bureau-approved
 postsecondary institution.
- "Graduates Employed in the Field" means graduates who beginning within six months after a student completes the
 applicable educational program are gainfully employed, whose employment has been reported, and for whom the
 institution has documented verification of employment. For occupations for which the state requires passing an
 examination, the six months period begins after the announcement of the examination results for the first examination
 available after a student completes an applicable educational program.
- "Placement Rate Employed in the Field" is calculated by dividing the number of graduates gainfully employed in the field by the number of graduates available for employment.
- "Number of Graduates Taking Exam" is the number of graduates who took the first available exam in the reported calendar year.



- student completed a program.
- "Passage Rate" is calculated by dividing the number of graduates who passed the exam by the number of graduates who took the reported licensing exam.
- "Number Who Passed First Available Exam" is the number of graduates who took and passed the first available licensing exam after completing the program.
- "Salary" is as reported by graduate or graduate's employer.
- "No Salary Information Reported" is the number of graduates for whom, after making reasonable attempts, the school was not able to obtain salary information.

e b

STUDENT'S RIGHT TO CANCEL

STUDENT'S RIGHT TO CANCEL

Students have the right to cancel their enrollment without any penalty or obligations and receive a full refund of charges paid through attendance at the first class session, or the seventh day after enrollment, whichever is later. After the end of the cancellation period, you also have the right to stop school at any time; and you have the right to receive a pro rata refund if you have completed 60 per cent or less of the scheduled days in the current payment period in your program through the last day of attendance.

A student who wishes to withdraw from the Middlebury Institute for academic or personal reasons may petition to do so at any time before the end of any semester. The petition may be obtained from the Records Office. Any refund of tuition will be based on the date of withdrawal. If you are using federal student financial aid funds to pay any portion of your tuition, you are only entitled to a refund of moneys not paid from federal student financial aid program funds. Cancellation shall occur when the student gives a dated, written notice of cancellation to MIIS. The written notice of cancellation, if sent by mail, is effective when deposited in the mail, properly addressed with postage prepaid, and does not require any particular form, so long as it is signed and dated. The student should keep proof of delivery from the post office until any tuition refund is received. If you are using federal student financial aid funds to pay any portion of your tuition, you are only entitled to a refund of moneys not paid from federal student financial aid program funds.

For the purpose of determining a refund under this section, a student shall be deemed to have withdrawn from a program of instruction when any of the following occurs:

- The student notifies the institution of the student's withdrawal or as of the date of the student's withdrawal, whichever is later.
- The institution terminates the student's enrollment for failure to maintain satisfactory progress; failure to abide
 by the rules and regulations of the institution; absences in excess of maximum set forth by the institution;
 and/or failure to meet financial obligations to the School.

NOTICE: YOU MAY ASSERT AGAINST THE HOLDER OF THE PROMISSORY NOTE YOU SIGNED IN ORDER TO FINANCE THE COST OF THE EDUCATIONAL PROGRAM ALL OF THE CLAIMS AND DEFENSES THAT YOU COULD ASSERT AGAINST THIS INSTITUTION, UP TO THE AMOUNT YOU HAVE ALREADY PAID UNDER THE PROMISSORY NOTE.

SCHOOL PERFORMANCE FACT SHEET CALENDAR YEARS 2018 & 2019

Master of Arts, International Environmental Policy 4 semesters

On-Time Completion Rates (Graduation Rates)

Includes data for the two calendar years prior to reporting.

Calendar Year	Number of Students Who Began the Program	Students Available for Graduation	Number of On- Time Graduates	On-Time Completion Rate
2018	37	37	26	70%
2019	36	36	22	61%

Student's Initials	:Date:	
Initial only after y	ou have had sufficient time	to read and understand the information.

Job Placement Rates (includes data for the two calendar years prior to reporting) This program does not lead to employment in a specific job.

Calenda Year	Number of Students Who Began Program	Number of Graduates	Graduates Available for Employment	Graduates Employed in the Field	Placement Rate % Employed in the Field
2018	N/A	N/A	N/A	N/A	N/A
2019	N/A	N/A	N/A	N/A	N/A

You may obtain from the institution a list of the employment positions determined to be in the field for which a student received education and training by contacting your academic advisor or a campus staff member.

Gainfully Employed Categories (includes data for the two calendar years prior to reporting)

Part-Time vs. Full-Time Employment

Calendar Year	Graduate Employed in the Field 20-29 Hours Per Week	Graduates Employed in the Field at Least 30 Hours Per Week	Total Graduates Employed in the Field
2018	N/A	N/A	N/A
2019	N/A	N/A	N/A

Single Position vs. Concurrent Aggregated Position

Calendar Year	Graduates Employed in the Field in a Single Position Graduates Employed Field in Concurred Aggregated Position		Total Graduates Employed in the Field
2018	N/A	N/A	N/A
2019	N/A	N/A	N/A

b
u Self-Employed / Freelance Position
M

Calendar Year	Graduates Employed who are Self-	Total Graduates
	Employed or Working Freelance	Employed in the Field
2018	N/A	N/A
2019	N/A	N/A

Institutional Employment

Calendar Year	Graduates Employed in the Field who are Employed by the Institution, an Employer Owned by the Institution, or an Employer who Shares Ownership with the Institution.	Total Graduates Employed in the Field
2018	N/A	N/A
2019	N/A	N/A

Student's Initials:	Date:			
Initial only after vo	ou have had sufficient t	time to read and u	understand the i	information.

License Examination Passage Rates (includes data for the two calendar years prior to reporting)

Calendar	Number of	Number of	Number Who	Number Who	Passage
Year	Graduates in	Graduates	Passed First	Failed First	Rate
	Calendar Year	Taking Exam	Available Exam	Available	
				Exam	
2018	N/A	N/A	N/A	N/A	N/A
2019	N/A	N/A	N/A	N/A	N/A

Licensure examination passage data is not available from the state agency administering the examination. We are unable to collect date from # graduates.

Student's Initials:	Date:	_
Initial only after y	ou have had sufficient time to read	and understand the information.

Salary and Wage Information (includes data for the two calendar years prior to reporting)

Annual salary and wages reported for graduates employed in the field.

	, ,						
Calendar	Graduates	Graduates	\$20,001	\$35,001	\$40,001	\$45,001	No Salary
Year	Available for	Employed in	-	-	-	-	Information
	Employment	Field	\$25,000	\$40,000	\$45,000	\$50,000	Reported
2018	N/A	N/A	N/A	N/A	N/A	N/A	N/A
2019	N/A	N/A	N/A	N/A	N/A	N/A	N/A

A list of sources used to substantiate salary disclosures is available from the school by contacting your academic advisor or a campus staff member.

Student's Initials:Date: Initial only after you have had sufficient time to read and understand the information.
Cost of Educational Program
Total charges for the program for students completing on-time in 2019: \$83,188. Additional charges may be incurred if the program is not completed on-time.
Student's Initials:Date: Initial only after you have had sufficient time to read and understand the information.



Federal Student Loan Debt

		The percentage of	The average amount of	The percentage of		
	year cohort default	enrolled students in	federal student loan debt	graduates in 2019		
	rate, as reported by	2019-20 receiving	of 2019 graduates who	who took out		
	the United State	federal student loans	took out federal student	federal student		
	Department of	to pay for this	loans at this institution.	loans to pay for this		
	Education. ¹	program.		program.		
	1.0%	33%	\$66,908	46%		
			tudent loans is called the Cohort I	• • •		
	. •		270 days (9 months) behind on the			
	three years of when the first p	ayment was due. This is the mo	ost recent CDR reported by the U.S	S. Department of Education.		
	Student's Initials:					
	Initial only after you have h	ad sufficient time to read and	I understand the information.			
	This fact sheet is filed with the Bureau for Private Postsecondary Education. Regardless of any information you may have relating to completion rates, placement rates, starting salaries, or license exam passage rates, this fact sheet contains the information as calculated pursuant to state law. Any questions a student may have regarding this fact sheet that have not been satisfactorily answered by the institution may be directed to the Bureau for Private Postsecondary Education at 2535 Capitol Oaks Drive, Suite 400, Sacramento, CA 95833, www.bppe.ca.gov, toll-free telephone number (888) 370-7589 or by fax (916) 263-1897.					
ir A b	any questions a student may he directed to the Bureau for Proww.bppe.ca.gov, toll-free telep	ave regarding this fact sheet th ivate Postsecondary Education	at 2535 Capitol Oaks Drive, Suite	· · · · · · · · · · · · · · · · · · ·		
ir A b	ny questions a student may h e directed to the Bureau for Pr	ave regarding this fact sheet th ivate Postsecondary Education	at 2535 Capitol Oaks Drive, Suite	· · · · · · · · · · · · · · · · · · ·		
ir A b	any questions a student may he directed to the Bureau for Proww.bppe.ca.gov, toll-free telep	ave regarding this fact sheet th ivate Postsecondary Education	at 2535 Capitol Oaks Drive, Suite	· · · · · · · · · · · · · · · · · · ·		
ir A b	any questions a student may he directed to the Bureau for Proww.bppe.ca.gov, toll-free telepostudent Name - Print	ave regarding this fact sheet the ivate Postsecondary Education ohone number (888) 370-7589 o	at 2535 Capitol Oaks Drive, Suite or by fax (916) 263-1897.	•		



Definitions

- "Number of Students Who Began the Program" means the number of students who began a program who were scheduled to complete the program within 100% of the published program length within the reporting calendar year and excludes all students who cancelled during the cancellation period.
- "Students Available for Graduation" is the number of students who began the program minus the number of students who have died, been incarcerated, or been called to active military duty.
- "Number of On-time Graduates" is the number of students who completed the program within 100% of the published program length within the reporting calendar year.
- "On-time Completion Rate" is the number of on-time graduates divided by the number of students available for graduation.
- "150% Graduates" is the number of students who completed the program within 150% of the program length (includes on-time graduates).
- "150% Completion Rate" is the number of students who completed the program in the reported calendar year within 150% of the published program length, including on-time graduates, divided by the number of students available for graduation.
- "Graduates Available for Employment" means the number of graduates minus the number of graduates unavailable for employment.
- "Graduates Unavailable for Employment" means the graduates who, after graduation, die, become incarcerated, are
 called to active military duty, are international students that leave the United States or do not have a visa allowing
 employment in the United States, or are continuing their education in an accredited or bureau-approved
 postsecondary institution.
- "Graduates Employed in the Field" means graduates who beginning within six months after a student completes the
 applicable educational program are gainfully employed, whose employment has been reported, and for whom the
 institution has documented verification of employment. For occupations for which the state requires passing an
 examination, the six months period begins after the announcement of the examination results for the first examination
 available after a student completes an applicable educational program.
- "Placement Rate Employed in the Field" is calculated by dividing the number of graduates gainfully employed in the field by the number of graduates available for employment.
- "Number of Graduates Taking Exam" is the number of graduates who took the first available exam in the reported calendar year.



- student completed a program.
- "Passage Rate" is calculated by dividing the number of graduates who passed the exam by the number of graduates who took the reported licensing exam.
- "Number Who Passed First Available Exam" is the number of graduates who took and passed the first available licensing exam after completing the program.
- "Salary" is as reported by graduate or graduate's employer.
- "No Salary Information Reported" is the number of graduates for whom, after making reasonable attempts, the school was not able to obtain salary information.

e b

STUDENT'S RIGHT TO CANCEL

STUDENT'S RIGHT TO CANCEL

Students have the right to cancel their enrollment without any penalty or obligations and receive a full refund of charges paid through attendance at the first class session, or the seventh day after enrollment, whichever is later. After the end of the cancellation period, you also have the right to stop school at any time; and you have the right to receive a pro rata refund if you have completed 60 per cent or less of the scheduled days in the current payment period in your program through the last day of attendance.

A student who wishes to withdraw from the Middlebury Institute for academic or personal reasons may petition to do so at any time before the end of any semester. The petition may be obtained from the Records Office. Any refund of tuition will be based on the date of withdrawal. If you are using federal student financial aid funds to pay any portion of your tuition, you are only entitled to a refund of moneys not paid from federal student financial aid program funds. Cancellation shall occur when the student gives a dated, written notice of cancellation to MIIS. The written notice of cancellation, if sent by mail, is effective when deposited in the mail, properly addressed with postage prepaid, and does not require any particular form, so long as it is signed and dated. The student should keep proof of delivery from the post office until any tuition refund is received. If you are using federal student financial aid funds to pay any portion of your tuition, you are only entitled to a refund of moneys not paid from federal student financial aid program funds.

For the purpose of determining a refund under this section, a student shall be deemed to have withdrawn from a program of instruction when any of the following occurs:

- The student notifies the institution of the student's withdrawal or as of the date of the student's withdrawal, whichever is later.
- The institution terminates the student's enrollment for failure to maintain satisfactory progress; failure to abide
 by the rules and regulations of the institution; absences in excess of maximum set forth by the institution;
 and/or failure to meet financial obligations to the School.

NOTICE: YOU MAY ASSERT AGAINST THE HOLDER OF THE PROMISSORY NOTE YOU SIGNED IN ORDER TO FINANCE THE COST OF THE EDUCATIONAL PROGRAM ALL OF THE CLAIMS AND DEFENSES THAT YOU COULD ASSERT AGAINST THIS INSTITUTION, UP TO THE AMOUNT YOU HAVE ALREADY PAID UNDER THE PROMISSORY NOTE.

SCHOOL PERFORMANCE FACT SHEET CALENDAR YEARS 2018 & 2019

Master of Arts, International Policy and Development
4 semesters

On-Time Completion Rates (Graduation Rates)

Includes data for the two calendar years prior to reporting.

Calendar	Number of Students	Students	Number of On-	On-Time
Year	Who Began the	Available for	Time	Completion Rate
	Program	Graduation	Graduates	
2018	49	49	37	76%
2019	44	44	34	77%

Student's Initials:	Date:		
Initial only after vo	ou have had sufficient ti	me to read and und	erstand the information.

Job Placement Rates (includes data for the two calendar years prior to reporting) This program does not lead to employment in a specific job.

Calendar Year	Number of Students Who Began Program	Number of Graduates	Graduates Available for Employment	Graduates Employed in the Field	Placement Rate % Employed in the Field
2018	N/A	N/A	N/A	N/A	N/A
2018	N/A	N/A	N/A	N/A	N/A

You may obtain from the institution a list of the employment positions determined to be in the field for which a student received education and training by contacting your academic advisor or a campus staff member.

Gainfully Employed Categories (includes data for the two calendar years prior to reporting)

Part-Time vs. Full-Time Employment

Calendar Year	Graduate Employed	Graduates Employed in the	Total Graduates
	in the Field	Field at Least 30 Hours Per	Employed in the
	20-29 Hours Per	Week	Field
	Week		
2018	N/A	N/A	N/A
2019	N/A	N/A	N/A

Single Position vs. Concurrent Aggregated Position

Calendar Year	Graduates Employed in the Field in a Single Position	Graduates Employed in the Field in Concurrent Aggregated Positions	Total Graduates Employed in the Field
2018	N/A	N/A	N/A
2019	N/A	N/A	N/A

b
u Self-Employed / Freelance Position
M

Calendar Year	Graduates Employed who are Self-	Total Graduates
	Employed or Working Freelance	Employed in the Field
2018	N/A	N/A
2019	N/A	N/A

Institutional Employment

Calendar Year	Graduates Employed in the Field who are Employed by the Institution, an Employer Owned by the Institution, or an Employer who Shares Ownership with the Institution.	Total Graduates Employed in the Field
2018	N/A	N/A
2019	N/A	N/A

Student's Initials:	Date:			
Initial only after vo	ou have had sufficient t	time to read and u	understand the i	information.

License Examination Passage Rates (includes data for the two calendar years prior to reporting)

Calendar	Number of	Number of	Number Who	Number Who	Passage
Year	Graduates in	Graduates	Passed First	Failed First	Rate
	Calendar Year	Taking Exam	Available Exam	Available	
				Exam	
2018	N/A	N/A	N/A	N/A	N/A
2019	N/A	N/A	N/A	N/A	N/A

Licensure examination passage data is not available from the state agency administering the examination. We are unable to collect date from # graduates.

Student's Initials:	Date:	_
Initial only after y	ou have had sufficient time to read	and understand the information.

Salary and Wage Information (includes data for the two calendar years prior to reporting)

Annual salary and wages reported for graduates employed in the field.

	, ,						
Calendar	Graduates	Graduates	\$20,001	\$35,001	\$40,001	\$45,001	No Salary
Year	Available for	Employed in	-	-	-	-	Information
	Employment	Field	\$25,000	\$40,000	\$45,000	\$50,000	Reported
2018	N/A	N/A	N/A	N/A	N/A	N/A	N/A
2019	N/A	N/A	N/A	N/A	N/A	N/A	N/A

A list of sources used to substantiate salary disclosures is available from the school by contacting your academic advisor or a campus staff member.

Student's Initials:Date: Initial only after you have had sufficient time to read and understand the information.
Cost of Educational Program
Total charges for the program for students completing on-time in 2019: \$83,188. Additional charges may be incurred if the program is not completed on-time.
Student's Initials:Date: Initial only after you have had sufficient time to read and understand the information.



Federal Student Loan Debt

	Most recent three	The percentage of	The average amount of	The percentage of		
	year cohort default	enrolled students in	federal student loan debt	graduates in 2019		
	rate, as reported by	2019-20 receiving	of 2019 graduates who	who took out		
	the United State	federal student loans	took out federal student	federal student		
	Department of	to pay for this	loans at this institution.	loans to pay for this		
	Education. ¹	program.		program.		
	1.0%	33%	\$66,908	46%		
	the percentage of this school's	s students who were more than 2	tudent loans is called the Cohort l 270 days (9 months) behind on the st recent CDR reported by the U.S	ir federal student loans within		
	Student's Initials: Date:					
	Initial only after you have had sufficient time to read and understand the information.					
A be	e directed to the Bureau for Pr	ave regarding this fact sheet tha	at have not been satisfactorily and at 2535 Capitol Oaks Drive, Suite or by fax (916) 263-1897.	•		
	Student Name - Print					
	Student Signature		Date			
	Seamus Durrica		05/24/2021			
		School Official	Date			



Definitions

- "Number of Students Who Began the Program" means the number of students who began a program who were scheduled to complete the program within 100% of the published program length within the reporting calendar year and excludes all students who cancelled during the cancellation period.
- "Students Available for Graduation" is the number of students who began the program minus the number of students who have died, been incarcerated, or been called to active military duty.
- "Number of On-time Graduates" is the number of students who completed the program within 100% of the published program length within the reporting calendar year.
- "On-time Completion Rate" is the number of on-time graduates divided by the number of students available for graduation.
- "150% Graduates" is the number of students who completed the program within 150% of the program length (includes on-time graduates).
- "150% Completion Rate" is the number of students who completed the program in the reported calendar year within 150% of the published program length, including on-time graduates, divided by the number of students available for graduation.
- "Graduates Available for Employment" means the number of graduates minus the number of graduates unavailable for employment.
- "Graduates Unavailable for Employment" means the graduates who, after graduation, die, become incarcerated, are
 called to active military duty, are international students that leave the United States or do not have a visa allowing
 employment in the United States, or are continuing their education in an accredited or bureau-approved
 postsecondary institution.
- "Graduates Employed in the Field" means graduates who beginning within six months after a student completes the
 applicable educational program are gainfully employed, whose employment has been reported, and for whom the
 institution has documented verification of employment. For occupations for which the state requires passing an
 examination, the six months period begins after the announcement of the examination results for the first examination
 available after a student completes an applicable educational program.
- "Placement Rate Employed in the Field" is calculated by dividing the number of graduates gainfully employed in the field by the number of graduates available for employment.
- "Number of Graduates Taking Exam" is the number of graduates who took the first available exam in the reported calendar year.



- student completed a program.
- "Passage Rate" is calculated by dividing the number of graduates who passed the exam by the number of graduates who took the reported licensing exam.
- "Number Who Passed First Available Exam" is the number of graduates who took and passed the first available licensing exam after completing the program.
- "Salary" is as reported by graduate or graduate's employer.
- "No Salary Information Reported" is the number of graduates for whom, after making reasonable attempts, the school was not able to obtain salary information.

e b

STUDENT'S RIGHT TO CANCEL

STUDENT'S RIGHT TO CANCEL

Students have the right to cancel their enrollment without any penalty or obligations and receive a full refund of charges paid through attendance at the first class session, or the seventh day after enrollment, whichever is later. After the end of the cancellation period, you also have the right to stop school at any time; and you have the right to receive a pro rata refund if you have completed 60 per cent or less of the scheduled days in the current payment period in your program through the last day of attendance.

A student who wishes to withdraw from the Middlebury Institute for academic or personal reasons may petition to do so at any time before the end of any semester. The petition may be obtained from the Records Office. Any refund of tuition will be based on the date of withdrawal. If you are using federal student financial aid funds to pay any portion of your tuition, you are only entitled to a refund of moneys not paid from federal student financial aid program funds. Cancellation shall occur when the student gives a dated, written notice of cancellation to MIIS. The written notice of cancellation, if sent by mail, is effective when deposited in the mail, properly addressed with postage prepaid, and does not require any particular form, so long as it is signed and dated. The student should keep proof of delivery from the post office until any tuition refund is received. If you are using federal student financial aid funds to pay any portion of your tuition, you are only entitled to a refund of moneys not paid from federal student financial aid program funds.

For the purpose of determining a refund under this section, a student shall be deemed to have withdrawn from a program of instruction when any of the following occurs:

- The student notifies the institution of the student's withdrawal or as of the date of the student's withdrawal, whichever is later.
- The institution terminates the student's enrollment for failure to maintain satisfactory progress; failure to abide
 by the rules and regulations of the institution; absences in excess of maximum set forth by the institution;
 and/or failure to meet financial obligations to the School.

NOTICE: YOU MAY ASSERT AGAINST THE HOLDER OF THE PROMISSORY NOTE YOU SIGNED IN ORDER TO FINANCE THE COST OF THE EDUCATIONAL PROGRAM ALL OF THE CLAIMS AND DEFENSES THAT YOU COULD ASSERT AGAINST THIS INSTITUTION, UP TO THE AMOUNT YOU HAVE ALREADY PAID UNDER THE PROMISSORY NOTE.

SCHOOL PERFORMANCE FACT SHEET CALENDAR YEARS 2018 & 2019

Master of Arts, International Trade and Economic
Diplomacy
3 semesters

On-Time Completion Rates (Graduation Rates)

Includes data for the two calendar years prior to reporting.

Calendar	Number of Students	Students	Number of On-	On-Time
Year	Who Began the	Available for	Time	Completion Rate
	Program	Graduation	Graduates	
2018	9	9	8	89%
2019	14	14	13	93%

Student's Initials:	Date:		
Initial only after vo	ou have had sufficient tim	ne to read and understand	the information.

Job Placement Rates (includes data for the two calendar years prior to reporting)

This program does not lead to employment in a specific job.

Calendar	Number of	Number of	Graduates	Graduates	Placement Rate %
Year	Students Who Began Program	Graduates	Available for Employment	Employed in the Field	Employed in the Field
2018	N/A	N/A	N/A	N/A	N/A
2019	N/A	N/A	N/A	N/A	N/A

You may obtain from the institution a list of the employment positions determined to be in the field for which a student received education and training by contacting your academic advisor or a campus staff member.

Gainfully Employed Categories (includes data for the two calendar years prior to reporting)

Part-Time vs. Full-Time Employment

	Calendar Year	Graduate Employed in the Field 20-29 Hours Per Week	Graduates Employed in the Field at Least 30 Hours Per Week	Total Graduates Employed in the Field
Ī	2018	N/A	N/A	N/A
	2019	N/A	N/A	N/A

Single Position vs. Concurrent Aggregated Position

Calendar Year	Graduates Employed in the Field in a Single Position	Graduates Employed in the Field in Concurrent Aggregated Positions	Total Graduates Employed in the Field
2018	N/A	N/A	N/A
2019	N/A	N/A	N/A

b
u Self-Employed / Freelance Position
M

Calendar Year	Graduates Employed who are Self-	Total Graduates	
	Employed or Working Freelance	Employed in the Field	
2018	N/A	N/A	
2019	N/A	N/A	

Institutional Employment

Calendar Year	Graduates Employed in the Field who are Employed by the Institution, an Employer Owned by the Institution, or an Employer who Shares Ownership with the Institution.	Total Graduates Employed in the Field
2018	N/A	N/A
2019	N/A	N/A

Student's Initials:	Date:			
Initial only after vo	ou have had sufficient t	time to read and u	understand the i	information.

License Examination Passage Rates (includes data for the two calendar years prior to reporting)

Calendar	Number of	Number of	Number Who	Number Who	Passage
Year	Graduates in Calendar Year	Graduates Taking Exam	Passed First Available Exam	Failed First Available Exam	Rate
2018	N/A	N/A	N/A	N/A	N/A
2019	N/A	N/A	N/A	N/A	N/A

Licensure examination passage data is not available from the state agency administering the examination. We are unable to collect date from # graduates.

Student's Initials:	Date:		
Initial only after yo	ou have had sufficient time	e to read and understand	the information.

Salary and Wage Information (includes data for the two calendar years prior to reporting)

Annual salary and wages reported for graduates employed in the field.

	, ,						
Calendar	Graduates	Graduates	\$20,001	\$35,001	\$40,001	\$45,001	No Salary
Year	Available for	Employed in	-	-	-	-	Information
	Employment	Field	\$25,000	\$40,000	\$45,000	\$50,000	Reported
2018	N/A	N/A	N/A	N/A	N/A	N/A	N/A
2019	N/A	N/A	N/A	N/A	N/A	N/A	N/A


A list of sources used to substantiate salary disclosures is available from the school by contacting your academic advisor or a campus staff member.

Student's Initials:Date: Initial only after you have had sufficient time to read and understand the information.
Cost of Educational Program
Total charges for the program for students completing on-time in 2019: \$62,391. Additional charges may be incurred if the program is not completed on-time.
Student's Initials:Date: Initial only after you have had sufficient time to read and understand the information.



Federal Student Loan Debt

year cohort default rate, as reported by the United State	enrolled students in 2018-19 receiving	federal student loan debt	areducted in 2010
the United State	2018-19 receiving		graduates in 2019
		of 2019 graduates who	who took out
Department of	federal student loans	took out federal student	federal student
Department of	to pay for this	loans at this institution.	loans to pay for this
Education. ¹	program.		program.
1.0%	33%	\$66,908	46%
•		student loans is called the Cohort I	, ,
. •		n 270 days (9 months) behind on the	
three years of when the first	payment was due. This is the n	nost recent CDR reported by the U.S	S. Department of Education.
Student's Initials:	Date:		
Initial only after you have	had sufficient time to read ar	nd understand the information.	
information as calculated pursu	uant to state law. nave regarding this fact sheet the rivate Postsecondary Education	es, or license exam passage rates that have not been satisfactorily and n at 2535 Capitol Oaks Drive, Suite	swered by the institution may
-		9 OF BY TAX (910) 203-1097.	100, 0001011101110, 07.100000,
Student Name - Print		9 OI DY IAX (910) 203-1097.	
		Date	
Student Name - Print			



Definitions

- "Number of Students Who Began the Program" means the number of students who began a program who were scheduled to complete the program within 100% of the published program length within the reporting calendar year and excludes all students who cancelled during the cancellation period.
- "Students Available for Graduation" is the number of students who began the program minus the number of students who have died, been incarcerated, or been called to active military duty.
- "Number of On-time Graduates" is the number of students who completed the program within 100% of the published program length within the reporting calendar year.
- "On-time Completion Rate" is the number of on-time graduates divided by the number of students available for graduation.
- "150% Graduates" is the number of students who completed the program within 150% of the program length (includes on-time graduates).
- "150% Completion Rate" is the number of students who completed the program in the reported calendar year within 150% of the published program length, including on-time graduates, divided by the number of students available for graduation.
- "Graduates Available for Employment" means the number of graduates minus the number of graduates unavailable for employment.
- "Graduates Unavailable for Employment" means the graduates who, after graduation, die, become incarcerated, are
 called to active military duty, are international students that leave the United States or do not have a visa allowing
 employment in the United States, or are continuing their education in an accredited or bureau-approved
 postsecondary institution.
- "Graduates Employed in the Field" means graduates who beginning within six months after a student completes the
 applicable educational program are gainfully employed, whose employment has been reported, and for whom the
 institution has documented verification of employment. For occupations for which the state requires passing an
 examination, the six months period begins after the announcement of the examination results for the first examination
 available after a student completes an applicable educational program.
- "Placement Rate Employed in the Field" is calculated by dividing the number of graduates gainfully employed in the field by the number of graduates available for employment.
- "Number of Graduates Taking Exam" is the number of graduates who took the first available exam in the reported calendar year.



- student completed a program.
- "Passage Rate" is calculated by dividing the number of graduates who passed the exam by the number of graduates who took the reported licensing exam.
- "Number Who Passed First Available Exam" is the number of graduates who took and passed the first available licensing exam after completing the program.
- "Salary" is as reported by graduate or graduate's employer.
- "No Salary Information Reported" is the number of graduates for whom, after making reasonable attempts, the school was not able to obtain salary information.

e b

STUDENT'S RIGHT TO CANCEL

STUDENT'S RIGHT TO CANCEL

Students have the right to cancel their enrollment without any penalty or obligations and receive a full refund of charges paid through attendance at the first class session, or the seventh day after enrollment, whichever is later. After the end of the cancellation period, you also have the right to stop school at any time; and you have the right to receive a pro rata refund if you have completed 60 per cent or less of the scheduled days in the current payment period in your program through the last day of attendance.

A student who wishes to withdraw from the Middlebury Institute for academic or personal reasons may petition to do so at any time before the end of any semester. The petition may be obtained from the Records Office. Any refund of tuition will be based on the date of withdrawal. If you are using federal student financial aid funds to pay any portion of your tuition, you are only entitled to a refund of moneys not paid from federal student financial aid program funds. Cancellation shall occur when the student gives a dated, written notice of cancellation to MIIS. The written notice of cancellation, if sent by mail, is effective when deposited in the mail, properly addressed with postage prepaid, and does not require any particular form, so long as it is signed and dated. The student should keep proof of delivery from the post office until any tuition refund is received. If you are using federal student financial aid funds to pay any portion of your tuition, you are only entitled to a refund of moneys not paid from federal student financial aid program funds.

For the purpose of determining a refund under this section, a student shall be deemed to have withdrawn from a program of instruction when any of the following occurs:

- The student notifies the institution of the student's withdrawal or as of the date of the student's withdrawal, whichever is later.
- The institution terminates the student's enrollment for failure to maintain satisfactory progress; failure to abide by the rules and regulations of the institution; absences in excess of maximum set forth by the institution; and/or failure to meet financial obligations to the School.

NOTICE: YOU MAY ASSERT AGAINST THE HOLDER OF THE PROMISSORY NOTE YOU SIGNED IN ORDER TO FINANCE THE COST OF THE EDUCATIONAL PROGRAM ALL OF THE CLAIMS AND DEFENSES THAT YOU COULD ASSERT AGAINST THIS INSTITUTION, UP TO THE AMOUNT YOU HAVE ALREADY PAID UNDER THE PROMISSORY NOTE.

SCHOOL PERFORMANCE FACT SHEET CALENDAR YEARS 2018 & 2019

Master of Public Administration- 2 years

On-Time Completion Rates (Graduation Rates)

Includes data for the two calendar years prior to reporting.

Calendar Year	Number of Students Who Began the Program	Students Available for Graduation	Number of On- Time Graduates	On-Time Completion Rate
2018	40	40	27	68%
2019	40	40	29	73%

Student's Initials:	Date:		
Initial only after you	have had sufficient ti	me to read and under	stand the information.

Job Placement Rates (includes data for the two calendar years prior to reporting)

This program does not lead to employment in a specific job.

Calendar	Number of	Number of	Graduates	Graduates	Placement Rate %
Year	Students	Graduates	Available for	Employed in the	Employed in the
	Who		Employment	Field	Field
	Began				
	Program				
2018	N/A	N/A	N/A	N/A	N/A
2019	N/A	N/A	N/A	N/A	N/A

You may obtain from the institution a list of the employment positions determined to be in the field for which a student received education and training by contacting your academic advisor or a campus staff member.



Gainfully Employed Categories (includes data for the two calendar years prior to reporting)

Part-Time vs. Full-Time Employment

Calendar Year	Graduate Employed in the Field 20-29 Hours Per Week	Graduates Employed in the Field at Least 30 Hours Per Week	Total Graduates Employed in the Field
2018	N/A	N/A	N/A
2019	N/A	N/A	N/A

Single Position vs. Concurrent Aggregated Position

Calendar Year	Graduates Employed in the Field in a Single Position	Graduates Employed in the Field in Concurrent Aggregated Positions	Total Graduates Employed in the Field
2018	N/A	N/A	N/A
2019	N/A	N/A	N/A

b
u Self-Employed / Freelance Position

Calendar Year	Graduates Employed who are Self-	Total Graduates
	Employed or Working Freelance	Employed in the Field
2018	N/A	N/A
2019	N/A	N/A

Institutional Employment

Calendar Year	Graduates Employed in the Field who are Employed by the Institution, an Employer Owned by the Institution, or an Employer who Shares Ownership with the Institution.	Total Graduates Employed in the Field
2018	N/A	N/A
2019	N/A	N/A

Student's Initials:	Date:		
Initial only after vo	ou have had sufficient tim	e to read and understa	nd the information.

License Examination Passage Rates (includes data for the two calendar years prior to reporting)

Calendar	Number of	Number of	Number Who	Number Who	Passage
Year	Graduates in Calendar Year	Graduates Taking Exam	Passed First Available Exam	Failed First Available Exam	Rate
2018	N/A	N/A	N/A	N/A	N/A
2019	N/A	N/A	N/A	N/A	N/A

Licensure examination passage data is not available from the state agency administering the examination. We are unable to collect date from # graduates.

Student's Initials:	Date:			
Initial only after y	ou have had sufficier	it time to read and	l understand	the information.

Salary and Wage Information (includes data for the two calendar years prior to reporting)

Annual salary and wages reported for graduates employed in the field.

	, ,						
Calendar	Graduates	Graduates	\$20,001	\$35,001	\$40,001	\$45,001	No Salary
Year	Available for	Employed in	-	-	-	-	Information
	Employment	Field	\$25,000	\$40,000	\$45,000	\$50,000	Reported
2018	N/A	N/A	N/A	N/A	N/A	N/A	N/A
2019	N/A	N/A	N/A	N/A	N/A	N/A	N/A

A list of sources used to substantiate salary disclosures is available from the school by contacting your academic advisor or a campus staff member.

Student's Initials:Date: Initial only after you have had sufficient time to read and understand the information.
Cost of Educational Program
Total charges for the program for students completing on-time in 2019: \$83,188. Additional charges may be incurred if the program is not completed on-time.
Student's Initials:Date: Initial only after you have had sufficient time to read and understand the information.



Federal Student Loan Debt

	Most recent three	The percentage of	The average amount of	The percentage of		
	year cohort default	enrolled students in	federal student loan debt	graduates in 2019		
	rate, as reported by	2019-20 receiving	of 2019 graduates who	who took out		
	the United State	federal student loans	took out federal student	federal student		
	Department of	to pay for this	loans at this institution.	loans to pay for this		
	Education. ¹	program.		program.		
	1.0%	33%	\$66,908	46%		
	. •		tudent loans is called the Cohort I	• •		
	. •		270 days (9 months) behind on the			
	three years of when the first p	ayment was due. This is the mo	st recent CDR reported by the U.S	S. Department of Education.		
	Student's Initials:					
	Initial only after you have h	nad sufficient time to read and	understand the information.			
in A b	relating to completion rates, placement rates, starting salaries, or license exam passage rates, this fact sheet contains the information as calculated pursuant to state law. Any questions a student may have regarding this fact sheet that have not been satisfactorily answered by the institution may be directed to the Bureau for Private Postsecondary Education at 2535 Capitol Oaks Drive, Suite 400, Sacramento, CA 95833, www.bppe.ca.gov, toll-free telephone number (888) 370-7589 or by fax (916) 263-1897.					
	Student Name - Print					
	Student Signature Date					
	Seamus Durrier	School Official	05/24/2021			
		School Official	Date			



Definitions

- "Number of Students Who Began the Program" means the number of students who began a program who were scheduled to complete the program within 100% of the published program length within the reporting calendar year and excludes all students who cancelled during the cancellation period.
- "Students Available for Graduation" is the number of students who began the program minus the number of students who have died, been incarcerated, or been called to active military duty.
- "Number of On-time Graduates" is the number of students who completed the program within 100% of the published program length within the reporting calendar year.
- "On-time Completion Rate" is the number of on-time graduates divided by the number of students available for graduation.
- "150% Graduates" is the number of students who completed the program within 150% of the program length (includes on-time graduates).
- "150% Completion Rate" is the number of students who completed the program in the reported calendar year within 150% of the published program length, including on-time graduates, divided by the number of students available for graduation.
- "Graduates Available for Employment" means the number of graduates minus the number of graduates unavailable for employment.
- "Graduates Unavailable for Employment" means the graduates who, after graduation, die, become incarcerated, are
 called to active military duty, are international students that leave the United States or do not have a visa allowing
 employment in the United States, or are continuing their education in an accredited or bureau-approved
 postsecondary institution.
- "Graduates Employed in the Field" means graduates who beginning within six months after a student completes the
 applicable educational program are gainfully employed, whose employment has been reported, and for whom the
 institution has documented verification of employment. For occupations for which the state requires passing an
 examination, the six months period begins after the announcement of the examination results for the first examination
 available after a student completes an applicable educational program.
- "Placement Rate Employed in the Field" is calculated by dividing the number of graduates gainfully employed in the field by the number of graduates available for employment.
- "Number of Graduates Taking Exam" is the number of graduates who took the first available exam in the reported calendar year.



- student completed a program.
- "Passage Rate" is calculated by dividing the number of graduates who passed the exam by the number of graduates who took the reported licensing exam.
- "Number Who Passed First Available Exam" is the number of graduates who took and passed the first available licensing exam after completing the program.
- "Salary" is as reported by graduate or graduate's employer.
- "No Salary Information Reported" is the number of graduates for whom, after making reasonable attempts, the school was not able to obtain salary information.

e b

STUDENT'S RIGHT TO CANCEL

STUDENT'S RIGHT TO CANCEL

Students have the right to cancel their enrollment without any penalty or obligations and receive a full refund of charges paid through attendance at the first class session, or the seventh day after enrollment, whichever is later. After the end of the cancellation period, you also have the right to stop school at any time; and you have the right to receive a pro rata refund if you have completed 60 per cent or less of the scheduled days in the current payment period in your program through the last day of attendance.

A student who wishes to withdraw from the Middlebury Institute for academic or personal reasons may petition to do so at any time before the end of any semester. The petition may be obtained from the Records Office. Any refund of tuition will be based on the date of withdrawal. If you are using federal student financial aid funds to pay any portion of your tuition, you are only entitled to a refund of moneys not paid from federal student financial aid program funds. Cancellation shall occur when the student gives a dated, written notice of cancellation to MIIS. The written notice of cancellation, if sent by mail, is effective when deposited in the mail, properly addressed with postage prepaid, and does not require any particular form, so long as it is signed and dated. The student should keep proof of delivery from the post office until any tuition refund is received. If you are using federal student financial aid funds to pay any portion of your tuition, you are only entitled to a refund of moneys not paid from federal student financial aid program funds.

For the purpose of determining a refund under this section, a student shall be deemed to have withdrawn from a program of instruction when any of the following occurs:

- The student notifies the institution of the student's withdrawal or as of the date of the student's withdrawal, whichever is later.
- The institution terminates the student's enrollment for failure to maintain satisfactory progress; failure to abide by the rules and regulations of the institution; absences in excess of maximum set forth by the institution; and/or failure to meet financial obligations to the School.

NOTICE: YOU MAY ASSERT AGAINST THE HOLDER OF THE PROMISSORY NOTE YOU SIGNED IN ORDER TO FINANCE THE COST OF THE EDUCATIONAL PROGRAM ALL OF THE CLAIMS AND DEFENSES THAT YOU COULD ASSERT AGAINST THIS INSTITUTION, UP TO THE AMOUNT YOU HAVE ALREADY PAID UNDER THE PROMISSORY NOTE.



SCHOOL PERFORMANCE FACT SHEET **CALENDAR YEARS 2018 & 2019**

Certificate, Nonproliferation Studies 2 semesters

On-Time Completion Rates (Graduation Rates)

Includes data for the two calendar years prior to reporting.

Calendar Year	Number of Students Who Began the Program	Students Available for Graduation	Number of On- Time Graduates	On-Time Completion Rate
2018	1	1	1	100%
2019	1	1	1	100%

Student's	Initials	:Date:	_
Initial only	after y	ou have had sufficient time to read	and understand the information.

Job Placement Rates (includes data for the two calendar years prior to reporting)

This program does not lead to employment in a specific job.

Calendar	Number of	Number of	Graduates	Graduates	Placement Rate %
Year	Students	Graduates	Available for	Employed in the	Employed in the
	Who		Employment	Field	Field
	Began				
	Program				
2018	N/A	N/A	N/A	N/A	N/A
2019	N/A	N/A	N/A	N/A	N/A

You may obtain from the institution a list of the employment positions determined to be in the field for which a student received education and training by contacting your academic advisor or a campus staff member.

Gainfully Employed Categories (includes data for the two calendar years prior to reporting)

Part-Time vs. Full-Time Employment

	Calendar Year	Graduate Employed in the Field 20-29 Hours Per Week	Graduates Employed in the Field at Least 30 Hours Per Week	Total Graduates Employed in the Field
Ī	2018	N/A	N/A	N/A
	2019	N/A	N/A	N/A

Single Position vs. Concurrent Aggregated Position

Calendar Year	Graduates Employed in the Field in a Single Position	Graduates Employed in the Field in Concurrent Aggregated Positions	Total Graduates Employed in the Field
2018	N/A	N/A	N/A
2010	N/A	N/A	N/A

b
u Self-Employed / Freelance Position
M

Calendar Year	Graduates Employed who are Self-	Total Graduates
	Employed or Working Freelance	Employed in the Field
2018	N/A	N/A
2019	N/A	N/A

Institutional Employment

Calendar Year	Graduates Employed in the Field who are Employed by the Institution, an Employer Owned by the Institution, or an Employer who Shares Ownership with the Institution.	Total Graduates Employed in the Field
2018	N/A	N/A
2019	N/A	N/A

Student's Initials:	Date:			
Initial only after vo	ou have had sufficient t	time to read and u	understand the i	information.

License Examination Passage Rates (includes data for the two calendar years prior to reporting)

Calendar	Number of	Number of	Number Who	Number Who	Passage
Year	Graduates in	Graduates	Passed First	Failed First	Rate
	Calendar Year	Taking Exam	Available Exam	Available	
				Exam	
2018	N/A	N/A	N/A	N/A	N/A
2019	N/A	N/A	N/A	N/A	N/A

Licensure examination passage data is not available from the state agency administering the examination. We are unable to collect date from # graduates.

Student's Initials:	Date:	_
Initial only after y	ou have had sufficient time to read	and understand the information.

Salary and Wage Information (includes data for the two calendar years prior to reporting)

Annual salary and wages reported for graduates employed in the field.

	, ,						
Calendar	Graduates	Graduates	\$20,001	\$35,001	\$40,001	\$45,001	No Salary
Year	Available for	Employed in	-	-	-	-	Information
	Employment	Field	\$25,000	\$40,000	\$45,000	\$50,000	Reported
2018	N/A	N/A	N/A	N/A	N/A	N/A	N/A
2019	N/A	N/A	N/A	N/A	N/A	N/A	N/A

A list of sources used to substantiate salary disclosures is available from the school by contacting your academic advisor or a campus staff member.

Student's Initials:Date: Initial only after you have had sufficient time to read and understand the information.
Cost of Educational Program
Total charges for the program for students completing on-time in 2019: \$35,540. Additional charges may be incurred if the program is not completed on-time.
Student's Initials:Date: Initial only after you have had sufficient time to read and understand the information.



Federal Student Loan Debt

	Most recent three	The percentage of	The average amount of	The percentage of
	year cohort default	enrolled students in	federal student loan debt	graduates in 2019
	rate, as reported by	2019-20 receiving	of 2019 graduates who	who took out
	the United State	federal student loans	took out federal student	federal student
	Department of	to pay for this	loans at this institution.	loans to pay for this
	Education. ¹	program.		program.
	1.0%	n/a	n/a	n/a
	the percentage of this school's	s students who were more than 2	tudent loans is called the Cohort l 270 days (9 months) behind on the st recent CDR reported by the U.	ir federal student loans within
	Student's Initials: Initial only after you have h	_Date: ad sufficient time to read and	understand the information.	
ir A b	elating to completion rates, plated pursuration as calculated pursurny questions a student may he directed to the Bureau for Pr	acement rates, starting salaries ant to state law. ave regarding this fact sheet that	dary Education. Regardless of ar , or license exam passage rates at have not been satisfactorily an at 2535 Capitol Oaks Drive, Suite or by fax (916) 263-1897.	this fact sheet contains the swered by the institution may
	Student Name - Print			
	Student Signature		Date	
	Seams Durrier	School Official	5/24/2021 Date	



Definitions

- "Number of Students Who Began the Program" means the number of students who began a program who were scheduled to complete the program within 100% of the published program length within the reporting calendar year and excludes all students who cancelled during the cancellation period.
- "Students Available for Graduation" is the number of students who began the program minus the number of students who have died, been incarcerated, or been called to active military duty.
- "Number of On-time Graduates" is the number of students who completed the program within 100% of the published program length within the reporting calendar year.
- "On-time Completion Rate" is the number of on-time graduates divided by the number of students available for graduation.
- "150% Graduates" is the number of students who completed the program within 150% of the program length (includes on-time graduates).
- "150% Completion Rate" is the number of students who completed the program in the reported calendar year within 150% of the published program length, including on-time graduates, divided by the number of students available for graduation.
- "Graduates Available for Employment" means the number of graduates minus the number of graduates unavailable for employment.
- "Graduates Unavailable for Employment" means the graduates who, after graduation, die, become incarcerated, are
 called to active military duty, are international students that leave the United States or do not have a visa allowing
 employment in the United States, or are continuing their education in an accredited or bureau-approved
 postsecondary institution.
- "Graduates Employed in the Field" means graduates who beginning within six months after a student completes the
 applicable educational program are gainfully employed, whose employment has been reported, and for whom the
 institution has documented verification of employment. For occupations for which the state requires passing an
 examination, the six months period begins after the announcement of the examination results for the first examination
 available after a student completes an applicable educational program.
- "Placement Rate Employed in the Field" is calculated by dividing the number of graduates gainfully employed in the field by the number of graduates available for employment.
- "Number of Graduates Taking Exam" is the number of graduates who took the first available exam in the reported calendar year.



- student completed a program.
- "Passage Rate" is calculated by dividing the number of graduates who passed the exam by the number of graduates who took the reported licensing exam.
- "Number Who Passed First Available Exam" is the number of graduates who took and passed the first available licensing exam after completing the program.
- "Salary" is as reported by graduate or graduate's employer.
- "No Salary Information Reported" is the number of graduates for whom, after making reasonable attempts, the school was not able to obtain salary information.

e b

STUDENT'S RIGHT TO CANCEL

STUDENT'S RIGHT TO CANCEL

Students have the right to cancel their enrollment without any penalty or obligations and receive a full refund of charges paid through attendance at the first class session, or the seventh day after enrollment, whichever is later. After the end of the cancellation period, you also have the right to stop school at any time; and you have the right to receive a pro rata refund if you have completed 60 per cent or less of the scheduled days in the current payment period in your program through the last day of attendance.

A student who wishes to withdraw from the Middlebury Institute for academic or personal reasons may petition to do so at any time before the end of any semester. The petition may be obtained from the Records Office. Any refund of tuition will be based on the date of withdrawal. If you are using federal student financial aid funds to pay any portion of your tuition, you are only entitled to a refund of moneys not paid from federal student financial aid program funds. Cancellation shall occur when the student gives a dated, written notice of cancellation to MIIS. The written notice of cancellation, if sent by mail, is effective when deposited in the mail, properly addressed with postage prepaid, and does not require any particular form, so long as it is signed and dated. The student should keep proof of delivery from the post office until any tuition refund is received. If you are using federal student financial aid funds to pay any portion of your tuition, you are only entitled to a refund of moneys not paid from federal student financial aid program funds.

For the purpose of determining a refund under this section, a student shall be deemed to have withdrawn from a program of instruction when any of the following occurs:

- The student notifies the institution of the student's withdrawal or as of the date of the student's withdrawal, whichever is later.
- The institution terminates the student's enrollment for failure to maintain satisfactory progress; failure to abide
 by the rules and regulations of the institution; absences in excess of maximum set forth by the institution;
 and/or failure to meet financial obligations to the School.

NOTICE: YOU MAY ASSERT AGAINST THE HOLDER OF THE PROMISSORY NOTE YOU SIGNED IN ORDER TO FINANCE THE COST OF THE EDUCATIONAL PROGRAM ALL OF THE CLAIMS AND DEFENSES THAT YOU COULD ASSERT AGAINST THIS INSTITUTION, UP TO THE AMOUNT YOU HAVE ALREADY PAID UNDER THE PROMISSORY NOTE.

SCHOOL PERFORMANCE FACT SHEET CALENDAR YEARS 2018 & 2019

Master of Arts, Nonproliferation and Terrorism Studies 4 semesters

On-Time Completion Rates (Graduation Rates)

Includes data for the two calendar years prior to reporting.

Calendar	Number of Students	Students	Number of On-	On-Time
Year	Who Began the	Available for	Time	Completion Rate
	Program	Graduation	Graduates	
2018	86	86	53	62%
2019	75	75	48	64%

Student's Initials:	Date:		
Initial only after vo	ou have had sufficient ti	me to read and und	erstand the information.

Job Placement Rates (includes data for the two calendar years prior to reporting) This program does not lead to employment in a specific job.

Calendar Year	Number of Students Who Began Program	Number of Graduates	Graduates Available for Employment	Graduates Employed in the Field	Placement Rate % Employed in the Field
2018	N/A	N/A	N/A	N/A	N/A
2019	N/A	N/A	N/A	N/A	N/A

You may obtain from the institution a list of the employment positions determined to be in the field for which a student received education and training by contacting your academic advisor or a campus staff member.

Gainfully Employed Categories (includes data for the two calendar years prior to reporting)

Part-Time vs. Full-Time Employment

	Calendar Year	Graduate Employed in the Field 20-29 Hours Per Week	Graduates Employed in the Field at Least 30 Hours Per Week	Total Graduates Employed in the Field
Ī	2018	N/A	N/A	N/A
	2019	N/A	N/A	N/A

Single Position vs. Concurrent Aggregated Position

Calendar Year	Graduates Employed in the Field in a Single Position	Graduates Employed in the Field in Concurrent Aggregated Positions	Total Graduates Employed in the Field
2018	N/A	N/A	N/A
2019	N/A	N/A	N/A

b
u Self-Employed / Freelance Position
M

Calendar Year	Graduates Employed who are Self-	Total Graduates
	Employed or Working Freelance	Employed in the Field
2018	N/A	N/A
2019	N/A	N/A

Institutional Employment

Calendar Year	Graduates Employed in the Field who are Employed by the Institution, an Employer Owned by the Institution, or an Employer who Shares Ownership with the Institution.	Total Graduates Employed in the Field
2018	N/A	N/A
2019	N/A	N/A

Student's Initials:	Date:			
Initial only after vo	ou have had sufficient t	time to read and u	understand the i	information.

License Examination Passage Rates (includes data for the two calendar years prior to reporting)

Calendar	Number of	Number of	Number Who	Number Who	Passage
Year	Graduates in	Graduates	Passed First	Failed First	Rate
	Calendar Year	Taking Exam	Available Exam	Available	
				Exam	
2018	N/A	N/A	N/A	N/A	N/A
2019	N/A	N/A	N/A	N/A	N/A

Licensure examination passage data is not available from the state agency administering the examination. We are unable to collect date from # graduates.

Student's Initials:	Date:	_
Initial only after y	ou have had sufficient time to read	and understand the information.

Salary and Wage Information (includes data for the two calendar years prior to reporting)

Annual salary and wages reported for graduates employed in the field.

	, ,						
Calendar	Graduates	Graduates	\$20,001	\$35,001	\$40,001	\$45,001	No Salary
Year	Available for	Employed in	-	-	-	-	Information
	Employment	Field	\$25,000	\$40,000	\$45,000	\$50,000	Reported
2018	N/A	N/A	N/A	N/A	N/A	N/A	N/A
2019	N/A	N/A	N/A	N/A	N/A	N/A	N/A

A list of sources used to substantiate salary disclosures is available from the school by contacting your academic advisor or a campus staff member.

Student's Initials:Date: Initial only after you have had sufficient time to read and understand the information.					
Cost of Educational Program					
Total charges for the program for students completing on-time in 2019: \$83,188. Additional charges may be incurred if the program is not completed on-time.					
Student's Initials:Date: Initial only after you have had sufficient time to read and understand the information.					



Federal Student Loan Debt

	Most recent three	The percentage of	The average amount of	The percentage of	
	year cohort default	enrolled students in	federal student loan debt	graduates in 2019	
	rate, as reported by	2019-20 receiving	of 2019 graduates who	who took out	
	the United State	federal student loans	took out federal student	federal student	
	Department of	to pay for this	loans at this institution.	loans to pay for this	
	Education. ¹	program.		program.	
	1.0%	33%	\$66,908	46%	
	the percentage of this school's	s students who were more than 2	tudent loans is called the Cohort l 270 days (9 months) behind on the st recent CDR reported by the U.S	ir federal student loans within	
	Student's Initials:	Date:			
		nad sufficient time to read and	understand the information.		
Information as calculated pursuant to state law. Any questions a student may have regarding this fact sheet that have not been satisfactorily answered by the institution may be directed to the Bureau for Private Postsecondary Education at 2535 Capitol Oaks Drive, Suite 400, Sacramento, CA 95833, www.bppe.ca.gov, toll-free telephone number (888) 370-7589 or by fax (916) 263-1897.					
	Student Name - Print				
	Student Signature		Date		
	Seamus Durrica		05/24/2021		
		School Official	Date		



Definitions

- "Number of Students Who Began the Program" means the number of students who began a program who were scheduled to complete the program within 100% of the published program length within the reporting calendar year and excludes all students who cancelled during the cancellation period.
- "Students Available for Graduation" is the number of students who began the program minus the number of students who have died, been incarcerated, or been called to active military duty.
- "Number of On-time Graduates" is the number of students who completed the program within 100% of the published program length within the reporting calendar year.
- "On-time Completion Rate" is the number of on-time graduates divided by the number of students available for graduation.
- "150% Graduates" is the number of students who completed the program within 150% of the program length (includes on-time graduates).
- "150% Completion Rate" is the number of students who completed the program in the reported calendar year within 150% of the published program length, including on-time graduates, divided by the number of students available for graduation.
- "Graduates Available for Employment" means the number of graduates minus the number of graduates unavailable for employment.
- "Graduates Unavailable for Employment" means the graduates who, after graduation, die, become incarcerated, are
 called to active military duty, are international students that leave the United States or do not have a visa allowing
 employment in the United States, or are continuing their education in an accredited or bureau-approved
 postsecondary institution.
- "Graduates Employed in the Field" means graduates who beginning within six months after a student completes the
 applicable educational program are gainfully employed, whose employment has been reported, and for whom the
 institution has documented verification of employment. For occupations for which the state requires passing an
 examination, the six months period begins after the announcement of the examination results for the first examination
 available after a student completes an applicable educational program.
- "Placement Rate Employed in the Field" is calculated by dividing the number of graduates gainfully employed in the field by the number of graduates available for employment.
- "Number of Graduates Taking Exam" is the number of graduates who took the first available exam in the reported calendar year.



- student completed a program.
- "Passage Rate" is calculated by dividing the number of graduates who passed the exam by the number of graduates who took the reported licensing exam.
- "Number Who Passed First Available Exam" is the number of graduates who took and passed the first available licensing exam after completing the program.
- "Salary" is as reported by graduate or graduate's employer.
- "No Salary Information Reported" is the number of graduates for whom, after making reasonable attempts, the school was not able to obtain salary information.

e b

STUDENT'S RIGHT TO CANCEL

STUDENT'S RIGHT TO CANCEL

Students have the right to cancel their enrollment without any penalty or obligations and receive a full refund of charges paid through attendance at the first class session, or the seventh day after enrollment, whichever is later. After the end of the cancellation period, you also have the right to stop school at any time; and you have the right to receive a pro rata refund if you have completed 60 per cent or less of the scheduled days in the current payment period in your program through the last day of attendance.

A student who wishes to withdraw from the Middlebury Institute for academic or personal reasons may petition to do so at any time before the end of any semester. The petition may be obtained from the Records Office. Any refund of tuition will be based on the date of withdrawal. If you are using federal student financial aid funds to pay any portion of your tuition, you are only entitled to a refund of moneys not paid from federal student financial aid program funds. Cancellation shall occur when the student gives a dated, written notice of cancellation to MIIS. The written notice of cancellation, if sent by mail, is effective when deposited in the mail, properly addressed with postage prepaid, and does not require any particular form, so long as it is signed and dated. The student should keep proof of delivery from the post office until any tuition refund is received. If you are using federal student financial aid funds to pay any portion of your tuition, you are only entitled to a refund of moneys not paid from federal student financial aid program funds.

For the purpose of determining a refund under this section, a student shall be deemed to have withdrawn from a program of instruction when any of the following occurs:

- The student notifies the institution of the student's withdrawal or as of the date of the student's withdrawal, whichever is later.
- The institution terminates the student's enrollment for failure to maintain satisfactory progress; failure to abide
 by the rules and regulations of the institution; absences in excess of maximum set forth by the institution;
 and/or failure to meet financial obligations to the School.

NOTICE: YOU MAY ASSERT AGAINST THE HOLDER OF THE PROMISSORY NOTE YOU SIGNED IN ORDER TO FINANCE THE COST OF THE EDUCATIONAL PROGRAM ALL OF THE CLAIMS AND DEFENSES THAT YOU COULD ASSERT AGAINST THIS INSTITUTION, UP TO THE AMOUNT YOU HAVE ALREADY PAID UNDER THE PROMISSORY NOTE.

SCHOOL PERFORMANCE FACT SHEET CALENDAR YEARS 2018 & 2019

Certificate, Terrorism Studies 2 semesters

On-Time Completion Rates (Graduation Rates)

Includes data for the two calendar years prior to reporting.

Calendar Year	Number of Students Who Began the	Students Available for	Number of On- Time	On-Time Completion Rate
22.12	Program	Graduation	Graduates	
2018	3	3	2	67%
2019	0	0	0	%

Student's Initia	lls:Date:	
Initial only afte	r you have had suf	ficient time to read and understand the information.

Job Placement Rates (includes data for the two calendar years prior to reporting) This program does not lead to employment in a specific job.

Calendar	Number of	Number of	Graduates	Graduates	Placement Rate %
Year	Students	Graduates	Available for	Employed in the	Employed in the
	Who		Employment	Field	Field
	Began				
	Program				
2018	N/A	N/A	N/A	N/A	N/A
2019	N/A	N/A	N/A	N/A	N/A

You may obtain from the institution a list of the employment positions determined to be in the field for which a student received education and training by contacting your academic advisor or a campus staff member.

Gainfully Employed Categories (includes data for the two calendar years prior to reporting)

Part-Time vs. Full-Time Employment

Calendar Year	Graduate Employed in the Field 20-29 Hours Per Week	Graduates Employed in the Field at Least 30 Hours Per Week	Total Graduates Employed in the Field
2018	N/A	N/A	N/A
2019	N/A	N/A	N/A

Single Position vs. Concurrent Aggregated Position

	Calendar Year	Graduates Employed in the Field in a Single Position	Graduates Employed in the Field in Concurrent Aggregated Positions	Total Graduates Employed in the Field
	2018	N/A	N/A	N/A
Ī	2019	N/A	N/A	N/A

b
u Self-Employed / Freelance Position
M

Calendar Year	Graduates Employed who are Self-	Total Graduates
	Employed or Working Freelance	Employed in the Field
2018	N/A	N/A
2019	N/A	N/A

Institutional Employment

Calendar Year	Graduates Employed in the Field who are Employed by the Institution, an Employer Owned by the Institution, or an Employer who Shares Ownership with the Institution.	Total Graduates Employed in the Field
2018	N/A	N/A
2019	N/A	N/A

Student's Initials:	Date:			
Initial only after vo	ou have had sufficient t	time to read and u	understand the i	information.

License Examination Passage Rates (includes data for the two calendar years prior to reporting)

Calendar	Number of	Number of	Number Who	Number Who	Passage
Year	Graduates in	Graduates	Passed First	Failed First	Rate
	Calendar Year	Taking Exam	Available Exam	Available	
				Exam	
2018	N/A	N/A	N/A	N/A	N/A
2019	N/A	N/A	N/A	N/A	N/A

Licensure examination passage data is not available from the state agency administering the examination. We are unable to collect date from # graduates.

Student's Initials:	Date:	_
Initial only after y	ou have had sufficient time to read	and understand the information.

Salary and Wage Information (includes data for the two calendar years prior to reporting)

Annual salary and wages reported for graduates employed in the field.

	, ,	•					
Calendar	Graduates	Graduates	\$20,001	\$35,001	\$40,001	\$45,001	No Salary
Year	Available for	Employed in	-	-	-	-	Information
	Employment	Field	\$25,000	\$40,000	\$45,000	\$50,000	Reported
2018	N/A	N/A	N/A	N/A	N/A	N/A	N/A
2019	N/A	N/A	N/A	N/A	N/A	N/A	N/A

A list of sources used to substantiate salary disclosures is available from the school by contacting your academic advisor or a campus staff member.

Student's Initials:Date: Initial only after you have had sufficient time to read and understand the information.
Cost of Educational Program
Total charges for the program for students completing on-time in 2019: \$35.540. Additional charges may be incurred if the program is not completed on-time.
Student's Initials:Date: Initial only after you have had sufficient time to read and understand the information.



Federal Student Loan Debt

Most recent three	The percentage of	The average amount of	The percentage of	
year cohort default	enrolled students in	federal student loan debt	graduates in 2017	
rate, as reported by	2017-18 receiving	of 2017 graduates who	who took out	
the United State	federal student loans	took out federal student	federal student	
Department of	to pay for this	loans at this institution.	loans to pay for this	
Education. ¹	program.		program.	
1.0%	n/a	n/a	n/a	
•		tudent loans is called the Cohort	` '	
		270 days (9 months) behind on the st recent CDR reported by the U.		
Student's Initials:	Date:	or robotic objection by the o.	o. Dopartmont of Education.	
	 and sufficient time to read and	understand the information.		
		dary Education. Regardless of ar , or license exam passage rates	•	
formation as calculated pursu		, or morned exam paddago rated	, the last offer contains the	
ny questions a student may h	ave regarding this fact sheet the	at have not been satisfactorily an	swered by the institution may	
e directed to the Bureau for Pr	ivate Postsecondary Education	at 2535 Capitol Oaks Drive, Suite	400, Sacramento, CA 95833,	
ww.bppe.ca.gov, toll-free telep	phone number (888) 370-7589 c	or by fax (916) 263-1897.		
Student Name - Print				
Student Signature		 Date		
Claudin Olynataro		200		
~				
Seams Durrier	_	5/24/2021		
	School Official	Date		



Definitions

- "Number of Students Who Began the Program" means the number of students who began a program who were scheduled to complete the program within 100% of the published program length within the reporting calendar year and excludes all students who cancelled during the cancellation period.
- "Students Available for Graduation" is the number of students who began the program minus the number of students who have died, been incarcerated, or been called to active military duty.
- "Number of On-time Graduates" is the number of students who completed the program within 100% of the published program length within the reporting calendar year.
- "On-time Completion Rate" is the number of on-time graduates divided by the number of students available for graduation.
- "150% Graduates" is the number of students who completed the program within 150% of the program length (includes on-time graduates).
- "150% Completion Rate" is the number of students who completed the program in the reported calendar year within 150% of the published program length, including on-time graduates, divided by the number of students available for graduation.
- "Graduates Available for Employment" means the number of graduates minus the number of graduates unavailable for employment.
- "Graduates Unavailable for Employment" means the graduates who, after graduation, die, become incarcerated, are
 called to active military duty, are international students that leave the United States or do not have a visa allowing
 employment in the United States, or are continuing their education in an accredited or bureau-approved
 postsecondary institution.
- "Graduates Employed in the Field" means graduates who beginning within six months after a student completes the
 applicable educational program are gainfully employed, whose employment has been reported, and for whom the
 institution has documented verification of employment. For occupations for which the state requires passing an
 examination, the six months period begins after the announcement of the examination results for the first examination
 available after a student completes an applicable educational program.
- "Placement Rate Employed in the Field" is calculated by dividing the number of graduates gainfully employed in the field by the number of graduates available for employment.
- "Number of Graduates Taking Exam" is the number of graduates who took the first available exam in the reported calendar year.



- student completed a program.
- "Passage Rate" is calculated by dividing the number of graduates who passed the exam by the number of graduates who took the reported licensing exam.
- "Number Who Passed First Available Exam" is the number of graduates who took and passed the first available licensing exam after completing the program.
- "Salary" is as reported by graduate or graduate's employer.
- "No Salary Information Reported" is the number of graduates for whom, after making reasonable attempts, the school was not able to obtain salary information.

e b

STUDENT'S RIGHT TO CANCEL

STUDENT'S RIGHT TO CANCEL

Students have the right to cancel their enrollment without any penalty or obligations and receive a full refund of charges paid through attendance at the first class session, or the seventh day after enrollment, whichever is later. After the end of the cancellation period, you also have the right to stop school at any time; and you have the right to receive a pro rata refund if you have completed 60 per cent or less of the scheduled days in the current payment period in your program through the last day of attendance.

A student who wishes to withdraw from the Middlebury Institute for academic or personal reasons may petition to do so at any time before the end of any semester. The petition may be obtained from the Records Office. Any refund of tuition will be based on the date of withdrawal. If you are using federal student financial aid funds to pay any portion of your tuition, you are only entitled to a refund of moneys not paid from federal student financial aid program funds. Cancellation shall occur when the student gives a dated, written notice of cancellation to MIIS. The written notice of cancellation, if sent by mail, is effective when deposited in the mail, properly addressed with postage prepaid, and does not require any particular form, so long as it is signed and dated. The student should keep proof of delivery from the post office until any tuition refund is received. If you are using federal student financial aid funds to pay any portion of your tuition, you are only entitled to a refund of moneys not paid from federal student financial aid program funds.

For the purpose of determining a refund under this section, a student shall be deemed to have withdrawn from a program of instruction when any of the following occurs:

- The student notifies the institution of the student's withdrawal or as of the date of the student's withdrawal, whichever is later.
- The institution terminates the student's enrollment for failure to maintain satisfactory progress; failure to abide
 by the rules and regulations of the institution; absences in excess of maximum set forth by the institution;
 and/or failure to meet financial obligations to the School.

NOTICE: YOU MAY ASSERT AGAINST THE HOLDER OF THE PROMISSORY NOTE YOU SIGNED IN ORDER TO FINANCE THE COST OF THE EDUCATIONAL PROGRAM ALL OF THE CLAIMS AND DEFENSES THAT YOU COULD ASSERT AGAINST THIS INSTITUTION, UP TO THE AMOUNT YOU HAVE ALREADY PAID UNDER THE PROMISSORY NOTE.

SCHOOL PERFORMANCE FACT SHEET CALENDAR YEARS 2018 & 2019

Master of Arts, Teaching English to Speakers of Other Languages
3 semesters

On-Time Completion Rates (Graduation Rates)

Includes data for the two calendar years prior to reporting.

Calendar	Number of Students	Students	Number of On-	On-Time	
Year	Who Began the	Available for	Time	Completion Rate	
	Program	Graduation	Graduates		
2018	20	20	13	65%	
2019	9	9	4	44%	

Student's Initials:	Date:		
Initial only after vo	ou have had sufficient tin	ne to read and understa	nd the information.

Job Placement Rates (includes data for the two calendar years prior to reporting) This program does not lead to employment in a specific job.

Calendar	Number of	Number of	Graduates Graduates Placement Ra		Placement Rate %
Year	Students	Graduates	raduates Available for Empl		Employed in the
	Who		Employment		Field
	Began				
	Program				
2018	N/A	N/A	N/A	N/A	N/A
2019	N/A	N/A	N/A	N/A	N/A

You may obtain from the institution a list of the employment positions determined to be in the field for which a student received education and training by contacting your academic advisor or a campus staff member.

Gainfully Employed Categories (includes data for the two calendar years prior to reporting)

Part-Time vs. Full-Time Employment

	Calendar Year	Graduate Employed in the Field 20-29 Hours Per Week	Graduates Employed in the Field at Least 30 Hours Per Week	Total Graduates Employed in the Field
Ī	2018	N/A	N/A	N/A
	2019	N/A	N/A	N/A

Single Position vs. Concurrent Aggregated Position

Calendar Year	Graduates Employed in the Field in a Single Position N/A Graduates Employed in the Field in Concurrent Aggregated Positions N/A		Total Graduates Employed in the Field
2018	N/A	N/A	N/A
2019	N/A	N/A	N/A

b
u Self-Employed / Freelance Position
M

Calendar Year	Graduates Employed who are Self-	Total Graduates	
	Employed or Working Freelance	Employed in the Field	
2018	N/A	N/A	
2019	N/A	N/A	

Institutional Employment

Calendar Year	Graduates Employed in the Field who are Employed by the Institution, an Employer Owned by the Institution, or an Employer who Shares Ownership with the Institution.	Total Graduates Employed in the Field
2018	N/A	N/A
2019	N/A	N/A

Student's Initials:	Date:			
Initial only after vo	ou have had sufficient t	time to read and u	understand the i	information.

License Examination Passage Rates (includes data for the two calendar years prior to reporting)

Calendar	Number of	Number of	Number Who	Number Who	Passage
Year	Graduates in	Graduates	Passed First	Failed First	Rate
	Calendar Year	Taking Exam	Available Exam	Available	
				Exam	
2018	N/A	N/A	N/A	N/A	N/A
2019	N/A	N/A	N/A	N/A	N/A

Licensure examination passage data is not available from the state agency administering the examination. We are unable to collect date from # graduates.

Student's Initials:	Date:	_
Initial only after y	ou have had sufficient time to read	and understand the information.

Salary and Wage Information (includes data for the two calendar years prior to reporting)

Annual salary and wages reported for graduates employed in the field.

	, .	•					
Calendar	Graduates	Graduates	\$20,001	\$35,001	\$40,001	\$45,001	No Salary
Year	Available for	Employed in	-	-	-	-	Information
	Employment	Field	\$25,000	\$40,000	\$45,000	\$50,000	Reported
2018	N/A	N/A	N/A	N/A	N/A	N/A	N/A
2019	N/A	N/A	N/A	N/A	N/A	N/A	N/A

A list of sources used to substantiate salary disclosures is available from the school by contacting your academic advisor or a campus staff member.

Student's Initials:Date: Initial only after you have had sufficient time to read and understand the information.	
Cost of Educational Program	
Total charges for the program for students completing on-time in 2019: \$57,434. Additional charges may program is not completed on-time.	be incurred if the
Student's Initials:Date: Initial only after you have had sufficient time to read and understand the information.	



Federal Student Loan Debt

	Most recent three	The percentage of	The average amount of	The percentage of
	year cohort default	enrolled students in	federal student loan debt	graduates in 2019
	rate, as reported by	2019-20 receiving	of 2019 graduates who	who took out
	the United State	federal student loans	took out federal student	federal student
	Department of	to pay for this	loans at this institution.	loans to pay for this
	Education. ¹	program.		program.
	1.0%	33%	\$66,908	46%
	the percentage of this school's	s students who were more than 2	tudent loans is called the Cohort l 270 days (9 months) behind on the st recent CDR reported by the U.S	ir federal student loans within
	Student's Initials:	Date:		
		nad sufficient time to read and	understand the information.	
A be	e directed to the Bureau for Pr	ave regarding this fact sheet tha	at have not been satisfactorily and at 2535 Capitol Oaks Drive, Suite or by fax (916) 263-1897.	•
	Student Name - Print			
	Student Signature		Date	
	Seamus Durrica		05/24/2021	
		School Official	Date	



Definitions

- "Number of Students Who Began the Program" means the number of students who began a program who were scheduled to complete the program within 100% of the published program length within the reporting calendar year and excludes all students who cancelled during the cancellation period.
- "Students Available for Graduation" is the number of students who began the program minus the number of students who have died, been incarcerated, or been called to active military duty.
- "Number of On-time Graduates" is the number of students who completed the program within 100% of the published program length within the reporting calendar year.
- "On-time Completion Rate" is the number of on-time graduates divided by the number of students available for graduation.
- "150% Graduates" is the number of students who completed the program within 150% of the program length (includes on-time graduates).
- "150% Completion Rate" is the number of students who completed the program in the reported calendar year within 150% of the published program length, including on-time graduates, divided by the number of students available for graduation.
- "Graduates Available for Employment" means the number of graduates minus the number of graduates unavailable for employment.
- "Graduates Unavailable for Employment" means the graduates who, after graduation, die, become incarcerated, are
 called to active military duty, are international students that leave the United States or do not have a visa allowing
 employment in the United States, or are continuing their education in an accredited or bureau-approved
 postsecondary institution.
- "Graduates Employed in the Field" means graduates who beginning within six months after a student completes the
 applicable educational program are gainfully employed, whose employment has been reported, and for whom the
 institution has documented verification of employment. For occupations for which the state requires passing an
 examination, the six months period begins after the announcement of the examination results for the first examination
 available after a student completes an applicable educational program.
- "Placement Rate Employed in the Field" is calculated by dividing the number of graduates gainfully employed in the field by the number of graduates available for employment.
- "Number of Graduates Taking Exam" is the number of graduates who took the first available exam in the reported calendar year.



- student completed a program.
- "Passage Rate" is calculated by dividing the number of graduates who passed the exam by the number of graduates who took the reported licensing exam.
- "Number Who Passed First Available Exam" is the number of graduates who took and passed the first available licensing exam after completing the program.
- "Salary" is as reported by graduate or graduate's employer.
- "No Salary Information Reported" is the number of graduates for whom, after making reasonable attempts, the school was not able to obtain salary information.

e b

STUDENT'S RIGHT TO CANCEL

STUDENT'S RIGHT TO CANCEL

Students have the right to cancel their enrollment without any penalty or obligations and receive a full refund of charges paid through attendance at the first class session, or the seventh day after enrollment, whichever is later. After the end of the cancellation period, you also have the right to stop school at any time; and you have the right to receive a pro rata refund if you have completed 60 per cent or less of the scheduled days in the current payment period in your program through the last day of attendance.

A student who wishes to withdraw from the Middlebury Institute for academic or personal reasons may petition to do so at any time before the end of any semester. The petition may be obtained from the Records Office. Any refund of tuition will be based on the date of withdrawal. If you are using federal student financial aid funds to pay any portion of your tuition, you are only entitled to a refund of moneys not paid from federal student financial aid program funds. Cancellation shall occur when the student gives a dated, written notice of cancellation to MIIS. The written notice of cancellation, if sent by mail, is effective when deposited in the mail, properly addressed with postage prepaid, and does not require any particular form, so long as it is signed and dated. The student should keep proof of delivery from the post office until any tuition refund is received. If you are using federal student financial aid funds to pay any portion of your tuition, you are only entitled to a refund of moneys not paid from federal student financial aid program funds.

For the purpose of determining a refund under this section, a student shall be deemed to have withdrawn from a program of instruction when any of the following occurs:

- The student notifies the institution of the student's withdrawal or as of the date of the student's withdrawal, whichever is later.
- The institution terminates the student's enrollment for failure to maintain satisfactory progress; failure to abide
 by the rules and regulations of the institution; absences in excess of maximum set forth by the institution;
 and/or failure to meet financial obligations to the School.

NOTICE: YOU MAY ASSERT AGAINST THE HOLDER OF THE PROMISSORY NOTE YOU SIGNED IN ORDER TO FINANCE THE COST OF THE EDUCATIONAL PROGRAM ALL OF THE CLAIMS AND DEFENSES THAT YOU COULD ASSERT AGAINST THIS INSTITUTION, UP TO THE AMOUNT YOU HAVE ALREADY PAID UNDER THE PROMISSORY NOTE.

SCHOOL PERFORMANCE FACT SHEET CALENDAR YEARS 2018 & 2019

Master of Arts, Teaching Foreign Language 3 semesters

On-Time Completion Rates (Graduation Rates)

Includes data for the two calendar years prior to reporting.

Calendar Year	Number of Students Who Began the Program	Students Available for Graduation	Number of On- Time Graduates	On-Time Completion Rate
2018	3	3	2	67%
2019	8	8	3	38%

Student's Initials	:Date:	
Initial only after y	ou have had suffic	ient time to read and understand the information.

Job Placement Rates (includes data for the two calendar years prior to reporting) This program does not lead to employment in a specific job.

Calendar Year	Number of Students Who Began Program	Number of Graduates	Graduates Available for Employment	Graduates Employed in the Field	Placement Rate % Employed in the Field
2018	N/A	N/A	N/A	N/A	N/A
2019	N/A	N/A	N/A	N/A	N/A

You may obtain from the institution a list of the employment positions determined to be in the field for which a student received education and training by contacting your academic advisor or a campus staff member.

Gainfully Employed Categories (includes data for the two calendar years prior to reporting)

Part-Time vs. Full-Time Employment

Calendar Year	Graduate Employed in the Field 20-29 Hours Per Week	Graduates Employed in the Field at Least 30 Hours Per Week	Total Graduates Employed in the Field
2018	N/A	N/A	N/A
2019	N/A	N/A	N/A

Single Position vs. Concurrent Aggregated Position

Calendar Year	Graduates Employed in the Field in a Single Position	Graduates Employed in the Field in Concurrent Aggregated Positions	Total Graduates Employed in the Field
2018	N/A	N/A	N/A
2019	N/A	N/A	N/A

b
u Self-Employed / Freelance Position
M

Calendar Year	Graduates Employed who are Self-	Total Graduates
	Employed or Working Freelance	Employed in the Field
2018	N/A	N/A
2019	N/A	N/A

Institutional Employment

Calendar Year	Graduates Employed in the Field who are Employed by the Institution, an Employer Owned by the Institution, or an Employer who Shares Ownership with the Institution.	Total Graduates Employed in the Field
2018	N/A	N/A
2019	N/A	N/A

Student's Initials:	Date:			
Initial only after vo	ou have had sufficient t	time to read and u	understand the i	information.

License Examination Passage Rates (includes data for the two calendar years prior to reporting)

Calendar	Number of	Number of	Number Who	Number Who	Passage
Year	Graduates in	Graduates	Passed First	Failed First	Rate
	Calendar Year	Taking Exam	Available Exam	Available	
				Exam	
2018	N/A	N/A	N/A	N/A	N/A
2019	N/A	N/A	N/A	N/A	N/A

Licensure examination passage data is not available from the state agency administering the examination. We are unable to collect date from # graduates.

Student's Initials:	Date:	_
Initial only after y	ou have had sufficient time to read	and understand the information.

Salary and Wage Information (includes data for the two calendar years prior to reporting)

Annual salary and wages reported for graduates employed in the field.

	, ,	•					
Calendar	Graduates	Graduates	\$20,001	\$35,001	\$40,001	\$45,001	No Salary
Year	Available for	Employed in	-	-	-	-	Information
	Employment	Field	\$25,000	\$40,000	\$45,000	\$50,000	Reported
2018	N/A	N/A	N/A	N/A	N/A	N/A	N/A
2019	N/A	N/A	N/A	N/A	N/A	N/A	N/A

A list of sources used to substantiate salary disclosures is available from the school by contacting your academic advisor or a campus staff member.

Student's Initials:Date: Initial only after you have had sufficient time to read and understand the information.						
Cost of Educational Program						
Total charges for the program for students completing on-time in 2019: \$61,394. Additional charges may be incurred if the program is not completed on-time.	е					
Student's Initials:Date: Initial only after you have had sufficient time to read and understand the information.						



Federal Student Loan Debt

	Most recent three	The percentage of	The average amount of	The percentage of			
	year cohort default	enrolled students in	federal student loan debt	graduates in 2019			
	rate, as reported by	2019-20 receiving	of 2019 graduates who	who took out			
	the United State	federal student loans	took out federal student	federal student			
	Department of	to pay for this	loans at this institution.	loans to pay for this			
	Education. ¹	program.		program.			
	1.0%	33%	\$66,908	46%			
	. •		tudent loans is called the Cohort I	• •			
	. •		270 days (9 months) behind on the				
	three years of when the first p	ayment was due. This is the mo	st recent CDR reported by the U.S	S. Department of Education.			
	Student's Initials:						
	Initial only after you have h	nad sufficient time to read and	understand the information.				
in A b	formation as calculated pursuny questions a student may he directed to the Bureau for Pr	ant to state law. ave regarding this fact sheet that	, or license exam passage rates at have not been satisfactorily and at 2535 Capitol Oaks Drive, Suite or by fax (916) 263-1897.	swered by the institution may			
	Student Name - Print						
	Student Signature Date						
	School Official Date						
		School Official	Date				



Definitions

- "Number of Students Who Began the Program" means the number of students who began a program who were scheduled to complete the program within 100% of the published program length within the reporting calendar year and excludes all students who cancelled during the cancellation period.
- "Students Available for Graduation" is the number of students who began the program minus the number of students who have died, been incarcerated, or been called to active military duty.
- "Number of On-time Graduates" is the number of students who completed the program within 100% of the published program length within the reporting calendar year.
- "On-time Completion Rate" is the number of on-time graduates divided by the number of students available for graduation.
- "150% Graduates" is the number of students who completed the program within 150% of the program length (includes on-time graduates).
- "150% Completion Rate" is the number of students who completed the program in the reported calendar year within 150% of the published program length, including on-time graduates, divided by the number of students available for graduation.
- "Graduates Available for Employment" means the number of graduates minus the number of graduates unavailable for employment.
- "Graduates Unavailable for Employment" means the graduates who, after graduation, die, become incarcerated, are
 called to active military duty, are international students that leave the United States or do not have a visa allowing
 employment in the United States, or are continuing their education in an accredited or bureau-approved
 postsecondary institution.
- "Graduates Employed in the Field" means graduates who beginning within six months after a student completes the
 applicable educational program are gainfully employed, whose employment has been reported, and for whom the
 institution has documented verification of employment. For occupations for which the state requires passing an
 examination, the six months period begins after the announcement of the examination results for the first examination
 available after a student completes an applicable educational program.
- "Placement Rate Employed in the Field" is calculated by dividing the number of graduates gainfully employed in the field by the number of graduates available for employment.
- "Number of Graduates Taking Exam" is the number of graduates who took the first available exam in the reported calendar year.



- student completed a program.
- "Passage Rate" is calculated by dividing the number of graduates who passed the exam by the number of graduates who took the reported licensing exam.
- "Number Who Passed First Available Exam" is the number of graduates who took and passed the first available licensing exam after completing the program.
- "Salary" is as reported by graduate or graduate's employer.
- "No Salary Information Reported" is the number of graduates for whom, after making reasonable attempts, the school was not able to obtain salary information.

e b

STUDENT'S RIGHT TO CANCEL

STUDENT'S RIGHT TO CANCEL

Students have the right to cancel their enrollment without any penalty or obligations and receive a full refund of charges paid through attendance at the first class session, or the seventh day after enrollment, whichever is later. After the end of the cancellation period, you also have the right to stop school at any time; and you have the right to receive a pro rata refund if you have completed 60 per cent or less of the scheduled days in the current payment period in your program through the last day of attendance.

A student who wishes to withdraw from the Middlebury Institute for academic or personal reasons may petition to do so at any time before the end of any semester. The petition may be obtained from the Records Office. Any refund of tuition will be based on the date of withdrawal. If you are using federal student financial aid funds to pay any portion of your tuition, you are only entitled to a refund of moneys not paid from federal student financial aid program funds. Cancellation shall occur when the student gives a dated, written notice of cancellation to MIIS. The written notice of cancellation, if sent by mail, is effective when deposited in the mail, properly addressed with postage prepaid, and does not require any particular form, so long as it is signed and dated. The student should keep proof of delivery from the post office until any tuition refund is received. If you are using federal student financial aid funds to pay any portion of your tuition, you are only entitled to a refund of moneys not paid from federal student financial aid program funds.

For the purpose of determining a refund under this section, a student shall be deemed to have withdrawn from a program of instruction when any of the following occurs:

- The student notifies the institution of the student's withdrawal or as of the date of the student's withdrawal, whichever is later.
- The institution terminates the student's enrollment for failure to maintain satisfactory progress; failure to abide
 by the rules and regulations of the institution; absences in excess of maximum set forth by the institution;
 and/or failure to meet financial obligations to the School.

NOTICE: YOU MAY ASSERT AGAINST THE HOLDER OF THE PROMISSORY NOTE YOU SIGNED IN ORDER TO FINANCE THE COST OF THE EDUCATIONAL PROGRAM ALL OF THE CLAIMS AND DEFENSES THAT YOU COULD ASSERT AGAINST THIS INSTITUTION, UP TO THE AMOUNT YOU HAVE ALREADY PAID UNDER THE PROMISSORY NOTE.

SCHOOL PERFORMANCE FACT SHEET CALENDAR YEARS 2018 & 2019

Master of Arts, Translation and Interpretation 4 semesters

On-Time Completion Rates (Graduation Rates)

Includes data for the two calendar years prior to reporting.

Calendar Year	Number of Students Who Began the Program	Students Available for Graduation	Number of On- Time Graduates	On-Time Completion Rate
2018	23	23	14	61%
2019	26	26	16	62%

Student's Initials	:Date:	
Initial only after y	ou have had sufficient tim	ne to read and understand the information.

Job Placement Rates (includes data for the two calendar years prior to reporting) This Program does not lead to employment in a specific job.

Calendar Year	Number of Students Who Began Program	Number of Graduates	Graduates Available for Employment	Graduates Employed in the Field	Placement Rate % Employed in the Field
2018	N/A	N/A	N/A	N/A	N/A
2019	N/A	N/A	N/A	N/A	N/A

You may obtain from the institution a list of the employment positions determined to be in the field for which a student received education and training by contacting your academic advisor or a campus staff member.

Gainfully Employed Categories (includes data for the two calendar years prior to reporting)

Part-Time vs. Full-Time Employment

Calendar Year	Graduate Employed in the Field 20-29 Hours Per Week	Graduates Employed in the Field at Least 30 Hours Per Week	Total Graduates Employed in the Field
2018	N/A	N/A	N/A
2019	N/A	N/A	N/A

Single Position vs. Concurrent Aggregated Position

Calendar Year	Graduates Employed in the Field in a Single Position	Graduates Employed in the Field in Concurrent Aggregated Positions	Total Graduates Employed in the Field
2018	N/A	N/A	N/A
2019	N/A	N/A	N/A

b
u Self-Employed / Freelance Position

Calendar Year	Graduates Employed who are Self-	Total Graduates
	Employed or Working Freelance	Employed in the Field
2018	N/A	N/A
2019	N/A	N/A

Institutional Employment

Calendar Year	Graduates Employed in the Field who are Employed by the Institution, an Employer Owned by the Institution, or an Employer who Shares Ownership with the Institution.	Total Graduates Employed in the Field
2018	N/A	N/A
2019	N/A	N/A

Student's Initials:	Date:		
Initial only after vo	ou have had sufficient tim	e to read and understa	nd the information.

License Examination Passage Rates (includes data for the two calendar years prior to reporting)

Calendar	Number of	Number of	Number Who	Number Who	Passage
Year	Graduates in Calendar Year	Graduates Taking Exam	Passed First Available Exam	Failed First Available Exam	Rate
2018	N/A	N/A	N/A	N/A	N/A
2019	N/A	N/A	N/A	N/A	N/A

Licensure examination passage data is not available from the state agency administering the examination. We are unable to collect date from # graduates.

Student's Initials:	Date:			
Initial only after y	ou have had sufficier	it time to read and	l understand	the information.

Salary and Wage Information (includes data for the two calendar years prior to reporting)

Annual salary and wages reported for graduates employed in the field.

	, ,						
Calendar	Graduates	Graduates	\$20,001	\$35,001	\$40,001	\$45,001	No Salary
Year	Available for	Employed in	-	-	-	-	Information
	Employment	Field	\$25,000	\$40,000	\$45,000	\$50,000	Reported
2018	N/A	N/A	N/A	N/A	N/A	N/A	N/A
2019	N/A	N/A	N/A	N/A	N/A	N/A	N/A


A list of sources used to substantiate salary disclosures is available from the school by contacting your academic advisor or a campus staff member.

Student's Initials:Date: Initial only after you have had sufficient time to read and understand the information.						
Cost of Educational Program						
Total charges for the program for students completing on-time in 2019: \$83,188. Additional charges may be incurred if the program is not completed on-time.						
Student's Initials:Date: Initial only after you have had sufficient time to read and understand the information.						



Federal Student Loan Debt

	wost recent three	The percentage of	The average amount of	The percentage of			
	year cohort default	enrolled students in	federal student loan debt	graduates in 2019			
	rate, as reported by	2019-20 receiving	of 2019 graduates who	who took out			
	the United State	federal student loans	took out federal student	federal student			
	Department of	to pay for this	loans at this institution.	loans to pay for this			
	Education. ¹	program.		program.			
	1.0%	33%	\$66,908	46%			
			tudent loans is called the Cohort I	, ,			
	. •		270 days (9 months) behind on the				
	three years of when the first p	ayment was due. This is the mo	st recent CDR reported by the U.S	S. Department of Education.			
	Student's Initials:						
	Initial only after you have h	ad sufficient time to read and	understand the information.				
ir A b	This fact sheet is filed with the Bureau for Private Postsecondary Education. Regardless of any information you may have relating to completion rates, placement rates, starting salaries, or license exam passage rates, this fact sheet contains the information as calculated pursuant to state law. Any questions a student may have regarding this fact sheet that have not been satisfactorily answered by the institution may be directed to the Bureau for Private Postsecondary Education at 2535 Capitol Oaks Drive, Suite 400, Sacramento, CA 95833, www.bppe.ca.gov, toll-free telephone number (888) 370-7589 or by fax (916) 263-1897.						
	Student Name - Print						
	Student Signature Date						
	Seamus Durrica	School Official	05/24/2021 Date				



Definitions

- "Number of Students Who Began the Program" means the number of students who began a program who were scheduled to complete the program within 100% of the published program length within the reporting calendar year and excludes all students who cancelled during the cancellation period.
- "Students Available for Graduation" is the number of students who began the program minus the number of students who have died, been incarcerated, or been called to active military duty.
- "Number of On-time Graduates" is the number of students who completed the program within 100% of the published program length within the reporting calendar year.
- "On-time Completion Rate" is the number of on-time graduates divided by the number of students available for graduation.
- "150% Graduates" is the number of students who completed the program within 150% of the program length (includes on-time graduates).
- "150% Completion Rate" is the number of students who completed the program in the reported calendar year within 150% of the published program length, including on-time graduates, divided by the number of students available for graduation.
- "Graduates Available for Employment" means the number of graduates minus the number of graduates unavailable for employment.
- "Graduates Unavailable for Employment" means the graduates who, after graduation, die, become incarcerated, are
 called to active military duty, are international students that leave the United States or do not have a visa allowing
 employment in the United States, or are continuing their education in an accredited or bureau-approved
 postsecondary institution.
- "Graduates Employed in the Field" means graduates who beginning within six months after a student completes the
 applicable educational program are gainfully employed, whose employment has been reported, and for whom the
 institution has documented verification of employment. For occupations for which the state requires passing an
 examination, the six months period begins after the announcement of the examination results for the first examination
 available after a student completes an applicable educational program.
- "Placement Rate Employed in the Field" is calculated by dividing the number of graduates gainfully employed in the field by the number of graduates available for employment.
- "Number of Graduates Taking Exam" is the number of graduates who took the first available exam in the reported calendar year.



- student completed a program.
- "Passage Rate" is calculated by dividing the number of graduates who passed the exam by the number of graduates who took the reported licensing exam.
- "Number Who Passed First Available Exam" is the number of graduates who took and passed the first available licensing exam after completing the program.
- "Salary" is as reported by graduate or graduate's employer.
- "No Salary Information Reported" is the number of graduates for whom, after making reasonable attempts, the school was not able to obtain salary information.

e b

STUDENT'S RIGHT TO CANCEL

STUDENT'S RIGHT TO CANCEL

Students have the right to cancel their enrollment without any penalty or obligations and receive a full refund of charges paid through attendance at the first class session, or the seventh day after enrollment, whichever is later. After the end of the cancellation period, you also have the right to stop school at any time; and you have the right to receive a pro rata refund if you have completed 60 per cent or less of the scheduled days in the current payment period in your program through the last day of attendance.

A student who wishes to withdraw from the Middlebury Institute for academic or personal reasons may petition to do so at any time before the end of any semester. The petition may be obtained from the Records Office. Any refund of tuition will be based on the date of withdrawal. If you are using federal student financial aid funds to pay any portion of your tuition, you are only entitled to a refund of moneys not paid from federal student financial aid program funds. Cancellation shall occur when the student gives a dated, written notice of cancellation to MIIS. The written notice of cancellation, if sent by mail, is effective when deposited in the mail, properly addressed with postage prepaid, and does not require any particular form, so long as it is signed and dated. The student should keep proof of delivery from the post office until any tuition refund is received. If you are using federal student financial aid funds to pay any portion of your tuition, you are only entitled to a refund of moneys not paid from federal student financial aid program funds.

For the purpose of determining a refund under this section, a student shall be deemed to have withdrawn from a program of instruction when any of the following occurs:

- The student notifies the institution of the student's withdrawal or as of the date of the student's withdrawal, whichever is later.
- The institution terminates the student's enrollment for failure to maintain satisfactory progress; failure to abide by the rules and regulations of the institution; absences in excess of maximum set forth by the institution; and/or failure to meet financial obligations to the School.

NOTICE: YOU MAY ASSERT AGAINST THE HOLDER OF THE PROMISSORY NOTE YOU SIGNED IN ORDER TO FINANCE THE COST OF THE EDUCATIONAL PROGRAM ALL OF THE CLAIMS AND DEFENSES THAT YOU COULD ASSERT AGAINST THIS INSTITUTION, UP TO THE AMOUNT YOU HAVE ALREADY PAID UNDER THE PROMISSORY NOTE.

SCHOOL PERFORMANCE FACT SHEET CALENDAR YEARS 2018 & 2019

Master of Arts, Translation and Localization
Management
4 semesters

On-Time Completion Rates (Graduation Rates)

Includes data for the two calendar years prior to reporting.

Calendar	Number of Students	Students	Number of On-	On-Time
Year	Who Began the	Available for	Time	Completion Rate
	Program	Graduation	Graduates	
2018	41	41	38	93%
2019	54	54	48	89%

Student's Initials:	Date:		
Initial only after vo	ou have had sufficient ti	me to read and und	erstand the information.

Job Placement Rates (includes data for the two calendar years prior to reporting) This program does not lead to employment in a specific job.

Calendar Number of Number of **Graduates Graduates** Placement Rate % **Employed** in the **Employed** in the Year **Students Graduates** Available for **Employment** Field **Field** Who Began **Program** 2018 N/A N/A N/A N/A N/A 2019 N/A N/A N/A N/A N/A

You may obtain from the institution a list of the employment positions determined to be in the field for which a student received education and training by contacting your academic advisor or a campus staff member.

Gainfully Employed Categories (includes data for the two calendar years prior to reporting)

Part-Time vs. Full-Time Employment

	Calendar Year	Graduate Employed in the Field 20-29 Hours Per Week	Graduates Employed in the Field at Least 30 Hours Per Week	Total Graduates Employed in the Field
Ī	2018	N/A	N/A	N/A
	2019	N/A	N/A	N/A

Single Position vs. Concurrent Aggregated Position

Calendar Year	Graduates Employed in the Field in a Single Position	Graduates Employed in the Field in Concurrent Aggregated Positions	Total Graduates Employed in the Field
2018	N/A	N/A	N/A
2019	N/A	N/A	N/A

b
u Self-Employed / Freelance Position
M

Calendar Year	Graduates Employed who are Self-	Total Graduates
	Employed or Working Freelance	Employed in the Field
2018	N/A	N/A
2019	N/A	N/A

Institutional Employment

Calendar Year	Graduates Employed in the Field who are Employed by the Institution, an Employer Owned by the Institution, or an Employer who Shares Ownership with the Institution.	Total Graduates Employed in the Field
2018	N/A	N/A
2019	N/A	N/A

Student's Initials:	Date:			
Initial only after vo	ou have had sufficient t	time to read and u	understand the i	information.

License Examination Passage Rates (includes data for the two calendar years prior to reporting)

Calendar	Number of	Number of	Number Who	Number Who	Passage
Year	Graduates in	Graduates	Passed First	Failed First	Rate
	Calendar Year	Taking Exam	Available Exam	Available	
				Exam	
2018	N/A	N/A	N/A	N/A	N/A
2019	N/A	N/A	N/A	N/A	N/A

Licensure examination passage data is not available from the state agency administering the examination. We are unable to collect date from # graduates.

Student's Initials:	Date:	_
Initial only after y	ou have had sufficient time to read	and understand the information.

Salary and Wage Information (includes data for the two calendar years prior to reporting)

Annual salary and wages reported for graduates employed in the field.

	, ,						
Calendar	Graduates	Graduates	\$20,001	\$35,001	\$40,001	\$45,001	No Salary
Year	Available for	Employed in	-	-	-	-	Information
	Employment	Field	\$25,000	\$40,000	\$45,000	\$50,000	Reported
2018	N/A	N/A	N/A	N/A	N/A	N/A	N/A
2019	N/A	N/A	N/A	N/A	N/A	N/A	N/A

A list of sources used to substantiate salary disclosures is available from the school by contacting your academic advisor or a campus staff member.

Student's Initials:Date: Initial only after you have had sufficient time to read and understand the information.							
Cost of Educational Program							
Total charges for the program for students completing on-time in 2019: \$83,188. Additional charges may be incurred if the program is not completed on-time.							
Student's Initials: Initial only after you hav		t time to read and understand the information.					



Federal Student Loan Debt

			The average amount of	The percentage of			
	year cohort default	enrolled students in	federal student loan debt	graduates in 2019			
	rate, as reported by	2019-20 receiving	of 2019 graduates who	who took out			
	the United State	federal student loans	took out federal student	federal student			
	Department of	to pay for this	loans at this institution.	loans to pay for this			
	Education. ¹	program.		program.			
	1.0%	33%	\$66.908	46%			
	¹ The percentage of students v	who defaulted on their federal st	udent loans is called the Cohort I	Default Rate (CDR). It shows			
	the percentage of this school's	students who were more than 2	70 days (9 months) behind on the	ir federal student loans within			
	three years of when the first p	ayment was due. This is the mo	st recent CDR reported by the U.S	S. Department of Education.			
	Student's Initials:	Date:					
		ad sufficient time to read and	understand the information.				
Γ	his fact sheet is filed with the	Bureau for Private Postsecond	lary Education. Regardless of ar	y information you may have			
Έ	elating to completion rates, pl	acement rates, starting salaries	, or license exam passage rates	, this fact sheet contains the			
r	nformation as calculated pursu	ant to state law.					
١	any questions a student may h	ave regarding this fact sheet tha	at have not been satisfactorily and	swered by the institution may			
)	e directed to the Bureau for Pr	any questions a student may have regarding this fact sheet that have not been satisfactorily answered by the institution may					
	e directed to the Bureau for Private Postsecondary Education at 2535 Capitol Oaks Drive, Suite 400, Sacramento, CA 95833, www.bppe.ca.gov, toll-free telephone number (888) 370-7589 or by fax (916) 263-1897.						
٨		-	at 2535 Capitol Oaks Drive, Suite	•			
٨		-	at 2535 Capitol Oaks Drive, Suite	•			
٨		-	at 2535 Capitol Oaks Drive, Suite	•			
٨		-	at 2535 Capitol Oaks Drive, Suite	•			
٨	ww.bppe.ca.gov, toll-free telep	-	at 2535 Capitol Oaks Drive, Suite	•			
^	ww.bppe.ca.gov, toll-free telep	-	at 2535 Capitol Oaks Drive, Suite	•			
^	ww.bppe.ca.gov, toll-free telep	-	at 2535 Capitol Oaks Drive, Suite	•			
^	ww.bppe.ca.gov, toll-free tele	-	at 2535 Capitol Oaks Drive, Suite r by fax (916) 263-1897.	•			
^	ww.bppe.ca.gov, toll-free tele	-	at 2535 Capitol Oaks Drive, Suite r by fax (916) 263-1897.	•			
•	Student Name - Print Student Signature	ohone number (888) 370-7589 o	at 2535 Capitol Oaks Drive, Suite or by fax (916) 263-1897.	•			
^	ww.bppe.ca.gov, toll-free tele	ohone number (888) 370-7589 o	nt 2535 Capitol Oaks Drive, Suite or by fax (916) 263-1897. Date 05/24/2021	•			
^	Student Name - Print Student Signature	ohone number (888) 370-7589 o	at 2535 Capitol Oaks Drive, Suite or by fax (916) 263-1897.	•			
•	Student Name - Print Student Signature	ohone number (888) 370-7589 o	nt 2535 Capitol Oaks Drive, Suite or by fax (916) 263-1897. Date 05/24/2021	•			
•	Student Name - Print Student Signature	ohone number (888) 370-7589 o	nt 2535 Capitol Oaks Drive, Suite or by fax (916) 263-1897. Date 05/24/2021	•			
•	Student Name - Print Student Signature	ohone number (888) 370-7589 o	nt 2535 Capitol Oaks Drive, Suite or by fax (916) 263-1897. Date 05/24/2021	•			
•	Student Name - Print Student Signature	ohone number (888) 370-7589 o	nt 2535 Capitol Oaks Drive, Suite or by fax (916) 263-1897. Date 05/24/2021	•			



Definitions

- "Number of Students Who Began the Program" means the number of students who began a program who were scheduled to complete the program within 100% of the published program length within the reporting calendar year and excludes all students who cancelled during the cancellation period.
- "Students Available for Graduation" is the number of students who began the program minus the number of students who have died, been incarcerated, or been called to active military duty.
- "Number of On-time Graduates" is the number of students who completed the program within 100% of the published program length within the reporting calendar year.
- "On-time Completion Rate" is the number of on-time graduates divided by the number of students available for graduation.
- "150% Graduates" is the number of students who completed the program within 150% of the program length (includes on-time graduates).
- "150% Completion Rate" is the number of students who completed the program in the reported calendar year within 150% of the published program length, including on-time graduates, divided by the number of students available for graduation.
- "Graduates Available for Employment" means the number of graduates minus the number of graduates unavailable for employment.
- "Graduates Unavailable for Employment" means the graduates who, after graduation, die, become incarcerated, are
 called to active military duty, are international students that leave the United States or do not have a visa allowing
 employment in the United States, or are continuing their education in an accredited or bureau-approved
 postsecondary institution.
- "Graduates Employed in the Field" means graduates who beginning within six months after a student completes the
 applicable educational program are gainfully employed, whose employment has been reported, and for whom the
 institution has documented verification of employment. For occupations for which the state requires passing an
 examination, the six months period begins after the announcement of the examination results for the first examination
 available after a student completes an applicable educational program.
- "Placement Rate Employed in the Field" is calculated by dividing the number of graduates gainfully employed in the field by the number of graduates available for employment.
- "Number of Graduates Taking Exam" is the number of graduates who took the first available exam in the reported calendar year.



- student completed a program.
- "Passage Rate" is calculated by dividing the number of graduates who passed the exam by the number of graduates who took the reported licensing exam.
- "Number Who Passed First Available Exam" is the number of graduates who took and passed the first available licensing exam after completing the program.
- "Salary" is as reported by graduate or graduate's employer.
- "No Salary Information Reported" is the number of graduates for whom, after making reasonable attempts, the school was not able to obtain salary information.

e b

STUDENT'S RIGHT TO CANCEL

STUDENT'S RIGHT TO CANCEL

Students have the right to cancel their enrollment without any penalty or obligations and receive a full refund of charges paid through attendance at the first class session, or the seventh day after enrollment, whichever is later. After the end of the cancellation period, you also have the right to stop school at any time; and you have the right to receive a pro rata refund if you have completed 60 per cent or less of the scheduled days in the current payment period in your program through the last day of attendance.

A student who wishes to withdraw from the Middlebury Institute for academic or personal reasons may petition to do so at any time before the end of any semester. The petition may be obtained from the Records Office. Any refund of tuition will be based on the date of withdrawal. If you are using federal student financial aid funds to pay any portion of your tuition, you are only entitled to a refund of moneys not paid from federal student financial aid program funds. Cancellation shall occur when the student gives a dated, written notice of cancellation to MIIS. The written notice of cancellation, if sent by mail, is effective when deposited in the mail, properly addressed with postage prepaid, and does not require any particular form, so long as it is signed and dated. The student should keep proof of delivery from the post office until any tuition refund is received. If you are using federal student financial aid funds to pay any portion of your tuition, you are only entitled to a refund of moneys not paid from federal student financial aid program funds.

For the purpose of determining a refund under this section, a student shall be deemed to have withdrawn from a program of instruction when any of the following occurs:

- The student notifies the institution of the student's withdrawal or as of the date of the student's withdrawal, whichever is later.
- The institution terminates the student's enrollment for failure to maintain satisfactory progress; failure to abide
 by the rules and regulations of the institution; absences in excess of maximum set forth by the institution;
 and/or failure to meet financial obligations to the School.

NOTICE: YOU MAY ASSERT AGAINST THE HOLDER OF THE PROMISSORY NOTE YOU SIGNED IN ORDER TO FINANCE THE COST OF THE EDUCATIONAL PROGRAM ALL OF THE CLAIMS AND DEFENSES THAT YOU COULD ASSERT AGAINST THIS INSTITUTION, UP TO THE AMOUNT YOU HAVE ALREADY PAID UNDER THE PROMISSORY NOTE.

SCHOOL PERFORMANCE FACT SHEET CALENDAR YEARS 2018 & 2019

Master of Arts, Translation 4 semesters

On-Time Completion Rates (Graduation Rates)

Includes data for the two calendar years prior to reporting.

Calendar Year	Number of Students Who Began the Program	Students Available for Graduation	Number of On- Time Graduates	On-Time Completion Rate
2018	25	25	19	76%
2019	25	25	18	72%

Student's Initials	:Date:	
Initial only after y	ou have had sufficient time	to read and understand the information.

Job Placement Rates (includes data for the two calendar years prior to reporting)

This program does not lead to employment in a specific job.

Calendar	Number of	Number of	Graduates	Graduates	Placement Rate %	
Year	Students	Graduates	Available for	Employed in the	Employed in the	
	Who		Employment	Field	Field	
	Began					
	Program					
2018	N/A	N/A	N/A	N/A	N/A	
2019	N/A	N/A	N/A	N/A	N/A	

You may obtain from the institution a list of the employment positions determined to be in the field for which a student received education and training by contacting your academic advisor or a campus staff member.

Gainfully Employed Categories (includes data for the two calendar years prior to reporting)

Part-Time vs. Full-Time Employment

Calendar Year	Graduate Employed in the Field 20-29 Hours Per Week	Graduates Employed in the Field at Least 30 Hours Per Week	Total Graduates Employed in the Field
2018	N/A	N/A	N/A
2019	N/A	N/A	N/A

Single Position vs. Concurrent Aggregated Position

	Calendar Year	Graduates Employed in the Field in a Single Position	Graduates Employed in the Field in Concurrent Aggregated Positions	Total Graduates Employed in the Field
	2018	N/A	N/A	N/A
Ī	2019	N/A	N/A	N/A

b
u Self-Employed / Freelance Position
M

Calendar Year	Graduates Employed who are Self- Total Grad	
	Employed or Working Freelance	Employed in the Field
2018	N/A	N/A
2019	N/A	N/A

Institutional Employment

Calendar Year	Graduates Employed in the Field who are Employed by the Institution, an Employer Owned by the Institution, or an Employer who Shares Ownership with the Institution.	Total Graduates Employed in the Field
2018	N/A	N/A
2019	N/A	N/A

Student's Initials:	Date:			
Initial only after vo	ou have had sufficient t	time to read and u	understand the i	information.

License Examination Passage Rates (includes data for the two calendar years prior to reporting)

Calendar	Number of	Number of	Number Who	Number Who	Passage
Year	Graduates in	Graduates	Passed First	Failed First	Rate
	Calendar Year	Taking Exam	Available Exam	Available	
				Exam	
2018	N/A	N/A	N/A	N/A	N/A
2019	N/A	N/A	N/A	N/A	N/A

Licensure examination passage data is not available from the state agency administering the examination. We are unable to collect date from # graduates.

Student's Initials:	Date:	_
Initial only after y	ou have had sufficient time to read	and understand the information.

Salary and Wage Information (includes data for the two calendar years prior to reporting)

Annual salary and wages reported for graduates employed in the field.

	, ,						
Calendar	Graduates	Graduates	\$20,001	\$35,001	\$40,001	\$45,001	No Salary
Year	Available for	Employed in	-	-	-	-	Information
	Employment	Field	\$25,000	\$40,000	\$45,000	\$50,000	Reported
2018	N/A	N/A	N/A	N/A	N/A	N/A	N/A
2019	N/A	N/A	N/A	N/A	N/A	N/A	N/A

A list of sources used to substantiate salary disclosures is available from the school by contacting your academic advisor or a campus staff member.

Student's Initials: Initial only after you hav	 t time to read and understand the information.
	Cost of Educational Program
Total charges for the program is not completed	s completing on-time in 2019: \$83,188. Additional charges may be incurred if the
Student's Initials: Initial only after you hav	 nt time to read and understand the information.



Federal Student Loan Debt

wost recent three	The percentage of	The average amount of	The percentage of		
year cohort default	enrolled students in	federal student loan debt	graduates in 2019		
rate, as reported by	2019-20 receiving	of 2019 graduates who	who took out		
the United State	federal student loans	took out federal student	federal student		
Department of	to pay for this	loans at this institution.	loans to pay for this		
Education. ¹	program.		program.		
1.0%	33%	\$66,908	46%		
¹ The percentage of students who defaulted on their federal student loans is called the Cohort Default Rate (CDR). It shows					
the percentage of this school's students who were more than 270 days (9 months) behind on their federal student loans within					
three years of when the first payment was due. This is the most recent CDR reported by the U.S. Department of Education.					
Student's Initials:Date:					
Initial only after you have h	nad sufficient time to read and	understand the information.			
relating to completion rates, placement rates, starting salaries, or license exam passage rates, this fact sheet contains the information as calculated pursuant to state law. Any questions a student may have regarding this fact sheet that have not been satisfactorily answered by the institution may be directed to the Bureau for Private Postsecondary Education at 2535 Capitol Oaks Drive, Suite 400, Sacramento, CA 95833, www.bppe.ca.gov, toll-free telephone number (888) 370-7589 or by fax (916) 263-1897.					
Student Name - Print					
Student Signature		Date			
	rate, as reported by the United State Department of Education.1 1.0% ¹The percentage of students of the percentage of this school's three years of when the first postudent's Initials: Initial only after you have he delating to completion rates, planformation as calculated pursuany questions a student may he directed to the Bureau for President of the state of the s	rate, as reported by the United State Department of Education.¹ 1.0% 1.0% 1.0% 1.0% 2019-20 receiving federal student loans to pay for this program. 33% 1.0% 1.0% 33% 1.0	rate, as reported by the United State Department of Education.1 Drogram. 1.0% 33% \$66,908 The percentage of students who defaulted on their federal student loans is called the Cohort I the percentage of this school's students who were more than 270 days (9 months) behind on the three years of when the first payment was due. This is the most recent CDR reported by the U.S. Student's Initials: Date: Initial only after you have had sufficient time to read and understand the information. This fact sheet is filed with the Bureau for Private Postsecondary Education. Regardless of an elating to completion rates, placement rates, starting salaries, or license exam passage rates, information as calculated pursuant to state law. Any questions a student may have regarding this fact sheet that have not been satisfactorily and e directed to the Bureau for Private Postsecondary Education at 2535 Capitol Oaks Drive, Suite		



Definitions

- "Number of Students Who Began the Program" means the number of students who began a program who were scheduled to complete the program within 100% of the published program length within the reporting calendar year and excludes all students who cancelled during the cancellation period.
- "Students Available for Graduation" is the number of students who began the program minus the number of students who have died, been incarcerated, or been called to active military duty.
- "Number of On-time Graduates" is the number of students who completed the program within 100% of the published program length within the reporting calendar year.
- "On-time Completion Rate" is the number of on-time graduates divided by the number of students available for graduation.
- "150% Graduates" is the number of students who completed the program within 150% of the program length (includes on-time graduates).
- "150% Completion Rate" is the number of students who completed the program in the reported calendar year within 150% of the published program length, including on-time graduates, divided by the number of students available for graduation.
- "Graduates Available for Employment" means the number of graduates minus the number of graduates unavailable for employment.
- "Graduates Unavailable for Employment" means the graduates who, after graduation, die, become incarcerated, are
 called to active military duty, are international students that leave the United States or do not have a visa allowing
 employment in the United States, or are continuing their education in an accredited or bureau-approved
 postsecondary institution.
- "Graduates Employed in the Field" means graduates who beginning within six months after a student completes the
 applicable educational program are gainfully employed, whose employment has been reported, and for whom the
 institution has documented verification of employment. For occupations for which the state requires passing an
 examination, the six months period begins after the announcement of the examination results for the first examination
 available after a student completes an applicable educational program.
- "Placement Rate Employed in the Field" is calculated by dividing the number of graduates gainfully employed in the field by the number of graduates available for employment.
- "Number of Graduates Taking Exam" is the number of graduates who took the first available exam in the reported calendar year.



- student completed a program.
- "Passage Rate" is calculated by dividing the number of graduates who passed the exam by the number of graduates who took the reported licensing exam.
- "Number Who Passed First Available Exam" is the number of graduates who took and passed the first available licensing exam after completing the program.
- "Salary" is as reported by graduate or graduate's employer.
- "No Salary Information Reported" is the number of graduates for whom, after making reasonable attempts, the school was not able to obtain salary information.

e b

STUDENT'S RIGHT TO CANCEL

STUDENT'S RIGHT TO CANCEL

Students have the right to cancel their enrollment without any penalty or obligations and receive a full refund of charges paid through attendance at the first class session, or the seventh day after enrollment, whichever is later. After the end of the cancellation period, you also have the right to stop school at any time; and you have the right to receive a pro rata refund if you have completed 60 per cent or less of the scheduled days in the current payment period in your program through the last day of attendance.

A student who wishes to withdraw from the Middlebury Institute for academic or personal reasons may petition to do so at any time before the end of any semester. The petition may be obtained from the Records Office. Any refund of tuition will be based on the date of withdrawal. If you are using federal student financial aid funds to pay any portion of your tuition, you are only entitled to a refund of moneys not paid from federal student financial aid program funds. Cancellation shall occur when the student gives a dated, written notice of cancellation to MIIS. The written notice of cancellation, if sent by mail, is effective when deposited in the mail, properly addressed with postage prepaid, and does not require any particular form, so long as it is signed and dated. The student should keep proof of delivery from the post office until any tuition refund is received. If you are using federal student financial aid funds to pay any portion of your tuition, you are only entitled to a refund of moneys not paid from federal student financial aid program funds.

For the purpose of determining a refund under this section, a student shall be deemed to have withdrawn from a program of instruction when any of the following occurs:

- The student notifies the institution of the student's withdrawal or as of the date of the student's withdrawal, whichever is later.
- The institution terminates the student's enrollment for failure to maintain satisfactory progress; failure to abide
 by the rules and regulations of the institution; absences in excess of maximum set forth by the institution;
 and/or failure to meet financial obligations to the School.

NOTICE: YOU MAY ASSERT AGAINST THE HOLDER OF THE PROMISSORY NOTE YOU SIGNED IN ORDER TO FINANCE THE COST OF THE EDUCATIONAL PROGRAM ALL OF THE CLAIMS AND DEFENSES THAT YOU COULD ASSERT AGAINST THIS INSTITUTION, UP TO THE AMOUNT YOU HAVE ALREADY PAID UNDER THE PROMISSORY NOTE.