

SCHOOL PERFORMANCE FACT SHEET CALENDAR YEARS 2017 & 2018

Doctor of Philosophy in Family Ministry Program Length – 7 years

On-Time Completion Rates (Graduation Rates)

Calendar Year	Number of Students Who Began the Program	Students Available for Graduation	Number of On-Time Graduates	On-Time Completion Rate
2017	8	5	5	100%
2018	4	4	2	50%

Student's Initials: _____ Date: _____ Date: _____ Initial only after you have had sufficient time to read and understand the information.

Students Completing Within 150% of the Published Program Length.

Calendar Year	Number of Students Who Began the Program	Students Available for Graduation	150% Graduates	150% Completion Rate

**Included if the program is more than one year in length.

Student's Initials: _____ Date: _____ Date: _____ Initial only after you have had sufficient time to read and understand the information.

Job Placement Rates

Calendar Year	Number of Students Who Began the Program	Number of Graduates	Graduates Available for Employment	Graduates Employed in the Field	Placement Rate % Employed in the Field
2017	8	5	5	4	80%
2018	4	4	4	4	100%

You may obtain from the institution a list of the employment positions determined to be in the field for which a student received education and training. This is available on request from the Business Office.

HIS UNIVERSITY 1245 West 6th Street, Corona, CA 92882 Ph (951) 372-8080

Website: hisuniversity.org

Gainfully Employed Categories

Part-Time vs. Full-Time Employment

Calendar Year	Graduate Employed in the Field 20-29 Hours Per Week	Graduates Employed in the Field at Least 30 Hours Per Week	Total Graduates Employed in the Field
2017	2	2	4
2018	1	3	4

Single Position vs. Concurrent Aggregated Position

Calendar Year	Graduate Employed in the Field in a Single Position	Graduates Employed in the Field in Concurrent Aggregated Positions	Total Graduates Employed in the Field
2017	4	0	4
2018	4	0	4

Self-Employed/Freelance Positions

Calendar Year	Graduate Employed who are Self-Employed or Working Freelance	Total Graduates Employed in the Field
2017	1	4
2018	1	4

Institutional Employment

Calendar Year	Graduates Employed in the Field who are Employed by the Institution, an Employer Owned by the Institution, or an Employer who Shares Ownership with the Institution.	Total Graduates Employed in the Field
2017	3	4
2018	3	4

Student's Initials: _____ Date: _____ Date: _____ Initial only after you have had sufficient time to read and understand the information.



This program may result in freelance or self-employment.

- The work available to graduates of this program is usually for freelance or self-employment.
- This type of work may not be consistent.
- The period of employment can range from one day to weeks to several months.
- Hours worked in a day or week may be more or less than the traditional 8 hour work day or 40 hour work week.
- You can expect to spend unpaid time expanding your networks, advertising, promoting your services, or honing your skills.
- Once graduates begin to work freelance or are self-employed, they will be asked to provide documentation that they are employed as such so that they may be counted as placed for our job placement records.
- Students initialing this disclosure understand that either a majority or all of this school's graduates are employed in this manner and understand what comprises this work style.

Caler Ye		Number of Graduates in Calendar Year	Number of Graduates Taking Exam	Number Who Passed First Available Exam	Number Who Failed First Available Exam	Passage Rate
20	17	n/a	n/a	n/a	n/a	n/a
20	18	n/a	n/a	n/a	n/a	n/a

NOT APPLICABLE: This degree does not lead to a license.

Student's Initials: _____ Date: _____ Date: _____ Initial only after you have had sufficient time to read and understand the information.

Salary and Wage Information

Calendar Year	Graduates Available for Employment	Graduates Employed in Field	\$20,001 - \$25,000	\$35,001 - \$40,000	\$40,001 - \$45,000	\$45,001 - \$50,001	No Salary Information Reported
2017	5	4	0	0	1	1	3
2018	4	4	0	0	0	0	4

A list of sources used to substantiate salary disclosures is available from the school. This is available on request from the Business Office.

Student's Initials: _____ Date: _____



1245 West 6th Street, Corona, CA 92882 Ph (951) 372-8080 Website: hisuniversity.org

Initial only after you have had sufficient time to read and understand the information.

Cost of Educational Program

Total charges for the program for students completing on time in 2017: \$30,000. Total charges for the program for students completing on time in 2018: \$39,000. Additional charges may be incurred if the program is not completed on time.

Student's Initials: _____ Date: _____ Date: _____ Initial only after you have had sufficient time to read and understand the information.

Federal Student Loan Debt

HIS University is eligible, but chooses not to participate in federal student aid programs. Therefore, students who attend this institution do not have federal student loans.

Student's Initials: _____ Date: _____ Date: _____ Initial only after you have had sufficient time to read and understand the information.

This fact sheet is filed with the Bureau for Private Postsecondary Education. Regardless of any information you may have relating to completion rates, placement rates, starting salaries, or license exam passage rates, this fact sheet contains the information as calculated pursuant to state law.

Any questions a student may have regarding this fact sheet that have not been satisfactorily answered by the institution may be directed to the Bureau for Private Postsecondary Education at 2535 Capitol Oaks Drive, Suite 400, Sacramento, CA 95833, <u>www.bppe.ca.gov</u>, toll-free telephone number (888) 370-7589 or by fax (916) 263-1897.

Student Name - Print

Student Signature

Date



Dr. Boo Un Oh, COO

HIS UNIVERSITY 1245 West 6th Street, Corona, CA 92882 Ph (951) 372-8080 Website: hisuniversity.org Date

Definitions

- "Number of Students Who Began the Program" means the number of students who began a program • who were scheduled to complete the program within 100% of the published program length within the reporting calendar year and excludes all students who cancelled during the cancellation period.
- "Students Available for Graduation" is the number of students who began the program minus the number of students who have died, been incarcerated, or been called to active military duty.
- "Number of On-time Graduates" is the number of students who completed the program within 100% • of the published program length within the reporting calendar year.
- "On-time Completion Rate" is the number of on-time graduates divided by the number of students • available for graduation.
- "150% Graduates" is the number of students who completed the program within 150% of the program length (includes on-time graduates).
- "150% Completion Rate" is the number of students who completed the program in the reported • calendar year within 150% of the published program length, including on-time graduates, divided by the number of students available for graduation.
- "Graduates Available for Employment" means the number of graduates minus the number of • graduates unavailable for employment.
- "Graduates Unavailable for Employment" means the graduates who, after graduation, die, become incarcerated, are called to active military duty, are international students that leave the United States or do not have a visa allowing employment in the United States, or are continuing their education in an accredited or bureau-approved postsecondary institution.
- "Graduates Employed in the Field" means graduates who beginning within six months after a student completes the applicable educational program are gainfully employed, whose employment has been reported, and for whom the institution has documented verification of employment. For occupations for which the state requires passing an examination, the six months period begins after the announcement of the examination results for the first examination available after a student completes an applicable educational program.
- "Placement Rate Employed in the Field" is calculated by dividing the number of graduates gainfully • employed in the field by the number of graduates available for employment.
- "Number of Graduates Taking Exam" is the number of graduates who took the first available exam in • the reported calendar year.
- "First Available Exam Date" is the date for the first available exam after a student completed a program.
- "Passage Rate" is calculated by dividing the number of graduates who passed the exam by the number of graduates who took the reported licensing exam.



- "Number Who Passed First Available Exam" is the number of graduates who took and passed the first available licensing exam after completing the program.
- "Salary" is as reported by graduate or graduate's employer.
- "No Salary Information Reported" is the number of graduates for whom, after making reasonable attempts, the school was not able to obtain salary information.



STUDENT'S RIGHT TO CANCEL

Students have the right to cancel the enrollment and obtain a refund. If written notice of cancellation is made prior to or on the first day of instruction, or the seventh day after enrollment, whichever is later, the institution shall refund all HIS charges, less the deposit or application fee not to exceed one hundred dollars (\$100). Cancellation shall occur when the student gives dated, written notice of cancellation at the address of HIS University shown on the cover of this enrollment agreement. The written notice of cancellation, if sent by mail, is effective when deposited in the mail, properly addressed with postage prepaid and need not take any particular form. The student should request and keep Proof of Delivery from the post office until their refund is received. Refunds are paid within 30 days from receipt of written notice. If the student has received federal student financial aid funds, the student is entitled to a refund of moneys not paid from federal student financial aid program funds.



SCHOOL PERFORMANCE FACT SHEET CALENDAR YEARS 2017 & 2018

Doctor of Education in Christian Education & Counseling Program Length – 7 years

On-Time Completion Rates (Graduation Rates)

Calendar Year	Number of Students Who Began the Program	Students Available for Graduation	Number of On-Time Graduates	On-Time Completion Rate
2017	6	1	1	100%
2018	5	5	5	100%

Student's Initials: _____ Date: _____ Date: _____ Initial only after you have had sufficient time to read and understand the information.

Students Completing Within 150% of the Published Program Length.**

Calendar Year	Number of Students Who Began the Program	Students Available for Graduation	150% Graduates	150% Completion Rate

**Included if the program is more than one year in length.

Student's Initials: _____ Date: _____ Date: _____ Initial only after you have had sufficient time to read and understand the information.

Job Placement Rates

Calendar Year	Number of Students Who Began the Program	Number of Graduates	Graduates Available for Employment	Graduates Employed in the Field	Placement Rate % Employed in the Field
2017	8	5	5	2	40%
2018	5	1	1	1	100%

You may obtain from the institution a list of the employment positions determined to be in the field for which a student received education and training. This is available on request from the Business Office.



Gainfully Employed Categories

Part-Time vs. Full-Time Employment

Calendar Year	Graduate Employed in the Field 20-29 Hours Per Week	Graduates Employed in the Field at Least 30 Hours Per Week	Total Graduates Employed in the Field
2017	0	2	2
2018	1	0	1

Single Position vs. Concurrent Aggregated Position

Calendar Year	Graduate Employed in the Field in a Single Position	Graduates Employed in the Field in Concurrent Aggregated Positions	Total Graduates Employed in the Field
2017	2	0	2
2018	1	0	1

Self-Employed/Freelance Positions

Calendar Year	Graduate Employed who are Self- Employed or Working Freelance	Total Graduates Employed in the Field
2017	0	2
2018	0	1

Institutional Employment

Calendar Year	Graduates Employed in the Field who are Employed by the Institution, an Employer Owned by the Institution, or an Employer who Shares Ownership with the Institution.	Total Graduates Employed in the Field
2017	1	2
2018	1	1

Student's Initials: _____ Date: _____ Date: _____ Initial only after you have had sufficient time to read and understand the information.



This program may result in freelance or self-employment.

- The work available to graduates of this program is usually for freelance or self-employment.
- This type of work may not be consistent.
- The period of employment can range from one day to weeks to several months.
- Hours worked in a day or week may be more or less than the traditional 8 hour work day or 40 hour work week.
- You can expect to spend unpaid time expanding your networks, advertising, promoting your services, or honing your skills.
- Once graduates begin to work freelance or are self-employed, they will be asked to provide documentation that they are employed as such so that they may be counted as placed for our job placement records.
- Students initialing this disclosure understand that either a majority or all of this school's graduates are employed in this manner and understand what comprises this work style.

License Examination Passage Rates

This degree	e does	not lead	l to a	license.
-------------	--------	----------	--------	----------

Calendar Year	Number of Graduates in Calendar Year	Number of Graduates Taking Exam	Number Who Passed First Available Exam	Number Who Failed First Available Exam	Passage Rate
2017	n/a	n/a	n/a	n/a	n/a
2018	n/a	n/a	n/a	n/a	n/a

Student's Initials: _____ Date: _____ Date: _____ Initial only after you have had sufficient time to read and understand the information.

Salary and Wage Information

Calendar Year	Graduates Available for Employment	Graduates Employed in Field	\$20,001 - \$25,000	\$35,001 - \$40,000	\$40,001 - \$45,000	\$45,001 - \$50,001	No Salary Information Reported
2017	5	2	0	0	1	1	3
2018	1	1	0	0	0	0	2

A list of sources used to substantiate salary disclosures is available from the school. This is available on request from the Business Office.

Student's Initials: _____ Date: _____ Date: _____ Initial only after you have had sufficient time to read and understand the information.



Cost of Educational Program

Total charges for the program for students completing on time in 2017: \$30,000. Total charges for the program for students completing on time in 2018: \$39,000. Additional charges may be incurred if the program is not completed on time.

Student's Initials: _____ Date: _____ Date: _____ Initial only after you have had sufficient time to read and understand the information.

Federal Student Loan Debt

HIS University is eligible, but chooses not to participate in federal student aid programs. Therefore, students who attend this institution do not have federal student loans.

Student's Initials: _____ Date: _____ Date: _____ Initial only after you have had sufficient time to read and understand the information.

This fact sheet is filed with the Bureau for Private Postsecondary Education. Regardless of any information you may have relating to completion rates, placement rates, starting salaries, or license exam passage rates, this fact sheet contains the information as calculated pursuant to state law.

Any questions a student may have regarding this fact sheet that have not been satisfactorily answered by the institution may be directed to the Bureau for Private Postsecondary Education at 2535 Capitol Oaks Drive, Suite 400, Sacramento, CA 95833, <u>www.bppe.ca.gov</u>, toll-free telephone number (888) 370-7589 or by fax (916) 263-1897.

Student Name - Print

Student Signature

Date

Dr. Boo Un Oh, COO

Date



Definitions

- "Number of Students Who Began the Program" means the number of students who began a program who were scheduled to complete the program within 100% of the published program length within the reporting calendar year and excludes all students who cancelled during the cancellation period.
- "Students Available for Graduation" is the number of students who began the program minus the number of students who have died, been incarcerated, or been called to active military duty.
- "Number of On-time Graduates" is the number of students who completed the program within 100% of the published program length within the reporting calendar year.
- "On-time Completion Rate" is the number of on-time graduates divided by the number of students available for graduation.
- "150% Graduates" is the number of students who completed the program within 150% of the program length (includes on-time graduates).
- "150% Completion Rate" is the number of students who completed the program in the reported calendar year within 150% of the published program length, including on-time graduates, divided by the number of students available for graduation.
- "Graduates Available for Employment" means the number of graduates minus the number of graduates unavailable for employment.
- "Graduates Unavailable for Employment" means the graduates who, after graduation, die, become incarcerated, are called to active military duty, are international students that leave the United States or do not have a visa allowing employment in the United States, or are continuing their education in an accredited or bureau-approved postsecondary institution.
- "Graduates Employed in the Field" means graduates who beginning within six months after a student completes the applicable educational program are gainfully employed, whose employment has been reported, and for whom the institution has documented verification of employment. For occupations for which the state requires passing an examination, the six months period begins after the announcement of the examination results for the first examination available after a student completes an applicable educational program.
- "Placement Rate Employed in the Field" is calculated by dividing the number of graduates gainfully employed in the field by the number of graduates available for employment.
- "Number of Graduates Taking Exam" is the number of graduates who took the first available exam in the reported calendar year.
- "First Available Exam Date" is the date for the first available exam after a student completed a program.
- "Passage Rate" is calculated by dividing the number of graduates who passed the exam by the number of graduates who took the reported licensing exam.

HIS UNIVERSITY 1245 West 6th Street, Corona, CA 92882 Ph (951) 372-8080 Website: hisuniversity.org

- "Number Who Passed First Available Exam" is the number of graduates who took and passed the first available licensing exam after completing the program.
- "Salary" is as reported by graduate or graduate's employer.
- "No Salary Information Reported" is the number of graduates for whom, after making reasonable attempts, the school was not able to obtain salary information.



STUDENT'S RIGHT TO CANCEL

Students have the right to cancel the enrollment and obtain a refund. If written notice of cancellation is made prior to or on the first day of instruction, or the seventh day after enrollment, whichever is later, the institution shall refund all HIS charges, less the deposit or application fee not to exceed one hundred dollars (\$100). Cancellation shall occur when the student gives dated, written notice of cancellation at the address of HIS University shown on the cover of this enrollment agreement. The written notice of cancellation, if sent by mail, is effective when deposited in the mail, properly addressed with postage prepaid and need not take any particular form. The student should request and keep Proof of Delivery from the post office until their refund is received. Refunds are paid within 30 days from receipt of written notice. If the student has received federal student financial aid funds, the student is entitled to a refund of moneys not paid from federal student financial aid program funds.



SCHOOL PERFORMANCE FACT SHEET CALENDAR YEARS 2017 & 2018

Masters in Marriage and Family Therapy Program Length – 7 years

On-Time Completion Rates (Graduation Rates)

Calendar Year	Number of Students Who Began the Program	Students Available for Graduation	Number of On-Time Graduates	On-Time Completion Rate
2017	2	2	2	100%
2018	4	2	2	100%

Student's Initials: _____ Date: _____ Date: _____ Initial only after you have had sufficient time to read and understand the information.

Students Completing Within 150% of the Published Program Length.

Calendar Year	Number of Students Who Began the Program	Students Available for Graduation	150% Graduates	150% Completion Rate
2017				
2018				

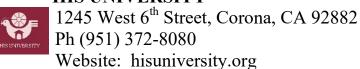
**Included if the program is more than one year in length.

Student's Initials: _____ Date: _____ Date: _____ Initial only after you have had sufficient time to read and understand the information.

Job Placement Rates

Calendar Year	Number of Students Who Began the Program	Number of Graduates	Graduates Available for Employment	Graduates Employed in the Field	Placement Rate % Employed in the Field
2017	2	2	1	1	50%
2018	4	2	2	2	100%

You may obtain from the institution a list of the employment positions determined to be in the field for which a student received education and training. This is available on request from the Business Office.



Gainfully Employed Categories

Part-Time vs. Full-Time Employment

Calendar Year	Graduate Employed in the Field 20-29 Hours Per Week	Graduates Employed in the Field at Least 30 Hours Per Week	Total Graduates Employed in the Field
2017	1	0	1
2018	2	0	2

Single Position vs. Concurrent Aggregated Position

Calendar Year	Graduate Employed in the Field in a Single Position	Graduates Employed in the Field in Concurrent Aggregated Positions	Total Graduates Employed in the Field
2017	1	0	1
2018	2	0	2

Self-Employed/Freelance Positions

Calendar Year	Graduate Employed who are Self-Employed or Working Freelance	Total Graduates Employed in the Field
2017	0	1
2018	2	2

Institutional Employment

Calendar Year	Graduates Employed in the Field who are Employed by the Institution, an Employer Owned by the Institution, or an Employer who Shares Ownership with the Institution.	Total Graduates Employed in the Field
2017	1	1
2018	0	2

Student's Initials: _____ Date: _____ Date: _____ Initial only after you have had sufficient time to read and understand the information.



This program may result in freelance or self-employment.

- The work available to graduates of this program is usually for freelance or self-employment.
- This type of work may not be consistent.
- The period of employment can range from one day to weeks to several months.
- Hours worked in a day or week may be more or less than the traditional 8 hour work day or 40 hour work week.
- You can expect to spend unpaid time expanding your networks, advertising, promoting your services, or honing your skills.
- Once graduates begin to work freelance or are self-employed, they will be asked to provide documentation that they are employed as such so that they may be counted as placed for our job placement records.
- Students initialing this disclosure understand that either a majority or all of this school's graduates are employed in this manner and understand what comprises this work style.

Calendar Year	Number of Graduates in Calendar Year	Number of Graduates Taking Exam	Number Who Passed First Available Exam	Number Who Failed First Available Exam	Passage Rate
2017	2	1	1	0	100%
2018	2	2	2	0	100%

License Examination Passage Rates

Licensure examination passage data is not available from the state agency administering examination. HIS University is able to collect copies of reports and licenses directly from the graduates.

Student's Initials: _____ Date: _____ Date: _____ Initial only after you have had sufficient time to read and understand the information.

Salary and Wage Information

Calendar Year	Graduates Available for Employment	Graduates Employed in Field	\$20,001 - \$25,000	\$35,001 - \$40,000	\$40,001 - \$45,000	\$45,001 - \$50,001	No Salary Information Reported
2017	1	1	0	0	0	0	1
2018	2	2	0	0	0	0	2

A list of sources used to substantiate salary disclosures is available from the school. This is available on request from the Business Office.



1245 West 6th Street, Corona, CA 92882 Ph (951) 372-8080 Website: hisuniversity.org

Student's Initials: _____ Date: _____ Date: _____ Initial only after you have had sufficient time to read and understand the information.

Cost of Educational Program

Total charges for the program for students completing on time in 2017: \$30,150. Total charges for the program for students completing on time in 2018: \$40,200. Additional charges may be incurred if the program is not completed on time.

Student's Initials: _____ Date: _____ Date: _____ Initial only after you have had sufficient time to read and understand the information.

<u>Federal Student Loan Debt</u>

HIS University is eligible, but chooses not to participate in federal student aid programs. Therefore, students who attend this institution do not have federal student loans.

Student's Initials: _____ Date: _____ Date: _____ Initial only after you have had sufficient time to read and understand the information.

This fact sheet is filed with the Bureau for Private Postsecondary Education. Regardless of any information you may have relating to completion rates, placement rates, starting salaries, or license exam passage rates, this fact sheet contains the information as calculated pursuant to state law.

Any questions a student may have regarding this fact sheet that have not been satisfactorily answered by the institution may be directed to the Bureau for Private Postsecondary Education at 2535 Capitol Oaks Drive, Suite 400, Sacramento, CA 95833, <u>www.bppe.ca.gov</u>, toll-free telephone number (888) 370-7589 or by fax (916) 263-1897.

Student Name - Print

Student Signature

Date

Dr. Boo Un Oh, COO

Date



Definitions

- "Number of Students Who Began the Program" means the number of students who began a program who were scheduled to complete the program within 100% of the published program length within the reporting calendar year and excludes all students who cancelled during the cancellation period.
- "Students Available for Graduation" is the number of students who began the program minus the number of students who have died, been incarcerated, or been called to active military duty.
- "Number of On-time Graduates" is the number of students who completed the program within 100% of the published program length within the reporting calendar year.
- "On-time Completion Rate" is the number of on-time graduates divided by the number of students available for graduation.
- "150% Graduates" is the number of students who completed the program within 150% of the program length (includes on-time graduates).
- "150% Completion Rate" is the number of students who completed the program in the reported calendar year within 150% of the published program length, including on-time graduates, divided by the number of students available for graduation.
- "Graduates Available for Employment" means the number of graduates minus the number of graduates unavailable for employment.
- "Graduates Unavailable for Employment" means the graduates who, after graduation, die, become incarcerated, are called to active military duty, are international students that leave the United States or do not have a visa allowing employment in the United States, or are continuing their education in an accredited or bureau-approved postsecondary institution.
- "Graduates Employed in the Field" means graduates who beginning within six months after a student completes the applicable educational program are gainfully employed, whose employment has been reported, and for whom the institution has documented verification of employment. For occupations for which the state requires passing an examination, the six months period begins after the announcement of the examination results for the first examination available after a student completes an applicable educational program.
- "Placement Rate Employed in the Field" is calculated by dividing the number of graduates gainfully employed in the field by the number of graduates available for employment.
- "Number of Graduates Taking Exam" is the number of graduates who took the first available exam in the reported calendar year.
- "First Available Exam Date" is the date for the first available exam after a student completed a program.
- "Passage Rate" is calculated by dividing the number of graduates who passed the exam by the number of graduates who took the reported licensing exam.

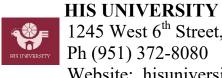


- "Number Who Passed First Available Exam" is the number of graduates who took and passed the first available licensing exam after completing the program.
- "Salary" is as reported by graduate or graduate's employer.
- "No Salary Information Reported" is the number of graduates for whom, after making reasonable attempts, the school was not able to obtain salary information.



STUDENT'S RIGHT TO CANCEL

Students have the right to cancel the enrollment and obtain a refund. If written notice of cancellation is made prior to or on the first day of instruction, or the seventh day after enrollment, whichever is later, the institution shall refund all HIS charges, less the deposit or application fee not to exceed one hundred dollars (\$100). Cancellation shall occur when the student gives dated, written notice of cancellation at the address of HIS University shown on the cover of this enrollment agreement. The written notice of cancellation, if sent by mail, is effective when deposited in the mail, properly addressed with postage prepaid and need not take any particular form. The student should request and keep Proof of Delivery from the post office until their refund is received. Refunds are paid within 30 days from receipt of written notice. If the student has received federal student financial aid funds, the student is entitled to a refund of moneys not paid from federal student financial aid program funds.



SCHOOL PERFORMANCE FACT SHEET **CALENDAR YEARS 2017 & 2018**

Masters in Christian Counseling Program Length – 7 years

On-Time Completion Rates (Graduation Rates)

Calendar Year	Number of Students Who Began the Program	Students Available for Graduation	Number of On-Time Graduates	On-Time Completion Rate
2017	8	10	10	100%
2018	11	10	10	100%

Student's Initials: Date: Student's Initials: _____ Date: _____ Date: _____ Initial only after you have had sufficient time to read and understand the information.

Students Completing Within 150% of the Published Program Length.**

Calendar Year	Number of Students Who Began the Program	Students Available for Graduation	150% Graduates	150% Completion Rate
2017				
2018				

**Included if the program is more than one year in length.

Student's Initials: Date: Initial only after you have had sufficient time to read and understand the information.

Job Placement Rates

Calendar Year	Number of Students Who Began the Program	Number of Graduates	Graduates Available for Employment	Graduates Employed in the Field	Placement Rate % Employed in the Field
2017	8	10	2	2	100%
2018	11	10	5	3	60%

You may obtain from the institution a list of the employment positions determined to be in the field for which a student received education and training. This is available on request from the Business Office.



Gainfully Employed Categories

Part-Time vs. Full-Time Employment

Calendar Year	Graduate Employed in the Field 20-29 Hours Per Week	Graduates Employed in the Field at Least 30 Hours Per Week	Total Graduates Employed in the Field
2017	1	1	2
2018	2	1	3

Single Position vs. Concurrent Aggregated Position

Calendar Year	Graduate Employed in the Field in a Single Position	Graduates Employed in the Field in Concurrent Aggregated Positions	Total Graduates Employed in the Field
2017	2	0	2
2018	3	0	3

Self-Employed/Freelance Positions

Calendar Year	Graduate Employed who are Self-Employed or Working Freelance	Total Graduates Employed in the Field
2017	1	2
2018	2	3

Institutional Employment

Calendar Year	Graduates Employed in the Field who are Employed by the Institution, an Employer Owned by the Institution, or an Employer who Shares Ownership with the Institution.	Total Graduates Employed in the Field
2017	1	2
2018	1	3

Student's Initials: _____ Date: _____ Date: _____ Initial only after you have had sufficient time to read and understand the information.



This program may result in freelance or self-employment.

- The work available to graduates of this program is usually for freelance or self-employment.
- This type of work may not be consistent.
- The period of employment can range from one day to weeks to several months.
- Hours worked in a day or week may be more or less than the traditional 8 hour work day or 40 hour work week.
- You can expect to spend unpaid time expanding your networks, advertising, promoting your services, or honing your skills.
- Once graduates begin to work freelance or are self-employed, they will be asked to provide documentation that they are employed as such so that they may be counted as placed for our job placement records.
- Students initialing this disclosure understand that either a majority or all of this school's graduates are employed in this manner and understand what comprises this work style.

License Examination Passage Rates

Calendar Year	Number of Graduates in Calendar Year	Number of Graduates Taking Exam	Number Who Passed First Available Exam	Number Who Failed First Available Exam	Passage Rate
2017	n/a	n/a	n/a	n/a	n/a
2018	n/a	n/a	n/a	n/a	n/a

This degree does not lead to a license.

Student's Initials: _____ Date: _____ Date: _____ Initial only after you have had sufficient time to read and understand the information.

Salary and Wage Information

Calendar Year	Graduates Available for Employment	Graduates Employed in Field	\$20,001 - \$25,000	\$35,001 - \$40,000	\$40,001 - \$45,000	\$45,001 - \$50,001	No Salary Information Reported
2017	0	0	1	0	0	1	2
2018	5	3	0	0	0	1	2

A list of sources used to substantiate salary disclosures is available from the school. This is available on request from the Business Office.



1245 West 6th Street, Corona, CA 92882 Ph (951) 372-8080 Website: hisuniversity.org

Student's Initials: _____ Date: _____ Initial only after you have had sufficient time to read and understand the information.

Cost of Educational Program

Total charges for the program for students completing on time in 2017: \$16,800. Total charges for the program for students completing on time in 2018: \$21,600. Additional charges may be incurred if the program is not completed on time.

Student's Initials: _____ Date: _____ Date: _____ Initial only after you have had sufficient time to read and understand the information.

<u>Federal Student Loan Debt</u>

HIS University is eligible, but chooses not to participate in federal student aid programs. Therefore, students who attend this institution do not have federal student loans.

Student's Initials: _____ Date: _____ Date: _____ Initial only after you have had sufficient time to read and understand the information.

This fact sheet is filed with the Bureau for Private Postsecondary Education. Regardless of any information you may have relating to completion rates, placement rates, starting salaries, or license exam passage rates, this fact sheet contains the information as calculated pursuant to state law.

Any questions a student may have regarding this fact sheet that have not been satisfactorily answered by the institution may be directed to the Bureau for Private Postsecondary Education at 2535 Capitol Oaks Drive, Suite 400, Sacramento, CA 95833, <u>www.bppe.ca.gov</u>, toll-free telephone number (888) 370-7589 or by fax (916) 263-1897.

Student Name – Print

Student Signature

Date



Dr. Boo Un Oh, COO

Definitions

- "Number of Students Who Began the Program" means the number of students who began a program who were scheduled to complete the program within 100% of the published program length within the reporting calendar year and excludes all students who cancelled during the cancellation period.
- "Students Available for Graduation" is the number of students who began the program minus the number of students who have died, been incarcerated, or been called to active military duty.
- "Number of On-time Graduates" is the number of students who completed the program within 100% of the published program length within the reporting calendar year.
- "On-time Completion Rate" is the number of on-time graduates divided by the number of students available for graduation.
- "150% Graduates" is the number of students who completed the program within 150% of the program length (includes on-time graduates).
- "150% Completion Rate" is the number of students who completed the program in the reported calendar year within 150% of the published program length, including on-time graduates, divided by the number of students available for graduation.
- "Graduates Available for Employment" means the number of graduates minus the number of graduates unavailable for employment.
- "Graduates Unavailable for Employment" means the graduates who, after graduation, die, become incarcerated, are called to active military duty, are international students that leave the United States or do not have a visa allowing employment in the United States, or are continuing their education in an accredited or bureau-approved postsecondary institution.
- "Graduates Employed in the Field" means graduates who beginning within six months after a student completes the applicable educational program are gainfully employed, whose employment has been reported, and for whom the institution has documented verification of employment. For occupations for which the state requires passing an examination, the six months period begins after the announcement of the examination results for the first examination available after a student completes an applicable educational program.
- "Placement Rate Employed in the Field" is calculated by dividing the number of graduates gainfully employed in the field by the number of graduates available for employment.
- "Number of Graduates Taking Exam" is the number of graduates who took the first available exam in the reported calendar year.
- "First Available Exam Date" is the date for the first available exam after a student completed a program.
- "Passage Rate" is calculated by dividing the number of graduates who passed the exam by the number of graduates who took the reported licensing exam.



- "Number Who Passed First Available Exam" is the number of graduates who took and passed the first available licensing exam after completing the program.
- "Salary" is as reported by graduate or graduate's employer.
- "No Salary Information Reported" is the number of graduates for whom, after making reasonable attempts, the school was not able to obtain salary information.



STUDENT'S RIGHT TO CANCEL

Students have the right to cancel the enrollment and obtain a refund. If written notice of cancellation is made prior to or on the first day of instruction, or the seventh day after enrollment, whichever is later, the institution shall refund all HIS charges, less the deposit or application fee not to exceed one hundred dollars (\$100). Cancellation shall occur when the student gives dated, written notice of cancellation at the address of HIS University shown on the cover of this enrollment agreement. The written notice of cancellation, if sent by mail, is effective when deposited in the mail, properly addressed with postage prepaid and need not take any particular form. The student should request and keep Proof of Delivery from the post office until their refund is received. Refunds are paid within 30 days from receipt of written notice. If the student has received federal student financial aid funds, the student is entitled to a refund of moneys not paid from federal student financial aid program funds.



1245 West 6th Street, Corona, CA 92882 Ph (951) 372-8080 Website: hisuniversity.org

SCHOOL PERFORMANCE FACT SHEET CALENDAR YEARS 2017 & 2018

Masters in Christian Education Program Length – 7 years

On-Time Completion Rates (Graduation Rates)

Calendar Year	Number of Students Who Began the Program	Students Available for Graduation	Number of On-Time Graduates	On-Time Completion Rate
2017	2	1	1	100%
2018	0	0	0	0

Student's Initials: _____ Date: _____ Date: _____ Initial only after you have had sufficient time to read and understand the information.

Students Completing Within 150% of the Published Program Length.

Calendar Year	Number of Students Who Began the Program	Students Available for Graduation	150% Graduates	150% Completion Rate
2017				
2018				

**Included if the program is more than one year in length.

Student's Initials: _____ Date: _____ Date: _____ Initial only after you have had sufficient time to read and understand the information.

Job Placement Rates

Calendar Year	Number of Students Who Began the Program	Number of Graduates	Graduates Available for Employment	Graduates Employed in the Field	Placement Rate % Employed in the Field
2017	2	1	1	1	100%
2018	0	0	0	0	0

You may obtain from the institution a list of the employment positions determined to be in the field for which a student received education and training. This is available on request from the Business Office.



Gainfully Employed Categories

Part-Time vs. Full-Time Employment

Calendar Year	Graduate Employed in the Field 20-29 Hours Per Week	Graduates Employed in the Field at Least 30 Hours Per Week	Total Graduates Employed in the Field
2017	0	1	1
2018	0	0	0

Single Position vs. Concurrent Aggregated Position

Calendar Year	Graduate Employed in the Field in a Single Position	Graduates Employed in the Field in Concurrent Aggregated Positions	Total Graduates Employed in the Field
2017	1	0	1
2018	0	0	0

Self-Employed/Freelance Positions

Calendar Year	Graduate Employed who are Self-Employed or Working Freelance	Total Graduates Employed in the Field
2017	0	1
2018	0	0

Institutional Employment

Calendar Year	Graduates Employed in the Field who are Employed by the Institution, an Employer Owned by the Institution, or an Employer who Shares Ownership with the Institution.	Total Graduates Employed in the Field
2017	0	1
2018	0	0

Student's Initials: _____ Date: _____ Date: _____ Initial only after you have had sufficient time to read and understand the information.



1245 West 6th Street, Corona, CA 92882 Ph (951) 372-8080 Website: hisuniversity.org

This program may result in freelance or self-employment.

- The work available to graduates of this program is usually for freelance or self-employment.
- This type of work may not be consistent.
- The period of employment can range from one day to weeks to several months.
- Hours worked in a day or week may be more or less than the traditional 8 hour work day or 40 hour work week.
- You can expect to spend unpaid time expanding your networks, advertising, promoting your services, or honing your skills.
- Once graduates begin to work freelance or are self-employed, they will be asked to provide documentation that they are employed as such so that they may be counted as placed for our job placement records.
- Students initialing this disclosure understand that either a majority or all of this school's graduates are employed in this manner and understand what comprises this work style.

License Examination Passage Rates

(Calendar Year	Number of Graduates in Calendar Year	Number of Graduates Taking Exam	Number Who Passed First Available Exam	Number Who Failed First Available Exam	Passage Rate
	2017	n/a	n/a	n/a	n/a	n/a
	2018	n/a	n/a	n/a	n/a	n/a

This degree does not lead to a license.

Student's Initials: _____ Date: _____ Date: _____ Initial only after you have had sufficient time to read and understand the information.

Salary and Wage Information

Calendar Year	Graduates Available for Employment	Graduates Employed in Field	\$20,001 - \$25,000	\$35,001 - \$40,000	\$40,001 - \$45,000	\$45,001 - \$50,001	No Salary Information Reported
2017	1	1	0	0	0	1	0
2018	0	0	0	0	0	0	0

A list of sources used to substantiate salary disclosures is available from the school. This is available on request from the Business Office.

Student's Initials: _____ Date: _____



1245 West 6th Street, Corona, CA 92882 Ph (951) 372-8080 Website: hisuniversity.org

Initial only after you have had sufficient time to read and understand the information.

Cost of Educational Program

Total charges for the program for students completing on time in 2017: \$16,800. Total charges for the program for students completing on time in 2018: \$21,600. Additional charges may be incurred if the program is not completed on time.

Student's Initials: _____ Date: _____ Date: _____ Initial only after you have had sufficient time to read and understand the information.

Federal Student Loan Debt

HIS University is eligible, but chooses not to participate in federal student aid programs. Therefore, students who attend this institution do not have federal student loans.

Student's Initials: _____ Date: _____ Date: _____ Initial only after you have had sufficient time to read and understand the information.

This fact sheet is filed with the Bureau for Private Postsecondary Education. Regardless of any information you may have relating to completion rates, placement rates, starting salaries, or license exam passage rates, this fact sheet contains the information as calculated pursuant to state law.

Any questions a student may have regarding this fact sheet that have not been satisfactorily answered by the institution may be directed to the Bureau for Private Postsecondary Education at 2535 Capitol Oaks Drive, Suite 400, Sacramento, CA 95833, <u>www.bppe.ca.gov</u>, toll-free telephone number (888) 370-7589 or by fax (916) 263-1897.

Student Name - Print

Student Signature

Date

Dr. Boo Un Oh, COO

Date

HIS UNIVERSITY 1245 West 6th Street, Corona, CA 92882 Ph (951) 372-8080 Website: hisuniversity.org

Definitions

- "Number of Students Who Began the Program" means the number of students who began a program who were scheduled to complete the program within 100% of the published program length within the reporting calendar year and excludes all students who cancelled during the cancellation period.
- "Students Available for Graduation" is the number of students who began the program minus the number of students who have died, been incarcerated, or been called to active military duty.
- "Number of On-time Graduates" is the number of students who completed the program within 100% of the published program length within the reporting calendar year.
- "On-time Completion Rate" is the number of on-time graduates divided by the number of students available for graduation.
- "150% Graduates" is the number of students who completed the program within 150% of the program length (includes on-time graduates).
- "150% Completion Rate" is the number of students who completed the program in the reported calendar year within 150% of the published program length, including on-time graduates, divided by the number of students available for graduation.
- "Graduates Available for Employment" means the number of graduates minus the number of graduates unavailable for employment.
- "Graduates Unavailable for Employment" means the graduates who, after graduation, die, become incarcerated, are called to active military duty, are international students that leave the United States or do not have a visa allowing employment in the United States, or are continuing their education in an accredited or bureau-approved postsecondary institution.
- "Graduates Employed in the Field" means graduates who beginning within six months after a student completes the applicable educational program are gainfully employed, whose employment has been reported, and for whom the institution has documented verification of employment. For occupations for which the state requires passing an examination, the six months period begins after the announcement of the examination results for the first examination available after a student completes an applicable educational program.
- "Placement Rate Employed in the Field" is calculated by dividing the number of graduates gainfully employed in the field by the number of graduates available for employment.
- "Number of Graduates Taking Exam" is the number of graduates who took the first available exam in the reported calendar year.
- "First Available Exam Date" is the date for the first available exam after a student completed a program.
- "Passage Rate" is calculated by dividing the number of graduates who passed the exam by the number of graduates who took the reported licensing exam.



- "Number Who Passed First Available Exam" is the number of graduates who took and passed the first available licensing exam after completing the program.
- "Salary" is as reported by graduate or graduate's employer. •
- "No Salary Information Reported" is the number of graduates for whom, after making reasonable attempts, the school was not able to obtain salary information.



STUDENT'S RIGHT TO CANCEL

Students have the right to cancel the enrollment and obtain a refund. If written notice of cancellation is made prior to or on the first day of instruction, or the seventh day after enrollment, whichever is later, the institution shall refund all HIS charges, less the deposit or application fee not to exceed one hundred dollars (\$100). Cancellation shall occur when the student gives dated, written notice of cancellation at the address of HIS University shown on the cover of this enrollment agreement. The written notice of cancellation, if sent by mail, is effective when deposited in the mail, properly addressed with postage prepaid and need not take any particular form. The student should request and keep Proof of Delivery from the post office until their refund is received. Refunds are paid within 30 days from receipt of written notice. If the student has received federal student financial aid funds, the student is entitled to a refund of moneys not paid from federal student financial aid program funds.



SCHOOL PERFORMANCE FACT SHEET CALENDAR YEARS 2017 & 2018

Bachelor of Arts in Christian Counseling Program Length – 4 Years

On-Time Completion Rates (Graduation Rates)

Calendar Year	Number of Students Who Began the Program	Students Available for Graduation	Number of On-Time Graduates	On-Time Completion Rate
2017	4	1	1	100%
2018	3	2	2	100%

Student's Initials: _____ Date: _____ Date: _____ Initial only after you have had sufficient time to read and understand the information.

Students Completing Within 150% of the Published Program Length.

Calendar Year	Number of Students Who Began the Program	Students Available for Graduation	150% Graduates	150% Completion Rate

Included if the program is more than one year in length.

Student's Initials: _____ Date: _____ Date: _____ Initial only after you have had sufficient time to read and understand the information.

Job Placement Rates

Calendar Year	Number of Students Who Began the Program	Number of Graduates	Graduates Available for Employment	Graduates Employed in the Field	Placement Rate % Employed in the Field
2017	4	1	1	1	100%
2018	3	2	0	0	0%

You may obtain from the institution a list of the employment positions determined to be in the field for which a student received education and training. This is available on request from the Business Office.



Gainfully Employed Categories

Part-Time vs. Full-Time Employment

Calendar Year	Graduate Employed in the Field 20-29 Hours Per Week	Graduates Employed in the Field at Least 30 Hours Per Week	Total Graduates Employed in the Field
2017	1	0	1
2018	0	0	0

Single Position vs. Concurrent Aggregated Position

Calendar Year	Graduate Employed in the Field in a Single Position	Graduates Employed in the Field in Concurrent Aggregated Positions	Total Graduates Employed in the Field
2017	1	0	1
2018	0	0	0

Self-Employed/Freelance Positions

Calendar Year	Graduate Employed who are Self-Employed or Working Freelance	Total Graduates Employed in the Field
2017	1	1
2018	0	0

Institutional Employment

Calendar Year	Graduates Employed in the Field who are Employed by the Institution, an Employer Owned by the Institution, or an Employer who Shares Ownership with the Institution.	Total Graduates Employed in the Field
2017	0	1
2018	0	0

Student's Initials: _____ Date: _____ Date: _____ Initial only after you have had sufficient time to read and understand the information.



This program may result in freelance or self-employment.

- The work available to graduates of this program is usually for freelance or self-employment.
- This type of work may not be consistent.
- The period of employment can range from one day to weeks to several months.
- Hours worked in a day or week may be more or less than the traditional 8 hour work day or 40 hour work week.
- You can expect to spend unpaid time expanding your networks, advertising, promoting your services, or honing your skills.
- Once graduates begin to work freelance or are self-employed, they will be asked to provide documentation that they are employed as such so that they may be counted as placed for our job placement records.
- Students initialing this disclosure understand that either a majority or all of this school's graduates are employed in this manner and understand what comprises this work style.

Student's Initials: _____ Date: _____ Only initial after you have had sufficient time to read and understand the information.

License Examination Passage Rates

*This program does not lead to a license.

Calendar Year	Number of Graduates in Calendar Year	Number of Graduates Taking Exam	Number Who Passed First Available Exam	Number Who Failed First Available Exam	Passage Rate
2017	n/a	n/a	n/a	n/a	n/a
2018	n/a	n/a	n/a	n/a	n/a

Student's Initials: _____ Date: _____ Date: _____ Initial only after you have had sufficient time to read and understand the information.

Salary and Wage Information

Calendar Year	Graduates Available for Employment	Graduates Employed in Field	\$20,001 - \$25,000	\$35,001 - \$40,000	\$40,001 - \$45,000	\$45,001 - \$50,001	No Salary Information Reported
2017	1	1	0	0	0	0	1
2018	1	0	0	0	0	0	0

A list of sources used to substantiate salary disclosures is available from the school. This is available on request from the Business Office.

Student's Initials: _____ Date: _____



Initial only after you have had sufficient time to read and understand the information. <u>Cost of Educational Program</u>

Total charges for the program for students completing on time in 2017: \$18,000. Total charges for the program for students completing on time in 2018: \$24,000. Additional charges may be incurred if the program is not completed on time.

Student's Initials: _____ Date: _____ Initial only after you have had sufficient time to read and understand the information.

<u>Federal Student Loan Debt</u>

HIS University is eligible, but chooses not to participate in federal student aid programs. Therefore, students who attend this institution do not have federal student loans.

Student's Initials: _____ Date: _____ Initial only after you have had sufficient time to read and understand the information.

This fact sheet is filed with the Bureau for Private Postsecondary Education. Regardless of any information you may have relating to completion rates, placement rates, starting salaries, or license exam passage rates, this fact sheet contains the information as calculated pursuant to state law.

Any questions a student may have regarding this fact sheet that have not been satisfactorily answered by the institution may be directed to the Bureau for Private Postsecondary Education at 2535 Capitol Oaks Drive, Suite 400, Sacramento, CA 95833, <u>www.bppe.ca.gov</u>, toll-free telephone number (888) 370-7589 or by fax (916) 263-1897.

Student Name - Print

Student Signature

Date

Dr. Boo Un Oh, COO

Date



Definitions

- "Number of Students Who Began the Program" means the number of students who began a program who were scheduled to complete the program within 100% of the published program length within the reporting calendar year and excludes all students who cancelled during the cancellation period.
- "Students Available for Graduation" is the number of students who began the program minus the number of students who have died, been incarcerated, or been called to active military duty.
- "Number of On-time Graduates" is the number of students who completed the program within 100% of the published program length within the reporting calendar year.
- "On-time Completion Rate" is the number of on-time graduates divided by the number of students available for graduation.
- "150% Graduates" is the number of students who completed the program within 150% of the program length (includes on-time graduates).
- "150% Completion Rate" is the number of students who completed the program in the reported calendar year within 150% of the published program length, including on-time graduates, divided by the number of students available for graduation.
- "Graduates Available for Employment" means the number of graduates minus the number of graduates unavailable for employment.
- "Graduates Unavailable for Employment" means the graduates who, after graduation, die, become incarcerated, are called to active military duty, are international students that leave the United States or do not have a visa allowing employment in the United States, or are continuing their education in an accredited or bureau-approved postsecondary institution.
- "Graduates Employed in the Field" means graduates who beginning within six months after a student completes the applicable educational program are gainfully employed, whose employment has been reported, and for whom the institution has documented verification of employment. For occupations for which the state requires passing an examination, the six months period begins after the announcement of the examination results for the first examination available after a student completes an applicable educational program.
- "Placement Rate Employed in the Field" is calculated by dividing the number of graduates gainfully employed in the field by the number of graduates available for employment.
- "Number of Graduates Taking Exam" is the number of graduates who took the first available exam in the reported calendar year.
- "First Available Exam Date" is the date for the first available exam after a student completed a program.
- "Passage Rate" is calculated by dividing the number of graduates who passed the exam by the number of graduates who took the reported licensing exam.



- "Number Who Passed First Available Exam" is the number of graduates who took and passed the first available licensing exam after completing the program.
- "Salary" is as reported by graduate or graduate's employer.
- "No Salary Information Reported" is the number of graduates for whom, after making reasonable attempts, the school was not able to obtain salary information.



STUDENT'S RIGHT TO CANCEL

Students have the right to cancel the enrollment and obtain a refund. If written notice of cancellation is made prior to or on the first day of instruction, or the seventh day after enrollment, whichever is later, the institution shall refund all HIS charges, less the deposit or application fee not to exceed one hundred dollars (\$100). Cancellation shall occur when the student gives dated, written notice of cancellation at the address of HIS University shown on the cover of this enrollment agreement. The written notice of cancellation, if sent by mail, is effective when deposited in the mail, properly addressed with postage prepaid and need not take any particular form. The student should request and keep Proof of Delivery from the post office until their refund is received. Refunds are paid within 30 days from receipt of written notice. If the student has received federal student financial aid funds, the student is entitled to a refund of moneys not paid from federal student financial aid program funds.



SCHOOL PERFORMANCE FACT SHEET CALENDAR YEARS 2017 & 2018

Associates of Arts in Counseling Program Length – 2 Years

On-Time Completion Rates (Graduation Rates)

Calendar Year	Number of Students Who Began the Program	Students Available for Graduation	Number of On-Time Graduates	On-Time Completion Rate
2017	3	1	1	100%
2018	4	1	1	100%

Student's Initials: _____ Date: _____ Date: _____ Initial only after you have had sufficient time to read and understand the information.

Students Completing Within 150% of the Published Program Length.

Calendar Year	Number of Students Who Began the Program	Students Available for Graduation	Number of On-Time Graduates	On-Time Completion Rate
-				
-				

*Included if the program is more than one year in length.

Student's Initials: _____ Date: _____ Date: _____ Initial only after you have had sufficient time to read and understand the information.

Job Placement Rates

Calendar Year	Number of Students Who Began the Program	Number of Graduates	Graduates Available for Employment	Graduates Employed in the Field	Placement Rate % Employed in the Field
2017	1	0	0	0	0
2018	4	1	0	0	0

You may obtain from the institution a list of the employment positions determined to be in the field for which a student received education and training. This is available on request from the Business Office.



Gainfully Employed Categories

Part-Time vs. Full-Time Employment

Calendar Year	Graduate Employed in the Field 20-29 Hours Per Week	Graduates Employed in the Field at Least 30 Hours Per Week	Total Graduates Employed in the Field
2017	0	0	0
2018	0	0	0

Single Position vs. Concurrent Aggregated Position

Calendar Year	Graduate Employed in the Field in a Single Position	Graduates Employed in the Field in Concurrent Aggregated Positions	Total Graduates Employed in the Field
2017	0	0	0
2018	0	0	0

Self-Employed/Freelance Positions

Calendar Year	Graduate Employed who are Self- Employed or Working Freelance	Total Graduates Employed in the Field
2017	0	0
2018	0	0

Institutional Employment

Calendar Year	Graduates Employed in the Field who are Employed by the Institution, an Employer Owned by the Institution, or an Employer who Shares Ownership with the Institution.	Total Graduates Employed in the Field
2017	0	0
2018	0	0

Student's Initials: _____ Date: _____ Initial only after you have had sufficient time to read and understand the information.



This program may result in freelance or self-employment.

- The work available to graduates of this program is usually for freelance or self-employment.
- This type of work may not be consistent.
- The period of employment can range from one day to weeks to several months.
- Hours worked in a day or week may be more or less than the traditional 8 hour work day or 40 hour work week.
- You can expect to spend unpaid time expanding your networks, advertising, promoting your services, or honing your skills.
- Once graduates begin to work freelance or are self-employed, they will be asked to provide documentation that they are employed as such so that they may be counted as placed for our job placement records.
- Students initialing this disclosure understand that either a majority or all of this school's graduates are employed in this manner and understand what comprises this work style.

Student's Initials: _____ Date: _____ Only initial after you have had sufficient time to read and understand the information.

License Examination Passage Rates*

This Program does not lead to a license.

Calendar Year	Number of Graduates in Calendar Year	Number of Graduates Taking Exam	Number Who Passed First Available Exam	Number Who Failed First Available Exam	Passage Rate
2017	n/a	n/a	n/a	n/a	n/a
2018	n/a	n/a	n/a	n/a	n/a

Student's Initials: _____ Date: _____ Date: _____ Initial only after you have had sufficient time to read and understand the information.

Salary and Wage Information

Calendar Year	Graduates Available for Employment	Graduates Employed in Field	\$20,001 - \$25,000	\$35,001 - \$40,000	\$40,001 - \$45,000	\$45,001 - \$50,001	No Salary Information Reported
2017	0	0	0	0	0	0	0
2018	0	0	0	0	0	0	0

A list of sources used to substantiate salary disclosures is available from the school. This is available on request from the Business Office.

Student's Initials: _____ Date: _____ Initial only after you have had sufficient time to read and understand the information.



Cost of Educational Program

Total charges for the program for students completing on time in 2017: \$18,000. Total charges for the program for students completing on time in 2018: \$24,000. Additional charges may be incurred if the program is not completed on time.

Student's Initials: _____ Date: _____ Date: _____ Initial only after you have had sufficient time to read and understand the information.

Federal Student Loan Debt

HIS University is eligible, but chooses not to participate in federal student aid programs. Therefore, students who attend this institution do not have federal student loans.

Student's Initials: _____ Date: _____ Date: _____ Initial only after you have had sufficient time to read and understand the information.

This fact sheet is filed with the Bureau for Private Postsecondary Education. Regardless of any information you may have relating to completion rates, placement rates, starting salaries, or license exam passage rates, this fact sheet contains the information as calculated pursuant to state law.

Any questions a student may have regarding this fact sheet that have not been satisfactorily answered by the institution may be directed to the Bureau for Private Postsecondary Education at 2535 Capitol Oaks Drive, Suite 400, Sacramento, CA 95833, <u>www.bppe.ca.gov</u>, toll-free telephone number (888) 370-7589 or by fax (916) 263-1897.

Student Name - Print

Student Signature

Date

Dr. Boo Un Oh, COO

Date



Definitions

- "Number of Students Who Began the Program" means the number of students who began a program who were scheduled to complete the program within 100% of the published program length within the reporting calendar year and excludes all students who cancelled during the cancellation period.
- "Students Available for Graduation" is the number of students who began the program minus the number of students who have died, been incarcerated, or been called to active military duty.
- "Number of On-time Graduates" is the number of students who completed the program within 100% of the published program length within the reporting calendar year.
- "On-time Completion Rate" is the number of on-time graduates divided by the number of students available for graduation.
- "150% Graduates" is the number of students who completed the program within 150% of the program length (includes on-time graduates).
- "150% Completion Rate" is the number of students who completed the program in the reported calendar year within 150% of the published program length, including on-time graduates, divided by the number of students available for graduation.
- "Graduates Available for Employment" means the number of graduates minus the number of graduates unavailable for employment.
- "Graduates Unavailable for Employment" means the graduates who, after graduation, die, become incarcerated, are called to active military duty, are international students that leave the United States or do not have a visa allowing employment in the United States, or are continuing their education in an accredited or bureau-approved postsecondary institution.
- "Graduates Employed in the Field" means graduates who beginning within six months after a student completes the applicable educational program are gainfully employed, whose employment has been reported, and for whom the institution has documented verification of employment. For occupations for which the state requires passing an examination, the six months period begins after the announcement of the examination results for the first examination available after a student completes an applicable educational program.
- "Placement Rate Employed in the Field" is calculated by dividing the number of graduates gainfully employed in the field by the number of graduates available for employment.
- "Number of Graduates Taking Exam" is the number of graduates who took the first available exam in the reported calendar year.
- "First Available Exam Date" is the date for the first available exam after a student completed a program.
- "Passage Rate" is calculated by dividing the number of graduates who passed the exam by the number of graduates who took the reported licensing exam.

HIS UNIVERSITY

HIS UNIVERSITY 1245 West 6th Street, Corona, CA 92882 Ph (951) 372-8080 Website: hisuniversity.org

- "Number Who Passed First Available Exam" is the number of graduates who took and passed the first available licensing exam after completing the program.
- "Salary" is as reported by graduate or graduate's employer.
- "No Salary Information Reported" is the number of graduates for whom, after making reasonable attempts, the school was not able to obtain salary information.



STUDENT'S RIGHT TO CANCEL

Students have the right to cancel the enrollment and obtain a refund. If written notice of cancellation is made prior to or on the first day of instruction, or the seventh day after enrollment, whichever is later, the institution shall refund all HIS charges, less the deposit or application fee not to exceed one hundred dollars (\$100). Cancellation shall occur when the student gives dated, written notice of cancellation at the address of HIS University shown on the cover of this enrollment agreement. The written notice of cancellation, if sent by mail, is effective when deposited in the mail, properly addressed with postage prepaid and need not take any particular form. The student should request and keep Proof of Delivery from the post office until their refund is received. Refunds are paid within 30 days from receipt of written notice. If the student has received federal student financial aid funds, the student is entitled to a refund of moneys not paid from federal student financial aid program funds.



SCHOOL PERFORMANCE FACT SHEET CALENDAR YEARS 2017 & 2018

Diploma in Peer Christian Counseling Program Length – 1 Year

On-Time Completion Rates (Graduation Rates)

Calendar Year	Number of Students Who Began the Program	Students Available for Graduation	Number of On-Time Graduates	On-Time Completion Rate
2017	0	0	0	0
2018	0	0	0	0

Student's Initials: _____ Date: _____ Date: _____ Initial only after you have had sufficient time to read and understand the information.

Students Completing Within 150% of the Published Program Length.

Calendar Year	Number of Students Who Began the Program	Students Available for Graduation	150% Graduates	150% Completion Rate
2017	-	-	-	-
2018	-	-	-	-

**Included if the program is more than one year in length.

Student's Initials: _____ Date: _____ Date: _____ Initial only after you have had sufficient time to read and understand the information.

Job Placement Rates

Calendar Year	Number of Students Who Began the Program	Number of Graduates	Graduates Available for Employment	Graduates Employed in the Field	Placement Rate % Employed in the Field
2017	0	0	0	0	0
2018	0	0	0	0	0

You may obtain from the institution a list of the employment positions determined to be in the field for which a student received education and training. This is available on request from the Business Office.



Gainfully Employed Categories

Part-Time vs. Full-Time Employment

Calendar Year	Graduate Employed in the Field 20-29 Hours Per Week	Graduates Employed in the Field at Least 30 Hours Per Week	Total Graduates Employed in the Field
2017	0	0	0
2018	0	0	0

Single Position vs. Concurrent Aggregated Position

Calendar Year	Graduate Employed in the Field in a Single Position	Graduates Employed in the Field in Concurrent Aggregated Positions	Total Graduates Employed in the Field
2017	0	0	0
2018	0	0	0

Self-Employed/Freelance Positions

Calendar Year	Graduate Employed who are Self-Employed or Working Freelance	Total Graduates Employed in the Field
2017	0	0
2018	0	0

Institutional Employment

Calendar Year	Graduates Employed in the Field who are Employed by the Institution, an Employer Owned by the Institution, or an Employer who Shares Ownership with the Institution.	Total Graduates Employed in the Field
2017	0	0
2018	0	0

Student's Initials: _____ Date: _____ Date: _____ Initial only after you have had sufficient time to read and understand the information.



This program may result in freelance or self-employment.

- The work available to graduates of this program is usually for freelance or self-employment.
- This type of work may not be consistent.
- The period of employment can range from one day to weeks to several months.
- Hours worked in a day or week may be more or less than the traditional 8 hour work day or 40 hour work week.
- You can expect to spend unpaid time expanding your networks, advertising, promoting your services, or honing your skills.
- Once graduates begin to work freelance or are self-employed, they will be asked to provide documentation that they are employed as such so that they may be counted as placed for our job placement records.
- Students initialing this disclosure understand that either a majority or all of this school's graduates are employed in this manner and understand what comprises this work style.

License Examination Passage Rates

This degree does not lead to a license.

Calendar Year	Number of Graduates in Calendar Year	Number of Graduates Taking Exam	Number Who Passed First Available Exam	Number Who Failed First Available Exam	Passage Rate
2017	n/a	n/a	n/a	n/a	n/a
2018	n/a	n/a	n/a	n/a	n/a


Student's Initials: _____ Date: _____ Date: _____ Initial only after you have had sufficient time to read and understand the information.

Salary and Wage Information

Calendar	Graduates	Graduates	\$20,001	\$35,001	\$40,001	\$45,001	No Salary
Year	Available for	Employed	-	-	-	-	Information
	Employment	in Field	\$25,000	\$40,000	\$45,000	\$50,001	Reported
2017	0	0	0	0	0	0	0
2018	0	0	0	0	0	0	0

A list of sources used to substantiate salary disclosures is available from the school. This is available on request from the Business Office.

Student's Initials: _____ Date: _____ Date: _____ Initial only after you have had sufficient time to read and understand the information.



Total charges for the program for students completing on time in 2017: \$7,200. Total charges for the program for students completing on time in 2018: \$9,600. Additional charges may be incurred if the program is not completed on time.

Student's Initials: _____ Date: _____ Date: _____ Initial only after you have had sufficient time to read and understand the information.

Federal Student Loan Debt

HIS University is eligible, but chooses not to participate in federal student aid programs. Therefore, students who attend this institution do not have federal student loans.

Student's Initials: _____ Date: _____ Date: _____ Initial only after you have had sufficient time to read and understand the information.

This fact sheet is filed with the Bureau for Private Postsecondary Education. Regardless of any information you may have relating to completion rates, placement rates, starting salaries, or license exam passage rates, this fact sheet contains the information as calculated pursuant to state law.

Any questions a student may have regarding this fact sheet that have not been satisfactorily answered by the institution may be directed to the Bureau for Private Postsecondary Education at 2535 Capitol Oaks Drive, Suite 400, Sacramento, CA 95833, <u>www.bppe.ca.gov</u>, toll-free telephone number (888) 370-7589 or by fax (916) 263-1897.

Student Name – Print

Student Signature

Date

Dr. Boo Un Oh, COO

Date



Definitions

- "Number of Students Who Began the Program" means the number of students who began a program who were scheduled to complete the program within 100% of the published program length within the reporting calendar year and excludes all students who cancelled during the cancellation period.
- "Students Available for Graduation" is the number of students who began the program minus the number of students who have died, been incarcerated, or been called to active military duty.
- "Number of On-time Graduates" is the number of students who completed the program within 100% of the published program length within the reporting calendar year.
- "On-time Completion Rate" is the number of on-time graduates divided by the number of students available for graduation.
- "150% Graduates" is the number of students who completed the program within 150% of the program length (includes on-time graduates).
- "150% Completion Rate" is the number of students who completed the program in the reported calendar year within 150% of the published program length, including on-time graduates, divided by the number of students available for graduation.
- "Graduates Available for Employment" means the number of graduates minus the number of graduates unavailable for employment.
- "Graduates Unavailable for Employment" means the graduates who, after graduation, die, become incarcerated, are called to active military duty, are international students that leave the United States or do not have a visa allowing employment in the United States, or are continuing their education in an accredited or bureau-approved postsecondary institution.
- "Graduates Employed in the Field" means graduates who beginning within six months after a student completes the applicable educational program are gainfully employed, whose employment has been reported, and for whom the institution has documented verification of employment. For occupations for which the state requires passing an examination, the six months period begins after the announcement of the examination results for the first examination available after a student completes an applicable educational program.
- "Placement Rate Employed in the Field" is calculated by dividing the number of graduates gainfully employed in the field by the number of graduates available for employment.
- "Number of Graduates Taking Exam" is the number of graduates who took the first available exam in the reported calendar year.
- "First Available Exam Date" is the date for the first available exam after a student completed a program.
- "Passage Rate" is calculated by dividing the number of graduates who passed the exam by the number of graduates who took the reported licensing exam.



- "Number Who Passed First Available Exam" is the number of graduates who took and passed the first available licensing exam after completing the program.
- "Salary" is as reported by graduate or graduate's employer.
- "No Salary Information Reported" is the number of graduates for whom, after making reasonable attempts, the school was not able to obtain salary information.



STUDENT'S RIGHT TO CANCEL

Students have the right to cancel the enrollment and obtain a refund. If written notice of cancellation is made prior to or on the first day of instruction, or the seventh day after enrollment, whichever is later, the institution shall refund all HIS charges, less the deposit or application fee not to exceed one hundred dollars (\$100). Cancellation shall occur when the student gives dated, written notice of cancellation at the address of HIS University shown on the cover of this enrollment agreement. The written notice of cancellation, if sent by mail, is effective when deposited in the mail, properly addressed with postage prepaid and need not take any particular form. The student should request and keep Proof of Delivery from the post office until their refund is received. Refunds are paid within 30 days from receipt of written notice. If the student has received federal student financial aid funds, the student is entitled to a refund of moneys not paid from federal student financial aid program funds.