

SCHOOL PERFORMANCE FACT SHEET 2016 & 2017 CALENDAR YEARS

DENTAL ASSISTANT 900 hours, 40 weeks

On-Time Completion Rates (Graduation Rates)

Includes data for the two calendar years prior to reporting

Calendar	Number of Students	Students	Number of	On-time
Year	Who Began the	Available for	On-Time	Completion
Iear	Program	Graduation	Graduates	Rate
2016	*	*	*	*
2017	*	*	*	*

Student's Initials: _____ Date: _____ Initial only after you have had sufficient time to read and understand the information.

Students Completing Within 150% of the Published Program Length

Calendar Year	Number of Students Who Began the Program	Students Available for Graduation	150% Graduates	150% Completion Rate
2016	*	*	*	*
2017	*	*	*	*

Student's Initials: _____ Date: _____ Initial only after you have had sufficient time to read and understand the information.



SCHOOL PERFORMANCE FACT SHEET 2016 & 2017 CALENDAR YEARS DENTAL ASSISTANT 900 hours, 40 weeks

Job Placement Rates

Includes data for the two calendar years prior to reporting

Because of the change in the Bureau's reporting regulations, which became effective on July 14, 2016, this institution was not required to collect the data for its 2016 and prior graduates.

Calendar Year			Available for	Graduates Employed in the Field	Placement Rate % Employed in the Field
2016	*	*	*	*	*
2017	*	*	*	*	*

You may obtain from the institution a list of the employment positions determined to be in the field for which a student received education and training. You can obtain this information from Career Services Department.

Gainfully Employed Categories

Includes data for the two calendar years prior to reporting

Because of the change in the Bureau's reporting regulations, which became effective on July 14, 2016, this institution was not required to collect the data for its 2016 and prior graduates.

Part-Time vs. Full-Time Employment

Calendar Year	Graduate Employed in the Field 20-29 Hours Per Week	Graduates Employed in the Field at Least 30 Hours Per Week	Total Graduates Employed in the Field
2016	*	*	*
2017	*	*	*

Published: December 1, 2018



SCHOOL PERFORMANCE FACT SHEET 2016 & 2017 CALENDAR YEARS

DENTAL ASSISTANT

900 hours, 40 weeks

Single Position vs. Concurrent Aggregated Position

Calendar Year		Graduates Employed in the Field in Concurrent Aggregated Positions	
2016	*	*	*
2017	*	*	*

Self-Employed / Freelance Positions

Calendar Year	Graduates Employed who are Self- Employed or Working Freelance	Total Graduates Employed in the Field	
2016	*	*	
2017	*	*	

Institutional Employment

Calendar Year	Graduates Employed in the Field who are Employed by the Institution, an Employer Owned by the Institution, or an Employer who Shares Ownership	Total Graduates Employed in the Field
	with the Institution.	
2016	*	*
2017	*	*

Student's Initials: _____ Date: _____ Initial only after you have had sufficient time to read and understand the information.



SCHOOL PERFORMANCE FACT SHEET 2016 & 2017 CALENDAR YEARS

DENTAL ASSISTANT

900 hours, 40 weeks

<u>License Examination Passage Rates – Not Applicable</u> (*includes data for the two calendar years prior to reporting*)

It is not currently mandatory in state of California that graduates take any licensing or credentialing examination upon successful program completion.

Calendar Year	Number of Graduates in Calendar Year	Number of Graduates Taking Exam	Number Who Passed First Available Exam	Number Who Failed First Available Exam	Passage Rate
2016	*	*	*	*	*
2017	*	*	*	*	*

Student's Initials: _____ Date: _____

Initial only after you have had sufficient time to read and understand the information.

Salary and Wage Information

(includes data for the two calendar years prior to reporting)

Because of the change in the Bureau's reporting regulations, which became effective on July 14, 2016, this institution was not required to collect the data for its 2016 and prior graduates.

Annual salary and wages reported for graduates employed in the field.

Calendar	Graduates	Graduates	\$15,001	\$20,001	\$25,001	\$30,001	\$35,001	No Salary
Year	Available for	Employed	-	-	-	-	-	Information
rear	Employment	in Field	\$20,000	\$25,000	\$30,000	\$35,000	\$40,000	Reported
2016	*	*	*	*	*	*	*	*
2017	*	*	*	*	*	*	*	*

A list of sources used to substantiate salary disclosures is available from the school. You can obtain this information from the Career Services Department.

Student's Initials: _____ Date: ___

Initial only after you have had sufficient time to read and understand the information.

Published: December 1, 2018



SCHOOL PERFORMANCE FACT SHEET 2016 & 2017 CALENDAR YEARS

DENTAL ASSISTANT

900 hours, 40 weeks

Cost of Educational Program

Total charges for the program for students completing on-time in 2017: \$15,497.00. Additional charges may be incurred if the program is not completed on-time.

Student's Initials: _____ Date: _____ Initial only after you have had sufficient time to read and understand the information.

Federal Student Loan Debt								
Most recent three	The percentage of	The average amount	The percentage of					
year cohort default	enrolled students	of federal student	graduates in 2017					
rate, as reported by	in 2017 receiving	loan debt of 2017	with federal					
the United State	federal student	graduates who took	student loans as					
Department of	loans, in the	out federal student	calculated by the					
Education. ¹	program.	loans at this	institution.					
		institution, in the						
		program.						
4.5	*	*	*					

4.5 * * * ¹The percentage of students who defaulted on their federal student loans is called the Cohort Default Rate (CDR). It shows the percentage of this school's students who were more than 270 days (9 months) behind on their federal student loans within three years of when the first payment was due. This is the most recent CDR reported by the U.S. Department of Education.

> Student's Initials: _____ Date: _____ Initial only after you have had sufficient time to read and understand the information.



SCHOOL PERFORMANCE FACT SHEET 2016 & 2017 CALENDAR YEARS DENTAL ASSISTANT 900 hours, 40 weeks

This fact sheet is filed with the Bureau for Private Postsecondary Education. Regardless of any information you may have relating to completion rates, placement rates, starting salaries, or license exam passage rates, this fact sheet contains the information as calculated pursuant to state law.

Any questions a student may have regarding this fact sheet that have not been satisfactorily answered by the institution may be directed to the Bureau for Private Postsecondary Education at 2535 Capitol Oaks Drive, Suite 400, Sacramento, CA 95833, www.bppe.ca.gov, toll-free telephone number (888) 370-7589 or by fax (916) 263-1897.

Student Name - Print

Student Signature

School Official

* = This program is new. Therefore, the number of students who graduate, the number of students who are placed, or the starting salary you can earn after finishing the educational program are unknown at this time. Information regarding general salary and placement statistics may be available from government sources or from the institution, but is not equivalent to actual performance data. This program was approved by the Bureau on 03/17/2017. As of 12/01/2020, two full years of data for this program will be available.

Published: December 1, 2018

www.cbd.edu

Page 6 of 9

Date

Date



SCHOOL PERFORMANCE FACT SHEET 2016 & 2017 CALENDAR YEARS DENTAL ASSISTANT 900 hours, 40 weeks

Definitions

- "Number of Students Who Began the Program" means the number of students who began a program who were scheduled to complete the program within 100% of the published program length within the reporting calendar year and excludes all students who cancelled during the cancellation period.
- "Students Available for Graduation" is the number of students who began the program minus the number of students who have died, been incarcerated, or been called to active military duty.
- "Number of On-time Graduates" is the number of students who completed the program within 100% of the published program length within the reporting calendar year.
- "On-time Completion Rate" is the number of on-time graduates divided by the number of students available for graduation.
- "150% Graduates" is the number of students who completed the program within 150% of the program length (includes on-time graduates).
- "150% Completion Rate" is the number of students who completed the program in the reported calendar year within 150% of the published program length, including on-time graduates, divided by the number of students available for graduation.
- "Graduates Available for Employment" means the number of graduates minus the number of graduates unavailable for employment.
- "Graduates Unavailable for Employment" means the graduates who, after graduation, die, become incarcerated, are called to active military duty, are international students that leave the United States or do not have a visa allowing employment in the United States, or are continuing their education in an accredited or bureau-approved postsecondary institution.
- "Graduates Employed in the Field" means graduates who beginning within six months after a student completes the applicable educational program are gainfully employed, whose employment has been reported, and for whom the institution has documented verification of employment. For occupations for which the state requires passing an examination, the six months period begins after the announcement of the examination results for the first examination available after a student completes an applicable educational program.
- "Placement Rate Employed in the Field" is calculated by dividing the number of graduates gainfully employed in the field by the number of graduates available for employment.
- "Number of Graduates Taking Exam" is the number of graduates who took the first available exam in the reported calendar year.

Published: December 1, 2018

www.cbd.edu

Page 7 of 9



SCHOOL PERFORMANCE FACT SHEET 2016 & 2017 CALENDAR YEARS DENTAL ASSISTANT 900 hours, 40 weeks

- "First Available Exam Date" is the date for the first available exam after a student completed a program.
- "Passage Rate" is calculated by dividing the number of graduates who passed the exam by the number of graduates who took the reported licensing exam.
- "Number Who Passed First Available Exam" is the number of graduates who took and passed the first available licensing exam after completing the program.
- "Salary" is as reported by graduate or graduate's employer.
- "No Salary Information Reported" is the number of graduates for whom, after making reasonable attempts, the school was not able to obtain salary information.



SCHOOL PERFORMANCE FACT SHEET 2016 & 2017 CALENDAR YEARS DENTAL ASSISTANT

900 hours, 40 weeks

STUDENT'S RIGHT TO CANCEL

You have the right to cancel your program of instruction, without any penalty or obligations, through attendance at the first session or the seventh (7) calendar day after enrollment, whichever is later. After the end of the cancellation period, you also have the right to stop school at any time; and you have the right to receive a pro rata refund if you have completed 60 percent or less of the hours scheduled in the current payment period in your program through the last day of attendance.

Cancellation of this agreement can occur up to: _

Date

- 1) Cancellation may occur when the student provides a written notice of cancellation at the following address: CBD College, 3699 Wilshire Blvd., Fourth Floor, Los Angeles, CA 90010. This can be done by mail or by hand delivery.
- 2) The written notice of cancellation, if sent by mail, is effective when deposited in the mail properly addressed with proper postage.
- 3) The written notice of cancellation need not take any particular form and, however expressed, it is effective if it shows that the student no longer wishes to be bound by the Enrollment Agreement.
- 4) If the Enrollment Agreement is cancelled the school will refund the student any money he/she paid, less a registration or administration fee not to exceed \$75.00, and less any deduction for equipment not returned in good condition, within 45 days after the notice of cancellation is received.
- 5) Cancellations due to denial of an applicant: If an applicant is denied enrollment by the institution, or if a prospective international student has his/her visa application denied, a full refund of all tuition and fees paid will be made to the applicant.
- 6) Cancellations due to program cancellation: If the institution cancels a program subsequent to a student's enrollment, the institution will refund all monies paid by the student.
- 7) Cancellation Prior to the Start of Class or No Show: If an applicant accepted by the institution cancels prior to the start of scheduled classes or never attends class (no-show), the institution will refund all monies paid, less a registration or administration fee not to exceed \$75.00.
- 8) Cancellation after the start of class: The policy for students who cancel after the start of the class are stated in the foregoing No. 1 of this section.

Published: December 1, 2018	www.cbd.edu	Page 9 of 9



SCHOOL PERFORMANCE FACT SHEET 2016 & 2017 CALENDAR YEARS AAS in DIAGNOSTIC MEDICAL SONOGRAPHY 2250 hours, 86 weeks

On-Time Completion Rates (Graduation Rates)

Includes data for the two calendar years prior to reporting

Calendar	Number of Students	Students	Number of	On-time
Year	Who Began the	Available for	On-Time	Completion
Iear	Program	Graduation	Graduates	Rate
2016	98	98	19	19%
2017	77	77	53	69%

Student's Initials: _____ Date: ____

Initial only after you have had sufficient time to read and understand the information.

Students Completing Within 150% of the Published Program Length

Calendar Year	Number of Students Who Began the Program	Students Available for Graduation	150% Graduates	150% Completion Rate
2016	98	98	61	62%
2017	77	77	61	79%

Student's Initials: _____ Date: _____ Initial only after you have had sufficient time to read and understand the information.

Published: December 1, 2018

www.cbd.edu

Page 1 of 10

Surgical Technology | Pharmacy Technician | AAS in Diagnostic Medical Sonography Medical Assistant | AAS in Physical Therapist Assistant | AAS in Occupational Therapy Assistant Dental Assistant | AAS in Magnetic Resonance Imaging | Magnetic Resonance Imaging



SCHOOL PERFORMANCE FACT SHEET 2016 & 2017 CALENDAR YEARS AAS in DIAGNOSTIC MEDICAL SONOGRAPHY 2250 hours, 86 weeks

Job Placement Rates

Includes data for the two calendar years prior to reporting

Because of the change in the Bureau's reporting regulations, which became effective on July 14, 2016, this institution was not required to collect the data for its 2016 and prior graduates.

Calendar Year	Number of Students Who Began Program	Number of On-Time Graduates	Available for	Graduates Employed in the Field	Placement Rate % Employed in the Field
2016	N/A	N/A	N/A	N/A	N/A
2017	77	53	60	45	75%

You may obtain from the institution a list of the employment positions determined to be in the field for which a student received education and training. You can obtain this information from Career Services Department.

<u>Gainfully Employed Categories</u> <u>Includes data for the two calendar years prior to reporting</u>

Because of the change in the Bureau's reporting regulations, which became effective on July 14, 2016, this institution was not required to collect the data for its 2016 and prior graduates.

Calendar Year	Graduate Employed in the Field 20-29 Hours Per Week	Graduates Employed in the Field at Least 30 Hours Per Week	Total Graduates Employed in the Field
2016	N/A	N/A	N/A
2017	22	23	45

Part-Time vs. Full-Time Employment

Published: December 1, 2018

www.cbd.edu

Page 2 of 10

Surgical Technology | Pharmacy Technician | AAS in Diagnostic Medical Sonography Medical Assistant | AAS in Physical Therapist Assistant | AAS in Occupational Therapy Assistant Dental Assistant | AAS in Magnetic Resonance Imaging | Magnetic Resonance Imaging



SCHOOL PERFORMANCE FACT SHEET 2016 & 2017 CALENDAR YEARS AAS in DIAGNOSTIC MEDICAL SONOGRAPHY 2250 hours, 86 weeks

Single Position vs. Concurrent Aggregated Position

Calendar Year		Graduates Employed in the Field in Concurrent Aggregated Positions	
2016	N/A	N/A	N/A
2017	45	0	45

Self-Employed / Freelance Positions

Calendar Year	Graduates Employed who are Self- Employed or Working Freelance	Total Graduates Employed in the Field
2016	N/A	N/A
2017	0	0

Institutional Employment

Calendar Year	Graduates Employed in the Field who are Employed by the Institution, an Employer Owned by the Institution, or an Employer who Shares Ownership with the Institution.	Total Graduates Employed in the Field
2016	N/A	N/A
2017	0	0

Student's Initials: _____ Date: _____ Initial only after you have had sufficient time to read and understand the information.

Published: December	1,	2018
---------------------	----	------



SCHOOL PERFORMANCE FACT SHEET 2016 & 2017 CALENDAR YEARS AAS in DIAGNOSTIC MEDICAL SONOGRAPHY 2250 hours, 86 weeks

<u>License Examination Passage Rates – Not Applicable</u> (includes data for the two calendar years prior to reporting)

It is not currently mandatory in state of California that graduates take any licensing or credentialing examination upon successful program completion.

Calendar Year	Number of Graduates in Calendar Year	Number of Graduates Taking Exam	Number Who Passed First Available Exam	Number Who Failed First Available Exam	Passage Rate
2016	N/A	N/A	N/A	N/A	N/A
2017	N/A	N/A	N/A	N/A	N/A

Student's Initials: _____ Date: ____

Initial only after you have had sufficient time to read and understand the information.

Salary and Wage Information

(includes data for the two calendar years prior to reporting)

Because of the change in the Bureau's reporting regulations, which became effective on July 14, 2016, this institution was not required to collect the data for its 2016 and prior graduates.

Annual salary and wages reported for graduates employed in the field.

Calendar	Graduates	Graduates	\$10,001	\$15,001	\$20,001	\$25,001	\$30,001	\$35,001
Year	Available for	Employed	-	-	-	-	-	-
rear	Employment	in Field	\$15,000	\$20,000	\$25,000	\$30,000	\$35,000	\$40,000
2016	N/A	N/A	N/A	N/A	N/A	N/A	N/A	N/A
2017	60	45	6	7	6	3	2	2

Published: December 1, 2018

www.cbd.edu

Surgical Technology | Pharmacy Technician | AAS in Diagnostic Medical Sonography Medical Assistant | AAS in Physical Therapist Assistant | AAS in Occupational Therapy Assistant Dental Assistant | AAS in Magnetic Resonance Imaging | Magnetic Resonance Imaging



SCHOOL PERFORMANCE FACT SHEET 2016 & 2017 CALENDAR YEARS AAS in DIAGNOSTIC MEDICAL SONOGRAPHY 2250 hours, 86 weeks

Calendar	\$40,001	\$45,001	\$50,001	\$55,001	\$70,001	No Salary
	-	-	-	-	-	Information
Year	\$45,000	\$50,000	\$55,000	\$60,000	\$75,000	Reported
2016	N/A	N/A	N/A	N/A	N/A	N/A
2017	6	6	4	1	2	0

A list of sources used to substantiate salary disclosures is available from the school. You can obtain this information from the Career Services Department.

Student's Initials: _____ Date: ____

Initial only after you have had sufficient time to read and understand the information.

Published: December 1, 2018



SCHOOL PERFORMANCE FACT SHEET 2016 & 2017 CALENDAR YEARS AAS in DIAGNOSTIC MEDICAL SONOGRAPHY 2250 hours, 86 weeks

Cost of Educational Program

Total charges for the program for students completing on-time in 2017: \$39,993.00. Additional charges may be incurred if the program is not completed on-time.

Student's Initials: _____ Date: ____

Initial only after you have had sufficient time to read and understand the information.

reactar Student Loan Debt							
Most recent three	The percentage of	The average amount	The percentage of				
year cohort default	enrolled students	of federal student	graduates in 2017				
rate, as reported by	in 2017 receiving	loan debt of 2017	with federal				
the United State	federal student	graduates who took	student loans as				
Department of	loans, in the	out federal student	calculated by the				
Education. ¹	program.	loans at this	institution.				
		institution, in the					
		program.					
4.5	94%	\$19,230.00	91%				
	year cohort default rate, as reported by the United State Department of Education. ¹	Most recent three year cohort defaultThe percentage of enrolled studentsrate, as reported by the United State Department of Education.1in 2017 receiving federal studentDepartment of Education.1loans, in the program.	year cohort defaultenrolled studentsof federal studentrate, as reported byin 2017 receivingloan debt of 2017the United Statefederal studentgraduates who tookDepartment ofloans, in theout federal studentEducation.1program.loans at thisinstitution, in theprogram.program.				

Federal Student Loan Debt

¹The percentage of students who defaulted on their federal student loans is called the Cohort Default Rate (CDR). It shows the percentage of this school's students who were more than 270 days (9 months) behind on their federal student loans within three years of when the first payment was due. This is the most recent CDR reported by the U.S. Department of Education.

Student's Initials: _____ Date: _____ Initial only after you have had sufficient time to read and understand the information.



SCHOOL PERFORMANCE FACT SHEET 2016 & 2017 CALENDAR YEARS AAS in DIAGNOSTIC MEDICAL SONOGRAPHY 2250 hours, 86 weeks

This fact sheet is filed with the Bureau for Private Postsecondary Education. Regardless of any information you may have relating to completion rates, placement rates, starting salaries, or license exam passage rates, this fact sheet contains the information as calculated pursuant to state law.

Any questions a student may have regarding this fact sheet that have not been satisfactorily answered by the institution may be directed to the Bureau for Private Postsecondary Education at 2535 Capitol Oaks Drive, Suite 400, Sacramento, CA 95833, www.bppe.ca.gov, toll-free telephone number (888) 370-7589 or by fax (916) 263-1897.

Student Name - Print

Student Signature

School Official

www.cbd.edu

Page 7 of 10

Surgical Technology | Pharmacy Technician | AAS in Diagnostic Medical Sonography Medical Assistant | AAS in Physical Therapist Assistant | AAS in Occupational Therapy Assistant Dental Assistant | AAS in Magnetic Resonance Imaging | Magnetic Resonance Imaging

Date

Date



SCHOOL PERFORMANCE FACT SHEET 2016 & 2017 CALENDAR YEARS AAS in DIAGNOSTIC MEDICAL SONOGRAPHY 2250 hours, 86 weeks

Definitions

- "Number of Students Who Began the Program" means the number of students who began a program who were scheduled to complete the program within 100% of the published program length within the reporting calendar year and excludes all students who cancelled during the cancellation period.
- "Students Available for Graduation" is the number of students who began the program minus the number of students who have died, been incarcerated, or been called to active military duty.
- "Number of On-time Graduates" is the number of students who completed the program within 100% of the published program length within the reporting calendar year.
- "On-time Completion Rate" is the number of on-time graduates divided by the number of students available for graduation.
- "150% Graduates" is the number of students who completed the program within 150% of the program length (includes on-time graduates).
- "150% Completion Rate" is the number of students who completed the program in the reported calendar year within 150% of the published program length, including on-time graduates, divided by the number of students available for graduation.
- "Graduates Available for Employment" means the number of graduates minus the number of graduates unavailable for employment.
- "Graduates Unavailable for Employment" means the graduates who, after graduation, die, become incarcerated, are called to active military duty, are international students that leave the United States or do not have a visa allowing employment in the United States, or are continuing their education in an accredited or bureau-approved postsecondary institution.
- "Graduates Employed in the Field" means graduates who beginning within six months after a student completes the applicable educational program are gainfully employed, whose employment has been reported, and for whom the institution has documented verification of employment. For occupations for which the state requires passing an examination, the six months period begins after the announcement of the examination results for the first examination available after a student completes an applicable educational program.
- "Placement Rate Employed in the Field" is calculated by dividing the number of graduates gainfully employed in the field by the number of graduates available for employment.



SCHOOL PERFORMANCE FACT SHEET 2016 & 2017 CALENDAR YEARS AAS in DIAGNOSTIC MEDICAL SONOGRAPHY 2250 hours, 86 weeks

- "Number of Graduates Taking Exam" is the number of graduates who took the first available exam in the reported calendar year.
- "First Available Exam Date" is the date for the first available exam after a student completed a program.
- "Passage Rate" is calculated by dividing the number of graduates who passed the exam by the number of graduates who took the reported licensing exam.
- "Number Who Passed First Available Exam" is the number of graduates who took and passed the first available licensing exam after completing the program.
- "Salary" is as reported by graduate or graduate's employer.
- "No Salary Information Reported" is the number of graduates for whom, after making reasonable attempts, the school was not able to obtain salary information.



SCHOOL PERFORMANCE FACT SHEET 2016 & 2017 CALENDAR YEARS AAS in DIAGNOSTIC MEDICAL SONOGRAPHY 2250 hours, 86 weeks

STUDENT'S RIGHT TO CANCEL

You have the right to cancel your program of instruction, without any penalty or obligations, through attendance at the first session or the seventh (7) calendar day after enrollment, whichever is later. After the end of the cancellation period, you also have the right to stop school at any time; and you have the right to receive a pro rata refund if you have completed 60 percent or less of the hours scheduled in the current payment period in your program through the last day of attendance.

Cancellation of this agreement can occur up to: _

Date

- 1) Cancellation may occur when the student provides a written notice of cancellation at the following address: CBD College, 3699 Wilshire Blvd., Fourth Floor, Los Angeles, CA 90010. This can be done by mail or by hand delivery.
- 2) The written notice of cancellation, if sent by mail, is effective when deposited in the mail properly addressed with proper postage.
- 3) The written notice of cancellation need not take any particular form and, however expressed, it is effective if it shows that the student no longer wishes to be bound by the Enrollment Agreement.
- 4) If the Enrollment Agreement is cancelled the school will refund the student any money he/she paid, less a registration or administration fee not to exceed \$75.00, and less any deduction for equipment not returned in good condition, within 45 days after the notice of cancellation is received.
- 5) Cancellations due to denial of an applicant: If an applicant is denied enrollment by the institution, or if a prospective international student has his/her visa application denied, a full refund of all tuition and fees paid will be made to the applicant.
- 6) Cancellations due to program cancellation: If the institution cancels a program subsequent to a student's enrollment, the institution will refund all monies paid by the student.
- 7) Cancellation Prior to the Start of Class or No Show: If an applicant accepted by the institution cancels prior to the start of scheduled classes or never attends class (no-show), the institution will refund all monies paid, less a registration or administration fee not to exceed \$75.00.
- 8) Cancellation after the start of class: The policy for students who cancel after the start of the class are stated in the foregoing No. 1 of this section.

Published: December 1, 2018	www.cbd.edu	Page 10 of 10



SCHOOL PERFORMANCE FACT SHEET 2016 & 2017 CALENDAR YEARS MEDICAL ASSISTANT

920 hours, 41 weeks

On-Time Completion Rates (Graduation Rates)

Includes data for the two calendar years prior to reporting

Calendar	Number of Students	Students	Number of	On-time
Year	Who Began the	Available for	On-Time	Completion
rear	Program	Graduation	Graduates	Rate
2016	39	39	0	0%
2017	64	64	3	5%

Student's Initials: _____ Date: _____ Initial only after you have had sufficient time to read and understand the information.

Students Completing Within 150% of the Published Program Length

Calendar Year	Number of Students Who Began the Program	Students Available for Graduation	150% Graduates	150% Completion Rate
2016	39	39	29	74%
2017	64	64	57	89%

Student's Initials: _____ Date: _____ Initial only after you have had sufficient time to read and understand the information.



SCHOOL PERFORMANCE FACT SHEET 2016 & 2017 CALENDAR YEARS MEDICAL ASSISTANT 920 hours, 41 weeks

Job Placement Rates

Includes data for the two calendar years prior to reporting

Because of the change in the Bureau's reporting regulations, which became effective on July 14, 2016, this institution was not required to collect the data for its 2016 and prior graduates.

Calendar Year	Number of Students Who Began Program	Number of On-Time Graduates	Available for	Graduates Employed in the Field	Placement Rate % Employed in the Field
2016	N/A	N/A	N/A	N/A	N/A
2017	64	3	56	42	75%

You may obtain from the institution a list of the employment positions determined to be in the field for which a student received education and training. You can obtain this information from Career Services Department.

Gainfully Employed Categories

Includes data for the two calendar years prior to reporting

Because of the change in the Bureau's reporting regulations, which became effective on July 14, 2016, this institution was not required to collect the data for its 2016 and prior graduates.

Calendar Year		Graduates Employed in the Field at Least 30 Hours Per Week		
2016	N/A	N/A	N/A	
2017	10	32	42	

Part Time ve Full Time Employment

Published: December 1, 2018



SCHOOL PERFORMANCE FACT SHEET 2016 & 2017 CALENDAR YEARS MEDICAL ASSISTANT

920 hours, 41 weeks

Single Position vs. Concurrent Aggregated Position

Calendar Year		Graduates Employed in the Field in Concurrent Aggregated Positions	
2016	N/A	N/A	N/A
2017	42	0	42

Self-Employed / Freelance Positions

Calendar Year	Graduates Employed who are Self- Employed or Working Freelance	Total Graduates Employed in the Field	
2016	N/A	N/A	
2017	0	0	

Institutional Employment

Calendar Year	Graduates Employed in the Field who are Employed by the Institution, an Employer Owned by the Institution, or an Employer who Shares Ownership with the Institution.	Total Graduates Employed in the Field
2016	N/A	N/A
2017	0	0

Student's Initials: _____ Date: _____ Initial only after you have had sufficient time to read and understand the information.

Published: December 1, 2018



SCHOOL PERFORMANCE FACT SHEET 2016 & 2017 CALENDAR YEARS

MEDICAL ASSISTANT

920 hours, 41 weeks

<u>License Examination Passage Rates – Not Applicable</u> (*includes data for the two calendar years prior to reporting*)

It is not currently mandatory in state of California that graduates take any licensing or credentialing examination upon successful program completion.

Calendar Year	Number of Graduates in Calendar Year	Number of Graduates Taking Exam	Number Who Passed First Available Exam	Number Who Failed First Available Exam	Passage Rate
2016	N/A	N/A	N/A	N/A	N/A
2017	N/A	N/A	N/A	N/A	N/A

Student's Initials: _____ Date: ____

Initial only after you have had sufficient time to read and understand the information.

Salary and Wage Information

(includes data for the two calendar years prior to reporting)

Because of the change in the Bureau's reporting regulations, which became effective on July 14, 2016, this institution was not required to collect the data for its 2016 and prior graduates.

Annual salary and wages reported for graduates employed in the field.

Calendar	Graduates	Graduates	\$10,001	\$20,001	\$25,001	\$30,001	\$35,001	No Salary
Year	Available for	Employed	-	-	-	-	-	Information
	Employment	in Field	\$15,000	\$25,000	\$30,000	\$35,000	\$40,000	Reported
2016	N/A	N/A	N/A	N/A	N/A	N/A	N/A	N/A
2017	56	42	10	10	17	3	2	0

A list of sources used to substantiate salary disclosures is available from the school. You can obtain this information from the Career Services Department.

Student's Initials: _____ Date: ____

Initial only after you have had sufficient time to read and understand the information.

Published: December 1, 2018	www.cbd.edu	Page 4 of 9
Summinal Tashnalam	Dharmaay Tachnician AAS in Diamastic Medical Senamonhy	



SCHOOL PERFORMANCE FACT SHEET 2016 & 2017 CALENDAR YEARS

MEDICAL ASSISTANT

920 hours, 41 weeks

Cost of Educational Program

Total charges for the program for students completing on-time in 2017: \$15,497.00. Additional charges may be incurred if the program is not completed on-time.

Student's Initials: _____ Date: _____ Initial only after you have had sufficient time to read and understand the information.

Most recent three	The percentage of	The average amount	The percentage of
year cohort default	enrolled students	of federal student	graduates in 2017
rate, as reported by	in 2017 receiving	loan debt of 2017	with federal
the United State	federal student	graduates who took	student loans as
Department of	loans, in the	out federal student	calculated by the
Education. ¹	program.	loans at this	institution.
		institution, in the	
		program.	
4.5	99%	\$9,476.00	99%

Federal Student Loan Debt

¹The percentage of students who defaulted on their federal student loans is called the Cohort Default Rate (CDR). It shows the percentage of this school's students who were more than 270 days (9 months) behind on their federal student loans within three years of when the first payment was due. This is the most recent CDR reported by the U.S. Department of Education.

Student's Initials: _____ Date: _____ Initial only after you have had sufficient time to read and understand the information.

Published:	December	1.	2018



SCHOOL PERFORMANCE FACT SHEET 2016 & 2017 CALENDAR YEARS MEDICAL ASSISTANT 920 hours, 41 weeks

This fact sheet is filed with the Bureau for Private Postsecondary Education. Regardless of any information you may have relating to completion rates, placement rates, starting salaries, or license exam passage rates, this fact sheet contains the information as calculated pursuant to state law.

Any questions a student may have regarding this fact sheet that have not been satisfactorily answered by the institution may be directed to the Bureau for Private Postsecondary Education at 2535 Capitol Oaks Drive, Suite 400, Sacramento, CA 95833, www.bppe.ca.gov, toll-free telephone number (888) 370-7589 or by fax (916) 263-1897.

Student Name - Print

Student Signature

Date

School Official

Date

Published: December 1, 2018

www.cbd.edu

Page 6 of 9

Surgical Technology | Pharmacy Technician | AAS in Diagnostic Medical Sonography Medical Assistant | AAS in Physical Therapist Assistant | AAS in Occupational Therapy Assistant Dental Assistant | AAS in Magnetic Resonance Imaging | Magnetic Resonance Imaging



SCHOOL PERFORMANCE FACT SHEET 2016 & 2017 CALENDAR YEARS MEDICAL ASSISTANT 920 hours, 41 weeks

Definitions

- "Number of Students Who Began the Program" means the number of students who began a program who were scheduled to complete the program within 100% of the published program length within the reporting calendar year and excludes all students who cancelled during the cancellation period.
- "Students Available for Graduation" is the number of students who began the program minus the number of students who have died, been incarcerated, or been called to active military duty.
- "Number of On-time Graduates" is the number of students who completed the program within 100% of the published program length within the reporting calendar year.
- "On-time Completion Rate" is the number of on-time graduates divided by the number of students available for graduation.
- "150% Graduates" is the number of students who completed the program within 150% of the program length (includes on-time graduates).
- "150% Completion Rate" is the number of students who completed the program in the reported calendar year within 150% of the published program length, including on-time graduates, divided by the number of students available for graduation.
- "Graduates Available for Employment" means the number of graduates minus the number of graduates unavailable for employment.
- "Graduates Unavailable for Employment" means the graduates who, after graduation, die, become incarcerated, are called to active military duty, are international students that leave the United States or do not have a visa allowing employment in the United States, or are continuing their education in an accredited or bureau-approved postsecondary institution.
- "Graduates Employed in the Field" means graduates who beginning within six months after a student completes the applicable educational program are gainfully employed, whose employment has been reported, and for whom the institution has documented verification of employment. For occupations for which the state requires passing an examination, the six months period begins after the announcement of the examination results for the first examination available after a student completes an applicable educational program.
- "Placement Rate Employed in the Field" is calculated by dividing the number of graduates gainfully employed in the field by the number of graduates available for employment.
- "Number of Graduates Taking Exam" is the number of graduates who took the first available exam in the reported calendar year.

Published: December 1, 2018

www.cbd.edu

Page 7 of 9



SCHOOL PERFORMANCE FACT SHEET 2016 & 2017 CALENDAR YEARS MEDICAL ASSISTANT 920 hours, 41 weeks

- "First Available Exam Date" is the date for the first available exam after a student completed a program.
- "Passage Rate" is calculated by dividing the number of graduates who passed the exam by the number of graduates who took the reported licensing exam.
- "Number Who Passed First Available Exam" is the number of graduates who took and passed the first available licensing exam after completing the program.
- "Salary" is as reported by graduate or graduate's employer.
- "No Salary Information Reported" is the number of graduates for whom, after making reasonable attempts, the school was not able to obtain salary information.



SCHOOL PERFORMANCE FACT SHEET 2016 & 2017 CALENDAR YEARS MEDICAL ASSISTANT 920 hours, 41 weeks

STUDENT'S RIGHT TO CANCEL

You have the right to cancel your program of instruction, without any penalty or obligations, through attendance at the first session or the seventh (7) calendar day after enrollment, whichever is later. After the end of the cancellation period, you also have the right to stop school at any time; and you have the right to receive a pro rata refund if you have completed 60 percent or less of the hours scheduled in the current payment period in your program through the last day of attendance.

Cancellation of this agreement can occur up to: _

Date

- 1) Cancellation may occur when the student provides a written notice of cancellation at the following address: CBD College, 3699 Wilshire Blvd., Fourth Floor, Los Angeles, CA 90010. This can be done by mail or by hand delivery.
- 2) The written notice of cancellation, if sent by mail, is effective when deposited in the mail properly addressed with proper postage.
- 3) The written notice of cancellation need not take any particular form and, however expressed, it is effective if it shows that the student no longer wishes to be bound by the Enrollment Agreement.
- 4) If the Enrollment Agreement is cancelled the school will refund the student any money he/she paid, less a registration or administration fee not to exceed \$75.00, and less any deduction for equipment not returned in good condition, within 45 days after the notice of cancellation is received.
- 5) Cancellations due to denial of an applicant: If an applicant is denied enrollment by the institution, or if a prospective international student has his/her visa application denied, a full refund of all tuition and fees paid will be made to the applicant.
- 6) Cancellations due to program cancellation: If the institution cancels a program subsequent to a student's enrollment, the institution will refund all monies paid by the student.
- 7) Cancellation Prior to the Start of Class or No Show: If an applicant accepted by the institution cancels prior to the start of scheduled classes or never attends class (no-show), the institution will refund all monies paid, less a registration or administration fee not to exceed \$75.00.
- 8) Cancellation after the start of class: The policy for students who cancel after the start of the class are stated in the foregoing No. 1 of this section.

Published: December 1, 2018	www.cbd.edu	Page 9 of 9



SCHOOL PERFORMANCE FACT SHEET 2016 & 2017 CALENDAR YEARS AAS in MAGNETIC RESONANCE IMAGING 1816 hours, 64 weeks

On-Time Completion Rates (Graduation Rates)

Includes data for the two calendar years prior to reporting

Calendar	Number of Students	Students	Number of	On-time
Year	Who Began the	Available for	On-Time	Completion
Ieal	Program	Graduation	Graduates	Rate
2016	*	*	*	*
2017	*	*	*	*

Student's Initials: _____ Date: _____ Initial only after you have had sufficient time to read and understand the information.

Students Completing Within 150% of the Published Program Length

Calendar Year	Number of Students Who Began the Program	Students Available for Graduation	150% Graduates	150% Completion Rate
2016	*	*	*	*
2017	*	*	*	*

Student's Initials: _____ Date: _____ Initial only after you have had sufficient time to read and understand the information.

www.cbd.edu

Page 1 of 9



SCHOOL PERFORMANCE FACT SHEET 2016 & 2017 CALENDAR YEARS AAS in MAGNETIC RESONANCE IMAGING **1816 hours, 64 weeks**

Job Placement Rates

Includes data for the two calendar years prior to reporting

Because of the change in the Bureau's reporting regulations, which became effective on July 14, 2016, this institution was not required to collect the data for its 2016 and prior graduates.

Calendar Year			Available for	Graduates Employed in the Field	Placement Rate % Employed in the Field
2016	*	*	*	*	*
2017	*	*	*	*	*

You may obtain from the institution a list of the employment positions determined to be in the field for which a student received education and training. You can obtain this information from Career Services Department.

Gainfully Employed Categories

Includes data for the two calendar years prior to reporting

Because of the change in the Bureau's reporting regulations, which became effective on July 14, 2016, this institution was not required to collect the data for its 2016 and prior graduates.

Part-Time vs. Full-Time Employment				
Calendar Year	Graduate Employed in the Field 20-29 Hours Per Week	Graduates Employed in the Field at Least 30 Hours Per Week	Total Graduates Employed in the Field	
2016	*	*	*	
2017	*	*	*	

Published: December 1, 2018



SCHOOL PERFORMANCE FACT SHEET 2016 & 2017 CALENDAR YEARS AAS in MAGNETIC RESONANCE IMAGING 1816 hours, 64 weeks

Single Position vs. Concurrent Aggregated Position

Calendar Year		Graduates Employed in the Field in Concurrent Aggregated Positions	
2016	*	*	*
2017	*	*	*

Self-Employed / Freelance Positions

Calendar Year	Graduates Employed who are Self- Employed or Working Freelance	Total Graduates Employed in the Field
2016	*	*
2017	*	*

Institutional Employment

Calendar Year	Graduates Employed in the Field who are Employed by the Institution, an Employer Owned by the Institution, or an Employer who Shares Ownership with the Institution.	Total Graduates Employed in the Field
2016	*	*
2017	*	*

Student's Initials: _____ Date: _____ Initial only after you have had sufficient time to read and understand the information.



SCHOOL PERFORMANCE FACT SHEET 2016 & 2017 CALENDAR YEARS AAS in MAGNETIC RESONANCE IMAGING 1816 hours, 64 weeks

<u>License Examination Passage Rates – Not Applicable</u> (*includes data for the two calendar years prior to reporting*)

It is not currently mandatory in state of California that graduates take any licensing or credentialing examination upon successful program completion.

Calendar Year	Number of Graduates in Calendar Year	Number of Graduates Taking Exam	Number Who Passed First Available Exam	Number Who Failed First Available Exam	Passage Rate
2016	*	*	*	*	*
2017	*	*	*	*	*

Student's Initials: _____ Date: _____

Initial only after you have had sufficient time to read and understand the information.

Salary and Wage Information

(includes data for the two calendar years prior to reporting)

Because of the change in the Bureau's reporting regulations, which became effective on July 14, 2016, this institution was not required to collect the data for its 2016 and prior graduates.

Annual salary and wages reported for graduates employed in the field.

Calendar	Graduates			\$20,001	\$25,001	\$30,001	\$35,001	No Salary
	Available for	Employed	-	-	-	-	-	Information
Year	Employment	in Field	\$20,000	\$25 <i>,</i> 000	\$30,000	\$35,000	\$40,000	Reported
2016	*	*	*	*	*	*	*	*
2017	*	*	*	*	*	*	*	*

A list of sources used to substantiate salary disclosures is available from the school. You can obtain this information from the Career Services Department.

Student's Initials: _____ Date: ___

Initial only after you have had sufficient time to read and understand the information.

Published: December 1, 2018



SCHOOL PERFORMANCE FACT SHEET 2016 & 2017 CALENDAR YEARS AAS in MAGNETIC RESONANCE IMAGING 1816 hours, 64 weeks

Cost of Educational Program

Total charges for the program for students completing on-time in 2017: \$31,329.00. Additional charges may be incurred if the program is not completed on-time.

Student's Initials: _____ Date: _____ Initial only after you have had sufficient time to read and understand the information.

Federal Student Loan Debt						
Most recent three	The percentage of	The average amount	The percentage of			
year cohort default	enrolled students	of federal student	graduates in 2017			
rate, as reported by	in 2017 receiving	loan debt of 2017	with federal			
the United State	federal student	graduates who took	student loans as			
Department of	loans, in the	out federal student	calculated by the			
Education. ¹	program.	loans at this	institution.			
		institution, in the				
		program.				
4.5	*	*	*			

Federal Student Loan Debt

¹The percentage of students who defaulted on their federal student loans is called the Cohort Default Rate (CDR). It shows the percentage of this school's students who were more than 270 days (9 months) behind on their federal student loans within three years of when the first payment was due. This is the most recent CDR reported by the U.S. Department of Education.

Student's Initials: _____ Date: _____ Initial only after you have had sufficient time to read and understand the information.

Published: December 1, 2018	
-----------------------------	--



SCHOOL PERFORMANCE FACT SHEET 2016 & 2017 CALENDAR YEARS AAS in MAGNETIC RESONANCE IMAGING 1816 hours, 64 weeks

This fact sheet is filed with the Bureau for Private Postsecondary Education. Regardless of any information you may have relating to completion rates, placement rates, starting salaries, or license exam passage rates, this fact sheet contains the information as calculated pursuant to state law.

Any questions a student may have regarding this fact sheet that have not been satisfactorily answered by the institution may be directed to the Bureau for Private Postsecondary Education at 2535 Capitol Oaks Drive, Suite 400, Sacramento, CA 95833, www.bppe.ca.gov, toll-free telephone number (888) 370-7589 or by fax (916) 263-1897.

Student Name - Print

Student Signature

School Official

* = This program is new. Therefore, the number of students who graduate, the number of students who are placed, or the starting salary you can earn after finishing the educational program are unknown at this time. Information regarding general salary and placement statistics may be available from government sources or from the institution, but is not equivalent to actual performance data. This program was approved by the Bureau on 03/12/2018. As of 12/01/2021, two full years of data for this program will be available.

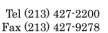
Published: December 1, 2018

www.cbd.edu

Page 6 of 9

Date

Date





SCHOOL PERFORMANCE FACT SHEET 2016 & 2017 CALENDAR YEARS AAS in MAGNETIC RESONANCE IMAGING 1816 hours, 64 weeks

Definitions

- "Number of Students Who Began the Program" means the number of students who began a program who were scheduled to complete the program within 100% of the published program length within the reporting calendar year and excludes all students who cancelled during the cancellation period.
- "Students Available for Graduation" is the number of students who began the program minus the number of students who have died, been incarcerated, or been called to active military duty.
- "Number of On-time Graduates" is the number of students who completed the program within 100% of the published program length within the reporting calendar year.
- "On-time Completion Rate" is the number of on-time graduates divided by the number of students available for graduation.
- "150% Graduates" is the number of students who completed the program within 150% of the program length (includes on-time graduates).
- "150% Completion Rate" is the number of students who completed the program in the reported calendar year within 150% of the published program length, including on-time graduates, divided by the number of students available for graduation.
- "Graduates Available for Employment" means the number of graduates minus the number of graduates unavailable for employment.
- "Graduates Unavailable for Employment" means the graduates who, after graduation, die, become incarcerated, are called to active military duty, are international students that leave the United States or do not have a visa allowing employment in the United States, or are continuing their education in an accredited or bureau-approved postsecondary institution.
- "Graduates Employed in the Field" means graduates who beginning within six months after a student completes the applicable educational program are gainfully employed, whose employment has been reported, and for whom the institution has documented verification of employment. For occupations for which the state requires passing an examination, the six months period begins after the announcement of the examination results for the first examination available after a student completes an applicable educational program.
- "Placement Rate Employed in the Field" is calculated by dividing the number of graduates gainfully employed in the field by the number of graduates available for employment.
- "Number of Graduates Taking Exam" is the number of graduates who took the first available exam in the reported calendar year.

Published: December 1, 2018

SCHOOL PERFORMANCE FACT SHEET 2016 & 2017 CALENDAR YEARS AAS in MAGNETIC RESONANCE IMAGING 1816 hours, 64 weeks

- "First Available Exam Date" is the date for the first available exam after a student completed a program.
- "Passage Rate" is calculated by dividing the number of graduates who passed the exam by the number of graduates who took the reported licensing exam.
- "Number Who Passed First Available Exam" is the number of graduates who took and passed the first available licensing exam after completing the program.
- "Salary" is as reported by graduate or graduate's employer.
- "No Salary Information Reported" is the number of graduates for whom, after making reasonable attempts, the school was not able to obtain salary information.



SCHOOL PERFORMANCE FACT SHEET 2016 & 2017 CALENDAR YEARS AAS in MAGNETIC RESONANCE IMAGING 1816 hours, 64 weeks

STUDENT'S RIGHT TO CANCEL

You have the right to cancel your program of instruction, without any penalty or obligations, through attendance at the first session or the seventh (7) calendar day after enrollment, whichever is later. After the end of the cancellation period, you also have the right to stop school at any time; and you have the right to receive a pro rata refund if you have completed 60 percent or less of the hours scheduled in the current payment period in your program through the last day of attendance.

Cancellation of this agreement can occur up to: _

Date

- 1) Cancellation may occur when the student provides a written notice of cancellation at the following address: CBD College, 3699 Wilshire Blvd., Fourth Floor, Los Angeles, CA 90010. This can be done by mail or by hand delivery.
- 2) The written notice of cancellation, if sent by mail, is effective when deposited in the mail properly addressed with proper postage.
- 3) The written notice of cancellation need not take any particular form and, however expressed, it is effective if it shows that the student no longer wishes to be bound by the Enrollment Agreement.
- 4) If the Enrollment Agreement is cancelled the school will refund the student any money he/she paid, less a registration or administration fee not to exceed \$75.00, and less any deduction for equipment not returned in good condition, within 45 days after the notice of cancellation is received.
- 5) Cancellations due to denial of an applicant: If an applicant is denied enrollment by the institution, or if a prospective international student has his/her visa application denied, a full refund of all tuition and fees paid will be made to the applicant.
- 6) Cancellations due to program cancellation: If the institution cancels a program subsequent to a student's enrollment, the institution will refund all monies paid by the student.
- 7) Cancellation Prior to the Start of Class or No Show: If an applicant accepted by the institution cancels prior to the start of scheduled classes or never attends class (no-show), the institution will refund all monies paid, less a registration or administration fee not to exceed \$75.00.
- 8) Cancellation after the start of class: The policy for students who cancel after the start of the class are stated in the foregoing No. 1 of this section.

Published: December 1, 2018	www.cbd.edu	Page 9 of 9



SCHOOL PERFORMANCE FACT SHEET 2016 & 2017 CALENDAR YEARS MAGNETIC RESONANCE IMAGING 1180 hours, 40 weeks

On-Time Completion Rates (Graduation Rates)

Includes data for the two calendar years prior to reporting

Calendar	Number of Students	Students	Number of	On-time
Year	Who Began the	Available for	On-Time	Completion
Iear	Program	Graduation	Graduates	Rate
2016	*	*	*	*
2017	*	*	*	*

Student's Initials: _____ Date: _____ Initial only after you have had sufficient time to read and understand the information.

Students Completing Within 150% of the Published Program Length

Calendar Year	Number of Students Who Began the Program	Students Available for Graduation	150% Graduates	150% Completion Rate
2016	*	*	*	*
2017	*	*	*	*

Student's Initials: _____ Date: _____ Initial only after you have had sufficient time to read and understand the information.



SCHOOL PERFORMANCE FACT SHEET 2016 & 2017 CALENDAR YEARS MAGNETIC RESONANCE IMAGING 1180 hours, 40 weeks

Job Placement Rates

Includes data for the two calendar years prior to reporting

Because of the change in the Bureau's reporting regulations, which became effective on July 14, 2016, this institution was not required to collect the data for its 2016 and prior graduates.

Calendar Year			Available for	Graduates Employed in the Field	Placement Rate % Employed in the Field
2016	*	*	*	*	*
2017	*	*	*	*	*

You may obtain from the institution a list of the employment positions determined to be in the field for which a student received education and training. You can obtain this information from Career Services Department.

Gainfully Employed Categories

Includes data for the two calendar years prior to reporting

Because of the change in the Bureau's reporting regulations, which became effective on July 14, 2016, this institution was not required to collect the data for its 2016 and prior graduates.

Part-Time vs. Full-Time EmploymentGraduate Employed in
the FieldGraduates Employed in
the Field at Least 30Total Graduates
Employed in
Full

Calendar Year	the Field 20-29 Hours Per Week	the Field at Least 30 Hours Per Week	Employed in the Field
2016	*	*	*
2017	*	*	*

Published: December 1, 2018



SCHOOL PERFORMANCE FACT SHEET 2016 & 2017 CALENDAR YEARS MAGNETIC RESONANCE IMAGING 1180 hours, 40 weeks

Single Position vs. Concurrent Aggregated Position

(Calendar Year		Graduates Employed in the Field in Concurrent Aggregated Positions	
	2016	*	*	*
	2017	*	*	*

Self-Employed / Freelance Positions

Calendar Year	Graduates Employed who are Self- Employed or Working Freelance	Total Graduates Employed in the Field
2016	*	*
2017	*	*

Institutional Employment

Calendar Year	Graduates Employed in the Field who are Employed by the Institution, an Employer Owned by the Institution, or an Employer who Shares Ownership	Total Graduates Employed in the Field
	with the Institution.	
2016	*	*
2017	*	*

Student's Initials: _____ Date: _____ Initial only after you have had sufficient time to read and understand the information.



SCHOOL PERFORMANCE FACT SHEET 2016 & 2017 CALENDAR YEARS MAGNETIC RESONANCE IMAGING 1180 hours, 40 weeks

<u>License Examination Passage Rates – Not Applicable</u> (*includes data for the two calendar years prior to reporting*)

It is not currently mandatory in state of California that graduates take any licensing or credentialing examination upon successful program completion.

Calendar Year	Number of Graduates in Calendar Year	Number of Graduates Taking Exam	Number Who Passed First Available Exam	Number Who Failed First Available Exam	Passage Rate
2016	*	*	*	*	*
2017	*	*	*	*	*

Student's Initials: _____ Date: _____

Initial only after you have had sufficient time to read and understand the information.

Salary and Wage Information

(includes data for the two calendar years prior to reporting)

Because of the change in the Bureau's reporting regulations, which became effective on July 14, 2016, this institution was not required to collect the data for its 2016 and prior graduates.

Annual salary and wages reported for graduates employed in the field.

Calendar	Graduates	Graduates	\$15,001	\$20,001	\$25,001	\$30,001	\$35,001	No Salary
	Available for	Employed	-	-	-	-	-	Information
Year	Employment	in Field	\$20,000	\$25 <i>,</i> 000	\$30,000	\$35,000	\$40,000	Reported
2016	*	*	*	*	*	*	*	*
2017	*	*	*	*	*	*	*	*

A list of sources used to substantiate salary disclosures is available from the school. You can obtain this information from the Career Services Department.

Student's Initials: _____ Date: ____

Initial only after you have had sufficient time to read and understand the information.

Published: December 1, 2018



SCHOOL PERFORMANCE FACT SHEET 2016 & 2017 CALENDAR YEARS MAGNETIC RESONANCE IMAGING 1180 hours, 40 weeks

Cost of Educational Program

Total charges for the program for students completing on-time in 2017: \$9,968.00. Additional charges may be incurred if the program is not completed on-time.

Student's Initials: _____ Date: _____ Initial only after you have had sufficient time to read and understand the information.

Federal Student Loan Debt						
Most recent three	The percentage of	The average amount	The percentage of			
year cohort default	enrolled students	of federal student	graduates in 2017			
rate, as reported by	in 2017 receiving	loan debt of 2017	with federal			
the United State	federal student	graduates who took	student loans as			
Department of	loans, in the	out federal student	calculated by the			
Education. ¹	program.	loans at this	institution.			
		institution, in the				
		program.				
4.5	*	*	*			

Federal Student Loan Debt

¹The percentage of students who defaulted on their federal student loans is called the Cohort Default Rate (CDR). It shows the percentage of this school's students who were more than 270 days (9 months) behind on their federal student loans within three years of when the first payment was due. This is the most recent CDR reported by the U.S. Department of Education.

Student's Initials: _____ Date: _____ Initial only after you have had sufficient time to read and understand the information.



SCHOOL PERFORMANCE FACT SHEET 2016 & 2017 CALENDAR YEARS MAGNETIC RESONANCE IMAGING 1180 hours, 40 weeks

This fact sheet is filed with the Bureau for Private Postsecondary Education. Regardless of any information you may have relating to completion rates, placement rates, starting salaries, or license exam passage rates, this fact sheet contains the information as calculated pursuant to state law.

Any questions a student may have regarding this fact sheet that have not been satisfactorily answered by the institution may be directed to the Bureau for Private Postsecondary Education at 2535 Capitol Oaks Drive, Suite 400, Sacramento, CA 95833, www.bppe.ca.gov, toll-free telephone number (888) 370-7589 or by fax (916) 263-1897.

Date

Date

Student Name - Print

Student Signature

School Official

* = This program is new. Therefore, the number of students who graduate, the number of students who are placed, or the starting salary you can earn after finishing the educational program are unknown at this time. Information regarding general salary and placement statistics may be available from government sources or from the institution, but is not equivalent to actual performance data. This program was approved by the Bureau on 03/12/2018. As of 12/01/2021, two full years of data for this program will be available.

Published: December 1, 2018

www.cbd.edu

Page 6 of 9



SCHOOL PERFORMANCE FACT SHEET 2016 & 2017 CALENDAR YEARS MAGNETIC RESONANCE IMAGING 1180 hours, 40 weeks

Definitions

- "Number of Students Who Began the Program" means the number of students who began a program who were scheduled to complete the program within 100% of the published program length within the reporting calendar year and excludes all students who cancelled during the cancellation period.
- "Students Available for Graduation" is the number of students who began the program minus the number of students who have died, been incarcerated, or been called to active military duty.
- "Number of On-time Graduates" is the number of students who completed the program within 100% of the published program length within the reporting calendar year.
- "On-time Completion Rate" is the number of on-time graduates divided by the number of students available for graduation.
- "150% Graduates" is the number of students who completed the program within 150% of the program length (includes on-time graduates).
- "150% Completion Rate" is the number of students who completed the program in the reported calendar year within 150% of the published program length, including on-time graduates, divided by the number of students available for graduation.
- "Graduates Available for Employment" means the number of graduates minus the number of graduates unavailable for employment.
- "Graduates Unavailable for Employment" means the graduates who, after graduation, die, become incarcerated, are called to active military duty, are international students that leave the United States or do not have a visa allowing employment in the United States, or are continuing their education in an accredited or bureau-approved postsecondary institution.
- "Graduates Employed in the Field" means graduates who beginning within six months after a student completes the applicable educational program are gainfully employed, whose employment has been reported, and for whom the institution has documented verification of employment. For occupations for which the state requires passing an examination, the six months period begins after the announcement of the examination results for the first examination available after a student completes an applicable educational program.
- "Placement Rate Employed in the Field" is calculated by dividing the number of graduates gainfully employed in the field by the number of graduates available for employment.
- "Number of Graduates Taking Exam" is the number of graduates who took the first available exam in the reported calendar year.

Published: December 1, 2018

www.cbd.edu

Page 7 of 9

SCHOOL PERFORMANCE FACT SHEET 2016 & 2017 CALENDAR YEARS MAGNETIC RESONANCE IMAGING 1180 hours, 40 weeks

- "First Available Exam Date" is the date for the first available exam after a student completed a program.
- "Passage Rate" is calculated by dividing the number of graduates who passed the exam by the number of graduates who took the reported licensing exam.
- "Number Who Passed First Available Exam" is the number of graduates who took and passed the first available licensing exam after completing the program.
- "Salary" is as reported by graduate or graduate's employer.
- "No Salary Information Reported" is the number of graduates for whom, after making reasonable attempts, the school was not able to obtain salary information.



SCHOOL PERFORMANCE FACT SHEET 2016 & 2017 CALENDAR YEARS MAGNETIC RESONANCE IMAGING 1180 hours, 40 weeks

STUDENT'S RIGHT TO CANCEL

You have the right to cancel your program of instruction, without any penalty or obligations, through attendance at the first session or the seventh (7) calendar day after enrollment, whichever is later. After the end of the cancellation period, you also have the right to stop school at any time; and you have the right to receive a pro rata refund if you have completed 60 percent or less of the hours scheduled in the current payment period in your program through the last day of attendance.

Cancellation of this agreement can occur up to: _

Date

- 1) Cancellation may occur when the student provides a written notice of cancellation at the following address: CBD College, 3699 Wilshire Blvd., Fourth Floor, Los Angeles, CA 90010. This can be done by mail or by hand delivery.
- 2) The written notice of cancellation, if sent by mail, is effective when deposited in the mail properly addressed with proper postage.
- 3) The written notice of cancellation need not take any particular form and, however expressed, it is effective if it shows that the student no longer wishes to be bound by the Enrollment Agreement.
- 4) If the Enrollment Agreement is cancelled the school will refund the student any money he/she paid, less a registration or administration fee not to exceed \$75.00, and less any deduction for equipment not returned in good condition, within 45 days after the notice of cancellation is received.
- 5) Cancellations due to denial of an applicant: If an applicant is denied enrollment by the institution, or if a prospective international student has his/her visa application denied, a full refund of all tuition and fees paid will be made to the applicant.
- 6) Cancellations due to program cancellation: If the institution cancels a program subsequent to a student's enrollment, the institution will refund all monies paid by the student.
- 7) Cancellation Prior to the Start of Class or No Show: If an applicant accepted by the institution cancels prior to the start of scheduled classes or never attends class (no-show), the institution will refund all monies paid, less a registration or administration fee not to exceed \$75.00.
- 8) Cancellation after the start of class: The policy for students who cancel after the start of the class are stated in the foregoing No. 1 of this section.

Published: December 1, 2018	www.cbd.edu	Page 9 of 9



SCHOOL PERFORMANCE FACT SHEET 2016 & 2017 CALENDAR YEARS

AAS in OCCUPATIONAL THERAPY ASSISTANT 1874 hours, 82 weeks

On-Time Completion Rates (Graduation Rates)

Includes data for the two calendar years prior to reporting

Calendar	Number of StudentsStudentsNumber of		Number of	On-time
	Who Began the	Available for	On-Time	Completion
Year	Program	Graduation	Graduates	Rate
2016	57	57	37	65%
2017	58	58	35	60%

Student's Initials: _____ Date: _____ Initial only after you have had sufficient time to read and understand the information.

Students Completing Within 150% of the Published Program Length

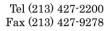
Calendar Year	Number of Students Who Began the Program	Students Available for Graduation	150% Graduates	150% Completion Rate
2016	57	57	53	93%
2017	58	58	51	88%

Student's Initials: _____ Date: _____ Initial only after you have had sufficient time to read and understand the information.

Published: December 1, 2018

www.cbd.edu

Page 1 of 10





SCHOOL PERFORMANCE FACT SHEET 2016 & 2017 CALENDAR YEARS

AAS in OCCUPATIONAL THERAPY ASSISTANT 1874 hours, 82 weeks

Job Placement Rates

Includes data for the two calendar years prior to reporting

Because of the change in the Bureau's reporting regulations, which became effective on July 14, 2016, this institution was not required to collect the data for its 2016 and prior graduates.

Calendar Year	Number of Students Who Began Program	Number of On-Time Graduates	Available for	Graduates Employed in the Field	Placement Rate % Employed in the Field
2016	N/A	N/A	N/A	N/A	N/A
2017	58	35	51	36	71%

You may obtain from the institution a list of the employment positions determined to be in the field for which a student received education and training. You can obtain this information from Career Services Department.

Gainfully Employed Categories

Includes data for the two calendar years prior to reporting

Because of the change in the Bureau's reporting regulations, which became effective on July 14, 2016, this institution was not required to collect the data for its 2016 and prior graduates.

Calendar Year		Graduates Employed in the Field at Least 30 Hours Per Week		
2016	N/A	N/A	N/A	
2017	12	24	36	

Part-Time vs. Full-Time Employment

Published: December 1, 2018



SCHOOL PERFORMANCE FACT SHEET 2016 & 2017 CALENDAR YEARS

AAS in OCCUPATIONAL THERAPY ASSISTANT 1874 hours, 82 weeks

Single Position vs. Concurrent Aggregated Position

Calendar Year		Graduates Employed in the Field in Concurrent Aggregated Positions	Total Graduates Employed in the Field
2016	N/A	N/A	N/A
2017	36	0	36

Self-Employed / Freelance Positions

Calendar Year	Graduates Employed who are Self- Employed or Working Freelance	Total Graduates Employed in the Field		
2016	N/A	N/A		
2017	0	0		

Institutional Employment

Calendar Year	Graduates Employed in the Field who are Employed by the Institution, an Employer Owned by the Institution, or an Employer who Shares Ownership with the Institution.	Total Graduates Employed in the Field
2016	N/A	N/A
2017	0	0

Student's Initials: _____ Date: _____ Initial only after you have had sufficient time to read and understand the information.

www.cbd.edu

Surgical Technology | Pharmacy Technician | AAS in Diagnostic Medical Sonography Medical Assistant | AAS in Physical Therapist Assistant | AAS in Occupational Therapy Assistant Dental Assistant | AAS in Magnetic Resonance Imaging | Magnetic Resonance Imaging



SCHOOL PERFORMANCE FACT SHEET 2016 & 2017 CALENDAR YEARS

AAS in OCCUPATIONAL THERAPY ASSISTANT 1874 hours, 82 weeks

License Examination Passage Rates

(includes data for the two calendar years prior to reporting)

Calendar Year	Number of Graduates in Calendar Year	Number of Graduates Taking Exam	Number Who Passed First Available Exam	Number Who Failed First Available Exam	Passage Rate
2016	53	51	22	29	43%
2017	51	41	38	3	93%

Student's Initials: _____ Date: ____

Initial only after you have had sufficient time to read and understand the information.

Salary and Wage Information

(includes data for the two calendar years prior to reporting)

Because of the change in the Bureau's reporting regulations, which became effective on July 14, 2016, this institution was not required to collect the data for its 2016 and prior graduates.

Annual salary and wages reported for graduates employed in the field.

Calendar	Graduates			\$30,001	\$35,001	\$40,001	\$45,001	\$50,001
Year	Available for	Employed	-	-	-	-	-	-
rear	Employment	in Field	\$30,000	\$35,000	\$40,000	\$45,000	\$50,000	\$55,000
2016	N/A	N/A	N/A	N/A	N/A	N/A	N/A	N/A
2017	58	36	2	4	6	1	1	2

Published: December 1, 2018

www.cbd.edu

Page 4 of 10

Surgical Technology | Pharmacy Technician | AAS in Diagnostic Medical Sonography Medical Assistant | AAS in Physical Therapist Assistant | AAS in Occupational Therapy Assistant Dental Assistant | AAS in Magnetic Resonance Imaging | Magnetic Resonance Imaging



SCHOOL PERFORMANCE FACT SHEET 2016 & 2017 CALENDAR YEARS

AAS in OCCUPATIONAL THERAPY ASSISTANT 1874 hours, 82 weeks

Calendar	\$55,001	\$60,001	\$65,001	\$70,001	\$75,001	\$80,001	Over	No Salary
	-	-	-	-	-	-	\$100,000	Information
Year	\$60,000	\$65,000	\$70,000	\$75,000	\$80,000	\$85,000		Reported
2016	N/A	N/A						
2017	2	9	3	1	2	1	1	1

A list of sources used to substantiate salary disclosures is available from the school. You can obtain this information from the Career Services Department.

Student's Initials: _____ Date: _____ Initial only after you have had sufficient time to read and understand the information.

Published: December 1, 2018

www.cbd.edu

Page 5 of 10



SCHOOL PERFORMANCE FACT SHEET 2016 & 2017 CALENDAR YEARS

AAS in OCCUPATIONAL THERAPY ASSISTANT 1874 hours, 82 weeks

Cost of Educational Program

Total charges for the program for students completing on-time in 2017: \$49,994.00. Additional charges may be incurred if the program is not completed on-time.

Student's Initials: _____ Date: _____ Initial only after you have had sufficient time to read and understand the information.

Most recent three	The percentage of	The average amount	The percentage of
year cohort default	enrolled students	of federal student	graduates in 2017
rate, as reported by	in 2017 receiving	loan debt of 2017	with federal
the United State	federal student	graduates who took	student loans as
Department of	loans, in the	out federal student	calculated by the
Education. ¹	program.	loans at this	institution.
		institution, in the	
		program.	
4.5	96%	\$19,422.00	96%

Federal Student Loan Debt

¹The percentage of students who defaulted on their federal student loans is called the Cohort Default Rate (CDR). It shows the percentage of this school's students who were more than 270 days (9 months) behind on their federal student loans within three years of when the first payment was due. This is the most recent CDR reported by the U.S. Department of Education.

Student's Initials: _____ Date: ____

Initial only after you have had sufficient time to read and understand the information.

Published:	December	1	2018
r upmomeu.	December	т,	2010

www.cbd.edu

Page 6 of 10

Surgical Technology | Pharmacy Technician | AAS in Diagnostic Medical Sonography Medical Assistant | AAS in Physical Therapist Assistant | AAS in Occupational Therapy Assistant Dental Assistant | AAS in Magnetic Resonance Imaging | Magnetic Resonance Imaging



SCHOOL PERFORMANCE FACT SHEET 2016 & 2017 CALENDAR YEARS

AAS in OCCUPATIONAL THERAPY ASSISTANT 1874 hours, 82 weeks

This fact sheet is filed with the Bureau for Private Postsecondary Education. Regardless of any information you may have relating to completion rates, placement rates, starting salaries, or license exam passage rates, this fact sheet contains the information as calculated pursuant to state law.

Any questions a student may have regarding this fact sheet that have not been satisfactorily answered by the institution may be directed to the Bureau for Private Postsecondary Education at 2535 Capitol Oaks Drive, Suite 400, Sacramento, CA 95833, www.bppe.ca.gov, toll-free telephone number (888) 370-7589 or by fax (916) 263-1897.

Student Name - Print

Student Signature

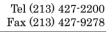
School Official

* = This program is new. Therefore, the number of students who graduate, the number of students who are placed, or the starting salary you can earn after finishing the educational program are unknown at this time. Information regarding general salary and placement statistics may be available from government sources or from the institution, but is not equivalent to actual performance data. This program was approved by the Bureau on 10/12/2015. As of 12/01/2018, two full years of data for this program will be available.

Date

Date

Published: December 1, 2018





SCHOOL PERFORMANCE FACT SHEET 2016 & 2017 CALENDAR YEARS

AAS in OCCUPATIONAL THERAPY ASSISTANT 1874 hours, 82 weeks

Definitions

- "Number of Students Who Began the Program" means the number of students who began a program who were scheduled to complete the program within 100% of the published program length within the reporting calendar year and excludes all students who cancelled during the cancellation period.
- "Students Available for Graduation" is the number of students who began the program minus the number of students who have died, been incarcerated, or been called to active military duty.
- "Number of On-time Graduates" is the number of students who completed the program within 100% of the published program length within the reporting calendar year.
- "On-time Completion Rate" is the number of on-time graduates divided by the number of students available for graduation.
- "150% Graduates" is the number of students who completed the program within 150% of the program length (includes on-time graduates).
- "150% Completion Rate" is the number of students who completed the program in the reported calendar year within 150% of the published program length, including on-time graduates, divided by the number of students available for graduation.
- "Graduates Available for Employment" means the number of graduates minus the number of graduates unavailable for employment.
- "Graduates Unavailable for Employment" means the graduates who, after graduation, die, become incarcerated, are called to active military duty, are international students that leave the United States or do not have a visa allowing employment in the United States, or are continuing their education in an accredited or bureau-approved postsecondary institution.
- "Graduates Employed in the Field" means graduates who beginning within six months after a student completes the applicable educational program are gainfully employed, whose employment has been reported, and for whom the institution has documented verification of employment. For occupations for which the state requires passing an examination, the six months period begins after the announcement of the examination results for the first examination available after a student completes an applicable educational program.
- "Placement Rate Employed in the Field" is calculated by dividing the number of graduates gainfully employed in the field by the number of graduates available for employment.

Published: December 1, 2018



SCHOOL PERFORMANCE FACT SHEET 2016 & 2017 CALENDAR YEARS

AAS in OCCUPATIONAL THERAPY ASSISTANT 1874 hours, 82 weeks

- "Number of Graduates Taking Exam" is the number of graduates who took the first available exam in the reported calendar year.
- "First Available Exam Date" is the date for the first available exam after a student completed a program.
- "Passage Rate" is calculated by dividing the number of graduates who passed the exam by the number of graduates who took the reported licensing exam.
- "Number Who Passed First Available Exam" is the number of graduates who took and passed the first available licensing exam after completing the program.
- "Salary" is as reported by graduate or graduate's employer.
- "No Salary Information Reported" is the number of graduates for whom, after making reasonable attempts, the school was not able to obtain salary information.



SCHOOL PERFORMANCE FACT SHEET 2016 & 2017 CALENDAR YEARS

AAS in OCCUPATIONAL THERAPY ASSISTANT 1874 hours, 82 weeks

STUDENT'S RIGHT TO CANCEL

You have the right to cancel your program of instruction, without any penalty or obligations, through attendance at the first session or the seventh (7) calendar day after enrollment, whichever is later. After the end of the cancellation period, you also have the right to stop school at any time; and you have the right to receive a pro rata refund if you have completed 60 percent or less of the hours scheduled in the current payment period in your program through the last day of attendance.

Cancellation of this agreement can occur up to: _

Date

- 1) Cancellation may occur when the student provides a written notice of cancellation at the following address: CBD College, 3699 Wilshire Blvd., Fourth Floor, Los Angeles, CA 90010. This can be done by mail or by hand delivery.
- 2) The written notice of cancellation, if sent by mail, is effective when deposited in the mail properly addressed with proper postage.
- 3) The written notice of cancellation need not take any particular form and, however expressed, it is effective if it shows that the student no longer wishes to be bound by the Enrollment Agreement.
- 4) If the Enrollment Agreement is cancelled the school will refund the student any money he/she paid, less a registration or administration fee not to exceed \$75.00, and less any deduction for equipment not returned in good condition, within 45 days after the notice of cancellation is received.
- 5) Cancellations due to denial of an applicant: If an applicant is denied enrollment by the institution, or if a prospective international student has his/her visa application denied, a full refund of all tuition and fees paid will be made to the applicant.
- 6) Cancellations due to program cancellation: If the institution cancels a program subsequent to a student's enrollment, the institution will refund all monies paid by the student.
- 7) Cancellation Prior to the Start of Class or No Show: If an applicant accepted by the institution cancels prior to the start of scheduled classes or never attends class (no-show), the institution will refund all monies paid, less a registration or administration fee not to exceed \$75.00.
- 8) Cancellation after the start of class: The policy for students who cancel after the start of the class are stated in the foregoing No. 1 of this section.

|--|



SCHOOL PERFORMANCE FACT SHEET 2016 & 2017 CALENDAR YEARS PHARMACY TECHNICIAN 720 hours, 36 weeks

On-Time Completion Rates (Graduation Rates)

Includes data for the two calendar years prior to reporting

Calendar	Number of Students	Students	Number of	On-time
Year	Who Began the	Available for	On-Time	Completion
Iear	Program	Graduation	Graduates	Rate
2016	56	56	34	61%
2017	43	43	11	26%

Student's Initials: _____ Date: _____ Initial only after you have had sufficient time to read and understand the information.

Students Completing Within 150% of the Published Program Length

Calendar Year	Number of Students Who Began the Program	Students Available for Graduation	150% Graduates	150% Completion Rate
2016	56	56	44	78%
2017	43	43	42	98%

Student's Initials: _____ Date: _____ Initial only after you have had sufficient time to read and understand the information.



SCHOOL PERFORMANCE FACT SHEET 2016 & 2017 CALENDAR YEARS PHARMACY TECHNICIAN 720 hours, 36 weeks

Job Placement Rates

Includes data for the two calendar years prior to reporting

Because of the change in the Bureau's reporting regulations, which became effective on July 14, 2016, this institution was not required to collect the data for its 2016 and prior graduates.

Calendar Year	Number of Students Who Began Program	Number of On-Time Graduates	Available for	Graduates Employed in the Field	Placement Rate % Employed in the Field
2016	N/A	N/A	N/A	N/A	N/A
2017	43	11	43	33	78%

You may obtain from the institution a list of the employment positions determined to be in the field for which a student received education and training. You can obtain this information from Career Services Department.

<u>Gainfully Employed Categories</u> <u>Includes data for the two calendar years prior to reporting</u>

Because of the change in the Bureau's reporting regulations, which became effective on July 14, 2016, this institution was not required to collect the data for its 2016 and prior graduates.

Calendar Year	Graduate Employed in the Field 20-29 Hours Per Week	Graduates Employed in the Field at Least 30 Hours Per Week	Total Graduates Employed in the Field
2016	N/A	N/A	N/A
2017	2	31	33

Part-Time vs. Full-Time Employment

Published: December 1, 2018



SCHOOL PERFORMANCE FACT SHEET 2016 & 2017 CALENDAR YEARS PHARMACY TECHNICIAN 720 hours, 36 weeks

Single Position vs. Concurrent Aggregated Position

Calendar Year		Graduates Employed in the Field in Concurrent Aggregated Positions	
2016	N/A	N/A	N/A
2017	33	0	33

Self-Employed / Freelance Positions

Calendar Year	Graduates Employed who are Self- Employed or Working Freelance	Total Graduates Employed in the Field
2016	N/A	N/A
2017	0	0

Institutional Employment

Calendar Year	Graduates Employed in the Field who are Employed by the Institution, an Employer Owned by the Institution, or an Employer who Shares Ownership with the Institution.	Total Graduates Employed in the Field
2016	N/A	N/A
2017	0	0

Student's Initials: _____ Date: _____ Initial only after you have had sufficient time to read and understand the information.

Published: December	1,	2018	
---------------------	----	------	--



SCHOOL PERFORMANCE FACT SHEET 2016 & 2017 CALENDAR YEARS PHARMACY TECHNICIAN

720 hours, 36 weeks

License Examination Passage Rates - Not Applicable

(includes data for the two calendar years prior to reporting)

It is not currently mandatory in state of California that graduates take any licensing or credentialing examination upon successful program completion.

Calendar Year	Number of Graduates in Calendar Year	Number of Graduates Taking Exam	Number Who Passed First Available Exam	Number Who Failed First Available Exam	Passage Rate
2016	N/A	N/A	N/A	N/A	N/A
2017	N/A	N/A	N/A	N/A	N/A

Student's Initials: _____ Date: ___

Initial only after you have had sufficient time to read and understand the information.

Salary and Wage Information

(includes data for the two calendar years prior to reporting)

Because of the change in the Bureau's reporting regulations, which became effective on July 14, 2016, this institution was not required to collect the data for its 2016 and prior graduates.

Annual salary and wages reported for graduates employed in the field.

Calendar	Graduates	Graduates	\$10,001	\$20,001	\$25,001	\$30,001	\$35,001	No Salary
Year	Available for	Employed	-	-	-	-	-	Information
Iear	Employment	in Field	\$15,000	\$25 <i>,</i> 000	\$30,000	\$35,000	\$40,000	Reported
2016	N/A	N/A	N/A	N/A	N/A	N/A	N/A	N/A
2017	43	33	2	20	9	0	0	2

A list of sources used to substantiate salary disclosures is available from the school. You can obtain this information from the Career Services Department.

Student's Initials: _____ Date: _____

Initial only after you have had sufficient time to read and understand the information.

Published: December 1, 2018 www.cbd.edu



Page 5 of 9

SCHOOL PERFORMANCE FACT SHEET 2016 & 2017 CALENDAR YEARS PHARMACY TECHNICIAN 720 hours, 36 weeks

Cost of Educational Program

Total charges for the program for students completing on-time in 2017: **\$12,174.00**. Additional charges may be incurred if the program is not completed on-time.

Student's Initials: _____ Date: _____ Initial only after you have had sufficient time to read and understand the information.

Most recent three	The percentage of	The average amount	The percentage of
year cohort default	enrolled students	of federal student	graduates in 2017
rate, as reported by	in 2017 receiving	loan debt of 2017	with federal
the United State	federal student	graduates who took	student loans as
Department of	loans, in the	out federal student	calculated by the
Education. ¹	program.	loans at this	institution.
		institution, in the	
		program.	
4.5	98%	\$7,916.00	98%

Federal Student Loan Debt

¹The percentage of students who defaulted on their federal student loans is called the Cohort Default Rate (CDR). It shows the percentage of this school's students who were more than 270 days (9 months) behind on their federal student loans within three years of when the first payment was due. This is the most recent CDR reported by the U.S. Department of Education.

Student's Initials: _____ Date: _____ Initial only after you have had sufficient time to read and understand the information.

www.cbd.edu

Published: December 1, 2018



SCHOOL PERFORMANCE FACT SHEET 2016 & 2017 CALENDAR YEARS PHARMACY TECHNICIAN 720 hours, 36 weeks

This fact sheet is filed with the Bureau for Private Postsecondary Education. Regardless of any information you may have relating to completion rates, placement rates, starting salaries, or license exam passage rates, this fact sheet contains the information as calculated pursuant to state law.

Any questions a student may have regarding this fact sheet that have not been satisfactorily answered by the institution may be directed to the Bureau for Private Postsecondary Education at 2535 Capitol Oaks Drive, Suite 400, Sacramento, CA 95833, www.bppe.ca.gov, toll-free telephone number (888) 370-7589 or by fax (916) 263-1897.

Student Name - Print

Student Signature

Date

School Official

Date

Published: December 1, 2018

www.cbd.edu

Page 6 of 9

Surgical Technology | Pharmacy Technician | AAS in Diagnostic Medical Sonography Medical Assistant | AAS in Physical Therapist Assistant | AAS in Occupational Therapy Assistant Dental Assistant | AAS in Magnetic Resonance Imaging | Magnetic Resonance Imaging



SCHOOL PERFORMANCE FACT SHEET 2016 & 2017 CALENDAR YEARS PHARMACY TECHNICIAN 720 hours, 36 weeks

Definitions

- "Number of Students Who Began the Program" means the number of students who began a program who were scheduled to complete the program within 100% of the published program length within the reporting calendar year and excludes all students who cancelled during the cancellation period.
- "Students Available for Graduation" is the number of students who began the program minus the number of students who have died, been incarcerated, or been called to active military duty.
- "Number of On-time Graduates" is the number of students who completed the program within 100% of the published program length within the reporting calendar year.
- "On-time Completion Rate" is the number of on-time graduates divided by the number of students available for graduation.
- "150% Graduates" is the number of students who completed the program within 150% of the program length (includes on-time graduates).
- "150% Completion Rate" is the number of students who completed the program in the reported calendar year within 150% of the published program length, including on-time graduates, divided by the number of students available for graduation.
- "Graduates Available for Employment" means the number of graduates minus the number of graduates unavailable for employment.
- "Graduates Unavailable for Employment" means the graduates who, after graduation, die, become incarcerated, are called to active military duty, are international students that leave the United States or do not have a visa allowing employment in the United States, or are continuing their education in an accredited or bureau-approved postsecondary institution.
- "Graduates Employed in the Field" means graduates who beginning within six months after a student completes the applicable educational program are gainfully employed, whose employment has been reported, and for whom the institution has documented verification of employment. For occupations for which the state requires passing an examination, the six months period begins after the announcement of the examination results for the first examination available after a student completes an applicable educational program.
- "Placement Rate Employed in the Field" is calculated by dividing the number of graduates gainfully employed in the field by the number of graduates available for employment.



SCHOOL PERFORMANCE FACT SHEET 2016 & 2017 CALENDAR YEARS PHARMACY TECHNICIAN 720 hours, 36 weeks

- "Number of Graduates Taking Exam" is the number of graduates who took the first available exam in the reported calendar year.
- "First Available Exam Date" is the date for the first available exam after a student completed a program.
- "Passage Rate" is calculated by dividing the number of graduates who passed the exam by the number of graduates who took the reported licensing exam.
- "Number Who Passed First Available Exam" is the number of graduates who took and passed the first available licensing exam after completing the program.
- "Salary" is as reported by graduate or graduate's employer.
- "No Salary Information Reported" is the number of graduates for whom, after making reasonable attempts, the school was not able to obtain salary information.



SCHOOL PERFORMANCE FACT SHEET 2016 & 2017 CALENDAR YEARS PHARMACY TECHNICIAN 720 hours, 36 weeks

STUDENT'S RIGHT TO CANCEL

You have the right to cancel your program of instruction, without any penalty or obligations, through attendance at the first session or the seventh (7) calendar day after enrollment, whichever is later. After the end of the cancellation period, you also have the right to stop school at any time; and you have the right to receive a pro rata refund if you have completed 60 percent or less of the hours scheduled in the current payment period in your program through the last day of attendance.

Cancellation of this agreement can occur up to: _

Date

- 1) Cancellation may occur when the student provides a written notice of cancellation at the following address: CBD College, 3699 Wilshire Blvd., Fourth Floor, Los Angeles, CA 90010. This can be done by mail or by hand delivery.
- 2) The written notice of cancellation, if sent by mail, is effective when deposited in the mail properly addressed with proper postage.
- 3) The written notice of cancellation need not take any particular form and, however expressed, it is effective if it shows that the student no longer wishes to be bound by the Enrollment Agreement.
- 4) If the Enrollment Agreement is cancelled the school will refund the student any money he/she paid, less a registration or administration fee not to exceed \$75.00, and less any deduction for equipment not returned in good condition, within 45 days after the notice of cancellation is received.
- 5) Cancellations due to denial of an applicant: If an applicant is denied enrollment by the institution, or if a prospective international student has his/her visa application denied, a full refund of all tuition and fees paid will be made to the applicant.
- 6) Cancellations due to program cancellation: If the institution cancels a program subsequent to a student's enrollment, the institution will refund all monies paid by the student.
- 7) Cancellation Prior to the Start of Class or No Show: If an applicant accepted by the institution cancels prior to the start of scheduled classes or never attends class (no-show), the institution will refund all monies paid, less a registration or administration fee not to exceed \$75.00.
- 8) Cancellation after the start of class: The policy for students who cancel after the start of the class are stated in the foregoing No. 1 of this section.

Published: December 1, 2018	www.cbd.edu	Page 9 of 9



SCHOOL PERFORMANCE FACT SHEET 2016 & 2017 CALENDAR YEARS

AAS in PHYSICAL THERAPIST ASSISTANT 1820 hours, 81 weeks

On-Time Completion Rates (Graduation Rates)

Includes data for the two calendar years prior to reporting

Calendar Year	Number of Students Who Began the Program	Students Available for Graduation	Number of On-Time Graduates	On-time Completion Rate
2016	52	52	38	73%
2017	58	58	38	66%

Student's Initials: _____ Date: _____

Initial only after you have had sufficient time to read and understand the information.

Students Completing Within 150% of the Published Program Length

Calendar Year	Number of Students Who Began the Program	Students Available for Graduation	150% Graduates	150% Completion Rate
2016	52	52	40	77%
2017	58	58	39	67%

Student's Initials: _____ Date: _____ Initial only after you have had sufficient time to read and understand the information.

Published: December 1, 2018

www.cbd.edu

Surgical Technology | Pharmacy Technician | AAS in Diagnostic Medical Sonography Medical Assistant | AAS in Physical Therapist Assistant | AAS in Occupational Therapy Assistant Dental Assistant | AAS in Magnetic Resonance Imaging | Magnetic Resonance Imaging



SCHOOL PERFORMANCE FACT SHEET 2016 & 2017 CALENDAR YEARS

AAS in PHYSICAL THERAPIST ASSISTANT 1820 hours, 81 weeks

Job Placement Rates

Includes data for the two calendar years prior to reporting

Because of the change in the Bureau's reporting regulations, which became effective on July 14, 2016, this institution was not required to collect the data for its 2016 and prior graduates.

Calendar Year	Number of Students Who Began Program	Number of On-Time Graduates	Available for	Graduates Employed in the Field	Placement Rate % Employed in the Field
2016	N/A	N/A	N/A	N/A	N/A
2017	58	38	39	21	54%

You may obtain from the institution a list of the employment positions determined to be in the field for which a student received education and training. You can obtain this information from Career Services Department.

<u>Gainfully Employed Categories</u> <u>Includes data for the two calendar years prior to reporting</u>

Because of the change in the Bureau's reporting regulations, which became effective on July 14, 2016, this institution was not required to collect the data for its 2016 and prior graduates.

Calendar Year	Graduate Employed in the Field 20-29 Hours Per Week	Graduates Employed in the Field at Least 30 Hours Per Week	Total Graduates Employed in the Field
2016	N/A	N/A	N/A
2017	9	12	21

Part-Time vs. Full-Time Employment

Published: December 1, 2018

www.cbd.edu

Surgical Technology | Pharmacy Technician | AAS in Diagnostic Medical Sonography Medical Assistant | AAS in Physical Therapist Assistant | AAS in Occupational Therapy Assistant Dental Assistant | AAS in Magnetic Resonance Imaging | Magnetic Resonance Imaging



SCHOOL PERFORMANCE FACT SHEET 2016 & 2017 CALENDAR YEARS

AAS in PHYSICAL THERAPIST ASSISTANT 1820 hours, 81 weeks

Single Position vs. Concurrent Aggregated Position

Calendar Year		Graduates Employed in the Field in Concurrent Aggregated Positions	
2016	N/A	N/A	N/A
2017	21	0	21

Self-Employed / Freelance Positions

Calendar Year	Graduates Employed who are Self- Employed or Working Freelance	Total Graduates Employed in the Field
2016	N/A	N/A
2017	0	0

Institutional Employment

	<u>1/</u>	
Calendar Year	Graduates Employed in the Field who are Employed by the Institution, an Employer Owned by the Institution, or an Employer who Shares Ownership with the Institution.	Total Graduates Employed in the Field
2016	N/A	N/A
2017	0	0

Student's Initials: _____ Date: _____ Initial only after you have had sufficient time to read and understand the information.



SCHOOL PERFORMANCE FACT SHEET 2016 & 2017 CALENDAR YEARS

AAS in PHYSICAL THERAPIST ASSISTANT 1820 hours, 81 weeks

License Examination Passage Rates

(includes data for the two calendar years prior to reporting)

Calendar Year	Number of Graduates in Calendar Year	Number of Graduates Taking Exam	Number Who Passed First Available Exam	Number Who Failed First Available Exam	Passage Rate
2016	38	34	21	13	62%
2017	39	33	31	2	94%

Student's Initials: _____ Date: _____

Initial only after you have had sufficient time to read and understand the information.

<u>Salary and Wage Information</u> (*includes data for the two calendar years prior to reporting*)

Because of the change in the Bureau's reporting regulations, which became effective on July 14, 2016, this institution was not required to collect the data for its 2016 and prior graduates.

Annual salary and wages reported for graduates employed in the field.

Calendar Year	Graduates Available for Employment		\$20,001 - \$25,000	\$25,001 - \$30,000	\$30,001 - \$35,000	\$50,001 - \$55,000
2016	N/A	N/A	N/A	N/A	N/A	N/A
2017	39	21	1	3	4	1

Published: December 1, 2018

www.cbd.edu

Page 4 of 10

Surgical Technology | Pharmacy Technician | AAS in Diagnostic Medical Sonography Medical Assistant | AAS in Physical Therapist Assistant | AAS in Occupational Therapy Assistant Dental Assistant | AAS in Magnetic Resonance Imaging | Magnetic Resonance Imaging



SCHOOL PERFORMANCE FACT SHEET 2016 & 2017 CALENDAR YEARS

AAS in PHYSICAL THERAPIST ASSISTANT 1820 hours, 81 weeks

Calendar	\$55,001	\$60,001	\$65,001	\$70,001	\$75,001	No Salary
	-	-	-	-	-	Information
Year	\$60,000	\$65,000	\$70,000	\$75,000	\$80,000	Reported
2016	N/A	N/A	N/A	N/A	N/A	N/A
2017	1	8	2	1	1	0

A list of sources used to substantiate salary disclosures is available from the school. You can obtain this information from the Career Services Department.

Student's Initials: _____ Date: _____

Initial only after you have had sufficient time to read and understand the information.



Page 6 of 10

SCHOOL PERFORMANCE FACT SHEET 2016 & 2017 CALENDAR YEARS

AAS in PHYSICAL THERAPIST ASSISTANT 1820 hours, 81 weeks

Cost of Educational Program

Total charges for the program for students completing on-time in 2017: \$49,945.00. Additional charges may be incurred if the program is not completed on-time.

Student's Initials: _____ Date: _____ Initial only after you have had sufficient time to read and understand the information.

Most recent three	The percentage of	The average amount	The percentage of
year cohort default	enrolled students	of federal student	graduates in 2017
rate, as reported by	in 2017 receiving	loan debt of 2017	with federal
the United State	federal student	graduates who took	student loans as
Department of	loans, in the	out federal student	calculated by the
Education. ¹	program.	loans at this	institution.
	1 0	institution, in the	
		program.	
4.5	86%	\$19,126.00	89%

Federal Student Loan Debt

¹The percentage of students who defaulted on their federal student loans is called the Cohort Default Rate (CDR). It shows the percentage of this school's students who were more than 270 days (9 months) behind on their federal student loans within three years of when the first payment was due. This is the most recent CDR reported by the U.S. Department of Education.

> Student's Initials: _____ Date: _____ Initial only after you have had sufficient time to read and understand the information.

www.cbd.edu

Published: December 1, 2018



SCHOOL PERFORMANCE FACT SHEET 2016 & 2017 CALENDAR YEARS

AAS in PHYSICAL THERAPIST ASSISTANT 1820 hours, 81 weeks

This fact sheet is filed with the Bureau for Private Postsecondary Education. Regardless of any information you may have relating to completion rates, placement rates, starting salaries, or license exam passage rates, this fact sheet contains the information as calculated pursuant to state law.

Any questions a student may have regarding this fact sheet that have not been satisfactorily answered by the institution may be directed to the Bureau for Private Postsecondary Education at 2535 Capitol Oaks Drive, Suite 400, Sacramento, CA 95833, www.bppe.ca.gov, toll-free telephone number (888) 370-7589 or by fax (916) 263-1897.

Student Name - Print

Student Signature

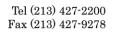
Date

Date

School Official

www.cbd.edu

Page 7 of 10





SCHOOL PERFORMANCE FACT SHEET 2016 & 2017 CALENDAR YEARS

AAS in PHYSICAL THERAPIST ASSISTANT 1820 hours, 81 weeks

Definitions

- "Number of Students Who Began the Program" means the number of students who began a program who were scheduled to complete the program within 100% of the published program length within the reporting calendar year and excludes all students who cancelled during the cancellation period.
- "Students Available for Graduation" is the number of students who began the program minus the number of students who have died, been incarcerated, or been called to active military duty.
- "Number of On-time Graduates" is the number of students who completed the program within 100% of the published program length within the reporting calendar year.
- "On-time Completion Rate" is the number of on-time graduates divided by the number of students available for graduation.
- "150% Graduates" is the number of students who completed the program within 150% of the program length (includes on-time graduates).
- "150% Completion Rate" is the number of students who completed the program in the reported calendar year within 150% of the published program length, including on-time graduates, divided by the number of students available for graduation.
- "Graduates Available for Employment" means the number of graduates minus the number of graduates unavailable for employment.
- "Graduates Unavailable for Employment" means the graduates who, after graduation, die, become incarcerated, are called to active military duty, are international students that leave the United States or do not have a visa allowing employment in the United States, or are continuing their education in an accredited or bureau-approved postsecondary institution.
- "Graduates Employed in the Field" means graduates who beginning within six months after a student completes the applicable educational program are gainfully employed, whose employment has been reported, and for whom the institution has documented verification of employment. For occupations for which the state requires passing an examination, the six months period begins after the announcement of the examination results for the first examination available after a student completes an applicable educational program.
- "Placement Rate Employed in the Field" is calculated by dividing the number of graduates gainfully employed in the field by the number of graduates available for employment.

Published: December 1, 2018



SCHOOL PERFORMANCE FACT SHEET 2016 & 2017 CALENDAR YEARS

AAS in PHYSICAL THERAPIST ASSISTANT 1820 hours, 81 weeks

- "Number of Graduates Taking Exam" is the number of graduates who took the first available exam in the reported calendar year.
- "First Available Exam Date" is the date for the first available exam after a student completed a program.
- "Passage Rate" is calculated by dividing the number of graduates who passed the exam by the number of graduates who took the reported licensing exam.
- "Number Who Passed First Available Exam" is the number of graduates who took and passed the first available licensing exam after completing the program.
- "Salary" is as reported by graduate or graduate's employer.
- "No Salary Information Reported" is the number of graduates for whom, after making reasonable attempts, the school was not able to obtain salary information.



SCHOOL PERFORMANCE FACT SHEET 2016 & 2017 CALENDAR YEARS

AAS in PHYSICAL THERAPIST ASSISTANT 1820 hours, 81 weeks

STUDENT'S RIGHT TO CANCEL

You have the right to cancel your program of instruction, without any penalty or obligations, through attendance at the first session or the seventh (7) calendar day after enrollment, whichever is later. After the end of the cancellation period, you also have the right to stop school at any time; and you have the right to receive a pro rata refund if you have completed 60 percent or less of the hours scheduled in the current payment period in your program through the last day of attendance.

Cancellation of this agreement can occur up to: _

Date

- 1) Cancellation may occur when the student provides a written notice of cancellation at the following address: CBD College, 3699 Wilshire Blvd., Fourth Floor, Los Angeles, CA 90010. This can be done by mail or by hand delivery.
- 2) The written notice of cancellation, if sent by mail, is effective when deposited in the mail properly addressed with proper postage.
- 3) The written notice of cancellation need not take any particular form and, however expressed, it is effective if it shows that the student no longer wishes to be bound by the Enrollment Agreement.
- 4) If the Enrollment Agreement is cancelled the school will refund the student any money he/she paid, less a registration or administration fee not to exceed \$75.00, and less any deduction for equipment not returned in good condition, within 45 days after the notice of cancellation is received.
- 5) Cancellations due to denial of an applicant: If an applicant is denied enrollment by the institution, or if a prospective international student has his/her visa application denied, a full refund of all tuition and fees paid will be made to the applicant.
- 6) Cancellations due to program cancellation: If the institution cancels a program subsequent to a student's enrollment, the institution will refund all monies paid by the student.
- 7) Cancellation Prior to the Start of Class or No Show: If an applicant accepted by the institution cancels prior to the start of scheduled classes or never attends class (no-show), the institution will refund all monies paid, less a registration or administration fee not to exceed \$75.00.
- 8) Cancellation after the start of class: The policy for students who cancel after the start of the class are stated in the foregoing No. 1 of this section.

Published: December 1, 2018



SCHOOL PERFORMANCE FACT SHEET CALENDAR YEARS 2016 & 2017 SURGICAL TECHNOLOGY 1520 hours, 61 weeks

On-Time Completion Rates (Graduation Rates)

Includes data for the two calendar years prior to reporting

Calendar	Number of Students	Students	Number of	On-time
Year	Who Began the	Available for	On-Time	Completion
rear	Program	Graduation	Graduates	Rate
2016	84	84	16	19%
2017	70	70	1	1%

Student's Initials: _____ Date: _____ Initial only after you have had sufficient time to read and understand the information.

Students Completing Within 150% of the Published Program Length

Calendar Year	Number of Students Who Began the Program	Students Available for Graduation	150% Graduates	150% Completion Rate
2016	84	84	60	71%
2017	70	70	46	69%

Student's Initials: _____ Date: _____ Initial only after you have had sufficient time to read and understand the information.

www.cbd.edu

Page 1 of 10



SCHOOL PERFORMANCE FACT SHEET CALENDAR YEARS 2016 & 2017 SURGICAL TECHNOLOGY 1520 hours, 61 weeks

Job Placement Rates

Includes data for the two calendar years prior to reporting

Because of the change in the Bureau's reporting regulations, which became effective on July 14, 2016, this institution was not required to collect the data for its 2016 and prior graduates.

Calendar Year	Number of Students Who Began Program	Number of On-Time Graduates	Available for	Graduates Employed in the Field	Placement Rate % Employed in the Field
2016	N/A	N/A	N/A	N/A	N/A
2017	70	1	46	21	46%

You may obtain from the institution a list of the employment positions determined to be in the field for which a student received education and training. You can obtain this information from Career Services Department.

<u>Gainfully Employed Categories</u> <u>Includes data for the two calendar years prior to reporting</u>

Because of the change in the Bureau's reporting regulations, which became effective on July 14, 2016, this institution was not required to collect the data for its 2016 and prior graduates.

Calendar Year	Graduate Employed in the FieldGraduates Employed in the Field at Least 3020-29 Hours Per WeekHours Per Week		Total Graduates Employed in the Field
2016	N/A	N/A	N/A
2017	8	13	21

Part-Time vs. Full-Time Employment

Published: December 1, 2018

www.cbd.edu

Page 2 of 10



SCHOOL PERFORMANCE FACT SHEET CALENDAR YEARS 2016 & 2017 SURGICAL TECHNOLOGY 1520 hours, 61 weeks

Single Position vs. Concurrent Aggregated Position

Calendar Year		Graduates Employed in the Field in Concurrent Aggregated Positions	
2016	N/A	N/A	N/A
2017	21	0	0

Self-Employed / Freelance Positions

Calendar Year	Graduates Employed who are Self- Employed or Working Freelance	Total Graduates Employed in the Field
2016	N/A	N/A
2017	0	0

Institutional Employment

Calendar Year	Graduates Employed in the Field who are Employed by the Institution, an Employer Owned by the Institution, or an Employer who Shares Ownership with the Institution.	Total Graduates Employed in the Field
2016	N/A	N/A
2017	0	0

Student's Initials: _____ Date: _____ Initial only after you have had sufficient time to read and understand the information.

Published: December	1,	2018
---------------------	----	------

www.cbd.edu

Page 3 of 10



SCHOOL PERFORMANCE FACT SHEET CALENDAR YEARS 2016 & 2017 SURGICAL TECHNOLOGY 1520 hours, 61 weeks

<u>License Examination Passage Rates – Not Applicable</u> (*includes data for the two calendar years prior to reporting*)

It is not currently mandatory in state of California that graduates take any licensing or credentialing examination upon successful program completion.

Calendar Year	Number of Graduates in Calendar Year	Number of Graduates Taking Exam	Number Who Passed First Available Exam	Number Who Failed First Available Exam	Passage Rate
2016	N/A	N/A	N/A	N/A	N/A
2017	N/A	N/A	N/A	N/A	N/A

Student's Initials: _____ Date: _____

Initial only after you have had sufficient time to read and understand the information.

<u>Salary and Wage Information</u> (*includes data for the two calendar years prior to reporting*)

Because of the change in the Bureau's reporting regulations, which became effective on July 14, 2016, this institution was not required to collect the data for its 2016 and prior graduates.

Annual salary and wages reported for graduates employed in the field.

Calendar	Graduates	Graduates	\$15,001	\$20,001	\$25,001	\$30,001
Year	Available for	Employed	-	-	-	-
Ieal	Employment	in Field	\$20,000	\$25,000	\$30,000	\$35,000
2016	N/A	N/A	N/A	N/A	N/A	N/A
2017	68	21	6	2	1	1

Published: December 1, 2018

www.cbd.edu

Page 4 of 10



SCHOOL PERFORMANCE FACT SHEET CALENDAR YEARS 2016 & 2017 SURGICAL TECHNOLOGY 1520 hours, 61 weeks

Calendar Year	\$35,001 - \$40,000	\$40,001 - \$45,000	\$45,001 - \$50,000	\$50,001 - \$55,000	No Salary Information Reported
2016	N/A	N/A	N/A	N/A	N/A
2017	4	1	2	4	0

A list of sources used to substantiate salary disclosures is available from the school. You can obtain this information from the Career Services Department.

Student's Initials: _____ Date: ____

Initial only after you have had sufficient time to read and understand the information.

Published: December 1, 2018

www.cbd.edu



SCHOOL PERFORMANCE FACT SHEET CALENDAR YEARS 2016 & 2017 SURGICAL TECHNOLOGY 1520 hours, 61 weeks

Cost of Educational Program

Total charges for the program for students completing on-time in 2017: \$25,789.00. Additional charges may be incurred if the program is not completed on-time.

Student's Initials: _____ Date: _____ Initial only after you have had sufficient time to read and understand the information.

Most recent three	The percentage of	The average amount	The percentage of
year cohort default	enrolled students	of federal student	graduates in 2017
rate, as reported by	in 2017 receiving	loan debt of 2017	with federal
the United State	federal student	graduates who took	student loans as
Department of	loans, in the	out federal student	calculated by the
Education. ¹	program.	loans at this	institution.
		institution, in the	
		program.	
4.5	97%	\$14,520.00	95%

Federal Student Loan Debt

¹The percentage of students who defaulted on their federal student loans is called the Cohort Default Rate (CDR). It shows the percentage of this school's students who were more than 270 days (9 months) behind on their federal student loans within three years of when the first payment was due. This is the most recent CDR reported by the U.S. Department of Education.

> Student's Initials: _____ Date: _____ Initial only after you have had sufficient time to read and understand the information.

Published: December 1, 2018	www.cbd.edu	Page 6 of 10



SCHOOL PERFORMANCE FACT SHEET CALENDAR YEARS 2016 & 2017 SURGICAL TECHNOLOGY 1520 hours, 61 weeks

This fact sheet is filed with the Bureau for Private Postsecondary Education. Regardless of any information you may have relating to completion rates, placement rates, starting salaries, or license exam passage rates, this fact sheet contains the information as calculated pursuant to state law.

Any questions a student may have regarding this fact sheet that have not been satisfactorily answered by the institution may be directed to the Bureau for Private Postsecondary Education at 2535 Capitol Oaks Drive, Suite 400, Sacramento, CA 95833, www.bppe.ca.gov, toll-free telephone number (888) 370-7589 or by fax (916) 263-1897.

Student Name - Print

Student Signature

Date

School Official

Date

Published: December 1, 2018

www.cbd.edu

Page 7 of 10



SCHOOL PERFORMANCE FACT SHEET CALENDAR YEARS 2016 & 2017 SURGICAL TECHNOLOGY 1520 hours, 61 weeks

Definitions

- "Number of Students Who Began the Program" means the number of students who began a program who were scheduled to complete the program within 100% of the published program length within the reporting calendar year and excludes all students who cancelled during the cancellation period.
- "Students Available for Graduation" is the number of students who began the program minus the number of students who have died, been incarcerated, or been called to active military duty.
- "Number of On-time Graduates" is the number of students who completed the program within 100% of the published program length within the reporting calendar year.
- "On-time Completion Rate" is the number of on-time graduates divided by the number of students available for graduation.
- "150% Graduates" is the number of students who completed the program within 150% of the program length (includes on-time graduates).
- "150% Completion Rate" is the number of students who completed the program in the reported calendar year within 150% of the published program length, including on-time graduates, divided by the number of students available for graduation.
- "Graduates Available for Employment" means the number of graduates minus the number of graduates unavailable for employment.
- "Graduates Unavailable for Employment" means the graduates who, after graduation, die, become incarcerated, are called to active military duty, are international students that leave the United States or do not have a visa allowing employment in the United States, or are continuing their education in an accredited or bureau-approved postsecondary institution.
- "Graduates Employed in the Field" means graduates who beginning within six months after a student completes the applicable educational program are gainfully employed, whose employment has been reported, and for whom the institution has documented verification of employment. For occupations for which the state requires passing an examination, the six months period begins after the announcement of the examination results for the first examination available after a student completes an applicable educational program.
- "Placement Rate Employed in the Field" is calculated by dividing the number of graduates gainfully employed in the field by the number of graduates available for employment.

Published: December 1, 2018	www.cbd.edu	Page 8 of 10
Surgical Technology	Pharmacy Technician AAS in Diagnostic Medical Sonography	



SCHOOL PERFORMANCE FACT SHEET CALENDAR YEARS 2016 & 2017 SURGICAL TECHNOLOGY 1520 hours, 61 weeks

- "Number of Graduates Taking Exam" is the number of graduates who took the first available exam in the reported calendar year.
- "First Available Exam Date" is the date for the first available exam after a student completed a program.
- "Passage Rate" is calculated by dividing the number of graduates who passed the exam by the number of graduates who took the reported licensing exam.
- "Number Who Passed First Available Exam" is the number of graduates who took and passed the first available licensing exam after completing the program.
- "Salary" is as reported by graduate or graduate's employer.
- "No Salary Information Reported" is the number of graduates for whom, after making reasonable attempts, the school was not able to obtain salary information.



SCHOOL PERFORMANCE FACT SHEET CALENDAR YEARS 2016 & 2017 SURGICAL TECHNOLOGY 1520 hours, 61 weeks

STUDENT'S RIGHT TO CANCEL

You have the right to cancel your program of instruction, without any penalty or obligations, through attendance at the first session or the seventh (7) calendar day after enrollment, whichever is later. After the end of the cancellation period, you also have the right to stop school at any time; and you have the right to receive a pro rata refund if you have completed 60 percent or less of the hours scheduled in the current payment period in your program through the last day of attendance.

Cancellation of this agreement can occur up to: ____

Date

- 1) Cancellation may occur when the student provides a written notice of cancellation at the following address: CBD College, 3699 Wilshire Blvd., Fourth Floor, Los Angeles, CA 90010. This can be done by mail or by hand delivery.
- 2) The written notice of cancellation, if sent by mail, is effective when deposited in the mail properly addressed with proper postage.
- 3) The written notice of cancellation need not take any particular form and, however expressed, it is effective if it shows that the student no longer wishes to be bound by the Enrollment Agreement.
- 4) If the Enrollment Agreement is cancelled the school will refund the student any money he/she paid, less a registration or administration fee not to exceed \$75.00, and less any deduction for equipment not returned in good condition, within 45 days after the notice of cancellation is received.
- 5) Cancellations due to denial of an applicant: If an applicant is denied enrollment by the institution, or if a prospective international student has his/her visa application denied, a full refund of all tuition and fees paid will be made to the applicant.
- 6) Cancellations due to program cancellation: If the institution cancels a program subsequent to a student's enrollment, the institution will refund all monies paid by the student.
- 7) Cancellation Prior to the Start of Class or No Show: If an applicant accepted by the institution cancels prior to the start of scheduled classes or never attends class (no-show), the institution will refund all monies paid, less a registration or administration fee not to exceed \$75.00.
- 8) Cancellation after the start of class: The policy for students who cancel after the start of the class are stated in the foregoing No. 1 of this section.

Published: December 1, 2018	www.cbd.edu	Page 10 of 10
G : 1 m		