2016-2017

San Francisco School Performance Fact Sheets

© GENERAL ASSEMBLY

225 Bush Street 5th Floor San Francisco, CA 94104

(415) 592-6885 https://generalassemb.ly/

Cost of Educational Program

Total Charges for the program for students completing on-time in year of 2017: \$3,950 Total Charges may be higher for students that do not complete on-time.

Student's Initials _	Date	Initial only after you have had sufficient time
		to read and understand the information.

Rev. Date: 9/10/2018

Page 1 of 7

Federal Aid

Students at General Assembly are not eligible for federal student loans. The U.S. Department of Education has determined that this institution does not meet the criteria that would allow its students to participate in federal aid programs.

Student's Initials _	Date	Initial only after you have had sufficient time
_		to read and understand the information.

On-time Completion Rates (Graduation rates)

(includes data for the two calendar years prior to reporting)

Calendar Year	Number of Students Who Began the Program ¹	Students Available for Graduation ²	Number of On-time Graduates ³	On-time Completion Rate ⁴
2016	228	228	190	83%
2017	294	294	244	83%

Job Placement Rates

(includes data for the two calendar years prior to reporting)

Calendar Year	Number of Students Who Began the Program ¹	Number of On-Time Graduates ³	Graduates Available for Employment ⁷	Graduates Employed in the Field ⁹	Placement Rate % Employed in the Field ¹⁰
2016	-	-	-	-	-
2017	-	-	-	-	-

Not applicable. This program does not lead to employment.

If you have any questions about how the data reflected on the above charts was gathered, if you want a list of employment positions determined to be within the field for any specific program for which statistics are reported above, or if you want a list of objective sources of information used to substantiate the salary disclosure reported above, please speak with an Admissions Producer.

CA

Rev. Date: 9/10/2018 Page 2 of 7

Gainful employment categories

(includes data for the two calendar years prior to reporting)

Part Time vs. Full Time Employment

Calendar Year	Graduates Employed in the field 20 to 29 hours per week	Graduates Employed in the field at least 30 hour per week	Total Graduates Employed in the Field
2016	-	-	-
2017	-	-	-

Not applicable. This program does not lead to employment.

Single Position vs. Concurrent Aggregated Positions

Calendar Year	Graduates Employed in field in a single position	Graduates Employed in the field an concurrent aggregated positions	Total Graduates Employed in the Field
2016	-	-	-
2017	-	-	-

Not applicable. This program does not lead to employment.

Self-Employed/Freelance Positions

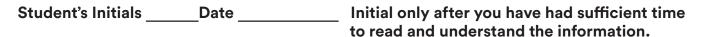
Calendar Year	Graduates Employed who are self-employed or working freelance	Total Graduates Employed in the Field
2016	-	-
2017	-	-

Not applicable. This program does not lead to employment.

Institutional Employment

Year Graduates Employed who are employed by this institution, an employer owned by the institution, or an employer who shares ownership with the institution		Total Graduates Employed in the Field
2016	-	-
2017	-	-

Not applicable. This program does not lead to employment.



License Examination Passage Rates

(includes data for the two calendar years prior to reporting)

Calendar Year	First Available Exam Date 14	No of Graduates in Calendar Year	No. of Graduates Taking Exam ¹³	No. who Passed First Available Exam 16	No. who Failed First Available Exam	Passage Rate 15
2016	-	-	-	-	-	-
2017	-	-	-	-	-	-

Rev. Date: 9/10/2018

Page 3 of 7

educational goals.

Student's Initials

Date

Initial only after you have had sufficient time

Not applicable. This course does not have any licensure examinations as part of its

Salary and Wage Information

Calendar Year	Graduates Available for Employment ⁷	Graduates Employed in the Field ⁹	Annual Salary Reported by Graduates Employed in the Field ¹¹
2016	-	-	-
2017	-	-	-

to read and understand the information.

Not applicable. This program does not lead to employment.

Student's Initials	Date	Initial only after you have had sufficient time
		to read and understand the information.

If you have any questions about how the data reflected on the above charts was gathered, if you want a list of employment positions determined to be within the field for any specific program for which statistics are reported above, or if you want a list of objective sources of information used to substantiate the salary disclosure reported above, please speak with an Admissions Producer.

This fact sheet is filed with the Bureau for Private Postsecondary Education. Regardless of any information you may have relating to completion rates, placement rates, starting salaries, or license exam passage rates, this fact sheet contains the information as calculated pursuant to state law.

Rev. Date: 9/10/2018 Page 4 of 7

Any questions a student may have regarding this fact sheet that have not been satisfactorily answered by the institution may be directed to the Bureau for Private Postsecondary Education at 2535 Capitol Oaks Drive, Suite 400, Sacramento, CA 95833, www.bppe.ca.gov, toll-free telephone number (888) 370-7589 or by fax (916) 263-1897.

I have read and understand this School Performance Fact Sheet. The School Performance Fact Sheet was reviewed and discussed with a school official prior to signing an enrollment agreement.

Printed Name of Student		
Signature of Student	Date	
Signature and Title of School Official	Date	



Definitions

¹ Number of Students Who Began the Program

The number of students who began a program who were scheduled to complete the program within 100% of the published program length within the reporting calendar year and excludes all students who canceled during the cancellation period

Rev. Date: 9/10/2018

Page 5 of 7

² Students Available for Graduation

The number of students who began the program minus the number of students who have died, been incarcerated, or been called to active military duty

³ Number of On-Time Graduates

The number of students who completed the program within 100% of the published program length within the reporting calendar year

⁴ On-Time Completion Rate

The number of on-time graduates divided by the number of students available for graduation

5 150% Graduates

The number of students who completed the program within 150% of the program length (includes on-time graduates) — not applicable for GA.

⁶ 150% Completion Rate

The number of students who completed the program in the reported calendar year within 150% of the published program length, including on-time graduates, divided by the number of students available for graduation - not applicable for GA.

⁷ Graduates Available for Employment

The number of graduates minus the number of graduates unavailable for employment

8 Graduates Unavailable for Employment

The graduates who, after graduation, die, become incarcerated, are called to active military duty, are international students that leave the United States or do not have a visa allowing employment in the United States, or are continuing their education in an accredited or bureau-approved postsecondary institution

⁹ Graduates Employed in the Field

Graduates who beginning within six months after a student completes the applicable educational program are gainfully employed, whose employment has been reported, and for whom the institution has documented verification of employment. For occupations for which the state requires passing an examination, the six month period begins after the announcement of the examination results for the first examination available after a student completes an applicable educational program

10 Placement Rate Employed in the Field

Calculated by dividing the number of graduates gainfully employed in the field by the number of graduates available for employment

Rev. Date: 9/10/2018

Page 6 of 7

11 Salary

As reported by the graduate or graduate's employer

¹² No Salary Information Reported

The number of graduates for whom, after making reasonable attempts, the school was not able to obtain salary information

¹³ Number of Graduates Taking Exam

The number of graduates who took the first available exam in the reported calendar year not applicable for GA

¹⁴ First Available Exam Date

The date for the first available exam after a student completed a program - not applicable for GA

¹⁵ Passage Rate

The rate calculated by dividing the number of graduates who passed the exam by the number of graduates who took the reported licensing exam - not applicable for GA

¹⁶ Number Who Passed First Available Exam

The number of graduates who took and passed the first available licensing exam after completing the program - not applicable for GA

Student's Right to Cancel

1. Cancellation occurs when the student provides a written notice of cancellation at the address of attendance stated on the enrollment agreement. This can be done by email or by hand delivery. The written notice of cancellation, if sent by mail, is effective when deposited in the mail properly addressed with proper postage.

Rev. Date: 9/10/2018

Page 7 of 7

- 2. The written notice of cancellation need not take any particular form and, however expressed, it is effective if it shows that the student no longer wishes to be bound by the Enrollment Agreement.
- 3. You have the right to cancel your course of instruction, without any penalty or obligation, through attendance at the first class session (the Course Start Date on p. 1 of Enrollment Agreement) or seven days after enrollment (the execution date of Enrollment Agreement), whichever comes later.
- 4. If the Enrollment Agreement is canceled, the school will refund any money he/she paid, less the registration and course materials received by the student within 30 days after the notice of cancellation is received.

Student's Initials _	Date	Initial only after you have had sufficient time
		to read and understand the information.

Cost of Educational Program

Total Charges for the program for students completing on-time in year of 2017: \$3,950 Total Charges may be higher for students that do not complete on-time.

Student's Initials _	Date	Initial only after you have had sufficient time
		to read and understand the information.

Rev. Date: 9/11/2018

Page 1 of 7

Federal Aid

Students at General Assembly are not eligible for federal student loans. The U.S. Department of Education has determined that this institution does not meet the criteria that would allow its students to participate in federal aid programs.

Student's Initials _	Date	Initial only after you have had sufficient time
_		to read and understand the information.

On-time Completion Rates (Graduation rates)

(includes data for the two calendar years prior to reporting)

Calendar Year	Number of Students Who Began the Program ¹	Students Available for Graduation ²	Number of On-time Graduates ³	On-time Completion Rate ⁴
2016	-	-	-	-
2017	22	22	20	91%

Job Placement Rates

(includes data for the two calendar years prior to reporting)

Calendar Year	Number of Students Who Began the Program ¹	Number of On-Time Graduates ³	Graduates Available for Employment ⁷	Graduates Employed in the Field ⁹	Placement Rate % Employed in the Field ¹⁰
2016	-	-	-	-	-
2017	-	-	-	-	-

Not applicable. This program does not lead to employment.

If you have any questions about how the data reflected on the above charts was gathered, if you want a list of employment positions determined to be within the field for any specific program for which statistics are reported above, or if you want a list of objective sources of information used to substantiate the salary disclosure reported above, please speak with an Admissions Producer.

GA

Rev. Date: 9/11/2018 Page 2 of 7

Gainful employment categories

(includes data for the two calendar years prior to reporting)

Part Time vs. Full Time Employment

Calendar Year	Graduates Employed in the field 20 to 29 hours per week	Graduates Employed in the field at least 30 hour per week	Total Graduates Employed in the Field
2016	-	-	-
2017	-	-	-

Not applicable. This program does not lead to employment.

Single Position vs. Concurrent Aggregated Positions

Calendar Year	Graduates Employed in field in a single position	Graduates Employed in the field an concurrent aggregated positions	Total Graduates Employed in the Field
2016	-	-	-
2017	-	-	-

Not applicable. This program does not lead to employment.

Self-Employed/Freelance Positions

Calendar Year	Graduates Employed who are self-employed or working freelance	Total Graduates Employed in the Field
2016	-	-
2017	-	-

Not applicable. This program does not lead to employment.

Institutional Employment

Calendar Year	Graduates Employed who are employed by this institution, an employer owned by the institution, or an employer who shares ownership with the institution	Total Graduates Employed in the Field
2016	-	-
2017	-	-

Not applicable. This program does not lead to employment.



License Examination Passage Rates

(includes data for the two calendar years prior to reporting)

Calendar Year	First Available Exam Date 14	No of Graduates in Calendar Year	No. of Graduates Taking Exam ¹³	No. who Passed First Available Exam ¹⁶	No. who Failed First Available Exam	Passage Rate ¹⁵
2016	-	-	-	-	-	-
2017	-	-	-	-	-	-

Rev. Date: 9/11/2018

Page 3 of 7

Not applicable. This co educational goals.	urse does not have a	ny licensure examinations as part of its
Student's Initials	Date	Initial only after you have had sufficient time to read and understand the information.

Salary and Wage Information

Calendar Year	Graduates Available for Employment ⁷	Graduates Employed in the Field ⁹	Annual Salary Reported by Graduates Employed in the Field ¹¹
2016	-	-	-
2017	-	-	-

Not applicable. This program does not lead to employment.

Student's Initials	Date	Initial only after you have had sufficient time
		to read and understand the information.

If you have any questions about how the data reflected on the above charts was gathered, if you want a list of employment positions determined to be within the field for any specific program for which statistics are reported above, or if you want a list of objective sources of information used to substantiate the salary disclosure reported above, please speak with an Admissions Producer.

^{*}This program is new. Therefore, the number of students who graduate, the number of students who are placed, or the starting salary you can earn after finishing the educational program are unknown at this time. Information regarding general salary and placement statistics may be available from government sources or from the institution, but is not equivalent to actual performance data.

Rev. Date: 9/11/2018 Page 4 of 7

This program began on June 18, 2017. The estimated date of availability for two calendar years of data on this program is December 1, 2019. If you have any questions about how the data reflected on the above charts was gathered, please speak with an Admissions Producer.

This fact sheet is filed with the Bureau for Private Postsecondary Education. Regardless of any information you may have relating to completion rates, placement rates, starting salaries, or license exam passage rates, this fact sheet contains the information as calculated pursuant to state law.

Any questions a student may have regarding this fact sheet that have not been satisfactorily answered by the institution may be directed to the Bureau for Private Postsecondary Education at 2535 Capitol Oaks Drive, Suite 400, Sacramento, CA 95833, www.bppe.ca.gov, toll-free telephone number (888) 370-7589 or by fax (916) 263-1897.

I have read and understand this School Performance Fact Sheet. The School Performance Fact Sheet was reviewed and discussed with a school official prior to signing an enrollment agreement.

Printed Name of Student		
Signature of Student	Date	
Signature and Title of School Official	Date	

Rev. Date: 9/11/2018 Page 5 of 7

Definitions

¹ Number of Students Who Began the Program

The number of students who began a program who were scheduled to complete the program within 100% of the published program length within the reporting calendar year and excludes all students who canceled during the cancellation period

² Students Available for Graduation

The number of students who began the program minus the number of students who have died, been incarcerated, or been called to active military duty

³ Number of On-Time Graduates

The number of students who completed the program within 100% of the published program length within the reporting calendar year

⁴ On-Time Completion Rate

The number of on-time graduates divided by the number of students available for graduation

5 150% Graduates

The number of students who completed the program within 150% of the program length (includes on-time graduates) — not applicable for GA.

⁶ 150% Completion Rate

The number of students who completed the program in the reported calendar year within 150% of the published program length, including on-time graduates, divided by the number of students available for graduation - not applicable for GA.

⁷ Graduates Available for Employment

The number of graduates minus the number of graduates unavailable for employment

8 Graduates Unavailable for Employment

The graduates who, after graduation, die, become incarcerated, are called to active military duty, are international students that leave the United States or do not have a visa allowing employment in the United States, or are continuing their education in an accredited or bureau-approved postsecondary institution

⁹ Graduates Employed in the Field

Graduates who beginning within six months after a student completes the applicable educational program are gainfully employed, whose employment has been reported, and for whom the institution has documented verification of employment. For occupations for which the state requires passing an examination, the six month period begins after the announcement of the examination results for the first examination available after a student completes an applicable educational program

Rev. Date: 9/11/2018 Page 6 of 7

¹⁰ Placement Rate Employed in the Field

Calculated by dividing the number of graduates gainfully employed in the field by the number of graduates available for employment

11 Salary

As reported by the graduate or graduate's employer

¹² No Salary Information Reported

The number of graduates for whom, after making reasonable attempts, the school was not able to obtain salary information

¹³ Number of Graduates Taking Exam

The number of graduates who took the first available exam in the reported calendar year not applicable for GA

¹⁴ First Available Exam Date

The date for the first available exam after a student completed a program - not applicable for GA

¹⁵ Passage Rate

The rate calculated by dividing the number of graduates who passed the exam by the number of graduates who took the reported licensing exam - not applicable for GA

¹⁶ Number Who Passed First Available Exam

The number of graduates who took and passed the first available licensing exam after completing the program - not applicable for GA

Student's Right to Cancel

1. Cancellation occurs when the student provides a written notice of cancellation at the address of attendance stated on the enrollment agreement. This can be done by email or by hand delivery. The written notice of cancellation, if sent by mail, is effective when deposited in the mail properly addressed with proper postage.

Rev. Date: 9/11/2018

Page 7 of 7

- 2. The written notice of cancellation need not take any particular form and, however expressed, it is effective if it shows that the student no longer wishes to be bound by the Enrollment Agreement.
- 3. You have the right to cancel your course of instruction, without any penalty or obligation, through attendance at the first class session (the Course Start Date on p. 1 of Enrollment Agreement) or seven days after enrollment (the execution date of Enrollment Agreement), whichever comes later.
- 4. If the Enrollment Agreement is canceled, the school will refund any money he/she paid, less the registration and course materials received by the student within 30 days after the notice of cancellation is received.

Student's Initials Date		Initial only after you have had sufficient time
		to read and understand the information.

Cost of Educational Program

Total Charges for the program for students completing on-time in year of 2017: \$1,250 Total Charges may be higher for students that do not complete on-time.

Student's Initials _	Date	Initial only after you have had sufficient time
		to read and understand the information.

Rev. Date: 9/10/2018

Page 1 of 7

Federal Aid

Students at General Assembly are not eligible for federal student loans. The U.S. Department of Education has determined that this institution does not meet the criteria that would allow its students to participate in federal aid programs.

Student's Initials _	Date	Initial only after you have had sufficient time
_		to read and understand the information.

On-time Completion Rates (Graduation rates)

(includes data for the two calendar years prior to reporting)

Calendar Year	Number of Students Who Began the Program ¹	Students Available for Graduation ²	Number of On-time Graduates ³	On-time Completion Rate ⁴
2016	60	60	24	40%
2017	130	130	70	54%

Job Placement Rates

(includes data for the two calendar years prior to reporting)

Calendar Year	Number of Students Who Began the Program ¹	Number of On-Time Graduates 3	Graduates Available for Employment ⁷	Graduates Employed in the Field ⁹	Placement Rate % Employed in the Field ¹⁰
2016	-	-	-	-	-
2017	-	-	-	-	-

Not applicable. This program does not lead to employment.

If you have any questions about how the data reflected on the above charts was gathered, if you want a list of employment positions determined to be within the field for any specific program for which statistics are reported above, or if you want a list of objective sources of information used to substantiate the salary disclosure reported above, please speak with an Admissions Producer.

San Francisco School Performance Fact Sheet (2016-2017) Data Analysis Circuit (40 hours)

Gainful employment categories

(includes data for the two calendar years prior to reporting)

Part Time vs. Full Time Employment

Calendar Year	Graduates Employed in the field 20 to 29 hours per week	Graduates Employed in the field at least 30 hour per week	Total Graduates Employed in the Field
2016	-	-	-
2017	-	-	-

Rev. Date: 9/10/2018

Page 2 of 7

Not applicable. This program does not lead to employment.

Single Position vs. Concurrent Aggregated Positions

Calendar Year	Graduates Employed in field in a single position	Graduates Employed in the field an concurrent aggregated positions	Total Graduates Employed in the Field
2016	-	-	-
2017	-	-	-

Not applicable. This program does not lead to employment.

Self-Employed/Freelance Positions

Calendar Year	Graduates Employed who are self-employed or working freelance	Total Graduates Employed in the Field
2016	-	-
2017	-	-

Not applicable. This program does not lead to employment.

Institutional Employment

Year Graduates Employed who are employed by this institution, an employer owned by the institution, or an employer who shares ownership with the institution		Total Graduates Employed in the Field
2016	-	-
2017	-	-

Not applicable. This program does not lead to employment.

Student's Initials	Date	Initial only after you ha	ve had sufficient time
		to read and understand	the information.

License Examination Passage Rates

(includes data for the two calendar years prior to reporting)

Calendar Year	First Available Exam Date ¹⁴	No of Graduates in Calendar Year	No. of Graduates Taking Exam ¹³	No. who Passed First Available Exam 16	No. who Failed First Available Exam	Passage Rate 15
2016	-	-	-	-	-	-
2017	-	-	-	-	-	-

Rev. Date: 9/10/2018

Page 3 of 7

Not applicable. This course does not have any licensure examinations as part of its educational goals.

Student's Initials	Date	Initial only after you have had sufficient time
		to read and understand the information.

Salary and Wage Information

Calendar Year	Graduates Available for Employment ⁷	Graduates Employed in the Field ⁹	Annual Salary Reported by Graduates Employed in the Field ¹¹
2016	-	-	-
2017	_	_	_

Not applicable. This program does not lead to employment.

Student's Initials	Date	Initial only after you have had sufficient time
		to read and understand the information.

If you have any questions about how the data reflected on the above charts was gathered, if you want a list of employment positions determined to be within the field for any specific program for which statistics are reported above, or if you want a list of objective sources of information used to substantiate the salary disclosure reported above, please speak with an Admissions Producer.

This fact sheet is filed with the Bureau for Private Postsecondary Education. Regardless of any information you may have relating to completion rates, placement rates, starting salaries, or license exam passage rates, this fact sheet contains the information as calculated pursuant to state law.

San Francisco School Performance Fact Sheet (2016-2017) Rev. Date: 9/10/2018

Any questions a student may have regarding this fact sheet that have not been satisfactorily answered by the institution may be directed to the Bureau for Private Postsecondary Education at 2535 Capitol Oaks Drive, Suite 400, Sacramento, CA 95833, www.bppe.ca.gov, tollfree telephone number (888) 370-7589 or by fax (916) 263-1897.

Page 4 of 7

I have read and understand this School Performance Fact Sheet. The School Performance Fact Sheet was reviewed and discussed with a school official prior to signing an enrollment agreement.

Printed Name of Student		
Signature of Student	Date	
Signature and Title of School Official	Date	



Definitions

¹ Number of Students Who Began the Program

The number of students who began a program who were scheduled to complete the program within 100% of the published program length within the reporting calendar year and excludes all students who canceled during the cancellation period

Rev. Date: 9/10/2018

Page 5 of 7

² Students Available for Graduation

The number of students who began the program minus the number of students who have died, been incarcerated, or been called to active military duty

³ Number of On-Time Graduates

The number of students who completed the program within 100% of the published program length within the reporting calendar year

⁴ On-Time Completion Rate

The number of on-time graduates divided by the number of students available for graduation

5 150% Graduates

The number of students who completed the program within 150% of the program length (includes on-time graduates) — not applicable for GA.

⁶ 150% Completion Rate

The number of students who completed the program in the reported calendar year within 150% of the published program length, including on-time graduates, divided by the number of students available for graduation - not applicable for GA.

⁷ Graduates Available for Employment

The number of graduates minus the number of graduates unavailable for employment

8 Graduates Unavailable for Employment

The graduates who, after graduation, die, become incarcerated, are called to active military duty, are international students that leave the United States or do not have a visa allowing employment in the United States, or are continuing their education in an accredited or bureau-approved postsecondary institution

⁹ Graduates Employed in the Field

Graduates who beginning within six months after a student completes the applicable educational program are gainfully employed, whose employment has been reported, and for whom the institution has documented verification of employment. For occupations for which the state requires passing an examination, the six month period begins after the announcement of the examination results for the first examination available after a student completes an applicable educational program

¹⁰ Placement Rate Employed in the Field

Calculated by dividing the number of graduates gainfully employed in the field by the number of graduates available for employment

Rev. Date: 9/10/2018

Page 6 of 7

11 Salary

As reported by the graduate or graduate's employer

¹² No Salary Information Reported

The number of graduates for whom, after making reasonable attempts, the school was not able to obtain salary information

¹³ Number of Graduates Taking Exam

The number of graduates who took the first available exam in the reported calendar yearnot applicable for GA

¹⁴ First Available Exam Date

The date for the first available exam after a student completed a program - not applicable for GA

¹⁵ Passage Rate

The rate calculated by dividing the number of graduates who passed the exam by the number of graduates who took the reported licensing exam - not applicable for GA

¹⁶ Number Who Passed First Available Exam

The number of graduates who took and passed the first available licensing exam after completing the program - not applicable for GA

Student's Right to Cancel

1. Cancellation occurs when the student provides a written notice of cancellation at the address of attendance stated on the enrollment agreement. This can be done by email or by hand delivery. The written notice of cancellation, if sent by mail, is effective when deposited in the mail properly addressed with proper postage.

Rev. Date: 9/10/2018

Page 7 of 7

- 2. The written notice of cancellation need not take any particular form and, however expressed, it is effective if it shows that the student no longer wishes to be bound by the Enrollment Agreement.
- 3. You have the right to cancel your course of instruction, without any penalty or obligation, through attendance at the first class session (the Course Start Date on p. 1 of Enrollment Agreement) or seven days after enrollment (the execution date of Enrollment Agreement), whichever comes later.
- 4. If the Enrollment Agreement is canceled, the school will refund any money he/she paid, less the registration and course materials received by the student within 30 days after the notice of cancellation is received.

Student's Initials _	Date	Initial only after you have had sufficient time
		to read and understand the information.

GA

Cost of Educational Program

Total Charges for the program for students completing on-time in year of 2017: \$3,950 Total Charges may be higher for students that do not complete on-time.

Student's Initials _	Date	Initial only after you have had sufficient time
		to read and understand the information.

Rev. Date: 9/10/2018

Page 1 of 7

Federal Aid

Students at General Assembly are not eligible for federal student loans. The U.S. Department of Education has determined that this institution does not meet the criteria that would allow its students to participate in federal aid programs.

Student's Initials _	Date	Initial only after you have had sufficient time
		to read and understand the information.

On-time Completion Rates (Graduation rates)

(includes data for the two calendar years prior to reporting)

Calendar Year	Number of Students Who Began the Program ¹	Students Available for Graduation ²	Number of On-time Graduates ³	On-time Completion Rate ⁴
2016	230	230	193	84%
2017	196	196	166	85%

Job Placement Rates

(includes data for the two calendar years prior to reporting)

Calendar Year	Number of Students Who Began the Program ¹	Number of On-Time Graduates ³	Graduates Available for Employment ⁷	Graduates Employed in the Field ⁹	Placement Rate % Employed in the Field ¹⁰
2016	-	-	-	-	-
2017	-	-	-	-	-

Not applicable. This program does not lead to employment.

If you have any questions about how the data reflected on the above charts was gathered, if you want a list of employment positions determined to be within the field for any specific program for which statistics are reported above, or if you want a list of objective sources of information used to substantiate the salary disclosure reported above, please speak with an Admissions Producer.

GA

Rev. Date: 9/10/2018 Page 2 of 7

Gainful employment categories

(includes data for the two calendar years prior to reporting)

Part Time vs. Full Time Employment

Calendar Year	Graduates Employed in the field 20 to 29 hours per week	Graduates Employed in Total Graduate the field Employed at least 30 hour in the Field per week	
2016	-	-	-
2017	-	-	-

Not applicable. This program does not lead to employment.

Single Position vs. Concurrent Aggregated Positions

Calendar Year	Graduates Employed in field in a single position	Graduates Employed in the field an concurrent aggregated positions	Total Graduates Employed in the Field
2016	-	-	-
2017	-	-	-

Not applicable. This program does not lead to employment.

Self-Employed/Freelance Positions

Calendar Year	Graduates Employed who are self-employed or working freelance	Total Graduates Employed in the Field
2016	-	-
2017	-	-

Not applicable. This program does not lead to employment.

Institutional Employment

Calendar Graduates Employed who are employed by this institution, an employer owned by the institution, or an employer who shares ownership with the institution		Total Graduates Employed in the Field
2016	-	-
2017	-	-

Not applicable. This program does not lead to employment.



CA

Rev. Date: 9/10/2018 Page 3 of 7

License Examination Passage Rates

(includes data for the two calendar years prior to reporting)

Calendar Year	First Available Exam Date 14	No of Graduates in Calendar Year	No. of Graduates Taking Exam ¹³	No. who Passed First Available Exam 16	No. who Failed First Available Exam	Passage Rate ¹⁵
2016	-	-	-	-	-	-
2017	-	-	-	-	-	-

Not applicable. This educational goals.	course does n	ot have any licensure examinations as part of its
Student's Initials	Date	Initial only after you have had sufficient time to read and understand the information.

Salary and Wage Information

Calenda Year	ar Graduates Available for Employment ⁷	Graduates Employed in the Field ⁹	Annual Salary Reported by Graduates Employed in the Field ¹¹
2016	-	-	-
2017	-	-	-

Not applicable. This program does not lead to employment.

Student's Initials	Date	Initial only after you have had sufficient time	
		to read and understand the information.	

If you have any questions about how the data reflected on the above charts was gathered, if you want a list of employment positions determined to be within the field for any specific program for which statistics are reported above, or if you want a list of objective sources of information used to substantiate the salary disclosure reported above, please speak with an Admissions Producer.

This fact sheet is filed with the Bureau for Private Postsecondary Education. Regardless of any information you may have relating to completion rates, placement rates, starting salaries, or license exam passage rates, this fact sheet contains the information as calculated pursuant to state law.

San Francisco School Performance Fact Sheet (2016-2017) Rev. Date: 9/10/2018

Any questions a student may have regarding this fact sheet that have not been satisfactorily answered by the institution may be directed to the Bureau for Private Postsecondary Education at 2535 Capitol Oaks Drive, Suite 400, Sacramento, CA 95833, www.bppe.ca.gov, tollfree telephone number (888) 370-7589 or by fax (916) 263-1897.

Page 4 of 7

I have read and understand this School Performance Fact Sheet. The School Performance Fact Sheet was reviewed and discussed with a school official prior to signing an enrollment agreement.

Printed Name of Student		
Signature of Student	Date	
Signature and Title of School Official	Date	

CA

Rev. Date: 9/10/2018 Page 5 of 7

Definitions

¹ Number of Students Who Began the Program

The number of students who began a program who were scheduled to complete the program within 100% of the published program length within the reporting calendar year and excludes all students who canceled during the cancellation period

² Students Available for Graduation

The number of students who began the program minus the number of students who have died, been incarcerated, or been called to active military duty

³ Number of On-Time Graduates

The number of students who completed the program within 100% of the published program length within the reporting calendar year

⁴ On-Time Completion Rate

The number of on-time graduates divided by the number of students available for graduation

5 150% Graduates

The number of students who completed the program within 150% of the program length (includes on-time graduates) — not applicable for GA.

⁶ 150% Completion Rate

The number of students who completed the program in the reported calendar year within 150% of the published program length, including on-time graduates, divided by the number of students available for graduation - not applicable for GA.

⁷ Graduates Available for Employment

The number of graduates minus the number of graduates unavailable for employment

8 Graduates Unavailable for Employment

The graduates who, after graduation, die, become incarcerated, are called to active military duty, are international students that leave the United States or do not have a visa allowing employment in the United States, or are continuing their education in an accredited or bureau-approved postsecondary institution

⁹ Graduates Employed in the Field

Graduates who beginning within six months after a student completes the applicable educational program are gainfully employed, whose employment has been reported, and for whom the institution has documented verification of employment. For occupations for which the state requires passing an examination, the six month period begins after the announcement of the examination results for the first examination available after a student completes an applicable educational program

Rev. Date: 9/10/2018 Page 6 of 7

¹⁰ Placement Rate Employed in the Field

Calculated by dividing the number of graduates gainfully employed in the field by the number of graduates available for employment

11 Salary

As reported by the graduate or graduate's employer

¹² No Salary Information Reported

The number of graduates for whom, after making reasonable attempts, the school was not able to obtain salary information

¹³ Number of Graduates Taking Exam

The number of graduates who took the first available exam in the reported calendar yearnot applicable for GA

¹⁴ First Available Exam Date

The date for the first available exam after a student completed a program - not applicable for GA

¹⁵ Passage Rate

The rate calculated by dividing the number of graduates who passed the exam by the number of graduates who took the reported licensing exam - not applicable for GA

¹⁶ Number Who Passed First Available Exam

The number of graduates who took and passed the first available licensing exam after completing the program - not applicable for GA

Student's Right to Cancel

1. Cancellation occurs when the student provides a written notice of cancellation at the address of attendance stated on the enrollment agreement. This can be done by email or by hand delivery. The written notice of cancellation, if sent by mail, is effective when deposited in the mail properly addressed with proper postage.

Rev. Date: 9/10/2018

Page 7 of 7

- 2. The written notice of cancellation need not take any particular form and, however expressed, it is effective if it shows that the student no longer wishes to be bound by the Enrollment Agreement.
- 3. You have the right to cancel your course of instruction, without any penalty or obligation, through attendance at the first class session (the Course Start Date on p. 1 of Enrollment Agreement) or seven days after enrollment (the execution date of Enrollment Agreement), whichever comes later.
- 4. If the Enrollment Agreement is canceled, the school will refund any money he/she paid, less the registration and course materials received by the student within 30 days after the notice of cancellation is received.

Student's Initials _	Date	Initial only after you have had sufficient time
		to read and understand the information.

San Francisco School Performance Fact Sheet (2016-2017) Data Science Remote (60 hours)

Cost of Educational Program

Total Charges for the program for students completing on-time in year of 2017: \$3,950 Total Charges may be higher for students that do not complete on-time.

Student's Initials _	Date	Initial only after you have had sufficient time
		to read and understand the information.

Rev. Date: 9/11/2018

Page 1 of 7

Federal Aid

Students at General Assembly are not eligible for federal student loans. The U.S. Department of Education has determined that this institution does not meet the criteria that would allow its students to participate in federal aid programs.

Student's Initials _	Date	Initial only after you have had sufficient time
		to read and understand the information.

On-time Completion Rates (Graduation rates)

(includes data for the two calendar years prior to reporting)

Calendar Year	Number of Students Who Began the Program ¹	Students Available for Graduation ²	Number of On-time Graduates ³	On-time Completion Rate ⁴
2016	-	-	-	-
2017	8	8	7	88%

Job Placement Rates

(includes data for the two calendar years prior to reporting)

Calendar Year	Number of Students Who Began the Program ¹	Number of On-Time Graduates 3	Graduates Available for Employment ⁷	Graduates Employed in the Field ⁹	Placement Rate % Employed in the Field ¹⁰
2016	-	-	-	-	-
2017	-	-	-	-	-

Not applicable. This program does not lead to employment.

If you have any questions about how the data reflected on the above charts was gathered, if you want a list of employment positions determined to be within the field for any specific program for which statistics are reported above, or if you want a list of objective sources of information used to substantiate the salary disclosure reported above, please speak with an Admissions Producer.



Rev. Date: 9/11/2018 Page 2 of 7

Gainful employment categories

(includes data for the two calendar years prior to reporting)

Part Time vs. Full Time Employment

Calendar Year	Graduates Employed in the field 20 to 29 hours per week	Graduates Employed in the field at least 30 hour per week	Total Graduates Employed in the Field
2016	-	-	-
2017	-	-	-

Not applicable. This program does not lead to employment.

Single Position vs. Concurrent Aggregated Positions

Calendar Year	Graduates Employed in field in a single position	Graduates Employed in the field an concurrent aggregated positions	Total Graduates Employed in the Field
2016	-	-	-
2017	-	-	-

Not applicable. This program does not lead to employment.

Self-Employed/Freelance Positions

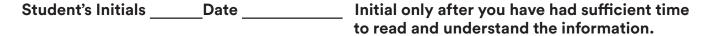
Calendar Year	Graduates Employed who are self-employed or working freelance	Total Graduates Employed in the Field
2016	-	-
2017	-	-

Not applicable. This program does not lead to employment.

Institutional Employment

Calendar Year	Graduates Employed who are employed by this institution, an employer owned by the institution, or an employer who shares ownership with the institution	Total Graduates Employed in the Field
2016	-	-
2017	-	-

Not applicable. This program does not lead to employment.



GA

Rev. Date: 9/11/2018 Page 3 of 7

License Examination Passage Rates

(includes data for the two calendar years prior to reporting)

Calendar Year	First Available Exam Date 14	No of Graduates in Calendar Year	No. of Graduates Taking Exam ¹³	No. who Passed First Available Exam 16	No. who Failed First Available Exam	Passage Rate 15
2016	-	-	-	-	-	-
2017	-	-	-	-	-	-

Not applicable. This ceducational goals.	ourse does not have an	y licensure examinations as part of its
Student's Initials	Date	Initial only after you have had sufficient time to read and understand the information.

Salary and Wage Information

Calendar Year	Graduates Available for Employment ⁷	Graduates Employed in the Field ⁹	Annual Salary Reported by Graduates Employed in the Field ¹¹
2016	-	-	-
2017	-	-	-

Not applicable. This program does not lead to employment.

Student's Initials _	Date	Initial only after you have had sufficient time		
		to read and understand the information.		

If you have any questions about how the data reflected on the above charts was gathered, if you want a list of employment positions determined to be within the field for any specific program for which statistics are reported above, or if you want a list of objective sources of information used to substantiate the salary disclosure reported above, please speak with an Admissions Producer.

^{*}This program is new. Therefore, the number of students who graduate, the number of students who are placed, or the starting salary you can earn after finishing the educational program are unknown at this time. Information regarding general salary and placement statistics may be available from government sources or from the institution, but is not equivalent to actual performance data.

Rev. Date: 9/11/2018 Page 4 of 7

This program began on September 18, 2017. The estimated date of availability for two calendar years of data on this program is December 1, 2019. If you have any questions about how the data reflected on the above charts was gathered, please speak with an Admissions Producer.

This fact sheet is filed with the Bureau for Private Postsecondary Education. Regardless of any information you may have relating to completion rates, placement rates, starting salaries, or license exam passage rates, this fact sheet contains the information as calculated pursuant to state law.

Any questions a student may have regarding this fact sheet that have not been satisfactorily answered by the institution may be directed to the Bureau for Private Postsecondary Education at 2535 Capitol Oaks Drive, Suite 400, Sacramento, CA 95833, www.bppe.ca.gov, tollfree telephone number (888) 370-7589 or by fax (916) 263-1897.

I have read and understand this School Performance Fact Sheet. The School Performance Fact Sheet was reviewed and discussed with a school official prior to signing an enrollment agreement.

Printed Name of Student		
Signature of Student	Date	
Signature and Title of School Official	Date	

CA

Definitions

¹ Number of Students Who Began the Program

The number of students who began a program who were scheduled to complete the program within 100% of the published program length within the reporting calendar year and excludes all students who canceled during the cancellation period

Rev. Date: 9/11/2018

Page 5 of 7

² Students Available for Graduation

The number of students who began the program minus the number of students who have died, been incarcerated, or been called to active military duty

³ Number of On-Time Graduates

The number of students who completed the program within 100% of the published program length within the reporting calendar year

⁴ On-Time Completion Rate

The number of on-time graduates divided by the number of students available for graduation

5 150% Graduates

The number of students who completed the program within 150% of the program length (includes on-time graduates) — not applicable for GA.

⁶ 150% Completion Rate

The number of students who completed the program in the reported calendar year within 150% of the published program length, including on-time graduates, divided by the number of students available for graduation - not applicable for GA.

⁷ Graduates Available for Employment

The number of graduates minus the number of graduates unavailable for employment

8 Graduates Unavailable for Employment

The graduates who, after graduation, die, become incarcerated, are called to active military duty, are international students that leave the United States or do not have a visa allowing employment in the United States, or are continuing their education in an accredited or bureau-approved postsecondary institution

⁹ Graduates Employed in the Field

Graduates who beginning within six months after a student completes the applicable educational program are gainfully employed, whose employment has been reported, and for whom the institution has documented verification of employment. For occupations for which the state requires passing an examination, the six month period begins after the announcement of the examination results for the first examination available after a student completes an applicable educational program

¹⁰ Placement Rate Employed in the Field

Calculated by dividing the number of graduates gainfully employed in the field by the number of graduates available for employment

Rev. Date: 9/11/2018

Page 6 of 7

11 Salary

As reported by the graduate or graduate's employer

¹² No Salary Information Reported

The number of graduates for whom, after making reasonable attempts, the school was not able to obtain salary information

¹³ Number of Graduates Taking Exam

The number of graduates who took the first available exam in the reported calendar yearnot applicable for GA

¹⁴ First Available Exam Date

The date for the first available exam after a student completed a program - not applicable for GA

¹⁵ Passage Rate

The rate calculated by dividing the number of graduates who passed the exam by the number of graduates who took the reported licensing exam - not applicable for GA

¹⁶ Number Who Passed First Available Exam

The number of graduates who took and passed the first available licensing exam after completing the program - not applicable for GA

CA

Student's Right to Cancel

Cancellation occurs when the student provides a written notice of cancellation at the address of attendance stated on the enrollment agreement. This can be done by email or by hand delivery. The written notice of cancellation, if sent by mail, is effective when deposited in the mail properly addressed with proper postage.

Rev. Date: 9/11/2018

Page 7 of 7

- 2. The written notice of cancellation need not take any particular form and, however expressed, it is effective if it shows that the student no longer wishes to be bound by the Enrollment Agreement.
- 3. You have the right to cancel your course of instruction, without any penalty or obligation, through attendance at the first class session (the Course Start Date on p. 1 of Enrollment Agreement) or seven days after enrollment (the execution date of Enrollment Agreement), whichever comes later.
- 4. If the Enrollment Agreement is canceled, the school will refund any money he/she paid, less the registration and course materials received by the student within 30 days after the notice of cancellation is received.

Student's Initials	Date	Initial only after you have had sufficient time
		to read and understand the information.

Cost of Educational Program

Total Charges for the program for students completing on-time in year of 2017: \$15,950 Total Charges may be higher for students that do not complete on-time.

Student's Initials _	Date	Initial only after you have had sufficient time
		to read and understand the information.

Rev. Date: 9/10/2018

Page 1 of 7

Federal Aid

Students at General Assembly are not eligible for federal student loans. The U.S. Department of Education has determined that this institution does not meet the criteria that would allow its students to participate in federal aid programs.

Student's Initials ₋	Date	Initial only after you have had sufficient time
_		to read and understand the information.

On-time Completion Rates (Graduation rates)

(includes data for the two calendar years prior to reporting)

Calendar Year	Number of Students Students Who Available Began the Frogram ¹		Number of On-time Graduates ³	On-time Completion Rate ⁴
2016	53	53	49	92%
2017	87	87	72	83%

Job Placement Rates

(includes data for the two calendar years prior to reporting)

Calendar Year	Number of Students Who Began the Program ¹	Number of On-Time Graduates 3	Graduates Available for Employment ⁷	Graduates Employed in the Field ⁹	Placement Rate % Employed in the Field ¹⁰
2016	53	49	45	30	66.67%
2017	87	72	64	38	59.38%

If you have any questions about how the data reflected on the above charts was gathered, if you want a list of employment positions determined to be within the field for any specific program for which statistics are reported above, or if you want a list of objective sources of information used to substantiate the salary disclosure reported above, please speak with an Admissions Producer.

GA

Rev. Date: 9/10/2018 Page 2 of 7

Gainful employment categories

(includes data for the two calendar years prior to reporting)

Part Time vs. Full Time Employment

Calendar Year	Graduates Employed in the field 20 to 29 hours per week	Graduates Employed in the field at least 30 hour per week	Total Graduates Employed in the Field	
2016	1	29	30	
2017	0	38	38	

Single Position vs. Concurrent Aggregated Positions

	endar 'ear	Graduates Employed in field in a single position	Graduates Employed in the field an concurrent aggregated positions	Total Graduates Employed in the Field	
2	016	30	0	30	
2	2017	38	0	38	

Self-Employed/Freelance Positions

Calendar Year	Graduates Employed who are self-employed or working freelance	Total Graduates Employed in the Field
2016	0	30
2017	2	38

Institutional Employment

Calendar Year	Graduates Employed who are employed by this institution, an employer owned by the institution, or an employer who shares ownership with the institution	Total Graduates Employed in the Field
2016	3	30
2017	1	38

Student's Initials _	Date	Initial only after you have had sufficient tim	ìе
		to read and understand the information.	

Rev. Date: 9/10/2018 Page 3 of 7

License Examination Passage Rates

(includes data for the two calendar years prior to reporting)

Calendar Year	First Available Exam Date 14	No of Graduates in Calendar Year	No. of Graduates Taking Exam ¹³	No. who Passed First Available Exam 16	No. who Failed First Available Exam	Passage Rate ¹⁵
2016	-	-	-	-	-	-
2017	-	-	-	-	-	-

Not applicable. This course does not have any licensure examinations as part of its educational goals.

Student's I	nitials	D	ate	Initial only after you have had sufficient time
				to read and understand the information.
~ .			- •	

Salary and Wage Information

Calendar Year	Graduates Available for Employment ⁷	Gradu- ates Em- ployed in the	es Em- Graduates Employed in the Field ¹¹ oyed						
			\$30,000- 34,999		5,000- 9,999	\$40,0 44,9		\$45,000 49,999	- \$50,000- 54,999
2016	45	30	2		0	0		2	1
2017	64	38	0		0	1		1	2
			\$60,000- 64,999		5,000- 9,999	\$70,0 74,9		\$75,000 79,999	\$80,000- 84,999
2016			1		0	0		0	2
2017			0		0	1		1	0
			\$85,000- 89,999		0,000- 4,999	\$95,0 99,9		\$105,000 109,999	- \$110,000- 114,999
2016			0		1	0		1	1
2017			1		1	2		0	1
				\$120,000- 124,999 \$125,000- 129,999			30,000- 34,999	No Salary Information Reported ¹²	
2016			1	1 0			1	16	
2017			0		1			0	26

Be sure to read all pages of this agreement—it is part of your contract with the school.

Student's Initials _____ Date ____ Initial only after you have had sufficient time

to read and understand the information.

Rev. Date: 9/10/2018 Page 4 of 7

If you have any questions about how the data reflected on the above charts was gathered, if you want a list of employment positions determined to be within the field for any specific program for which statistics are reported above, or if you want a list of objective sources of information used to substantiate the salary disclosure reported above, please speak with an Admissions Producer.

This fact sheet is filed with the Bureau for Private Postsecondary Education. Regardless of any information you may have relating to completion rates, placement rates, starting salaries, or license exam passage rates, this fact sheet contains the information as calculated pursuant to state law.

Any questions a student may have regarding this fact sheet that have not been satisfactorily answered by the institution may be directed to the Bureau for Private Postsecondary Education at 2535 Capitol Oaks Drive, Suite 400, Sacramento, CA 95833, www.bppe.ca.gov, toll-free telephone number (888) 370-7589 or by fax (916) 263-1897.

I have read and understand this School Performance Fact Sheet. The School Performance Fact Sheet was reviewed and discussed with a school official prior to signing an enrollment agreement.

Printed Name of Student		
Signature of Student	Date	
Signature and Title of School Official	Date	

CA

Definitions

¹ Number of Students Who Began the Program

The number of students who began a program who were scheduled to complete the program within 100% of the published program length within the reporting calendar year and excludes all students who canceled during the cancellation period

Rev. Date: 9/10/2018

Page 5 of 7

² Students Available for Graduation

The number of students who began the program minus the number of students who have died, been incarcerated, or been called to active military duty

³ Number of On-Time Graduates

The number of students who completed the program within 100% of the published program length within the reporting calendar year

⁴ On-Time Completion Rate

The number of on-time graduates divided by the number of students available for graduation

5 150% Graduates

The number of students who completed the program within 150% of the program length (includes on-time graduates) — not applicable for GA.

⁶ 150% Completion Rate

The number of students who completed the program in the reported calendar year within 150% of the published program length, including on-time graduates, divided by the number of students available for graduation - not applicable for GA.

⁷ Graduates Available for Employment

The number of graduates minus the number of graduates unavailable for employment

⁸ Graduates Unavailable for Employment

The graduates who, after graduation, die, become incarcerated, are called to active military duty, are international students that leave the United States or do not have a visa allowing employment in the United States, or are continuing their education in an accredited or bureau-approved postsecondary institution

⁹ Graduates Employed in the Field

Graduates who beginning within six months after a student completes the applicable educational program are gainfully employed, whose employment has been reported, and for whom the institution has documented verification of employment. For occupations for which the state requires passing an examination, the six month period begins after the announcement of the examination results for the first examination available after a student completes an applicable educational program

¹⁰ Placement Rate Employed in the Field

Calculated by dividing the number of graduates gainfully employed in the field by the number of graduates available for employment

Rev. Date: 9/10/2018

Page 6 of 7

¹¹ Salary

As reported by the graduate or graduate's employer

¹² No Salary Information Reported

The number of graduates for whom, after making reasonable attempts, the school was not able to obtain salary information

¹³ Number of Graduates Taking Exam

The number of graduates who took the first available exam in the reported calendar yearnot applicable for GA

¹⁴ First Available Exam Date

The date for the first available exam after a student completed a program - not applicable for GA

¹⁵ Passage Rate

The rate calculated by dividing the number of graduates who passed the exam by the number of graduates who took the reported licensing exam - not applicable for GA

¹⁶ Number Who Passed First Available Exam

The number of graduates who took and passed the first available licensing exam after completing the program - not applicable for GA

Student's Right to Cancel

1. Cancellation occurs when the student provides a written notice of cancellation at the address of attendance stated on the enrollment agreement. This can be done by email or by hand delivery. The written notice of cancellation, if sent by mail, is effective when deposited in the mail properly addressed with proper postage.

Rev. Date: 9/10/2018

Page 7 of 7

- 2. The written notice of cancellation need not take any particular form and, however expressed, it is effective if it shows that the student no longer wishes to be bound by the Enrollment Agreement.
- 3. You have the right to cancel your course of instruction, without any penalty or obligation, through attendance at the first class session (the Course Start Date on p. 1 of Enrollment Agreement) or seven days after enrollment (the execution date of Enrollment Agreement), whichever comes later.
- 4. If the Enrollment Agreement is canceled, the school will refund any money he/she paid, less the registration and course materials received by the student within 30 days after the notice of cancellation is received.

Student's Initials Date		Initial only after you have had sufficient time
		to read and understand the information.

Cost of Educational Program

Total Charges for the program for students completing on-time in year of 2017: \$3,950 Total Charges may be higher for students that do not complete on-time.

Student's Initials _	Date	Initial only after you have had sufficient time
		to read and understand the information.

Rev. Date: 9/10/2018

Page 1 of 7

Federal Aid

Students at General Assembly are not eligible for federal student loans. The U.S. Department of Education has determined that this institution does not meet the criteria that would allow its students to participate in federal aid programs.

Student's Initials _	Date	Initial only after you have had sufficient time
_		to read and understand the information.

On-time Completion Rates (Graduation rates)

(includes data for the two calendar years prior to reporting)

Calendar Year	Number of Students Who Began the Program ¹	Students Available for Graduation ²	Number of On-time Graduates ³	On-time Completion Rate ⁴
2016	174	174	161	93%
2017	236	236	209	89%

Job Placement Rates

(includes data for the two calendar years prior to reporting)

Calendar Year	Number of Students Who Began the Program ¹	Number of On-Time Graduates ³	Graduates Available for Employment ⁷	Graduates Employed in the Field ⁹	Placement Rate % Employed in the Field ¹⁰
2016	-	-	-	-	-
2017	-	-	-	-	-

Not applicable. This program does not lead to employment.

If you have any questions about how the data reflected on the above charts was gathered, if you want a list of employment positions determined to be within the field for any specific program for which statistics are reported above, or if you want a list of objective sources of information used to substantiate the salary disclosure reported above, please speak with an Admissions Producer.

CA

Rev. Date: 9/10/2018 Page 2 of 7

Gainful employment categories

(includes data for the two calendar years prior to reporting)

Part Time vs. Full Time Employment

Calendar Year	Graduates Employed in the field 20 to 29 hours per week	Graduates Employed in the field at least 30 hour per week	Total Graduates Employed in the Field	
2016	-	-	-	
2017	-	-	-	

Not applicable. This program does not lead to employment.

Single Position vs. Concurrent Aggregated Positions

Calendar Year	Graduates Employed in field in a single position	Graduates Employed in the field an concurrent aggregated positions	Total Graduates Employed in the Field
2016	-	-	-
2017	-	-	-

Not applicable. This program does not lead to employment.

Self-Employed/Freelance Positions

Calendar Year	Graduates Employed who are self-employed or working freelance	Total Graduates Employed in the Field
2016	-	-
2017	-	-

Not applicable. This program does not lead to employment.

Institutional Employment

Calendar Year	Graduates Employed who are employed by this institution, an employer owned by the institution, or an employer who shares ownership with the institution	Total Graduates Employed in the Field
2016	-	-
2017	-	-

Not applicable. This program does not lead to employment.



GA

Rev. Date: 9/10/2018 Page 3 of 7

License Examination Passage Rates

(includes data for the two calendar years prior to reporting)

Calendar Year	First Available Exam Date 14	No of Graduates in Calendar Year	No. of Graduates Taking Exam ¹³	No. who Passed First Available Exam 16	No. who Failed First Available Exam	Passage Rate ¹⁵
2016	-	-	-	-	-	-
2017	-	-	-	-	-	-

Not applicable. This ceducational goals.	course does not h	ave any licensure examinations as part of its
Student's Initials	Date	Initial only after you have had sufficient time

Salary and Wage Information

Calendar Year	Graduates Available for Employment ⁷	Graduates Employed in the Field ⁹	Annual Salary Reported by Graduates Employed in the Field ¹¹
2016	-	-	-
2017	-	-	-

Not applicable. This program does not lead to employment.

Student's Initials	Date	Initial only after you have had sufficient time
		to read and understand the information.

If you have any questions about how the data reflected on the above charts was gathered, if you want a list of employment positions determined to be within the field for any specific program for which statistics are reported above, or if you want a list of objective sources of information used to substantiate the salary disclosure reported above, please speak with an Admissions Producer.

This fact sheet is filed with the Bureau for Private Postsecondary Education. Regardless of any information you may have relating to completion rates, placement rates, starting salaries, or license exam passage rates, this fact sheet contains the information as calculated pursuant to state law.

Rev. Date: 9/10/2018 Page 4 of 7

Any questions a student may have regarding this fact sheet that have not been satisfactorily answered by the institution may be directed to the Bureau for Private Postsecondary Education at 2535 Capitol Oaks Drive, Suite 400, Sacramento, CA 95833, www.bppe.ca.gov, toll-free telephone number (888) 370-7589 or by fax (916) 263-1897.

I have read and understand this School Performance Fact Sheet. The School Performance Fact Sheet was reviewed and discussed with a school official prior to signing an enrollment agreement.

Printed Name of Student		
Signature of Student	Date	
Signature and Title of School Official	Date	

Digi

Definitions

¹ Number of Students Who Began the Program

The number of students who began a program who were scheduled to complete the program within 100% of the published program length within the reporting calendar year and excludes all students who canceled during the cancellation period

Rev. Date: 9/10/2018

Page 5 of 7

² Students Available for Graduation

The number of students who began the program minus the number of students who have died, been incarcerated, or been called to active military duty

³ Number of On-Time Graduates

The number of students who completed the program within 100% of the published program length within the reporting calendar year

⁴ On-Time Completion Rate

The number of on-time graduates divided by the number of students available for graduation

5 150% Graduates

The number of students who completed the program within 150% of the program length (includes on-time graduates) — not applicable for GA.

⁶ 150% Completion Rate

The number of students who completed the program in the reported calendar year within 150% of the published program length, including on-time graduates, divided by the number of students available for graduation - not applicable for GA.

⁷ Graduates Available for Employment

The number of graduates minus the number of graduates unavailable for employment

8 Graduates Unavailable for Employment

The graduates who, after graduation, die, become incarcerated, are called to active military duty, are international students that leave the United States or do not have a visa allowing employment in the United States, or are continuing their education in an accredited or bureau-approved postsecondary institution

⁹ Graduates Employed in the Field

Graduates who beginning within six months after a student completes the applicable educational program are gainfully employed, whose employment has been reported, and for whom the institution has documented verification of employment. For occupations for which the state requires passing an examination, the six month period begins after the announcement of the examination results for the first examination available after a student completes an applicable educational program

¹⁰ Placement Rate Employed in the Field

Calculated by dividing the number of graduates gainfully employed in the field by the number of graduates available for employment

Rev. Date: 9/10/2018

Page 6 of 7

11 Salary

As reported by the graduate or graduate's employer

¹² No Salary Information Reported

The number of graduates for whom, after making reasonable attempts, the school was not able to obtain salary information

¹³ Number of Graduates Taking Exam

The number of graduates who took the first available exam in the reported calendar year not applicable for GA

¹⁴ First Available Exam Date

The date for the first available exam after a student completed a program - not applicable for GA

¹⁵ Passage Rate

The rate calculated by dividing the number of graduates who passed the exam by the number of graduates who took the reported licensing exam - not applicable for GA

¹⁶ Number Who Passed First Available Exam

The number of graduates who took and passed the first available licensing exam after completing the program - not applicable for GA

Student's Right to Cancel

1. Cancellation occurs when the student provides a written notice of cancellation at the address of attendance stated on the enrollment agreement. This can be done by email or by hand delivery. The written notice of cancellation, if sent by mail, is effective when deposited in the mail properly addressed with proper postage.

Rev. Date: 9/10/2018

Page 7 of 7

- 2. The written notice of cancellation need not take any particular form and, however expressed, it is effective if it shows that the student no longer wishes to be bound by the Enrollment Agreement.
- 3. You have the right to cancel your course of instruction, without any penalty or obligation, through attendance at the first class session (the Course Start Date on p. 1 of Enrollment Agreement) or seven days after enrollment (the execution date of Enrollment Agreement), whichever comes later.
- 4. If the Enrollment Agreement is canceled, the school will refund any money he/she paid, less the registration and course materials received by the student within 30 days after the notice of cancellation is received.

Student's Initials _	Date	Initial only after you have had sufficient time
		to read and understand the information.

Cost of Educational Program

Total Charges for the program for students completing on-time in year of 2017: \$3,950 Total Charges may be higher for students that do not complete on-time.

Student's Initials _	Date	Initial only after you have had sufficient time
		to read and understand the information.

Rev. Date: 9/11/2018

Page 1 of 7

Federal Aid

Students at General Assembly are not eligible for federal student loans. The U.S. Department of Education has determined that this institution does not meet the criteria that would allow its students to participate in federal aid programs.

Student's Initials _	Date	Initial only after you have had sufficient time
		to read and understand the information.

On-time Completion Rates (Graduation rates)

(includes data for the two calendar years prior to reporting)

Calendar Year	Number of Students Who Began the Program ¹	Students Available for Graduation ²	Number of On-time Graduates ³	On-time Completion Rate ⁴
2016	-	-	-	-
2017	20	20	18	90%

Job Placement Rates

(includes data for the two calendar years prior to reporting)

Calendar Year	Number of Students Who Began the Program ¹	Number of On-Time Graduates 3	Graduates Available for Employment ⁷	Graduates Employed in the Field ⁹	Placement Rate % Employed in the Field ¹⁰
2016	-	-	-	-	-
2017	-	-	-	-	-

Not applicable. This program does not lead to employment.

If you have any questions about how the data reflected on the above charts was gathered, if you want a list of employment positions determined to be within the field for any specific program for which statistics are reported above, or if you want a list of objective sources of information used to substantiate the salary disclosure reported above, please speak with an Admissions Producer.

CA

Rev. Date: 9/11/2018 Page 2 of 7

Gainful employment categories

(includes data for the two calendar years prior to reporting)

Part Time vs. Full Time Employment

Calendar Year	Graduates Employed in the field 20 to 29 hours per week	Graduates Employed in the field at least 30 hour per week	Total Graduates Employed in the Field
2016	-	-	-
2017	-	-	-

Not applicable. This program does not lead to employment.

Single Position vs. Concurrent Aggregated Positions

Calendar Year	Graduates Employed in field in a single position	Graduates Employed in the field an concurrent aggregated positions	Total Graduates Employed in the Field
2016	-	-	-
2017	-	-	-

Not applicable. This program does not lead to employment.

Self-Employed/Freelance Positions

Calendar Year	Graduates Employed who are self-employed or working freelance	Total Graduates Employed in the Field
2016	-	-
2017	-	-

Not applicable. This program does not lead to employment.

Institutional Employment

Year Graduates Employed who are employed by this institution, an employer owned by the institution, or an employer who shares ownership with the institution		Total Graduates Employed in the Field
2016	-	-
2017	-	-

Not applicable. This program does not lead to employment.



CA

Rev. Date: 9/11/2018 Page 3 of 7

License Examination Passage Rates

(includes data for the two calendar years prior to reporting)

Calendar Year	First Available Exam Date 14	No of Graduates in Calendar Year	No. of Graduates Taking Exam ¹³	No. who Passed First Available Exam 16	No. who Failed First Available Exam	Passage Rate 15
2016	-	-	-	-	-	-
2017	-	-	-	-	-	-

educational goals.	course does not na	ve any licensure examinations as part of its
Student's Initials	Date	Initial only after you have had sufficient time

Salary and Wage Information

Calenda Year	ar Graduates Available for Employment ⁷	Graduates Employed in the Field ⁹	Annual Salary Reported by Graduates Employed in the Field ¹¹
2016	-	-	-
2017	-	-	-

Not applicable. This program does not lead to employment.

Student's Initials	Date	Initial only after you have had sufficient time
		to read and understand the information.

If you have any questions about how the data reflected on the above charts was gathered, if you want a list of employment positions determined to be within the field for any specific program for which statistics are reported above, or if you want a list of objective sources of information used to substantiate the salary disclosure reported above, please speak with an Admissions Producer.

^{*}This program is new. Therefore, the number of students who graduate, the number of students who are placed, or the starting salary you can earn after finishing the educational program are unknown at this time. Information regarding general salary and placement statistics may be available from government sources or from the institution, but is not equivalent to actual performance data.

Rev. Date: 9/11/2018 Page 4 of 7

This program began on July 24, 2017. The estimated date of availability for two calendar years of data on this program is December 1, 2019. If you have any questions about how the data reflected on the above charts was gathered, please speak with an Admissions Producer.

This fact sheet is filed with the Bureau for Private Postsecondary Education. Regardless of any information you may have relating to completion rates, placement rates, starting salaries, or license exam passage rates, this fact sheet contains the information as calculated pursuant to state law.

Any questions a student may have regarding this fact sheet that have not been satisfactorily answered by the institution may be directed to the Bureau for Private Postsecondary Education at 2535 Capitol Oaks Drive, Suite 400, Sacramento, CA 95833, www.bppe.ca.gov, toll-free telephone number (888) 370-7589 or by fax (916) 263-1897.

I have read and understand this School Performance Fact Sheet. The School Performance Fact Sheet was reviewed and discussed with a school official prior to signing an enrollment agreement.

Printed Name of Student		
Ciamatuma of Cturdont	Date	
Signature of Student	Date	
Signature and Title of School Official	Date	



Rev. Date: 9/11/2018 Page 5 of 7

Definitions

¹ Number of Students Who Began the Program

The number of students who began a program who were scheduled to complete the program within 100% of the published program length within the reporting calendar year and excludes all students who canceled during the cancellation period

² Students Available for Graduation

The number of students who began the program minus the number of students who have died, been incarcerated, or been called to active military duty

³ Number of On-Time Graduates

The number of students who completed the program within 100% of the published program length within the reporting calendar year

⁴ On-Time Completion Rate

The number of on-time graduates divided by the number of students available for graduation

5 150% Graduates

The number of students who completed the program within 150% of the program length (includes on-time graduates) — not applicable for GA.

⁶ 150% Completion Rate

The number of students who completed the program in the reported calendar year within 150% of the published program length, including on-time graduates, divided by the number of students available for graduation - not applicable for GA.

⁷ Graduates Available for Employment

The number of graduates minus the number of graduates unavailable for employment

8 Graduates Unavailable for Employment

The graduates who, after graduation, die, become incarcerated, are called to active military duty, are international students that leave the United States or do not have a visa allowing employment in the United States, or are continuing their education in an accredited or bureau-approved postsecondary institution

⁹ Graduates Employed in the Field

Graduates who beginning within six months after a student completes the applicable educational program are gainfully employed, whose employment has been reported, and for whom the institution has documented verification of employment. For occupations for which the state requires passing an examination, the six month period begins after the announcement of the examination results for the first examination available after a student completes an applicable educational program

Rev. Date: 9/11/2018 Page 6 of 7

¹⁰ Placement Rate Employed in the Field

Calculated by dividing the number of graduates gainfully employed in the field by the number of graduates available for employment

11 Salary

As reported by the graduate or graduate's employer

¹² No Salary Information Reported

The number of graduates for whom, after making reasonable attempts, the school was not able to obtain salary information

¹³ Number of Graduates Taking Exam

The number of graduates who took the first available exam in the reported calendar year not applicable for GA

¹⁴ First Available Exam Date

The date for the first available exam after a student completed a program - not applicable for GA

¹⁵ Passage Rate

The rate calculated by dividing the number of graduates who passed the exam by the number of graduates who took the reported licensing exam - not applicable for GA

¹⁶ Number Who Passed First Available Exam

The number of graduates who took and passed the first available licensing exam after completing the program - not applicable for GA

Student's Right to Cancel

1. Cancellation occurs when the student provides a written notice of cancellation at the address of attendance stated on the enrollment agreement. This can be done by email or by hand delivery. The written notice of cancellation, if sent by mail, is effective when deposited in the mail properly addressed with proper postage.

Rev. Date: 9/11/2018

Page 7 of 7

- 2. The written notice of cancellation need not take any particular form and, however expressed, it is effective if it shows that the student no longer wishes to be bound by the Enrollment Agreement.
- 3. You have the right to cancel your course of instruction, without any penalty or obligation, through attendance at the first class session (the Course Start Date on p. 1 of Enrollment Agreement) or seven days after enrollment (the execution date of Enrollment Agreement), whichever comes later.
- 4. If the Enrollment Agreement is canceled, the school will refund any money he/she paid, less the registration and course materials received by the student within 30 days after the notice of cancellation is received.

Student's Initials _	Date	Initial only after you have had sufficient time
		to read and understand the information.

-1		
3	014	
	1.0	
9	UM 4	
п		

Cost of Educational Program

Total Charges for the program for students completing on-time in year of 2017: \$750 Total Charges may be higher for students that do not complete on-time.

Student's Initials _	Date	Initial only after you have had sufficient time
		to read and understand the information.

Rev. Date: 9/10/2018

Page 1 of 7

Federal Aid

Students at General Assembly are not eligible for federal student loans. The U.S. Department of Education has determined that this institution does not meet the criteria that would allow its students to participate in federal aid programs.

Student's Initials _	Date	Initial only after you have had sufficient time
_		to read and understand the information.

On-time Completion Rates (Graduation rates)

(includes data for the two calendar years prior to reporting)

Calendar Year	Number of Students Who Began the Program ¹	Students Available for Graduation ²	Number of On-time Graduates ³	On-time Completion Rate ⁴
2016	83	83	42	51%
2017	127	127	75	59%

Job Placement Rates

(includes data for the two calendar years prior to reporting)

Calendar Year	Number of Students Who Began the Program ¹	Number of On-Time Graduates ³	Graduates Available for Employment ⁷	Graduates Employed in the Field ⁹	Placement Rate % Employed in the Field ¹⁰
2016	-	-	-	-	-
2017	-	-	-	-	-

Not applicable. This program does not lead to employment.

If you have any questions about how the data reflected on the above charts was gathered, if you want a list of employment positions determined to be within the field for any specific program for which statistics are reported above, or if you want a list of objective sources of information used to substantiate the salary disclosure reported above, please speak with an Admissions Producer.

Rev. Date: 9/10/2018 Page 2 of 7

Gainful employment categories

(includes data for the two calendar years prior to reporting)

Part Time vs. Full Time Employment

Calendar Year	Graduates Employed in the field 20 to 29 hours per week	Graduates Employed in the field at least 30 hour per week	Total Graduates Employed in the Field
2016	-	-	-
2017	-	-	-

Not applicable. This program does not lead to employment.

Single Position vs. Concurrent Aggregated Positions

Calendar Year	Graduates Employed in field in a single position	Graduates Employed in the field an concurrent aggregated positions	Total Graduates Employed in the Field
2016	-	-	-
2017	-	-	-

Not applicable. This program does not lead to employment.

Self-Employed/Freelance Positions

Calendar Year	Graduates Employed who are self-employed or working freelance	Total Graduates Employed in the Field
2016	-	-
2017	-	-

Not applicable. This program does not lead to employment.

Institutional Employment

Calendar Year	Graduates Employed who are employed by this institution, an employer owned by the institution, or an employer who shares ownership with the institution	Total Graduates Employed in the Field
2016	-	-
2017	-	-

Not applicable. This program does not lead to employment.

Student's Initials	Date	Initial only after you have had sufficient tim	e
		to read and understand the information.	

Rev. Date: 9/10/2018 Page 3 of 7

License Examination Passage Rates

(includes data for the two calendar years prior to reporting)

Calendar Year	First Available Exam Date ¹⁴	No of Graduates in Calendar Year	No. of Graduates Taking Exam ¹³	No. who Passed First Available Exam 16	No. who Failed First Available Exam	Passage Rate 15
2016	-	-	-	-	-	-
2017	-	-	-	-	-	-

Not applicable. This course does not have any licensure examinations as part of its educational goals.

Student's Initials	Date	Initial only after you have had sufficient time
		to read and understand the information.

Salary and Wage Information

Calendar Year	Graduates Available for Employment ⁷	Graduates Employed in the Field ⁹	Annual Salary Reported by Graduates Employed in the Field ¹¹
2016	-	-	-
2017	_	_	_

Not applicable. This program does not lead to employment.

Student's Initials	Date	Initial only after you have had sufficient time
		to read and understand the information.

If you have any questions about how the data reflected on the above charts was gathered, if you want a list of employment positions determined to be within the field for any specific program for which statistics are reported above, or if you want a list of objective sources of information used to substantiate the salary disclosure reported above, please speak with an Admissions Producer.

This fact sheet is filed with the Bureau for Private Postsecondary Education. Regardless of any information you may have relating to completion rates, placement rates, starting salaries, or license exam passage rates, this fact sheet contains the information as calculated pursuant to state law.

Rev. Date: 9/10/2018 Page 4 of 7

Any questions a student may have regarding this fact sheet that have not been satisfactorily answered by the institution may be directed to the Bureau for Private Postsecondary Education at 2535 Capitol Oaks Drive, Suite 400, Sacramento, CA 95833, www.bppe.ca.gov, toll-free telephone number (888) 370-7589 or by fax (916) 263-1897.

I have read and understand this School Performance Fact Sheet. The School Performance Fact Sheet was reviewed and discussed with a school official prior to signing an enrollment agreement.

Printed Name of Student		
Signature of Student	Date	
Signature and Title of School Official	Date	

Definitions

¹ Number of Students Who Began the Program

The number of students who began a program who were scheduled to complete the program within 100% of the published program length within the reporting calendar year and excludes all students who canceled during the cancellation period

Rev. Date: 9/10/2018

Page 5 of 7

² Students Available for Graduation

The number of students who began the program minus the number of students who have died, been incarcerated, or been called to active military duty

³ Number of On-Time Graduates

The number of students who completed the program within 100% of the published program length within the reporting calendar year

⁴ On-Time Completion Rate

The number of on-time graduates divided by the number of students available for graduation

5 150% Graduates

The number of students who completed the program within 150% of the program length (includes on-time graduates) — not applicable for GA.

⁶ 150% Completion Rate

The number of students who completed the program in the reported calendar year within 150% of the published program length, including on-time graduates, divided by the number of students available for graduation - not applicable for GA.

⁷ Graduates Available for Employment

The number of graduates minus the number of graduates unavailable for employment

8 Graduates Unavailable for Employment

The graduates who, after graduation, die, become incarcerated, are called to active military duty, are international students that leave the United States or do not have a visa allowing employment in the United States, or are continuing their education in an accredited or bureau-approved postsecondary institution

⁹ Graduates Employed in the Field

Graduates who beginning within six months after a student completes the applicable educational program are gainfully employed, whose employment has been reported, and for whom the institution has documented verification of employment. For occupations for which the state requires passing an examination, the six month period begins after the announcement of the examination results for the first examination available after a student completes an applicable educational program

¹⁰ Placement Rate Employed in the Field

Calculated by dividing the number of graduates gainfully employed in the field by the number of graduates available for employment

Rev. Date: 9/10/2018

Page 6 of 7

11 Salary

As reported by the graduate or graduate's employer

¹² No Salary Information Reported

The number of graduates for whom, after making reasonable attempts, the school was not able to obtain salary information

¹³ Number of Graduates Taking Exam

The number of graduates who took the first available exam in the reported calendar year not applicable for GA

¹⁴ First Available Exam Date

The date for the first available exam after a student completed a program - not applicable for GA

¹⁵ Passage Rate

The rate calculated by dividing the number of graduates who passed the exam by the number of graduates who took the reported licensing exam - not applicable for GA

¹⁶ Number Who Passed First Available Exam

The number of graduates who took and passed the first available licensing exam after completing the program - not applicable for GA

Student's Right to Cancel

Cancellation occurs when the student provides a written notice of cancellation at the address of attendance stated on the enrollment agreement. This can be done by email or by hand delivery. The written notice of cancellation, if sent by mail, is effective when deposited in the mail properly addressed with proper postage.

Rev. Date: 9/10/2018

Page 7 of 7

- 2. The written notice of cancellation need not take any particular form and, however expressed, it is effective if it shows that the student no longer wishes to be bound by the Enrollment Agreement.
- 3. You have the right to cancel your course of instruction, without any penalty or obligation, through attendance at the first class session (the Course Start Date on p. 1 of Enrollment Agreement) or seven days after enrollment (the execution date of Enrollment Agreement), whichever comes later.
- 4. If the Enrollment Agreement is canceled, the school will refund any money he/she paid, less the registration and course materials received by the student within 30 days after the notice of cancellation is received.

Student's Initials _	Date	Initial only after you have had sufficient time
		to read and understand the information.

Cost of Educational Program

Total Charges for the program for students completing on-time in year of 2017: \$3,950 Total Charges may be higher for students that do not complete on-time.

Student's Initials _	Date	Initial only after you have had sufficient time
		to read and understand the information.

Rev. Date: 9/10/2018

Page 1 of 7

Federal Aid

Students at General Assembly are not eligible for federal student loans. The U.S. Department of Education has determined that this institution does not meet the criteria that would allow its students to participate in federal aid programs.

Student's Initials _	Date	Initial only after you have had sufficient time
_		to read and understand the information.

On-time Completion Rates (Graduation rates)

(includes data for the two calendar years prior to reporting)

Calendar Year	Number of Students Who Began the Program ¹	Students Available for Graduation ²	Number of On-time Graduates ³	On-time Completion Rate ⁴
2016	236	236	206	87%
2017	138	138	118	86%

Job Placement Rates

(includes data for the two calendar years prior to reporting)

Calendar Year	Number of Students Who Began the Program ¹	Number of On-Time Graduates ³	Graduates Available for Employment ⁷	Graduates Employed in the Field ⁹	Placement Rate % Employed in the Field ¹⁰
2016	-	-	-	-	-
2017	-	-	-	-	-

Not applicable. This program does not lead to employment.

If you have any questions about how the data reflected on the above charts was gathered, if you want a list of employment positions determined to be within the field for any specific program for which statistics are reported above, or if you want a list of objective sources of information used to substantiate the salary disclosure reported above, please speak with an Admissions Producer.

GA

Rev. Date: 9/10/2018 Page 2 of 7

Gainful employment categories

(includes data for the two calendar years prior to reporting)

Part Time vs. Full Time Employment

Calendar Year	Graduates Employed in the field 20 to 29 hours per week	Graduates Employed in the field at least 30 hour per week	Total Graduates Employed in the Field
2016	-	-	-
2017	-	-	-

Not applicable. This program does not lead to employment.

Single Position vs. Concurrent Aggregated Positions

Calendar Year	Graduates Employed in field in a single position	Graduates Employed in the field an concurrent aggregated positions	Total Graduates Employed in the Field
2016	-	-	-
2017	-	-	-

Not applicable. This program does not lead to employment.

Self-Employed/Freelance Positions

Calendar Year	Graduates Employed who are self-employed or working freelance	Total Graduates Employed in the Field
2016	-	-
2017	-	-

Not applicable. This program does not lead to employment.

Institutional Employment

Calendar Year	Graduates Employed who are employed by this institution, an employer owned by the institution, or an employer who shares ownership with the institution	Total Graduates Employed in the Field
2016	-	-
2017	-	-

Not applicable. This program does not lead to employment.



GA

Rev. Date: 9/10/2018 Page 3 of 7

License Examination Passage Rates

(includes data for the two calendar years prior to reporting)

Calendar Year	First Available Exam Date 14	No of Graduates in Calendar Year	No. of Graduates Taking Exam ¹³	No. who Passed First Available Exam 16	No. who Failed First Available Exam	Passage Rate ¹⁵
2016	-	-	-	-	-	-
2017	-	-	-	-	-	-

Not applicable. This course does not have any licensure examinations as part of its educational goals.

Student's Initials _____ Date _____ Initial only after you have had sufficient time to read and understand the information.

Salary and Wage Information

(Calendar Year	Graduates Available for Employment ⁷	Graduates Employed in the Field ⁹	Annual Salary Reported by Graduates Employed in the Field ¹¹
	2016	-	-	-
	2017	-	-	-

Not applicable. This program does not lead to employment.

Student's Initials	Date	Initial only after you have had sufficient time
		to read and understand the information.

If you have any questions about how the data reflected on the above charts was gathered, if you want a list of employment positions determined to be within the field for any specific program for which statistics are reported above, or if you want a list of objective sources of information used to substantiate the salary disclosure reported above, please speak with an Admissions Producer.

This fact sheet is filed with the Bureau for Private Postsecondary Education. Regardless of any information you may have relating to completion rates, placement rates, starting salaries, or license exam passage rates, this fact sheet contains the information as calculated pursuant to state law.

CA

Rev. Date: 9/10/2018 Page 4 of 7

Any questions a student may have regarding this fact sheet that have not been satisfactorily answered by the institution may be directed to the Bureau for Private Postsecondary Education at 2535 Capitol Oaks Drive, Suite 400, Sacramento, CA 95833, www.bppe.ca.gov, toll-free telephone number (888) 370-7589 or by fax (916) 263-1897.

I have read and understand this School Performance Fact Sheet. The School Performance Fact Sheet was reviewed and discussed with a school official prior to signing an enrollment agreement.

Printed Name of Student		
Signature of Student	Date	
Signature and Title of School Official	Date	

Definitions

¹ Number of Students Who Began the Program

The number of students who began a program who were scheduled to complete the program within 100% of the published program length within the reporting calendar year and excludes all students who canceled during the cancellation period

Rev. Date: 9/10/2018

Page 5 of 7

² Students Available for Graduation

The number of students who began the program minus the number of students who have died, been incarcerated, or been called to active military duty

³ Number of On-Time Graduates

The number of students who completed the program within 100% of the published program length within the reporting calendar year

⁴ On-Time Completion Rate

The number of on-time graduates divided by the number of students available for graduation

5 150% Graduates

The number of students who completed the program within 150% of the program length (includes on-time graduates) — not applicable for GA.

⁶ 150% Completion Rate

The number of students who completed the program in the reported calendar year within 150% of the published program length, including on-time graduates, divided by the number of students available for graduation - not applicable for GA.

⁷ Graduates Available for Employment

The number of graduates minus the number of graduates unavailable for employment

8 Graduates Unavailable for Employment

The graduates who, after graduation, die, become incarcerated, are called to active military duty, are international students that leave the United States or do not have a visa allowing employment in the United States, or are continuing their education in an accredited or bureau-approved postsecondary institution

⁹ Graduates Employed in the Field

Graduates who beginning within six months after a student completes the applicable educational program are gainfully employed, whose employment has been reported, and for whom the institution has documented verification of employment. For occupations for which the state requires passing an examination, the six month period begins after the announcement of the examination results for the first examination available after a student completes an applicable educational program

¹⁰ Placement Rate Employed in the Field

Calculated by dividing the number of graduates gainfully employed in the field by the number of graduates available for employment

Rev. Date: 9/10/2018

Page 6 of 7

11 Salary

As reported by the graduate or graduate's employer

¹² No Salary Information Reported

The number of graduates for whom, after making reasonable attempts, the school was not able to obtain salary information

¹³ Number of Graduates Taking Exam

The number of graduates who took the first available exam in the reported calendar yearnot applicable for GA

¹⁴ First Available Exam Date

The date for the first available exam after a student completed a program - not applicable for GA

¹⁵ Passage Rate

The rate calculated by dividing the number of graduates who passed the exam by the number of graduates who took the reported licensing exam - not applicable for GA

¹⁶ Number Who Passed First Available Exam

The number of graduates who took and passed the first available licensing exam after completing the program - not applicable for GA

Student's Right to Cancel

Cancellation occurs when the student provides a written notice of cancellation at the address of attendance stated on the enrollment agreement. This can be done by email or by hand delivery. The written notice of cancellation, if sent by mail, is effective when deposited in the mail properly addressed with proper postage.

Rev. Date: 9/10/2018

Page 7 of 7

- 2. The written notice of cancellation need not take any particular form and, however expressed, it is effective if it shows that the student no longer wishes to be bound by the Enrollment Agreement.
- 3. You have the right to cancel your course of instruction, without any penalty or obligation, through attendance at the first class session (the Course Start Date on p. 1 of Enrollment Agreement) or seven days after enrollment (the execution date of Enrollment Agreement), whichever comes later.
- 4. If the Enrollment Agreement is canceled, the school will refund any money he/she paid, less the registration and course materials received by the student within 30 days after the notice of cancellation is received.

Student's Initials _	Date	Initial only after you have had sufficient time
		to read and understand the information.

Cost of Educational Program

Total Charges for the program for students completing on-time in year of 2017: \$3,950 Total Charges may be higher for students that do not complete on-time.

Student's Initials _	Date	Initial only after you have had sufficient time
		to read and understand the information.

Rev. Date: 9/11/2018

Page 1 of 7

Federal Aid

Students at General Assembly are not eligible for federal student loans. The U.S. Department of Education has determined that this institution does not meet the criteria that would allow its students to participate in federal aid programs.

Student's Initials _	Date	Initial only after you have had sufficient time
		to read and understand the information.

On-time Completion Rates (Graduation rates)

(includes data for the two calendar years prior to reporting)

Calendar Year	Number of Students Who Began the Program ¹	Students Available for Graduation ²	Number of On-time Graduates ³	On-time Completion Rate ⁴
2016	-	-	-	-
2017	6	6	6	100%

Job Placement Rates

(includes data for the two calendar years prior to reporting)

Calendar Year	Number of Students Who Began the Program ¹	Number of On-Time Graduates 3	Graduates Available for Employment ⁷	Graduates Employed in the Field ⁹	Placement Rate % Employed in the Field ¹⁰
2016	-	-	-	-	-
2017	-	-	-	-	-

Not applicable. This program does not lead to employment.

If you have any questions about how the data reflected on the above charts was gathered, if you want a list of employment positions determined to be within the field for any specific program for which statistics are reported above, or if you want a list of objective sources of information used to substantiate the salary disclosure reported above, please speak with an Admissions Producer.

GA

Rev. Date: 9/11/2018 Page 2 of 7

Gainful employment categories

(includes data for the two calendar years prior to reporting)

Part Time vs. Full Time Employment

Calendar Graduates Employed Year in the field 20 to 29 hours per week		Graduates Employed in the field at least 30 hour per week	Total Graduates Employed in the Field	
2016	-	-	-	
2017	-	-	-	

Not applicable. This program does not lead to employment.

Single Position vs. Concurrent Aggregated Positions

Calendar Year	Graduates Employed in field in a single position	Graduates Employed in the field an concurrent aggregated positions	Total Graduates Employed in the Field
2016	-	-	-
2017	-	-	-

Not applicable. This program does not lead to employment.

Self-Employed/Freelance Positions

Calendar Year	Graduates Employed who are self-employed or working freelance	Total Graduates Employed in the Field
2016	-	-
2017	-	-

Not applicable. This program does not lead to employment.

Institutional Employment

Calendar Year	Graduates Employed who are employed by this institution, an employer owned by the institution, or an employer who shares ownership with the institution	Total Graduates Employed in the Field
2016	-	-
2017	-	-

Not applicable. This program does not lead to employment.



GA

Rev. Date: 9/11/2018 Page 3 of 7

License Examination Passage Rates

(includes data for the two calendar years prior to reporting)

Calendar Year	First Available Exam Date 14	No of Graduates in Calendar Year	No. of Graduates Taking Exam ¹³	No. who Passed First Available Exam 16	No. who Failed First Available Exam	Passage Rate ¹⁵
2016	-	-	-	-	-	-
2017	-	-	-	-	-	-

Not applicable. This cou educational goals.	ırse does not have an	y licensure examinations as part of its
Student's Initials	_Date	Initial only after you have had sufficient time to read and understand the information.

Salary and Wage Information

Calenda Year	ar Graduates Available for Employment ⁷	Graduates Employed in the Field ⁹	Annual Salary Reported by Graduates Employed in the Field ¹¹
2016	-	-	-
2017	-	-	-

Not applicable. This program does not lead to employment.

Student's Initials _	Date	Initial only after you have had sufficient time
		to read and understand the information.

If you have any questions about how the data reflected on the above charts was gathered, if you want a list of employment positions determined to be within the field for any specific program for which statistics are reported above, or if you want a list of objective sources of information used to substantiate the salary disclosure reported above, please speak with an Admissions Producer.

^{*}This program is new. Therefore, the number of students who graduate, the number of students who are placed, or the starting salary you can earn after finishing the educational program are unknown at this time. Information regarding general salary and placement statistics may be available from government sources or from the institution, but is not equivalent to actual performance data.

Rev. Date: 9/11/2018 Page 4 of 7

This program began on June 19, 2017. The estimated date of availability for two calendar years of data on this program is December 1, 2019. If you have any questions about how the data reflected on the above charts was gathered, please speak with an Admissions Producer.

This fact sheet is filed with the Bureau for Private Postsecondary Education. Regardless of any information you may have relating to completion rates, placement rates, starting salaries, or license exam passage rates, this fact sheet contains the information as calculated pursuant to state law.

Any questions a student may have regarding this fact sheet that have not been satisfactorily answered by the institution may be directed to the Bureau for Private Postsecondary Education at 2535 Capitol Oaks Drive, Suite 400, Sacramento, CA 95833, www.bppe.ca.gov, tollfree telephone number (888) 370-7589 or by fax (916) 263-1897.

I have read and understand this School Performance Fact Sheet. The School Performance Fact Sheet was reviewed and discussed with a school official prior to signing an enrollment agreement.

Printed Name of Student		
Signature of Student	Date	
Signature and Title of School Official	Date	

Definitions

¹ Number of Students Who Began the Program

The number of students who began a program who were scheduled to complete the program within 100% of the published program length within the reporting calendar year and excludes all students who canceled during the cancellation period

Rev. Date: 9/11/2018

Page 5 of 7

² Students Available for Graduation

The number of students who began the program minus the number of students who have died, been incarcerated, or been called to active military duty

³ Number of On-Time Graduates

The number of students who completed the program within 100% of the published program length within the reporting calendar year

⁴ On-Time Completion Rate

The number of on-time graduates divided by the number of students available for graduation

5 150% Graduates

The number of students who completed the program within 150% of the program length (includes on-time graduates) — not applicable for GA.

⁶ 150% Completion Rate

The number of students who completed the program in the reported calendar year within 150% of the published program length, including on-time graduates, divided by the number of students available for graduation - not applicable for GA.

⁷ Graduates Available for Employment

The number of graduates minus the number of graduates unavailable for employment

8 Graduates Unavailable for Employment

The graduates who, after graduation, die, become incarcerated, are called to active military duty, are international students that leave the United States or do not have a visa allowing employment in the United States, or are continuing their education in an accredited or bureau-approved postsecondary institution

⁹ Graduates Employed in the Field

Graduates who beginning within six months after a student completes the applicable educational program are gainfully employed, whose employment has been reported, and for whom the institution has documented verification of employment. For occupations for which the state requires passing an examination, the six month period begins after the announcement of the examination results for the first examination available after a student completes an applicable educational program

Rev. Date: 9/11/2018 Page 6 of 7

¹⁰ Placement Rate Employed in the Field

Calculated by dividing the number of graduates gainfully employed in the field by the number of graduates available for employment

11 Salary

As reported by the graduate or graduate's employer

¹² No Salary Information Reported

The number of graduates for whom, after making reasonable attempts, the school was not able to obtain salary information

¹³ Number of Graduates Taking Exam

The number of graduates who took the first available exam in the reported calendar year not applicable for GA

¹⁴ First Available Exam Date

The date for the first available exam after a student completed a program - not applicable for GA

¹⁵ Passage Rate

The rate calculated by dividing the number of graduates who passed the exam by the number of graduates who took the reported licensing exam - not applicable for GA

¹⁶ Number Who Passed First Available Exam

The number of graduates who took and passed the first available licensing exam after completing the program - not applicable for GA

Student's Right to Cancel

1. Cancellation occurs when the student provides a written notice of cancellation at the address of attendance stated on the enrollment agreement. This can be done by email or by hand delivery. The written notice of cancellation, if sent by mail, is effective when deposited in the mail properly addressed with proper postage.

Rev. Date: 9/11/2018

Page 7 of 7

- 2. The written notice of cancellation need not take any particular form and, however expressed, it is effective if it shows that the student no longer wishes to be bound by the Enrollment Agreement.
- 3. You have the right to cancel your course of instruction, without any penalty or obligation, through attendance at the first class session (the Course Start Date on p. 1 of Enrollment Agreement) or seven days after enrollment (the execution date of Enrollment Agreement), whichever comes later.
- 4. If the Enrollment Agreement is canceled, the school will refund any money he/she paid, less the registration and course materials received by the student within 30 days after the notice of cancellation is received.

Student's Initials _	Date	Initial only after you have had sufficient time
		to read and understand the information.

Cost of Educational Program

Total Charges for the program for students completing on-time in year of 2017: \$1,250 Total Charges may be higher for students that do not complete on-time.

Student's Initials _	Date	Initial only after you have had sufficient time
		to read and understand the information.

Rev. Date: 9/10/2018

Page 1 of 7

Federal Aid

Students at General Assembly are not eligible for federal student loans. The U.S. Department of Education has determined that this institution does not meet the criteria that would allow its students to participate in federal aid programs.

Student's Initials _	Date	Initial only after you have had sufficient time
_		to read and understand the information.

On-time Completion Rates (Graduation rates)

(includes data for the two calendar years prior to reporting)

Calendar Year	Number of Students Who Began the Program ¹	Students Available for Graduation ²	Number of On-time Graduates ³	On-time Completion Rate ⁴
2016	54	54	18	33%
2017	65	65	42	65%

Job Placement Rates

(includes data for the two calendar years prior to reporting)

Calendar Year	Number of Students Who Began the Program ¹	Number of On-Time Graduates 3	Graduates Available for Employment ⁷	Graduates Employed in the Field ⁹	Placement Rate % Employed in the Field ¹⁰
2016	-	-	-	-	-
2017	-	-	-	-	-

Not applicable. This program does not lead to employment.

If you have any questions about how the data reflected on the above charts was gathered, if you want a list of employment positions determined to be within the field for any specific program for which statistics are reported above, or if you want a list of objective sources of information used to substantiate the salary disclosure reported above, please speak with an Admissions Producer.

GA

Rev. Date: 9/10/2018 Page 2 of 7

Gainful employment categories

(includes data for the two calendar years prior to reporting)

Part Time vs. Full Time Employment

Calendar Year	Graduates Employed in the field 20 to 29 hours per week	Graduates Employed in the field at least 30 hour per week	Total Graduates Employed in the Field	
2016	-	-	-	
2017	-	-	-	

Not applicable. This program does not lead to employment.

Single Position vs. Concurrent Aggregated Positions

Calendar Year	Graduates Employed in field in a single position	Graduates Employed in the field an concurrent aggregated positions	Total Graduates Employed in the Field
2016	-	-	-
2017	-	-	-

Not applicable. This program does not lead to employment.

Self-Employed/Freelance Positions

Calendar Year	Graduates Employed who are self-employed or working freelance	Total Graduates Employed in the Field
2016	-	-
2017	-	-

Not applicable. This program does not lead to employment.

Institutional Employment

Calendar Year	Graduates Employed who are employed by this institution, an employer owned by the institution, or an employer who shares ownership with the institution	Total Graduates Employed in the Field
2016	-	-
2017	-	-

Not applicable. This program does not lead to employment.



License Examination Passage Rates

(includes data for the two calendar years prior to reporting)

Calendar Year	First Available Exam Date 14	No of Graduates in Calendar Year	No. of Graduates Taking Exam ¹³	No. who Passed First Available Exam ¹⁶	No. who Failed First Available Exam	Passage Rate ¹⁵
2016	-	-	-	-	-	-
2017	-	-	-	-	-	-

Rev. Date: 9/10/2018

Page 3 of 7

educational goals.

Not applicable. This course does not have any licensure examinations as part of its

Student's Initials _____Date ____ Initial only after you have had sufficient time to read and understand the information.

Salary and Wage Information

Calenda Year	ar Graduates Available for Employment ⁷	Graduates Employed in the Field ⁹	Annual Salary Reported by Graduates Employed in the Field ¹¹
2016	-	-	-
2017	-	-	-

Not applicable. This program does not lead to employment.

Student's Initials	Date	Initial only after you have had sufficient time
		to read and understand the information.

If you have any questions about how the data reflected on the above charts was gathered, if you want a list of employment positions determined to be within the field for any specific program for which statistics are reported above, or if you want a list of objective sources of information used to substantiate the salary disclosure reported above, please speak with an Admissions Producer.

This fact sheet is filed with the Bureau for Private Postsecondary Education. Regardless of any information you may have relating to completion rates, placement rates, starting salaries, or license exam passage rates, this fact sheet contains the information as calculated pursuant to state law.

San Francisco School Performance Fact Sheet (2016-2017)

Rev. Date: 9/10/2018 Page 4 of 7

Any questions a student may have regarding this fact sheet that have not been satisfactorily answered by the institution may be directed to the Bureau for Private Postsecondary Education at 2535 Capitol Oaks Drive, Suite 400, Sacramento, CA 95833, www.bppe.ca.gov, tollfree telephone number (888) 370-7589 or by fax (916) 263-1897.

I have read and understand this School Performance Fact Sheet. The School Performance Fact Sheet was reviewed and discussed with a school official prior to signing an enrollment agreement.

Drinted Name of Children		
Printed Name of Student		
Signature of Student	Date	
Signature and Title of School Official	Date	

Definitions

¹ Number of Students Who Began the Program

The number of students who began a program who were scheduled to complete the program within 100% of the published program length within the reporting calendar year and excludes all students who canceled during the cancellation period

Rev. Date: 9/10/2018

Page 5 of 7

² Students Available for Graduation

The number of students who began the program minus the number of students who have died, been incarcerated, or been called to active military duty

³ Number of On-Time Graduates

The number of students who completed the program within 100% of the published program length within the reporting calendar year

⁴ On-Time Completion Rate

The number of on-time graduates divided by the number of students available for graduation

5 150% Graduates

The number of students who completed the program within 150% of the program length (includes on-time graduates) — not applicable for GA.

⁶ 150% Completion Rate

The number of students who completed the program in the reported calendar year within 150% of the published program length, including on-time graduates, divided by the number of students available for graduation - not applicable for GA.

⁷ Graduates Available for Employment

The number of graduates minus the number of graduates unavailable for employment

8 Graduates Unavailable for Employment

The graduates who, after graduation, die, become incarcerated, are called to active military duty, are international students that leave the United States or do not have a visa allowing employment in the United States, or are continuing their education in an accredited or bureau-approved postsecondary institution

⁹ Graduates Employed in the Field

Graduates who beginning within six months after a student completes the applicable educational program are gainfully employed, whose employment has been reported, and for whom the institution has documented verification of employment. For occupations for which the state requires passing an examination, the six month period begins after the announcement of the examination results for the first examination available after a student completes an applicable educational program

Rev. Date: 9/10/2018 Page 6 of 7

¹⁰ Placement Rate Employed in the Field

Calculated by dividing the number of graduates gainfully employed in the field by the number of graduates available for employment

11 Salary

As reported by the graduate or graduate's employer

¹² No Salary Information Reported

The number of graduates for whom, after making reasonable attempts, the school was not able to obtain salary information

¹³ Number of Graduates Taking Exam

The number of graduates who took the first available exam in the reported calendar yearnot applicable for GA

¹⁴ First Available Exam Date

The date for the first available exam after a student completed a program - not applicable for GA

¹⁵ Passage Rate

The rate calculated by dividing the number of graduates who passed the exam by the number of graduates who took the reported licensing exam - not applicable for GA

¹⁶ Number Who Passed First Available Exam

The number of graduates who took and passed the first available licensing exam after completing the program - not applicable for GA

Student's Right to Cancel

1. Cancellation occurs when the student provides a written notice of cancellation at the address of attendance stated on the enrollment agreement. This can be done by email or by hand delivery. The written notice of cancellation, if sent by mail, is effective when deposited in the mail properly addressed with proper postage.

Rev. Date: 9/10/2018

Page 7 of 7

- 2. The written notice of cancellation need not take any particular form and, however expressed, it is effective if it shows that the student no longer wishes to be bound by the Enrollment Agreement.
- 3. You have the right to cancel your course of instruction, without any penalty or obligation, through attendance at the first class session (the Course Start Date on p. 1 of Enrollment Agreement) or seven days after enrollment (the execution date of Enrollment Agreement), whichever comes later.
- 4. If the Enrollment Agreement is canceled, the school will refund any money he/she paid, less the registration and course materials received by the student within 30 days after the notice of cancellation is received.

Student's Initials _	Date	Initial only after you have had sufficient time
		to read and understand the information.

Cost of Educational Program

Total Charges for the program for students completing on-time in year of 2017: \$13,500 Total Charges may be higher for students that do not complete on-time.

Student's Initials _	Date	Initial only after you have had sufficient time
		to read and understand the information.

Rev. Date: 9/10/2018

Page 1 of 7

Federal Aid

Students at General Assembly are not eligible for federal student loans. The U.S. Department of Education has determined that this institution does not meet the criteria that would allow its students to participate in federal aid programs.

Student's Initials _	Date	Initial only after you have had sufficient time
_		to read and understand the information.

On-time Completion Rates (Graduation rates)

(includes data for the two calendar years prior to reporting)

Calendar Year	Number of Students Who Began the Program ¹	Students Available for Graduation ²	Number of On-time Graduates ³	On-time Completion Rate ⁴
2016	0	-	-	-
2017	23	23	22	96%

Job Placement Rates

(includes data for the two calendar years prior to reporting)

C	Calendar Year	Number of Students Who Began the Program ¹	Number of On-Time Graduates ³	Graduates Available for Employment ⁷	Graduates Employed in the Field ⁹	Placement Rate % Employed in the Field ¹⁰
	2016	0	-	-	-	-
	2017	23	22	22	6	27.27%

If you have any questions about how the data reflected on the above charts was gathered, if you want a list of employment positions determined to be within the field for any specific program for which statistics are reported above, or if you want a list of objective sources of information used to substantiate the salary disclosure reported above, please speak with an Admissions Producer.

Rev. Date: 9/10/2018 Page 2 of 7

Gainful employment categories

(includes data for the two calendar years prior to reporting)

Part Time vs. Full Time Employment

Calendar Year	Graduates Employed in the field 20 to 29 hours per week	Graduates Employed in the field at least 30 hour per week	Total Graduates Employed in the Field
2016	-	-	-
2017	-	-	6

Single Position vs. Concurrent Aggregated Positions

Calendar Year	Graduates Employed in field in a single position	Graduates Employed in the field an concurrent aggregated positions	Total Graduates Employed in the Field
2016	-	-	-
2017	-	-	6

Self-Employed/Freelance Positions

Calendar Year	Graduates Employed who are self-employed or working freelance	Total Graduates Employed in the Field
2016		-
2017		6

Institutional Employment

Calendar Year	Graduates Employed who are employed by this institution, an employer owned by the institution, or an employer who shares ownership with the institution	Total Graduates Employed in the Field
2016	-	-
2017	-	6

Student's Initials _	Date	Initial only after you have had sufficient time
		to read and understand the information.

Rev. Date: 9/10/2018 Page 3 of 7

License Examination Passage Rates

(includes data for the two calendar years prior to reporting)

Calendar Year	First Available Exam Date 14	No of Graduates in Calendar Year	No. of Graduates Taking Exam ¹³	No. who Passed First Available Exam 16	No. who Failed First Available Exam	Passage Rate ¹⁵
2016	-	-	-	-	-	-
2017	-	-	-	-	-	-

Not applicable. This course does not have any licensure examinations as part of its educational goals.

Student's Initials _	Date	_ Initial only after you have had sufficient time
		to read and understand the information.

Salary and Wage Information

Calendar Year	Graduates Available for Employment ⁷	Graduates Employed in the Field ⁹	Annual Salary Reported by Graduates Employed in the Field ¹¹					11		
			-	\$20,000- 24,999		00- 99	\$30,000 34,999			\$40,000- 44,999
2016	-	-	-		-		-	-		-
2017	22	6	0		0 0		0	0		0
			\$45,000- 49,999		\$50,0 54,99		\$55,000 59,999			\$65,000- 69,999
2016			-		-		-	-		-
2017			0		0		0	0		0
			\$70,0 74,99		\$75,0 79,99		\$80,000 84,999			\$90,000- 94,999
2016			-		-		-	-		-
2017			0		0		0	0		0
			,000- 999		0,000- ,999	-	5,000- 9,999	\$110,000- 114,999	,	\$115,000- 119,999
2016			-		-		-	-		-
2017		(0		0		0	0		0

Signature and Title of School Official

Rev.	Date: 9/10/2018
	Page 4 of 7

			\$120,000- 124,999	\$125,000- 129,999	\$130,000- 134,999	\$155,000- higher	No Salary Information Reported ¹²
2016			-	-	-	-	-
2017			0	0	0	0	6
Student's In		Date	to	read and u	fter you hav	the informa	ation.
If you have a if you want a program for information Admissions	a list of empl which statis used to subs	oyment pos tics are rep	itions deter orted above	mined to be , or if you v	e within the vant a list of	field for an objective s	y specific ources of
s fact sheet is filed with the Bureau for Private Postsecondary Education. Regardless of any information you may have relating to completion rates, placement rates, starting salaries, or license exam passage rates, this fact sheet contains the information as calculated pursuant to state law.							
Any questions a student may have regarding this fact sheet that have not been satisfactorily answered by the institution may be directed to the Bureau for Private Postsecondary Education at 2535 Capitol Oaks Drive, Suite 400, Sacramento, CA 95833, www.bppe.ca.gov, toll-free telephone number (888) 370-7589 or by fax (916) 263-1897.							
I have read and understand this School Performance Fact Sheet. The School Performance Fact Sheet was reviewed and discussed with a school official prior to signing an enrollment agreement.							
Printed Nam	ne of Studen	t					
Signature of	Student			Date			

Be sure to read all pages of this agreement—it is part of your contract with the school.

Date

Definitions

¹ Number of Students Who Began the Program

The number of students who began a program who were scheduled to complete the program within 100% of the published program length within the reporting calendar year and excludes all students who canceled during the cancellation period

Rev. Date: 9/10/2018

Page 5 of 7

² Students Available for Graduation

The number of students who began the program minus the number of students who have died, been incarcerated, or been called to active military duty

³ Number of On-Time Graduates

The number of students who completed the program within 100% of the published program length within the reporting calendar year

⁴ On-Time Completion Rate

The number of on-time graduates divided by the number of students available for graduation

5 150% Graduates

The number of students who completed the program within 150% of the program length (includes on-time graduates) — not applicable for GA.

⁶ 150% Completion Rate

The number of students who completed the program in the reported calendar year within 150% of the published program length, including on-time graduates, divided by the number of students available for graduation - not applicable for GA.

⁷ Graduates Available for Employment

The number of graduates minus the number of graduates unavailable for employment

8 Graduates Unavailable for Employment

The graduates who, after graduation, die, become incarcerated, are called to active military duty, are international students that leave the United States or do not have a visa allowing employment in the United States, or are continuing their education in an accredited or bureau-approved postsecondary institution

⁹ Graduates Employed in the Field

Graduates who beginning within six months after a student completes the applicable educational program are gainfully employed, whose employment has been reported, and for whom the institution has documented verification of employment. For occupations for which the state requires passing an examination, the six month period begins after the announcement of the examination results for the first examination available after a student completes an applicable educational program

Rev. Date: 9/10/2018

Page 6 of 7

¹⁰ Placement Rate Employed in the Field

Calculated by dividing the number of graduates gainfully employed in the field by the number of graduates available for employment

¹¹ Salary

As reported by the graduate or graduate's employer

¹² No Salary Information Reported

The number of graduates for whom, after making reasonable attempts, the school was not able to obtain salary information

¹³ Number of Graduates Taking Exam

The number of graduates who took the first available exam in the reported calendar year not applicable for GA

¹⁴ First Available Exam Date

The date for the first available exam after a student completed a program - not applicable for GA

¹⁵ Passage Rate

The rate calculated by dividing the number of graduates who passed the exam by the number of graduates who took the reported licensing exam - not applicable for GA

¹⁶ Number Who Passed First Available Exam

The number of graduates who took and passed the first available licensing exam after completing the program - not applicable for GA

Student's Right to Cancel

1. Cancellation occurs when the student provides a written notice of cancellation at the address of attendance stated on the enrollment agreement. This can be done by email or by hand delivery. The written notice of cancellation, if sent by mail, is effective when deposited in the mail properly addressed with proper postage.

Rev. Date: 9/10/2018

Page 7 of 7

- 2. The written notice of cancellation need not take any particular form and, however expressed, it is effective if it shows that the student no longer wishes to be bound by the Enrollment Agreement.
- 3. You have the right to cancel your course of instruction, without any penalty or obligation, through attendance at the first class session (the Course Start Date on p. 1 of Enrollment Agreement) or seven days after enrollment (the execution date of Enrollment Agreement), whichever comes later.
- 4. If the Enrollment Agreement is canceled, the school will refund any money he/she paid, less the registration and course materials received by the student within 30 days after the notice of cancellation is received.

Student's Initials _	Date	Initial only after you have had sufficient time
		to read and understand the information.

(A)	San Francisco School Performance Fact Shee
	JavaScript Development (60 hours)

Cost of Educational Program

Total Charges for the program for students completing on-time in year of 2017: \$3,950 Total Charges may be higher for students that do not complete on-time.

Student's Initials	Date	Initial only after you have had sufficient time
		to read and understand the information.

Rev. Date: 9/10/2018

Page 1 of 7

Federal Aid

Students at General Assembly are not eligible for federal student loans. The U.S. Department of Education has determined that this institution does not meet the criteria that would allow its students to participate in federal aid programs.

Student's Initials _	Date	Initial only after you have had sufficient time
		to read and understand the information.

On-time Completion Rates (Graduation rates)

(includes data for the two calendar years prior to reporting)

Calendar Year	Number of Students Who Began the Program ¹	Students Available for Graduation ²	Number of On-time Graduates ³	On-time Completion Rate ⁴
2016	61	61	46	75%
2017	65	65	56	86%

Job Placement Rates

(includes data for the two calendar years prior to reporting)

(Calendar Year	Number of Students Who Began the Program ¹	Number of On-Time Graduates ³	Graduates Available for Employment ⁷	Graduates Employed in the Field ⁹	Placement Rate % Employed in the Field ¹⁰
	2016	-	-	-	-	-
	2017	-	-	-	-	-

Not applicable. This program does not lead to employment.

If you have any questions about how the data reflected on the above charts was gathered, if you want a list of employment positions determined to be within the field for any specific program for which statistics are reported above, or if you want a list of objective sources of information used to substantiate the salary disclosure reported above, please speak with an Admissions Producer.

CA

Rev. Date: 9/10/2018 Page 2 of 7

Gainful employment categories

(includes data for the two calendar years prior to reporting)

Part Time vs. Full Time Employment

Calendar Year	Graduates Employed in the field 20 to 29 hours per week	Graduates Employed in the field at least 30 hour per week	Total Graduates Employed in the Field
2016	-	-	-
2017	-	-	-

Not applicable. This program does not lead to employment.

Single Position vs. Concurrent Aggregated Positions

Calendar Year	Graduates Employed in field in a single position	Graduates Employed in the field an concurrent aggregated positions	Total Graduates Employed in the Field
2016	-	-	-
2017	-	-	-

Not applicable. This program does not lead to employment.

Self-Employed/Freelance Positions

Calendar Year	Graduates Employed who are self-employed or working freelance	Total Graduates Employed in the Field
2016	-	-
2017	-	-

Not applicable. This program does not lead to employment.

Institutional Employment

Calendar Year	Graduates Employed who are employed by this institution, an employer owned by the institution, or an employer who shares ownership with the institution	Total Graduates Employed in the Field
2016	-	-
2017	-	-

Not applicable. This program does not lead to employment.



GA

Rev. Date: 9/10/2018 Page 3 of 7

License Examination Passage Rates

(includes data for the two calendar years prior to reporting)

Calendar Year	First Available Exam Date 14	No of Graduates in Calendar Year	No. of Graduates Taking Exam ¹³	No. who Passed First Available Exam ¹⁶	No. who Failed First Available Exam	Passage Rate ¹⁵
2016	-	-	-	-	-	-
2017	-	-	-	-	-	-

educational goals.

Student's Initials Date Initial only after you have had sufficient tire

Not applicable. This course does not have any licensure examinations as part of its

Student's Initials	Date	Initial only after you have had sufficient time
		to read and understand the information.

Salary and Wage Information

Calendar Year	Graduates Available for Employment ⁷	Graduates Employed in the Field ⁹	Annual Salary Reported by Graduates Employed in the Field ¹¹
2016	-	-	-
2017	-	-	-

Not applicable. This program does not lead to employment.

Student's Initials	Date	Initial only after you have had sufficient time
		to read and understand the information

If you have any questions about how the data reflected on the above charts was gathered, if you want a list of employment positions determined to be within the field for any specific program for which statistics are reported above, or if you want a list of objective sources of information used to substantiate the salary disclosure reported above, please speak with an Admissions Producer.

This fact sheet is filed with the Bureau for Private Postsecondary Education. Regardless of any information you may have relating to completion rates, placement rates, starting salaries, or license exam passage rates, this fact sheet contains the information as calculated pursuant to state law.

San Francisco School Performance Fact Sheet (2016-2017)
JavaScript Development (60 hours)

Signature and Title of School Official

Any questions a student may have regarding this fact sheet that have not been satisfactorily answered by the institution may be directed to the Bureau for Private Postsecondary Educa-

Rev. Date: 9/10/2018

Page 4 of 7

I have read and understand this School Performance Fact Sheet. The School Performance Fact Sheet was reviewed and discussed with a school official prior to signing an enrollment agreement.

Printed Name of Student

Date

Date

tion at 2535 Capitol Oaks Drive, Suite 400, Sacramento, CA 95833, www.bppe.ca.gov, toll-



Rev. Date: 9/10/2018 Page 5 of 7

Definitions

¹ Number of Students Who Began the Program

The number of students who began a program who were scheduled to complete the program within 100% of the published program length within the reporting calendar year and excludes all students who canceled during the cancellation period

² Students Available for Graduation

The number of students who began the program minus the number of students who have died, been incarcerated, or been called to active military duty

³ Number of On-Time Graduates

The number of students who completed the program within 100% of the published program length within the reporting calendar year

⁴ On-Time Completion Rate

The number of on-time graduates divided by the number of students available for graduation

5 150% Graduates

The number of students who completed the program within 150% of the program length (includes on-time graduates) — not applicable for GA.

⁶ 150% Completion Rate

The number of students who completed the program in the reported calendar year within 150% of the published program length, including on-time graduates, divided by the number of students available for graduation - not applicable for GA.

⁷ Graduates Available for Employment

The number of graduates minus the number of graduates unavailable for employment

8 Graduates Unavailable for Employment

The graduates who, after graduation, die, become incarcerated, are called to active military duty, are international students that leave the United States or do not have a visa allowing employment in the United States, or are continuing their education in an accredited or bureau-approved postsecondary institution

⁹ Graduates Employed in the Field

Graduates who beginning within six months after a student completes the applicable educational program are gainfully employed, whose employment has been reported, and for whom the institution has documented verification of employment. For occupations for which the state requires passing an examination, the six month period begins after the announcement of the examination results for the first examination available after a student completes an applicable educational program

Rev. Date: 9/10/2018

Page 6 of 7

¹⁰ Placement Rate Employed in the Field

Calculated by dividing the number of graduates gainfully employed in the field by the number of graduates available for employment

11 Salary

As reported by the graduate or graduate's employer

¹² No Salary Information Reported

The number of graduates for whom, after making reasonable attempts, the school was not able to obtain salary information

¹³ Number of Graduates Taking Exam

The number of graduates who took the first available exam in the reported calendar year not applicable for GA

¹⁴ First Available Exam Date

The date for the first available exam after a student completed a program - not applicable for GA

¹⁵ Passage Rate

The rate calculated by dividing the number of graduates who passed the exam by the number of graduates who took the reported licensing exam - not applicable for GA

¹⁶ Number Who Passed First Available Exam

The number of graduates who took and passed the first available licensing exam after completing the program - not applicable for GA

Rev. Date: 9/10/2018 Page 7 of 7

Student's Right to Cancel

- 1. Cancellation occurs when the student provides a written notice of cancellation at the address of attendance stated on the enrollment agreement. This can be done by email or by hand delivery. The written notice of cancellation, if sent by mail, is effective when deposited in the mail properly addressed with proper postage.
- 2. The written notice of cancellation need not take any particular form and, however expressed, it is effective if it shows that the student no longer wishes to be bound by the Enrollment Agreement.
- 3. You have the right to cancel your course of instruction, without any penalty or obligation, through attendance at the first class session (the Course Start Date on p. 1 of Enrollment Agreement) or seven days after enrollment (the execution date of Enrollment Agreement), whichever comes later.
- 4. If the Enrollment Agreement is canceled, the school will refund any money he/she paid, less the registration and course materials received by the student within 30 days after the notice of cancellation is received.

Student's Initials _	Date	Initial only after you have had sufficient time
		to read and understand the information.

Cost of Educational Program

Total Charges for the program for students completing on-time in year of 2017: \$3,950 Total Charges may be higher for students that do not complete on-time.

Student's Initials	Date	Initial only after you have had sufficient time
		to read and understand the information.

Rev. Date: 9/11/2018

Page 1 of 7

Federal Aid

Students at General Assembly are not eligible for federal student loans. The U.S. Department of Education has determined that this institution does not meet the criteria that would allow its students to participate in federal aid programs.

Student's Initials _	Date	Initial only after you have had sufficient time
		to read and understand the information.

On-time Completion Rates (Graduation rates)

(includes data for the two calendar years prior to reporting)

Calendar Year	Number of Students Who Began the Program ¹	Students Available for Graduation ²	Number of On-time Graduates ³	On-time Completion Rate ⁴
2016	-	-	-	-
2017	2	2	2	100%

Job Placement Rates

(includes data for the two calendar years prior to reporting)

Calendar Year	Number of Students Who Began the Program ¹	Number of On-Time Graduates ³	Graduates Available for Employment ⁷	Graduates Employed in the Field ⁹	Placement Rate % Employed in the Field ¹⁰
2016	-	-	-	-	-
2017	-	-	-	-	-

Not applicable. This program does not lead to employment.

If you have any questions about how the data reflected on the above charts was gathered, if you want a list of employment positions determined to be within the field for any specific program for which statistics are reported above, or if you want a list of objective sources of information used to substantiate the salary disclosure reported above, please speak with an Admissions Producer.

GA

Rev. Date: 9/11/2018 Page 2 of 7

Gainful employment categories

(includes data for the two calendar years prior to reporting)

Part Time vs. Full Time Employment

Calendar Year	Graduates Employed in the field 20 to 29 hours per week	Graduates Employed in the field at least 30 hour per week	Total Graduates Employed in the Field
2016	-	-	-
2017	-	-	-

Not applicable. This program does not lead to employment.

Single Position vs. Concurrent Aggregated Positions

Calendar Year	Graduates Employed in field in a single position	Graduates Employed in the field an concurrent aggregated positions	Total Graduates Employed in the Field
2016	-	-	-
2017	-	-	-

Not applicable. This program does not lead to employment.

Self-Employed/Freelance Positions

Calendar Year	Graduates Employed who are self-employed or working freelance	Total Graduates Employed in the Field
2016	-	-
2017	-	-

Not applicable. This program does not lead to employment.

Institutional Employment

Calendar Year	Graduates Employed who are employed by this institution, an employer owned by the institution, or an employer who shares ownership with the institution	Total Graduates Employed in the Field
2016	-	-
2017	-	-

Not applicable. This program does not lead to employment.



CA

Rev. Date: 9/11/2018 Page 3 of 7

License Examination Passage Rates

(includes data for the two calendar years prior to reporting)

Calendar Year	First Available Exam Date 14	No of Graduates in Calendar Year	No. of Graduates Taking Exam ¹³	No. who Passed First Available Exam 16	No. who Failed First Available Exam	Passage Rate ¹⁵
2016	-	-	-	-	-	-
2017	-	-	-	-	-	-

Not applicable. This course does not have any licensure examinations as part of its educational goals.					
Student's Initials	_Date	Initial only after you have had sufficient time to read and understand the information.			

Salary and Wage Information

Calenda Year	ar Graduates Available for Employment ⁷	Graduates Employed in the Field ⁹	Annual Salary Reported by Graduates Employed in the Field ¹¹
2016	-	-	-
2017	-	-	-

Not applicable. This program does not lead to employment.

Student's Initials	Date	Initial only after you have had sufficient time
		to read and understand the information.

If you have any questions about how the data reflected on the above charts was gathered, if you want a list of employment positions determined to be within the field for any specific program for which statistics are reported above, or if you want a list of objective sources of information used to substantiate the salary disclosure reported above, please speak with an Admissions Producer.

^{*}This program is new. Therefore, the number of students who graduate, the number of students who are placed, or the starting salary you can earn after finishing the educational program are unknown at this time. Information regarding general salary and placement statistics may be available from government sources or from the institution, but is not equivalent to actual performance data.

San Francisco School Performance Fact Sheet (2016-2017)

This program began on September 11, 2017. The estimated date of availability for two calendar years of data on this program is December 1, 2019. If you have any questions about how the data reflected on the above charts was gathered, please speak with an Admissions Producer.

Rev. Date: 9/11/2018

Page 4 of 7

This fact sheet is filed with the Bureau for Private Postsecondary Education. Regardless of any information you may have relating to completion rates, placement rates, starting salaries, or license exam passage rates, this fact sheet contains the information as calculated pursuant to state law.

Any questions a student may have regarding this fact sheet that have not been satisfactorily answered by the institution may be directed to the Bureau for Private Postsecondary Education at 2535 Capitol Oaks Drive, Suite 400, Sacramento, CA 95833, www.bppe.ca.gov, tollfree telephone number (888) 370-7589 or by fax (916) 263-1897.

I have read and understand this School Performance Fact Sheet. The School Performance Fact Sheet was reviewed and discussed with a school official prior to signing an enrollment agreement.

Printed Name of Student						
Signature of Student	Date					
Signature and Title of School Official	Date					



Definitions

¹ Number of Students Who Began the Program

The number of students who began a program who were scheduled to complete the program within 100% of the published program length within the reporting calendar year and excludes all students who canceled during the cancellation period

Rev. Date: 9/11/2018

Page 5 of 7

² Students Available for Graduation

The number of students who began the program minus the number of students who have died, been incarcerated, or been called to active military duty

³ Number of On-Time Graduates

The number of students who completed the program within 100% of the published program length within the reporting calendar year

⁴ On-Time Completion Rate

The number of on-time graduates divided by the number of students available for graduation

5 150% Graduates

The number of students who completed the program within 150% of the program length (includes on-time graduates) — not applicable for GA.

⁶ 150% Completion Rate

The number of students who completed the program in the reported calendar year within 150% of the published program length, including on-time graduates, divided by the number of students available for graduation - not applicable for GA.

⁷ Graduates Available for Employment

The number of graduates minus the number of graduates unavailable for employment

8 Graduates Unavailable for Employment

The graduates who, after graduation, die, become incarcerated, are called to active military duty, are international students that leave the United States or do not have a visa allowing employment in the United States, or are continuing their education in an accredited or bureau-approved postsecondary institution

⁹ Graduates Employed in the Field

Graduates who beginning within six months after a student completes the applicable educational program are gainfully employed, whose employment has been reported, and for whom the institution has documented verification of employment. For occupations for which the state requires passing an examination, the six month period begins after the announcement of the examination results for the first examination available after a student completes an applicable educational program

¹⁰ Placement Rate Employed in the Field

Calculated by dividing the number of graduates gainfully employed in the field by the number of graduates available for employment

Rev. Date: 9/11/2018

Page 6 of 7

11 Salary

As reported by the graduate or graduate's employer

¹² No Salary Information Reported

The number of graduates for whom, after making reasonable attempts, the school was not able to obtain salary information

¹³ Number of Graduates Taking Exam

The number of graduates who took the first available exam in the reported calendar yearnot applicable for GA

¹⁴ First Available Exam Date

The date for the first available exam after a student completed a program - not applicable for GA

¹⁵ Passage Rate

The rate calculated by dividing the number of graduates who passed the exam by the number of graduates who took the reported licensing exam - not applicable for GA

¹⁶ Number Who Passed First Available Exam

The number of graduates who took and passed the first available licensing exam after completing the program - not applicable for GA

Student's Right to Cancel

1. Cancellation occurs when the student provides a written notice of cancellation at the address of attendance stated on the enrollment agreement. This can be done by email or by hand delivery. The written notice of cancellation, if sent by mail, is effective when deposited in the mail properly addressed with proper postage.

Rev. Date: 9/11/2018

Page 7 of 7

- 2. The written notice of cancellation need not take any particular form and, however expressed, it is effective if it shows that the student no longer wishes to be bound by the Enrollment Agreement.
- 3. You have the right to cancel your course of instruction, without any penalty or obligation, through attendance at the first class session (the Course Start Date on p. 1 of Enrollment Agreement) or seven days after enrollment (the execution date of Enrollment Agreement), whichever comes later.
- 4. If the Enrollment Agreement is canceled, the school will refund any money he/she paid, less the registration and course materials received by the student within 30 days after the notice of cancellation is received.

Student's Initials _	Date	Initial only after you have had sufficient time
		to read and understand the information.

(A)

Cost of Educational Program

Total Charges for the program for students completing on-time in year of 2017: \$1,250 Total Charges may be higher for students that do not complete on-time.

Student's Initials _	Date	Initial only after you have had sufficient time
		to read and understand the information.

Rev. Date: 9/10/2018

Page 1 of 7

Federal Aid

Students at General Assembly are not eligible for federal student loans. The U.S. Department of Education has determined that this institution does not meet the criteria that would allow its students to participate in federal aid programs.

Student's Initials _	Date	Initial only after you have had sufficient time
		to read and understand the information.

On-time Completion Rates (Graduation rates)

(includes data for the two calendar years prior to reporting)

Calendar Year	Number of Students Who Began the Program ¹	Students Available for Graduation ²	Number of On-time Graduates ³	On-time Completion Rate ⁴
2016	12	12	1	8%
2017	37	37	21	57%

Job Placement Rates

(includes data for the two calendar years prior to reporting)

Calendar Year	Number of Students Who Began the Program ¹	Number of On-Time Graduates 3	Graduates Available for Employment ⁷	Graduates Employed in the Field ⁹	Placement Rate % Employed in the Field ¹⁰
2016	-	-	-	-	-
2017	-	-	-	-	-

Not applicable. This program does not lead to employment.

If you have any questions about how the data reflected on the above charts was gathered, if you want a list of employment positions determined to be within the field for any specific program for which statistics are reported above, or if you want a list of objective sources of information used to substantiate the salary disclosure reported above, please speak with an Admissions Producer.

Rev. Date: 9/10/2018 Page 2 of 7

Gainful employment categories

(includes data for the two calendar years prior to reporting)

Part Time vs. Full Time Employment

Calendar Year	Graduates Employed in the field 20 to 29 hours per week	Graduates Employed in the field at least 30 hour per week	Total Graduates Employed in the Field	
2016	-	-	-	
2017	-	-	-	

Not applicable. This program does not lead to employment.

Single Position vs. Concurrent Aggregated Positions

Calendar Year	Graduates Employed in field in a single position	Graduates Employed in the field an concurrent aggregated positions	Total Graduates Employed in the Field
2016	-	-	-
2017	-	-	-

Not applicable. This program does not lead to employment.

Self-Employed/Freelance Positions

Calendar Year	Graduates Employed who are self-employed or working freelance	Total Graduates Employed in the Field
2016	-	-
2017	-	-

Not applicable. This program does not lead to employment.

Institutional Employment

Calendar Year	Graduates Employed who are employed by this institution, an employer owned by the institution, or an employer who shares ownership with the institution	Total Graduates Employed in the Field
2016	-	-
2017	-	-

Not applicable. This program does not lead to employment.

Student's Initials _____ Date ____ Initial only after you have had sufficient time to read and understand the information.

Rev. Date: 9/10/2018 Page 3 of 7

License Examination Passage Rates

(includes data for the two calendar years prior to reporting)

Calendar Year	First Available Exam Date ¹⁴	No of Graduates in Calendar Year	No. of Graduates Taking Exam ¹³	No. who Passed First Available Exam ¹⁶	No. who Failed First Available Exam	Passage Rate ¹⁵
2016	-	-	-	-	-	-
2017	-	-	-	-	-	-

Not applicable. This course does not have any licensure examinations as part of its educational goals.

Student's Initials _	Date	Initial only after you have had sufficient time
		to read and understand the information.

Salary and Wage Information

Calendar Year	Graduates Available for Employment ⁷	Graduates Employed in the Field ⁹	Annual Salary Reported by Graduates Employed in the Field ¹¹
2016	-	-	-
2017	_	_	_

Not applicable. This program does not lead to employment.

Student's Initials	Date	Initial only after you have had sufficient time
		to read and understand the information.

If you have any questions about how the data reflected on the above charts was gathered, if you want a list of employment positions determined to be within the field for any specific program for which statistics are reported above, or if you want a list of objective sources of information used to substantiate the salary disclosure reported above, please speak with an Admissions Producer.

This fact sheet is filed with the Bureau for Private Postsecondary Education. Regardless of any information you may have relating to completion rates, placement rates, starting salaries, or license exam passage rates, this fact sheet contains the information as calculated pursuant to state law.

Rev. Date: 9/10/2018 Page 4 of 7

Any questions a student may have regarding this fact sheet that have not been satisfactorily answered by the institution may be directed to the Bureau for Private Postsecondary Education at 2535 Capitol Oaks Drive, Suite 400, Sacramento, CA 95833, www.bppe.ca.gov, toll-free telephone number (888) 370-7589 or by fax (916) 263-1897.

I have read and understand this School Performance Fact Sheet. The School Performance Fact Sheet was reviewed and discussed with a school official prior to signing an enrollment agreement.

Printed Name of Student		
Signature of Student	Date	
Signature and Title of School Official	Date	

Definitions

¹ Number of Students Who Began the Program

The number of students who began a program who were scheduled to complete the program within 100% of the published program length within the reporting calendar year and excludes all students who canceled during the cancellation period

Rev. Date: 9/10/2018

Page 5 of 7

² Students Available for Graduation

The number of students who began the program minus the number of students who have died, been incarcerated, or been called to active military duty

³ Number of On-Time Graduates

The number of students who completed the program within 100% of the published program length within the reporting calendar year

⁴ On-Time Completion Rate

The number of on-time graduates divided by the number of students available for graduation

5 150% Graduates

The number of students who completed the program within 150% of the program length (includes on-time graduates) — not applicable for GA.

⁶ 150% Completion Rate

The number of students who completed the program in the reported calendar year within 150% of the published program length, including on-time graduates, divided by the number of students available for graduation - not applicable for GA.

⁷ Graduates Available for Employment

The number of graduates minus the number of graduates unavailable for employment

8 Graduates Unavailable for Employment

The graduates who, after graduation, die, become incarcerated, are called to active military duty, are international students that leave the United States or do not have a visa allowing employment in the United States, or are continuing their education in an accredited or bureau-approved postsecondary institution

⁹ Graduates Employed in the Field

Graduates who beginning within six months after a student completes the applicable educational program are gainfully employed, whose employment has been reported, and for whom the institution has documented verification of employment. For occupations for which the state requires passing an examination, the six month period begins after the announcement of the examination results for the first examination available after a student completes an applicable educational program

¹⁰ Placement Rate Employed in the Field

Calculated by dividing the number of graduates gainfully employed in the field by the number of graduates available for employment

Rev. Date: 9/10/2018

Page 6 of 7

11 Salary

As reported by the graduate or graduate's employer

¹² No Salary Information Reported

The number of graduates for whom, after making reasonable attempts, the school was not able to obtain salary information

¹³ Number of Graduates Taking Exam

The number of graduates who took the first available exam in the reported calendar year not applicable for GA

¹⁴ First Available Exam Date

The date for the first available exam after a student completed a program - not applicable for GA

¹⁵ Passage Rate

The rate calculated by dividing the number of graduates who passed the exam by the number of graduates who took the reported licensing exam - not applicable for GA

¹⁶ Number Who Passed First Available Exam

The number of graduates who took and passed the first available licensing exam after completing the program - not applicable for GA

Student's Right to Cancel

1. Cancellation occurs when the student provides a written notice of cancellation at the address of attendance stated on the enrollment agreement. This can be done by email or by hand delivery. The written notice of cancellation, if sent by mail, is effective when deposited in the mail properly addressed with proper postage.

Rev. Date: 9/10/2018

Page 7 of 7

- 2. The written notice of cancellation need not take any particular form and, however expressed, it is effective if it shows that the student no longer wishes to be bound by the Enrollment Agreement.
- 3. You have the right to cancel your course of instruction, without any penalty or obligation, through attendance at the first class session (the Course Start Date on p. 1 of Enrollment Agreement) or seven days after enrollment (the execution date of Enrollment Agreement), whichever comes later.
- 4. If the Enrollment Agreement is canceled, the school will refund any money he/she paid, less the registration and course materials received by the student within 30 days after the notice of cancellation is received.

Student's Initials _	Date	Initial only after you have had sufficient time
		to read and understand the information.

Cost of Educational Program

Total Charges for the program for students completing on-time in year of 2017: \$3,950 Total Charges may be higher for students that do not complete on-time.

Student's Initials _	Date	Initial only after you have had sufficient time
		to read and understand the information.

Rev. Date: 9/10/2018

Page 1 of 7

Federal Aid

Students at General Assembly are not eligible for federal student loans. The U.S. Department of Education has determined that this institution does not meet the criteria that would allow its students to participate in federal aid programs.

Student's Initials _	Date	Initial only after you have had sufficient time
_		to read and understand the information.

On-time Completion Rates (Graduation rates)

(includes data for the two calendar years prior to reporting)

Calendar Year	Number of Students Who Began the Program ¹	Students Available for Graduation ²	Number of On-time Graduates ³	On-time Completion Rate ⁴
2016	272	272	237	87%
2017	190	190	175	92%

Job Placement Rates

(includes data for the two calendar years prior to reporting)

Calendar Year	Number of Students Who Began the Program ¹	Number of On-Time Graduates ³	Graduates Available for Employment ⁷	Graduates Employed in the Field ⁹	Placement Rate % Employed in the Field ¹⁰
2016	-	-	-	-	-
2017	-	-	-	-	-

Not applicable. This program does not lead to employment.

If you have any questions about how the data reflected on the above charts was gathered, if you want a list of employment positions determined to be within the field for any specific program for which statistics are reported above, or if you want a list of objective sources of information used to substantiate the salary disclosure reported above, please speak with an Admissions Producer.

GA

Rev. Date: 9/10/2018 Page 2 of 7

Gainful employment categories

(includes data for the two calendar years prior to reporting)

Part Time vs. Full Time Employment

Calendar Year	Graduates Employed in the field 20 to 29 hours per week	Graduates Employed in the field at least 30 hour per week	Total Graduates Employed in the Field	
2016	-	-	-	
2017	-	-	-	

Not applicable. This program does not lead to employment.

Single Position vs. Concurrent Aggregated Positions

Calendar Year	Graduates Employed in field in a single position	Graduates Employed in the field an concurrent aggregated positions	Total Graduates Employed in the Field
2016	-	-	-
2017	-	-	-

Not applicable. This program does not lead to employment.

Self-Employed/Freelance Positions

Calendar Year	Graduates Employed who are self-employed or working freelance	Total Graduates Employed in the Field
2016	-	-
2017	-	-

Not applicable. This program does not lead to employment.

Institutional Employment

Calendar Graduates Employed who are employed Year by this institution, an employer owned by the institution, or an employer who shares ownership with the institution		Total Graduates Employed in the Field	
2016	-	-	
2017	-	-	

Not applicable. This program does not lead to employment.



GA

Rev. Date: 9/10/2018 Page 3 of 7

License Examination Passage Rates

(includes data for the two calendar years prior to reporting)

Calendar Year	First Available Exam Date 14	No of Graduates in Calendar Year	No. of Graduates Taking Exam ¹³	No. who Passed First Available Exam 16	No. who Failed First Available Exam	Passage Rate ¹⁵
2016	-	-	-	-	-	-
2017	-	-	-	-	-	-

Not applicable. This conducational goals.	ourse does not have a	any licensure examinations as part of its
Student's Initials	Date	_ Initial only after you have had sufficient time

Salary and Wage Information

Calenda Year	ar Graduates Available for Employment ⁷	Graduates Employed in the Field ⁹	Annual Salary Reported by Graduates Employed in the Field ¹¹
2016	-	-	-
2017	-	-	-

Not applicable. This program does not lead to employment.

Student's Initials	Date	Initial only after you have had sufficient time
		to read and understand the information.

If you have any questions about how the data reflected on the above charts was gathered, if you want a list of employment positions determined to be within the field for any specific program for which statistics are reported above, or if you want a list of objective sources of information used to substantiate the salary disclosure reported above, please speak with an Admissions Producer.

This fact sheet is filed with the Bureau for Private Postsecondary Education. Regardless of any information you may have relating to completion rates, placement rates, starting salaries, or license exam passage rates, this fact sheet contains the information as calculated pursuant to state law.

Product Management (40 hours)

Any questions a student may have regarding this fact sheet that have not been satisfactorily answered by the institution may be directed to the Bureau for Private Postsecondary Education at 2535 Capitol Oaks Drive, Suite 400, Sacramento, CA 95833, www.bppe.ca.gov, tollfree telephone number (888) 370-7589 or by fax (916) 263-1897.

Rev. Date: 9/10/2018

Page 4 of 7

I have read and understand this School Performance Fact Sheet. The School Performance Fact Sheet was reviewed and discussed with a school official prior to signing an enrollment agreement.

Printed Name of Student		
Signature of Student	Date	
Signature and Title of School Official	Date	



Rev. Date: 9/10/2018 Page 5 of 7

Definitions

¹ Number of Students Who Began the Program

The number of students who began a program who were scheduled to complete the program within 100% of the published program length within the reporting calendar year and excludes all students who canceled during the cancellation period

² Students Available for Graduation

The number of students who began the program minus the number of students who have died, been incarcerated, or been called to active military duty

³ Number of On-Time Graduates

The number of students who completed the program within 100% of the published program length within the reporting calendar year

⁴ On-Time Completion Rate

The number of on-time graduates divided by the number of students available for graduation

5 150% Graduates

The number of students who completed the program within 150% of the program length (includes on-time graduates) — not applicable for GA.

⁶ 150% Completion Rate

The number of students who completed the program in the reported calendar year within 150% of the published program length, including on-time graduates, divided by the number of students available for graduation - not applicable for GA.

⁷ Graduates Available for Employment

The number of graduates minus the number of graduates unavailable for employment

8 Graduates Unavailable for Employment

The graduates who, after graduation, die, become incarcerated, are called to active military duty, are international students that leave the United States or do not have a visa allowing employment in the United States, or are continuing their education in an accredited or bureau-approved postsecondary institution

⁹ Graduates Employed in the Field

Graduates who beginning within six months after a student completes the applicable educational program are gainfully employed, whose employment has been reported, and for whom the institution has documented verification of employment. For occupations for which the state requires passing an examination, the six month period begins after the announcement of the examination results for the first examination available after a student completes an applicable educational program

10 Placement Rate Employed in the Field

Calculated by dividing the number of graduates gainfully employed in the field by the number of graduates available for employment

Rev. Date: 9/10/2018

Page 6 of 7

11 Salary

As reported by the graduate or graduate's employer

¹² No Salary Information Reported

The number of graduates for whom, after making reasonable attempts, the school was not able to obtain salary information

¹³ Number of Graduates Taking Exam

The number of graduates who took the first available exam in the reported calendar year not applicable for GA

¹⁴ First Available Exam Date

The date for the first available exam after a student completed a program - not applicable for GA

¹⁵ Passage Rate

The rate calculated by dividing the number of graduates who passed the exam by the number of graduates who took the reported licensing exam - not applicable for GA

¹⁶ Number Who Passed First Available Exam

The number of graduates who took and passed the first available licensing exam after completing the program - not applicable for GA



Student's Right to Cancel

1. Cancellation occurs when the student provides a written notice of cancellation at the address of attendance stated on the enrollment agreement. This can be done by email or by hand delivery. The written notice of cancellation, if sent by mail, is effective when deposited in the mail properly addressed with proper postage.

Rev. Date: 9/10/2018

Page 7 of 7

- 2. The written notice of cancellation need not take any particular form and, however expressed, it is effective if it shows that the student no longer wishes to be bound by the Enrollment Agreement.
- 3. You have the right to cancel your course of instruction, without any penalty or obligation, through attendance at the first class session (the Course Start Date on p. 1 of Enrollment Agreement) or seven days after enrollment (the execution date of Enrollment Agreement), whichever comes later.
- 4. If the Enrollment Agreement is canceled, the school will refund any money he/she paid, less the registration and course materials received by the student within 30 days after the notice of cancellation is received.

Student's Initials _	Date	Initial only after you have had sufficient time
		to read and understand the information.

Cost of Educational Program

Total Charges for the program for students completing on-time in year of 2017: \$3,950 Total Charges may be higher for students that do not complete on-time.

Student's Initials _	Date	Initial only after you have had sufficient time
		to read and understand the information.

Rev. Date: 9/11/2018

Page 1 of 7

Federal Aid

Students at General Assembly are not eligible for federal student loans. The U.S. Department of Education has determined that this institution does not meet the criteria that would allow its students to participate in federal aid programs.

Student's Initials _	Date	Initial only after you have had sufficient time
_		to read and understand the information.

On-time Completion Rates (Graduation rates)

(includes data for the two calendar years prior to reporting)

Calendar Year	Number of Students Who Began the Program ¹	Students Available for Graduation ²	Number of On-time Graduates ³	On-time Completion Rate ⁴
2016	-	-	-	-
2017	25	25	23	92%

Job Placement Rates

(includes data for the two calendar years prior to reporting)

Calendar Year	Number of Students Who Began the Program ¹	Number of On-Time Graduates ³	Graduates Available for Employment ⁷	Graduates Employed in the Field ⁹	Placement Rate % Employed in the Field ¹⁰
2016	-	-	-	-	-
2017	-	-	-	-	-

Not applicable. This program does not lead to employment.

If you have any questions about how the data reflected on the above charts was gathered, if you want a list of employment positions determined to be within the field for any specific program for which statistics are reported above, or if you want a list of objective sources of information used to substantiate the salary disclosure reported above, please speak with an Admissions Producer.

GA

Rev. Date: 9/11/2018 Page 2 of 7

Gainful employment categories

(includes data for the two calendar years prior to reporting)

Part Time vs. Full Time Employment

Calendar Year	Graduates Employed in the field 20 to 29 hours per week	Graduates Employed in the field at least 30 hour per week	Total Graduates Employed in the Field
2016	-	-	-
2017	-	-	-

Not applicable. This program does not lead to employment.

Single Position vs. Concurrent Aggregated Positions

Calendar Year	Graduates Employed in field in a single position	Graduates Employed in the field an concurrent aggregated positions	Total Graduates Employed in the Field
2016	-	-	-
2017	-	-	-

Not applicable. This program does not lead to employment.

Self-Employed/Freelance Positions

Calendar Year	Graduates Employed who are self-employed or working freelance	Total Graduates Employed in the Field
2016	-	-
2017	-	-

Not applicable. This program does not lead to employment.

Institutional Employment

Calendar Year	Graduates Employed who are employed by this institution, an employer owned by the institution, or an employer who shares ownership with the institution	Total Graduates Employed in the Field
2016	-	-
2017	-	-

Not applicable. This program does not lead to employment.



CA

Rev. Date: 9/11/2018 Page 3 of 7

License Examination Passage Rates

(includes data for the two calendar years prior to reporting)

Calendar Year	First Available Exam Date 14	No of Graduates in Calendar Year	No. of Graduates Taking Exam ¹³	No. who Passed First Available Exam 16	No. who Failed First Available Exam	Passage Rate ¹⁵
2016	-	-	-	-	-	-
2017	-	-	-	-	-	-

Not applicable. This cou educational goals.	ırse does not have an	y licensure examinations as part of its
Student's Initials	_Date	Initial only after you have had sufficient time to read and understand the information.

Salary and Wage Information

Calendar Year	Graduates Available for Employment ⁷	Graduates Employed in the Field ⁹	Annual Salary Reported by Graduates Employed in the Field ¹¹
2016	-	-	-
2017	-	-	-

Not applicable. This program does not lead to employment.

Student's Initials _	Date	Initial only after you have had sufficient time
		to read and understand the information.

If you have any questions about how the data reflected on the above charts was gathered, if you want a list of employment positions determined to be within the field for any specific program for which statistics are reported above, or if you want a list of objective sources of information used to substantiate the salary disclosure reported above, please speak with an Admissions Producer.

^{*}This program is new. Therefore, the number of students who graduate, the number of students who are placed, or the starting salary you can earn after finishing the educational program are unknown at this time. Information regarding general salary and placement statistics may be available from government sources or from the institution, but is not equivalent to actual performance data.



Rev. Date: 9/11/2018 Page 4 of 7

This program began on June 19, 2017. The estimated date of availability for two calendar years of data on this program is December 1, 2019. If you have any questions about how the data reflected on the above charts was gathered, please speak with an Admissions Producer.

This fact sheet is filed with the Bureau for Private Postsecondary Education. Regardless of any information you may have relating to completion rates, placement rates, starting salaries, or license exam passage rates, this fact sheet contains the information as calculated pursuant to state law.

Any questions a student may have regarding this fact sheet that have not been satisfactorily answered by the institution may be directed to the Bureau for Private Postsecondary Education at 2535 Capitol Oaks Drive, Suite 400, Sacramento, CA 95833, www.bppe.ca.gov, tollfree telephone number (888) 370-7589 or by fax (916) 263-1897.

I have read and understand this School Performance Fact Sheet. The School Performance Fact Sheet was reviewed and discussed with a school official prior to signing an enrollment agreement.

Printed Name of Student		
Signature of Student	Date	
Signature and Title of School Official	Date	

Rev. Date: 9/11/2018 Page 5 of 7

Definitions

¹ Number of Students Who Began the Program

The number of students who began a program who were scheduled to complete the program within 100% of the published program length within the reporting calendar year and excludes all students who canceled during the cancellation period

² Students Available for Graduation

The number of students who began the program minus the number of students who have died, been incarcerated, or been called to active military duty

³ Number of On-Time Graduates

The number of students who completed the program within 100% of the published program length within the reporting calendar year

⁴ On-Time Completion Rate

The number of on-time graduates divided by the number of students available for graduation

5 150% Graduates

The number of students who completed the program within 150% of the program length (includes on-time graduates) — not applicable for GA.

⁶ 150% Completion Rate

The number of students who completed the program in the reported calendar year within 150% of the published program length, including on-time graduates, divided by the number of students available for graduation - not applicable for GA.

⁷ Graduates Available for Employment

The number of graduates minus the number of graduates unavailable for employment

8 Graduates Unavailable for Employment

The graduates who, after graduation, die, become incarcerated, are called to active military duty, are international students that leave the United States or do not have a visa allowing employment in the United States, or are continuing their education in an accredited or bureau-approved postsecondary institution

⁹ Graduates Employed in the Field

Graduates who beginning within six months after a student completes the applicable educational program are gainfully employed, whose employment has been reported, and for whom the institution has documented verification of employment. For occupations for which the state requires passing an examination, the six month period begins after the announcement of the examination results for the first examination available after a student completes an applicable educational program

¹⁰ Placement Rate Employed in the Field

Calculated by dividing the number of graduates gainfully employed in the field by the number of graduates available for employment

Rev. Date: 9/11/2018

Page 6 of 7

11 Salary

As reported by the graduate or graduate's employer

¹² No Salary Information Reported

The number of graduates for whom, after making reasonable attempts, the school was not able to obtain salary information

¹³ Number of Graduates Taking Exam

The number of graduates who took the first available exam in the reported calendar year not applicable for GA

¹⁴ First Available Exam Date

The date for the first available exam after a student completed a program - not applicable for GA

¹⁵ Passage Rate

The rate calculated by dividing the number of graduates who passed the exam by the number of graduates who took the reported licensing exam - not applicable for GA

¹⁶ Number Who Passed First Available Exam

The number of graduates who took and passed the first available licensing exam after completing the program - not applicable for GA

Rev. Date: 9/11/2018 Page 7 of 7

Student's Right to Cancel

- 1. Cancellation occurs when the student provides a written notice of cancellation at the address of attendance stated on the enrollment agreement. This can be done by email or by hand delivery. The written notice of cancellation, if sent by mail, is effective when deposited in the mail properly addressed with proper postage.
- 2. The written notice of cancellation need not take any particular form and, however expressed, it is effective if it shows that the student no longer wishes to be bound by the Enrollment Agreement.
- 3. You have the right to cancel your course of instruction, without any penalty or obligation, through attendance at the first class session (the Course Start Date on p. 1 of Enrollment Agreement) or seven days after enrollment (the execution date of Enrollment Agreement), whichever comes later.
- 4. If the Enrollment Agreement is canceled, the school will refund any money he/she paid, less the registration and course materials received by the student within 30 days after the notice of cancellation is received.

Student's Initials _	Date	Initial only after you have had sufficient time
		to read and understand the information.

Cost of Educational Program

Total Charges for the program for students completing on-time in year of 2017: \$3,950 Total Charges may be higher for students that do not complete on-time.

Student's Initials _	Date	Initial only after you have had sufficient time
		to read and understand the information.

Rev. Date: 9/10/2018

Page 1 of 7

Federal Aid

Students at General Assembly are not eligible for federal student loans. The U.S. Department of Education has determined that this institution does not meet the criteria that would allow its students to participate in federal aid programs.

Student's Initials _	Date	Initial only after you have had sufficient time
_		to read and understand the information.

On-time Completion Rates (Graduation rates)

(includes data for the two calendar years prior to reporting)

Calendar Year	Number of Students Who Began the Program ¹	Students Available for Graduation ²	Number of On-time Graduates ³	On-time Completion Rate ⁴
2016	303	303	278	92%
2017	282	282	256	91%

Job Placement Rates

(includes data for the two calendar years prior to reporting)

Calendar Year	Number of Students Who Began the Program ¹	Number of On-Time Graduates ³	Graduates Available for Employment ⁷	Graduates Employed in the Field ⁹	Placement Rate % Employed in the Field ¹⁰
2016	-	-	-	-	-
2017	-	-	-	-	-

Not applicable. This program does not lead to employment.

If you have any questions about how the data reflected on the above charts was gathered, if you want a list of employment positions determined to be within the field for any specific program for which statistics are reported above, or if you want a list of objective sources of information used to substantiate the salary disclosure reported above, please speak with an Admissions Producer.

CA

Rev. Date: 9/10/2018 Page 2 of 7

Gainful employment categories

(includes data for the two calendar years prior to reporting)

Part Time vs. Full Time Employment

Calendar Year	Graduates Employed in the field 20 to 29 hours per week	Graduates Employed in the field at least 30 hour per week	Total Graduates Employed in the Field
2016	-	-	-
2017	-	-	-

Not applicable. This program does not lead to employment.

Single Position vs. Concurrent Aggregated Positions

Calendar Year	Graduates Employed in field in a single position	Graduates Employed in the field an concurrent aggregated positions	Total Graduates Employed in the Field
2016	-	-	-
2017	-	-	-

Not applicable. This program does not lead to employment.

Self-Employed/Freelance Positions


Calendar Year	Graduates Employed who are self-employed or working freelance	Total Graduates Employed in the Field
2016	-	-
2017	-	-

Not applicable. This program does not lead to employment.

Institutional Employment

Calendar Year	Graduates Employed who are employed by this institution, an employer owned by the institution, or an employer who shares ownership with the institution	Total Graduates Employed in the Field
2016	-	-
2017	-	-

Not applicable. This program does not lead to employment.



GA

Rev. Date: 9/10/2018 Page 3 of 7

License Examination Passage Rates

(includes data for the two calendar years prior to reporting)

Calendar Year	First Available Exam Date 14	No of Graduates in Calendar Year	No. of Graduates Taking Exam ¹³	No. who Passed First Available Exam 16	No. who Failed First Available Exam	Passage Rate ¹⁵
2016	-	-	-	-	-	-
2017	-	-	-	-	-	-

educational goals.	ourse does not have a	ny licensure examinations as part of its
Student's Initials	Date	Initial only after you have had sufficient time

Salary and Wage Information

Calendar Year	Graduates Available for Employment ⁷	Graduates Employed in the Field ⁹	Annual Salary Reported by Graduates Employed in the Field ¹¹
2016	-	-	-
2017	-	-	-

Not applicable. This program does not lead to employment.

Student's Initials	Date	Initial only after you have had sufficient time		
		to read and understand the information.		

If you have any questions about how the data reflected on the above charts was gathered, if you want a list of employment positions determined to be within the field for any specific program for which statistics are reported above, or if you want a list of objective sources of information used to substantiate the salary disclosure reported above, please speak with an Admissions Producer.

This fact sheet is filed with the Bureau for Private Postsecondary Education. Regardless of any information you may have relating to completion rates, placement rates, starting salaries, or license exam passage rates, this fact sheet contains the information as calculated pursuant to state law.

San Francisco School Performance Fact Sheet (2016-2017)

Any questions a student may have regarding this fact sheet that have not been satisfactorily answered by the institution may be directed to the Bureau for Private Postsecondary Education at 2535 Capitol Oaks Drive, Suite 400, Sacramento, CA 95833, www.bppe.ca.gov, tollfree telephone number (888) 370-7589 or by fax (916) 263-1897.

Rev. Date: 9/10/2018

Page 4 of 7

I have read and understand this School Performance Fact Sheet. The School Performance Fact Sheet was reviewed and discussed with a school official prior to signing an enrollment agreement.

Printed Name of Student		
Signature of Student	Date	
Signature and Title of School Official	Date	

Definitions

¹ Number of Students Who Began the Program

The number of students who began a program who were scheduled to complete the program within 100% of the published program length within the reporting calendar year and excludes all students who canceled during the cancellation period

Rev. Date: 9/10/2018

Page 5 of 7

² Students Available for Graduation

The number of students who began the program minus the number of students who have died, been incarcerated, or been called to active military duty

³ Number of On-Time Graduates

The number of students who completed the program within 100% of the published program length within the reporting calendar year

⁴ On-Time Completion Rate

The number of on-time graduates divided by the number of students available for graduation

5 150% Graduates

The number of students who completed the program within 150% of the program length (includes on-time graduates) — not applicable for GA.

⁶ 150% Completion Rate

The number of students who completed the program in the reported calendar year within 150% of the published program length, including on-time graduates, divided by the number of students available for graduation - not applicable for GA.

⁷ Graduates Available for Employment

The number of graduates minus the number of graduates unavailable for employment

8 Graduates Unavailable for Employment

The graduates who, after graduation, die, become incarcerated, are called to active military duty, are international students that leave the United States or do not have a visa allowing employment in the United States, or are continuing their education in an accredited or bureau-approved postsecondary institution

⁹ Graduates Employed in the Field

Graduates who beginning within six months after a student completes the applicable educational program are gainfully employed, whose employment has been reported, and for whom the institution has documented verification of employment. For occupations for which the state requires passing an examination, the six month period begins after the announcement of the examination results for the first examination available after a student completes an applicable educational program

¹⁰ Placement Rate Employed in the Field

Calculated by dividing the number of graduates gainfully employed in the field by the number of graduates available for employment

Rev. Date: 9/10/2018

Page 6 of 7

11 Salary

As reported by the graduate or graduate's employer

¹² No Salary Information Reported

The number of graduates for whom, after making reasonable attempts, the school was not able to obtain salary information

¹³ Number of Graduates Taking Exam

The number of graduates who took the first available exam in the reported calendar year not applicable for GA

¹⁴ First Available Exam Date

The date for the first available exam after a student completed a program - not applicable for GA

¹⁵ Passage Rate

The rate calculated by dividing the number of graduates who passed the exam by the number of graduates who took the reported licensing exam - not applicable for GA

¹⁶ Number Who Passed First Available Exam

The number of graduates who took and passed the first available licensing exam after completing the program - not applicable for GA

Student's Right to Cancel

1. Cancellation occurs when the student provides a written notice of cancellation at the address of attendance stated on the enrollment agreement. This can be done by email or by hand delivery. The written notice of cancellation, if sent by mail, is effective when deposited in the mail properly addressed with proper postage.

Rev. Date: 9/10/2018

Page 7 of 7

- 2. The written notice of cancellation need not take any particular form and, however expressed, it is effective if it shows that the student no longer wishes to be bound by the Enrollment Agreement.
- 3. You have the right to cancel your course of instruction, without any penalty or obligation, through attendance at the first class session (the Course Start Date on p. 1 of Enrollment Agreement) or seven days after enrollment (the execution date of Enrollment Agreement), whichever comes later.
- 4. If the Enrollment Agreement is canceled, the school will refund any money he/she paid, less the registration and course materials received by the student within 30 days after the notice of cancellation is received.

Student's Initials _	Date	Initial only after you have had sufficient time
		to read and understand the information.

Cost of Educational Program

Total Charges for the program for students completing on-time in year of 2017: \$3,950 Total Charges may be higher for students that do not complete on-time.

Student's Initials _	Date	Initial only after you have had sufficient time
		to read and understand the information.

Rev. Date: 9/11/2018

Page 1 of 7

Federal Aid

Students at General Assembly are not eligible for federal student loans. The U.S. Department of Education has determined that this institution does not meet the criteria that would allow its students to participate in federal aid programs.

Student's Initials _	Date	Initial only after you have had sufficient time
		to read and understand the information.

On-time Completion Rates (Graduation rates)

(includes data for the two calendar years prior to reporting)

Calenda Year	r Number of Students Who Began the Program ¹	Students Available for Graduation ²	Number of On-time Graduates ³	On-time Completion Rate ⁴
2016	-	-	-	-
2017	5	5	5	100%

Job Placement Rates

(includes data for the two calendar years prior to reporting)

Calendar Year	Number of Students Who Began the Program ¹	Number of On-Time Graduates ³	Graduates Available for Employment ⁷	Graduates Employed in the Field ⁹	Placement Rate % Employed in the Field ¹⁰
2016	-	-	-	-	-
2017	-	-	-	-	-

Not applicable. This program does not lead to employment.

If you have any questions about how the data reflected on the above charts was gathered, if you want a list of employment positions determined to be within the field for any specific program for which statistics are reported above, or if you want a list of objective sources of information used to substantiate the salary disclosure reported above, please speak with an Admissions Producer.

CA

Rev. Date: 9/11/2018 Page 2 of 7

Gainful employment categories

(includes data for the two calendar years prior to reporting)

Part Time vs. Full Time Employment

Calendar Year	Graduates Employed in the field 20 to 29 hours per week	Graduates Employed in the field at least 30 hour per week	Total Graduates Employed in the Field
2016	-	-	-
2017	-	-	-

Not applicable. This program does not lead to employment.

Single Position vs. Concurrent Aggregated Positions

Calendar Year	Graduates Employed in field in a single position	Graduates Employed in the field an concurrent aggregated positions	Total Graduates Employed in the Field
2016	-	-	-
2017	-	-	-

Not applicable. This program does not lead to employment.

Self-Employed/Freelance Positions

Calendar Year	Graduates Employed who are self-employed or working freelance	Total Graduates Employed in the Field
2016	-	-
2017	-	-

Not applicable. This program does not lead to employment.

Institutional Employment

Calendar Year	Graduates Employed who are employed by this institution, an employer owned by the institution, or an employer who shares ownership with the institution	Total Graduates Employed in the Field
2016	-	-
2017	-	-

Not applicable. This program does not lead to employment.



Rev. Date: 9/11/2018 Page 3 of 7

License Examination Passage Rates

(includes data for the two calendar years prior to reporting)

Calendar Year	First Available Exam Date 14	No of Graduates in Calendar Year	No. of Graduates Taking Exam ¹³	No. who Passed First Available Exam 16	No. who Failed First Available Exam	Passage Rate ¹⁵
2016	-	-	-	-	-	-
2017	-	-	-	-	-	-

Not applicable. This cou educational goals.	ırse does not have an	y licensure examinations as part of its
Student's Initials	_Date	Initial only after you have had sufficient time to read and understand the information.

Salary and Wage Information

Calenda Year	ar Graduates Available for Employment ⁷	Graduates Employed in the Field ⁹	Annual Salary Reported by Graduates Employed in the Field ¹¹
2016	-	-	-
2017	-	-	-

Not applicable. This program does not lead to employment.

Student's Initials	Date	Initial only after you have had sufficient time
		to read and understand the information.

If you have any questions about how the data reflected on the above charts was gathered, if you want a list of employment positions determined to be within the field for any specific program for which statistics are reported above, or if you want a list of objective sources of information used to substantiate the salary disclosure reported above, please speak with an Admissions Producer.

^{*}This program is new. Therefore, the number of students who graduate, the number of students who are placed, or the starting salary you can earn after finishing the educational program are unknown at this time. Information regarding general salary and placement statistics may be available from government sources or from the institution, but is not equivalent to actual performance data.

San Francisco School Performance Fact Sheet (2016-2017)
User Experience Design Remote (40 hours)

This program began on June 19, 2017. The estimated date of availability for two calendar years of data on this program is December 1, 2019. If you have any questions about how the data reflected on the above charts was gathered, please speak with an Admissions Producer.

Rev. Date: 9/11/2018

Page 4 of 7

This fact sheet is filed with the Bureau for Private Postsecondary Education. Regardless of any information you may have relating to completion rates, placement rates, starting salaries, or license exam passage rates, this fact sheet contains the information as calculated pursuant to state law.

Any questions a student may have regarding this fact sheet that have not been satisfactorily answered by the institution may be directed to the Bureau for Private Postsecondary Education at 2535 Capitol Oaks Drive, Suite 400, Sacramento, CA 95833, www.bppe.ca.gov, toll-free telephone number (888) 370-7589 or by fax (916) 263-1897.

I have read and understand this School Performance Fact Sheet. The School Performance Fact Sheet was reviewed and discussed with a school official prior to signing an enrollment agreement.

Printed Name of Student		
Signature of Student	Date	
Signature and Title of School Official	Date	

Definitions

¹ Number of Students Who Began the Program

The number of students who began a program who were scheduled to complete the program within 100% of the published program length within the reporting calendar year and excludes all students who canceled during the cancellation period

Rev. Date: 9/11/2018

Page 5 of 7

² Students Available for Graduation

The number of students who began the program minus the number of students who have died, been incarcerated, or been called to active military duty

³ Number of On-Time Graduates

The number of students who completed the program within 100% of the published program length within the reporting calendar year

⁴ On-Time Completion Rate

The number of on-time graduates divided by the number of students available for graduation

5 150% Graduates

The number of students who completed the program within 150% of the program length (includes on-time graduates) — not applicable for GA.

⁶ 150% Completion Rate

The number of students who completed the program in the reported calendar year within 150% of the published program length, including on-time graduates, divided by the number of students available for graduation - not applicable for GA.

⁷ Graduates Available for Employment

The number of graduates minus the number of graduates unavailable for employment

8 Graduates Unavailable for Employment

The graduates who, after graduation, die, become incarcerated, are called to active military duty, are international students that leave the United States or do not have a visa allowing employment in the United States, or are continuing their education in an accredited or bureau-approved postsecondary institution

⁹ Graduates Employed in the Field

Graduates who beginning within six months after a student completes the applicable educational program are gainfully employed, whose employment has been reported, and for whom the institution has documented verification of employment. For occupations for which the state requires passing an examination, the six month period begins after the announcement of the examination results for the first examination available after a student completes an applicable educational program

Rev. Date: 9/11/2018 Page 6 of 7

¹⁰ Placement Rate Employed in the Field

Calculated by dividing the number of graduates gainfully employed in the field by the number of graduates available for employment

11 Salary

As reported by the graduate or graduate's employer

¹² No Salary Information Reported

The number of graduates for whom, after making reasonable attempts, the school was not able to obtain salary information

¹³ Number of Graduates Taking Exam

The number of graduates who took the first available exam in the reported calendar year not applicable for GA

¹⁴ First Available Exam Date

The date for the first available exam after a student completed a program - not applicable for GA

¹⁵ Passage Rate

The rate calculated by dividing the number of graduates who passed the exam by the number of graduates who took the reported licensing exam - not applicable for GA

¹⁶ Number Who Passed First Available Exam

The number of graduates who took and passed the first available licensing exam after completing the program - not applicable for GA



Student's Right to Cancel

1. Cancellation occurs when the student provides a written notice of cancellation at the address of attendance stated on the enrollment agreement. This can be done by email or by hand delivery. The written notice of cancellation, if sent by mail, is effective when deposited in the mail properly addressed with proper postage.

Rev. Date: 9/11/2018

Page 7 of 7

- 2. The written notice of cancellation need not take any particular form and, however expressed, it is effective if it shows that the student no longer wishes to be bound by the Enrollment Agreement.
- 3. You have the right to cancel your course of instruction, without any penalty or obligation, through attendance at the first class session (the Course Start Date on p. 1 of Enrollment Agreement) or seven days after enrollment (the execution date of Enrollment Agreement), whichever comes later.
- 4. If the Enrollment Agreement is canceled, the school will refund any money he/she paid, less the registration and course materials received by the student within 30 days after the notice of cancellation is received.

Student's Initials _	Date	Initial only after you have had sufficient time
		to read and understand the information.

Cost	of I	Edua	ratio	nal P	roars	m

Total Charges for the program for students completing on-time in year of 2017: \$850 Total Charges may be higher for students that do not complete on-time.

Student's InitialsDate		Initial only after you have had sufficient time
		to read and understand the information.

Rev. Date: 9/10/2018

Page 1 of 7

Federal Aid

Students at General Assembly are not eligible for federal student loans. The U.S. Department of Education has determined that this institution does not meet the criteria that would allow its students to participate in federal aid programs.

Student's Initials _	Date	Initial only after you have had sufficient time
_		to read and understand the information.

On-time Completion Rates (Graduation rates)

(includes data for the two calendar years prior to reporting)

Calendar Year	Number of Students Who Began the Program ¹	Students Available for Graduation ²	Number of On-time Graduates ³	On-time Completion Rate ⁴
2016	83	83	27	33%
2017	141	141	80	57%

Job Placement Rates

(includes data for the two calendar years prior to reporting)

Calendar Year	Number of Students Who Began the Program ¹	Number of On-Time Graduates ³	Graduates Available for Employment ⁷	Graduates Employed in the Field ⁹	Placement Rate % Employed in the Field ¹⁰
2016	-	-	-	-	-
2017	-	-	-	-	-

Not applicable. This program does not lead to employment.

If you have any questions about how the data reflected on the above charts was gathered, if you want a list of employment positions determined to be within the field for any specific program for which statistics are reported above, or if you want a list of objective sources of information used to substantiate the salary disclosure reported above, please speak with an Admissions Producer.

CA

Rev. Date: 9/10/2018 Page 2 of 7

Gainful employment categories

(includes data for the two calendar years prior to reporting)

Part Time vs. Full Time Employment

Calendar Graduates Employed Year in the field 20 to 29 hours per week		Graduates Employed in the field at least 30 hour per week	Total Graduates Employed in the Field
2016	-	-	-
2017	-	-	-

Not applicable. This program does not lead to employment.

Single Position vs. Concurrent Aggregated Positions

Calendar Year	Graduates Employed in field in a single position	Graduates Employed in the field an concurrent aggregated positions	Total Graduates Employed in the Field
2016	-	-	-
2017	-	-	-

Not applicable. This program does not lead to employment.

Self-Employed/Freelance Positions

Calendar Year	Graduates Employed who are self-employed or working freelance	Total Graduates Employed in the Field
2016	-	-
2017	-	-

Not applicable. This program does not lead to employment.

Institutional Employment

Calendar Year	Graduates Employed who are employed by this institution, an employer owned by the institution, or an employer who shares ownership with the institution	Total Graduates Employed in the Field
2016	-	-
2017	-	-

Not applicable. This program does not lead to employment.

Student's Initials _____ Date ____ Initial only after you have had sufficient time to read and understand the information.

License Examination Passage Rates

(includes data for the two calendar years prior to reporting)

Calendar Year	First Available Exam Date 14	No of Graduates in Calendar Year	No. of Graduates Taking Exam ¹³	No. who Passed First Available Exam ¹⁶	No. who Failed First Available Exam	Passage Rate 15
2016	-	-	-	-	-	-
2017	-	-	-	-	-	-

Rev. Date: 9/10/2018

Page 3 of 7

Not applicable. This course does not have any licensure examinations as part of its educational goals.

Student's Initials	Date	Initial only after you have had sufficient time
		to read and understand the information.

Salary and Wage Information

Calendar Year	Graduates Available for Employment ⁷	Graduates Employed in the Field ⁹	Annual Salary Reported by Graduates Employed in the Field ¹¹
2016	-	-	-

Not applicable. This program does not lead to employment.

Student's Initials	Date	Initial only after you have had sufficient time
		to read and understand the information.

If you have any questions about how the data reflected on the above charts was gathered, if you want a list of employment positions determined to be within the field for any specific program for which statistics are reported above, or if you want a list of objective sources of information used to substantiate the salary disclosure reported above, please speak with an Admissions Producer.

This fact sheet is filed with the Bureau for Private Postsecondary Education. Regardless of any information you may have relating to completion rates, placement rates, starting salaries, or license exam passage rates, this fact sheet contains the information as calculated pursuant to state law.

Rev. Date: 9/10/2018 Page 4 of 7

Any questions a student may have regarding this fact sheet that have not been satisfactorily answered by the institution may be directed to the Bureau for Private Postsecondary Education at 2535 Capitol Oaks Drive, Suite 400, Sacramento, CA 95833, www.bppe.ca.gov, toll-free telephone number (888) 370-7589 or by fax (916) 263-1897.

I have read and understand this School Performance Fact Sheet. The School Performance Fact Sheet was reviewed and discussed with a school official prior to signing an enrollment agreement.

Printed Name of Student		
Signature of Student	Date	
Signature and Title of School Official	Date	

Definitions

¹ Number of Students Who Began the Program

The number of students who began a program who were scheduled to complete the program within 100% of the published program length within the reporting calendar year and excludes all students who canceled during the cancellation period

Rev. Date: 9/10/2018

Page 5 of 7

² Students Available for Graduation

The number of students who began the program minus the number of students who have died, been incarcerated, or been called to active military duty

³ Number of On-Time Graduates

The number of students who completed the program within 100% of the published program length within the reporting calendar year

⁴ On-Time Completion Rate

The number of on-time graduates divided by the number of students available for graduation

5 150% Graduates

The number of students who completed the program within 150% of the program length (includes on-time graduates) — not applicable for GA.

⁶ 150% Completion Rate

The number of students who completed the program in the reported calendar year within 150% of the published program length, including on-time graduates, divided by the number of students available for graduation - not applicable for GA.

⁷ Graduates Available for Employment

The number of graduates minus the number of graduates unavailable for employment

8 Graduates Unavailable for Employment

The graduates who, after graduation, die, become incarcerated, are called to active military duty, are international students that leave the United States or do not have a visa allowing employment in the United States, or are continuing their education in an accredited or bureau-approved postsecondary institution

⁹ Graduates Employed in the Field

Graduates who beginning within six months after a student completes the applicable educational program are gainfully employed, whose employment has been reported, and for whom the institution has documented verification of employment. For occupations for which the state requires passing an examination, the six month period begins after the announcement of the examination results for the first examination available after a student completes an applicable educational program

Rev. Date: 9/10/2018 Page 6 of 7

¹⁰ Placement Rate Employed in the Field

Calculated by dividing the number of graduates gainfully employed in the field by the number of graduates available for employment

11 Salary

As reported by the graduate or graduate's employer

¹² No Salary Information Reported

The number of graduates for whom, after making reasonable attempts, the school was not able to obtain salary information

¹³ Number of Graduates Taking Exam

The number of graduates who took the first available exam in the reported calendar yearnot applicable for GA

¹⁴ First Available Exam Date

The date for the first available exam after a student completed a program - not applicable for GA

¹⁵ Passage Rate

The rate calculated by dividing the number of graduates who passed the exam by the number of graduates who took the reported licensing exam - not applicable for GA

¹⁶ Number Who Passed First Available Exam

The number of graduates who took and passed the first available licensing exam after completing the program - not applicable for GA

Student's Right to Cancel

1. Cancellation occurs when the student provides a written notice of cancellation at the address of attendance stated on the enrollment agreement. This can be done by email or by hand delivery. The written notice of cancellation, if sent by mail, is effective when deposited in the mail properly addressed with proper postage.

Rev. Date: 9/10/2018

Page 7 of 7

- 2. The written notice of cancellation need not take any particular form and, however expressed, it is effective if it shows that the student no longer wishes to be bound by the Enrollment Agreement.
- 3. You have the right to cancel your course of instruction, without any penalty or obligation, through attendance at the first class session (the Course Start Date on p. 1 of Enrollment Agreement) or seven days after enrollment (the execution date of Enrollment Agreement), whichever comes later.
- 4. If the Enrollment Agreement is canceled, the school will refund any money he/she paid, less the registration and course materials received by the student within 30 days after the notice of cancellation is received.

Student's Initials _	Date	Initial only after you have had sufficient time
		to read and understand the information.

Cost of Educational Program

Total Charges for the program for students completing on-time in year of 2017: \$14,950 Total Charges may be higher for students that do not complete on-time.

Student's Initials _	Date	Initial only after you have had sufficient time
		to read and understand the information.

Rev. Date: 9/10/2018

Page 1 of 7

Federal Aid

Students at General Assembly are not eligible for federal student loans. The U.S. Department of Education has determined that this institution does not meet the criteria that would allow its students to participate in federal aid programs.

Student's Initials _	Date	Initial only after you have had sufficient time
_		to read and understand the information.

On-time Completion Rates (Graduation rates)

(includes data for the two calendar years prior to reporting)

Calendar Year	Number of Students Who Began the Program ¹	Students Available for Graduation ²	Number of On-time Graduates ³	On-time Completion Rate ⁴
2016	291	291	284	98%
2017	179	179	169	94%

Job Placement Rates

(includes data for the two calendar years prior to reporting)

Calendar Year	Number of Students Who Began the Program ¹	Number of On-Time Graduates 3	Graduates Available for Employment ⁷	Graduates Employed in the Field ⁹	Placement Rate % Employed in the Field ¹⁰
2016	291	291	270	157	58.15%
2017	179	179	161	123	76.40%

If you have any questions about how the data reflected on the above charts was gathered, if you want a list of employment positions determined to be within the field for any specific program for which statistics are reported above, or if you want a list of objective sources of information used to substantiate the salary disclosure reported above, please speak with an Admissions Producer.

CA

Rev. Date: 9/10/2018 Page 2 of 7

Gainful employment categories

(includes data for the two calendar years prior to reporting)

Part Time vs. Full Time Employment

Calendar Year	Graduates Employed in the field 20 to 29 hours per week	Graduates Employed in the field at least 30 hour per week	Total Graduates Employed in the Field
2016	30	127	157
2017	3	120	123

Single Position vs. Concurrent Aggregated Positions

Calendar Year	Graduates Employed in field in a single position	Graduates Employed in the field an concurrent aggregated positions	Total Graduates Employed in the Field
2016	152	5	157
2017	119	4	123

Self-Employed/Freelance Positions

Calendar Year	Graduates Employed who are self-employed or working freelance	Total Graduates Employed in the Field
2016	5	157
2017	5	123

Institutional Employment

Calendar Graduates Employed who are employed Year by this institution, an employer owned by the institution, or an employer who shares ownership with the institution		Total Graduates Employed in the Field
2016	5	157
2017	3	123

Student's Initials _	Date	Initial only after you have had sufficient time
		to read and understand the information.

GA

Rev. Date: 9/10/2018 Page 3 of 7

License Examination Passage Rates

(includes data for the two calendar years prior to reporting)

Calendar Year	First Available Exam Date ¹⁴	No of Graduates in Calendar Year	No. of Graduates Taking Exam ¹³	No. who Passed First Available Exam ¹⁶	No. who Failed First Available Exam	Passage Rate 15
2016	-	-	-	-	-	-
2017	-	-	-	-	-	-

Not applicable. This course does not have any licensure examinations as part of its educational goals.

Student's Initials	Date	_ Initial only after you have had sufficient time
		to read and understand the information.

Salary and Wage Information

Calendar Year	Graduates Available for Employment ⁷	Graduates Employed in the Field ⁹	Annual Salary Reported by Graduates Employed in the Field ¹¹				11			
			\$20,0 24,99		\$25,00 29,99		\$30,000 34,999			\$40,000- 44,999
2016	270	157	1		1		1	0		1
2017	161	123	0		0		0	0		1
			\$45,0 49,99		\$50,0 54,99		\$55,000 59,999			\$65,000- 69,999
2016			0		1		0	6		0
2017			1		2		1	1		1
			\$70,0 74,99		\$75,00 79,99		\$80,000 84,999			\$90,000- 94,999
2016			5		4		7	7		7
2017			1		2		2	2		2
		-	,000- ,999	-),000- ,999	-	5,000- 9,999	\$110,000- 114,999		\$115,000- 119,999
2016			2		1		4	3		1
2017			1		2		0	1		0

Rev. Date: 9/10/2018 Page 4 of 7

		\$120,000- 124,999	\$125,000- 129,999	\$130,000- 134,999	\$155,000- higher	No Salary Information Reported ¹²
2016		3	0	6	2	94
2017		1	1	0	3	98
Student's InitialsDate Initial only after you have had sufficient time to read and understand the information. If you have any questions about how the data reflected on the above charts was gathered,						
if you want a list of em program for which sta information used to su Admissions Producer.	itistics are rep	orted above	e, or if you v	vant a list of	objective s	ources of
This fact sheet is filed with the Bureau for Private Postsecondary Education. Regardless of any information you may have relating to completion rates, placement rates, starting salaries, or license exam passage rates, this fact sheet contains the information as calculated pursuant to state law.						
Any questions a student may have regarding this fact sheet that have not been satisfactorily answered by the institution may be directed to the Bureau for Private Postsecondary Education at 2535 Capitol Oaks Drive, Suite 400, Sacramento, CA 95833, www.bppe.ca.gov, toll-free telephone number (888) 370-7589 or by fax (916) 263-1897.						
I have read and understand this School Performance Fact Sheet. The School Performance Fact Sheet was reviewed and discussed with a school official prior to signing an enrollment agreement.						
Printed Name of Student						
Signature of Student			Date			
Signature and Title of	School Officia	al	Date			

Be sure to read all pages of this agreement—it is part of your contract with the school.

Definitions

¹ Number of Students Who Began the Program

The number of students who began a program who were scheduled to complete the program within 100% of the published program length within the reporting calendar year and excludes all students who canceled during the cancellation period

Rev. Date: 9/10/2018

Page 5 of 7

² Students Available for Graduation

The number of students who began the program minus the number of students who have died, been incarcerated, or been called to active military duty

³ Number of On-Time Graduates

The number of students who completed the program within 100% of the published program length within the reporting calendar year

⁴ On-Time Completion Rate

The number of on-time graduates divided by the number of students available for graduation

5 150% Graduates

The number of students who completed the program within 150% of the program length (includes on-time graduates) — not applicable for GA.

⁶ 150% Completion Rate

The number of students who completed the program in the reported calendar year within 150% of the published program length, including on-time graduates, divided by the number of students available for graduation - not applicable for GA.

⁷ Graduates Available for Employment

The number of graduates minus the number of graduates unavailable for employment

⁸ Graduates Unavailable for Employment

The graduates who, after graduation, die, become incarcerated, are called to active military duty, are international students that leave the United States or do not have a visa allowing employment in the United States, or are continuing their education in an accredited or bureau-approved postsecondary institution

⁹ Graduates Employed in the Field

Graduates who beginning within six months after a student completes the applicable educational program are gainfully employed, whose employment has been reported, and for whom the institution has documented verification of employment. For occupations for which the state requires passing an examination, the six month period begins after the announcement of the examination results for the first examination available after a student completes an applicable educational program

¹⁰ Placement Rate Employed in the Field

Calculated by dividing the number of graduates gainfully employed in the field by the number of graduates available for employment

Rev. Date: 9/10/2018

Page 6 of 7

¹¹ Salary

As reported by the graduate or graduate's employer

¹² No Salary Information Reported

The number of graduates for whom, after making reasonable attempts, the school was not able to obtain salary information

¹³ Number of Graduates Taking Exam

The number of graduates who took the first available exam in the reported calendar year not applicable for GA

¹⁴ First Available Exam Date

The date for the first available exam after a student completed a program - not applicable for GA

¹⁵ Passage Rate

The rate calculated by dividing the number of graduates who passed the exam by the number of graduates who took the reported licensing exam - not applicable for GA

¹⁶ Number Who Passed First Available Exam

The number of graduates who took and passed the first available licensing exam after completing the program - not applicable for GA

Student's Right to Cancel

1. Cancellation occurs when the student provides a written notice of cancellation at the address of attendance stated on the enrollment agreement. This can be done by email or by hand delivery. The written notice of cancellation, if sent by mail, is effective when deposited in the mail properly addressed with proper postage.

Rev. Date: 9/10/2018

Page 7 of 7

- 2. The written notice of cancellation need not take any particular form and, however expressed, it is effective if it shows that the student no longer wishes to be bound by the Enrollment Agreement.
- 3. You have the right to cancel your course of instruction, without any penalty or obligation, through attendance at the first class session (the Course Start Date on p. 1 of Enrollment Agreement) or seven days after enrollment (the execution date of Enrollment Agreement), whichever comes later.
- 4. If the Enrollment Agreement is canceled, the school will refund any money he/she paid, less the registration and course materials received by the student within 30 days after the notice of cancellation is received.

Student's Initials _	Date	Initial only after you have had sufficient time
		to read and understand the information.

Cost of Educational Program

Total Charges for the program for students completing on-time in year of 2017: \$3,950 Total Charges may be higher for students that do not complete on-time.

Student's Initials _	Date	Initial only after you have had sufficient time
		to read and understand the information.

Rev. Date: 9/10/2018

Page 1 of 7

Federal Aid

Students at General Assembly are not eligible for federal student loans. The U.S. Department of Education has determined that this institution does not meet the criteria that would allow its students to participate in federal aid programs.

Student's Initials _	Date	Initial only after you have had sufficient time
_		to read and understand the information.

On-time Completion Rates (Graduation rates)

(includes data for the two calendar years prior to reporting)

Calendar Year	Number of Students Who Began the Program ¹	Students Available for Graduation ²	Number of On-time Graduates ³	On-time Completion Rate ⁴
2016	129	129	117	91%
2017	83	83	73	88%

Job Placement Rates

(includes data for the two calendar years prior to reporting)

Calendar Year	Number of Students Who Began the Program ¹	Number of On-Time Graduates 3	Graduates Available for Employment ⁷	Graduates Employed in the Field ⁹	Placement Rate % Employed in the Field ¹⁰
2016	-	-	-	-	-
2017	-	-	-	-	-

Not applicable. This program does not lead to employment.

If you have any questions about how the data reflected on the above charts was gathered, if you want a list of employment positions determined to be within the field for any specific program for which statistics are reported above, or if you want a list of objective sources of information used to substantiate the salary disclosure reported above, please speak with an Admissions Producer.

CA

Rev. Date: 9/10/2018 Page 2 of 7

Gainful employment categories

(includes data for the two calendar years prior to reporting)

Part Time vs. Full Time Employment

Calendar Year	Graduates Employed in the field 20 to 29 hours per week	Graduates Employed in the field at least 30 hour per week	Total Graduates Employed in the Field
2016	-	-	-
2017	-	-	-

Not applicable. This program does not lead to employment.

Single Position vs. Concurrent Aggregated Positions

Calendar Year	Graduates Employed in field in a single position	Graduates Employed in the field an concurrent aggregated positions	Total Graduates Employed in the Field
2016	-	-	-
2017	-	-	-

Not applicable. This program does not lead to employment.

Self-Employed/Freelance Positions

Calendar Year	Graduates Employed who are self-employed or working freelance	Total Graduates Employed in the Field
2016	-	-
2017	-	-

Not applicable. This program does not lead to employment.

Institutional Employment

Calendar Year	Graduates Employed who are employed by this institution, an employer owned by the institution, or an employer who shares ownership with the institution	Total Graduates Employed in the Field
2016	-	-
2017	-	-

Not applicable. This program does not lead to employment.



GA

Rev. Date: 9/10/2018 Page 3 of 7

License Examination Passage Rates

(includes data for the two calendar years prior to reporting)

Calendar Year	First Available Exam Date 14	No of Graduates in Calendar Year	No. of Graduates Taking Exam ¹³	No. who Passed First Available Exam 16	No. who Failed First Available Exam	Passage Rate ¹⁵
2016	-	-	-	-	-	-
2017	-	-	-	-	-	-

educational goals.	ourse does not have ar	ny licensure examinations as part of its
Student's Initials	Date	Initial only after you have had sufficient time to read and understand the information.

Salary and Wage Information

Calendar Year	Graduates Available for Employment ⁷	Graduates Employed in the Field ⁹	Annual Salary Reported by Graduates Employed in the Field ¹¹
2016	-	-	-
2017	-	-	-

Not applicable. This program does not lead to employment.

Student's Initials	Date	Initial only after you have had sufficient tim
		to read and understand the information.

If you have any questions about how the data reflected on the above charts was gathered, if you want a list of employment positions determined to be within the field for any specific program for which statistics are reported above, or if you want a list of objective sources of information used to substantiate the salary disclosure reported above, please speak with an Admissions Producer.

This fact sheet is filed with the Bureau for Private Postsecondary Education. Regardless of any information you may have relating to completion rates, placement rates, starting salaries, or license exam passage rates, this fact sheet contains the information as calculated pursuant to state law.

San Francisco School Performance Fact Sheet (2016-2017) Rev. Date: 9/10/2018

Any questions a student may have regarding this fact sheet that have not been satisfactorily answered by the institution may be directed to the Bureau for Private Postsecondary Education at 2535 Capitol Oaks Drive, Suite 400, Sacramento, CA 95833, www.bppe.ca.gov, tollfree telephone number (888) 370-7589 or by fax (916) 263-1897.

Page 4 of 7

I have read and understand this School Performance Fact Sheet. The School Performance Fact Sheet was reviewed and discussed with a school official prior to signing an enrollment agreement.

Printed Name of Student		
Signature of Student	Date	
Signature and Title of School Official	Date	

Definitions

¹ Number of Students Who Began the Program

The number of students who began a program who were scheduled to complete the program within 100% of the published program length within the reporting calendar year and excludes all students who canceled during the cancellation period

Rev. Date: 9/10/2018

Page 5 of 7

² Students Available for Graduation

The number of students who began the program minus the number of students who have died, been incarcerated, or been called to active military duty

³ Number of On-Time Graduates

The number of students who completed the program within 100% of the published program length within the reporting calendar year

⁴ On-Time Completion Rate

The number of on-time graduates divided by the number of students available for graduation

5 150% Graduates

The number of students who completed the program within 150% of the program length (includes on-time graduates) — not applicable for GA.

⁶ 150% Completion Rate

The number of students who completed the program in the reported calendar year within 150% of the published program length, including on-time graduates, divided by the number of students available for graduation - not applicable for GA.

⁷ Graduates Available for Employment

The number of graduates minus the number of graduates unavailable for employment

8 Graduates Unavailable for Employment

The graduates who, after graduation, die, become incarcerated, are called to active military duty, are international students that leave the United States or do not have a visa allowing employment in the United States, or are continuing their education in an accredited or bureau-approved postsecondary institution

⁹ Graduates Employed in the Field

Graduates who beginning within six months after a student completes the applicable educational program are gainfully employed, whose employment has been reported, and for whom the institution has documented verification of employment. For occupations for which the state requires passing an examination, the six month period begins after the announcement of the examination results for the first examination available after a student completes an applicable educational program

¹⁰ Placement Rate Employed in the Field

Calculated by dividing the number of graduates gainfully employed in the field by the number of graduates available for employment

Rev. Date: 9/10/2018

Page 6 of 7

11 Salary

As reported by the graduate or graduate's employer

¹² No Salary Information Reported

The number of graduates for whom, after making reasonable attempts, the school was not able to obtain salary information

¹³ Number of Graduates Taking Exam

The number of graduates who took the first available exam in the reported calendar year not applicable for GA

¹⁴ First Available Exam Date

The date for the first available exam after a student completed a program - not applicable for GA

¹⁵ Passage Rate

The rate calculated by dividing the number of graduates who passed the exam by the number of graduates who took the reported licensing exam - not applicable for GA

¹⁶ Number Who Passed First Available Exam

The number of graduates who took and passed the first available licensing exam after completing the program - not applicable for GA

Student's Right to Cancel

1. Cancellation occurs when the student provides a written notice of cancellation at the address of attendance stated on the enrollment agreement. This can be done by email or by hand delivery. The written notice of cancellation, if sent by mail, is effective when deposited in the mail properly addressed with proper postage.

Rev. Date: 9/10/2018

Page 7 of 7

- 2. The written notice of cancellation need not take any particular form and, however expressed, it is effective if it shows that the student no longer wishes to be bound by the Enrollment Agreement.
- 3. You have the right to cancel your course of instruction, without any penalty or obligation, through attendance at the first class session (the Course Start Date on p. 1 of Enrollment Agreement) or seven days after enrollment (the execution date of Enrollment Agreement), whichever comes later.
- 4. If the Enrollment Agreement is canceled, the school will refund any money he/she paid, less the registration and course materials received by the student within 30 days after the notice of cancellation is received.

Student's Initials _	Date	Initial only after you have had sufficient time
		to read and understand the information.

Cost of Educational Program

Total Charges for the program for students completing on-time in year of 2017: \$2,800 Total Charges may be higher for students that do not complete on-time.

Student's Initials _	Date	Initial only after you have had sufficient time
		to read and understand the information.

Rev. Date: 9/11/2018

Page 1 of 7

Federal Aid

Students at General Assembly are not eligible for federal student loans. The U.S. Department of Education has determined that this institution does not meet the criteria that would allow its students to participate in federal aid programs.

Student's Initials _	Date	Initial only after you have had sufficient time
_		to read and understand the information.

On-time Completion Rates (Graduation rates)

(includes data for the two calendar years prior to reporting)

Calendar Year	Number of Students Who Began the Program ¹	Students Available for Graduation ²	Number of On-time Graduates ³	On-time Completion Rate ⁴
2016	-	-	-	-
2017	4	4	4	100%

Job Placement Rates

(includes data for the two calendar years prior to reporting)

Calendar Year	Number of Students Who Began the Program ¹	Number of On-Time Graduates 3	Graduates Available for Employment ⁷	Graduates Employed in the Field ⁹	Placement Rate % Employed in the Field ¹⁰
2016	-	-	-	-	-
2017	-	-	-	-	-

Not applicable. This program does not lead to employment.

If you have any questions about how the data reflected on the above charts was gathered, if you want a list of employment positions determined to be within the field for any specific program for which statistics are reported above, or if you want a list of objective sources of information used to substantiate the salary disclosure reported above, please speak with an Admissions Producer.

CA

Rev. Date: 9/11/2018 Page 2 of 7

Gainful employment categories

(includes data for the two calendar years prior to reporting)

Part Time vs. Full Time Employment

Calendar Year	Graduates Employed in the field 20 to 29 hours per week	Graduates Employed in the field at least 30 hour per week	Total Graduates Employed in the Field
2016	-	-	-
2017	-	-	-

Not applicable. This program does not lead to employment.

Single Position vs. Concurrent Aggregated Positions

Calendar Year	Graduates Employed in field in a single position	Graduates Employed in the field an concurrent aggregated positions	Total Graduates Employed in the Field
2016	-	-	-
2017	-	-	-

Not applicable. This program does not lead to employment.

Self-Employed/Freelance Positions

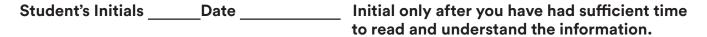
Calendar Year	Graduates Employed who are self-employed or working freelance	Total Graduates Employed in the Field
2016	-	-
2017	-	-

Not applicable. This program does not lead to employment.

Institutional Employment

Year Graduates Employed who are employed by this institution, an employer owned by the institution, or an employer who shares ownership with the institution		Total Graduates Employed in the Field
2016	-	-
2017	-	-

Not applicable. This program does not lead to employment.



CA

Rev. Date: 9/11/2018 Page 3 of 7

License Examination Passage Rates

(includes data for the two calendar years prior to reporting)

Calendar Year	First Available Exam Date 14	No of Graduates in Calendar Year	No. of Graduates Taking Exam ¹³	No. who Passed First Available Exam 16	No. who Failed First Available Exam	Passage Rate ¹⁵
2016	-	-	-	-	-	-
2017	-	-	-	-	-	-

Not applicable. This co educational goals.	urse does not have an	y licensure examinations as part of its
Student's Initials	Date	Initial only after you have had sufficient time to read and understand the information.

Salary and Wage Information

Calendar Year	Graduates Available for Employment ⁷	Graduates Employed in the Field ⁹	Annual Salary Reported by Graduates Employed in the Field ¹¹
2016	-	-	-
2017	-	-	-

Not applicable. This program does not lead to employment.

Student's Initials	Date	Initial only after you have had sufficient time
		to read and understand the information.

If you have any questions about how the data reflected on the above charts was gathered, if you want a list of employment positions determined to be within the field for any specific program for which statistics are reported above, or if you want a list of objective sources of information used to substantiate the salary disclosure reported above, please speak with an Admissions Producer.

^{*}This program is new. Therefore, the number of students who graduate, the number of students who are placed, or the starting salary you can earn after finishing the educational program are unknown at this time. Information regarding general salary and placement statistics may be available from government sources or from the institution, but is not equivalent to actual performance data.



Rev. Date: 9/11/2018 Page 4 of 7

This program began on August 14, 2017. The estimated date of availability for two calendar years of data on this program is December 1, 2019. If you have any questions about how the data reflected on the above charts was gathered, please speak with an Admissions Producer.

This fact sheet is filed with the Bureau for Private Postsecondary Education. Regardless of any information you may have relating to completion rates, placement rates, starting salaries, or license exam passage rates, this fact sheet contains the information as calculated pursuant to state law.

Any questions a student may have regarding this fact sheet that have not been satisfactorily answered by the institution may be directed to the Bureau for Private Postsecondary Education at 2535 Capitol Oaks Drive, Suite 400, Sacramento, CA 95833, www.bppe.ca.gov, tollfree telephone number (888) 370-7589 or by fax (916) 263-1897.

I have read and understand this School Performance Fact Sheet. The School Performance Fact Sheet was reviewed and discussed with a school official prior to signing an enrollment agreement.

Printed Name of Student		
Signature of Student	Date	
Signature and Title of School Official	Date	



Rev. Date: 9/11/2018 Page 5 of 7

Definitions

¹ Number of Students Who Began the Program

The number of students who began a program who were scheduled to complete the program within 100% of the published program length within the reporting calendar year and excludes all students who canceled during the cancellation period

² Students Available for Graduation

The number of students who began the program minus the number of students who have died, been incarcerated, or been called to active military duty

³ Number of On-Time Graduates

The number of students who completed the program within 100% of the published program length within the reporting calendar year

⁴ On-Time Completion Rate

The number of on-time graduates divided by the number of students available for graduation

5 150% Graduates

The number of students who completed the program within 150% of the program length (includes on-time graduates) — not applicable for GA.

⁶ 150% Completion Rate

The number of students who completed the program in the reported calendar year within 150% of the published program length, including on-time graduates, divided by the number of students available for graduation - not applicable for GA.

⁷ Graduates Available for Employment

The number of graduates minus the number of graduates unavailable for employment

8 Graduates Unavailable for Employment

The graduates who, after graduation, die, become incarcerated, are called to active military duty, are international students that leave the United States or do not have a visa allowing employment in the United States, or are continuing their education in an accredited or bureau-approved postsecondary institution

⁹ Graduates Employed in the Field

Graduates who beginning within six months after a student completes the applicable educational program are gainfully employed, whose employment has been reported, and for whom the institution has documented verification of employment. For occupations for which the state requires passing an examination, the six month period begins after the announcement of the examination results for the first examination available after a student completes an applicable educational program

¹⁰ Placement Rate Employed in the Field

Calculated by dividing the number of graduates gainfully employed in the field by the number of graduates available for employment

Rev. Date: 9/11/2018

Page 6 of 7

11 Salary

As reported by the graduate or graduate's employer

¹² No Salary Information Reported

The number of graduates for whom, after making reasonable attempts, the school was not able to obtain salary information

¹³ Number of Graduates Taking Exam

The number of graduates who took the first available exam in the reported calendar year not applicable for GA

¹⁴ First Available Exam Date

The date for the first available exam after a student completed a program - not applicable for GA

¹⁵ Passage Rate

The rate calculated by dividing the number of graduates who passed the exam by the number of graduates who took the reported licensing exam - not applicable for GA

¹⁶ Number Who Passed First Available Exam

The number of graduates who took and passed the first available licensing exam after completing the program - not applicable for GA

Student's Right to Cancel

1. Cancellation occurs when the student provides a written notice of cancellation at the address of attendance stated on the enrollment agreement. This can be done by email or by hand delivery. The written notice of cancellation, if sent by mail, is effective when deposited in the mail properly addressed with proper postage.

Rev. Date: 9/11/2018

Page 7 of 7

- 2. The written notice of cancellation need not take any particular form and, however expressed, it is effective if it shows that the student no longer wishes to be bound by the Enrollment Agreement.
- 3. You have the right to cancel your course of instruction, without any penalty or obligation, through attendance at the first class session (the Course Start Date on p. 1 of Enrollment Agreement) or seven days after enrollment (the execution date of Enrollment Agreement), whichever comes later.
- 4. If the Enrollment Agreement is canceled, the school will refund any money he/she paid, less the registration and course materials received by the student within 30 days after the notice of cancellation is received.

Student's Initials _	Date	Initial only after you have had sufficient time
		to read and understand the information.

Cost of Educational Program

Total Charges for the program for students completing on-time in year of 2017: \$14,950 Total Charges may be higher for students that do not complete on-time.

Student's Initials	Date	Initial only after you have had sufficient time
		to read and understand the information.

Rev. Date: 9/10/2018

Page 1 of 7

Federal Aid

Students at General Assembly are not eligible for federal student loans. The U.S. Department of Education has determined that this institution does not meet the criteria that would allow its students to participate in federal aid programs.

Student's Initials	Date	Initial only after you have had sufficient time
		to read and understand the information.

On-time Completion Rates (Graduation rates)

(includes data for the two calendar years prior to reporting)

Calendar Year	Number of Students Who Began the Program ¹	Students Available for Graduation ²	Number of On-time Graduates ³	On-time Completion Rate ⁴
2016	175	175	153	87%
2017	142	142	117	82%

Job Placement Rates

(includes data for the two calendar years prior to reporting)

Calendar Year	Number of Students Who Began the Program ¹	Number of On-Time Graduates 3	Graduates Available for Employment ⁷	Graduates Employed in the Field ⁹	Placement Rate % Employed in the Field ¹⁰
2016	175	153	147	84	57.14%
2017	142	117	115	81	70.43%

If you have any questions about how the data reflected on the above charts was gathered, if you want a list of employment positions determined to be within the field for any specific program for which statistics are reported above, or if you want a list of objective sources of information used to substantiate the salary disclosure reported above, please speak with an Admissions Producer.

CA

Rev. Date: 9/10/2018 Page 2 of 7

Gainful employment categories

(includes data for the two calendar years prior to reporting)

Part Time vs. Full Time Employment

Calendar Year	Graduates Employed in the field 20 to 29 hours per week	Graduates Employed in the field at least 30 hour per week	Total Graduates Employed in the Field
2016	6	78	84
2017	3	78	81

Single Position vs. Concurrent Aggregated Positions

Calendar Year	Graduates Employed in field in a single position	Graduates Employed in the field an concurrent aggregated positions	Total Graduates Employed in the Field
2016	82	2	84
2017	81	0	81

Self-Employed/Freelance Positions

Calendar Year	Graduates Employed who are self-employed or working freelance	Total Graduates Employed in the Field
2016	2	84
2017	2	81

Institutional Employment

Calendar Year	Graduates Employed who are employed by this institution, an employer owned by the institution, or an employer who shares ownership with the institution	Total Graduates Employed in the Field
2016	4	84
2017	4	81

Student's Initials _	Date _	Initial only after you have had sufficient time
		to read and understand the information.

Rev. Date: 9/10/2018 Page 3 of 7

License Examination Passage Rates

(includes data for the two calendar years prior to reporting)

Calendar Year	First Available Exam Date ¹⁴	No of Graduates in Calendar Year	No. of Graduates Taking Exam ¹³	No. who Passed First Available Exam 16	No. who Failed First Available Exam	Passage Rate 15
2016	-	-	-	-	-	-
2017	-	-	-	-	_	-

Not applicable. This course does not have any licensure examinations as part of its educational goals.

Student's I	nitials	D	ate	Initial only after you have had sufficient time
				to read and understand the information.
~ .			- •	

Salary and Wage Information

Calendar Year	Graduates Available for Employment ⁷	Graduates Employed in the Field 9	· · · · · · · · · · · · · · · · · · ·			11		
			\$35,00 39,999		\$40,000- 44,999	\$45,000- 49,999	\$50,000- 54,999	\$55,000- 59,999
2016	147	84	1		1	1	7	0
2017	115	81	1		0	1	0	2
			\$60,00 64,999		\$65,000- 69,999	\$70,000- 74,999	\$75,000- 79,999	\$85,000- 89,999
2016			3		1	5	1	1
2017			1		0	2	2	2
			\$90,00 94,999		\$95,000- 99,999	\$100,000- 104,999	\$105,000- 109,999	\$110,000- 114,999
2016			4		3	1	0	2
2017			1		1	1	2	1
		-	120,000- 124,999	-	5,000- igher	No Salary I Repor		
2016			1		0	5	2	-
2017			1		2	6	1	-

Student's Initials _____ Date ____ Initial only after you have had sufficient time to read and understand the information.

agreement.

Rev. Date: 9/10/2018 Page 4 of 7

If you have any questions about how the data reflected on the above charts was gathered, if you want a list of employment positions determined to be within the field for any specific program for which statistics are reported above, or if you want a list of objective sources of information used to substantiate the salary disclosure reported above, please speak with an Admissions Producer.

This fact sheet is filed with the Bureau for Private Postsecondary Education. Regardless of any information you may have relating to completion rates, placement rates, starting salaries, or license exam passage rates, this fact sheet contains the information as calculated pursuant to state law.

Any questions a student may have regarding this fact sheet that have not been satisfactorily answered by the institution may be directed to the Bureau for Private Postsecondary Education at 2535 Capitol Oaks Drive, Suite 400, Sacramento, CA 95833, www.bppe.ca.gov, tollfree telephone number (888) 370-7589 or by fax (916) 263-1897.

I have read and understand this School Performance Fact Sheet. The School Performance Fact Sheet was reviewed and discussed with a school official prior to signing an enrollment

Printed Name of Student		
Signature of Student	Date	
Signature and Title of School Official	Date	

Definitions

¹ Number of Students Who Began the Program

The number of students who began a program who were scheduled to complete the program within 100% of the published program length within the reporting calendar year and excludes all students who canceled during the cancellation period

Rev. Date: 9/10/2018

Page 5 of 7

² Students Available for Graduation

The number of students who began the program minus the number of students who have died, been incarcerated, or been called to active military duty

³ Number of On-Time Graduates

The number of students who completed the program within 100% of the published program length within the reporting calendar year

⁴ On-Time Completion Rate

The number of on-time graduates divided by the number of students available for graduation

5 150% Graduates

The number of students who completed the program within 150% of the program length (includes on-time graduates) — not applicable for GA.

⁶ 150% Completion Rate

The number of students who completed the program in the reported calendar year within 150% of the published program length, including on-time graduates, divided by the number of students available for graduation - not applicable for GA.

⁷ Graduates Available for Employment

The number of graduates minus the number of graduates unavailable for employment

8 Graduates Unavailable for Employment

The graduates who, after graduation, die, become incarcerated, are called to active military duty, are international students that leave the United States or do not have a visa allowing employment in the United States, or are continuing their education in an accredited or bureau-approved postsecondary institution

⁹ Graduates Employed in the Field

Graduates who beginning within six months after a student completes the applicable educational program are gainfully employed, whose employment has been reported, and for whom the institution has documented verification of employment. For occupations for which the state requires passing an examination, the six month period begins after the announcement of the examination results for the first examination available after a student completes an applicable educational program

¹⁰ Placement Rate Employed in the Field

Calculated by dividing the number of graduates gainfully employed in the field by the number of graduates available for employment

Rev. Date: 9/10/2018

Page 6 of 7

¹¹ Salary

As reported by the graduate or graduate's employer

¹² No Salary Information Reported

The number of graduates for whom, after making reasonable attempts, the school was not able to obtain salary information

¹³ Number of Graduates Taking Exam

The number of graduates who took the first available exam in the reported calendar year not applicable for GA

¹⁴ First Available Exam Date

The date for the first available exam after a student completed a program - not applicable for GA

¹⁵ Passage Rate

The rate calculated by dividing the number of graduates who passed the exam by the number of graduates who took the reported licensing exam - not applicable for GA

¹⁶ Number Who Passed First Available Exam

The number of graduates who took and passed the first available licensing exam after completing the program - not applicable for GA

Student's Right to Cancel

1. Cancellation occurs when the student provides a written notice of cancellation at the address of attendance stated on the enrollment agreement. This can be done by email or by hand delivery. The written notice of cancellation, if sent by mail, is effective when deposited in the mail properly addressed with proper postage.

Rev. Date: 9/10/2018

Page 7 of 7

- 2. The written notice of cancellation need not take any particular form and, however expressed, it is effective if it shows that the student no longer wishes to be bound by the Enrollment Agreement.
- 3. You have the right to cancel your course of instruction, without any penalty or obligation, through attendance at the first class session (the Course Start Date on p. 1 of Enrollment Agreement) or seven days after enrollment (the execution date of Enrollment Agreement), whichever comes later.
- 4. If the Enrollment Agreement is canceled, the school will refund any money he/she paid, less the registration and course materials received by the student within 30 days after the notice of cancellation is received.

Student's Initials _	Date	Initial only after you have had sufficient time
		to read and understand the information.

Cost of Educational Program

Total Charges for the program for students completing on-time in year of 2017: \$13,950 Total Charges may be higher for students that do not complete on-time.

Student's Initials	Date	Initial only after you have had sufficient time
		to read and understand the information.

Rev. Date: 9/11/2018

Page 1 of 7

Federal Aid

Students at General Assembly are not eligible for federal student loans. The U.S. Department of Education has determined that this institution does not meet the criteria that would allow its students to participate in federal aid programs.

Student's Initials ₋	Date	Initial only after you have had sufficient time
_		to read and understand the information.

On-time Completion Rates (Graduation rates)

(includes data for the two calendar years prior to reporting)

Calendar Year	Number of Students Who Began the Program ¹	Students Available for Graduation ²	Number of On-time Graduates ³	On-time Completion Rate ⁴
2016	7	7	6	86%
2017	10	10	8	80%

Job Placement Rates

(includes data for the two calendar years prior to reporting)

Calendar Year	Number of Students Who Began the Program ¹	Number of On-Time Graduates 3	Graduates Available for Employment ⁷	Graduates Employed in the Field ⁹	Placement Rate % Employed in the Field ¹⁰
2016	7	6	6	3	50%
2017	10	8	3	3	37.50%

If you have any questions about how the data reflected on the above charts was gathered, if you want a list of employment positions determined to be within the field for any specific program for which statistics are reported above, or if you want a list of objective sources of information used to substantiate the salary disclosure reported above, please speak with an Admissions Producer.

GA

Rev. Date: 9/11/2018 Page 2 of 7

Gainful employment categories

(includes data for the two calendar years prior to reporting)

Part Time vs. Full Time Employment

Calendar Year	Graduates Employed in the field 20 to 29 hours per week	Graduates Employed in the field at least 30 hour per week	Total Graduates Employed in the Field	
2016	0	3	3	
2017	0	3	3	

Single Position vs. Concurrent Aggregated Positions

Calendar Year	Graduates Employed in field in a single position	Graduates Employed in the field an concurrent aggregated positions	Total Graduates Employed in the Field	
2016	3	0	3	
2017	3	0	3	

Self-Employed/Freelance Positions

Calendar Year	Graduates Employed who are self-employed or working freelance	Total Graduates Employed in the Field
2016	0	3
2017	0	3

Institutional Employment

Calendar Year	Graduates Employed who are employed by this institution, an employer owned by the institution, or an employer who shares ownership with the institution	Total Graduates Employed in the Field	
2016	0	3	
2017	0	3	

Student's Initials _	Date _	Initial only after you have had sufficient time
		to read and understand the information.

Rev. Date: 9/11/2018 Page 3 of 7

License Examination Passage Rates

(includes data for the two calendar years prior to reporting)

Calendar Year	First Available Exam Date 14	No of Graduates in Calendar Year	No. of Graduates Taking Exam ¹³	No. who Passed First Available Exam 16	No. who Failed First Available Exam	Passage Rate ¹⁵
2016	-	-	-	-	-	-
2017	-	-	-	-	-	-

Not applicable. This course does not have any licensure examinations as part of its educational goals.

Student's Initials	Date	_ Initial only after you have had sufficient time
		to read and understand the information.

Salary and Wage Information

Calendar Year	Graduates Available for Employment ⁷	Graduates Employed in the Field ⁹		Gı			-	Reported by ed in the Field ¹¹			
			\$20,000- 24,999		\$25,0 29,99		\$30,00 34,999			\$40,000- 44,999	
2016	6	3	0		0		0	0		0	
2017	8	3	0		0		0	0		0	
			\$45,000- 49,999		\$50,0 54,99		\$55,00 59,999			\$65,000- 69,999	
2016			0		0		0	0		0	
2017			0		0		0	0		0	
			\$70,000- 74,999		\$75,0 79,99		\$80,00 84,999			\$90,000- 94,999	
2016			0		0		0	0		0	
2017			0		0		0	0		0	
),000- ,999	-	5,000- 9,999	\$110,000 114,999		\$115,000- 119,999	
2016			0		0		0	0		0	
2017			0		0		0	0		0	

2017

		\$120,000- 124,999	\$125,000- 129,999	\$130,000- 134,999	\$155,000- higher	No Salary Information Reported ¹²
2016		0	0	0	0	0

Rev. Date: 9/11/2018

Page 4 of 7

Student's Initials _	Date	Initial only after you have had sufficient time
		to read and understand the information.

If you have any questions about how the data reflected on the above charts was gathered, if you want a list of employment positions determined to be within the field for any specific program for which statistics are reported above, or if you want a list of objective sources of information used to substantiate the salary disclosure reported above, please speak with an Admissions Producer.

This fact sheet is filed with the Bureau for Private Postsecondary Education. Regardless of any information you may have relating to completion rates, placement rates, starting salaries, or license exam passage rates, this fact sheet contains the information as calculated pursuant to state law.

Any questions a student may have regarding this fact sheet that have not been satisfactorily answered by the institution may be directed to the Bureau for Private Postsecondary Education at 2535 Capitol Oaks Drive, Suite 400, Sacramento, CA 95833, www.bppe.ca.gov, toll-free telephone number (888) 370-7589 or by fax (916) 263-1897.

I have read and understand this School Performance Fact Sheet. The School Performance Fact Sheet was reviewed and discussed with a school official prior to signing an enrollment agreement.

Printed Name of Student		
Signature of Student	Date	
Signature and Title of School Official	Date	

Definitions

¹ Number of Students Who Began the Program

The number of students who began a program who were scheduled to complete the program within 100% of the published program length within the reporting calendar year and excludes all students who canceled during the cancellation period

Rev. Date: 9/11/2018

Page 5 of 7

² Students Available for Graduation

The number of students who began the program minus the number of students who have died, been incarcerated, or been called to active military duty

³ Number of On-Time Graduates

The number of students who completed the program within 100% of the published program length within the reporting calendar year

⁴ On-Time Completion Rate

The number of on-time graduates divided by the number of students available for graduation

5 150% Graduates

The number of students who completed the program within 150% of the program length (includes on-time graduates) — not applicable for GA.

⁶ 150% Completion Rate

The number of students who completed the program in the reported calendar year within 150% of the published program length, including on-time graduates, divided by the number of students available for graduation - not applicable for GA.

⁷ Graduates Available for Employment

The number of graduates minus the number of graduates unavailable for employment

8 Graduates Unavailable for Employment

The graduates who, after graduation, die, become incarcerated, are called to active military duty, are international students that leave the United States or do not have a visa allowing employment in the United States, or are continuing their education in an accredited or bureau-approved postsecondary institution

⁹ Graduates Employed in the Field

Graduates who beginning within six months after a student completes the applicable educational program are gainfully employed, whose employment has been reported, and for whom the institution has documented verification of employment. For occupations for which the state requires passing an examination, the six month period begins after the announcement of the examination results for the first examination available after a student completes an applicable educational program

¹⁰ Placement Rate Employed in the Field

Calculated by dividing the number of graduates gainfully employed in the field by the number of graduates available for employment

Rev. Date: 9/11/2018

Page 6 of 7

¹¹ Salary

As reported by the graduate or graduate's employer

¹² No Salary Information Reported

The number of graduates for whom, after making reasonable attempts, the school was not able to obtain salary information

¹³ Number of Graduates Taking Exam

The number of graduates who took the first available exam in the reported calendar yearnot applicable for GA

¹⁴ First Available Exam Date

The date for the first available exam after a student completed a program - not applicable for GA

¹⁵ Passage Rate

The rate calculated by dividing the number of graduates who passed the exam by the number of graduates who took the reported licensing exam - not applicable for GA

¹⁶ Number Who Passed First Available Exam

The number of graduates who took and passed the first available licensing exam after completing the program - not applicable for GA

Student's Right to Cancel

1. Cancellation occurs when the student provides a written notice of cancellation at the address of attendance stated on the enrollment agreement. This can be done by email or by hand delivery. The written notice of cancellation, if sent by mail, is effective when deposited in the mail properly addressed with proper postage.

Rev. Date: 9/11/2018

Page 7 of 7

- 2. The written notice of cancellation need not take any particular form and, however expressed, it is effective if it shows that the student no longer wishes to be bound by the Enrollment Agreement.
- 3. You have the right to cancel your course of instruction, without any penalty or obligation, through attendance at the first class session (the Course Start Date on p. 1 of Enrollment Agreement) or seven days after enrollment (the execution date of Enrollment Agreement), whichever comes later.
- 4. If the Enrollment Agreement is canceled, the school will refund any money he/she paid, less the registration and course materials received by the student within 30 days after the notice of cancellation is received.

Student's Initials _	Date	Initial only after you have had sufficient time
		to read and understand the information.

2016-2017

Los Angeles School Performance Fact Sheets

GENERAL ASSEMBLY

360 E. 2nd Street Suite 400 Los Angeles, CA 90012

1520 2nd Street Santa Monica, CA 90401

(213) 263-4147 https://generalassemb.ly/

G	A	

Rev. Date: 9/10/2018 Page 1 of 7

Cost of Educational Program

Total Charges for the program for students completing on-time in year of 2017: \$3,950 Total Charges may be higher for students that do not complete on-time.

Student's Initials _	Date	Initial only after you have had sufficient time
		to read and understand the information.

Federal Aid

Students at General Assembly are not eligible for federal student loans. The U.S. Department of Education has determined that this institution does not meet the criteria that would allow its students to participate in federal aid programs.

Student's Initials _	Date	Initial only after you have had sufficient time
_		to read and understand the information.

On-time Completion Rates (Graduation rates)

(includes data for the two calendar years prior to reporting)

Calenda Year	Number of Students Who Began the Program ¹	Students Available for Graduation ²	Number of On-time Graduates ³	On-time Completion Rate ⁴
2016	82	82	67	82%
2017	77	77	63	82%

Job Placement Rates

(includes data for the two calendar years prior to reporting)

Calendar Year	Number of Students Who Began the Program ¹	Number of On-Time Graduates ³	Graduates Available for Employment ⁷	Graduates Employed in the Field ⁹	Placement Rate % Employed in the Field ¹⁰
2016	-	-	-	-	-
2017	-	-	-	-	-

Not applicable. This program does not lead to employment.

If you have any questions about how the data reflected on the above charts was gathered, if you want a list of employment positions determined to be within the field for any specific program for which statistics are reported above, or if you want a list of objective sources of information used to substantiate the salary disclosure reported above, please speak with an Admissions Producer.

CA

Rev. Date: 9/10/2018 Page 2 of 7

Gainful employment categories

(includes data for the two calendar years prior to reporting)

Part Time vs. Full Time Employment

Calendar Year	Graduates Employed in the field 20 to 29 hours per week	Graduates Employed in the field at least 30 hour per week	Total Graduates Employed in the Field
2016	-	-	-
2017	-	-	-

Not applicable. This program does not lead to employment.

Single Position vs. Concurrent Aggregated Positions

Calendar Year	Graduates Employed in field in a single position	Graduates Employed in the field an concurrent aggregated positions	Total Graduates Employed in the Field
2016	-	-	-
2017	-	-	-

Not applicable. This program does not lead to employment.

Self-Employed/Freelance Positions

Calendar Year	Graduates Employed who are self-employed or working freelance	Total Graduates Employed in the Field
2016	-	-
2017	-	-

Not applicable. This program does not lead to employment.

Institutional Employment

Calendar Year	Graduates Employed who are employed by this institution, an employer owned by the institution, or an employer who shares ownership with the institution	Total Graduates Employed in the Field
2016	-	-
2017	-	-

Not applicable. This program does not lead to employment.



Rev. Date: 9/10/2018 Page 3 of 7

License Examination Passage Rates

(includes data for the two calendar years prior to reporting)

Calendar Year	First Available Exam Date 14	No of Graduates in Calendar Year	No. of Graduates Taking Exam ¹³	No. who Passed First Available Exam ¹⁶	No. who Failed First Available Exam	Passage Rate ¹⁵
2016	-	-	-	-	-	-
2017	-	-	-	-	-	-

Not applicable. This course does not have any licensure examinations as part of its educational goals. Student's Initials Date Initial only after you have had sufficient time

to read and understand the information.

Salary and Wage Information

Calenda Year	ar Graduates Available for Employment ⁷	Graduates Employed in the Field ⁹	Annual Salary Reported by Graduates Employed in the Field ¹¹
2016	-	-	-
2017	-	-	-

Not applicable. This program does not lead to employment.

Student's Initials _	Date	Initial only after you have had sufficient time
		to read and understand the information.

If you have any questions about how the data reflected on the above charts was gathered, if you want a list of employment positions determined to be within the field for any specific program for which statistics are reported above, or if you want a list of objective sources of information used to substantiate the salary disclosure reported above, please speak with an Admissions Producer.

This fact sheet is filed with the Bureau for Private Postsecondary Education. Regardless of any information you may have relating to completion rates, placement rates, starting salaries, or license exam passage rates, this fact sheet contains the information as calculated pursuant to state law.

Rev. Date: 9/10/2018 Page 4 of 7

Any questions a student may have regarding this fact sheet that have not been satisfactorily answered by the institution may be directed to the Bureau for Private Postsecondary Education at 2535 Capitol Oaks Drive, Suite 400, Sacramento, CA 95833, www.bppe.ca.gov, toll-free telephone number (888) 370-7589 or by fax (916) 263-1897.

I have read and understand this School Performance Fact Sheet. The School Performance Fact Sheet was reviewed and discussed with a school official prior to signing an enrollment agreement.

Printed Name of Student		
Signature of Student	Date	
Signature of Student	Date	
Signature and Title of School Official	Date	

Definitions

¹ Number of Students Who Began the Program

The number of students who began a program who were scheduled to complete the program within 100% of the published program length within the reporting calendar year and excludes all students who canceled during the cancellation period

Rev. Date: 9/10/2018

Page 5 of 7

² Students Available for Graduation

The number of students who began the program minus the number of students who have died, been incarcerated, or been called to active military duty

³ Number of On-Time Graduates

The number of students who completed the program within 100% of the published program length within the reporting calendar year

⁴ On-Time Completion Rate

The number of on-time graduates divided by the number of students available for graduation

5 150% Graduates

The number of students who completed the program within 150% of the program length (includes on-time graduates) — not applicable for GA.

⁶ 150% Completion Rate

The number of students who completed the program in the reported calendar year within 150% of the published program length, including on-time graduates, divided by the number of students available for graduation - not applicable for GA.

⁷ Graduates Available for Employment

The number of graduates minus the number of graduates unavailable for employment

8 Graduates Unavailable for Employment

The graduates who, after graduation, die, become incarcerated, are called to active military duty, are international students that leave the United States or do not have a visa allowing employment in the United States, or are continuing their education in an accredited or bureau-approved postsecondary institution

⁹ Graduates Employed in the Field

Graduates who beginning within six months after a student completes the applicable educational program are gainfully employed, whose employment has been reported, and for whom the institution has documented verification of employment. For occupations for which the state requires passing an examination, the six month period begins after the announcement of the examination results for the first examination available after a student completes an applicable educational program

¹⁰ Placement Rate Employed in the Field

Calculated by dividing the number of graduates gainfully employed in the field by the number of graduates available for employment

Rev. Date: 9/10/2018

Page 6 of 7

11 Salary

As reported by the graduate or graduate's employer

¹² No Salary Information Reported

The number of graduates for whom, after making reasonable attempts, the school was not able to obtain salary information

¹³ Number of Graduates Taking Exam

The number of graduates who took the first available exam in the reported calendar year not applicable for GA

¹⁴ First Available Exam Date

The date for the first available exam after a student completed a program - not applicable for GA

¹⁵ Passage Rate

The rate calculated by dividing the number of graduates who passed the exam by the number of graduates who took the reported licensing exam - not applicable for GA

¹⁶ Number Who Passed First Available Exam

The number of graduates who took and passed the first available licensing exam after completing the program - not applicable for GA

Student's Right to Cancel

Cancellation occurs when the student provides a written notice of cancellation at the address of attendance stated on the enrollment agreement. This can be done by email or by hand delivery. The written notice of cancellation, if sent by mail, is effective when deposited in the mail properly addressed with proper postage.

Rev. Date: 9/10/2018

Page 7 of 7

- 2. The written notice of cancellation need not take any particular form and, however expressed, it is effective if it shows that the student no longer wishes to be bound by the Enrollment Agreement.
- 3. You have the right to cancel your course of instruction, without any penalty or obligation, through attendance at the first class session (the Course Start Date on p. 1 of Enrollment Agreement) or seven days after enrollment (the execution date of Enrollment Agreement), whichever comes later.
- 4. If the Enrollment Agreement is canceled, the school will refund any money he/she paid, less the registration and course materials received by the student within 30 days after the notice of cancellation is received.

Student's Initials _	Date	Initial only after you have had sufficient time
		to read and understand the information.

Cost of Educational Program

Total Charges for the program for students completing on-time in year of 2017: \$3,950 Total Charges may be higher for students that do not complete on-time.

Student's Initials _	Date	Initial only after you have had sufficient time	
		to read and understand the information.	

Rev. Date: 9/11/2018

Page 1 of 7

Federal Aid

Students at General Assembly are not eligible for federal student loans. The U.S. Department of Education has determined that this institution does not meet the criteria that would allow its students to participate in federal aid programs.

Student's Initials _	Date	Initial only after you have had sufficient time
_		to read and understand the information.

On-time Completion Rates (Graduation rates)

(includes data for the two calendar years prior to reporting)

Calendar Year	Number of Students Who Began the Program ¹	Students Available for Graduation ²	Number of On-time Graduates ³	On-time Completion Rate ⁴
2016	-	-	-	-
2017	22	22	20	91%

Job Placement Rates

(includes data for the two calendar years prior to reporting)

Calendar Year	Number of Students Who Began the Program ¹	Number of On-Time Graduates ³	Graduates Available for Employment ⁷	Graduates Employed in the Field ⁹	Placement Rate % Employed in the Field ¹⁰
2016	-	-	-	-	-
2017	-	-	-	-	-

Not applicable. This program does not lead to employment.

If you have any questions about how the data reflected on the above charts was gathered, if you want a list of employment positions determined to be within the field for any specific program for which statistics are reported above, or if you want a list of objective sources of information used to substantiate the salary disclosure reported above, please speak with an Admissions Producer.

GA

Rev. Date: 9/11/2018 Page 2 of 7

Gainful employment categories

(includes data for the two calendar years prior to reporting)

Part Time vs. Full Time Employment

Calendar Year	Graduates Employed in the field 20 to 29 hours per week	Graduates Employed in the field at least 30 hour per week	Total Graduates Employed in the Field	
2016	-	-	-	
2017	-	-	-	

Not applicable. This program does not lead to employment.

Single Position vs. Concurrent Aggregated Positions

Calendar Year	Graduates Employed in field in a single position	Graduates Employed in the field an concurrent aggregated positions	Total Graduates Employed in the Field
2016	-	-	-
2017	-	-	-

Not applicable. This program does not lead to employment.

Self-Employed/Freelance Positions

Calendar Year	Graduates Employed who are self-employed or working freelance	Total Graduates Employed in the Field
2016	-	-
2017	-	-

Not applicable. This program does not lead to employment.

Institutional Employment

Calendar Year	Graduates Employed who are employed by this institution, an employer owned by the institution, or an employer who shares ownership with the institution	Total Graduates Employed in the Field
2016	-	-
2017	-	-

Not applicable. This program does not lead to employment.



License Examination Passage Rates

(includes data for the two calendar years prior to reporting)

Calendar Year	First Available Exam Date 14	No of Graduates in Calendar Year	No. of Graduates Taking Exam ¹³	No. who Passed First Available Exam ¹⁶	No. who Failed First Available Exam	Passage Rate ¹⁵
2016	-	-	-	-	-	-
2017	-	-	-	-	-	-

Rev. Date: 9/11/2018

Page 3 of 7

Not applicable. This co educational goals.	urse does not have a	ny licensure examinations as part of its
Student's Initials	Date	Initial only after you have had sufficient time to read and understand the information.

Salary and Wage Information

Calendar Year	Graduates Available for Employment ⁷	Graduates Employed in the Field ⁹	Annual Salary Reported by Graduates Employed in the Field ¹¹	
2016	-	-	-	
2017	-	-	-	

Not applicable. This program does not lead to employment.

Student's Initials	Date	Initial only after you have had sufficient time
		to read and understand the information.

If you have any questions about how the data reflected on the above charts was gathered, if you want a list of employment positions determined to be within the field for any specific program for which statistics are reported above, or if you want a list of objective sources of information used to substantiate the salary disclosure reported above, please speak with an Admissions Producer.

^{*}This program is new. Therefore, the number of students who graduate, the number of students who are placed, or the starting salary you can earn after finishing the educational program are unknown at this time. Information regarding general salary and placement statistics may be available from government sources or from the institution, but is not equivalent to actual performance data.

Rev. Date: 9/11/2018 Page 4 of 7

This program began on June 18, 2017. The estimated date of availability for two calendar years of data on this program is December 1, 2019. If you have any questions about how the data reflected on the above charts was gathered, please speak with an Admissions Producer.

This fact sheet is filed with the Bureau for Private Postsecondary Education. Regardless of any information you may have relating to completion rates, placement rates, starting salaries, or license exam passage rates, this fact sheet contains the information as calculated pursuant to state law.

Any questions a student may have regarding this fact sheet that have not been satisfactorily answered by the institution may be directed to the Bureau for Private Postsecondary Education at 2535 Capitol Oaks Drive, Suite 400, Sacramento, CA 95833, www.bppe.ca.gov, toll-free telephone number (888) 370-7589 or by fax (916) 263-1897.

I have read and understand this School Performance Fact Sheet. The School Performance Fact Sheet was reviewed and discussed with a school official prior to signing an enrollment agreement.

Printed Name of Student		
Signature of Student	Date	
Signature and Title of School Official	Date	

Rev. Date: 9/11/2018 Page 5 of 7

Definitions

¹ Number of Students Who Began the Program

The number of students who began a program who were scheduled to complete the program within 100% of the published program length within the reporting calendar year and excludes all students who canceled during the cancellation period

² Students Available for Graduation

The number of students who began the program minus the number of students who have died, been incarcerated, or been called to active military duty

³ Number of On-Time Graduates

The number of students who completed the program within 100% of the published program length within the reporting calendar year

⁴ On-Time Completion Rate

The number of on-time graduates divided by the number of students available for graduation

5 150% Graduates

The number of students who completed the program within 150% of the program length (includes on-time graduates) — not applicable for GA.

⁶ 150% Completion Rate

The number of students who completed the program in the reported calendar year within 150% of the published program length, including on-time graduates, divided by the number of students available for graduation - not applicable for GA.

⁷ Graduates Available for Employment

The number of graduates minus the number of graduates unavailable for employment

8 Graduates Unavailable for Employment

The graduates who, after graduation, die, become incarcerated, are called to active military duty, are international students that leave the United States or do not have a visa allowing employment in the United States, or are continuing their education in an accredited or bureau-approved postsecondary institution

⁹ Graduates Employed in the Field

Graduates who beginning within six months after a student completes the applicable educational program are gainfully employed, whose employment has been reported, and for whom the institution has documented verification of employment. For occupations for which the state requires passing an examination, the six month period begins after the announcement of the examination results for the first examination available after a student completes an applicable educational program

Rev. Date: 9/11/2018 Page 6 of 7

¹⁰ Placement Rate Employed in the Field

Calculated by dividing the number of graduates gainfully employed in the field by the number of graduates available for employment

11 Salary

As reported by the graduate or graduate's employer

¹² No Salary Information Reported

The number of graduates for whom, after making reasonable attempts, the school was not able to obtain salary information

¹³ Number of Graduates Taking Exam

The number of graduates who took the first available exam in the reported calendar year not applicable for GA

¹⁴ First Available Exam Date

The date for the first available exam after a student completed a program - not applicable for GA

¹⁵ Passage Rate

The rate calculated by dividing the number of graduates who passed the exam by the number of graduates who took the reported licensing exam - not applicable for GA

¹⁶ Number Who Passed First Available Exam

The number of graduates who took and passed the first available licensing exam after completing the program - not applicable for GA

Student's Right to Cancel

1. Cancellation occurs when the student provides a written notice of cancellation at the address of attendance stated on the enrollment agreement. This can be done by email or by hand delivery. The written notice of cancellation, if sent by mail, is effective when deposited in the mail properly addressed with proper postage.

Rev. Date: 9/11/2018

Page 7 of 7

- 2. The written notice of cancellation need not take any particular form and, however expressed, it is effective if it shows that the student no longer wishes to be bound by the Enrollment Agreement.
- 3. You have the right to cancel your course of instruction, without any penalty or obligation, through attendance at the first class session (the Course Start Date on p. 1 of Enrollment Agreement) or seven days after enrollment (the execution date of Enrollment Agreement), whichever comes later.
- 4. If the Enrollment Agreement is canceled, the school will refund any money he/she paid, less the registration and course materials received by the student within 30 days after the notice of cancellation is received.

Student's Initials _	Date	Initial only after you have had sufficient time
		to read and understand the information.

Cost of Educational Program

Total Charges for the program for students completing on-time in year of 2017: \$1,250 Total Charges may be higher for students that do not complete on-time.

Student's Initials _	Date	Initial only after you have had sufficient time
		to read and understand the information.

Rev. Date: 9/10/2018

Page 1 of 7

Federal Aid

Students at General Assembly are not eligible for federal student loans. The U.S. Department of Education has determined that this institution does not meet the criteria that would allow its students to participate in federal aid programs.

Student's Initials _	Date	Initial only after you have had sufficient time
_		to read and understand the information.

On-time Completion Rates (Graduation rates)

(includes data for the two calendar years prior to reporting)

Calendar Year	Number of Students Who Began the Program ¹	Students Available for Graduation ²	Number of On-time Graduates ³	On-time Completion Rate ⁴
2016	60	60	24	40%
2017	130	130	70	54%

Job Placement Rates

(includes data for the two calendar years prior to reporting)

Calendar Year	Number of Students Who Began the Program ¹	Number of On-Time Graduates 3	Graduates Available for Employment ⁷	Graduates Employed in the Field ⁹	Placement Rate % Employed in the Field ¹⁰
2016	-	-	-	-	-
2017	-	-	-	-	-

Not applicable. This program does not lead to employment.

If you have any questions about how the data reflected on the above charts was gathered, if you want a list of employment positions determined to be within the field for any specific program for which statistics are reported above, or if you want a list of objective sources of information used to substantiate the salary disclosure reported above, please speak with an Admissions Producer.

San Francisco School Performance Fact Sheet (2016-2017) Data Analysis Circuit (40 hours)

Gainful employment categories

(includes data for the two calendar years prior to reporting)

Part Time vs. Full Time Employment

Calendar Year	Graduates Employed in the field 20 to 29 hours per week	Graduates Employed in the field at least 30 hour per week	Total Graduates Employed in the Field	
2016	-	-	-	
2017	-	-	-	

Rev. Date: 9/10/2018

Page 2 of 7

Not applicable. This program does not lead to employment.

Single Position vs. Concurrent Aggregated Positions

Calendar Year	Graduates Employed in field in a single position	Graduates Employed in the field an concurrent aggregated positions	Total Graduates Employed in the Field
2016	-	-	-
2017	-	-	-

Not applicable. This program does not lead to employment.

Self-Employed/Freelance Positions

Calendar Year	Graduates Employed who are self-employed or working freelance	Total Graduates Employed in the Field
2016	-	-
2017	-	-

Not applicable. This program does not lead to employment.

Institutional Employment

Year Graduates Employed who are employed by this institution, an employer owned by the institution, or an employer who shares ownership with the institution		Total Graduates Employed in the Field
2016	-	-
2017	-	-

Not applicable. This program does not lead to employment.

Student's Initials	Date	Initial only after you ha	ve had sufficient time
		to read and understand	the information.

License Examination Passage Rates

(includes data for the two calendar years prior to reporting)

Calendar Year	First Available Exam Date ¹⁴	No of Graduates in Calendar Year	No. of Graduates Taking Exam ¹³	No. who Passed First Available Exam 16	No. who Failed First Available Exam	Passage Rate 15
2016	-	-	-	-	-	-
2017	-	-	-	-	-	-

Rev. Date: 9/10/2018

Page 3 of 7

Not applicable. This course does not have any licensure examinations as part of its educational goals.

Student's Initials	Date	Initial only after you have had sufficient time
		to read and understand the information.

Salary and Wage Information

Calendar Year	Graduates Available for Employment ⁷	Graduates Employed in the Field ⁹	Annual Salary Reported by Graduates Employed in the Field ¹¹
2016	-	-	-
2017	_	_	_

Not applicable. This program does not lead to employment.

Student's Initials	Date	Initial only after you have had sufficient time
		to read and understand the information.

If you have any questions about how the data reflected on the above charts was gathered, if you want a list of employment positions determined to be within the field for any specific program for which statistics are reported above, or if you want a list of objective sources of information used to substantiate the salary disclosure reported above, please speak with an Admissions Producer.

This fact sheet is filed with the Bureau for Private Postsecondary Education. Regardless of any information you may have relating to completion rates, placement rates, starting salaries, or license exam passage rates, this fact sheet contains the information as calculated pursuant to state law.

San Francisco School Performance Fact Sheet (2016-2017) Rev. Date: 9/10/2018

Any questions a student may have regarding this fact sheet that have not been satisfactorily answered by the institution may be directed to the Bureau for Private Postsecondary Education at 2535 Capitol Oaks Drive, Suite 400, Sacramento, CA 95833, www.bppe.ca.gov, tollfree telephone number (888) 370-7589 or by fax (916) 263-1897.

Page 4 of 7

I have read and understand this School Performance Fact Sheet. The School Performance Fact Sheet was reviewed and discussed with a school official prior to signing an enrollment agreement.

Printed Name of Student		
Signature of Student	Date	
Signature and Title of School Official	Date	



Definitions

¹ Number of Students Who Began the Program

The number of students who began a program who were scheduled to complete the program within 100% of the published program length within the reporting calendar year and excludes all students who canceled during the cancellation period

Rev. Date: 9/10/2018

Page 5 of 7

² Students Available for Graduation

The number of students who began the program minus the number of students who have died, been incarcerated, or been called to active military duty

³ Number of On-Time Graduates

The number of students who completed the program within 100% of the published program length within the reporting calendar year

⁴ On-Time Completion Rate

The number of on-time graduates divided by the number of students available for graduation

5 150% Graduates

The number of students who completed the program within 150% of the program length (includes on-time graduates) — not applicable for GA.

⁶ 150% Completion Rate

The number of students who completed the program in the reported calendar year within 150% of the published program length, including on-time graduates, divided by the number of students available for graduation - not applicable for GA.

⁷ Graduates Available for Employment

The number of graduates minus the number of graduates unavailable for employment

8 Graduates Unavailable for Employment

The graduates who, after graduation, die, become incarcerated, are called to active military duty, are international students that leave the United States or do not have a visa allowing employment in the United States, or are continuing their education in an accredited or bureau-approved postsecondary institution

⁹ Graduates Employed in the Field

Graduates who beginning within six months after a student completes the applicable educational program are gainfully employed, whose employment has been reported, and for whom the institution has documented verification of employment. For occupations for which the state requires passing an examination, the six month period begins after the announcement of the examination results for the first examination available after a student completes an applicable educational program

¹⁰ Placement Rate Employed in the Field

Calculated by dividing the number of graduates gainfully employed in the field by the number of graduates available for employment

Rev. Date: 9/10/2018

Page 6 of 7

11 Salary

As reported by the graduate or graduate's employer

¹² No Salary Information Reported

The number of graduates for whom, after making reasonable attempts, the school was not able to obtain salary information

¹³ Number of Graduates Taking Exam

The number of graduates who took the first available exam in the reported calendar yearnot applicable for GA

¹⁴ First Available Exam Date

The date for the first available exam after a student completed a program - not applicable for GA

¹⁵ Passage Rate

The rate calculated by dividing the number of graduates who passed the exam by the number of graduates who took the reported licensing exam - not applicable for GA

¹⁶ Number Who Passed First Available Exam

The number of graduates who took and passed the first available licensing exam after completing the program - not applicable for GA

Student's Right to Cancel

1. Cancellation occurs when the student provides a written notice of cancellation at the address of attendance stated on the enrollment agreement. This can be done by email or by hand delivery. The written notice of cancellation, if sent by mail, is effective when deposited in the mail properly addressed with proper postage.

Rev. Date: 9/10/2018

Page 7 of 7

- 2. The written notice of cancellation need not take any particular form and, however expressed, it is effective if it shows that the student no longer wishes to be bound by the Enrollment Agreement.
- 3. You have the right to cancel your course of instruction, without any penalty or obligation, through attendance at the first class session (the Course Start Date on p. 1 of Enrollment Agreement) or seven days after enrollment (the execution date of Enrollment Agreement), whichever comes later.
- 4. If the Enrollment Agreement is canceled, the school will refund any money he/she paid, less the registration and course materials received by the student within 30 days after the notice of cancellation is received.

Student's Initials _	Date	Initial only after you have had sufficient time
		to read and understand the information.

Cost of Educational Program

Total Charges for the program for students completing on-time in year of 2017: \$3,950 Total Charges may be higher for students that do not complete on-time.

Student's Initials _	Date	Initial only after you have had sufficient time
		to read and understand the information.

Rev. Date: 9/10/2018

Page 1 of 7

Federal Aid

Students at General Assembly are not eligible for federal student loans. The U.S. Department of Education has determined that this institution does not meet the criteria that would allow its students to participate in federal aid programs.

Student's Initials _	Date	Initial only after you have had sufficient time
_		to read and understand the information.

On-time Completion Rates (Graduation rates)

(includes data for the two calendar years prior to reporting)

 alendar Year	Number of Students Who Began the Program ¹	Students Available for Graduation ²	Number of On-time Graduates ³	On-time Completion Rate ⁴
2016	69	69	56	81%
2017	65	65	47	72%

Job Placement Rates

(includes data for the two calendar years prior to reporting)

Calendar Year	Number of Students Who Began the Program ¹	Number of On-Time Graduates ³	Graduates Available for Employment ⁷	Graduates Employed in the Field ⁹	Placement Rate % Employed in the Field ¹⁰
2016	-	-	-	-	-
2017	-	-	-	-	-

Not applicable. This program does not lead to employment.

If you have any questions about how the data reflected on the above charts was gathered, if you want a list of employment positions determined to be within the field for any specific program for which statistics are reported above, or if you want a list of objective sources of information used to substantiate the salary disclosure reported above, please speak with an Admissions Producer.

CA

Rev. Date: 9/10/2018 Page 2 of 7

Gainful employment categories

(includes data for the two calendar years prior to reporting)

Part Time vs. Full Time Employment

Calendar Year	Graduates Employed in the field 20 to 29 hours per week	Graduates Employed in the field at least 30 hour per week	Total Graduates Employed in the Field
2016	-	-	-
2017	-	-	-

Not applicable. This program does not lead to employment.

Single Position vs. Concurrent Aggregated Positions

Calendar Year	Graduates Employed in field in a single position	Graduates Employed in the field an concurrent aggregated positions	Total Graduates Employed in the Field
2016	-	-	-
2017	-	-	-

Not applicable. This program does not lead to employment.

Self-Employed/Freelance Positions

Calendar Graduates Employed who are Year self-employed or working freelands		Total Graduates Employed in the Field
2016	-	-
2017	-	-

Not applicable. This program does not lead to employment.

Institutional Employment

Calendar Year	Graduates Employed who are employed by this institution, an employer owned by the institution, or an employer who shares ownership with the institution	Total Graduates Employed in the Field
2016	-	-
2017	-	-

Not applicable. This program does not lead to employment.



GA

Rev. Date: 9/10/2018 Page 3 of 7

License Examination Passage Rates

(includes data for the two calendar years prior to reporting)

Calendar Year	First Available Exam Date ¹⁴	No of Graduates in Calendar Year	No. of Graduates Taking Exam ¹³	No. who Passed First Available Exam 16	No. who Failed First Available Exam	Passage Rate ¹⁵
2016	-	-	-	-	-	-
2017	-	-	-	-	-	-

educational goals.

Student's Initials

Date

Initial only after you have had sufficient time

Not applicable. This course does not have any licensure examinations as part of its

Salary and Wage Information

Calendar Year	Graduates Available for Employment ⁷	Graduates Employed in the Field ⁹	Annual Salary Reported by Graduates Employed in the Field ¹¹
2016	-	-	-
2017	-	-	-

to read and understand the information.

Not applicable. This program does not lead to employment.

Student's Initials	Date	Initial only after you have had sufficient time
		to read and understand the information.

If you have any questions about how the data reflected on the above charts was gathered, if you want a list of employment positions determined to be within the field for any specific program for which statistics are reported above, or if you want a list of objective sources of information used to substantiate the salary disclosure reported above, please speak with an Admissions Producer.

This fact sheet is filed with the Bureau for Private Postsecondary Education. Regardless of any information you may have relating to completion rates, placement rates, starting salaries, or license exam passage rates, this fact sheet contains the information as calculated pursuant to state law.

Rev. Date: 9/10/2018 Page 4 of 7

Any questions a student may have regarding this fact sheet that have not been satisfactorily answered by the institution may be directed to the Bureau for Private Postsecondary Education at 2535 Capitol Oaks Drive, Suite 400, Sacramento, CA 95833, www.bppe.ca.gov, toll-free telephone number (888) 370-7589 or by fax (916) 263-1897.

I have read and understand this School Performance Fact Sheet. The School Performance Fact Sheet was reviewed and discussed with a school official prior to signing an enrollment agreement.

Printed Name of Student		
Signature of Student	Date	
Signature and Title of School Official	Date	

Definitions

¹ Number of Students Who Began the Program

The number of students who began a program who were scheduled to complete the program within 100% of the published program length within the reporting calendar year and excludes all students who canceled during the cancellation period

Rev. Date: 9/10/2018

Page 5 of 7

² Students Available for Graduation

The number of students who began the program minus the number of students who have died, been incarcerated, or been called to active military duty

³ Number of On-Time Graduates

The number of students who completed the program within 100% of the published program length within the reporting calendar year

⁴ On-Time Completion Rate

The number of on-time graduates divided by the number of students available for graduation

5 150% Graduates

The number of students who completed the program within 150% of the program length (includes on-time graduates) — not applicable for GA.

⁶ 150% Completion Rate

The number of students who completed the program in the reported calendar year within 150% of the published program length, including on-time graduates, divided by the number of students available for graduation - not applicable for GA.

⁷ Graduates Available for Employment

The number of graduates minus the number of graduates unavailable for employment

8 Graduates Unavailable for Employment

The graduates who, after graduation, die, become incarcerated, are called to active military duty, are international students that leave the United States or do not have a visa allowing employment in the United States, or are continuing their education in an accredited or bureau-approved postsecondary institution

⁹ Graduates Employed in the Field

Graduates who beginning within six months after a student completes the applicable educational program are gainfully employed, whose employment has been reported, and for whom the institution has documented verification of employment. For occupations for which the state requires passing an examination, the six month period begins after the announcement of the examination results for the first examination available after a student completes an applicable educational program

¹⁰ Placement Rate Employed in the Field

Calculated by dividing the number of graduates gainfully employed in the field by the number of graduates available for employment

Rev. Date: 9/10/2018

Page 6 of 7

11 Salary

As reported by the graduate or graduate's employer

¹² No Salary Information Reported

The number of graduates for whom, after making reasonable attempts, the school was not able to obtain salary information

¹³ Number of Graduates Taking Exam

The number of graduates who took the first available exam in the reported calendar year not applicable for GA

¹⁴ First Available Exam Date

The date for the first available exam after a student completed a program - not applicable for GA

¹⁵ Passage Rate

The rate calculated by dividing the number of graduates who passed the exam by the number of graduates who took the reported licensing exam - not applicable for GA

¹⁶ Number Who Passed First Available Exam

The number of graduates who took and passed the first available licensing exam after completing the program - not applicable for GA

Student's Right to Cancel

1. Cancellation occurs when the student provides a written notice of cancellation at the address of attendance stated on the enrollment agreement. This can be done by email or by hand delivery. The written notice of cancellation, if sent by mail, is effective when deposited in the mail properly addressed with proper postage.

Rev. Date: 9/10/2018

Page 7 of 7

- 2. The written notice of cancellation need not take any particular form and, however expressed, it is effective if it shows that the student no longer wishes to be bound by the Enrollment Agreement.
- 3. You have the right to cancel your course of instruction, without any penalty or obligation, through attendance at the first class session (the Course Start Date on p. 1 of Enrollment Agreement) or seven days after enrollment (the execution date of Enrollment Agreement), whichever comes later.
- 4. If the Enrollment Agreement is canceled, the school will refund any money he/she paid, less the registration and course materials received by the student within 30 days after the notice of cancellation is received.

Student's Initials _	Date	Initial only after you have had sufficient time
		to read and understand the information.

San Francisco School Performance Fact Sheet (2016-2017) Data Science Remote (60 hours)

Cost of Educational Program

Total Charges for the program for students completing on-time in year of 2017: \$3,950 Total Charges may be higher for students that do not complete on-time.

Student's Initials _	Date	Initial only after you have had sufficient time
		to read and understand the information.

Rev. Date: 9/11/2018

Page 1 of 7

Federal Aid

Students at General Assembly are not eligible for federal student loans. The U.S. Department of Education has determined that this institution does not meet the criteria that would allow its students to participate in federal aid programs.

Student's Initials _	Date	Initial only after you have had sufficient time
		to read and understand the information.

On-time Completion Rates (Graduation rates)

(includes data for the two calendar years prior to reporting)

Calendar Number of Year Students Wh Began the Program ¹		Students Available for Graduation ²	Number of On-time Graduates ³	On-time Completion Rate⁴	
2016	-	-	-	-	
2017	8	8	7	88%	

Job Placement Rates

(includes data for the two calendar years prior to reporting)

Calendar Year	Number of Students Who Began the Program ¹	Number of On-Time Graduates 3	Graduates Available for Employment ⁷	Graduates Employed in the Field ⁹	Placement Rate % Employed in the Field ¹⁰
2016	-	-	-	-	-
2017	-	-	-	-	-

Not applicable. This program does not lead to employment.

If you have any questions about how the data reflected on the above charts was gathered, if you want a list of employment positions determined to be within the field for any specific program for which statistics are reported above, or if you want a list of objective sources of information used to substantiate the salary disclosure reported above, please speak with an Admissions Producer.

GA

Rev. Date: 9/11/2018 Page 2 of 7

Gainful employment categories

(includes data for the two calendar years prior to reporting)

Part Time vs. Full Time Employment

Calendar Year	Graduates Employed in the field 20 to 29 hours per week	Graduates Employed in the field at least 30 hour per week	Total Graduates Employed in the Field
2016	-	-	-
2017	-	-	-

Not applicable. This program does not lead to employment.

Single Position vs. Concurrent Aggregated Positions

Calendar Year	Graduates Employed in field in a single position	Graduates Employed in the field an concurrent aggregated positions	Total Graduates Employed in the Field
2016	-	-	-
2017	-	-	-

Not applicable. This program does not lead to employment.

Self-Employed/Freelance Positions

Calendar Year	Graduates Employed who are self-employed or working freelance	Total Graduates Employed in the Field
2016	-	-
2017	-	-

Not applicable. This program does not lead to employment.

Institutional Employment

Year Graduates Employed who are employed by this institution, an employer owned by the institution, or an employer who shares ownership with the institution		Total Graduates Employed in the Field
2016	-	-
2017	-	-

Not applicable. This program does not lead to employment.



GA

Rev. Date: 9/11/2018 Page 3 of 7

License Examination Passage Rates

(includes data for the two calendar years prior to reporting)

Calendar Year	First Available Exam Date 14	No of Graduates in Calendar Year	No. of Graduates Taking Exam ¹³	No. who Passed First Available Exam 16	No. who Failed First Available Exam	Passage Rate 15
2016	-	-	-	-	-	-
2017	-	-	-	-	-	-

Not applicable. This ceducational goals.	ourse does not have an	y licensure examinations as part of its
Student's Initials	Date	Initial only after you have had sufficient time to read and understand the information.

Salary and Wage Information

Calendar Year	Graduates Available for Employment ⁷	Graduates Employed in the Field ⁹	Annual Salary Reported by Graduates Employed in the Field ¹¹
2016	-	-	-
2017	-	-	-

Not applicable. This program does not lead to employment.

Student's Initials	Date	Initial only after you have had sufficient time
		to read and understand the information.

If you have any questions about how the data reflected on the above charts was gathered, if you want a list of employment positions determined to be within the field for any specific program for which statistics are reported above, or if you want a list of objective sources of information used to substantiate the salary disclosure reported above, please speak with an Admissions Producer.

^{*}This program is new. Therefore, the number of students who graduate, the number of students who are placed, or the starting salary you can earn after finishing the educational program are unknown at this time. Information regarding general salary and placement statistics may be available from government sources or from the institution, but is not equivalent to actual performance data.

Rev. Date: 9/11/2018 Page 4 of 7

This program began on September 18, 2017. The estimated date of availability for two calendar years of data on this program is December 1, 2019. If you have any questions about how the data reflected on the above charts was gathered, please speak with an Admissions Producer.

This fact sheet is filed with the Bureau for Private Postsecondary Education. Regardless of any information you may have relating to completion rates, placement rates, starting salaries, or license exam passage rates, this fact sheet contains the information as calculated pursuant to state law.

Any questions a student may have regarding this fact sheet that have not been satisfactorily answered by the institution may be directed to the Bureau for Private Postsecondary Education at 2535 Capitol Oaks Drive, Suite 400, Sacramento, CA 95833, www.bppe.ca.gov, toll-free telephone number (888) 370-7589 or by fax (916) 263-1897.

I have read and understand this School Performance Fact Sheet. The School Performance Fact Sheet was reviewed and discussed with a school official prior to signing an enrollment agreement.

Printed Name of Student		
Signature of Student	Date	
Signature and Title of School Official	Date	

CA

Definitions

¹ Number of Students Who Began the Program

The number of students who began a program who were scheduled to complete the program within 100% of the published program length within the reporting calendar year and excludes all students who canceled during the cancellation period

Rev. Date: 9/11/2018

Page 5 of 7

² Students Available for Graduation

The number of students who began the program minus the number of students who have died, been incarcerated, or been called to active military duty

³ Number of On-Time Graduates

The number of students who completed the program within 100% of the published program length within the reporting calendar year

⁴ On-Time Completion Rate

The number of on-time graduates divided by the number of students available for graduation

5 150% Graduates

The number of students who completed the program within 150% of the program length (includes on-time graduates) — not applicable for GA.

⁶ 150% Completion Rate

The number of students who completed the program in the reported calendar year within 150% of the published program length, including on-time graduates, divided by the number of students available for graduation - not applicable for GA.

⁷ Graduates Available for Employment

The number of graduates minus the number of graduates unavailable for employment

8 Graduates Unavailable for Employment

The graduates who, after graduation, die, become incarcerated, are called to active military duty, are international students that leave the United States or do not have a visa allowing employment in the United States, or are continuing their education in an accredited or bureau-approved postsecondary institution

⁹ Graduates Employed in the Field

Graduates who beginning within six months after a student completes the applicable educational program are gainfully employed, whose employment has been reported, and for whom the institution has documented verification of employment. For occupations for which the state requires passing an examination, the six month period begins after the announcement of the examination results for the first examination available after a student completes an applicable educational program

¹⁰ Placement Rate Employed in the Field

Calculated by dividing the number of graduates gainfully employed in the field by the number of graduates available for employment

Rev. Date: 9/11/2018

Page 6 of 7

11 Salary

As reported by the graduate or graduate's employer

¹² No Salary Information Reported

The number of graduates for whom, after making reasonable attempts, the school was not able to obtain salary information

¹³ Number of Graduates Taking Exam

The number of graduates who took the first available exam in the reported calendar yearnot applicable for GA

¹⁴ First Available Exam Date

The date for the first available exam after a student completed a program - not applicable for GA

¹⁵ Passage Rate

The rate calculated by dividing the number of graduates who passed the exam by the number of graduates who took the reported licensing exam - not applicable for GA

¹⁶ Number Who Passed First Available Exam

The number of graduates who took and passed the first available licensing exam after completing the program - not applicable for GA

Student's Right to Cancel

Data Science Rei

1. Cancellation occurs when the student provides a written notice of cancellation at the address of attendance stated on the enrollment agreement. This can be done by email or by hand delivery. The written notice of cancellation, if sent by mail, is effective when deposited in the mail properly addressed with proper postage.

Rev. Date: 9/11/2018

Page 7 of 7

- 2. The written notice of cancellation need not take any particular form and, however expressed, it is effective if it shows that the student no longer wishes to be bound by the Enrollment Agreement.
- 3. You have the right to cancel your course of instruction, without any penalty or obligation, through attendance at the first class session (the Course Start Date on p. 1 of Enrollment Agreement) or seven days after enrollment (the execution date of Enrollment Agreement), whichever comes later.
- 4. If the Enrollment Agreement is canceled, the school will refund any money he/she paid, less the registration and course materials received by the student within 30 days after the notice of cancellation is received.

Student's Initials _	Date	Initial only after you have had sufficient time
		to read and understand the information.

Cost of Educational Program

Total Charges for the program for students completing on-time in year of 2017: \$15,950 Total Charges may be higher for students that do not complete on-time.

Student's Initials _	Date	Initial only after you have had sufficient time
		to read and understand the information.

Rev. Date: 9/10/2018

Page 1 of 7

Federal Aid

Students at General Assembly are not eligible for federal student loans. The U.S. Department of Education has determined that this institution does not meet the criteria that would allow its students to participate in federal aid programs.

Student's Initials _	Date	Initial only after you have had sufficient time
_		to read and understand the information.

On-time Completion Rates (Graduation rates)

(includes data for the two calendar years prior to reporting)

Calendar Year	Number of Students Who Began the Program ¹	Students Available for Graduation ²	Number of On-time Graduates ³	On-time Completion Rate ⁴
2016	29	29	25	86%
2017	55	55	46	84%

Job Placement Rates

(includes data for the two calendar years prior to reporting)

Calendar Year	Number of Students Who Began the Program ¹	Number of On-Time Graduates 3	Graduates Available for Employment ⁷	Graduates Employed in the Field ⁹	Placement Rate % Employed in the Field ¹⁰
2016	29	25	22	10	45.45%
2017	55	46	43	33	76.74%

If you have any questions about how the data reflected on the above charts was gathered, if you want a list of employment positions determined to be within the field for any specific program for which statistics are reported above, or if you want a list of objective sources of information used to substantiate the salary disclosure reported above, please speak with an Admissions Producer.

CA

Rev. Date: 9/10/2018 Page 2 of 7

Gainful employment categories

(includes data for the two calendar years prior to reporting)

Part Time vs. Full Time Employment

Calendar Year	Graduates Employed in the field 20 to 29 hours per week	Graduates Employed in the field at least 30 hour per week	Total Graduates Employed in the Field
2016	1	9	10
2017	0	33	33

Single Position vs. Concurrent Aggregated Positions

Calendar Year	Graduates Employed in field in a single position	Graduates Employed in the field an concurrent aggregated positions	Total Graduates Employed in the Field
2016	10	0	10
2017	33	0	33

Self-Employed/Freelance Positions

Calendar Year	Graduates Employed who are self-employed or working freelance	Total Graduates Employed in the Field
2016	0	10
2017	0	33

Institutional Employment

Calendar Year	Graduates Employed who are employed by this institution, an employer owned by the institution, or an employer who shares ownership with the institution	Total Graduates Employed in the Field
2016	2	10
2017	2	33

Student's Initials _	Date _	Initial only after you have had sufficient time
		to read and understand the information.

Rev. Date: 9/10/2018 Page 3 of 7

License Examination Passage Rates

(includes data for the two calendar years prior to reporting)

Calendar Year	First Available Exam Date ¹⁴	No of Graduates in Calendar Year	No. of Graduates Taking Exam ¹³	No. who Passed First Available Exam 16	No. who Failed First Available Exam	Passage Rate 15
2016	-	-	-	-	-	-
2017	-	-	-	-	_	-

Not applicable. This course does not have any licensure examinations as part of its educational goals.

Student's Initials _____Date ____ Initial only after you have had sufficient time to read and understand the information.

Salary and Wage Information

Calendar Year	Graduates Available for Employment ⁷	Graduates Employed in the Field ⁹	Annual Salary Reported by Graduates Employed in the Field ¹¹				
			\$55,000- 59,999	\$60,000- 64,999	\$65,000- 69,999	\$70,000- 74,999	\$75,000- 79,999
2016	22	10	0	0	1	0	0
2017	43	33	1	0	0	0	1
			\$80,000- 84,999	\$85,000- 89,999	\$90,000- 94,999	\$95,000- 99,999	\$100,000- 104,999
2016			0	0	0	0	0
2017			3	1	0	1	1
			\$105,000- 109,999	\$145,000- 149,999	\$150,000- \$154,999	\$155,000- higher	No Salary Informa-
2016			0	0	0	0	9
2017			1	1	0	0	23

Student's Initials _____Date ____ Initial only after you have had sufficient time to read and understand the information.

Rev. Date: 9/10/2018 Page 4 of 7

If you have any questions about how the data reflected on the above charts was gathered, if you want a list of employment positions determined to be within the field for any specific program for which statistics are reported above, or if you want a list of objective sources of information used to substantiate the salary disclosure reported above, please speak with an Admissions Producer.

This fact sheet is filed with the Bureau for Private Postsecondary Education. Regardless of any information you may have relating to completion rates, placement rates, starting salaries, or license exam passage rates, this fact sheet contains the information as calculated pursuant to state law.

Any questions a student may have regarding this fact sheet that have not been satisfactorily answered by the institution may be directed to the Bureau for Private Postsecondary Education at 2535 Capitol Oaks Drive, Suite 400, Sacramento, CA 95833, www.bppe.ca.gov, tollfree telephone number (888) 370-7589 or by fax (916) 263-1897.

I have read and understand this School Performance Fact Sheet. The School Performance Fact Sheet was reviewed and discussed with a school official prior to signing an enrollment agreement.

Printed Name of Student		
Signature of Student	Date	
Signature and Title of School Official	Date	

Definitions

¹ Number of Students Who Began the Program

The number of students who began a program who were scheduled to complete the program within 100% of the published program length within the reporting calendar year and excludes all students who canceled during the cancellation period

Rev. Date: 9/10/2018

Page 5 of 7

² Students Available for Graduation

The number of students who began the program minus the number of students who have died, been incarcerated, or been called to active military duty

³ Number of On-Time Graduates

The number of students who completed the program within 100% of the published program length within the reporting calendar year

⁴ On-Time Completion Rate

The number of on-time graduates divided by the number of students available for graduation

⁵ 150% Graduates

The number of students who completed the program within 150% of the program length (includes on-time graduates) — not applicable for GA.

⁶ 150% Completion Rate

The number of students who completed the program in the reported calendar year within 150% of the published program length, including on-time graduates, divided by the number of students available for graduation - not applicable for GA.

⁷ Graduates Available for Employment

The number of graduates minus the number of graduates unavailable for employment

8 Graduates Unavailable for Employment

The graduates who, after graduation, die, become incarcerated, are called to active military duty, are international students that leave the United States or do not have a visa allowing employment in the United States, or are continuing their education in an accredited or bureau-approved postsecondary institution

⁹ Graduates Employed in the Field

Graduates who beginning within six months after a student completes the applicable educational program are gainfully employed, whose employment has been reported, and for whom the institution has documented verification of employment. For occupations for which the state requires passing an examination, the six month period begins after the announcement of the examination results for the first examination available after a student completes an applicable educational program

CA

¹⁰ Placement Rate Employed in the Field

Calculated by dividing the number of graduates gainfully employed in the field by the number of graduates available for employment

Rev. Date: 9/10/2018

Page 6 of 7

11 Salary

As reported by the graduate or graduate's employer

¹² No Salary Information Reported

The number of graduates for whom, after making reasonable attempts, the school was not able to obtain salary information

¹³ Number of Graduates Taking Exam

The number of graduates who took the first available exam in the reported calendar year not applicable for GA

¹⁴ First Available Exam Date

The date for the first available exam after a student completed a program - not applicable for GA

¹⁵ Passage Rate

The rate calculated by dividing the number of graduates who passed the exam by the number of graduates who took the reported licensing exam - not applicable for GA

¹⁶ Number Who Passed First Available Exam

The number of graduates who took and passed the first available licensing exam after completing the program - not applicable for GA

Student's Right to Cancel

1. Cancellation occurs when the student provides a written notice of cancellation at the address of attendance stated on the enrollment agreement. This can be done by email or by hand delivery. The written notice of cancellation, if sent by mail, is effective when deposited in the mail properly addressed with proper postage.

Rev. Date: 9/10/2018

Page 7 of 7

- 2. The written notice of cancellation need not take any particular form and, however expressed, it is effective if it shows that the student no longer wishes to be bound by the Enrollment Agreement.
- 3. You have the right to cancel your course of instruction, without any penalty or obligation, through attendance at the first class session (the Course Start Date on p. 1 of Enrollment Agreement) or seven days after enrollment (the execution date of Enrollment Agreement), whichever comes later.
- 4. If the Enrollment Agreement is canceled, the school will refund any money he/she paid, less the registration and course materials received by the student within 30 days after the notice of cancellation is received.

Student's Initials _	Date	Initial only after you have had sufficient time
		to read and understand the information.

Cost of Educational Program

Total Charges for the program for students completing on-time in year of 2017: \$3,950 Total Charges may be higher for students that do not complete on-time.

Student's Initials _	Date	Initial only after you have had sufficient time
		to read and understand the information.

Rev. Date: 9/10/2018

Page 1 of 7

Federal Aid

Students at General Assembly are not eligible for federal student loans. The U.S. Department of Education has determined that this institution does not meet the criteria that would allow its students to participate in federal aid programs.

Student's Initials _	Date	Initial only after you have had sufficient time
_		to read and understand the information.

On-time Completion Rates (Graduation rates)

(includes data for the two calendar years prior to reporting)

Cale Ye		Number of Students Who Began the Program ¹	Students Available for Graduation ²	Number of On-time Graduates ³	On-time Completion Rate⁴
20	16	161	161	133	83%
00)17	171	171	147	86%

Job Placement Rates

(includes data for the two calendar years prior to reporting)

Calendar Year	Number of Students Who Began the Program ¹	Number of On-Time Graduates ³	Graduates Available for Employment ⁷	Graduates Employed in the Field ⁹	Placement Rate % Employed in the Field ¹⁰
2016	-	-	-	-	-
2017	-	-	-	-	-

Not applicable. This program does not lead to employment.

If you have any questions about how the data reflected on the above charts was gathered, if you want a list of employment positions determined to be within the field for any specific program for which statistics are reported above, or if you want a list of objective sources of information used to substantiate the salary disclosure reported above, please speak with an Admissions Producer.

Gainful employment categories

(includes data for the two calendar years prior to reporting)

Part Time vs. Full Time Employment

Calendar Year	Graduates Employed in the field 20 to 29 hours per week	Graduates Employed in the field at least 30 hour per week	Total Graduates Employed in the Field
2016	-	-	-
2017	-	-	-

Rev. Date: 9/10/2018

Page 2 of 7

Not applicable. This program does not lead to employment.

Single Position vs. Concurrent Aggregated Positions

Calendar Year	Graduates Employed in field in a single position	Graduates Employed in the field an concurrent aggregated positions	Total Graduates Employed in the Field
2016	-	-	-
2017	-	-	-

Not applicable. This program does not lead to employment.

Self-Employed/Freelance Positions

Calendar Year	Graduates Employed who are self-employed or working freelance	Total Graduates Employed in the Field
2016	-	-
2017	-	-

Not applicable. This program does not lead to employment.

Institutional Employment

Calendar Year	Graduates Employed who are employed by this institution, an employer owned by the institution, or an employer who shares ownership with the institution	Total Graduates Employed in the Field
2016	-	-
2017	-	-

Not applicable. This program does not lead to employment.



GA

Rev. Date: 9/10/2018 Page 3 of 7

License Examination Passage Rates

(includes data for the two calendar years prior to reporting)

Calendar Year	First Available Exam Date 14	No of Graduates in Calendar Year	No. of Graduates Taking Exam ¹³	No. who Passed First Available Exam 16	No. who Failed First Available Exam	Passage Rate ¹⁵
2016	-	-	-	-	-	-
2017	-	-	-	-	-	-

Not applicable. This coeducational goals.	ourse does not have ar	ny licensure examinations as part of its
Student's Initials	Date	Initial only after you have had sufficient time to read and understand the information.

Salary and Wage Information

Calenda Year	ar Graduates Available for Employment ⁷	Graduates Employed in the Field ⁹	Annual Salary Reported by Graduates Employed in the Field ¹¹
2016	-	-	-
2017	-	-	-

Not applicable. This program does not lead to employment.

Student's Initials _	Date	Initial only after you have had sufficient time
		to read and understand the information.

If you have any questions about how the data reflected on the above charts was gathered, if you want a list of employment positions determined to be within the field for any specific program for which statistics are reported above, or if you want a list of objective sources of information used to substantiate the salary disclosure reported above, please speak with an Admissions Producer.

This fact sheet is filed with the Bureau for Private Postsecondary Education. Regardless of any information you may have relating to completion rates, placement rates, starting salaries, or license exam passage rates, this fact sheet contains the information as calculated pursuant to state law.

Rev. Date: 9/10/2018 Page 4 of 7

Any questions a student may have regarding this fact sheet that have not been satisfactorily answered by the institution may be directed to the Bureau for Private Postsecondary Education at 2535 Capitol Oaks Drive, Suite 400, Sacramento, CA 95833, www.bppe.ca.gov, toll-free telephone number (888) 370-7589 or by fax (916) 263-1897.

I have read and understand this School Performance Fact Sheet. The School Performance Fact Sheet was reviewed and discussed with a school official prior to signing an enrollment agreement.

Printed Name of Student		
Signature of Student	Date	
Signature and Title of School Official	 Date	

Definitions

¹ Number of Students Who Began the Program

The number of students who began a program who were scheduled to complete the program within 100% of the published program length within the reporting calendar year and excludes all students who canceled during the cancellation period

Rev. Date: 9/10/2018

Page 5 of 7

² Students Available for Graduation

The number of students who began the program minus the number of students who have died, been incarcerated, or been called to active military duty

³ Number of On-Time Graduates

The number of students who completed the program within 100% of the published program length within the reporting calendar year

⁴ On-Time Completion Rate

The number of on-time graduates divided by the number of students available for graduation

5 150% Graduates

The number of students who completed the program within 150% of the program length (includes on-time graduates) — not applicable for GA.

⁶ 150% Completion Rate

The number of students who completed the program in the reported calendar year within 150% of the published program length, including on-time graduates, divided by the number of students available for graduation - not applicable for GA.

⁷ Graduates Available for Employment

The number of graduates minus the number of graduates unavailable for employment

8 Graduates Unavailable for Employment

The graduates who, after graduation, die, become incarcerated, are called to active military duty, are international students that leave the United States or do not have a visa allowing employment in the United States, or are continuing their education in an accredited or bureau-approved postsecondary institution

⁹ Graduates Employed in the Field

Graduates who beginning within six months after a student completes the applicable educational program are gainfully employed, whose employment has been reported, and for whom the institution has documented verification of employment. For occupations for which the state requires passing an examination, the six month period begins after the announcement of the examination results for the first examination available after a student completes an applicable educational program

¹⁰ Placement Rate Employed in the Field

Calculated by dividing the number of graduates gainfully employed in the field by the number of graduates available for employment

Rev. Date: 9/10/2018

Page 6 of 7

11 Salary

As reported by the graduate or graduate's employer

¹² No Salary Information Reported

The number of graduates for whom, after making reasonable attempts, the school was not able to obtain salary information

¹³ Number of Graduates Taking Exam

The number of graduates who took the first available exam in the reported calendar year not applicable for GA

¹⁴ First Available Exam Date

The date for the first available exam after a student completed a program - not applicable for GA

¹⁵ Passage Rate

The rate calculated by dividing the number of graduates who passed the exam by the number of graduates who took the reported licensing exam - not applicable for GA

¹⁶ Number Who Passed First Available Exam

The number of graduates who took and passed the first available licensing exam after completing the program - not applicable for GA

Student's Right to Cancel

1. Cancellation occurs when the student provides a written notice of cancellation at the address of attendance stated on the enrollment agreement. This can be done by email or by hand delivery. The written notice of cancellation, if sent by mail, is effective when deposited in the mail properly addressed with proper postage.

Rev. Date: 9/10/2018

Page 7 of 7

- 2. The written notice of cancellation need not take any particular form and, however expressed, it is effective if it shows that the student no longer wishes to be bound by the Enrollment Agreement.
- 3. You have the right to cancel your course of instruction, without any penalty or obligation, through attendance at the first class session (the Course Start Date on p. 1 of Enrollment Agreement) or seven days after enrollment (the execution date of Enrollment Agreement), whichever comes later.
- 4. If the Enrollment Agreement is canceled, the school will refund any money he/she paid, less the registration and course materials received by the student within 30 days after the notice of cancellation is received.

Student's Initials _	Date	Initial only after you have had sufficient time
		to read and understand the information.

Cost of Educational Program

Total Charges for the program for students completing on-time in year of 2017: \$3,950 Total Charges may be higher for students that do not complete on-time.

Student's Initials _	Date	Initial only after you have had sufficient time
		to read and understand the information.

Rev. Date: 9/11/2018

Page 1 of 7

Federal Aid

Students at General Assembly are not eligible for federal student loans. The U.S. Department of Education has determined that this institution does not meet the criteria that would allow its students to participate in federal aid programs.

Student's Initials _	Date	Initial only after you have had sufficient time
		to read and understand the information.

On-time Completion Rates (Graduation rates)

(includes data for the two calendar years prior to reporting)

Calendar Year	Number of Students Who Began the Program ¹	Students Available for Graduation ²	Number of On-time Graduates ³	On-time Completion Rate ⁴
2016	-	-	-	-
2017	20	20	18	90%

Job Placement Rates

(includes data for the two calendar years prior to reporting)

Calendar Year	Number of Students Who Began the Program ¹	Number of On-Time Graduates 3	Graduates Available for Employment ⁷	Graduates Employed in the Field ⁹	Placement Rate % Employed in the Field ¹⁰
2016	-	-	-	-	-
2017	-	-	-	-	-

Not applicable. This program does not lead to employment.

If you have any questions about how the data reflected on the above charts was gathered, if you want a list of employment positions determined to be within the field for any specific program for which statistics are reported above, or if you want a list of objective sources of information used to substantiate the salary disclosure reported above, please speak with an Admissions Producer.

CA

Rev. Date: 9/11/2018 Page 2 of 7

Gainful employment categories

(includes data for the two calendar years prior to reporting)

Part Time vs. Full Time Employment

Calendar Year	Graduates Employed in the field 20 to 29 hours per week	Graduates Employed in the field at least 30 hour per week	Total Graduates Employed in the Field	
2016	-	-	-	
2017	-	-	-	

Not applicable. This program does not lead to employment.

Single Position vs. Concurrent Aggregated Positions

Calendar Year	Graduates Employed in field in a single position	Graduates Employed in the field an concurrent aggregated positions	Total Graduates Employed in the Field
2016	-	-	-
2017	-	-	-

Not applicable. This program does not lead to employment.

Self-Employed/Freelance Positions

Calendar Year	Graduates Employed who are self-employed or working freelance	Total Graduates Employed in the Field
2016	-	-
2017	-	-

Not applicable. This program does not lead to employment.

Institutional Employment

Calendar Year	Graduates Employed who are employed by this institution, an employer owned by the institution, or an employer who shares ownership with the institution	Total Graduates Employed in the Field
2016	-	-
2017	-	-

Not applicable. This program does not lead to employment.



CA

Rev. Date: 9/11/2018 Page 3 of 7

License Examination Passage Rates

(includes data for the two calendar years prior to reporting)

Calendar Year	First Available Exam Date 14	No of Graduates in Calendar Year	No. of Graduates Taking Exam ¹³	No. who Passed First Available Exam 16	No. who Failed First Available Exam	Passage Rate 15
2016	-	-	-	-	-	-
2017	-	-	-	-	-	-

educational goals.	course does not na	ve any licensure examinations as part of its
Student's Initials	Date	Initial only after you have had sufficient time

Salary and Wage Information

Calenda Year	ar Graduates Available for Employment ⁷	Graduates Employed in the Field ⁹	Annual Salary Reported by Graduates Employed in the Field ¹¹
2016	-	-	-
2017	-	-	-

Not applicable. This program does not lead to employment.

Student's Initials	Date	Initial only after you have had sufficient time
		to read and understand the information.

If you have any questions about how the data reflected on the above charts was gathered, if you want a list of employment positions determined to be within the field for any specific program for which statistics are reported above, or if you want a list of objective sources of information used to substantiate the salary disclosure reported above, please speak with an Admissions Producer.

^{*}This program is new. Therefore, the number of students who graduate, the number of students who are placed, or the starting salary you can earn after finishing the educational program are unknown at this time. Information regarding general salary and placement statistics may be available from government sources or from the institution, but is not equivalent to actual performance data.

Rev. Date: 9/11/2018 Page 4 of 7

This program began on July 24, 2017. The estimated date of availability for two calendar years of data on this program is December 1, 2019. If you have any questions about how the data reflected on the above charts was gathered, please speak with an Admissions Producer.

This fact sheet is filed with the Bureau for Private Postsecondary Education. Regardless of any information you may have relating to completion rates, placement rates, starting salaries, or license exam passage rates, this fact sheet contains the information as calculated pursuant to state law.

Any questions a student may have regarding this fact sheet that have not been satisfactorily answered by the institution may be directed to the Bureau for Private Postsecondary Education at 2535 Capitol Oaks Drive, Suite 400, Sacramento, CA 95833, www.bppe.ca.gov, toll-free telephone number (888) 370-7589 or by fax (916) 263-1897.

I have read and understand this School Performance Fact Sheet. The School Performance Fact Sheet was reviewed and discussed with a school official prior to signing an enrollment agreement.

Printed Name of Student		
Ciamatuma of Cturdont	Date	
Signature of Student	Date	
Signature and Title of School Official	Date	



Rev. Date: 9/11/2018 Page 5 of 7

Definitions

¹ Number of Students Who Began the Program

The number of students who began a program who were scheduled to complete the program within 100% of the published program length within the reporting calendar year and excludes all students who canceled during the cancellation period

² Students Available for Graduation

The number of students who began the program minus the number of students who have died, been incarcerated, or been called to active military duty

³ Number of On-Time Graduates

The number of students who completed the program within 100% of the published program length within the reporting calendar year

⁴ On-Time Completion Rate

The number of on-time graduates divided by the number of students available for graduation

5 150% Graduates

The number of students who completed the program within 150% of the program length (includes on-time graduates) — not applicable for GA.

⁶ 150% Completion Rate

The number of students who completed the program in the reported calendar year within 150% of the published program length, including on-time graduates, divided by the number of students available for graduation - not applicable for GA.

⁷ Graduates Available for Employment

The number of graduates minus the number of graduates unavailable for employment

8 Graduates Unavailable for Employment

The graduates who, after graduation, die, become incarcerated, are called to active military duty, are international students that leave the United States or do not have a visa allowing employment in the United States, or are continuing their education in an accredited or bureau-approved postsecondary institution

⁹ Graduates Employed in the Field

Graduates who beginning within six months after a student completes the applicable educational program are gainfully employed, whose employment has been reported, and for whom the institution has documented verification of employment. For occupations for which the state requires passing an examination, the six month period begins after the announcement of the examination results for the first examination available after a student completes an applicable educational program

Rev. Date: 9/11/2018 Page 6 of 7

¹⁰ Placement Rate Employed in the Field

Calculated by dividing the number of graduates gainfully employed in the field by the number of graduates available for employment

11 Salary

As reported by the graduate or graduate's employer

¹² No Salary Information Reported

The number of graduates for whom, after making reasonable attempts, the school was not able to obtain salary information

¹³ Number of Graduates Taking Exam

The number of graduates who took the first available exam in the reported calendar year not applicable for GA

¹⁴ First Available Exam Date

The date for the first available exam after a student completed a program - not applicable for GA

¹⁵ Passage Rate

The rate calculated by dividing the number of graduates who passed the exam by the number of graduates who took the reported licensing exam - not applicable for GA

¹⁶ Number Who Passed First Available Exam

The number of graduates who took and passed the first available licensing exam after completing the program - not applicable for GA

Student's Right to Cancel

1. Cancellation occurs when the student provides a written notice of cancellation at the address of attendance stated on the enrollment agreement. This can be done by email or by hand delivery. The written notice of cancellation, if sent by mail, is effective when deposited in the mail properly addressed with proper postage.

Rev. Date: 9/11/2018

Page 7 of 7

- 2. The written notice of cancellation need not take any particular form and, however expressed, it is effective if it shows that the student no longer wishes to be bound by the Enrollment Agreement.
- 3. You have the right to cancel your course of instruction, without any penalty or obligation, through attendance at the first class session (the Course Start Date on p. 1 of Enrollment Agreement) or seven days after enrollment (the execution date of Enrollment Agreement), whichever comes later.
- 4. If the Enrollment Agreement is canceled, the school will refund any money he/she paid, less the registration and course materials received by the student within 30 days after the notice of cancellation is received.

Student's Initials _	Date	Initial only after you have had sufficient time
		to read and understand the information.

-1		
3	014	
	1.0	
7	UM 4	
п		

Cost of Educational Program

Total Charges for the program for students completing on-time in year of 2017: \$750 Total Charges may be higher for students that do not complete on-time.

Student's Initials _	Date	Initial only after you have had sufficient time
		to read and understand the information.

Rev. Date: 9/10/2018

Page 1 of 7

Federal Aid

Students at General Assembly are not eligible for federal student loans. The U.S. Department of Education has determined that this institution does not meet the criteria that would allow its students to participate in federal aid programs.

Student's Initials _	Date	Initial only after you have had sufficient time
_		to read and understand the information.

On-time Completion Rates (Graduation rates)

(includes data for the two calendar years prior to reporting)

Calendar Year	Number of Students Who Began the Program ¹	Students Available for Graduation ²	Number of On-time Graduates ³	On-time Completion Rate ⁴
2016	83	83	42	51%
2017	127	127	75	59%

Job Placement Rates

(includes data for the two calendar years prior to reporting)

Calendar Year	Number of Students Who Began the Program ¹	Number of On-Time Graduates ³	Graduates Available for Employment ⁷	Graduates Employed in the Field ⁹	Placement Rate % Employed in the Field ¹⁰
2016	-	-	-	-	-
2017	-	-	-	-	-

Not applicable. This program does not lead to employment.

If you have any questions about how the data reflected on the above charts was gathered, if you want a list of employment positions determined to be within the field for any specific program for which statistics are reported above, or if you want a list of objective sources of information used to substantiate the salary disclosure reported above, please speak with an Admissions Producer.

Rev. Date: 9/10/2018 Page 2 of 7

Gainful employment categories

(includes data for the two calendar years prior to reporting)

Part Time vs. Full Time Employment

Calendar Year	Graduates Employed in the field 20 to 29 hours per week	Graduates Employed in the field at least 30 hour per week	Total Graduates Employed in the Field
2016	-	-	-
2017	-	-	-

Not applicable. This program does not lead to employment.

Single Position vs. Concurrent Aggregated Positions

Calendar Year	Graduates Employed in field in a single position	Graduates Employed in the field an concurrent aggregated positions	Total Graduates Employed in the Field
2016	-	-	-
2017	-	-	-

Not applicable. This program does not lead to employment.

Self-Employed/Freelance Positions

Calendar Year	Graduates Employed who are self-employed or working freelance	Total Graduates Employed in the Field	
2016	-	-	
2017	-	-	

Not applicable. This program does not lead to employment.

Institutional Employment

Calendar Year	Graduates Employed who are employed by this institution, an employer owned by the institution, or an employer who shares ownership with the institution	Total Graduates Employed in the Field
2016	-	-
2017	-	-

Not applicable. This program does not lead to employment.

Student's Initials	Date	Initial only after you have had sufficient tim	e
		to read and understand the information.	

Rev. Date: 9/10/2018 Page 3 of 7

License Examination Passage Rates

(includes data for the two calendar years prior to reporting)

Calendar Year	First Available Exam Date ¹⁴	No of Graduates in Calendar Year	No. of Graduates Taking Exam ¹³	No. who Passed First Available Exam 16	No. who Failed First Available Exam	Passage Rate 15
2016	-	-	-	-	-	-
2017	-	-	-	-	-	-

Not applicable. This course does not have any licensure examinations as part of its educational goals.

Student's Initials	Date	Initial only after you have had sufficient time
		to read and understand the information.

Salary and Wage Information

Calendar Year	Graduates Available for Employment ⁷	Graduates Employed in the Field ⁹	Annual Salary Reported by Graduates Employed in the Field ¹¹
2016	-	-	-
2017	_	_	_

Not applicable. This program does not lead to employment.

Student's Initials	Date	Initial only after you have had sufficient time
		to read and understand the information.

If you have any questions about how the data reflected on the above charts was gathered, if you want a list of employment positions determined to be within the field for any specific program for which statistics are reported above, or if you want a list of objective sources of information used to substantiate the salary disclosure reported above, please speak with an Admissions Producer.

This fact sheet is filed with the Bureau for Private Postsecondary Education. Regardless of any information you may have relating to completion rates, placement rates, starting salaries, or license exam passage rates, this fact sheet contains the information as calculated pursuant to state law.

Rev. Date: 9/10/2018 Page 4 of 7

Any questions a student may have regarding this fact sheet that have not been satisfactorily answered by the institution may be directed to the Bureau for Private Postsecondary Education at 2535 Capitol Oaks Drive, Suite 400, Sacramento, CA 95833, www.bppe.ca.gov, toll-free telephone number (888) 370-7589 or by fax (916) 263-1897.

I have read and understand this School Performance Fact Sheet. The School Performance Fact Sheet was reviewed and discussed with a school official prior to signing an enrollment agreement.

Printed Name of Student		
Signature of Student	Date	
Signature and Title of School Official	Date	

Definitions

¹ Number of Students Who Began the Program

The number of students who began a program who were scheduled to complete the program within 100% of the published program length within the reporting calendar year and excludes all students who canceled during the cancellation period

Rev. Date: 9/10/2018

Page 5 of 7

² Students Available for Graduation

The number of students who began the program minus the number of students who have died, been incarcerated, or been called to active military duty

³ Number of On-Time Graduates

The number of students who completed the program within 100% of the published program length within the reporting calendar year

⁴ On-Time Completion Rate

The number of on-time graduates divided by the number of students available for graduation

5 150% Graduates

The number of students who completed the program within 150% of the program length (includes on-time graduates) — not applicable for GA.

⁶ 150% Completion Rate

The number of students who completed the program in the reported calendar year within 150% of the published program length, including on-time graduates, divided by the number of students available for graduation - not applicable for GA.

⁷ Graduates Available for Employment

The number of graduates minus the number of graduates unavailable for employment

8 Graduates Unavailable for Employment

The graduates who, after graduation, die, become incarcerated, are called to active military duty, are international students that leave the United States or do not have a visa allowing employment in the United States, or are continuing their education in an accredited or bureau-approved postsecondary institution

⁹ Graduates Employed in the Field

Graduates who beginning within six months after a student completes the applicable educational program are gainfully employed, whose employment has been reported, and for whom the institution has documented verification of employment. For occupations for which the state requires passing an examination, the six month period begins after the announcement of the examination results for the first examination available after a student completes an applicable educational program

¹⁰ Placement Rate Employed in the Field

Calculated by dividing the number of graduates gainfully employed in the field by the number of graduates available for employment

Rev. Date: 9/10/2018

Page 6 of 7

11 Salary

As reported by the graduate or graduate's employer

¹² No Salary Information Reported

The number of graduates for whom, after making reasonable attempts, the school was not able to obtain salary information

¹³ Number of Graduates Taking Exam

The number of graduates who took the first available exam in the reported calendar year not applicable for GA

¹⁴ First Available Exam Date

The date for the first available exam after a student completed a program - not applicable for GA

¹⁵ Passage Rate

The rate calculated by dividing the number of graduates who passed the exam by the number of graduates who took the reported licensing exam - not applicable for GA

¹⁶ Number Who Passed First Available Exam

The number of graduates who took and passed the first available licensing exam after completing the program - not applicable for GA

Student's Right to Cancel

Cancellation occurs when the student provides a written notice of cancellation at the address of attendance stated on the enrollment agreement. This can be done by email or by hand delivery. The written notice of cancellation, if sent by mail, is effective when deposited in the mail properly addressed with proper postage.

Rev. Date: 9/10/2018

Page 7 of 7

- 2. The written notice of cancellation need not take any particular form and, however expressed, it is effective if it shows that the student no longer wishes to be bound by the Enrollment Agreement.
- 3. You have the right to cancel your course of instruction, without any penalty or obligation, through attendance at the first class session (the Course Start Date on p. 1 of Enrollment Agreement) or seven days after enrollment (the execution date of Enrollment Agreement), whichever comes later.
- 4. If the Enrollment Agreement is canceled, the school will refund any money he/she paid, less the registration and course materials received by the student within 30 days after the notice of cancellation is received.

Student's Initials _	Date	Initial only after you have had sufficient time
		to read and understand the information.

Cost of Educational Program

Total Charges for the program for students completing on-time in year of 2017: \$3,950 Total Charges may be higher for students that do not complete on-time.

Student's Initials _	Date	Initial only after you have had sufficient time
		to read and understand the information.

Rev. Date: 9/10/2018

Page 1 of 7

Federal Aid

Students at General Assembly are not eligible for federal student loans. The U.S. Department of Education has determined that this institution does not meet the criteria that would allow its students to participate in federal aid programs.

Student's Initials _	Date	Initial only after you have had sufficient time
		to read and understand the information.

On-time Completion Rates (Graduation rates)

(includes data for the two calendar years prior to reporting)

Calendar Year	Number of Students Who Began the Program ¹	Students Available for Graduation ²	Number of On-time Graduates ³	On-time Completion Rate ⁴
2016	141	141	106	75%

Job Placement Rates

(includes data for the two calendar years prior to reporting)

Calendar Year	Number of Students Who Began the Program ¹	Number of On-Time Graduates ³	Graduates Available for Employment ⁷	Graduates Employed in the Field ⁹	Placement Rate % Employed in the Field ¹⁰
2016	-	-	-	-	-
2017	-	-	-	-	-

Not applicable. This program does not lead to employment.

If you have any questions about how the data reflected on the above charts was gathered, if you want a list of employment positions determined to be within the field for any specific program for which statistics are reported above, or if you want a list of objective sources of information used to substantiate the salary disclosure reported above, please speak with an Admissions Producer.

CA

Rev. Date: 9/10/2018 Page 2 of 7

Gainful employment categories

(includes data for the two calendar years prior to reporting)

Part Time vs. Full Time Employment

Calendar Graduates Employed Year in the field 20 to 29 hours per week		Graduates Employed in the field at least 30 hour per week	Total Graduates Employed in the Field
2016	-	-	-
2017	-	-	-

Not applicable. This program does not lead to employment.

Single Position vs. Concurrent Aggregated Positions

Calendar Year	Graduates Employed in field in a single position	Graduates Employed in the field an concurrent aggregated positions	Total Graduates Employed in the Field
2016	-	-	-
2017	-	-	-

Not applicable. This program does not lead to employment.

Self-Employed/Freelance Positions

Calendar Year	Graduates Employed who are self-employed or working freelance	Total Graduates Employed in the Field
2016	-	-
2017	-	-

Not applicable. This program does not lead to employment.

Institutional Employment

Year by this institution, an employer owned by the institution, or an employer who shares ownership with the institution		Total Graduates Employed in the Field
2016	-	-
2017	-	-

Not applicable. This program does not lead to employment.



GA

Rev. Date: 9/10/2018 Page 3 of 7

License Examination Passage Rates

(includes data for the two calendar years prior to reporting)

Calendar Year	First Available Exam Date 14	No of Graduates in Calendar Year	No. of Graduates Taking Exam ¹³	No. who Passed First Available Exam ¹⁶	No. who Failed First Available Exam	Passage Rate ¹⁵
2016	-	-	-	-	-	-
2017	-	-	-	-	-	-

Not applicable. This course does not have any licensure examinations as part of its educational goals.

Student's Initials _____ Date _____ Initial only after you have had sufficient time to read and understand the information.

Salary and Wage Information

Calend Year	ar Graduates Available for Employment ⁷	Graduates Employed in the Field ⁹	Annual Salary Reported by Graduates Employed in the Field ¹¹
2016	-	-	-
2017	-	-	-

Not applicable. This program does not lead to employment.

Student's Initials	Date	Initial only after you have had sufficient time
		to read and understand the information.

If you have any questions about how the data reflected on the above charts was gathered, if you want a list of employment positions determined to be within the field for any specific program for which statistics are reported above, or if you want a list of objective sources of information used to substantiate the salary disclosure reported above, please speak with an Admissions Producer.

This fact sheet is filed with the Bureau for Private Postsecondary Education. Regardless of any information you may have relating to completion rates, placement rates, starting salaries, or license exam passage rates, this fact sheet contains the information as calculated pursuant to state law.

free telephone number (888) 370-7589 or by fax (916) 263-1897.

Any questions a student may have regarding this fact sheet that have not been satisfactorily answered by the institution may be directed to the Bureau for Private Postsecondary Educa-

Rev. Date: 9/10/2018

Page 4 of 7

I have read and understand this School Performance Fact Sheet. The School Performance Fact Sheet was reviewed and discussed with a school official prior to signing an enrollment agreement.

tion at 2535 Capitol Oaks Drive, Suite 400, Sacramento, CA 95833, www.bppe.ca.gov, toll-

Printed Name of Student		
Signature of Student	Date	
Signature and Title of School Official	Date	

Definitions

¹ Number of Students Who Began the Program

The number of students who began a program who were scheduled to complete the program within 100% of the published program length within the reporting calendar year and excludes all students who canceled during the cancellation period

Rev. Date: 9/10/2018

Page 5 of 7

² Students Available for Graduation

The number of students who began the program minus the number of students who have died, been incarcerated, or been called to active military duty

³ Number of On-Time Graduates

The number of students who completed the program within 100% of the published program length within the reporting calendar year

⁴ On-Time Completion Rate

The number of on-time graduates divided by the number of students available for graduation

5 150% Graduates

The number of students who completed the program within 150% of the program length (includes on-time graduates) — not applicable for GA.

⁶ 150% Completion Rate

The number of students who completed the program in the reported calendar year within 150% of the published program length, including on-time graduates, divided by the number of students available for graduation - not applicable for GA.

⁷ Graduates Available for Employment

The number of graduates minus the number of graduates unavailable for employment

8 Graduates Unavailable for Employment

The graduates who, after graduation, die, become incarcerated, are called to active military duty, are international students that leave the United States or do not have a visa allowing employment in the United States, or are continuing their education in an accredited or bureau-approved postsecondary institution

⁹ Graduates Employed in the Field

Graduates who beginning within six months after a student completes the applicable educational program are gainfully employed, whose employment has been reported, and for whom the institution has documented verification of employment. For occupations for which the state requires passing an examination, the six month period begins after the announcement of the examination results for the first examination available after a student completes an applicable educational program

¹⁰ Placement Rate Employed in the Field

Calculated by dividing the number of graduates gainfully employed in the field by the number of graduates available for employment

Rev. Date: 9/10/2018

Page 6 of 7

11 Salary

As reported by the graduate or graduate's employer

¹² No Salary Information Reported

The number of graduates for whom, after making reasonable attempts, the school was not able to obtain salary information

¹³ Number of Graduates Taking Exam

The number of graduates who took the first available exam in the reported calendar year not applicable for GA

¹⁴ First Available Exam Date

The date for the first available exam after a student completed a program - not applicable for GA

¹⁵ Passage Rate

The rate calculated by dividing the number of graduates who passed the exam by the number of graduates who took the reported licensing exam - not applicable for GA

¹⁶ Number Who Passed First Available Exam

The number of graduates who took and passed the first available licensing exam after completing the program - not applicable for GA

Student's Right to Cancel

1. Cancellation occurs when the student provides a written notice of cancellation at the address of attendance stated on the enrollment agreement. This can be done by email or by hand delivery. The written notice of cancellation, if sent by mail, is effective when deposited in the mail properly addressed with proper postage.

Rev. Date: 9/10/2018

Page 7 of 7

- 2. The written notice of cancellation need not take any particular form and, however expressed, it is effective if it shows that the student no longer wishes to be bound by the Enrollment Agreement.
- 3. You have the right to cancel your course of instruction, without any penalty or obligation, through attendance at the first class session (the Course Start Date on p. 1 of Enrollment Agreement) or seven days after enrollment (the execution date of Enrollment Agreement), whichever comes later.
- 4. If the Enrollment Agreement is canceled, the school will refund any money he/she paid, less the registration and course materials received by the student within 30 days after the notice of cancellation is received.

Student's Initials _	Date	Initial only after you have had sufficient time
		to read and understand the information.

Cost of Educational Program

Total Charges for the program for students completing on-time in year of 2017: \$3,950 Total Charges may be higher for students that do not complete on-time.

Student's Initials _	Date	Initial only after you have had sufficient time
		to read and understand the information.

Rev. Date: 9/11/2018

Page 1 of 7

Federal Aid

Students at General Assembly are not eligible for federal student loans. The U.S. Department of Education has determined that this institution does not meet the criteria that would allow its students to participate in federal aid programs.

Student's Initials _	Date	Initial only after you have had sufficient time
_		to read and understand the information.

On-time Completion Rates (Graduation rates)

(includes data for the two calendar years prior to reporting)

Calendar Year	Number of Students Who Began the Program ¹	Students Available for Graduation ²	Number of On-time Graduates ³	On-time Completion Rate ⁴
2016	-	-	-	-
2017	6	6	6	100%

Job Placement Rates

(includes data for the two calendar years prior to reporting)

Calendar Year	Number of Students Who Began the Program ¹	Number of On-Time Graduates 3	Graduates Available for Employment ⁷	Graduates Employed in the Field ⁹	Placement Rate % Employed in the Field ¹⁰
2016	-	-	-	-	-
2017	-	-	-	-	-

Not applicable. This program does not lead to employment.

If you have any questions about how the data reflected on the above charts was gathered, if you want a list of employment positions determined to be within the field for any specific program for which statistics are reported above, or if you want a list of objective sources of information used to substantiate the salary disclosure reported above, please speak with an Admissions Producer.

GA

Rev. Date: 9/11/2018 Page 2 of 7

Gainful employment categories

(includes data for the two calendar years prior to reporting)

Part Time vs. Full Time Employment

Calendar Year	Graduates Employed in the field 20 to 29 hours per week	Graduates Employed in the field at least 30 hour per week	Total Graduates Employed in the Field
2016	-	-	-
2017	-	-	-

Not applicable. This program does not lead to employment.

Single Position vs. Concurrent Aggregated Positions

Calendar Year	Graduates Employed in field in a single position	Graduates Employed in the field an concurrent aggregated positions	Total Graduates Employed in the Field
2016	-	-	-
2017	-	-	-

Not applicable. This program does not lead to employment.

Self-Employed/Freelance Positions

Calendar Year	Graduates Employed who are self-employed or working freelance	Total Graduates Employed in the Field
2016	-	-
2017	-	-

Not applicable. This program does not lead to employment.

Institutional Employment

Calendar Year	Graduates Employed who are employed by this institution, an employer owned by the institution, or an employer who shares ownership with the institution	Total Graduates Employed in the Field
2016	-	-
2017	-	-

Not applicable. This program does not lead to employment.



GA

Rev. Date: 9/11/2018 Page 3 of 7

License Examination Passage Rates

(includes data for the two calendar years prior to reporting)

Calendar Year	First Available Exam Date 14	No of Graduates in Calendar Year	No. of Graduates Taking Exam ¹³	No. who Passed First Available Exam 16	No. who Failed First Available Exam	Passage Rate ¹⁵
2016	-	-	-	-	-	-
2017	-	-	-	-	-	-

Not applicable. This course does not have any licensure examinations as part of its educational goals.			
Student's Initials	_Date	Initial only after you have had sufficient time to read and understand the information.	

Salary and Wage Information

Calenda Year	ar Graduates Available for Employment ⁷	Graduates Employed in the Field ⁹	Annual Salary Reported by Graduates Employed in the Field ¹¹
2016	-	-	-
2017	-	-	-

Not applicable. This program does not lead to employment.

Student's Initials _	Date	Initial only after you have had sufficient time		
		to read and understand the information.		

If you have any questions about how the data reflected on the above charts was gathered, if you want a list of employment positions determined to be within the field for any specific program for which statistics are reported above, or if you want a list of objective sources of information used to substantiate the salary disclosure reported above, please speak with an Admissions Producer.

^{*}This program is new. Therefore, the number of students who graduate, the number of students who are placed, or the starting salary you can earn after finishing the educational program are unknown at this time. Information regarding general salary and placement statistics may be available from government sources or from the institution, but is not equivalent to actual performance data.

Rev. Date: 9/11/2018 Page 4 of 7

This program began on June 19, 2017. The estimated date of availability for two calendar years of data on this program is December 1, 2019. If you have any questions about how the data reflected on the above charts was gathered, please speak with an Admissions Producer.

This fact sheet is filed with the Bureau for Private Postsecondary Education. Regardless of any information you may have relating to completion rates, placement rates, starting salaries, or license exam passage rates, this fact sheet contains the information as calculated pursuant to state law.

Any questions a student may have regarding this fact sheet that have not been satisfactorily answered by the institution may be directed to the Bureau for Private Postsecondary Education at 2535 Capitol Oaks Drive, Suite 400, Sacramento, CA 95833, www.bppe.ca.gov, tollfree telephone number (888) 370-7589 or by fax (916) 263-1897.

I have read and understand this School Performance Fact Sheet. The School Performance Fact Sheet was reviewed and discussed with a school official prior to signing an enrollment agreement.

Printed Name of Student		
Signature of Student	Date	
Signature and Title of School Official	Date	

Definitions

¹ Number of Students Who Began the Program

The number of students who began a program who were scheduled to complete the program within 100% of the published program length within the reporting calendar year and excludes all students who canceled during the cancellation period

Rev. Date: 9/11/2018

Page 5 of 7

² Students Available for Graduation

The number of students who began the program minus the number of students who have died, been incarcerated, or been called to active military duty

³ Number of On-Time Graduates

The number of students who completed the program within 100% of the published program length within the reporting calendar year

⁴ On-Time Completion Rate

The number of on-time graduates divided by the number of students available for graduation

5 150% Graduates

The number of students who completed the program within 150% of the program length (includes on-time graduates) — not applicable for GA.

⁶ 150% Completion Rate

The number of students who completed the program in the reported calendar year within 150% of the published program length, including on-time graduates, divided by the number of students available for graduation - not applicable for GA.

⁷ Graduates Available for Employment

The number of graduates minus the number of graduates unavailable for employment

8 Graduates Unavailable for Employment

The graduates who, after graduation, die, become incarcerated, are called to active military duty, are international students that leave the United States or do not have a visa allowing employment in the United States, or are continuing their education in an accredited or bureau-approved postsecondary institution

⁹ Graduates Employed in the Field

Graduates who beginning within six months after a student completes the applicable educational program are gainfully employed, whose employment has been reported, and for whom the institution has documented verification of employment. For occupations for which the state requires passing an examination, the six month period begins after the announcement of the examination results for the first examination available after a student completes an applicable educational program

Rev. Date: 9/11/2018 Page 6 of 7

¹⁰ Placement Rate Employed in the Field

Calculated by dividing the number of graduates gainfully employed in the field by the number of graduates available for employment

11 Salary

As reported by the graduate or graduate's employer

¹² No Salary Information Reported

The number of graduates for whom, after making reasonable attempts, the school was not able to obtain salary information

¹³ Number of Graduates Taking Exam

The number of graduates who took the first available exam in the reported calendar year not applicable for GA

¹⁴ First Available Exam Date

The date for the first available exam after a student completed a program - not applicable for GA

¹⁵ Passage Rate

The rate calculated by dividing the number of graduates who passed the exam by the number of graduates who took the reported licensing exam - not applicable for GA

¹⁶ Number Who Passed First Available Exam

The number of graduates who took and passed the first available licensing exam after completing the program - not applicable for GA

Student's Right to Cancel

1. Cancellation occurs when the student provides a written notice of cancellation at the address of attendance stated on the enrollment agreement. This can be done by email or by hand delivery. The written notice of cancellation, if sent by mail, is effective when deposited in the mail properly addressed with proper postage.

Rev. Date: 9/11/2018

Page 7 of 7

- 2. The written notice of cancellation need not take any particular form and, however expressed, it is effective if it shows that the student no longer wishes to be bound by the Enrollment Agreement.
- 3. You have the right to cancel your course of instruction, without any penalty or obligation, through attendance at the first class session (the Course Start Date on p. 1 of Enrollment Agreement) or seven days after enrollment (the execution date of Enrollment Agreement), whichever comes later.
- 4. If the Enrollment Agreement is canceled, the school will refund any money he/she paid, less the registration and course materials received by the student within 30 days after the notice of cancellation is received.

Student's Initials _	Date	Initial only after you have had sufficient time
		to read and understand the information.

Cost of Educational Program

Total Charges for the program for students completing on-time in year of 2017: \$1,250 Total Charges may be higher for students that do not complete on-time.

Student's Initials _	Date	Initial only after you have had sufficient time
		to read and understand the information.

Rev. Date: 9/10/2018

Page 1 of 7

Federal Aid

Students at General Assembly are not eligible for federal student loans. The U.S. Department of Education has determined that this institution does not meet the criteria that would allow its students to participate in federal aid programs.

Student's Initials _	Date	Initial only after you have had sufficient time
_		to read and understand the information.

On-time Completion Rates (Graduation rates)

(includes data for the two calendar years prior to reporting)

Calendar Year	Number of Students Who Began the Program ¹	Students Available for Graduation ²	Number of On-time Graduates ³	On-time Completion Rate ⁴
2016	54	54	18	33%
2017	65	65	42	65%

Job Placement Rates

(includes data for the two calendar years prior to reporting)

Calendar Year	Number of Students Who Began the Program ¹	Number of On-Time Graduates 3	Graduates Available for Employment ⁷	Graduates Employed in the Field ⁹	Placement Rate % Employed in the Field ¹⁰
2016	-	-	-	-	-
2017	-	-	-	-	-

Not applicable. This program does not lead to employment.

If you have any questions about how the data reflected on the above charts was gathered, if you want a list of employment positions determined to be within the field for any specific program for which statistics are reported above, or if you want a list of objective sources of information used to substantiate the salary disclosure reported above, please speak with an Admissions Producer.

GA

Rev. Date: 9/10/2018 Page 2 of 7

Gainful employment categories

(includes data for the two calendar years prior to reporting)

Part Time vs. Full Time Employment

Calendar Year	Graduates Employed in the field 20 to 29 hours per week	Graduates Employed in the field at least 30 hour per week	Total Graduates Employed in the Field
2016	-	-	-
2017	-	-	-

Not applicable. This program does not lead to employment.

Single Position vs. Concurrent Aggregated Positions

Calendar Year	Graduates Employed in field in a single position	Graduates Employed in the field an concurrent aggregated positions	Total Graduates Employed in the Field
2016	-	-	-
2017	-	-	-

Not applicable. This program does not lead to employment.

Self-Employed/Freelance Positions

Calendar Year	Graduates Employed who are self-employed or working freelance	Total Graduates Employed in the Field
2016	-	-
2017	-	-

Not applicable. This program does not lead to employment.

Institutional Employment

Calendar Year System Sy		Total Graduates Employed in the Field
2016	-	-
2017	-	-

Not applicable. This program does not lead to employment.



License Examination Passage Rates

(includes data for the two calendar years prior to reporting)

Calendar Year	First Available Exam Date 14	No of Graduates in Calendar Year	No. of Graduates Taking Exam ¹³	No. who Passed First Available Exam ¹⁶	No. who Failed First Available Exam	Passage Rate ¹⁵
2016	-	-	-	-	-	-
2017	-	-	-	-	-	-

Rev. Date: 9/10/2018

Page 3 of 7

educational goals.

Not applicable. This course does not have any licensure examinations as part of its

Student's Initials _____Date ____ Initial only after you have had sufficient time to read and understand the information.

Salary and Wage Information

Calenda Year	ar Graduates Available for Employment ⁷	Graduates Employed in the Field ⁹	Annual Salary Reported by Graduates Employed in the Field ¹¹
2016	-	-	-
2017	-	-	-

Not applicable. This program does not lead to employment.

Student's Initials	Date	Initial only after you have had sufficient time
		to read and understand the information.

If you have any questions about how the data reflected on the above charts was gathered, if you want a list of employment positions determined to be within the field for any specific program for which statistics are reported above, or if you want a list of objective sources of information used to substantiate the salary disclosure reported above, please speak with an Admissions Producer.

This fact sheet is filed with the Bureau for Private Postsecondary Education. Regardless of any information you may have relating to completion rates, placement rates, starting salaries, or license exam passage rates, this fact sheet contains the information as calculated pursuant to state law.

San Francisco School Performance Fact Sheet (2016-2017)

Rev. Date: 9/10/2018 Page 4 of 7

Any questions a student may have regarding this fact sheet that have not been satisfactorily answered by the institution may be directed to the Bureau for Private Postsecondary Education at 2535 Capitol Oaks Drive, Suite 400, Sacramento, CA 95833, www.bppe.ca.gov, tollfree telephone number (888) 370-7589 or by fax (916) 263-1897.

I have read and understand this School Performance Fact Sheet. The School Performance Fact Sheet was reviewed and discussed with a school official prior to signing an enrollment agreement.

Drinted Name of Children		
Printed Name of Student		
Signature of Student	Date	
Signature and Title of School Official	Date	

Definitions

¹ Number of Students Who Began the Program

The number of students who began a program who were scheduled to complete the program within 100% of the published program length within the reporting calendar year and excludes all students who canceled during the cancellation period

Rev. Date: 9/10/2018

Page 5 of 7

² Students Available for Graduation

The number of students who began the program minus the number of students who have died, been incarcerated, or been called to active military duty

³ Number of On-Time Graduates

The number of students who completed the program within 100% of the published program length within the reporting calendar year

⁴ On-Time Completion Rate

The number of on-time graduates divided by the number of students available for graduation

5 150% Graduates

The number of students who completed the program within 150% of the program length (includes on-time graduates) — not applicable for GA.

⁶ 150% Completion Rate

The number of students who completed the program in the reported calendar year within 150% of the published program length, including on-time graduates, divided by the number of students available for graduation - not applicable for GA.

⁷ Graduates Available for Employment

The number of graduates minus the number of graduates unavailable for employment

8 Graduates Unavailable for Employment

The graduates who, after graduation, die, become incarcerated, are called to active military duty, are international students that leave the United States or do not have a visa allowing employment in the United States, or are continuing their education in an accredited or bureau-approved postsecondary institution

⁹ Graduates Employed in the Field

Graduates who beginning within six months after a student completes the applicable educational program are gainfully employed, whose employment has been reported, and for whom the institution has documented verification of employment. For occupations for which the state requires passing an examination, the six month period begins after the announcement of the examination results for the first examination available after a student completes an applicable educational program

Rev. Date: 9/10/2018 Page 6 of 7

¹⁰ Placement Rate Employed in the Field

Calculated by dividing the number of graduates gainfully employed in the field by the number of graduates available for employment

11 Salary

As reported by the graduate or graduate's employer

¹² No Salary Information Reported

The number of graduates for whom, after making reasonable attempts, the school was not able to obtain salary information

¹³ Number of Graduates Taking Exam

The number of graduates who took the first available exam in the reported calendar year not applicable for GA

¹⁴ First Available Exam Date

The date for the first available exam after a student completed a program - not applicable for GA

¹⁵ Passage Rate

The rate calculated by dividing the number of graduates who passed the exam by the number of graduates who took the reported licensing exam - not applicable for GA

¹⁶ Number Who Passed First Available Exam

The number of graduates who took and passed the first available licensing exam after completing the program - not applicable for GA

Student's Right to Cancel

1. Cancellation occurs when the student provides a written notice of cancellation at the address of attendance stated on the enrollment agreement. This can be done by email or by hand delivery. The written notice of cancellation, if sent by mail, is effective when deposited in the mail properly addressed with proper postage.

Rev. Date: 9/10/2018

Page 7 of 7

- 2. The written notice of cancellation need not take any particular form and, however expressed, it is effective if it shows that the student no longer wishes to be bound by the Enrollment Agreement.
- 3. You have the right to cancel your course of instruction, without any penalty or obligation, through attendance at the first class session (the Course Start Date on p. 1 of Enrollment Agreement) or seven days after enrollment (the execution date of Enrollment Agreement), whichever comes later.
- 4. If the Enrollment Agreement is canceled, the school will refund any money he/she paid, less the registration and course materials received by the student within 30 days after the notice of cancellation is received.

Student's Initials _	Date	Initial only after you have had sufficient time
		to read and understand the information.

Cost of Educational Program

Total Charges for the program for students completing on-time in year of 2017: \$3,950 Total Charges may be higher for students that do not complete on-time.

Student's Initials _	Date	Initial only after you have had sufficient time
		to read and understand the information.

Rev. Date: 9/10/2018

Page 1 of 7

Federal Aid

Students at General Assembly are not eligible for federal student loans. The U.S. Department of Education has determined that this institution does not meet the criteria that would allow its students to participate in federal aid programs.

Student's Initials _	Date	Initial only after you have had sufficient time
_		to read and understand the information.

On-time Completion Rates (Graduation rates)

(includes data for the two calendar years prior to reporting)

Calendar Year	Number of Students Who Began the Program ¹	Students Available for Graduation ²	Number of On-time Graduates ³	On-time Completion Rate ⁴
2016	33	33	26	79%
2017	35	35	28	80%

Job Placement Rates

(includes data for the two calendar years prior to reporting)

Calendar Year	Number of Students Who Began the Program ¹	Number of On-Time Graduates 3	Graduates Available for Employment ⁷	Graduates Employed in the Field ⁹	Placement Rate % Employed in the Field ¹⁰
2016	-	-	-	-	-
2017	-	-	-	-	-

Not applicable. This program does not lead to employment.

If you have any questions about how the data reflected on the above charts was gathered, if you want a list of employment positions determined to be within the field for any specific program for which statistics are reported above, or if you want a list of objective sources of information used to substantiate the salary disclosure reported above, please speak with an Admissions Producer.

GA

Rev. Date: 9/10/2018 Page 2 of 7

Gainful employment categories

(includes data for the two calendar years prior to reporting)

Part Time vs. Full Time Employment

Calendar Year	Graduates Employed in the field 20 to 29 hours per week	Graduates Employed in the field at least 30 hour per week	Total Graduates Employed in the Field
2016	-	-	-
2017	-	-	-

Not applicable. This program does not lead to employment.

Single Position vs. Concurrent Aggregated Positions

Calendar Year	Graduates Employed in field in a single position	Graduates Employed in the field an concurrent aggregated positions	Total Graduates Employed in the Field
2016	-	-	-
2017	-	-	-

Not applicable. This program does not lead to employment.

Self-Employed/Freelance Positions

Calendar Year	Graduates Employed who are self-employed or working freelance	Total Graduates Employed in the Field
2016	-	-
2017	-	-

Not applicable. This program does not lead to employment.

Institutional Employment

Calendar Year	Graduates Employed who are employed by this institution, an employer owned by the institution, or an employer who shares ownership with the institution	Total Graduates Employed in the Field
2016	-	-
2017	-	-

Not applicable. This program does not lead to employment.



CA

Rev. Date: 9/10/2018 Page 3 of 7

License Examination Passage Rates

(includes data for the two calendar years prior to reporting)

Calendar Year	First Available Exam Date 14	No of Graduates in Calendar Year	No. of Graduates Taking Exam ¹³	No. who Passed First Available Exam 16	No. who Failed First Available Exam	Passage Rate ¹⁵
2016	-	-	-	-	-	-
2017	-	-	-	-	-	-

Not applicable. This c educational goals.	ourse does not have a	ny licensure examinations as part of its
Student's Initials	Date	Initial only after you have had sufficient time to read and understand the information.

Salary and Wage Information

Calendar Year	Graduates Available for Employment ⁷	Graduates Employed in the Field ⁹	Annual Salary Reported by Graduates Employed in the Field ¹¹
2016	-	-	-
2017	-	-	-

Not applicable. This program does not lead to employment.

Student's Initials	Date	Initial only after you have had sufficient time		
		to read and understand the information.		

If you have any questions about how the data reflected on the above charts was gathered, if you want a list of employment positions determined to be within the field for any specific program for which statistics are reported above, or if you want a list of objective sources of information used to substantiate the salary disclosure reported above, please speak with an Admissions Producer.

This fact sheet is filed with the Bureau for Private Postsecondary Education. Regardless of any information you may have relating to completion rates, placement rates, starting salaries, or license exam passage rates, this fact sheet contains the information as calculated pursuant to state law.

CA

Rev. Date: 9/10/2018 Page 4 of 7

Any questions a student may have regarding this fact sheet that have not been satisfactorily answered by the institution may be directed to the Bureau for Private Postsecondary Education at 2535 Capitol Oaks Drive, Suite 400, Sacramento, CA 95833, www.bppe.ca.gov, toll-free telephone number (888) 370-7589 or by fax (916) 263-1897.

I have read and understand this School Performance Fact Sheet. The School Performance Fact Sheet was reviewed and discussed with a school official prior to signing an enrollment agreement.

Printed Name of Student		
Signature of Student	Date	
Signature and Title of School Official	Date	

Definitions

¹ Number of Students Who Began the Program

The number of students who began a program who were scheduled to complete the program within 100% of the published program length within the reporting calendar year and excludes all students who canceled during the cancellation period

Rev. Date: 9/10/2018

Page 5 of 7

² Students Available for Graduation

The number of students who began the program minus the number of students who have died, been incarcerated, or been called to active military duty

³ Number of On-Time Graduates

The number of students who completed the program within 100% of the published program length within the reporting calendar year

⁴ On-Time Completion Rate

The number of on-time graduates divided by the number of students available for graduation

5 150% Graduates

The number of students who completed the program within 150% of the program length (includes on-time graduates) — not applicable for GA.

⁶ 150% Completion Rate

The number of students who completed the program in the reported calendar year within 150% of the published program length, including on-time graduates, divided by the number of students available for graduation - not applicable for GA.

⁷ Graduates Available for Employment

The number of graduates minus the number of graduates unavailable for employment

8 Graduates Unavailable for Employment

The graduates who, after graduation, die, become incarcerated, are called to active military duty, are international students that leave the United States or do not have a visa allowing employment in the United States, or are continuing their education in an accredited or bureau-approved postsecondary institution

⁹ Graduates Employed in the Field

Graduates who beginning within six months after a student completes the applicable educational program are gainfully employed, whose employment has been reported, and for whom the institution has documented verification of employment. For occupations for which the state requires passing an examination, the six month period begins after the announcement of the examination results for the first examination available after a student completes an applicable educational program

¹⁰ Placement Rate Employed in the Field

Calculated by dividing the number of graduates gainfully employed in the field by the number of graduates available for employment

Rev. Date: 9/10/2018

Page 6 of 7

11 Salary

As reported by the graduate or graduate's employer

¹² No Salary Information Reported

The number of graduates for whom, after making reasonable attempts, the school was not able to obtain salary information

¹³ Number of Graduates Taking Exam

The number of graduates who took the first available exam in the reported calendar year not applicable for GA

¹⁴ First Available Exam Date

The date for the first available exam after a student completed a program - not applicable for GA

¹⁵ Passage Rate

The rate calculated by dividing the number of graduates who passed the exam by the number of graduates who took the reported licensing exam - not applicable for GA

¹⁶ Number Who Passed First Available Exam

The number of graduates who took and passed the first available licensing exam after completing the program - not applicable for GA

Student's Right to Cancel

1. Cancellation occurs when the student provides a written notice of cancellation at the address of attendance stated on the enrollment agreement. This can be done by email or by hand delivery. The written notice of cancellation, if sent by mail, is effective when deposited in the mail properly addressed with proper postage.

Rev. Date: 9/10/2018

Page 7 of 7

- 2. The written notice of cancellation need not take any particular form and, however expressed, it is effective if it shows that the student no longer wishes to be bound by the Enrollment Agreement.
- 3. You have the right to cancel your course of instruction, without any penalty or obligation, through attendance at the first class session (the Course Start Date on p. 1 of Enrollment Agreement) or seven days after enrollment (the execution date of Enrollment Agreement), whichever comes later.
- 4. If the Enrollment Agreement is canceled, the school will refund any money he/she paid, less the registration and course materials received by the student within 30 days after the notice of cancellation is received.

Student's Initials _	Date	Initial only after you have had sufficient time
		to read and understand the information.

Cost of Educational Program

Total Charges for the program for students completing on-time in year of 2017: \$3,950 Total Charges may be higher for students that do not complete on-time.

Student's Initials	Date	Initial only after you have had sufficient time
		to read and understand the information.

Rev. Date: 9/11/2018

Page 1 of 7

Federal Aid

Students at General Assembly are not eligible for federal student loans. The U.S. Department of Education has determined that this institution does not meet the criteria that would allow its students to participate in federal aid programs.

Student's Initials _	Date	Initial only after you have had sufficient time
		to read and understand the information.

On-time Completion Rates (Graduation rates)

(includes data for the two calendar years prior to reporting)

Calendar Number of Year Students Who Began the Program ¹		Students Available for Graduation ²	Number of On-time Graduates ³	On-time Completion Rate ⁴	
2016	-	-	-	-	
2017	2	2	2	100%	

Job Placement Rates

(includes data for the two calendar years prior to reporting)

Calendar Year	Number of Students Who Began the Program ¹	Number of On-Time Graduates ³	Graduates Available for Employment ⁷	Graduates Employed in the Field ⁹	Placement Rate % Employed in the Field ¹⁰
2016	-	-	-	-	-
2017	-	-	-	-	-

Not applicable. This program does not lead to employment.

If you have any questions about how the data reflected on the above charts was gathered, if you want a list of employment positions determined to be within the field for any specific program for which statistics are reported above, or if you want a list of objective sources of information used to substantiate the salary disclosure reported above, please speak with an Admissions Producer.

GA

Rev. Date: 9/11/2018 Page 2 of 7

Gainful employment categories

(includes data for the two calendar years prior to reporting)

Part Time vs. Full Time Employment

Calendar Year	Graduates Employed in the field 20 to 29 hours per week	Graduates Employed in the field at least 30 hour per week	Total Graduates Employed in the Field	
2016	-	-	-	
2017	-	-	-	

Not applicable. This program does not lead to employment.

Single Position vs. Concurrent Aggregated Positions

Calendar Year	Graduates Employed in field in a single position	Graduates Employed in the field an concurrent aggregated positions	Total Graduates Employed in the Field	
2016	-	-	-	
2017	-	-	-	

Not applicable. This program does not lead to employment.

Self-Employed/Freelance Positions

Calendar Year	Graduates Employed who are self-employed or working freelance	Total Graduates Employed in the Field
2016	-	-
2017	-	-

Not applicable. This program does not lead to employment.

Institutional Employment

Calendar Graduates Employed who are employed Year by this institution, an employer owned by the institution, or an employer who shares ownership with the institution		Total Graduates Employed in the Field
2016	-	-
2017	-	-

Not applicable. This program does not lead to employment.



CA

Rev. Date: 9/11/2018 Page 3 of 7

License Examination Passage Rates

(includes data for the two calendar years prior to reporting)

Calendar Year	First Available Exam Date 14	No of Graduates in Calendar Year	No. of Graduates Taking Exam ¹³	No. who Passed First Available Exam 16	No. who Failed First Available Exam	Passage Rate ¹⁵
2016	-	-	-	-	-	-
2017	-	-	-	-	-	-

Not applicable. This course does not have any licensure examinations as part of its educational goals.				
Student's Initials	_Date	Initial only after you have had sufficient time to read and understand the information.		

Salary and Wage Information

Calenda Year	ar Graduates Available for Employment ⁷	Graduates Employed in the Field ⁹	Annual Salary Reported by Graduates Employed in the Field ¹¹
2016	-	-	-
2017	-	-	-

Not applicable. This program does not lead to employment.

Student's Initials	Date	Initial only after you have had sufficient time
		to read and understand the information.

If you have any questions about how the data reflected on the above charts was gathered, if you want a list of employment positions determined to be within the field for any specific program for which statistics are reported above, or if you want a list of objective sources of information used to substantiate the salary disclosure reported above, please speak with an Admissions Producer.

^{*}This program is new. Therefore, the number of students who graduate, the number of students who are placed, or the starting salary you can earn after finishing the educational program are unknown at this time. Information regarding general salary and placement statistics may be available from government sources or from the institution, but is not equivalent to actual performance data.

San Francisco School Performance Fact Sheet (2016-2017)

This program began on September 11, 2017. The estimated date of availability for two calendar years of data on this program is December 1, 2019. If you have any questions about how the data reflected on the above charts was gathered, please speak with an Admissions Producer.

Rev. Date: 9/11/2018

Page 4 of 7

This fact sheet is filed with the Bureau for Private Postsecondary Education. Regardless of any information you may have relating to completion rates, placement rates, starting salaries, or license exam passage rates, this fact sheet contains the information as calculated pursuant to state law.

Any questions a student may have regarding this fact sheet that have not been satisfactorily answered by the institution may be directed to the Bureau for Private Postsecondary Education at 2535 Capitol Oaks Drive, Suite 400, Sacramento, CA 95833, www.bppe.ca.gov, tollfree telephone number (888) 370-7589 or by fax (916) 263-1897.

I have read and understand this School Performance Fact Sheet. The School Performance Fact Sheet was reviewed and discussed with a school official prior to signing an enrollment agreement.

Printed Name of Student		
Signature of Student	Date	
Signature and Title of School Official	Date	



Definitions

¹ Number of Students Who Began the Program

The number of students who began a program who were scheduled to complete the program within 100% of the published program length within the reporting calendar year and excludes all students who canceled during the cancellation period

Rev. Date: 9/11/2018

Page 5 of 7

² Students Available for Graduation

The number of students who began the program minus the number of students who have died, been incarcerated, or been called to active military duty

³ Number of On-Time Graduates

The number of students who completed the program within 100% of the published program length within the reporting calendar year

⁴ On-Time Completion Rate

The number of on-time graduates divided by the number of students available for graduation

5 150% Graduates

The number of students who completed the program within 150% of the program length (includes on-time graduates) — not applicable for GA.

⁶ 150% Completion Rate

The number of students who completed the program in the reported calendar year within 150% of the published program length, including on-time graduates, divided by the number of students available for graduation - not applicable for GA.

⁷ Graduates Available for Employment

The number of graduates minus the number of graduates unavailable for employment

8 Graduates Unavailable for Employment

The graduates who, after graduation, die, become incarcerated, are called to active military duty, are international students that leave the United States or do not have a visa allowing employment in the United States, or are continuing their education in an accredited or bureau-approved postsecondary institution

⁹ Graduates Employed in the Field

Graduates who beginning within six months after a student completes the applicable educational program are gainfully employed, whose employment has been reported, and for whom the institution has documented verification of employment. For occupations for which the state requires passing an examination, the six month period begins after the announcement of the examination results for the first examination available after a student completes an applicable educational program

¹⁰ Placement Rate Employed in the Field

Calculated by dividing the number of graduates gainfully employed in the field by the number of graduates available for employment

Rev. Date: 9/11/2018

Page 6 of 7

11 Salary

As reported by the graduate or graduate's employer

¹² No Salary Information Reported

The number of graduates for whom, after making reasonable attempts, the school was not able to obtain salary information

¹³ Number of Graduates Taking Exam

The number of graduates who took the first available exam in the reported calendar yearnot applicable for GA

¹⁴ First Available Exam Date

The date for the first available exam after a student completed a program - not applicable for GA

¹⁵ Passage Rate

The rate calculated by dividing the number of graduates who passed the exam by the number of graduates who took the reported licensing exam - not applicable for GA

¹⁶ Number Who Passed First Available Exam

The number of graduates who took and passed the first available licensing exam after completing the program - not applicable for GA

Student's Right to Cancel

1. Cancellation occurs when the student provides a written notice of cancellation at the address of attendance stated on the enrollment agreement. This can be done by email or by hand delivery. The written notice of cancellation, if sent by mail, is effective when deposited in the mail properly addressed with proper postage.

Rev. Date: 9/11/2018

Page 7 of 7

- 2. The written notice of cancellation need not take any particular form and, however expressed, it is effective if it shows that the student no longer wishes to be bound by the Enrollment Agreement.
- 3. You have the right to cancel your course of instruction, without any penalty or obligation, through attendance at the first class session (the Course Start Date on p. 1 of Enrollment Agreement) or seven days after enrollment (the execution date of Enrollment Agreement), whichever comes later.
- 4. If the Enrollment Agreement is canceled, the school will refund any money he/she paid, less the registration and course materials received by the student within 30 days after the notice of cancellation is received.

Student's Initials _	Date	Initial only after you have had sufficient time
		to read and understand the information.

(A)

Cost of Educational Program

Total Charges for the program for students completing on-time in year of 2017: \$1,250 Total Charges may be higher for students that do not complete on-time.

Student's Initials _	Date	Initial only after you have had sufficient time
		to read and understand the information.

Rev. Date: 9/10/2018

Page 1 of 7

Federal Aid

Students at General Assembly are not eligible for federal student loans. The U.S. Department of Education has determined that this institution does not meet the criteria that would allow its students to participate in federal aid programs.

Student's Initials _	Date	Initial only after you have had sufficient time
		to read and understand the information.

On-time Completion Rates (Graduation rates)

(includes data for the two calendar years prior to reporting)

Calendar Year	Number of Students Who Began the Program ¹	Students Available for Graduation ²	Number of On-time Graduates ³	On-time Completion Rate ⁴
2016	12	12	1	8%
2017	37	37	21	57%

Job Placement Rates

(includes data for the two calendar years prior to reporting)

Calendar Year	Number of Students Who Began the Program ¹	Number of On-Time Graduates 3	Graduates Available for Employment ⁷	Graduates Employed in the Field ⁹	Placement Rate % Employed in the Field ¹⁰
2016	-	-	-	-	-
2017	-	-	-	-	-

Not applicable. This program does not lead to employment.

If you have any questions about how the data reflected on the above charts was gathered, if you want a list of employment positions determined to be within the field for any specific program for which statistics are reported above, or if you want a list of objective sources of information used to substantiate the salary disclosure reported above, please speak with an Admissions Producer.

Rev. Date: 9/10/2018 Page 2 of 7

Gainful employment categories

(includes data for the two calendar years prior to reporting)

Part Time vs. Full Time Employment

Calendar Year	Graduates Employed in the field 20 to 29 hours per week	Graduates Employed in the field at least 30 hour per week	Total Graduates Employed in the Field
2016	-	-	-
2017	-	_	-

Not applicable. This program does not lead to employment.

Single Position vs. Concurrent Aggregated Positions

Calendar Year	Graduates Employed in field in a single position	Graduates Employed in the field an concurrent aggregated positions	Total Graduates Employed in the Field
2016	-	-	-
2017	-	-	-

Not applicable. This program does not lead to employment.

Self-Employed/Freelance Positions

Calendar Year	Graduates Employed who are self-employed or working freelance	Total Graduates Employed in the Field	
2016	-	-	
2017	-	-	

Not applicable. This program does not lead to employment.

Institutional Employment

Year Graduates Employed who are employed by this institution, an employer owned by the institution, or an employer who shares ownership with the institution		Total Graduates Employed in the Field
2016	-	-
2017	-	-

Not applicable. This program does not lead to employment.

Student's Initials _____ Date ____ Initial only after you have had sufficient time to read and understand the information.

Rev. Date: 9/10/2018 Page 3 of 7

License Examination Passage Rates

(includes data for the two calendar years prior to reporting)

Calendar Year	First Available Exam Date ¹⁴	No of Graduates in Calendar Year	No. of Graduates Taking Exam ¹³	No. who Passed First Available Exam ¹⁶	No. who Failed First Available Exam	Passage Rate ¹⁵
2016	-	-	-	-	-	-
2017	-	-	-	-	-	-

Not applicable. This course does not have any licensure examinations as part of its educational goals.

Student's Initials _	Date	Initial only after you have had sufficient time
		to read and understand the information.

Salary and Wage Information

Calendar Year	Graduates Available for Employment ⁷	Graduates Employed in the Field ⁹	Annual Salary Reported by Graduates Employed in the Field ¹¹
2016	-	-	-
2017	_	_	_

Not applicable. This program does not lead to employment.

Student's Initials	Date	Initial only after you have had sufficient time
		to read and understand the information.

If you have any questions about how the data reflected on the above charts was gathered, if you want a list of employment positions determined to be within the field for any specific program for which statistics are reported above, or if you want a list of objective sources of information used to substantiate the salary disclosure reported above, please speak with an Admissions Producer.

This fact sheet is filed with the Bureau for Private Postsecondary Education. Regardless of any information you may have relating to completion rates, placement rates, starting salaries, or license exam passage rates, this fact sheet contains the information as calculated pursuant to state law.

Rev. Date: 9/10/2018 Page 4 of 7

Any questions a student may have regarding this fact sheet that have not been satisfactorily answered by the institution may be directed to the Bureau for Private Postsecondary Education at 2535 Capitol Oaks Drive, Suite 400, Sacramento, CA 95833, www.bppe.ca.gov, toll-free telephone number (888) 370-7589 or by fax (916) 263-1897.

I have read and understand this School Performance Fact Sheet. The School Performance Fact Sheet was reviewed and discussed with a school official prior to signing an enrollment agreement.

Printed Name of Student		
Signature of Student	Date	
Signature and Title of School Official	Date	

Definitions

¹ Number of Students Who Began the Program

The number of students who began a program who were scheduled to complete the program within 100% of the published program length within the reporting calendar year and excludes all students who canceled during the cancellation period

Rev. Date: 9/10/2018

Page 5 of 7

² Students Available for Graduation

The number of students who began the program minus the number of students who have died, been incarcerated, or been called to active military duty

³ Number of On-Time Graduates

The number of students who completed the program within 100% of the published program length within the reporting calendar year

⁴ On-Time Completion Rate

The number of on-time graduates divided by the number of students available for graduation

5 150% Graduates

The number of students who completed the program within 150% of the program length (includes on-time graduates) — not applicable for GA.

⁶ 150% Completion Rate

The number of students who completed the program in the reported calendar year within 150% of the published program length, including on-time graduates, divided by the number of students available for graduation - not applicable for GA.

⁷ Graduates Available for Employment

The number of graduates minus the number of graduates unavailable for employment

8 Graduates Unavailable for Employment

The graduates who, after graduation, die, become incarcerated, are called to active military duty, are international students that leave the United States or do not have a visa allowing employment in the United States, or are continuing their education in an accredited or bureau-approved postsecondary institution

⁹ Graduates Employed in the Field

Graduates who beginning within six months after a student completes the applicable educational program are gainfully employed, whose employment has been reported, and for whom the institution has documented verification of employment. For occupations for which the state requires passing an examination, the six month period begins after the announcement of the examination results for the first examination available after a student completes an applicable educational program

¹⁰ Placement Rate Employed in the Field

Calculated by dividing the number of graduates gainfully employed in the field by the number of graduates available for employment

Rev. Date: 9/10/2018

Page 6 of 7

11 Salary

As reported by the graduate or graduate's employer

¹² No Salary Information Reported

The number of graduates for whom, after making reasonable attempts, the school was not able to obtain salary information

¹³ Number of Graduates Taking Exam

The number of graduates who took the first available exam in the reported calendar year not applicable for GA

¹⁴ First Available Exam Date

The date for the first available exam after a student completed a program - not applicable for GA

¹⁵ Passage Rate

The rate calculated by dividing the number of graduates who passed the exam by the number of graduates who took the reported licensing exam - not applicable for GA

¹⁶ Number Who Passed First Available Exam

The number of graduates who took and passed the first available licensing exam after completing the program - not applicable for GA

Student's Right to Cancel

1. Cancellation occurs when the student provides a written notice of cancellation at the address of attendance stated on the enrollment agreement. This can be done by email or by hand delivery. The written notice of cancellation, if sent by mail, is effective when deposited in the mail properly addressed with proper postage.

Rev. Date: 9/10/2018

Page 7 of 7

- 2. The written notice of cancellation need not take any particular form and, however expressed, it is effective if it shows that the student no longer wishes to be bound by the Enrollment Agreement.
- 3. You have the right to cancel your course of instruction, without any penalty or obligation, through attendance at the first class session (the Course Start Date on p. 1 of Enrollment Agreement) or seven days after enrollment (the execution date of Enrollment Agreement), whichever comes later.
- 4. If the Enrollment Agreement is canceled, the school will refund any money he/she paid, less the registration and course materials received by the student within 30 days after the notice of cancellation is received.

Student's Initials _	Date	Initial only after you have had sufficient time
		to read and understand the information.

Cost of Educational Program

Total Charges for the program for students completing on-time in year of 2017: \$3,950 Total Charges may be higher for students that do not complete on-time.

Student's Initials _	Date	Initial only after you have had sufficient time
		to read and understand the information.

Rev. Date: 9/10/2018

Page 1 of 7

Federal Aid

Students at General Assembly are not eligible for federal student loans. The U.S. Department of Education has determined that this institution does not meet the criteria that would allow its students to participate in federal aid programs.

Student's Initials _	Date	Initial only after you have had sufficient time
_		to read and understand the information.

On-time Completion Rates (Graduation rates)

(includes data for the two calendar years prior to reporting)

Calendar Year	Number of Students Who Began the Program ¹	Students Available for Graduation ²	Number of On-time Graduates ³	On-time Completion Rate ⁴
2016	104	104	86	83%
2017	60	60	58	97%

Job Placement Rates

(includes data for the two calendar years prior to reporting)

Calendar Year	Number of Students Who Began the Program ¹	Number of On-Time Graduates ³	Graduates Available for Employment ⁷	Graduates Employed in the Field ⁹	Placement Rate % Employed in the Field ¹⁰
2016	-	-	-	-	-
2017	-	-	-	-	-

Not applicable. This program does not lead to employment.

If you have any questions about how the data reflected on the above charts was gathered, if you want a list of employment positions determined to be within the field for any specific program for which statistics are reported above, or if you want a list of objective sources of information used to substantiate the salary disclosure reported above, please speak with an Admissions Producer.

GA

Rev. Date: 9/10/2018 Page 2 of 7

Gainful employment categories

(includes data for the two calendar years prior to reporting)

Part Time vs. Full Time Employment

Calendar Year	Graduates Employed in the field 20 to 29 hours per week	Graduates Employed in the field at least 30 hour per week	Total Graduates Employed in the Field
2016	-	-	-
2017	-	-	-

Not applicable. This program does not lead to employment.

Single Position vs. Concurrent Aggregated Positions

Calendar Year	Graduates Employed in field in a single position	Graduates Employed in the field an concurrent aggregated positions	Total Graduates Employed in the Field
2016	-	-	-
2017	-	-	-

Not applicable. This program does not lead to employment.

Self-Employed/Freelance Positions

Calendar Year	Graduates Employed who are self-employed or working freelance	Total Graduates Employed in the Field
2016	-	-
2017	-	-

Not applicable. This program does not lead to employment.

Institutional Employment

Calendar Year	Graduates Employed who are employed by this institution, an employer owned by the institution, or an employer who shares ownership with the institution	Total Graduates Employed in the Field
2016	-	-
2017	-	-

Not applicable. This program does not lead to employment.



CA

Rev. Date: 9/10/2018 Page 3 of 7

License Examination Passage Rates

(includes data for the two calendar years prior to reporting)

Calendar Year	First Available Exam Date 14	No of Graduates in Calendar Year	No. of Graduates Taking Exam ¹³	No. who Passed First Available Exam 16	No. who Failed First Available Exam	Passage Rate ¹⁵
2016	-	-	-	-	-	-
2017	-	-	-	-	-	-

Not applicable. This course does not have any licensure examinations as part of its educational goals.

Student's Initials _____ Date _____ Initial only after you have had sufficient time

to read and understand the information.

Salary and Wage Information

Calendar Year	Graduates Available for Employment ⁷	Graduates Employed in the Field ⁹	Annual Salary Reported by Graduates Employed in the Field ¹¹
2016	-	-	-
2017	-	-	-

Not applicable. This program does not lead to employment.

Student's Initials	Date	Initial only after you have had sufficient time
		to read and understand the information.

If you have any questions about how the data reflected on the above charts was gathered, if you want a list of employment positions determined to be within the field for any specific program for which statistics are reported above, or if you want a list of objective sources of information used to substantiate the salary disclosure reported above, please speak with an Admissions Producer.

This fact sheet is filed with the Bureau for Private Postsecondary Education. Regardless of any information you may have relating to completion rates, placement rates, starting salaries, or license exam passage rates, this fact sheet contains the information as calculated pursuant to state law.

Rev. Date: 9/10/2018 Page 4 of 7

Any questions a student may have regarding this fact sheet that have not been satisfactorily answered by the institution may be directed to the Bureau for Private Postsecondary Education at 2535 Capitol Oaks Drive, Suite 400, Sacramento, CA 95833, www.bppe.ca.gov, toll-free telephone number (888) 370-7589 or by fax (916) 263-1897.

I have read and understand this School Performance Fact Sheet. The School Performance Fact Sheet was reviewed and discussed with a school official prior to signing an enrollment agreement.

Printed Name of Student		
Signature of Student	Date	
Signature of Student	Date	
Signature and Title of School Official	Date	

Definitions

¹ Number of Students Who Began the Program

The number of students who began a program who were scheduled to complete the program within 100% of the published program length within the reporting calendar year and excludes all students who canceled during the cancellation period

Rev. Date: 9/10/2018

Page 5 of 7

² Students Available for Graduation

The number of students who began the program minus the number of students who have died, been incarcerated, or been called to active military duty

³ Number of On-Time Graduates

The number of students who completed the program within 100% of the published program length within the reporting calendar year

⁴ On-Time Completion Rate

The number of on-time graduates divided by the number of students available for graduation

5 150% Graduates

The number of students who completed the program within 150% of the program length (includes on-time graduates) — not applicable for GA.

⁶ 150% Completion Rate

The number of students who completed the program in the reported calendar year within 150% of the published program length, including on-time graduates, divided by the number of students available for graduation - not applicable for GA.

⁷ Graduates Available for Employment

The number of graduates minus the number of graduates unavailable for employment

8 Graduates Unavailable for Employment

The graduates who, after graduation, die, become incarcerated, are called to active military duty, are international students that leave the United States or do not have a visa allowing employment in the United States, or are continuing their education in an accredited or bureau-approved postsecondary institution

⁹ Graduates Employed in the Field

Graduates who beginning within six months after a student completes the applicable educational program are gainfully employed, whose employment has been reported, and for whom the institution has documented verification of employment. For occupations for which the state requires passing an examination, the six month period begins after the announcement of the examination results for the first examination available after a student completes an applicable educational program

¹⁰ Placement Rate Employed in the Field

Calculated by dividing the number of graduates gainfully employed in the field by the number of graduates available for employment

Rev. Date: 9/10/2018

Page 6 of 7

11 Salary

As reported by the graduate or graduate's employer

¹² No Salary Information Reported

The number of graduates for whom, after making reasonable attempts, the school was not able to obtain salary information

¹³ Number of Graduates Taking Exam

The number of graduates who took the first available exam in the reported calendar year not applicable for GA

¹⁴ First Available Exam Date

The date for the first available exam after a student completed a program - not applicable for GA

¹⁵ Passage Rate

The rate calculated by dividing the number of graduates who passed the exam by the number of graduates who took the reported licensing exam - not applicable for GA

¹⁶ Number Who Passed First Available Exam

The number of graduates who took and passed the first available licensing exam after completing the program - not applicable for GA

Student's Right to Cancel

1. Cancellation occurs when the student provides a written notice of cancellation at the address of attendance stated on the enrollment agreement. This can be done by email or by hand delivery. The written notice of cancellation, if sent by mail, is effective when deposited in the mail properly addressed with proper postage.

Rev. Date: 9/10/2018

Page 7 of 7

- 2. The written notice of cancellation need not take any particular form and, however expressed, it is effective if it shows that the student no longer wishes to be bound by the Enrollment Agreement.
- 3. You have the right to cancel your course of instruction, without any penalty or obligation, through attendance at the first class session (the Course Start Date on p. 1 of Enrollment Agreement) or seven days after enrollment (the execution date of Enrollment Agreement), whichever comes later.
- 4. If the Enrollment Agreement is canceled, the school will refund any money he/she paid, less the registration and course materials received by the student within 30 days after the notice of cancellation is received.

Student's Initials _	Date	Initial only after you have had sufficient time
		to read and understand the information.

Cost of Educational Program

Total Charges for the program for students completing on-time in year of 2017: \$3,950 Total Charges may be higher for students that do not complete on-time.

Student's Initials _	Date	Initial only after you have had sufficient time
		to read and understand the information.

Rev. Date: 9/11/2018

Page 1 of 7

Federal Aid

Students at General Assembly are not eligible for federal student loans. The U.S. Department of Education has determined that this institution does not meet the criteria that would allow its students to participate in federal aid programs.

Student's Initials _	Date	Initial only after you have had sufficient time
_		to read and understand the information.

On-time Completion Rates (Graduation rates)

(includes data for the two calendar years prior to reporting)

Calendar Year	Number of Students Who Began the Program ¹	Students Available for Graduation ²	Number of On-time Graduates ³	On-time Completion Rate ⁴
2016	-	-	-	-
2017	25	25	23	92%

Job Placement Rates

(includes data for the two calendar years prior to reporting)

Calendar Year	Number of Students Who Began the Program ¹	Number of On-Time Graduates ³	Graduates Available for Employment ⁷	Graduates Employed in the Field ⁹	Placement Rate % Employed in the Field ¹⁰
2016	-	-	-	-	-
2017	-	-	-	-	-

Not applicable. This program does not lead to employment.

If you have any questions about how the data reflected on the above charts was gathered, if you want a list of employment positions determined to be within the field for any specific program for which statistics are reported above, or if you want a list of objective sources of information used to substantiate the salary disclosure reported above, please speak with an Admissions Producer.

GA

Rev. Date: 9/11/2018 Page 2 of 7

Gainful employment categories

(includes data for the two calendar years prior to reporting)

Part Time vs. Full Time Employment

Calendar Year	Graduates Employed in the field 20 to 29 hours per week	Graduates Employed in the field at least 30 hour per week	Total Graduates Employed in the Field
2016	-	-	-
2017	-	-	-

Not applicable. This program does not lead to employment.

Single Position vs. Concurrent Aggregated Positions

Calendar Year	Graduates Employed in field in a single position	Graduates Employed in the field an concurrent aggregated positions	Total Graduates Employed in the Field
2016	-	-	-
2017	-	-	-

Not applicable. This program does not lead to employment.

Self-Employed/Freelance Positions

Calendar Year	Graduates Employed who are self-employed or working freelance	Total Graduates Employed in the Field
2016	-	-
2017	-	-

Not applicable. This program does not lead to employment.

Institutional Employment

Calendar Year	Graduates Employed who are employed by this institution, an employer owned by the institution, or an employer who shares ownership with the institution	Total Graduates Employed in the Field
2016	-	-
2017	-	-

Not applicable. This program does not lead to employment.



CA

Rev. Date: 9/11/2018 Page 3 of 7

License Examination Passage Rates

(includes data for the two calendar years prior to reporting)

Calendar Year	First Available Exam Date 14	No of Graduates in Calendar Year	No. of Graduates Taking Exam ¹³	No. who Passed First Available Exam 16	No. who Failed First Available Exam	Passage Rate ¹⁵
2016	-	-	-	-	-	-
2017	-	-	-	-	-	-

Not applicable. This cou educational goals.	ırse does not have an	y licensure examinations as part of its
Student's Initials	_Date	Initial only after you have had sufficient time to read and understand the information.

Salary and Wage Information

Calendar Year	Graduates Available for Employment ⁷	Graduates Employed in the Field ⁹	Annual Salary Reported by Graduates Employed in the Field ¹¹
2016	-	-	-
2017	-	-	-

Not applicable. This program does not lead to employment.

Student's Initials	Date	Initial only after you have had sufficient time
		to read and understand the information.

If you have any questions about how the data reflected on the above charts was gathered, if you want a list of employment positions determined to be within the field for any specific program for which statistics are reported above, or if you want a list of objective sources of information used to substantiate the salary disclosure reported above, please speak with an Admissions Producer.

^{*}This program is new. Therefore, the number of students who graduate, the number of students who are placed, or the starting salary you can earn after finishing the educational program are unknown at this time. Information regarding general salary and placement statistics may be available from government sources or from the institution, but is not equivalent to actual performance data.

Rev. Date: 9/11/2018 Page 4 of 7

This program began on June 19, 2017. The estimated date of availability for two calendar years of data on this program is December 1, 2019. If you have any questions about how the data reflected on the above charts was gathered, please speak with an Admissions Producer.

This fact sheet is filed with the Bureau for Private Postsecondary Education. Regardless of any information you may have relating to completion rates, placement rates, starting salaries, or license exam passage rates, this fact sheet contains the information as calculated pursuant to state law.

Any questions a student may have regarding this fact sheet that have not been satisfactorily answered by the institution may be directed to the Bureau for Private Postsecondary Education at 2535 Capitol Oaks Drive, Suite 400, Sacramento, CA 95833, www.bppe.ca.gov, tollfree telephone number (888) 370-7589 or by fax (916) 263-1897.

I have read and understand this School Performance Fact Sheet. The School Performance Fact Sheet was reviewed and discussed with a school official prior to signing an enrollment agreement.

Printed Name of Student		
Signature of Student	Date	
Signature and Title of School Official	Date	

Rev. Date: 9/11/2018 Page 5 of 7

Definitions

¹ Number of Students Who Began the Program

The number of students who began a program who were scheduled to complete the program within 100% of the published program length within the reporting calendar year and excludes all students who canceled during the cancellation period

² Students Available for Graduation

The number of students who began the program minus the number of students who have died, been incarcerated, or been called to active military duty

³ Number of On-Time Graduates

The number of students who completed the program within 100% of the published program length within the reporting calendar year

⁴ On-Time Completion Rate

The number of on-time graduates divided by the number of students available for graduation

5 150% Graduates

The number of students who completed the program within 150% of the program length (includes on-time graduates) — not applicable for GA.

⁶ 150% Completion Rate

The number of students who completed the program in the reported calendar year within 150% of the published program length, including on-time graduates, divided by the number of students available for graduation - not applicable for GA.

⁷ Graduates Available for Employment

The number of graduates minus the number of graduates unavailable for employment

8 Graduates Unavailable for Employment

The graduates who, after graduation, die, become incarcerated, are called to active military duty, are international students that leave the United States or do not have a visa allowing employment in the United States, or are continuing their education in an accredited or bureau-approved postsecondary institution

⁹ Graduates Employed in the Field

Graduates who beginning within six months after a student completes the applicable educational program are gainfully employed, whose employment has been reported, and for whom the institution has documented verification of employment. For occupations for which the state requires passing an examination, the six month period begins after the announcement of the examination results for the first examination available after a student completes an applicable educational program

¹⁰ Placement Rate Employed in the Field

Calculated by dividing the number of graduates gainfully employed in the field by the number of graduates available for employment

Rev. Date: 9/11/2018

Page 6 of 7

11 Salary

As reported by the graduate or graduate's employer

¹² No Salary Information Reported

The number of graduates for whom, after making reasonable attempts, the school was not able to obtain salary information

¹³ Number of Graduates Taking Exam

The number of graduates who took the first available exam in the reported calendar year not applicable for GA

¹⁴ First Available Exam Date

The date for the first available exam after a student completed a program - not applicable for GA

¹⁵ Passage Rate

The rate calculated by dividing the number of graduates who passed the exam by the number of graduates who took the reported licensing exam - not applicable for GA

¹⁶ Number Who Passed First Available Exam

The number of graduates who took and passed the first available licensing exam after completing the program - not applicable for GA

Rev. Date: 9/11/2018 Page 7 of 7

Student's Right to Cancel

- 1. Cancellation occurs when the student provides a written notice of cancellation at the address of attendance stated on the enrollment agreement. This can be done by email or by hand delivery. The written notice of cancellation, if sent by mail, is effective when deposited in the mail properly addressed with proper postage.
- 2. The written notice of cancellation need not take any particular form and, however expressed, it is effective if it shows that the student no longer wishes to be bound by the Enrollment Agreement.
- 3. You have the right to cancel your course of instruction, without any penalty or obligation, through attendance at the first class session (the Course Start Date on p. 1 of Enrollment Agreement) or seven days after enrollment (the execution date of Enrollment Agreement), whichever comes later.
- 4. If the Enrollment Agreement is canceled, the school will refund any money he/she paid, less the registration and course materials received by the student within 30 days after the notice of cancellation is received.

Student's Initials _	Date	Initial only after you have had sufficient time
		to read and understand the information.

Cost of Educational Program

Total Charges for the program for students completing on-time in year of 2017: \$3,950 Total Charges may be higher for students that do not complete on-time.

Student's Initials _	Date	Initial only after you have had sufficient time
		to read and understand the information.

Rev. Date: 9/10/2018

Page 1 of 7

Federal Aid

Students at General Assembly are not eligible for federal student loans. The U.S. Department of Education has determined that this institution does not meet the criteria that would allow its students to participate in federal aid programs.

Student's Initials _	Date	Initial only after you have had sufficient time
_		to read and understand the information.

On-time Completion Rates (Graduation rates)

(includes data for the two calendar years prior to reporting)

Calendar Year	Number of Students Who Began the Program ¹	Students Available for Graduation ²	Number of On-time Graduates ³	On-time Completion Rate ⁴
2016	92	92	80	87%

Job Placement Rates

(includes data for the two calendar years prior to reporting)

Calendar Year	Number of Students Who Began the Program ¹	Number of On-Time Graduates ³	Graduates Available for Employment ⁷	Graduates Employed in the Field ⁹	Placement Rate % Employed in the Field ¹⁰
2016	-	-	-	-	-
2017	-	-	-	-	-

Not applicable. This program does not lead to employment.

If you have any questions about how the data reflected on the above charts was gathered, if you want a list of employment positions determined to be within the field for any specific program for which statistics are reported above, or if you want a list of objective sources of information used to substantiate the salary disclosure reported above, please speak with an Admissions Producer.

CA

Rev. Date: 9/10/2018 Page 2 of 7

Gainful employment categories

(includes data for the two calendar years prior to reporting)

Part Time vs. Full Time Employment

Calendar Year	Graduates Employed in the field 20 to 29 hours per week	Graduates Employed in the field at least 30 hour per week	Total Graduates Employed in the Field
2016	-	-	-
2017	-	-	-

Not applicable. This program does not lead to employment.

Single Position vs. Concurrent Aggregated Positions

Calendar Year	Graduates Employed in field in a single position	Graduates Employed in the field an concurrent aggregated positions	Total Graduates Employed in the Field
2016	-	-	-
2017	-	-	-

Not applicable. This program does not lead to employment.

Self-Employed/Freelance Positions

Calendar Year	Graduates Employed who are self-employed or working freelance	Total Graduates Employed in the Field
2016	-	-
2017	-	-

Not applicable. This program does not lead to employment.

Institutional Employment

Year Graduates Employed who are employed by this institution, an employer owned by the institution, or an employer who shares ownership with the institution		Total Graduates Employed in the Field
2016	-	-
2017	-	-

Not applicable. This program does not lead to employment.



User Exp

License Examination Passage Rates

(includes data for the two calendar years prior to reporting)

Calendar Year	First Available Exam Date 14	No of Graduates in Calendar Year	No. of Graduates Taking Exam ¹³	No. who Passed First Available Exam 16	No. who Failed First Available Exam	Passage Rate ¹⁵
2016	-	-	-	-	-	-
2017	-	-	-	-	-	-

Rev. Date: 9/10/2018

Page 3 of 7

educational goals.

Student's Initials

Date

Initial only after you have had sufficient time

Not applicable. This course does not have any licensure examinations as part of its

Salary and Wage Information

Calendar Year	Graduates Available for Employment ⁷	Graduates Employed in the Field ⁹	Annual Salary Reported by Graduates Employed in the Field ¹¹
2016	-	-	-
2017	-	-	-

to read and understand the information.

Not applicable. This program does not lead to employment.

Student's Initials	Date	Initial only after you have had sufficient time
		to read and understand the information.

If you have any questions about how the data reflected on the above charts was gathered, if you want a list of employment positions determined to be within the field for any specific program for which statistics are reported above, or if you want a list of objective sources of information used to substantiate the salary disclosure reported above, please speak with an Admissions Producer.

This fact sheet is filed with the Bureau for Private Postsecondary Education. Regardless of any information you may have relating to completion rates, placement rates, starting salaries, or license exam passage rates, this fact sheet contains the information as calculated pursuant to state law.

Rev. Date: 9/10/2018 Page 4 of 7

Any questions a student may have regarding this fact sheet that have not been satisfactorily answered by the institution may be directed to the Bureau for Private Postsecondary Education at 2535 Capitol Oaks Drive, Suite 400, Sacramento, CA 95833, www.bppe.ca.gov, toll-free telephone number (888) 370-7589 or by fax (916) 263-1897.

I have read and understand this School Performance Fact Sheet. The School Performance Fact Sheet was reviewed and discussed with a school official prior to signing an enrollment agreement.

Printed Name of Student		
Signature of Student	Date	
Signature and Title of School Official	Date	

Definitions

¹ Number of Students Who Began the Program

The number of students who began a program who were scheduled to complete the program within 100% of the published program length within the reporting calendar year and excludes all students who canceled during the cancellation period

Rev. Date: 9/10/2018

Page 5 of 7

² Students Available for Graduation

The number of students who began the program minus the number of students who have died, been incarcerated, or been called to active military duty

³ Number of On-Time Graduates

The number of students who completed the program within 100% of the published program length within the reporting calendar year

⁴ On-Time Completion Rate

The number of on-time graduates divided by the number of students available for graduation

5 150% Graduates

The number of students who completed the program within 150% of the program length (includes on-time graduates) — not applicable for GA.

⁶ 150% Completion Rate

The number of students who completed the program in the reported calendar year within 150% of the published program length, including on-time graduates, divided by the number of students available for graduation - not applicable for GA.

⁷ Graduates Available for Employment

The number of graduates minus the number of graduates unavailable for employment

8 Graduates Unavailable for Employment

The graduates who, after graduation, die, become incarcerated, are called to active military duty, are international students that leave the United States or do not have a visa allowing employment in the United States, or are continuing their education in an accredited or bureau-approved postsecondary institution

⁹ Graduates Employed in the Field

Graduates who beginning within six months after a student completes the applicable educational program are gainfully employed, whose employment has been reported, and for whom the institution has documented verification of employment. For occupations for which the state requires passing an examination, the six month period begins after the announcement of the examination results for the first examination available after a student completes an applicable educational program

¹⁰ Placement Rate Employed in the Field

Calculated by dividing the number of graduates gainfully employed in the field by the number of graduates available for employment

Rev. Date: 9/10/2018

Page 6 of 7

11 Salary

As reported by the graduate or graduate's employer

¹² No Salary Information Reported

The number of graduates for whom, after making reasonable attempts, the school was not able to obtain salary information

¹³ Number of Graduates Taking Exam

The number of graduates who took the first available exam in the reported calendar year not applicable for GA

¹⁴ First Available Exam Date

The date for the first available exam after a student completed a program - not applicable for GA

¹⁵ Passage Rate

The rate calculated by dividing the number of graduates who passed the exam by the number of graduates who took the reported licensing exam - not applicable for GA

¹⁶ Number Who Passed First Available Exam

The number of graduates who took and passed the first available licensing exam after completing the program - not applicable for GA

Student's Right to Cancel

1. Cancellation occurs when the student provides a written notice of cancellation at the address of attendance stated on the enrollment agreement. This can be done by email or by hand delivery. The written notice of cancellation, if sent by mail, is effective when deposited in the mail properly addressed with proper postage.

Rev. Date: 9/10/2018

Page 7 of 7

- 2. The written notice of cancellation need not take any particular form and, however expressed, it is effective if it shows that the student no longer wishes to be bound by the Enrollment Agreement.
- 3. You have the right to cancel your course of instruction, without any penalty or obligation, through attendance at the first class session (the Course Start Date on p. 1 of Enrollment Agreement) or seven days after enrollment (the execution date of Enrollment Agreement), whichever comes later.
- 4. If the Enrollment Agreement is canceled, the school will refund any money he/she paid, less the registration and course materials received by the student within 30 days after the notice of cancellation is received.

Student's Initials _	Date	Initial only after you have had sufficient time
		to read and understand the information.

Cost of Educational Program

Total Charges for the program for students completing on-time in year of 2017: \$3,950 Total Charges may be higher for students that do not complete on-time.

Student's Initials _	Date	Initial only after you have had sufficient time
		to read and understand the information.

Rev. Date: 9/11/2018

Page 1 of 7

Federal Aid

Students at General Assembly are not eligible for federal student loans. The U.S. Department of Education has determined that this institution does not meet the criteria that would allow its students to participate in federal aid programs.

Student's Initials _	Date	Initial only after you have had sufficient time
		to read and understand the information.

On-time Completion Rates (Graduation rates)

(includes data for the two calendar years prior to reporting)

Calenda Year	r Number of Students Who Began the Program ¹	Students Available for Graduation ²	Number of On-time Graduates ³	On-time Completion Rate ⁴
2016	-	-	-	-
2017	5	5	5	100%

Job Placement Rates

(includes data for the two calendar years prior to reporting)

Calendar Year	Number of Students Who Began the Program ¹	Number of On-Time Graduates ³	Graduates Available for Employment ⁷	Graduates Employed in the Field ⁹	Placement Rate % Employed in the Field ¹⁰
2016	-	-	-	-	-
2017	-	-	-	-	-

Not applicable. This program does not lead to employment.

If you have any questions about how the data reflected on the above charts was gathered, if you want a list of employment positions determined to be within the field for any specific program for which statistics are reported above, or if you want a list of objective sources of information used to substantiate the salary disclosure reported above, please speak with an Admissions Producer.

CA

Rev. Date: 9/11/2018 Page 2 of 7

Gainful employment categories

(includes data for the two calendar years prior to reporting)

Part Time vs. Full Time Employment

Calendar Year	Graduates Employed in the field 20 to 29 hours per week	Graduates Employed in the field at least 30 hour per week	Total Graduates Employed in the Field
2016	-	-	-
2017	-	-	-

Not applicable. This program does not lead to employment.

Single Position vs. Concurrent Aggregated Positions

Calendar Year	Graduates Employed in field in a single position	Graduates Employed in the field an concurrent aggregated positions	Total Graduates Employed in the Field
2016	-	-	-
2017	-	-	-

Not applicable. This program does not lead to employment.

Self-Employed/Freelance Positions

Calendar Year	Graduates Employed who are self-employed or working freelance	Total Graduates Employed in the Field
2016	-	-
2017	-	-

Not applicable. This program does not lead to employment.

Institutional Employment

Calendar Year System Sy		Total Graduates Employed in the Field
2016	-	-
2017	-	-

Not applicable. This program does not lead to employment.



Rev. Date: 9/11/2018 Page 3 of 7

License Examination Passage Rates

(includes data for the two calendar years prior to reporting)

Calendar Year	First Available Exam Date 14	No of Graduates in Calendar Year	No. of Graduates Taking Exam ¹³	No. who Passed First Available Exam 16	No. who Failed First Available Exam	Passage Rate ¹⁵
2016	-	-	-	-	-	-
2017	-	-	-	-	-	-

Not applicable. This course does not have any licensure examinations as part of its educational goals.						
Student's Initials	_Date	Initial only after you have had sufficient time to read and understand the information.				

Salary and Wage Information

Calenda Year	ar Graduates Available for Employment ⁷	Graduates Employed in the Field ⁹	Annual Salary Reported by Graduates Employed in the Field ¹¹
2016	-	-	-
2017	-	-	-

Not applicable. This program does not lead to employment.

Student's Initials	Date	Initial only after you have had sufficient time
		to read and understand the information.

If you have any questions about how the data reflected on the above charts was gathered, if you want a list of employment positions determined to be within the field for any specific program for which statistics are reported above, or if you want a list of objective sources of information used to substantiate the salary disclosure reported above, please speak with an Admissions Producer.

^{*}This program is new. Therefore, the number of students who graduate, the number of students who are placed, or the starting salary you can earn after finishing the educational program are unknown at this time. Information regarding general salary and placement statistics may be available from government sources or from the institution, but is not equivalent to actual performance data.

San Francisco School Performance Fact Sheet (2016-2017)
User Experience Design Remote (40 hours)

This program began on June 19, 2017. The estimated date of availability for two calendar years of data on this program is December 1, 2019. If you have any questions about how the data reflected on the above charts was gathered, please speak with an Admissions Producer.

Rev. Date: 9/11/2018

Page 4 of 7

This fact sheet is filed with the Bureau for Private Postsecondary Education. Regardless of any information you may have relating to completion rates, placement rates, starting salaries, or license exam passage rates, this fact sheet contains the information as calculated pursuant to state law.

Any questions a student may have regarding this fact sheet that have not been satisfactorily answered by the institution may be directed to the Bureau for Private Postsecondary Education at 2535 Capitol Oaks Drive, Suite 400, Sacramento, CA 95833, www.bppe.ca.gov, toll-free telephone number (888) 370-7589 or by fax (916) 263-1897.

I have read and understand this School Performance Fact Sheet. The School Performance Fact Sheet was reviewed and discussed with a school official prior to signing an enrollment agreement.

Printed Name of Student		
Signature of Student	Date	
Signature and Title of School Official	Date	

Definitions

¹ Number of Students Who Began the Program

The number of students who began a program who were scheduled to complete the program within 100% of the published program length within the reporting calendar year and excludes all students who canceled during the cancellation period

Rev. Date: 9/11/2018

Page 5 of 7

² Students Available for Graduation

The number of students who began the program minus the number of students who have died, been incarcerated, or been called to active military duty

³ Number of On-Time Graduates

The number of students who completed the program within 100% of the published program length within the reporting calendar year

⁴ On-Time Completion Rate

The number of on-time graduates divided by the number of students available for graduation

5 150% Graduates

The number of students who completed the program within 150% of the program length (includes on-time graduates) — not applicable for GA.

⁶ 150% Completion Rate

The number of students who completed the program in the reported calendar year within 150% of the published program length, including on-time graduates, divided by the number of students available for graduation - not applicable for GA.

⁷ Graduates Available for Employment

The number of graduates minus the number of graduates unavailable for employment

8 Graduates Unavailable for Employment

The graduates who, after graduation, die, become incarcerated, are called to active military duty, are international students that leave the United States or do not have a visa allowing employment in the United States, or are continuing their education in an accredited or bureau-approved postsecondary institution

⁹ Graduates Employed in the Field

Graduates who beginning within six months after a student completes the applicable educational program are gainfully employed, whose employment has been reported, and for whom the institution has documented verification of employment. For occupations for which the state requires passing an examination, the six month period begins after the announcement of the examination results for the first examination available after a student completes an applicable educational program

Rev. Date: 9/11/2018 Page 6 of 7

¹⁰ Placement Rate Employed in the Field

Calculated by dividing the number of graduates gainfully employed in the field by the number of graduates available for employment

11 Salary

As reported by the graduate or graduate's employer

¹² No Salary Information Reported

The number of graduates for whom, after making reasonable attempts, the school was not able to obtain salary information

¹³ Number of Graduates Taking Exam

The number of graduates who took the first available exam in the reported calendar year not applicable for GA

¹⁴ First Available Exam Date

The date for the first available exam after a student completed a program - not applicable for GA

¹⁵ Passage Rate

The rate calculated by dividing the number of graduates who passed the exam by the number of graduates who took the reported licensing exam - not applicable for GA

¹⁶ Number Who Passed First Available Exam

The number of graduates who took and passed the first available licensing exam after completing the program - not applicable for GA



Student's Right to Cancel

1. Cancellation occurs when the student provides a written notice of cancellation at the address of attendance stated on the enrollment agreement. This can be done by email or by hand delivery. The written notice of cancellation, if sent by mail, is effective when deposited in the mail properly addressed with proper postage.

Rev. Date: 9/11/2018

Page 7 of 7

- 2. The written notice of cancellation need not take any particular form and, however expressed, it is effective if it shows that the student no longer wishes to be bound by the Enrollment Agreement.
- 3. You have the right to cancel your course of instruction, without any penalty or obligation, through attendance at the first class session (the Course Start Date on p. 1 of Enrollment Agreement) or seven days after enrollment (the execution date of Enrollment Agreement), whichever comes later.
- 4. If the Enrollment Agreement is canceled, the school will refund any money he/she paid, less the registration and course materials received by the student within 30 days after the notice of cancellation is received.

Student's Initials _	Date	Initial only after you have had sufficient time
		to read and understand the information.

Cost	of I	Edua	ratio	nal P	roars	am

Total Charges for the program for students completing on-time in year of 2017: \$850 Total Charges may be higher for students that do not complete on-time.

Student's Initials _	Date	_ Initial only after you have had sufficient		
		to read and understand the information.		

Rev. Date: 9/10/2018

Page 1 of 7

Federal Aid

Students at General Assembly are not eligible for federal student loans. The U.S. Department of Education has determined that this institution does not meet the criteria that would allow its students to participate in federal aid programs.

Student's Initials _	Date	Initial only after you have had sufficient time
_		to read and understand the information.

On-time Completion Rates (Graduation rates)

(includes data for the two calendar years prior to reporting)

Calendar Year	Number of Students Who Began the Program ¹	Students Available for Graduation ²	Number of On-time Graduates ³	On-time Completion Rate ⁴
2016	83	83	27	33%
2017	141	141	80	57%

Job Placement Rates

(includes data for the two calendar years prior to reporting)

Calendar Year	Number of Students Who Began the Program ¹	Number of On-Time Graduates ³	Graduates Available for Employment ⁷	Graduates Employed in the Field ⁹	Placement Rate % Employed in the Field ¹⁰
2016	-	-	-	-	-
2017	-	-	-	-	-

Not applicable. This program does not lead to employment.

If you have any questions about how the data reflected on the above charts was gathered, if you want a list of employment positions determined to be within the field for any specific program for which statistics are reported above, or if you want a list of objective sources of information used to substantiate the salary disclosure reported above, please speak with an Admissions Producer.

CA

Rev. Date: 9/10/2018 Page 2 of 7

Gainful employment categories

(includes data for the two calendar years prior to reporting)

Part Time vs. Full Time Employment

Calendar Year	Graduates Employed in the field 20 to 29 hours per week	Graduates Employed in the field at least 30 hour per week	Total Graduates Employed in the Field	
2016	-	-	-	
2017	-	-	-	

Not applicable. This program does not lead to employment.

Single Position vs. Concurrent Aggregated Positions

Calendar Year	Graduates Employed in field in a single position	Graduates Employed in the field an concurrent aggregated positions	Total Graduates Employed in the Field
2016	-	-	-
2017	-	-	-

Not applicable. This program does not lead to employment.

Self-Employed/Freelance Positions

Calendar Year	Graduates Employed who are self-employed or working freelance	Total Graduates Employed in the Field
2016	-	-
2017	-	-

Not applicable. This program does not lead to employment.

Institutional Employment

Calendar Year	Graduates Employed who are employed by this institution, an employer owned by the institution, or an employer who shares ownership with the institution	Total Graduates Employed in the Field
2016	-	-
2017	-	-

Not applicable. This program does not lead to employment.

Student's Initials _____ Date ____ Initial only after you have had sufficient time to read and understand the information.

License Examination Passage Rates

(includes data for the two calendar years prior to reporting)

Calendar Year	First Available Exam Date ¹⁴	No of Graduates in Calendar Year	No. of Graduates Taking Exam ¹³	No. who Passed First Available Exam ¹⁶	No. who Failed First Available Exam	Passage Rate ¹⁵
2016	-	-	-	-	-	-
2017	-	-	-	-	-	-

Rev. Date: 9/10/2018

Page 3 of 7

Not applicable. This course does not have any licensure examinations as part of its educational goals.

Student's Initials	Date	Initial only after you have had sufficient time
		to read and understand the information.

Salary and Wage Information

Calendar Year	Graduates Available for Employment ⁷	Graduates Employed in the Field ⁹	Annual Salary Reported by Graduates Employed in the Field ¹¹
2016	-	-	-
2017	_	_	_

Not applicable. This program does not lead to employment.

Student's Initials	Date	Initial only after you have had sufficient time
		to read and understand the information.

If you have any questions about how the data reflected on the above charts was gathered, if you want a list of employment positions determined to be within the field for any specific program for which statistics are reported above, or if you want a list of objective sources of information used to substantiate the salary disclosure reported above, please speak with an Admissions Producer.

This fact sheet is filed with the Bureau for Private Postsecondary Education. Regardless of any information you may have relating to completion rates, placement rates, starting salaries, or license exam passage rates, this fact sheet contains the information as calculated pursuant to state law.

Rev. Date: 9/10/2018 Page 4 of 7

Any questions a student may have regarding this fact sheet that have not been satisfactorily answered by the institution may be directed to the Bureau for Private Postsecondary Education at 2535 Capitol Oaks Drive, Suite 400, Sacramento, CA 95833, www.bppe.ca.gov, toll-free telephone number (888) 370-7589 or by fax (916) 263-1897.

I have read and understand this School Performance Fact Sheet. The School Performance Fact Sheet was reviewed and discussed with a school official prior to signing an enrollment agreement.

Printed Name of Student		
Signature of Student	Date	
Signature and Title of School Official	Date	

Definitions

¹ Number of Students Who Began the Program

The number of students who began a program who were scheduled to complete the program within 100% of the published program length within the reporting calendar year and excludes all students who canceled during the cancellation period

Rev. Date: 9/10/2018

Page 5 of 7

² Students Available for Graduation

The number of students who began the program minus the number of students who have died, been incarcerated, or been called to active military duty

³ Number of On-Time Graduates

The number of students who completed the program within 100% of the published program length within the reporting calendar year

⁴ On-Time Completion Rate

The number of on-time graduates divided by the number of students available for graduation

5 150% Graduates

The number of students who completed the program within 150% of the program length (includes on-time graduates) — not applicable for GA.

⁶ 150% Completion Rate

The number of students who completed the program in the reported calendar year within 150% of the published program length, including on-time graduates, divided by the number of students available for graduation - not applicable for GA.

⁷ Graduates Available for Employment

The number of graduates minus the number of graduates unavailable for employment

8 Graduates Unavailable for Employment

The graduates who, after graduation, die, become incarcerated, are called to active military duty, are international students that leave the United States or do not have a visa allowing employment in the United States, or are continuing their education in an accredited or bureau-approved postsecondary institution

⁹ Graduates Employed in the Field

Graduates who beginning within six months after a student completes the applicable educational program are gainfully employed, whose employment has been reported, and for whom the institution has documented verification of employment. For occupations for which the state requires passing an examination, the six month period begins after the announcement of the examination results for the first examination available after a student completes an applicable educational program

10 Placement Rate Employed in the Field

Calculated by dividing the number of graduates gainfully employed in the field by the number of graduates available for employment

Rev. Date: 9/10/2018

Page 6 of 7

11 Salary

As reported by the graduate or graduate's employer

¹² No Salary Information Reported

The number of graduates for whom, after making reasonable attempts, the school was not able to obtain salary information

¹³ Number of Graduates Taking Exam

The number of graduates who took the first available exam in the reported calendar year not applicable for GA

¹⁴ First Available Exam Date

The date for the first available exam after a student completed a program - not applicable for GA

¹⁵ Passage Rate

The rate calculated by dividing the number of graduates who passed the exam by the number of graduates who took the reported licensing exam - not applicable for GA

¹⁶ Number Who Passed First Available Exam

The number of graduates who took and passed the first available licensing exam after completing the program - not applicable for GA

Student's Right to Cancel

Cancellation occurs when the student provides a written notice of cancellation at the address of attendance stated on the enrollment agreement. This can be done by email or by hand delivery. The written notice of cancellation, if sent by mail, is effective when deposited in the mail properly addressed with proper postage.

Rev. Date: 9/10/2018

Page 7 of 7

- 2. The written notice of cancellation need not take any particular form and, however expressed, it is effective if it shows that the student no longer wishes to be bound by the Enrollment Agreement.
- 3. You have the right to cancel your course of instruction, without any penalty or obligation, through attendance at the first class session (the Course Start Date on p. 1 of Enrollment Agreement) or seven days after enrollment (the execution date of Enrollment Agreement), whichever comes later.
- 4. If the Enrollment Agreement is canceled, the school will refund any money he/she paid, less the registration and course materials received by the student within 30 days after the notice of cancellation is received.

Student's Initials _	Date	Initial only after you have had sufficient time
		to read and understand the information.

Cost of Educational Program

Total Charges for the program for students completing on-time in year of 2017: \$14,950 Total Charges may be higher for students that do not complete on-time.

Student's Initials _	Date	Initial only after you have had sufficient time
		to read and understand the information.

Rev. Date: 9/10/2018

Page 1 of 7

Federal Aid

Students at General Assembly are not eligible for federal student loans. The U.S. Department of Education has determined that this institution does not meet the criteria that would allow its students to participate in federal aid programs.

Student's Initials _	Date	Initial only after you have had sufficient time
_		to read and understand the information.

On-time Completion Rates (Graduation rates)

(includes data for the two calendar years prior to reporting)

Calendar Year	Number of Students Who Began the Program ¹	Students Available for Graduation ²	Number of On-time Graduates ³	On-time Completion Rate ⁴
2016	142	142	136	96%
2017	112	112	100	89%

Job Placement Rates

(includes data for the two calendar years prior to reporting)

Calendar Year	Number of Students Who Began the Program ¹	Number of On-Time Graduates ³	Graduates Available for Employment ⁷	Graduates Employed in the Field ⁹	Placement Rate % Employed in the Field ¹⁰
2016	142	136	131	93	70.99%
2017	112	100	96	72	75.00%

If you have any questions about how the data reflected on the above charts was gathered, if you want a list of employment positions determined to be within the field for any specific program for which statistics are reported above, or if you want a list of objective sources of information used to substantiate the salary disclosure reported above, please speak with an Admissions Producer.

GA

Rev. Date: 9/10/2018 Page 2 of 7

Gainful employment categories

(includes data for the two calendar years prior to reporting)

Part Time vs. Full Time Employment

Calendar Year	Graduates Employed in the field 20 to 29 hours per week	Graduates Employed in the field at least 30 hour per week	Total Graduates Employed in the Field	
2016	19	74	93	
2017	0	72	72	

Single Position vs. Concurrent Aggregated Positions

Calendar Year	Graduates Employed in field in a single position	Graduates Employed in the field an concurrent aggregated positions	Total Graduates Employed in the Field
2016	87	6	93
2017	69	3	72

Self-Employed/Freelance Positions

Calendar Year	Graduates Employed who are self-employed or working freelance	Total Graduates Employed in the Field
2016	6	93
2017	4	72

Institutional Employment

Calendar Year	Graduates Employed who are employed by this institution, an employer owned by the institution, or an employer who shares ownership with the institution	Total Graduates Employed in the Field
2016	0	93
2017	2	72

Student's Initials _	Date _	Initial only after you have had sufficient time
		to read and understand the information.

CA

Rev. Date: 9/10/2018 Page 3 of 7

License Examination Passage Rates

(includes data for the two calendar years prior to reporting)

Calendar Year	First Available Exam Date ¹⁴	No of Graduates in Calendar Year	No. of Graduates Taking Exam ¹³	No. who Passed First Available Exam 16	No. who Failed First Available Exam	Passage Rate 15
2016	-	-	-	-	-	-
2017	-	-	-	-	-	-

Not applicable. This course does not have any licensure examinations as part of its educational goals.

Student's Initials	Date	Initial only after you have had sufficient time
		to read and understand the information.

Salary and Wage Information

Calendar Year	Graduates Available for Employment ⁷	Graduate Employed in the Field ⁹	~	Annual Salary Reported by Graduates Employed in the Field ¹¹					 11	
			-	\$30,000- 34,999		\$35,000- 39,999		00- 19	\$45,000- 49,999	\$50,000- 54,999
2016	131	93	2		1		4		5	2
2017	96	72	0)	0		0		1	0
			-	\$55,000- 59,999				00- 9	\$70,000- 74,999	\$75,000- 79,999
2017			2		2		1		3	1
			-	\$80,000- 84,999		00- 99	\$90,00 94,99		\$95,000- 99,999	\$100,000- 104,999
2016			2		2		1		0	2
2017			0	1	0		0		3	0
			05,000- 19,999	-),000- ,999	-	5,000- 9,999	Inf	lo Salary formation eported ¹²	
2016			0		0		0		54	
2017			2		1		0		56	

Student's Initials _____Date ____ Initial only after you have had sufficient time to read and understand the information.

Rev. Date: 9/10/2018 Page 4 of 7

If you have any questions about how the data reflected on the above charts was gathered, if you want a list of employment positions determined to be within the field for any specific program for which statistics are reported above, or if you want a list of objective sources of information used to substantiate the salary disclosure reported above, please speak with an Admissions Producer.

This fact sheet is filed with the Bureau for Private Postsecondary Education. Regardless of any information you may have relating to completion rates, placement rates, starting salaries, or license exam passage rates, this fact sheet contains the information as calculated pursuant to state law.

Any questions a student may have regarding this fact sheet that have not been satisfactorily answered by the institution may be directed to the Bureau for Private Postsecondary Education at 2535 Capitol Oaks Drive, Suite 400, Sacramento, CA 95833, www.bppe.ca.gov, toll-free telephone number (888) 370-7589 or by fax (916) 263-1897.

I have read and understand this School Performance Fact Sheet. The School Performance Fact Sheet was reviewed and discussed with a school official prior to signing an enrollment agreement.

Printed Name of Student		
Signature of Student	Date	
Signature and Title of School Official	Date	

Definitions

¹ Number of Students Who Began the Program

The number of students who began a program who were scheduled to complete the program within 100% of the published program length within the reporting calendar year and excludes all students who canceled during the cancellation period

Rev. Date: 9/10/2018

Page 5 of 7

² Students Available for Graduation

The number of students who began the program minus the number of students who have died, been incarcerated, or been called to active military duty

³ Number of On-Time Graduates

The number of students who completed the program within 100% of the published program length within the reporting calendar year

⁴ On-Time Completion Rate

The number of on-time graduates divided by the number of students available for graduation

5 150% Graduates

The number of students who completed the program within 150% of the program length (includes on-time graduates) — not applicable for GA.

⁶ 150% Completion Rate

The number of students who completed the program in the reported calendar year within 150% of the published program length, including on-time graduates, divided by the number of students available for graduation - not applicable for GA.

⁷ Graduates Available for Employment

The number of graduates minus the number of graduates unavailable for employment

⁸ Graduates Unavailable for Employment

The graduates who, after graduation, die, become incarcerated, are called to active military duty, are international students that leave the United States or do not have a visa allowing employment in the United States, or are continuing their education in an accredited or bureau-approved postsecondary institution

⁹ Graduates Employed in the Field

Graduates who beginning within six months after a student completes the applicable educational program are gainfully employed, whose employment has been reported, and for whom the institution has documented verification of employment. For occupations for which the state requires passing an examination, the six month period begins after the announcement of the examination results for the first examination available after a student completes an applicable educational program

10 Placement Rate Employed in the Field

Calculated by dividing the number of graduates gainfully employed in the field by the number of graduates available for employment

Rev. Date: 9/10/2018

Page 6 of 7

¹¹ Salary

As reported by the graduate or graduate's employer

¹² No Salary Information Reported

The number of graduates for whom, after making reasonable attempts, the school was not able to obtain salary information

¹³ Number of Graduates Taking Exam

The number of graduates who took the first available exam in the reported calendar year not applicable for GA

¹⁴ First Available Exam Date

The date for the first available exam after a student completed a program - not applicable for GA

¹⁵ Passage Rate

The rate calculated by dividing the number of graduates who passed the exam by the number of graduates who took the reported licensing exam - not applicable for GA

¹⁶ Number Who Passed First Available Exam

The number of graduates who took and passed the first available licensing exam after completing the program - not applicable for GA

Student's Right to Cancel

1. Cancellation occurs when the student provides a written notice of cancellation at the address of attendance stated on the enrollment agreement. This can be done by email or by hand delivery. The written notice of cancellation, if sent by mail, is effective when deposited in the mail properly addressed with proper postage.

Rev. Date: 9/10/2018

Page 7 of 7

- 2. The written notice of cancellation need not take any particular form and, however expressed, it is effective if it shows that the student no longer wishes to be bound by the Enrollment Agreement.
- 3. You have the right to cancel your course of instruction, without any penalty or obligation, through attendance at the first class session (the Course Start Date on p. 1 of Enrollment Agreement) or seven days after enrollment (the execution date of Enrollment Agreement), whichever comes later.
- 4. If the Enrollment Agreement is canceled, the school will refund any money he/she paid, less the registration and course materials received by the student within 30 days after the notice of cancellation is received.

Student's Initials _	Date	Initial only after you have had sufficient time
		to read and understand the information.

Cost of Educational Program

Total Charges for the program for students completing on-time in year of 2017: \$2,800 Total Charges may be higher for students that do not complete on-time.

Student's Initials	Date	Initial only after you have had sufficient time
		to read and understand the information.

Rev. Date: 9/10/2018

Page 1 of 7

Federal Aid

Students at General Assembly are not eligible for federal student loans. The U.S. Department of Education has determined that this institution does not meet the criteria that would allow its students to participate in federal aid programs.

Student's Initials _	Date	Initial only after you have had sufficient time
_		to read and understand the information.

On-time Completion Rates (Graduation rates)

(includes data for the two calendar years prior to reporting)

Calendar Year	Number of Students Who Began the Program ¹	Students Available for Graduation ²	Number of On-time Graduates ³	On-time Completion Rate⁴
2016	14	14	9	64%
2017	25	25	21	84%

Job Placement Rates

(includes data for the two calendar years prior to reporting)

Calendar Year	Number of Students Who Began the Program ¹	Number of On-Time Graduates ³	Graduates Available for Employment ⁷	Graduates Employed in the Field ⁹	Placement Rate % Employed in the Field ¹⁰
2016	-	-	-	-	-
2017	-	-	-	-	-

Not applicable. This program does not lead to employment.

If you have any questions about how the data reflected on the above charts was gathered, if you want a list of employment positions determined to be within the field for any specific program for which statistics are reported above, or if you want a list of objective sources of information used to substantiate the salary disclosure reported above, please speak with an Admissions Producer.

CA

Rev. Date: 9/10/2018 Page 2 of 7

Gainful employment categories

(includes data for the two calendar years prior to reporting)

Part Time vs. Full Time Employment

Calendar Year	Graduates Employed in the field 20 to 29 hours per week	Graduates Employed in the field at least 30 hour per week	Total Graduates Employed in the Field
2016	-	-	-
2017	-	-	-

Not applicable. This program does not lead to employment.

Single Position vs. Concurrent Aggregated Positions

Calendar Year	Graduates Employed in field in a single position	Graduates Employed in the field an concurrent aggregated positions	Total Graduates Employed in the Field
2016	-	-	-
2017	-	-	-

Not applicable. This program does not lead to employment.

Self-Employed/Freelance Positions


Calendar Year	Graduates Employed who are self-employed or working freelance	Total Graduates Employed in the Field
2016	-	-
2017	-	-

Not applicable. This program does not lead to employment.

Institutional Employment

Calendar Year	Graduates Employed who are employed by this institution, an employer owned by the institution, or an employer who shares ownership with the institution	Total Graduates Employed in the Field
2016	-	-
2017	-	-

Not applicable. This program does not lead to employment.



Rev. Date: 9/10/2018 Page 3 of 7

License Examination Passage Rates

(includes data for the two calendar years prior to reporting)

Calendar Year	First Available Exam Date 14	No of Graduates in Calendar Year	No. of Graduates Taking Exam ¹³	No. who Passed First Available Exam 16	No. who Failed First Available Exam	Passage Rate ¹⁵
2016	-	-	-	-	-	-
2017	-	-	-	-	-	-

Student's Initials	Date	Initial only after you have had sufficient time to read and understand the information.
educational goals.		
ivot applicable. I nis o	course does not n	ave any licensure examinations as part of its

Salary and Wage Information

Calendar Year	Graduates Available for Employment ⁷	Graduates Employed in the Field ⁹	Annual Salary Reported by Graduates Employed in the Field ¹¹
2016	-	-	-
2017	-	-	-

Not applicable. This program does not lead to employment.

Student's Initials	Date	Initial only after you have had sufficient time
		to read and understand the information.

If you have any questions about how the data reflected on the above charts was gathered, if you want a list of employment positions determined to be within the field for any specific program for which statistics are reported above, or if you want a list of objective sources of information used to substantiate the salary disclosure reported above, please speak with an Admissions Producer.

This fact sheet is filed with the Bureau for Private Postsecondary Education. Regardless of any information you may have relating to completion rates, placement rates, starting salaries, or license exam passage rates, this fact sheet contains the information as calculated pursuant to state law.

Rev. Date: 9/10/2018 Page 4 of 7

Any questions a student may have regarding this fact sheet that have not been satisfactorily answered by the institution may be directed to the Bureau for Private Postsecondary Education at 2535 Capitol Oaks Drive, Suite 400, Sacramento, CA 95833, www.bppe.ca.gov, toll-free telephone number (888) 370-7589 or by fax (916) 263-1897.

I have read and understand this School Performance Fact Sheet. The School Performance Fact Sheet was reviewed and discussed with a school official prior to signing an enrollment agreement.

Printed Name of Student		
Signature of Student	Date	
Signature of Student	Date	
Signature and Title of School Official	Date	

Definitions

¹ Number of Students Who Began the Program

The number of students who began a program who were scheduled to complete the program within 100% of the published program length within the reporting calendar year and excludes all students who canceled during the cancellation period

Rev. Date: 9/10/2018

Page 5 of 7

² Students Available for Graduation

The number of students who began the program minus the number of students who have died, been incarcerated, or been called to active military duty

³ Number of On-Time Graduates

The number of students who completed the program within 100% of the published program length within the reporting calendar year

⁴ On-Time Completion Rate

The number of on-time graduates divided by the number of students available for graduation

5 150% Graduates

The number of students who completed the program within 150% of the program length (includes on-time graduates) — not applicable for GA.

⁶ 150% Completion Rate

The number of students who completed the program in the reported calendar year within 150% of the published program length, including on-time graduates, divided by the number of students available for graduation - not applicable for GA.

⁷ Graduates Available for Employment

The number of graduates minus the number of graduates unavailable for employment

8 Graduates Unavailable for Employment

The graduates who, after graduation, die, become incarcerated, are called to active military duty, are international students that leave the United States or do not have a visa allowing employment in the United States, or are continuing their education in an accredited or bureau-approved postsecondary institution

⁹ Graduates Employed in the Field

Graduates who beginning within six months after a student completes the applicable educational program are gainfully employed, whose employment has been reported, and for whom the institution has documented verification of employment. For occupations for which the state requires passing an examination, the six month period begins after the announcement of the examination results for the first examination available after a student completes an applicable educational program

¹⁰ Placement Rate Employed in the Field

Calculated by dividing the number of graduates gainfully employed in the field by the number of graduates available for employment

Rev. Date: 9/10/2018

Page 6 of 7

11 Salary

As reported by the graduate or graduate's employer

¹² No Salary Information Reported

The number of graduates for whom, after making reasonable attempts, the school was not able to obtain salary information

¹³ Number of Graduates Taking Exam

The number of graduates who took the first available exam in the reported calendar year not applicable for GA

¹⁴ First Available Exam Date

The date for the first available exam after a student completed a program - not applicable for GA

¹⁵ Passage Rate

The rate calculated by dividing the number of graduates who passed the exam by the number of graduates who took the reported licensing exam - not applicable for GA

¹⁶ Number Who Passed First Available Exam

The number of graduates who took and passed the first available licensing exam after completing the program - not applicable for GA

Student's Right to Cancel

1. Cancellation occurs when the student provides a written notice of cancellation at the address of attendance stated on the enrollment agreement. This can be done by email or by hand delivery. The written notice of cancellation, if sent by mail, is effective when deposited in the mail properly addressed with proper postage.

Rev. Date: 9/10/2018

Page 7 of 7

- 2. The written notice of cancellation need not take any particular form and, however expressed, it is effective if it shows that the student no longer wishes to be bound by the Enrollment Agreement.
- 3. You have the right to cancel your course of instruction, without any penalty or obligation, through attendance at the first class session (the Course Start Date on p. 1 of Enrollment Agreement) or seven days after enrollment (the execution date of Enrollment Agreement), whichever comes later.
- 4. If the Enrollment Agreement is canceled, the school will refund any money he/she paid, less the registration and course materials received by the student within 30 days after the notice of cancellation is received.

Student's Initials _	Date	Initial only after you have had sufficient time
		to read and understand the information.

Cost of Educational Program

Total Charges for the program for students completing on-time in year of 2017: \$2,800 Total Charges may be higher for students that do not complete on-time.

Student's Initials _	Date	Initial only after you have had sufficient time
		to read and understand the information.

Rev. Date: 9/11/2018

Page 1 of 7

Federal Aid

Students at General Assembly are not eligible for federal student loans. The U.S. Department of Education has determined that this institution does not meet the criteria that would allow its students to participate in federal aid programs.

Student's Initials _	Date	Initial only after you have had sufficient time
_		to read and understand the information.

On-time Completion Rates (Graduation rates)

(includes data for the two calendar years prior to reporting)

Calendar Year	Number of Students Who Began the Program ¹	Students Available for Graduation ²	Number of On-time Graduates ³	On-time Completion Rate ⁴
2016	-	-	-	-
2017	4	4	4	100%

Job Placement Rates

(includes data for the two calendar years prior to reporting)

Calendar Year	Number of Students Who Began the Program ¹	Number of On-Time Graduates 3	Graduates Available for Employment ⁷	Graduates Employed in the Field ⁹	Placement Rate % Employed in the Field ¹⁰
2016	-	-	-	-	-
2017	-	-	-	-	-

Not applicable. This program does not lead to employment.

If you have any questions about how the data reflected on the above charts was gathered, if you want a list of employment positions determined to be within the field for any specific program for which statistics are reported above, or if you want a list of objective sources of information used to substantiate the salary disclosure reported above, please speak with an Admissions Producer.

CA

Rev. Date: 9/11/2018 Page 2 of 7

Gainful employment categories

(includes data for the two calendar years prior to reporting)

Part Time vs. Full Time Employment

Calendar Year	Graduates Employed in the field 20 to 29 hours per week	Graduates Employed in the field at least 30 hour per week	Total Graduates Employed in the Field
2016	-	-	-
2017	-	-	-

Not applicable. This program does not lead to employment.

Single Position vs. Concurrent Aggregated Positions

Calendar Year	Graduates Employed in field in a single position	Graduates Employed in the field an concurrent aggregated positions	Total Graduates Employed in the Field
2016	-	-	-
2017	-	-	-

Not applicable. This program does not lead to employment.

Self-Employed/Freelance Positions


Calendar Year	Graduates Employed who are self-employed or working freelance	Total Graduates Employed in the Field
2016	-	-
2017	-	-

Not applicable. This program does not lead to employment.

Institutional Employment

Year Graduates Employed who are employed by this institution, an employer owned by the institution, or an employer who shares ownership with the institution		Total Graduates Employed in the Field
2016	-	-
2017	-	-

Not applicable. This program does not lead to employment.



CA

Rev. Date: 9/11/2018 Page 3 of 7

License Examination Passage Rates

(includes data for the two calendar years prior to reporting)

Calendar Year	First Available Exam Date 14	No of Graduates in Calendar Year	No. of Graduates Taking Exam ¹³	No. who Passed First Available Exam 16	No. who Failed First Available Exam	Passage Rate ¹⁵
2016	-	-	-	-	-	-
2017	-	-	-	-	-	-

Not applicable. This co educational goals.	urse does not have an	y licensure examinations as part of its
Student's Initials	Date	Initial only after you have had sufficient time to read and understand the information.

Salary and Wage Information

Calendar Year	Graduates Available for Employment ⁷	Graduates Employed in the Field ⁹	Annual Salary Reported by Graduates Employed in the Field ¹¹
2016	-	-	-
2017	-	-	-

Not applicable. This program does not lead to employment.

Student's Initials	Date	Initial only after you have had sufficient time
		to read and understand the information.

If you have any questions about how the data reflected on the above charts was gathered, if you want a list of employment positions determined to be within the field for any specific program for which statistics are reported above, or if you want a list of objective sources of information used to substantiate the salary disclosure reported above, please speak with an Admissions Producer.

^{*}This program is new. Therefore, the number of students who graduate, the number of students who are placed, or the starting salary you can earn after finishing the educational program are unknown at this time. Information regarding general salary and placement statistics may be available from government sources or from the institution, but is not equivalent to actual performance data.



Rev. Date: 9/11/2018 Page 4 of 7

This program began on August 14, 2017. The estimated date of availability for two calendar years of data on this program is December 1, 2019. If you have any questions about how the data reflected on the above charts was gathered, please speak with an Admissions Producer.

This fact sheet is filed with the Bureau for Private Postsecondary Education. Regardless of any information you may have relating to completion rates, placement rates, starting salaries, or license exam passage rates, this fact sheet contains the information as calculated pursuant to state law.

Any questions a student may have regarding this fact sheet that have not been satisfactorily answered by the institution may be directed to the Bureau for Private Postsecondary Education at 2535 Capitol Oaks Drive, Suite 400, Sacramento, CA 95833, www.bppe.ca.gov, tollfree telephone number (888) 370-7589 or by fax (916) 263-1897.

I have read and understand this School Performance Fact Sheet. The School Performance Fact Sheet was reviewed and discussed with a school official prior to signing an enrollment agreement.

Printed Name of Student		
Signature of Student	Date	
Signature and Title of School Official	Date	



Rev. Date: 9/11/2018 Page 5 of 7

Definitions

¹ Number of Students Who Began the Program

The number of students who began a program who were scheduled to complete the program within 100% of the published program length within the reporting calendar year and excludes all students who canceled during the cancellation period

² Students Available for Graduation

The number of students who began the program minus the number of students who have died, been incarcerated, or been called to active military duty

³ Number of On-Time Graduates

The number of students who completed the program within 100% of the published program length within the reporting calendar year

⁴ On-Time Completion Rate

The number of on-time graduates divided by the number of students available for graduation

5 150% Graduates

The number of students who completed the program within 150% of the program length (includes on-time graduates) — not applicable for GA.

⁶ 150% Completion Rate

The number of students who completed the program in the reported calendar year within 150% of the published program length, including on-time graduates, divided by the number of students available for graduation - not applicable for GA.

⁷ Graduates Available for Employment

The number of graduates minus the number of graduates unavailable for employment

8 Graduates Unavailable for Employment

The graduates who, after graduation, die, become incarcerated, are called to active military duty, are international students that leave the United States or do not have a visa allowing employment in the United States, or are continuing their education in an accredited or bureau-approved postsecondary institution

⁹ Graduates Employed in the Field

Graduates who beginning within six months after a student completes the applicable educational program are gainfully employed, whose employment has been reported, and for whom the institution has documented verification of employment. For occupations for which the state requires passing an examination, the six month period begins after the announcement of the examination results for the first examination available after a student completes an applicable educational program

¹⁰ Placement Rate Employed in the Field

Calculated by dividing the number of graduates gainfully employed in the field by the number of graduates available for employment

Rev. Date: 9/11/2018

Page 6 of 7

11 Salary

As reported by the graduate or graduate's employer

¹² No Salary Information Reported

The number of graduates for whom, after making reasonable attempts, the school was not able to obtain salary information

¹³ Number of Graduates Taking Exam

The number of graduates who took the first available exam in the reported calendar year not applicable for GA

¹⁴ First Available Exam Date

The date for the first available exam after a student completed a program - not applicable for GA

¹⁵ Passage Rate

The rate calculated by dividing the number of graduates who passed the exam by the number of graduates who took the reported licensing exam - not applicable for GA

¹⁶ Number Who Passed First Available Exam

The number of graduates who took and passed the first available licensing exam after completing the program - not applicable for GA

Student's Right to Cancel

1. Cancellation occurs when the student provides a written notice of cancellation at the address of attendance stated on the enrollment agreement. This can be done by email or by hand delivery. The written notice of cancellation, if sent by mail, is effective when deposited in the mail properly addressed with proper postage.

Rev. Date: 9/11/2018

Page 7 of 7

- 2. The written notice of cancellation need not take any particular form and, however expressed, it is effective if it shows that the student no longer wishes to be bound by the Enrollment Agreement.
- 3. You have the right to cancel your course of instruction, without any penalty or obligation, through attendance at the first class session (the Course Start Date on p. 1 of Enrollment Agreement) or seven days after enrollment (the execution date of Enrollment Agreement), whichever comes later.
- 4. If the Enrollment Agreement is canceled, the school will refund any money he/she paid, less the registration and course materials received by the student within 30 days after the notice of cancellation is received.

Student's Initials _	Date	Initial only after you have had sufficient time
		to read and understand the information.

Cost of Educational Program

Total Charges for the program for students completing on-time in year of 2017: \$14,950 Total Charges may be higher for students that do not complete on-time.

Student's Initials	Date	Initial only after you have had sufficient time
		to read and understand the information.

Rev. Date: 9/10/2018

Page 1 of 7

Federal Aid

Students at General Assembly are not eligible for federal student loans. The U.S. Department of Education has determined that this institution does not meet the criteria that would allow its students to participate in federal aid programs.

Student's Initials ₋	Date	Initial only after you have had sufficient time
_		to read and understand the information.

On-time Completion Rates (Graduation rates)

(includes data for the two calendar years prior to reporting)

Calendar Year	Number of Students Who Began the Program ¹	Students Available for Graduation ²	Number of On-time Graduates ³	On-time Completion Rate ⁴
2016	205	205	177	86%
2017	168	168	132	79%

Job Placement Rates

(includes data for the two calendar years prior to reporting)

Calendar Year	Number of Students Who Began the Program ¹	Number of On-Time Graduates ³	Graduates Available for Employment ⁷	Graduates Employed in the Field ⁹	Placement Rate % Employed in the Field ¹⁰
2016	205	177	171	111	64.91%
2017	168	132	126	91	72.22%

If you have any questions about how the data reflected on the above charts was gathered, if you want a list of employment positions determined to be within the field for any specific program for which statistics are reported above, or if you want a list of objective sources of information used to substantiate the salary disclosure reported above, please speak with an Admissions Producer.

GA

Rev. Date: 9/10/2018 Page 2 of 7

Gainful employment categories

(includes data for the two calendar years prior to reporting)

Part Time vs. Full Time Employment

Calendar Year	Graduates Employed in the field 20 to 29 hours per week	Graduates Employed in the field at least 30 hour per week	Total Graduates Employed in the Field
2016	16	95	111
2017	4	87	91

Single Position vs. Concurrent Aggregated Positions

Calendar Year	Graduates Employed in field in a single position	Graduates Employed in the field an concurrent aggregated positions	Total Graduates Employed in the Field
2016	107	4	111
2017	88	3	91

Self-Employed/Freelance Positions

Calendar Year	Graduates Employed who are self-employed or working freelance	Total Graduates Employed in the Field	
2016	4	111	
2017	3	91	

Institutional Employment

Calendar Year	Graduates Employed who are employed by this institution, an employer owned by the institution, or an employer who shares ownership with the institution	Total Graduates Employed in the Field
2016	1	111
2017	2	91

Student's Initials _	Date _	Initial only after you have had sufficient time
		to read and understand the information.

Rev. Date: 9/10/2018 Page 3 of 7

License Examination Passage Rates

(includes data for the two calendar years prior to reporting)

Calendar Year	First Available Exam Date ¹⁴	No of Graduates in Calendar Year	No. of Graduates Taking Exam ¹³	No. who Passed First Available Exam ¹⁶	No. who Failed First Available Exam	Passage Rate 15
2016	-	-	-	-	-	-
2017	-	-	-	-	-	-

Not applicable. This course does not have any licensure examinations as part of its educational goals.

Student's Initials	Date	Initial only after you have had sufficient time
		to read and understand the information.

Salary and Wage Information

Calendar Year	Graduates Available for Employment ⁷	Graduate Employe in the Field ⁹	_	Annual Salary Reported by Graduates Employed in the Field ¹¹						
			\$20, 24,9	000- 999	\$25,000 29,999		\$35,0 39,9		\$40,0 44,9	
2016	171	111	1		0	1	2		10	
2017	126	91	1		0	0	0		1	
			\$45,00 49,999		\$50,000 54,999		\$60, 64,9	000- 99	\$65,0 69,9	
2016			6	5	8	2	4		6	
2017			2	<u> </u>	3	1	5		2	
				\$70,000- 74,999		0- \$80,000- 84,999	\$85,0 89,9		\$90,0 94,9	
2016			2	2	2	3	2		1	
2017			2	<u> </u>	2	0	0		2	
		-	95,000- 19,999		0,000- .,999	No Salary Informatio Reported ¹	n		-	-
2016			0		0	61				
2017			1		1	68				

Student's Initials _____ Date ____ Initial only after you have had sufficient time to read and understand the information.

Rev. Date: 9/10/2018 Page 4 of 7

If you have any questions about how the data reflected on the above charts was gathered, if you want a list of employment positions determined to be within the field for any specific program for which statistics are reported above, or if you want a list of objective sources of information used to substantiate the salary disclosure reported above, please speak with an Admissions Producer.

This fact sheet is filed with the Bureau for Private Postsecondary Education. Regardless of any information you may have relating to completion rates, placement rates, starting salaries, or license exam passage rates, this fact sheet contains the information as calculated pursuant to state law.

Any questions a student may have regarding this fact sheet that have not been satisfactorily answered by the institution may be directed to the Bureau for Private Postsecondary Education at 2535 Capitol Oaks Drive, Suite 400, Sacramento, CA 95833, www.bppe.ca.gov, toll-free telephone number (888) 370-7589 or by fax (916) 263-1897.

I have read and understand this School Performance Fact Sheet. The School Performance Fact Sheet was reviewed and discussed with a school official prior to signing an enrollment agreement.

Printed Name of Student		
Signature of Student	Date	
Signature and Title of School Official	Date	

Definitions

¹ Number of Students Who Began the Program

The number of students who began a program who were scheduled to complete the program within 100% of the published program length within the reporting calendar year and excludes all students who canceled during the cancellation period

Rev. Date: 9/10/2018

Page 5 of 7

² Students Available for Graduation

The number of students who began the program minus the number of students who have died, been incarcerated, or been called to active military duty

³ Number of On-Time Graduates

The number of students who completed the program within 100% of the published program length within the reporting calendar year

⁴ On-Time Completion Rate

The number of on-time graduates divided by the number of students available for graduation

5 150% Graduates

The number of students who completed the program within 150% of the program length (includes on-time graduates) — not applicable for GA.

⁶ 150% Completion Rate

The number of students who completed the program in the reported calendar year within 150% of the published program length, including on-time graduates, divided by the number of students available for graduation - not applicable for GA.

⁷ Graduates Available for Employment

The number of graduates minus the number of graduates unavailable for employment

⁸ Graduates Unavailable for Employment

The graduates who, after graduation, die, become incarcerated, are called to active military duty, are international students that leave the United States or do not have a visa allowing employment in the United States, or are continuing their education in an accredited or bureau-approved postsecondary institution

⁹ Graduates Employed in the Field

Graduates who beginning within six months after a student completes the applicable educational program are gainfully employed, whose employment has been reported, and for whom the institution has documented verification of employment. For occupations for which the state requires passing an examination, the six month period begins after the announcement of the examination results for the first examination available after a student completes an applicable educational program

¹⁰ Placement Rate Employed in the Field

Calculated by dividing the number of graduates gainfully employed in the field by the number of graduates available for employment

Rev. Date: 9/10/2018

Page 6 of 7

¹¹ Salary

As reported by the graduate or graduate's employer

¹² No Salary Information Reported

The number of graduates for whom, after making reasonable attempts, the school was not able to obtain salary information

¹³ Number of Graduates Taking Exam

The number of graduates who took the first available exam in the reported calendar year not applicable for GA

¹⁴ First Available Exam Date

The date for the first available exam after a student completed a program - not applicable for GA

¹⁵ Passage Rate

The rate calculated by dividing the number of graduates who passed the exam by the number of graduates who took the reported licensing exam - not applicable for GA

¹⁶ Number Who Passed First Available Exam

The number of graduates who took and passed the first available licensing exam after completing the program - not applicable for GA

Student's Right to Cancel

1. Cancellation occurs when the student provides a written notice of cancellation at the address of attendance stated on the enrollment agreement. This can be done by email or by hand delivery. The written notice of cancellation, if sent by mail, is effective when deposited in the mail properly addressed with proper postage.

Rev. Date: 9/10/2018

Page 7 of 7

- 2. The written notice of cancellation need not take any particular form and, however expressed, it is effective if it shows that the student no longer wishes to be bound by the Enrollment Agreement.
- 3. You have the right to cancel your course of instruction, without any penalty or obligation, through attendance at the first class session (the Course Start Date on p. 1 of Enrollment Agreement) or seven days after enrollment (the execution date of Enrollment Agreement), whichever comes later.
- 4. If the Enrollment Agreement is canceled, the school will refund any money he/she paid, less the registration and course materials received by the student within 30 days after the notice of cancellation is received.

Student's Initials _	Date	Initial only after you have had sufficient time
		to read and understand the information.

Cost of Educational Program

Total Charges for the program for students completing on-time in year of 2017: \$13,950 Total Charges may be higher for students that do not complete on-time.

Student's Initials	Date	Initial only after you have had sufficient time
		to read and understand the information.

Rev. Date: 9/11/2018

Page 1 of 7

Federal Aid

Students at General Assembly are not eligible for federal student loans. The U.S. Department of Education has determined that this institution does not meet the criteria that would allow its students to participate in federal aid programs.

Student's Initials ₋	Date	Initial only after you have had sufficient time
_		to read and understand the information.

On-time Completion Rates (Graduation rates)

(includes data for the two calendar years prior to reporting)

Calendar Year	Number of Students Who Began the Program ¹	Students Available for Graduation ²	Number of On-time Graduates ³	On-time Completion Rate ⁴
2016	7	7	6	86%
2017	10	10	8	80%

Job Placement Rates

(includes data for the two calendar years prior to reporting)

Calendar Year	Number of Students Who Began the Program ¹	Number of On-Time Graduates 3	Graduates Available for Employment ⁷	Graduates Employed in the Field ⁹	Placement Rate % Employed in the Field ¹⁰
2016	7	6	6	3	50%
2017	10	8	3	3	37.50%

If you have any questions about how the data reflected on the above charts was gathered, if you want a list of employment positions determined to be within the field for any specific program for which statistics are reported above, or if you want a list of objective sources of information used to substantiate the salary disclosure reported above, please speak with an Admissions Producer.

GA

Rev. Date: 9/11/2018 Page 2 of 7

Gainful employment categories

(includes data for the two calendar years prior to reporting)

Part Time vs. Full Time Employment

Calendar Year	Graduates Employed in the field 20 to 29 hours per week	Graduates Employed in the field at least 30 hour per week	Total Graduates Employed in the Field
2016	0	3	3
2017	0	3	3

Single Position vs. Concurrent Aggregated Positions

Calendar Year	Graduates Employed in field in a single position	Graduates Employed in the field an concurrent aggregated positions	Total Graduates Employed in the Field
2016	3	0	3
2017	3	0	3

Self-Employed/Freelance Positions

Calendar Year	Graduates Employed who are self-employed or working freelance	Total Graduates Employed in the Field
2016	0	3
2017	0	3

Institutional Employment

Calendar Year	Graduates Employed who are employed by this institution, an employer owned by the institution, or an employer who shares ownership with the institution	Total Graduates Employed in the Field
2016	0	3
2017	0	3

Student's Initials _	Date _	Initial only after you have had sufficient time
		to read and understand the information.

Rev. Date: 9/11/2018 Page 3 of 7

License Examination Passage Rates

(includes data for the two calendar years prior to reporting)

Calendar Year	First Available Exam Date 14	No of Graduates in Calendar Year	No. of Graduates Taking Exam ¹³	No. who Passed First Available Exam 16	No. who Failed First Available Exam	Passage Rate ¹⁵
2016	-	-	-	-	-	-
2017	-	-	-	-	-	-

Not applicable. This course does not have any licensure examinations as part of its educational goals.

Student's Initials	Date	_ Initial only after you have had sufficient time
		to read and understand the information.

Salary and Wage Information

Calendar Year	Graduates Available for Employment ⁷	Graduates Employed in the Field ⁹	yed Graduates Employed in the			-	-	111		
			\$20,000- 24,999		\$25,0 29,99		\$30,00 34,999			\$40,000- 44,999
2016	6	3	0		0		0	0		0
2017	8	3	0		0		0	0		0
			\$45,000- 49,999		\$50,0 54,99		\$55,00 59,999			\$65,000- 69,999
2016			0		0		0	0		0
2017			0		0		0	0		0
			\$70,00 74,99		\$75,0 79,99		\$80,00 84,999			\$90,000- 94,999
2016			0		0		0	0		0
2017			0		0		0	0		0
			,000- 999	-),000- ,999	-	5,000- 9,999	\$110,000 114,999		\$115,000- 119,999
2016			0		0		0	0		0
2017			0		0		0	0		0

2017

Admissions Producer.

pursuant to state law.

		\$120,000- 124,999	\$125,000- 129,999	\$130,000- 134,999	\$155,000- higher	No Salary Information Reported ¹²
2016		0	0	0	0	0

Rev. Date: 9/11/2018

Page 4 of 7

Student's InitialsDate	Initial only after you have had sufficient time to read and understand the information.
, , ,	a reflected on the above charts was gathered,

program for which statistics are reported above, or if you want a list of objective sources of information used to substantiate the salary disclosure reported above, please speak with an

This fact sheet is filed with the Bureau for Private Postsecondary Education. Regardless of any information you may have relating to completion rates, placement rates, starting salaries, or license exam passage rates, this fact sheet contains the information as calculated

Any questions a student may have regarding this fact sheet that have not been satisfactorily answered by the institution may be directed to the Bureau for Private Postsecondary Education at 2535 Capitol Oaks Drive, Suite 400, Sacramento, CA 95833, www.bppe.ca.gov, toll-free telephone number (888) 370-7589 or by fax (916) 263-1897.

I have read and understand this School Performance Fact Sheet. The School Performance Fact Sheet was reviewed and discussed with a school official prior to signing an enrollment agreement.

Printed Name of Student		
Signature of Student	Date	
Signature and Title of School Official	Date	

Definitions

¹ Number of Students Who Began the Program

The number of students who began a program who were scheduled to complete the program within 100% of the published program length within the reporting calendar year and excludes all students who canceled during the cancellation period

Rev. Date: 9/11/2018

Page 5 of 7

² Students Available for Graduation

The number of students who began the program minus the number of students who have died, been incarcerated, or been called to active military duty

³ Number of On-Time Graduates

The number of students who completed the program within 100% of the published program length within the reporting calendar year

⁴ On-Time Completion Rate

The number of on-time graduates divided by the number of students available for graduation

5 150% Graduates

The number of students who completed the program within 150% of the program length (includes on-time graduates) — not applicable for GA.

⁶ 150% Completion Rate

The number of students who completed the program in the reported calendar year within 150% of the published program length, including on-time graduates, divided by the number of students available for graduation - not applicable for GA.

⁷ Graduates Available for Employment

The number of graduates minus the number of graduates unavailable for employment

⁸ Graduates Unavailable for Employment

The graduates who, after graduation, die, become incarcerated, are called to active military duty, are international students that leave the United States or do not have a visa allowing employment in the United States, or are continuing their education in an accredited or bureau-approved postsecondary institution

⁹ Graduates Employed in the Field

Graduates who beginning within six months after a student completes the applicable educational program are gainfully employed, whose employment has been reported, and for whom the institution has documented verification of employment. For occupations for which the state requires passing an examination, the six month period begins after the announcement of the examination results for the first examination available after a student completes an applicable educational program

Rev. Date: 9/11/2018 Page 6 of 7

¹⁰ Placement Rate Employed in the Field

Calculated by dividing the number of graduates gainfully employed in the field by the number of graduates available for employment

¹¹ Salary

As reported by the graduate or graduate's employer

¹² No Salary Information Reported

The number of graduates for whom, after making reasonable attempts, the school was not able to obtain salary information

¹³ Number of Graduates Taking Exam

The number of graduates who took the first available exam in the reported calendar year not applicable for GA

¹⁴ First Available Exam Date

The date for the first available exam after a student completed a program - not applicable for GA

¹⁵ Passage Rate

The rate calculated by dividing the number of graduates who passed the exam by the number of graduates who took the reported licensing exam - not applicable for GA

¹⁶ Number Who Passed First Available Exam

The number of graduates who took and passed the first available licensing exam after completing the program - not applicable for GA

Student's Right to Cancel

1. Cancellation occurs when the student provides a written notice of cancellation at the address of attendance stated on the enrollment agreement. This can be done by email or by hand delivery. The written notice of cancellation, if sent by mail, is effective when deposited in the mail properly addressed with proper postage.

Rev. Date: 9/11/2018

Page 7 of 7

- 2. The written notice of cancellation need not take any particular form and, however expressed, it is effective if it shows that the student no longer wishes to be bound by the Enrollment Agreement.
- 3. You have the right to cancel your course of instruction, without any penalty or obligation, through attendance at the first class session (the Course Start Date on p. 1 of Enrollment Agreement) or seven days after enrollment (the execution date of Enrollment Agreement), whichever comes later.
- 4. If the Enrollment Agreement is canceled, the school will refund any money he/she paid, less the registration and course materials received by the student within 30 days after the notice of cancellation is received.

Student's Initials _	Date	Initial only after you have had sufficient time
		to read and understand the information.