

SCHOOL PERFORMANCE FACT SHEET

CALENDAR YEARS 2021-2022
Construction & Building Trades-700 hours

On-Time Completion Rates (Graduation Rates), (Includes data for the two calendar years prior to reporting)

Calendar Year	Number of Students Who Began Program	Students Available for Graduation	Number of On Time Graduates	On-Time Completion Rate
2021	<u>5</u>	<u>5</u>	<u>5</u>	<u>100%</u>
2022	<u>2</u>	<u>2</u>	<u>2</u>	<u>100%</u>

Student's Initials:	Date:
Initial only after	you have had sufficient time to read and understand the information.

Job Placement Rates (Includes data for the two calendar years prior to reporting).

Calendar Year	Number of Students Who Began Program	Number of Graduates	Graduates Available for Employment	Graduates Employed in the Field	Placement Rate % Employed in the Field
2021	<u>5</u>	<u>5</u>	<u>5</u>	<u>5</u>	<u>100%</u>
2021	<u>2</u>	<u>2</u>	<u>2</u>	<u>2</u>	<u>100%</u>

You may obtain from the institution a list of the employment positions determined to be in the field for which a student received education and training through the administrative office at the Delancey Street Office Room 202.

Gainfully Employed Categories

Part—Time vs. Full-Time Employment (Includes data for the two calendar years prior to reporting)

Calendar Year	Graduates Employed in the Field 20-29 hours per week	Graduates Employed in the Field at least 30 hours per week	Total Graduates Employed in the Field
2021	<u>0</u>	<u>5</u>	<u>5</u>
2022	<u>0</u>	<u>2</u>	<u>2</u>



Single Positions vs. Concurrent Aggregated Position

Calendar Year	Graduates Employed in the Field in a Single Position	Graduates Employed in the Field in Concurrent Aggregated Positions	Total Graduates Employed in the Field
2021	<u>5</u>	<u>0</u>	<u>5</u>
2022	<u>2</u>	<u>0</u>	<u>2</u>

Self-Employed / Freelance Positions

Calendar Year	Graduates Employed who are Self- Employed or Working Freelance	Total Graduates Employed in the Field
2021	<u>0</u>	<u>5</u>
2022	<u>0</u>	<u>2</u>

Institutional Employment

Calendar Year	Graduates Employed in the Field who are Employed by the Institution, an Employer Owned by the Institution, or an Employer who Shares Ownership with the Institution	Total Graduates Employed in the Field
2021	<u>0</u>	<u>5</u>
2022	<u>0</u>	<u>2</u>

Student's Initials:	Date:
Initial only after you have had sufficie	ent time to read and understand the information



Salary and Wage Information (includes data for the two calendar years prior to reporting)

A list of sources used to substantiate salary disclosures is available from the school.

Calendar Year	Graduates Available for Employment	Graduates Employed in Field	\$25,000- \$30,000	\$30,0001- \$35,000	\$35,0001- \$40,000	\$40,0001- \$45,000	\$45,0001- \$50,000	Salary Not Reported
2021	5	5	0	0	0	0	0	5
2022	2	2	0	0	0	0	0	2

10 obtain this list, pi	ease ask an institution	onarrepresentative.			
Students Initials: Initial only after you		Date: t time to read and u	 nderstand the infor	mation.	
Cost of Education Pr	<u>rogram</u>				
Total charges for the Total charges may b	-	-			
Total charges for the Total charges may b	. •				
Students Initials: Initial only after you License Examination	ı have had sufficient	Date: t time to read and u		mation.	
Calendar Year	Number of Graduates in Calendar Year	Number of Graduates Taking Exam	Number Who Passed First Available Exam	Number Who Failed First Available Exam	Passage Rate
2021	0	0	0	0	0
2022	0	0	0	0	0
Licensure examination unable to collect date. This program does n	ta from # graduates.		e state agency admir	istering the examina	ation. We are
Students Initials:		Date:			
Initial only after you				mation.	
		Federal Stude	ent Loan Debt		
Students at the Dela U.S. Department of	•		federal student loar udents to participate		
Students Initials: Initial only after you	 u have had sufficient	Date: t time to read and u	 nderstand the infor	mation.	
		3	3		



STUDENTS RIGHT TO CANCEL:

The student has the right to cancel and obtain a refund of charges paid through attendance at the first class session, or the seventh day after enrollment, whichever is later. The student has the right to a full refund of all charges if he/she cancels this agreement by submitting a Delancey Street Academy drop or withdrawal form, handed in to the administration office prior to close of business on Monday of the second week of the session.

In addition, the student may withdraw from a course after instruction has started by submitting a drop or withdrawal form and receive a pro-rated refund for the unused portion of the tuition and other refundable charges if the student has completed 60% or less of the instruction. If the student has received federal student financial aid funds, the student is entitled to a refund of monies not paid from federal student financial aid program funds. Refunds will be made within 30 days of cancellation or withdrawal. Students who have completed 60% or less of the period of attendance shall receive a pro-rata refund.

If the student obtains a loan to pay for an educational program, the student will have the responsibility to repay the full amount of the loan plus interest, less the amount of any refund. If the student is eligible for a loan guaranteed by the federal or state government and the student defaults on the loan, both of the following may occur.

- 1. The federal or state government or a loan guarantee agency may take action against the student, including applying any income tax refund to which the person is entitled to reduce the balance owed on the loan; and
- 2. The student may not be eligible for any other federal student financial aid at another institution or other governmental financial assistance until the loan is repaid.

Delancey Street Academy charges no monies in any aspect and no student requires loans, grants or any financing during the duration of the institution. Thus a refund policy does not apply.

Student Name - Print	_
Student Signature	Date
School Official	Date



DEFINITIONS

- "Number of Students Who Began the Program" means the number of students who began a program who were scheduled to complete the program within 100% of the published length within the reporting calendar year and excludes all students who cancelled during the cancellation period.
- "Students Available for Graduation" is the number of students who began the program minus the number of students who have died, been incarcerated, or been called to active military duty.
- "Number of On-time Graduates" is the number of students who completed the program within 100% of the published program length within the reporting calendar year.
- "On-Time Completion Rate" is the number of on-time graduates divided by the number of students available for graduation.
- "150% Graduates" is the number of students who completed the program within 150% of the program length (includes on time graduates).
- "150% Completion Rate" is the number of students who completed the program in the reported calendar year within 150% of the published program length, including ontime graduates, divided by the number of students available for graduation.
- "Graduates Available for Employment" means the number of graduates minus the number of graduates unavailable for employment.
- "Graduates Unavailable for Employment" means the graduates who, after graduation, die, become incarcerated, are called to active military duty, are international students that leave the United States or do not have a visa allowing employment in the United States, or are continuing their education in an accredited or bureau-approved postsecondary institution.
- "Graduates Employed in the Field" means graduates who beginning within six months after a student completes the applicable educational program are gainfully employed, whose employment has been reported, and for whom the institution has documented verification of employment for occupations for which the state requires passing an examination, the six months period begins after the announcement of the examination results for the first examination available after a student completes an applicable educational program.
- "Placement Rate Employed in the Field" is calculated by dividing the number of graduates gainfully employed in the field by the number of graduates available for employment.
- "Number of Graduates Taking Exam" is the number of graduates who took the first available exam in the reported calendar year
- "First Available Exam Date" is the date for the first available exam after a student completed a program.
- "Passage Rate" is calculated by dividing the number of graduates who passed the exam by the number of graduates who took the reported licensing exam.



- "Number Who Passed First Available Exam" is the number of graduates who took and passed the first available licensing exam after completing the program.
- "Salary" is as reported by graduate or graduates employer.
- "No Salary Information Reported" is the number of graduates for whom, after making reasonable attempts, the school was not able to obtain salary information.

Student's Initials: Date:	
Initial only after you have had sufficient tin information.	ne to read and understand the
This fact sheet is filed with the Bureau for Priva any information you may have relating to comp salaries, or license exam passage rates, this fac- calculated pursuant to state law.	pletion rates, placement rates, starting
Any questions a student may have regarding the satisfactorily answered by the institution may be Postsecondary Education at 2535 Capitol Oaks www.bppe.ca.gov, toll-free telephone number (8)	be directed to the Bureau for Private s Drive, Suite 400, Sacramento, CA 95833,
Student Name - Print	
Student Signature	Date
School Official	 Date



SCHOOL PERFORMANCE FACT SHEET

CALENDAR YEARS 2021-2022
Construction & Building Trades-700 hours

On-Time Completion Rates (Graduation Rates), (Includes data for the two calendar years prior to reporting)

Calendar Year	Number of Students Who Began Program	Students Available for Graduation	Number of On Time Graduates	On-Time Completion Rate
2021	<u>5</u>	<u>5</u>	<u>5</u>	<u>100%</u>
2022	<u>2</u>	<u>2</u>	<u>2</u>	<u>100%</u>

Student's Initials:	Date:
Initial only after	you have had sufficient time to read and understand the information.

Job Placement Rates (Includes data for the two calendar years prior to reporting).

Calendar Year	Number of Students Who Began Program	Number of Graduates	Graduates Available for Employment	Graduates Employed in the Field	Placement Rate % Employed in the Field
2021	<u>5</u>	<u>5</u>	<u>5</u>	<u>5</u>	<u>100%</u>
2021	<u>2</u>	<u>2</u>	<u>2</u>	<u>2</u>	<u>100%</u>

You may obtain from the institution a list of the employment positions determined to be in the field for which a student received education and training through the administrative office at the Delancey Street Office Room 202.

Gainfully Employed Categories

Part—Time vs. Full-Time Employment (Includes data for the two calendar years prior to reporting)

Calendar Year	Graduates Employed in the Field 20-29 hours per week	Graduates Employed in the Field at least 30 hours per week	Total Graduates Employed in the Field
2021	<u>0</u>	<u>5</u>	<u>5</u>
2022	<u>0</u>	<u>2</u>	<u>2</u>



Single Positions vs. Concurrent Aggregated Position

Calendar Year	Graduates Employed in the Field in a Single Position	Graduates Employed in the Field in Concurrent Aggregated Positions	Total Graduates Employed in the Field
2021	<u>5</u>	<u>0</u>	<u>5</u>
2022	<u>2</u>	<u>0</u>	<u>2</u>

Self-Employed / Freelance Positions

Calendar Year	Graduates Employed who are Self- Employed or Working Freelance	Total Graduates Employed in the Field
2021	<u>0</u>	<u>5</u>
2022	<u>0</u>	<u>2</u>

Institutional Employment

Calendar Year	Graduates Employed in the Field who are Employed by the Institution, an Employer Owned by the Institution, or an Employer who Shares Ownership with the Institution	Total Graduates Employed in the Field
2021	<u>0</u>	<u>5</u>
2022	<u>0</u>	<u>2</u>

Student's Initials:	Date:
Initial only after you have had sufficie	ent time to read and understand the information



Salary and Wage Information (includes data for the two calendar years prior to reporting)

A list of sources used to substantiate salary disclosures is available from the school.

Calendar Year	Graduates Available for Employment	Graduates Employed in Field	\$25,000- \$30,000	\$30,0001- \$35,000	\$35,0001- \$40,000	\$40,0001- \$45,000	\$45,0001- \$50,000	Salary Not Reported
2021	5	5	0	0	0	0	0	5
2022	2	2	0	0	0	0	0	2

10 obtain this list, pi	ease ask an institution	onarrepresentative.			
Students Initials: Initial only after you		Date: t time to read and u	 nderstand the infor	mation.	
Cost of Education Pr	<u>rogram</u>				
Total charges for the Total charges may b	-	-			
Total charges for the Total charges may b	. •				
Students Initials: Initial only after you License Examination	ı have had sufficient	Date: t time to read and u		mation.	
Calendar Year	Number of Graduates in Calendar Year	Number of Graduates Taking Exam	Number Who Passed First Available Exam	Number Who Failed First Available Exam	Passage Rate
2021	0	0	0	0	0
2022	0	0	0	0	0
Licensure examination unable to collect date. This program does n	ta from # graduates.		e state agency admir	istering the examina	ation. We are
Students Initials:		Date:			
Initial only after you				mation.	
		Federal Stude	ent Loan Debt		
Students at the Dela U.S. Department of	•		federal student loar udents to participate		
Students Initials: Initial only after you	 u have had sufficient	Date: t time to read and u	 nderstand the infor	mation.	
		3	3		



STUDENTS RIGHT TO CANCEL:

The student has the right to cancel and obtain a refund of charges paid through attendance at the first class session, or the seventh day after enrollment, whichever is later. The student has the right to a full refund of all charges if he/she cancels this agreement by submitting a Delancey Street Academy drop or withdrawal form, handed in to the administration office prior to close of business on Monday of the second week of the session.

In addition, the student may withdraw from a course after instruction has started by submitting a drop or withdrawal form and receive a pro-rated refund for the unused portion of the tuition and other refundable charges if the student has completed 60% or less of the instruction. If the student has received federal student financial aid funds, the student is entitled to a refund of monies not paid from federal student financial aid program funds. Refunds will be made within 30 days of cancellation or withdrawal. Students who have completed 60% or less of the period of attendance shall receive a pro-rata refund.

If the student obtains a loan to pay for an educational program, the student will have the responsibility to repay the full amount of the loan plus interest, less the amount of any refund. If the student is eligible for a loan guaranteed by the federal or state government and the student defaults on the loan, both of the following may occur.

- 1. The federal or state government or a loan guarantee agency may take action against the student, including applying any income tax refund to which the person is entitled to reduce the balance owed on the loan; and
- 2. The student may not be eligible for any other federal student financial aid at another institution or other governmental financial assistance until the loan is repaid.

Delancey Street Academy charges no monies in any aspect and no student requires loans, grants or any financing during the duration of the institution. Thus a refund policy does not apply.

Student Name - Print	_
Student Signature	Date
School Official	Date



DEFINITIONS

- "Number of Students Who Began the Program" means the number of students who began a program who were scheduled to complete the program within 100% of the published length within the reporting calendar year and excludes all students who cancelled during the cancellation period.
- "Students Available for Graduation" is the number of students who began the program minus the number of students who have died, been incarcerated, or been called to active military duty.
- "Number of On-time Graduates" is the number of students who completed the program within 100% of the published program length within the reporting calendar year.
- "On-Time Completion Rate" is the number of on-time graduates divided by the number of students available for graduation.
- "150% Graduates" is the number of students who completed the program within 150% of the program length (includes on time graduates).
- "150% Completion Rate" is the number of students who completed the program in the reported calendar year within 150% of the published program length, including ontime graduates, divided by the number of students available for graduation.
- "Graduates Available for Employment" means the number of graduates minus the number of graduates unavailable for employment.
- "Graduates Unavailable for Employment" means the graduates who, after graduation, die, become incarcerated, are called to active military duty, are international students that leave the United States or do not have a visa allowing employment in the United States, or are continuing their education in an accredited or bureau-approved postsecondary institution.
- "Graduates Employed in the Field" means graduates who beginning within six months after a student completes the applicable educational program are gainfully employed, whose employment has been reported, and for whom the institution has documented verification of employment for occupations for which the state requires passing an examination, the six months period begins after the announcement of the examination results for the first examination available after a student completes an applicable educational program.
- "Placement Rate Employed in the Field" is calculated by dividing the number of graduates gainfully employed in the field by the number of graduates available for employment.
- "Number of Graduates Taking Exam" is the number of graduates who took the first available exam in the reported calendar year
- "First Available Exam Date" is the date for the first available exam after a student completed a program.
- "Passage Rate" is calculated by dividing the number of graduates who passed the exam by the number of graduates who took the reported licensing exam.



- "Number Who Passed First Available Exam" is the number of graduates who took and passed the first available licensing exam after completing the program.
- "Salary" is as reported by graduate or graduates employer.
- "No Salary Information Reported" is the number of graduates for whom, after making reasonable attempts, the school was not able to obtain salary information.

Student's Initials: Date:	
Initial only after you have had sufficient tin information.	ne to read and understand the
This fact sheet is filed with the Bureau for Priva any information you may have relating to comp salaries, or license exam passage rates, this fac- calculated pursuant to state law.	pletion rates, placement rates, starting
Any questions a student may have regarding the satisfactorily answered by the institution may be Postsecondary Education at 2535 Capitol Oaks www.bppe.ca.gov, toll-free telephone number (8)	be directed to the Bureau for Private s Drive, Suite 400, Sacramento, CA 95833,
Student Name - Print	
Student Signature	Date
School Official	 Date



SCHOOL PERFORMANCE FACT SHEET

CALENDAR YEARS 2021-2022 Cooking-700 hours

On-Time Completion Rates (Graduation Rates), (Includes data for the two calendar years prior to reporting)

Calendar Year	Number of Students Who Began Program	Students Available for Graduation	Number of On Time Graduates	On-Time Completion Rate
2021	<u>2</u>	<u>2</u>	<u>2</u>	<u>100%</u>
2021	<u>2</u>	<u>2</u>	<u>2</u>	<u>100%</u>

Student's Initials:	Date:
nitial only after	you have had sufficient time to read and understand the information.

Job Placement Rates (Includes data for the two calendar years prior to reporting).

Calendar Year	Number of Students Who Began Program	Number of Graduates	Graduates Available for Employment	Graduates Employed in the Field	Placement Rate % Employed in the Field
2021	<u>2</u>	<u>2</u>	<u>2</u>	<u>2</u>	<u>100%</u>
2022	2	2	2	2	100%

You may obtain from the institution a list of the employment positions determined to be in the field for which a student received education and training through the administrative office at the Delancey Street Office Room 202.

Gainfully Employed Categories

Part—Time vs. Full-Time Employment (Includes data for the two calendar years prior to reporting)

Calendar Year	Graduates Employed in the Field 20-29 hours per week	Graduates Employed in the Field at least 30 hours per week	Total Graduates Employed in the Field
2021	<u>0</u>	<u>2</u>	<u>2</u>
2022	<u>0</u>	<u>2</u>	<u>2</u>



Single Positions vs. Concurrent Aggregated Position

Calendar Year	Graduates Employed in the Field in a Single Position	Graduates Employed in the Field in Concurrent Aggregated Positions	Total Graduates Employed in the Field
2021	<u>2</u>	<u>0</u>	<u>2</u>
2022	<u>2</u>	<u>0</u>	<u>2</u>

Self-Employed / Freelance Positions

Calendar Year	Graduates Employed who are Self- Employed or Working Freelance	Total Graduates Employed in the Field
2021	<u>0</u>	<u>2</u>
2022	<u>0</u>	<u>2</u>

Institutional Employment

Calendar Year	Graduates Employed in the Field who are Employed by the Institution, an Employer Owned by the Institution, or an Employer who Shares Ownership with the Institution	Total Graduates Employed in the Field
2021	<u>0</u>	<u>2</u>
2022	<u>0</u>	<u>2</u>

Student's Initials:	Date:
Initial only after you have had suffici	ent time to read and understand the information.



Salary and Wage Information (includes data for the two calendar years prior to reporting)

Calendar Year	Graduates Available for Employment	Graduates Employed in Field	\$15,000 - \$20,000	\$20,001 - \$25,000	\$25,001 - \$30,000	\$30,001 - \$35,000	Salary Not Reported
2021	2	2	0	0	0	0	3
2022	2	2	0	0	0	0	2

To obtain this list, please ask an institutional representative.							
Students Initials: Date: Initial only after you have had sufficient time to read and understand the information.							
Cost of Education Pr	Cost of Education Program						
Total charges for the program for students completing on time in 2018: \$0 Total charges may be higher for students that do not complete on time.							
Total charges for the Total charges may b							
Students Initials:		Date:					
Initial only after you	ı have had sufficient	time to read and u	nderstand the infor	mation.			
License Examination	n Passage Rates						
	Number of	Number of	Number Who	Number Who			
Calendar Year	Graduates in Calendar Year	Graduates Taking Exam	Passed First Available Exam	Failed First Available Exam	Passage Rate		
2020	0	0	0	0	0		
2021	0	0	0	0	0		
Licensure examination	on passage data is no	ot available from the	e state agency admin	istering the examina	ation. We are		
unable to collect dat	a from # graduates.						
This program does n	ot require passage o	f state examination.					
Students Initials:		Date:					
Initial only after you	ı have had sufficient	time to read and u	nderstand the infor	mation.			
Federal Student Loan Debt							
Students at the Delancey Street Academy are not eligible for federal student loans. This institution does not meet the U.S. Department of Education criteria that would allow its students to participate in federal student aid programs.							
Students Initials: Date: Initial only after you have had sufficient time to read and understand the information.							



STUDENTS RIGHT TO CANCEL:

The student has the right to cancel and obtain a refund of charges paid through attendance at the first class session, or the seventh day after enrollment, whichever is later. The student has the right to a full refund of all charges if he/she cancels this agreement by submitting a Delancey Street Academy drop or withdrawal form, handed in to the administration office prior to close of business on Monday of the second week of the session.

In addition, the student may withdraw from a course after instruction has started by submitting a drop or withdrawal form and receive a pro-rated refund for the unused portion of the tuition and other refundable charges if the student has completed 60% or less of the instruction. If the student has received federal student financial aid funds, the student is entitled to a refund of monies not paid from federal student financial aid program funds. Refunds will be made within 30 days of cancellation or withdrawal. Students who have completed 60% or less of the period of attendance shall receive a pro-rata refund.

If the student obtains a loan to pay for an educational program, the student will have the responsibility to repay the full amount of the loan plus interest, less the amount of any refund. If the student is eligible for a loan guaranteed by the federal or state government and the student defaults on the loan, both of the following may occur.

- 1. The federal or state government or a loan guarantee agency may take action against the student, including applying any income tax refund to which the person is entitled to reduce the balance owed on the loan; and
- 2. The student may not be eligible for any other federal student financial aid at another institution or other governmental financial assistance until the loan is repaid.

Delancey Street Academy charges no monies in any aspect and no student requires loans, grants or any financing during the duration of the institution. Thus a refund policy does not apply.

Student Name - Print	
Student Signature	Date
Calcad Official	D-1-
School Official	Date



DEFINITIONS

- "Number of Students Who Began the Program" means the number of students who began a program who were scheduled to complete the program within 100% of the published length within the reporting calendar year and excludes all students who cancelled during the cancellation period.
- "Students Available for Graduation" is the number of students who began the program minus the number of students who have died, been incarcerated, or been called to active military duty.
- "Number of On-time Graduates" is the number of students who completed the program within 100% of the published program length within the reporting calendar year.
- "On-Time Completion Rate" is the number of on-time graduates divided by the number of students available for graduation.
- "150% Graduates" is the number of students who completed the program within 150% of the program length (includes on time graduates).
- "150% Completion Rate" is the number of students who completed the program in the reported calendar year within 150% of the published program length, including ontime graduates, divided by the number of students available for graduation.
- "Graduates Available for Employment" means the number of graduates minus the number of graduates unavailable for employment.
- "Graduates Unavailable for Employment" means the graduates who, after graduation, die, become incarcerated, are called to active military duty, are international students that leave the United States or do not have a visa allowing employment in the United States, or are continuing their education in an accredited or bureau-approved postsecondary institution.
- "Graduates Employed in the Field" means graduates who beginning within six months after a student completes the applicable educational program are gainfully employed, whose employment has been reported, and for whom the institution has documented verification of employment for occupations for which the state requires passing an examination, the six months period begins after the announcement of the examination results for the first examination available after a student completes an applicable educational program.
- "Placement Rate Employed in the Field" is calculated by dividing the number of graduates gainfully employed in the field by the number of graduates available for employment.
- "Number of Graduates Taking Exam" is the number of graduates who took the first available exam in the reported calendar year
- "First Available Exam Date" is the date for the first available exam after a student completed a program.
- "Passage Rate" is calculated by dividing the number of graduates who passed the exam by the number of graduates who took the reported licensing exam.



- "Number Who Passed First Available Exam" is the number of graduates who took and passed the first available licensing exam after completing the program.
- "Salary" is as reported by graduate or graduates employer.
- "No Salary Information Reported" is the number of graduates for whom, after making reasonable attempts, the school was not able to obtain salary information.

Student's Initials: Da	ate:
Initial only after you have had sinformation.	sufficient time to read and understand the
any information you may have rel	areau for Private Postsecondary Education. Regardless of ating to completion rates, placement rates, starting rates, this fact sheet contains the information as
satisfactorily answered by the ins Postsecondary Education at 2535	e regarding this fact sheet that have not been titution may be directed to the Bureau for Private Capitol Oaks Drive, Suite 400, Sacramento, CA 95833, one number (888) 370-7589 or by fax (916) 263-1897.
Student Name - Print	
Student Signature	 Date
School Official	



SCHOOL PERFORMANCE FACT SHEET

CALENDAR YEARS 2021-2022 Landscape Gardeningl-400 hours

On-Time Completion Rates (Graduation Rates), (Includes data for the two calendar years prior to reporting)

Calendar Year	Number of Students Who Began Program	Students Available for Graduation	Number of On Time Graduates	On-Time Completion Rate
2021	<u>0</u>	<u>0</u>	<u>0</u>	<u>0</u>
2022	1	1	1	100

Student's Initials: _	Date:	
Initial only after you	have had sufficient time to read and understand the information.	

Job Placement Rates (Includes data for the two calendar years prior to reporting).

Calendar Year	Number of Students Who Began Program	Number of Graduates	Graduates Available for Employment	Graduates Employed in the Field	Placement Rate % Employed in the Field
2021	<u>0</u>	<u>0</u>	<u>0</u>	<u>0</u>	<u>0</u>
2022	1	1	1	1	<u>100</u>

You may obtain from the institution a list of the employment positions determined to be in the field for which a student received education and training through the administrative office at the Delancey Street Office Room 202.

Gainfully Employed Categories

Part—Time vs. Full-Time Employment (Includes data for the two calendar years prior to reporting)

Calendar Year	Graduates Employed in the Field 20-29 hours per week	Graduates Employed in the Field at least 30 hours per week	Total Graduates Employed in the Field
2021	<u>0</u>	<u>0</u>	<u>0</u>
2022	<u>0</u>	<u>0</u>	<u>1</u>



Single Positions vs. Concurrent Aggregated Position

Calendar Year	Graduates Employed in the Field in a Single Position	Graduates Employed in the Field in Concurrent Aggregated Positions	Total Graduates Employed in the Field
2021	<u>0</u>	<u>0</u>	<u>0</u>
2022	<u>1</u>	<u>0</u>	<u>1</u>

Self-Employed / Freelance Positions

Calendar Year	Graduates Employed who are Self- Employed or Working Freelance	Total Graduates Employed in the Field
2021	<u>0</u>	<u>0</u>
2022	1	<u>0</u>

Institutional Employment

Calendar Year	Graduates Employed in the Field who are Employed by the Institution, an Employer Owned by the Institution, or an Employer who Shares Ownership with the Institution	Total Graduates Employed in the Field
2021	<u>0</u>	<u>0</u>
2022	<u>0</u>	1

Student's Initials:	Date:
Initial only after you have had suffici	ent time to read and understand the information.



Salary and Wage Information (includes data for the two calendar years prior to reporting)

Calendar Year	Graduates Available for Employment	Graduates Employed in Field	\$15,000 - \$20,000	\$20,001 - \$25,000	\$25,001 - \$30,000	\$30,001 - \$35,000	Salary Not Reported
2021	0	0	0	0	0	0	0
2022	0	0	0	0	0	0	1

A list of sources used to substantiate salary disclosures is available from the school. To obtain this list, please ask an institutional representative.							
Students Initials: Date: Initial only after you have had sufficient time to read and understand the information.							
Cost of Education Pr	<u>rogram</u>						
Total charges for the Total charges may be	. •						
Total charges for the Total charges may be							
Students Initials: Initial only after you		Date: time to read and u		mation.			
License Examination	n Passage Rates						
	Number of	Number of	Number Who	Number Who			
Calendar Year	Graduates in	Graduates	Passed First	Failed First	Passage Rate		
2021	Calendar Year	Taking Exam	Available Exam	Available Exam			
2021	0	0	0	0	0		
2021 Licensure examination	ŭ	•		ŭ	-		
unable to collect dat		ot available from the	e state agency aurili	iisteriiig tile examina	ation. We are		
This program does n	-	f state evamination					
Tilis program does n	ot require passage o	i state examination.	•				
Students Initials:		Date:					
Initial only after you	ı have had sufficient	time to read and u	nderstand the infori	mation.			
<u>Federal Student Loan Debt</u>							
Students at the Delancey Street Academy are not eligible for federal student loans. This institution does not meet the U.S. Department of Education criteria that would allow its students to participate in federal student aid programs.							
Students Initials: Date: Initial only after you have had sufficient time to read and understand the information							





STUDENTS RIGHT TO CANCEL:

The student has the right to cancel and obtain a refund of charges paid through attendance at the first class session, or the seventh day after enrollment, whichever is later. The student has the right to a full refund of all charges if he/she cancels this agreement by submitting a Delancey Street Academy drop or withdrawal form, handed in to the administration office prior to close of business on Monday of the second week of the session.

In addition, the student may withdraw from a course after instruction has started by submitting a drop or withdrawal form and receive a pro-rated refund for the unused portion of the tuition and other refundable charges if the student has completed 60% or less of the instruction. If the student has received federal student financial aid funds, the student is entitled to a refund of monies not paid from federal student financial aid program funds. Refunds will be made within 30 days of cancellation or withdrawal. Students who have completed 60% or less of the period of attendance shall receive a pro-rata refund.

If the student obtains a loan to pay for an educational program, the student will have the responsibility to repay the full amount of the loan plus interest, less the amount of any refund. If the student is eligible for a loan guaranteed by the federal or state government and the student defaults on the loan, both of the following may occur.

- 1. The federal or state government or a loan guarantee agency may take action against the student, including applying any income tax refund to which the person is entitled to reduce the balance owed on the loan; and
- 2. The student may not be eligible for any other federal student financial aid at another institution or other governmental financial assistance until the loan is repaid.

Delancey Street Academy charges no monies in any aspect and no student requires loans, grants or any financing during the duration of the institution. Thus a refund policy does not apply.

Student Name - Print	_	
Student Signature	Date	
School Official		



DEFINITIONS

- "Number of Students Who Began the Program" means the number of students who began a program who were scheduled to complete the program within 100% of the published length within the reporting calendar year and excludes all students who cancelled during the cancellation period.
- "Students Available for Graduation" is the number of students who began the program minus the number of students who have died, been incarcerated, or been called to active military duty.
- "Number of On-time Graduates" is the number of students who completed the program within 100% of the published program length within the reporting calendar year.
- "On-Time Completion Rate" is the number of on-time graduates divided by the number of students available for graduation.
- "150% Graduates" is the number of students who completed the program within 150% of the program length (includes on time graduates).
- "150% Completion Rate" is the number of students who completed the program in the reported calendar year within 150% of the published program length, including ontime graduates, divided by the number of students available for graduation.
- "Graduates Available for Employment" means the number of graduates minus the number of graduates unavailable for employment.
- "Graduates Unavailable for Employment" means the graduates who, after graduation, die, become incarcerated, are called to active military duty, are international students that leave the United States or do not have a visa allowing employment in the United States, or are continuing their education in an accredited or bureau-approved postsecondary institution.
- "Graduates Employed in the Field" means graduates who beginning within six months after a student completes the applicable educational program are gainfully employed, whose employment has been reported, and for whom the institution has documented verification of employment for occupations for which the state requires passing an examination, the six months period begins after the announcement of the examination results for the first examination available after a student completes an applicable educational program.
- "Placement Rate Employed in the Field" is calculated by dividing the number of graduates gainfully employed in the field by the number of graduates available for employment.
- "Number of Graduates Taking Exam" is the number of graduates who took the first available exam in the reported calendar year
- "First Available Exam Date" is the date for the first available exam after a student completed a program.
- "Passage Rate" is calculated by dividing the number of graduates who passed the exam by the number of graduates who took the reported licensing exam.



- "Number Who Passed First Available Exam" is the number of graduates who took and passed the first available licensing exam after completing the program.
- "Salary" is as reported by graduate or graduates employer.
- "No Salary Information Reported" is the number of graduates for whom, after making reasonable attempts, the school was not able to obtain salary information.

Student's Initials: Date:	
Initial only after you have had sufficient tin information.	ne to read and understand the
This fact sheet is filed with the Bureau for Priva any information you may have relating to comp salaries, or license exam passage rates, this fac- calculated pursuant to state law.	pletion rates, placement rates, starting
Any questions a student may have regarding the satisfactorily answered by the institution may be Postsecondary Education at 2535 Capitol Oaks www.bppe.ca.gov, toll-free telephone number (8)	be directed to the Bureau for Private s Drive, Suite 400, Sacramento, CA 95833,
Student Name - Print	
Student Signature	Date
School Official	 Date



SCHOOL PERFORMANCE FACT SHEET

CALENDAR YEARS 2021-2022
Truck Driver Training -400 hours

On-Time Completion Rates (Graduation Rates), (Includes data for the two calendar years prior to reporting)

Calendar Year	Number of Students Who Began Program	Students Available for Graduation	Number of On Time Graduates	On-Time Completion Rate
2021	<u>1</u>	<u>1</u>	<u>1</u>	<u>100%</u>
2022	<u>2</u>	<u>2</u>	<u>2</u>	<u>100%</u>

Student's Initials: _	Date:
Initial only after you	have had sufficient time to read and understand the information.

Job Placement Rates (Includes data for the two calendar years prior to reporting).

Calendar Year	Number of Students Who Began Program	Number of Graduates	Graduates Available for Employment	Graduates Employed in the Field	Placement Rate % Employed in the Field
2021	<u>1</u>	<u>1</u>	<u>1</u>	<u>1</u>	<u>100%</u>
2022		2	2	2	100%

You may obtain from the institution a list of the employment positions determined to be in the field for which a student received education and training through the administrative office at the Delancey Street Office Room 202.

Gainfully Employed Categories

Part—Time vs. Full-Time Employment (Includes data for the two calendar years prior to reporting)

Calendar Year	Graduates Employed in the Field 20-29 hours per week	Graduates Employed in the Field at least 30 hours per week	Total Graduates Employed in the Field
2021	<u>o</u>	<u>1</u>	<u>1</u>
2022	<u>0</u>	<u>2</u>	<u>2</u>



Single Positions vs. Concurrent Aggregated Position

Calendar Year	Graduates Employed in the Field in a Single Position	Graduates Employed in the Field in Concurrent Aggregated Positions	Total Graduates Employed in the Field
2021	<u>1</u>	<u>0</u>	<u>1</u>
2022	<u>2</u>	<u>0</u>	<u>2</u>

Self-Employed / Freelance Positions

Calendar Year	Graduates Employed who are Self- Employed or Working Freelance	Total Graduates Employed in the Field
2021	<u>0</u>	<u>1</u>
2022	<u>0</u>	<u>2</u>

Institutional Employment

Calendar Year	Graduates Employed in the Field who are Employed by the Institution, an Employer Owned by the Institution, or an Employer who Shares Ownership with the Institution	Total Graduates Employed in the Field
2021	<u>0</u>	<u>1</u>
2022	<u>0</u>	<u>2</u>

Student's Initials:	Date:
Initial only after you have had sufficie	ent time to read and understand the information



Salary and Wage Information (includes data for the two calendar years prior to reporting)

Calendar Year	Graduates Available for Employment	Graduates Employed in Field	\$15,000 - \$20,000	\$20,001 - \$25,000	\$25,001 - \$30,000	\$30,001 - \$35,000	\$50,001- \$55,000	Salary Not Reported
2021	1	1	0	0	0	0	0	0
2022	2	2	0	0	0	0	0	2

A list of sources used	d to substantiate sala	ary disclosures is ava	ailable from the scho	ol.	
To obtain this list, pl	ease ask an institution	onal representative.			
Students Initials:		Date:			
Initial only after you	ı have had sufficient	time to read and u	nderstand the infor	mation.	
Cost of Education Pr	<u>rogram</u>				
Total charges for the	e program for studer	its completing on tin	ne in 2020: \$0		
Total charges may be	e higher for students	s that do not comple	ete on time.		
Total charges for the	e program for studer	its completing on tin	me in 2021: \$0		
Total charges may be	e higher for students	s that do not comple	ete on time.		
Students Initials:		Date:			
Initial only after you				mation.	
	_				
License Examination	n Passage Rates				
	Number of	Number of	Number Who	Number Who	
Calendar Year	Graduates in	Graduates	Passed First	Failed First	Passage Rate
2024	Calendar Year	Taking Exam	Available Exam	Available Exam	4000/
2021	<u>1</u>	<u>1</u>	<u>1</u>	<u>0</u>	<u>100%</u>
	2022 <u>2</u> <u>2</u> <u>2</u> <u>0</u> <u>100%</u> icensure examination passage data is not available from the state agency administering the examination. We are				
unable to collect dat		ot available from the	e state agency aurili	iistering the examina	ation. We are
	-				
Students Initials: Initial only after you		Date:		mation	
initial only after you	i nave nau sumciem	. time to read and u	nderstand the infor	mation.	
		<u>Federal Stude</u>	ent Loan Debt		
Students at the Dela	•				
U.S. Department of I	Education criteria th	at would allow its st	udents to participate	e in federal student a	aid programs.
Students Initials:		Date:			
Initial only after you	ı have had sufficient	time to read and u	nderstand the infor	mation.	



STUDENTS RIGHT TO CANCEL:

The student has the right to cancel and obtain a refund of charges paid through attendance at the first class session, or the seventh day after enrollment, whichever is later. The student has the right to a full refund of all charges if he/she cancels this agreement by submitting a Delancey Street Academy drop or withdrawal form, handed in to the administration office prior to close of business on Monday of the second week of the session.

In addition, the student may withdraw from a course after instruction has started by submitting a drop or withdrawal form and receive a pro-rated refund for the unused portion of the tuition and other refundable charges if the student has completed 60% or less of the instruction. If the student has received federal student financial aid funds, the student is entitled to a refund of monies not paid from federal student financial aid program funds. Refunds will be made within 30 days of cancellation or withdrawal. Students who have completed 60% or less of the period of attendance shall receive a pro-rata refund.

If the student obtains a loan to pay for an educational program, the student will have the responsibility to repay the full amount of the loan plus interest, less the amount of any refund. If the student is eligible for a loan guaranteed by the federal or state government and the student defaults on the loan, both of the following may occur.

- 1. The federal or state government or a loan guarantee agency may take action against the student, including applying any income tax refund to which the person is entitled to reduce the balance owed on the loan; and
- 2. The student may not be eligible for any other federal student financial aid at another institution or other governmental financial assistance until the loan is repaid.

Delancey Street Academy charges no monies in any aspect and no student requires loans, grants or any financing during the duration of the institution. Thus a refund policy does not apply.

Student Name - Print	_
Student Signature	Date
School Official	Date



DEFINITIONS

- "Number of Students Who Began the Program" means the number of students who began a program who were scheduled to complete the program within 100% of the published length within the reporting calendar year and excludes all students who cancelled during the cancellation period.
- "Students Available for Graduation" is the number of students who began the program minus the number of students who have died, been incarcerated, or been called to active military duty.
- "Number of On-time Graduates" is the number of students who completed the program within 100% of the published program length within the reporting calendar year.
- "On-Time Completion Rate" is the number of on-time graduates divided by the number of students available for graduation.
- "150% Graduates" is the number of students who completed the program within 150% of the program length (includes on time graduates).
- "150% Completion Rate" is the number of students who completed the program in the reported calendar year within 150% of the published program length, including ontime graduates, divided by the number of students available for graduation.
- "Graduates Available for Employment" means the number of graduates minus the number of graduates unavailable for employment.
- "Graduates Unavailable for Employment" means the graduates who, after graduation, die, become incarcerated, are called to active military duty, are international students that leave the United States or do not have a visa allowing employment in the United States, or are continuing their education in an accredited or bureau-approved postsecondary institution.
- "Graduates Employed in the Field" means graduates who beginning within six months after a student completes the applicable educational program are gainfully employed, whose employment has been reported, and for whom the institution has documented verification of employment for occupations for which the state requires passing an examination, the six months period begins after the announcement of the examination results for the first examination available after a student completes an applicable educational program.
- "Placement Rate Employed in the Field" is calculated by dividing the number of graduates gainfully employed in the field by the number of graduates available for employment.
- "Number of Graduates Taking Exam" is the number of graduates who took the first available exam in the reported calendar year
- "First Available Exam Date" is the date for the first available exam after a student completed a program.
- "Passage Rate" is calculated by dividing the number of graduates who passed the exam by the number of graduates who took the reported licensing exam.



- "Number Who Passed First Available Exam" is the number of graduates who took and passed the first available licensing exam after completing the program.
- "Salary" is as reported by graduate or graduates employer.
- "No Salary Information Reported" is the number of graduates for whom, after making reasonable attempts, the school was not able to obtain salary information.

Student's Initials: Date: Initial only after you have had sufficient information.	at time to read and understand the
	Private Postsecondary Education. Regardless of completion rates, placement rates, starting is fact sheet contains the information as
ž	
Student Name - Print	_
Student Signature	Date
School Official	 Date



SCHOOL PERFORMANCE FACT SHEET

CALENDAR YEARS 2021-2022 Automobile Mechanics-700 hours

On-Time Completion Rates (Graduation Rates), (Includes data for the two calendar years prior to reporting)

Calendar Year	Number of Students Who Began Program	Students Available for Graduation	Number of On Time Graduates	On-Time Completion Rate
2021	<u>1</u>	<u>1</u>	<u>1</u>	<u>100%</u>
2022	0	0	0	0

Student's Initials:	Date:
Initial only after you have had sufficient time	to read and understand the information.

Job Placement Rates (Includes data for the two calendar years prior to reporting).

Calendar Year	Number of Students Who Began Program	Number of Graduates	Graduates Available for Employment	Graduates Employed in the Field	Placement Rate % Employed in the Field
2021	<u>1</u>	<u>1</u>	<u>1</u>	<u>1</u>	<u>100%</u>
2022	0	0	0	0	0

You may obtain from the institution a list of the employment positions determined to be in the field for which a student received education and training through the administrative office at the Delancey Street Office Room 202.

Gainfully Employed Categories

Part—Time vs. Full-Time Employment (Includes data for the two calendar years prior to reporting)

Calendar Year	Graduates Employed in the Field 20-29 hours per week	Graduates Employed in the Field at least 30 hours per week	Total Graduates Employed in the Field
2021	<u>0</u>	<u>1</u>	<u>1</u>
2022	<u>0</u>	<u>0</u>	<u>0</u>



Single Positions vs. Concurrent Aggregated Position

Calendar Year	Graduates Employed in the Field in a Single Position	Graduates Employed in the Field in Concurrent Aggregated Positions	Total Graduates Employed in the Field
2021	<u>1</u>	<u>0</u>	<u>1</u>
2022	<u>0</u>	<u>0</u>	<u>0</u>

Self-Employed / Freelance Positions

Calendar Year	Graduates Employed who are Self- Employed or Working Freelance	Total Graduates Employed in the Field
2021	<u>0</u>	<u>1</u>
2022	<u>0</u>	<u>0</u>

Institutional Employment

Calendar Year	Graduates Employed in the Field who are Employed by the Institution, an Employer Owned by the Institution, or an Employer who Shares Ownership with the Institution	Total Graduates Employed in the Field
2021	<u>0</u>	<u>1</u>
2022	<u>0</u>	<u>0</u>

Student's Initial	s:	Date:		
Initial only after	you have had sufficient tim	ne to read and unde	erstand the informatior	١.



Salary and Wage Information (includes data for the two calendar years prior to reporting)

Calendar Year	Graduates Available for Employment	Graduates Employed in Field	\$15,000 - \$20,000	\$20,001 - \$25,000	\$25,001 - \$30,000	\$30,001 - \$35,000	Salary Not Reported
2021	1	1	0	0	0	0	1
2022	0	0	0	0	0	0	0

To obtain this list, pl		•		OI.	
Students Initials: Initial only after you		Date: t time to read and u		mation.	
Cost of Education Pr	<u>rogram</u>				
Total charges for the Total charges may be					
Total charges for the Total charges may be		, -			
Students Initials: Initial only after you		Date: t time to read and u		mation.	
License Examination	n Passage Rates				
Calendar Year	Number of Graduates in Calendar Year	Number of Graduates Taking Exam	Number Who Passed First Available Exam	Number Who Failed First Available Exam	Passage Rate
2021	0	0	0	0	0
2022	0	0	0	0	0
Licensure examination	on passage data is n	ot available from the	e state agency admin	istering the examina	ation. We are
unable to collect dat	a from # graduates.				
This program does n	ot require passage o	of state examination	•		
Students Initials:		Date:			
Initial only after you				mation.	
, ,					
		Federal Stude	ent Loan Debt		
Students at the Dela U.S. Department of I	•	•			
Students Initials:		Date:			
Initial only after you	ı have had sufficient	t time to read and u	nderstand the infor	mation.	



STUDENTS RIGHT TO CANCEL:

The student has the right to cancel and obtain a refund of charges paid through attendance at the first class session, or the seventh day after enrollment, whichever is later. The student has the right to a full refund of all charges if he/she cancels this agreement by submitting a Delancey Street Academy drop or withdrawal form, handed in to the administration office prior to close of business on Monday of the second week of the session.

In addition, the student may withdraw from a course after instruction has started by submitting a drop or withdrawal form and receive a pro-rated refund for the unused portion of the tuition and other refundable charges if the student has completed 60% or less of the instruction. If the student has received federal student financial aid funds, the student is entitled to a refund of monies not paid from federal student financial aid program funds. Refunds will be made within 30 days of cancellation or withdrawal. Students who have completed 60% or less of the period of attendance shall receive a pro-rata refund.

If the student obtains a loan to pay for an educational program, the student will have the responsibility to repay the full amount of the loan plus interest, less the amount of any refund. If the student is eligible for a loan guaranteed by the federal or state government and the student defaults on the loan, both of the following may occur.

- 1. The federal or state government or a loan guarantee agency may take action against the student, including applying any income tax refund to which the person is entitled to reduce the balance owed on the loan; and
- 2. The student may not be eligible for any other federal student financial aid at another institution or other governmental financial assistance until the loan is repaid.

Delancey Street Academy charges no monies in any aspect and no student requires loans, grants or any financing during the duration of the institution. Thus a refund policy does not apply.

Student Name - Print	
Student Signature	Date
Calcad Official	D-1-
School Official	Date



DEFINITIONS

- "Number of Students Who Began the Program" means the number of students who began a program who were scheduled to complete the program within 100% of the published length within the reporting calendar year and excludes all students who cancelled during the cancellation period.
- "Students Available for Graduation" is the number of students who began the program minus the number of students who have died, been incarcerated, or been called to active military duty.
- "Number of On-time Graduates" is the number of students who completed the program within 100% of the published program length within the reporting calendar year.
- "On-Time Completion Rate" is the number of on-time graduates divided by the number of students available for graduation.
- "150% Graduates" is the number of students who completed the program within 150% of the program length (includes on time graduates).
- "150% Completion Rate" is the number of students who completed the program in the reported calendar year within 150% of the published program length, including ontime graduates, divided by the number of students available for graduation.
- "Graduates Available for Employment" means the number of graduates minus the number of graduates unavailable for employment.
- "Graduates Unavailable for Employment" means the graduates who, after graduation, die, become incarcerated, are called to active military duty, are international students that leave the United States or do not have a visa allowing employment in the United States, or are continuing their education in an accredited or bureau-approved postsecondary institution.
- "Graduates Employed in the Field" means graduates who beginning within six months after a student completes the applicable educational program are gainfully employed, whose employment has been reported, and for whom the institution has documented verification of employment for occupations for which the state requires passing an examination, the six months period begins after the announcement of the examination results for the first examination available after a student completes an applicable educational program.
- "Placement Rate Employed in the Field" is calculated by dividing the number of graduates gainfully employed in the field by the number of graduates available for employment.
- "Number of Graduates Taking Exam" is the number of graduates who took the first available exam in the reported calendar year
- "First Available Exam Date" is the date for the first available exam after a student completed a program.
- "Passage Rate" is calculated by dividing the number of graduates who passed the exam by the number of graduates who took the reported licensing exam.



- "Number Who Passed First Available Exam" is the number of graduates who took and passed the first available licensing exam after completing the program.
- "Salary" is as reported by graduate or graduates employer.
- "No Salary Information Reported" is the number of graduates for whom, after making reasonable attempts, the school was not able to obtain salary information.

Student's Initials: Date:	<u></u>
Initial only after you have had sufficient timinformation.	e to read and understand the
This fact sheet is filed with the Bureau for Priva any information you may have relating to comp salaries, or license exam passage rates, this fac calculated pursuant to state law.	letion rates, placement rates, starting
Any questions a student may have regarding the satisfactorily answered by the institution may be Postsecondary Education at 2535 Capitol Oaks www.bppe.ca.gov, toll-free telephone number (8)	be directed to the Bureau for Private Drive, Suite 400, Sacramento, CA 95833,
Student Name - Print	
Student Signature	Date
School Official	 Date



SCHOOL PERFORMANCE FACT SHEET

CALENDAR YEARS 2021-2022 Small Engine Mechanics -400 hours

On-Time Completion Rates (Graduation Rates), (Includes data for the two calendar years prior to reporting)

Calendar Year	Number of Students Who Began Program	Students Available for Graduation	Number of On Time Graduates	On-Time Completion Rate
2021	<u>0</u>	<u>0</u>	<u>0</u>	<u>0</u>
2022	<u>0</u>	<u>0</u>	<u>0</u>	<u>0</u>

Student's Initials:	Date:
Initial only after you have had suf	fficient time to read and understand the information.

Job Placement Rates (Includes data for the two calendar years prior to reporting).

	Number of Students Who	Number of	Graduates Available for	Graduates Employed	Placement Rate %
Calendar Year	Began	Graduates	Employment	in the Field	Employed in
	Program				the Field
2021	<u>0</u>	<u>0</u>	<u>o</u>	<u>0</u>	<u>0</u>
2022	0	0	0	<u>0</u>	0

You may obtain from the institution a list of the employment positions determined to be in the field for which a student received education and training through the administrative office at the Delancey Street Office Room 202.

Gainfully Employed Categories

Part—Time vs. Full-Time Employment (Includes data for the two calendar years prior to reporting)

Calendar Year	Graduates Employed in the Field 20-29 hours per week	Graduates Employed in the Field at least 30 hours per week	Total Graduates Employed in the Field
2021	<u>0</u>	<u>0</u>	<u>0</u>
2022	<u>0</u>	<u>0</u>	<u>0</u>



Single Positions vs. Concurrent Aggregated Position

Calendar Year	Graduates Employed in the Field in a Single Position	Graduates Employed in the Field in Concurrent Aggregated Positions	Total Graduates Employed in the Field
2021	<u>0</u>	<u>0</u>	<u>0</u>
2022	<u>0</u>	<u>0</u>	<u>0</u>

Self-Employed / Freelance Positions

Calendar Year	Graduates Employed who are Self- Employed or Working Freelance	Total Graduates Employed in the Field
2021	<u>0</u>	<u>0</u>
2022	<u>0</u>	<u>0</u>

Institutional Employment

Calendar Year	Graduates Employed in the Field who are Employed by the Institution, an Employer Owned by the Institution, or an Employer who Shares Ownership with the Institution	Total Graduates Employed in the Field
2021	<u>0</u>	<u>0</u>
2022	<u>0</u>	<u>0</u>


Student's Initials:	Date:
Initial only after you have had suffici	ent time to read and understand the information.



Salary and Wage Information (includes data for the two calendar years prior to reporting)

Calendar Year	Graduates Available for Employment	Graduates Employed in Field	\$15,000 - \$20,000	\$20,001 - \$25,000	\$25,001 - \$30,000	\$30,001 - \$35,000	Salary Not Reported
2021	0	0	0	0	0	0	0
2022	0	0	0	0	0	0	0

A list of sources used To obtain this list, pl		•		ool.	
Students Initials: Initial only after you		Date: t time to read and u	 nderstand the infor	mation.	
Cost of Education P	rogram_				
Total charges for the Total charges may b					
Total charges for the Total charges may b					
Students Initials: Initial only after you		Date: t time to read and u		mation.	
License Examination	n Passage Rates				
Calendar Year	Number of Graduates in Calendar Year	Number of Graduates Taking Exam	Number Who Passed First Available Exam	Number Who Failed First Available Exam	Passage Rate
2021	0	0	0	0	0
2022	0	0	0	0	0
Licensure examinati unable to collect dat This program does n	ta from # graduates.		e state agency admir	nistering the examina	ation. We are
Students Initials: Initial only after you	 u have had sufficient	Date: t time to read and u		mation.	
		Federal Stude	ent Loan Debt		
Students at the Dela U.S. Department of	•	-	r federal student load udents to participate		
Students Initials: Initial only after you	 u have had sufficient	Date: t time to read and u		mation.	





STUDENTS RIGHT TO CANCEL:

The student has the right to cancel and obtain a refund of charges paid through attendance at the first class session, or the seventh day after enrollment, whichever is later. The student has the right to a full refund of all charges if he/she cancels this agreement by submitting a Delancey Street Academy drop or withdrawal form, handed in to the administration office prior to close of business on Monday of the second week of the session.

In addition, the student may withdraw from a course after instruction has started by submitting a drop or withdrawal form and receive a pro-rated refund for the unused portion of the tuition and other refundable charges if the student has completed 60% or less of the instruction. If the student has received federal student financial aid funds, the student is entitled to a refund of monies not paid from federal student financial aid program funds. Refunds will be made within 30 days of cancellation or withdrawal. Students who have completed 60% or less of the period of attendance shall receive a pro-rata refund.

If the student obtains a loan to pay for an educational program, the student will have the responsibility to repay the full amount of the loan plus interest, less the amount of any refund. If the student is eligible for a loan guaranteed by the federal or state government and the student defaults on the loan, both of the following may occur.

- 1. The federal or state government or a loan guarantee agency may take action against the student, including applying any income tax refund to which the person is entitled to reduce the balance owed on the loan; and
- 2. The student may not be eligible for any other federal student financial aid at another institution or other governmental financial assistance until the loan is repaid.

Delancey Street Academy charges no monies in any aspect and no student requires loans, grants or any financing during the duration of the institution. Thus a refund policy does not apply.

Student Name - Print	
Student Signature	Date
School Official	



DEFINITIONS

- "Number of Students Who Began the Program" means the number of students who began a program who were scheduled to complete the program within 100% of the published length within the reporting calendar year and excludes all students who cancelled during the cancellation period.
- "Students Available for Graduation" is the number of students who began the program minus the number of students who have died, been incarcerated, or been called to active military duty.
- "Number of On-time Graduates" is the number of students who completed the program within 100% of the published program length within the reporting calendar year.
- "On-Time Completion Rate" is the number of on-time graduates divided by the number of students available for graduation.
- "150% Graduates" is the number of students who completed the program within 150% of the program length (includes on time graduates).
- "150% Completion Rate" is the number of students who completed the program in the reported calendar year within 150% of the published program length, including ontime graduates, divided by the number of students available for graduation.
- "Graduates Available for Employment" means the number of graduates minus the number of graduates unavailable for employment.
- "Graduates Unavailable for Employment" means the graduates who, after graduation, die, become incarcerated, are called to active military duty, are international students that leave the United States or do not have a visa allowing employment in the United States, or are continuing their education in an accredited or bureau-approved postsecondary institution.
- "Graduates Employed in the Field" means graduates who beginning within six months after a student completes the applicable educational program are gainfully employed, whose employment has been reported, and for whom the institution has documented verification of employment for occupations for which the state requires passing an examination, the six months period begins after the announcement of the examination results for the first examination available after a student completes an applicable educational program.
- "Placement Rate Employed in the Field" is calculated by dividing the number of graduates gainfully employed in the field by the number of graduates available for employment.
- "Number of Graduates Taking Exam" is the number of graduates who took the first available exam in the reported calendar year
- "First Available Exam Date" is the date for the first available exam after a student completed a program.
- "Passage Rate" is calculated by dividing the number of graduates who passed the exam by the number of graduates who took the reported licensing exam.



- "Number Who Passed First Available Exam" is the number of graduates who took and passed the first available licensing exam after completing the program.
- "Salary" is as reported by graduate or graduates employer.
- "No Salary Information Reported" is the number of graduates for whom, after making reasonable attempts, the school was not able to obtain salary information.

Student's Initials: Date:	
Initial only after you have had sufficient tin information.	ne to read and understand the
This fact sheet is filed with the Bureau for Priva any information you may have relating to comp salaries, or license exam passage rates, this fac- calculated pursuant to state law.	pletion rates, placement rates, starting
Any questions a student may have regarding the satisfactorily answered by the institution may be Postsecondary Education at 2535 Capitol Oaks www.bppe.ca.gov, toll-free telephone number (8)	be directed to the Bureau for Private s Drive, Suite 400, Sacramento, CA 95833,
Student Name - Print	
Student Signature	Date
School Official	 Date



SCHOOL PERFORMANCE FACT SHEET

CALENDAR YEARS 2021-2022 Van Driver 1-400 hours

On-Time Completion Rates (Graduation Rates), (Includes data for the two calendar years prior to reporting)

Calendar Year	Number of Students Who Began Program	Students Available for Graduation	Number of On Time Graduates	On-Time Completion Rate
2021	<u>0</u>	<u>0</u>	<u>0</u>	<u>0</u>
2022	<u>0</u>	<u>0</u>	<u>0</u>	<u>0</u>

Student's Initials:	Date:
Initial only after	you have had sufficient time to read and understand the information.

Job Placement Rates (Includes data for the two calendar years prior to reporting).

Calendar Year	Number of Students Who Began Program	Number of Graduates	Graduates Available for Employment	Graduates Employed in the Field	Placement Rate % Employed in the Field
2021	<u>0</u>	<u>0</u>	<u>0</u>	<u>0</u>	<u>0</u>
2022	<u>0</u>	<u>0</u>	<u>0</u>	<u>0</u>	<u>0</u>

You may obtain from the institution a list of the employment positions determined to be in the field for which a student received education and training through the administrative office at the Delancey Street Office Room 202.

Gainfully Employed Categories

Part—Time vs. Full-Time Employment (Includes data for the two calendar years prior to reporting)

Calendar Year	Graduates Employed in the Field 20-29 hours per week	Graduates Employed in the Field at least 30 hours per week	Total Graduates Employed in the Field
2021	<u>0</u>	<u>0</u>	<u>0</u>
2022	<u>0</u>	<u>0</u>	<u>0</u>



Single Positions vs. Concurrent Aggregated Position

Calendar Year	Graduates Employed in the Field in a Single Position	Graduates Employed in the Field in Concurrent Aggregated Positions	Total Graduates Employed in the Field
2021	<u>0</u>	<u>0</u>	<u>0</u>
2022	<u>0</u>	<u>0</u>	<u>0</u>

Self-Employed / Freelance Positions

Calendar Year	Graduates Employed who are Self- Employed or Working Freelance	Total Graduates Employed in the Field
2021	<u>0</u>	<u>0</u>
2022	<u>0</u>	<u>0</u>

Institutional Employment

Calendar Year	Graduates Employed in the Field who are Employed by the Institution, an Employer Owned by the Institution, or an Employer who Shares Ownership with the Institution	Total Graduates Employed in the Field
2021	<u>0</u>	<u>0</u>
2022	<u>0</u>	<u>0</u>

Student's Initials:	Date:
Initial only after you have had suffici	ent time to read and understand the information.



Salary and Wage Information (includes data for the two calendar years prior to reporting)

Calendar Year	Graduates Available for Employment	Graduates Employed in Field	\$15,000 - \$20,000	\$20,001 - \$25,000	\$25,001 - \$30,000	\$30,001 - \$35,000	Salary Not Reported
2021	0	0	0	0	0	0	0
2022	0	0	0	0	0	0	0

A list of sources used To obtain this list, pl		•	ailable from the scho	ol.	
Students Initials: Initial only after you		Date: t time to read and u		mation.	
Cost of Education Pr	rogram_				
Total charges for the Total charges may be	. •				
Total charges for the Total charges may be	. •	, -			
Students Initials: Date: Initial only after you have had sufficient time to read and understand the information. <u>License Examination Passage Rates</u>					
Calendar Year	Number of Number Who Number Who Graduates in Graduates Passed First Failed First Passage Rate Calendar Year Taking Exam Available Exam Available Exam				
2021	0	0	0	0	0
2022	0	0	0	0	0
Licensure examination unable to collect date. This program does n	a from # graduates.			istering the examina	ation. We are
Students Initials:		Date:			
Initial only after you				mation.	
		Federal Stude	ent Loan Debt		
Students at the Dela U.S. Department of I	-	-			
Students Initials: Initial only after you	 I have had sufficient	Date: t time to read and u		mation.	



STUDENTS RIGHT TO CANCEL:

The student has the right to cancel and obtain a refund of charges paid through attendance at the first class session, or the seventh day after enrollment, whichever is later. The student has the right to a full refund of all charges if he/she cancels this agreement by submitting a Delancey Street Academy drop or withdrawal form, handed in to the administration office prior to close of business on Monday of the second week of the session.

In addition, the student may withdraw from a course after instruction has started by submitting a drop or withdrawal form and receive a pro-rated refund for the unused portion of the tuition and other refundable charges if the student has completed 60% or less of the instruction. If the student has received federal student financial aid funds, the student is entitled to a refund of monies not paid from federal student financial aid program funds. Refunds will be made within 30 days of cancellation or withdrawal. Students who have completed 60% or less of the period of attendance shall receive a pro-rata refund.

If the student obtains a loan to pay for an educational program, the student will have the responsibility to repay the full amount of the loan plus interest, less the amount of any refund. If the student is eligible for a loan guaranteed by the federal or state government and the student defaults on the loan, both of the following may occur.

- 1. The federal or state government or a loan guarantee agency may take action against the student, including applying any income tax refund to which the person is entitled to reduce the balance owed on the loan; and
- 2. The student may not be eligible for any other federal student financial aid at another institution or other governmental financial assistance until the loan is repaid.

Delancey Street Academy charges no monies in any aspect and no student requires loans, grants or any financing during the duration of the institution. Thus a refund policy does not apply.

Student Name - Print		
Student Signature	Date	
School Official	 Date	



DEFINITIONS

- "Number of Students Who Began the Program" means the number of students who began a program who were scheduled to complete the program within 100% of the published length within the reporting calendar year and excludes all students who cancelled during the cancellation period.
- "Students Available for Graduation" is the number of students who began the program minus the number of students who have died, been incarcerated, or been called to active military duty.
- "Number of On-time Graduates" is the number of students who completed the program within 100% of the published program length within the reporting calendar year.
- "On-Time Completion Rate" is the number of on-time graduates divided by the number of students available for graduation.
- "150% Graduates" is the number of students who completed the program within 150% of the program length (includes on time graduates).
- "150% Completion Rate" is the number of students who completed the program in the reported calendar year within 150% of the published program length, including ontime graduates, divided by the number of students available for graduation.
- "Graduates Available for Employment" means the number of graduates minus the number of graduates unavailable for employment.
- "Graduates Unavailable for Employment" means the graduates who, after graduation, die, become incarcerated, are called to active military duty, are international students that leave the United States or do not have a visa allowing employment in the United States, or are continuing their education in an accredited or bureau-approved postsecondary institution.
- "Graduates Employed in the Field" means graduates who beginning within six months after a student completes the applicable educational program are gainfully employed, whose employment has been reported, and for whom the institution has documented verification of employment for occupations for which the state requires passing an examination, the six months period begins after the announcement of the examination results for the first examination available after a student completes an applicable educational program.
- "Placement Rate Employed in the Field" is calculated by dividing the number of graduates gainfully employed in the field by the number of graduates available for employment.
- "Number of Graduates Taking Exam" is the number of graduates who took the first available exam in the reported calendar year
- "First Available Exam Date" is the date for the first available exam after a student completed a program.
- "Passage Rate" is calculated by dividing the number of graduates who passed the exam by the number of graduates who took the reported licensing exam.



- "Number Who Passed First Available Exam" is the number of graduates who took and passed the first available licensing exam after completing the program.
- "Salary" is as reported by graduate or graduates employer.
- "No Salary Information Reported" is the number of graduates for whom, after making reasonable attempts, the school was not able to obtain salary information.

Student's Initials: Date:	
Initial only after you have had sufficient tin information.	ne to read and understand the
This fact sheet is filed with the Bureau for Priva any information you may have relating to comp salaries, or license exam passage rates, this fac- calculated pursuant to state law.	pletion rates, placement rates, starting
Any questions a student may have regarding the satisfactorily answered by the institution may be Postsecondary Education at 2535 Capitol Oaks www.bppe.ca.gov, toll-free telephone number (8)	be directed to the Bureau for Private s Drive, Suite 400, Sacramento, CA 95833,
Student Name - Print	
Student Signature	Date
School Official	 Date

h

SCHOOL PERFORMANCE FACT SHEET

CALENDAR YEARS 2021-2022 Bookkeeping-700 hours

On-Time Completion Rates (Graduation Rates), (Includes data for the two calendar years prior to reporting)

Calendar Year	Number of Students Who Began Program	Students Available for Graduation	Number of On Time Graduates	On-Time Completion Rate
2021	<u>2</u>	<u>2</u>	<u>2</u>	<u>100%</u>
2022	2	2	2	100%

Student's Initials:	Date:
Initial only after you have had sufficient time t	to read and understand the information.

Job Placement Rates (Includes data for the two calendar years prior to reporting).

Calendar Year	Number of Students Who Began Program	Number of Graduates	Graduates Available for Employment	Graduates Employed in the Field	Placement Rate % Employed in the Field
2021	<u>2</u>	<u>2</u>	<u>2</u>	<u>2</u>	<u>100%</u>
2022	2	2	2	2	100%

You may obtain from the institution a list of the employment positions determined to be in the field for which a student received education and training through the administrative office at the Delancey Street Office Room 202.

Gainfully Employed Categories

Part—Time vs. Full-Time Employment (Includes data for the two calendar years prior to reporting)

Calendar Year	Graduates Employed in the Field 20-29 hours per week	Graduates Employed in the Field at least 30 hours per week	Total Graduates Employed in the Field
2021	<u>0</u>	<u>2</u>	<u>2</u>
2022	<u>0</u>	<u>2</u>	<u>2</u>



Single Positions vs. Concurrent Aggregated Position

Calendar Year	Graduates Employed in the Field in a Single Position	Graduates Employed in the Field in Concurrent Aggregated Positions	Total Graduates Employed in the Field
2021	<u>2</u>	<u>0</u>	<u>2</u>
2022	<u>2</u>	<u>0</u>	<u>2</u>

Self-Employed / Freelance Positions

Calendar Year	Graduates Employed who are Self- Employed or Working Freelance	Total Graduates Employed in the Field
2021	<u>0</u>	<u>2</u>
2022	0	<u>2</u>

Institutional Employment

Calendar Year	Graduates Employed in the Field who are Employed by the Institution, an Employer Owned by the Institution, or an Employer who Shares Ownership with the Institution	Total Graduates Employed in the Field
2021	<u>0</u>	<u>2</u>
2022	<u>0</u>	<u>2</u>

Student's Initials:	Date:
Initial only after you have had sufficie	nt time to read and understand the information.



Salary and Wage Information (includes data for the two calendar years prior to reporting)

Calendar Year	Graduates Available for Employment	Graduates Employed in Field	\$15,000 - \$20,000	\$20,001 - \$25,000	\$25,001 - \$30,000	\$30,001 - \$35,000	\$60,001- \$65,000	Salary Not Reported
2021	2	2	0	0	0	0	1	1
2022	2	2	0	0	0	0	0	2

A list of sources used To obtain this list, pl			ilable from the scho	ol.	
Students Initials: Initial only after you	have had sufficient	Date: time to read and u		mation.	
Cost of Education Pr	ogram_				
Total charges for the Total charges may be					
Total charges for the Total charges may be	-	-			
Students Initials: Initial only after you		Date: time to read and u		mation.	
License Examination	ı Passage Rates				
	Number of	Number of	Number Who	Number Who	
Calendar Year	Graduates in	Graduates	Passed First	Failed First	Passage Rate
	Calendar Year	Taking Exam	Available Exam	Available Exam	
2021	0	0	0	0	0
2022	0	0	0	0	0
Licensure examination unable to collect dat		ot available from the	state agency aumin	istering the examina	ition. We are
This program does n	_	f state evamination			
iiis program does n	ot require passage o	i State examination.	•		
Students Initials:		Date:			
Initial only after you	have had sufficient	time to read and u	nderstand the inform	mation.	
		Federal Stude	ent Loan Debt		
Students at the Dela U.S. Department of I	•	-			
Students Initials: Date: Initial only after you have had sufficient time to read and understand the information					



STUDENTS RIGHT TO CANCEL:

The student has the right to cancel and obtain a refund of charges paid through attendance at the first class session, or the seventh day after enrollment, whichever is later. The student has the right to a full refund of all charges if he/she cancels this agreement by submitting a Delancey Street Academy drop or withdrawal form, handed in to the administration office prior to close of business on Monday of the second week of the session.

In addition, the student may withdraw from a course after instruction has started by submitting a drop or withdrawal form and receive a pro-rated refund for the unused portion of the tuition and other refundable charges if the student has completed 60% or less of the instruction. If the student has received federal student financial aid funds, the student is entitled to a refund of monies not paid from federal student financial aid program funds. Refunds will be made within 30 days of cancellation or withdrawal. Students who have completed 60% or less of the period of attendance shall receive a pro-rata refund.

If the student obtains a loan to pay for an educational program, the student will have the responsibility to repay the full amount of the loan plus interest, less the amount of any refund. If the student is eligible for a loan guaranteed by the federal or state government and the student defaults on the loan, both of the following may occur.

- 1. The federal or state government or a loan guarantee agency may take action against the student, including applying any income tax refund to which the person is entitled to reduce the balance owed on the loan; and
- 2. The student may not be eligible for any other federal student financial aid at another institution or other governmental financial assistance until the loan is repaid.

Delancey Street Academy charges no monies in any aspect and no student requires loans, grants or any financing during the duration of the institution. Thus a refund policy does not apply.

Student Name - Print	
Student Signature	Date
School Official	Date



DEFINITIONS

- "Number of Students Who Began the Program" means the number of students who began a program who were scheduled to complete the program within 100% of the published length within the reporting calendar year and excludes all students who cancelled during the cancellation period.
- "Students Available for Graduation" is the number of students who began the program minus the number of students who have died, been incarcerated, or been called to active military duty.
- "Number of On-time Graduates" is the number of students who completed the program within 100% of the published program length within the reporting calendar year.
- "On-Time Completion Rate" is the number of on-time graduates divided by the number of students available for graduation.
- "150% Graduates" is the number of students who completed the program within 150% of the program length (includes on time graduates).
- "150% Completion Rate" is the number of students who completed the program in the reported calendar year within 150% of the published program length, including ontime graduates, divided by the number of students available for graduation.
- "Graduates Available for Employment" means the number of graduates minus the number of graduates unavailable for employment.
- "Graduates Unavailable for Employment" means the graduates who, after graduation, die, become incarcerated, are called to active military duty, are international students that leave the United States or do not have a visa allowing employment in the United States, or are continuing their education in an accredited or bureau-approved postsecondary institution.
- "Graduates Employed in the Field" means graduates who beginning within six months after a student completes the applicable educational program are gainfully employed, whose employment has been reported, and for whom the institution has documented verification of employment for occupations for which the state requires passing an examination, the six months period begins after the announcement of the examination results for the first examination available after a student completes an applicable educational program.
- "Placement Rate Employed in the Field" is calculated by dividing the number of graduates gainfully employed in the field by the number of graduates available for employment.
- "Number of Graduates Taking Exam" is the number of graduates who took the first available exam in the reported calendar year
- "First Available Exam Date" is the date for the first available exam after a student completed a program.
- "Passage Rate" is calculated by dividing the number of graduates who passed the exam by the number of graduates who took the reported licensing exam.



- "Number Who Passed First Available Exam" is the number of graduates who took and passed the first available licensing exam after completing the program.
- "Salary" is as reported by graduate or graduates employer.
- "No Salary Information Reported" is the number of graduates for whom, after making reasonable attempts, the school was not able to obtain salary information.

Student's Initials: Date:	
Initial only after you have had sufficient tin information.	ne to read and understand the
This fact sheet is filed with the Bureau for Priva any information you may have relating to comp salaries, or license exam passage rates, this fac- calculated pursuant to state law.	pletion rates, placement rates, starting
Any questions a student may have regarding the satisfactorily answered by the institution may be Postsecondary Education at 2535 Capitol Oaks www.bppe.ca.gov, toll-free telephone number (8)	be directed to the Bureau for Private s Drive, Suite 400, Sacramento, CA 95833,
Student Name - Print	
Student Signature	Date
School Official	 Date



SCHOOL PERFORMANCE FACT SHEET

CALENDAR YEARS 2021-2022 Cashiering-400 hours

On-Time Completion Rates (Graduation Rates), (Includes data for the two calendar years prior to reporting)

Calendar Year	Number of Students Who Began Program	Students Available for Graduation	Number of On Time Graduates	On-Time Completion Rate
2021	<u>0</u>	<u>0</u>	<u>0</u>	<u>0</u>
2022	<u>0</u>	<u>0</u>	<u>0</u>	<u>0</u>

Student's Initials:	Date:
Initial only after you have ha	d sufficient time to read and understand the information.

Job Placement Rates (Includes data for the two calendar years prior to reporting).

Calendar Year	Number of Students Who Began Program	Number of Graduates	Graduates Available for Employment	Graduates Employed in the Field	Placement Rate % Employed in the Field
2021	<u>0</u>	<u>0</u>	<u>0</u>	<u>0</u>	<u>0</u>
2022	0	0	0	0	<u>0</u>

You may obtain from the institution a list of the employment positions determined to be in the field for which a student received education and training through the administrative office at the Delancey Street Office Room 000.

Gainfully Employed Categories

Part—Time vs. Full-Time Employment (Includes data for the two calendar years prior to reporting)

Calendar Year	Graduates Employed in the Field 00-09 hours per week	Graduates Employed in the Field at least 30 hours per week	Total Graduates Employed in the Field
2021	<u>0</u>	<u>0</u>	<u>0</u>
2022	<u>0</u>	<u>0</u>	<u>0</u>



Single Positions vs. Concurrent Aggregated Position

Calendar Year	Graduates Employed in the Field in a Single Position	Graduates Employed in the Field in Concurrent Aggregated Positions	Total Graduates Employed in the Field
2021	<u>0</u>	<u>0</u>	<u>0</u>
2022	<u>0</u>	<u>0</u>	<u>0</u>

Self-Employed / Freelance Positions

Calendar Year	Graduates Employed who are Self- Employed or Working Freelance	Total Graduates Employed in the Field
2021	<u>0</u>	<u>0</u>
2022	<u>0</u>	<u>0</u>

Institutional Employment

Calendar Year	Graduates Employed in the Field who are Employed by the Institution, an Employer Owned by the Institution, or an Employer who Shares Ownership with the Institution	Total Graduates Employed in the Field
2021	<u>0</u>	<u>0</u>
2022	<u>0</u>	<u>0</u>

Student's Initials	Date:
Initial only after v	ou have had sufficient time to read and understand the information

Delancey Street Academy

600 The Embarcadero, San Francisco, CA 94107

(415) 957-9800 www.delanceystreetfoundation.org

Salary and Wage Information (includes data for the two calendar years prior to reporting)

Calendar Year	Graduates Available for Employment	Graduates Employed in Field	\$15,000 - \$20,000	\$20,001 - \$25,000	\$25,001 - \$30,000	\$30,001 - \$35,000	Salary Not Reported
2021	0	0	0	0	0	0	0
2022	0	0	0	0	0	0	0

A list of sources used To obtain this list, pl		•	ailable from the scho	ol.	
Students Initials: Initial only after you		Date: t time to read and u		mation.	
Cost of Education Pr	<u>rogram</u>				
Total charges for the Total charges may b		, -			
Total charges for the Total charges may b	. •				
Students Initials: Initial only after you		Date: t time to read and u		mation.	
License Examination	n Passage Rates				
Calendar Year	Number of Graduates in Calendar Year	Number of Graduates Taking Exam	Number Who Passed First Available Exam	Number Who Failed First Available Exam	Passage Rate
2020	0	0	0	0	0
2021	0	0	0	0	0
Licensure examination unable to collect data		ot available from the	e state agency admin	istering the examina	ation. We are
This program does n	-	of state examination			
Students Initials: Initial only after you		Date: time to read and u		mation.	
initial city area yea					
		Federal Stude	ent Loan Debt		
Students at the Dela U.S. Department of	•				
Students Initials: Initial only after you	 I have had sufficient	Date: t time to read and u		nation.	

STUDENTS RIGHT TO CANCEL:

The student has the right to cancel and obtain a refund of charges paid through attendance at the first class session, or the seventh day after enrollment, whichever is later. The student has the right to a full refund of all charges if he/she cancels this agreement by submitting a Delancey Street Academy drop or withdrawal form, handed in to the administration office prior to close of business on Monday of the second week of the session.

In addition, the student may withdraw from a course after instruction has started by submitting a drop or withdrawal form and receive a pro-rated refund for the unused portion of the tuition and other refundable charges if the student has completed 60% or less of the instruction. If the student has received federal student financial aid funds, the student is entitled to a refund of monies not paid from federal student financial aid program funds. Refunds will be made within 30 days of cancellation or withdrawal. Students who have completed 60% or less of the period of attendance shall receive a pro-rata refund.

If the student obtains a loan to pay for an educational program, the student will have the responsibility to repay the full amount of the loan plus interest, less the amount of any refund. If the student is eligible for a loan guaranteed by the federal or state government and the student defaults on the loan, both of the following may occur.

- 1. The federal or state government or a loan guarantee agency may take action against the student, including applying any income tax refund to which the person is entitled to reduce the balance owed on the loan; and
- 2. The student may not be eligible for any other federal student financial aid at another institution or other governmental financial assistance until the loan is repaid.

Delancey Street Academy charges no monies in any aspect and no student requires loans, grants or any financing during the duration of the institution. Thus a refund policy does not apply.

Student Name - Print	
Student Signature	
School Official	

DEFINITIONS



- "Number of Students Who Began the Program" means the number of students who began a program who were scheduled to complete the program within 100% of the published length within the reporting calendar year and excludes all students who cancelled during the cancellation period.
- "Students Available for Graduation" is the number of students who began the program minus the number of students who have died, been incarcerated, or been called to active military duty.
- "Number of On-time Graduates" is the number of students who completed the program within 100% of the published program length within the reporting calendar year.
- "On-Time Completion Rate" is the number of on-time graduates divided by the number of students available for graduation.
- "150% Graduates" is the number of students who completed the program within 150% of the program length (includes on time graduates).
- "150% Completion Rate" is the number of students who completed the program in the reported calendar year within 150% of the published program length, including ontime graduates, divided by the number of students available for graduation.
- "Graduates Available for Employment" means the number of graduates minus the number of graduates unavailable for employment.
- "Graduates Unavailable for Employment" means the graduates who, after graduation, die, become incarcerated, are called to active military duty, are international students that leave the United States or do not have a visa allowing employment in the United States, or are continuing their education in an accredited or bureau-approved postsecondary institution.
- "Graduates Employed in the Field" means graduates who beginning within six months after a student completes the applicable educational program are gainfully employed, whose employment has been reported, and for whom the institution has documented verification of employment for occupations for which the state requires passing an examination, the six months period begins after the announcement of the examination results for the first examination available after a student completes an applicable educational program.
- "Placement Rate Employed in the Field" is calculated by dividing the number of graduates gainfully employed in the field by the number of graduates available for employment.
- "Number of Graduates Taking Exam" is the number of graduates who took the first available exam in the reported calendar year
- "First Available Exam Date" is the date for the first available exam after a student completed a program.
- "Passage Rate" is calculated by dividing the number of graduates who passed the exam by the number of graduates who took the reported licensing exam.



- "Number Who Passed First Available Exam" is the number of graduates who took and passed the first available licensing exam after completing the program.
- "Salary" is as reported by graduate or graduates employer.
- "No Salary Information Reported" is the number of graduates for whom, after making reasonable attempts, the school was not able to obtain salary information.

Student's Initials: Date: Initial only after you have had sufficient information.	t time to read and understand the
This fact sheet is filed with the Bureau for any information you may have relating to o salaries, or license exam passage rates, this calculated pursuant to state law.	1
ž į	
Student Name - Print	-
Student Signature	- Date
School Official	



SCHOOL PERFORMANCE FACT SHEET

CALENDAR YEARS 2021-2022 Clerk Typing Skills-400 hours

On-Time Completion Rates (Graduation Rates), (Includes data for the two calendar years prior to reporting)

Calendar Year	Number of Students Who Began Program	Students Available for Graduation	Number of On Time Graduates	On-Time Completion Rate
2021	<u>0</u>	<u>0</u>	<u>0</u>	<u>100%</u>
2022	0	0	0	0

Student's Initials:	Date:	
Initial only after y	ou have had sufficient time to read and understand the information.	

Job Placement Rates (Includes data for the two calendar years prior to reporting).

Calendar Year	Number of Students Who Began Program	Number of Graduates	Graduates Available for Employment	Graduates Employed in the Field	Placement Rate % Employed in the Field
2021	<u>0</u>	<u>0</u>	<u>0</u>	<u>0</u>	<u>100%</u>
2022	0	0	0	0	0

You may obtain from the institution a list of the employment positions determined to be in the field for which a student received education and training through the administrative office at the Delancey Street Office Room 202.

Gainfully Employed Categories

Part—Time vs. Full-Time Employment (Includes data for the two calendar years prior to reporting)

Calendar Year	Graduates Employed in the Field 20-29 hours per week	Graduates Employed in the Field at least 30 hours per week	Total Graduates Employed in the Field
2021	<u>0</u>	<u>0</u>	<u>0</u>
2022	<u>0</u>	<u>0</u>	<u>0</u>



Single Positions vs. Concurrent Aggregated Position

Calendar Year	Graduates Employed in the Field in a Single Position	Graduates Employed in the Field in Concurrent Aggregated Positions	Total Graduates Employed in the Field
2021	<u>0</u>	<u>0</u>	<u>0</u>
2022	<u>0</u>	<u>0</u>	<u>0</u>

Self-Employed / Freelance Positions

Calendar Year	Graduates Employed who are Self- Employed or Working Freelance	Total Graduates Employed in the Field
2021	<u>0</u>	<u>0</u>
2022	<u>0</u>	<u>0</u>

Institutional Employment

Calendar Year	Graduates Employed in the Field who are Employed by the Institution, an Employer Owned by the Institution, or an Employer who Shares Ownership with the Institution	Total Graduates Employed in the Field
2021	<u>0</u>	<u>0</u>
2022	0	0

Student's Initials:	Date:
Initial only after you have had suffici	ent time to read and understand the information.



Salary and Wage Information (includes data for the two calendar years prior to reporting)

Calendar Year	Graduates Available for Employment	Graduates Employed in Field	\$15,000 - \$20,000	\$20,001 - \$25,000	\$25,001 - \$30,000	\$30,001 - \$35,000	Salary Not Reported
2021	0	0	0	0	0	0	0
2022	0	0	0	0	0	0	0

To obtain this list, pi	ease ask an institution	•	allable from the scho	O		
Students Initials: Date: Initial only after you have had sufficient time to read and understand the information.						
Cost of Education Pr	<u>rogram</u>					
Total charges for the Total charges may b	· -					
Total charges for the Total charges may b						
Students Initials:		Date:				
Initial only after you	ı have had sufficient	time to read and u	nderstand the inforr	mation.		
License Examination	n Passage Rates					
	Number of	Number of	Number Who	Number Who	D D .1.	
Calendar Year	Graduates in	Graduates	Passed First	Failed First	Passage Rate	
	Calendar Year	Taking Exam	Available Exam	Available Exam		
2021	Calendar Year	Taking Exam 0	Available Exam 0	Available Exam 0	0	
2022	0	0	0	0	0	
2022 Licensure examination	0 0 on passage data is no	0	0	0	0	
2022 Licensure examination unable to collect data	0 0 on passage data is no a from # graduates.	0 0 ot available from the	0 0 e state agency admin	0	0	
2022 Licensure examination	0 0 on passage data is no a from # graduates.	0 0 ot available from the	0 0 e state agency admin	0	0	
2022 Licensure examination unable to collect data	0 0 on passage data is no a from # graduates. ot require passage o	0 0 ot available from the	0 0 e state agency admin	0	0	
2022 Licensure examination unable to collect date This program does n	0 0 on passage data is no a from # graduates. ot require passage o	0 0 ot available from the of state examination Date:	0 0 e state agency admin	0 0 istering the examina	0	
2022 Licensure examination unable to collect date This program does not students Initials:	0 0 on passage data is no a from # graduates. ot require passage o	0 0 ot available from the of state examination Date: time to read and u	0 0 e state agency admin	0 0 istering the examina	0	
2022 Licensure examination unable to collect date This program does not students Initials:	0 0 on passage data is not a from # graduates. ot require passage of the passage	0 0 ot available from the of state examination Date: time to read and u Federal Stude y are not eligible for	0 0 e state agency admin	0 0 istering the examina mation. ns. This institution do	0 ation. We are	





STUDENTS RIGHT TO CANCEL:

The student has the right to cancel and obtain a refund of charges paid through attendance at the first class session, or the seventh day after enrollment, whichever is later. The student has the right to a full refund of all charges if he/she cancels this agreement by submitting a Delancey Street Academy drop or withdrawal form, handed in to the administration office prior to close of business on Monday of the second week of the session.

In addition, the student may withdraw from a course after instruction has started by submitting a drop or withdrawal form and receive a pro-rated refund for the unused portion of the tuition and other refundable charges if the student has completed 60% or less of the instruction. If the student has received federal student financial aid funds, the student is entitled to a refund of monies not paid from federal student financial aid program funds. Refunds will be made within 30 days of cancellation or withdrawal. Students who have completed 60% or less of the period of attendance shall receive a pro-rata refund.

If the student obtains a loan to pay for an educational program, the student will have the responsibility to repay the full amount of the loan plus interest, less the amount of any refund. If the student is eligible for a loan guaranteed by the federal or state government and the student defaults on the loan, both of the following may occur.

- 1. The federal or state government or a loan guarantee agency may take action against the student, including applying any income tax refund to which the person is entitled to reduce the balance owed on the loan; and
- 2. The student may not be eligible for any other federal student financial aid at another institution or other governmental financial assistance until the loan is repaid.

Delancey Street Academy charges no monies in any aspect and no student requires loans, grants or any financing during the duration of the institution. Thus a refund policy does not apply.

Student Name - Print	
Student Signature	Date
School Official	



DEFINITIONS

- "Number of Students Who Began the Program" means the number of students who began a program who were scheduled to complete the program within 100% of the published length within the reporting calendar year and excludes all students who cancelled during the cancellation period.
- "Students Available for Graduation" is the number of students who began the program minus the number of students who have died, been incarcerated, or been called to active military duty.
- "Number of On-time Graduates" is the number of students who completed the program within 100% of the published program length within the reporting calendar year.
- "On-Time Completion Rate" is the number of on-time graduates divided by the number of students available for graduation.
- "150% Graduates" is the number of students who completed the program within 150% of the program length (includes on time graduates).
- "150% Completion Rate" is the number of students who completed the program in the reported calendar year within 150% of the published program length, including ontime graduates, divided by the number of students available for graduation.
- "Graduates Available for Employment" means the number of graduates minus the number of graduates unavailable for employment.
- "Graduates Unavailable for Employment" means the graduates who, after graduation, die, become incarcerated, are called to active military duty, are international students that leave the United States or do not have a visa allowing employment in the United States, or are continuing their education in an accredited or bureau-approved postsecondary institution.
- "Graduates Employed in the Field" means graduates who beginning within six months after a student completes the applicable educational program are gainfully employed, whose employment has been reported, and for whom the institution has documented verification of employment for occupations for which the state requires passing an examination, the six months period begins after the announcement of the examination results for the first examination available after a student completes an applicable educational program.
- "Placement Rate Employed in the Field" is calculated by dividing the number of graduates gainfully employed in the field by the number of graduates available for employment.
- "Number of Graduates Taking Exam" is the number of graduates who took the first available exam in the reported calendar year
- "First Available Exam Date" is the date for the first available exam after a student completed a program.
- "Passage Rate" is calculated by dividing the number of graduates who passed the exam by the number of graduates who took the reported licensing exam.



- "Number Who Passed First Available Exam" is the number of graduates who took and passed the first available licensing exam after completing the program.
- "Salary" is as reported by graduate or graduates employer.
- "No Salary Information Reported" is the number of graduates for whom, after making reasonable attempts, the school was not able to obtain salary information.

Student's Initials: Date:	
Initial only after you have had sufficient tin information.	ne to read and understand the
This fact sheet is filed with the Bureau for Priva any information you may have relating to comp salaries, or license exam passage rates, this fac- calculated pursuant to state law.	pletion rates, placement rates, starting
Any questions a student may have regarding the satisfactorily answered by the institution may be Postsecondary Education at 2535 Capitol Oaks www.bppe.ca.gov, toll-free telephone number (8)	be directed to the Bureau for Private s Drive, Suite 400, Sacramento, CA 95833,
Student Name - Print	
Student Signature	Date
School Official	 Date



SCHOOL PERFORMANCE FACT SHEET

CALENDAR YEARS 2021-2022
Culinary Arts & Hospitality-400 hours

On-Time Completion Rates (Graduation Rates), (Includes data for the two calendar years prior to reporting)

Calendar Year	Number of Students Who Began Program	Students Available for Graduation	Number of On Time Graduates	On-Time Completion Rate
2021	<u>9</u>	<u>9</u>	<u>9</u>	<u>100%</u>
2022	<u>14</u>	<u>14</u>	<u>14</u>	<u>100%</u>

Student's Initials:	Date:
Initial only after you have had sufficient time to	o read and understand the information.

Job Placement Rates (Includes data for the two calendar years prior to reporting).

Calendar Year	Number of Students Who Began Program	Number of Graduates	Graduates Available for Employment	Graduates Employed in the Field	Placement Rate % Employed in the Field
2021	<u>9</u>	<u>9</u>	<u>9</u>	<u>9</u>	<u>100%</u>
2022	<u>14</u>	<u>14</u>	14	<u>14</u>	100%

You may obtain from the institution a list of the employment positions determined to be in the field for which a student received education and training through the administrative office at the Delancey Street Office Room 202.

Gainfully Employed Categories

Part—Time vs. Full-Time Employment (Includes data for the two calendar years prior to reporting)

Calendar Year	Graduates Employed in the Field 20-29 hours per week	Graduates Employed in the Field at least 30 hours per week	Total Graduates Employed in the Field
2021	<u>o</u>	<u>9</u>	<u>9</u>
2022	<u>0</u>	<u>14</u>	<u>14</u>



Single Positions vs. Concurrent Aggregated Position

Calendar Year	Graduates Employed in the Field in a Single Position	Graduates Employed in the Field in Concurrent Aggregated Positions	Total Graduates Employed in the Field
2021	<u>9</u>	<u>0</u>	<u>9</u>
2022	<u>14</u>	<u>0</u>	<u>14</u>

Self-Employed / Freelance Positions

Calendar Year	Graduates Employed who are Self- Employed or Working Freelance	Total Graduates Employed in the Field
2021	<u>0</u>	<u>9</u>
2022	<u>0</u>	<u>14</u>

Institutional Employment

Calendar Year	Graduates Employed in the Field who are Employed by the Institution, an Employer Owned by the Institution, or an Employer who Shares Ownership with the Institution	Total Graduates Employed in the Field
2021	<u>0</u>	<u>9</u>
2022	<u>0</u>	<u>14</u>

Student's Initials:	Date:
Initial only after you have had suffici	ent time to read and understand the information.



Salary and Wage Information (includes data for the two calendar years prior to reporting)

Calendar Year	Graduates Available for Employment	Graduates Employed in Field	\$15,000 - \$20,000	\$20,001 - \$25,000	\$25,001 - \$30,000	\$30,001 - \$35,000	\$60,001- \$65,000	Salary Not Reported
2021	9	3	0	0	0	0	1	3
2021	14	9	0	0	0	0	0	9

A list of sources used To obtain this list, pl		•	ailable from the scho	ol.	
Students Initials: Initial only after you		Date: t time to read and u		mation.	
Cost of Education Pr	rogram				
Total charges for the Total charges may b					
Total charges for the Total charges may b	. •				
Students Initials: Initial only after you		Date: t time to read and u		mation.	
License Examination	n Passage Rates				
Calendar Year	Number of Graduates in Calendar Year	Number of Graduates Taking Exam	Number Who Passed First Available Exam	Number Who Failed First Available Exam	Passage Rate
2021	0	0	0	0	0
2022	0	0	0	0	0
Licensure examination passage data is not available from the state agency administering the examination. We are unable to collect data from # graduates. This program does not require passage of state examination.					
Students Initials:		Date:			
Initial only after you	 u have had sufficient			mation.	
		Federal Stude	ent Loan Debt		
Students at the Dela U.S. Department of	•	-			
Students Initials:	Students Initials: Date:				
Initial only after you	ı have had sufficient	t time to read and u	nderstand the infor	mation.	



STUDENTS RIGHT TO CANCEL:

The student has the right to cancel and obtain a refund of charges paid through attendance at the first class session, or the seventh day after enrollment, whichever is later. The student has the right to a full refund of all charges if he/she cancels this agreement by submitting a Delancey Street Academy drop or withdrawal form, handed in to the administration office prior to close of business on Monday of the second week of the session.

In addition, the student may withdraw from a course after instruction has started by submitting a drop or withdrawal form and receive a pro-rated refund for the unused portion of the tuition and other refundable charges if the student has completed 60% or less of the instruction. If the student has received federal student financial aid funds, the student is entitled to a refund of monies not paid from federal student financial aid program funds. Refunds will be made within 30 days of cancellation or withdrawal. Students who have completed 60% or less of the period of attendance shall receive a pro-rata refund.

If the student obtains a loan to pay for an educational program, the student will have the responsibility to repay the full amount of the loan plus interest, less the amount of any refund. If the student is eligible for a loan guaranteed by the federal or state government and the student defaults on the loan, both of the following may occur.

- 1. The federal or state government or a loan guarantee agency may take action against the student, including applying any income tax refund to which the person is entitled to reduce the balance owed on the loan; and
- 2. The student may not be eligible for any other federal student financial aid at another institution or other governmental financial assistance until the loan is repaid.

Delancey Street Academy charges no monies in any aspect and no student requires loans, grants or any financing during the duration of the institution. Thus a refund policy does not apply.

Student Name - Print		
Student Signature	Date	
School Official	Date	



DEFINITIONS

- "Number of Students Who Began the Program" means the number of students who began a program who were scheduled to complete the program within 100% of the published length within the reporting calendar year and excludes all students who cancelled during the cancellation period.
- "Students Available for Graduation" is the number of students who began the program minus the number of students who have died, been incarcerated, or been called to active military duty.
- "Number of On-time Graduates" is the number of students who completed the program within 100% of the published program length within the reporting calendar year.
- "On-Time Completion Rate" is the number of on-time graduates divided by the number of students available for graduation.
- "150% Graduates" is the number of students who completed the program within 150% of the program length (includes on time graduates).
- "150% Completion Rate" is the number of students who completed the program in the reported calendar year within 150% of the published program length, including ontime graduates, divided by the number of students available for graduation.
- "Graduates Available for Employment" means the number of graduates minus the number of graduates unavailable for employment.
- "Graduates Unavailable for Employment" means the graduates who, after graduation, die, become incarcerated, are called to active military duty, are international students that leave the United States or do not have a visa allowing employment in the United States, or are continuing their education in an accredited or bureau-approved postsecondary institution.
- "Graduates Employed in the Field" means graduates who beginning within six months after a student completes the applicable educational program are gainfully employed, whose employment has been reported, and for whom the institution has documented verification of employment for occupations for which the state requires passing an examination, the six months period begins after the announcement of the examination results for the first examination available after a student completes an applicable educational program.
- "Placement Rate Employed in the Field" is calculated by dividing the number of graduates gainfully employed in the field by the number of graduates available for employment.
- "Number of Graduates Taking Exam" is the number of graduates who took the first available exam in the reported calendar year
- "First Available Exam Date" is the date for the first available exam after a student completed a program.
- "Passage Rate" is calculated by dividing the number of graduates who passed the exam by the number of graduates who took the reported licensing exam.



- "Number Who Passed First Available Exam" is the number of graduates who took and passed the first available licensing exam after completing the program.
- "Salary" is as reported by graduate or graduates employer.
- "No Salary Information Reported" is the number of graduates for whom, after making reasonable attempts, the school was not able to obtain salary information.

Student's Initials: Date:	
Initial only after you have had sufficient information.	time to read and understand the
This fact sheet is filed with the Bureau for Pany information you may have relating to consalaries, or license exam passage rates, this calculated pursuant to state law.	_
Any questions a student may have regarding satisfactorily answered by the institution market Postsecondary Education at 2535 Capitol Oa www.bppe.ca.gov, toll-free telephone number	by be directed to the Bureau for Private aks Drive, Suite 400, Sacramento, CA 95833,
Student Name - Print	
Student Signature	 Date
School Official	 Date



SCHOOL PERFORMANCE FACT SHEET

CALENDAR YEARS 2021-2022 Food Service I-400 hours

On-Time Completion Rates (Graduation Rates), (Includes data for the two calendar years prior to reporting)

Calendar Year	Number of Students Who Began Program	Students Available for Graduation	Number of On Time Graduates	On-Time Completion Rate
2021	<u>0</u>	<u>0</u>	<u>0</u>	<u>0</u>
2022	<u>0</u>	0	0	<u>0</u>

Student's Initials:	Date:
Initial only after you have had sufficient	time to read and understand the information.

Job Placement Rates (Includes data for the two calendar years prior to reporting).

Calendar Year	Number of Students Who Began Program	Number of Graduates	Graduates Available for Employment	Graduates Employed in the Field	Placement Rate % Employed in the Field
2021	<u>0</u>	<u>0</u>	<u>0</u>	<u>0</u>	<u>0</u>
2022	<u>0</u>	<u>0</u>	<u>0</u>	<u>0</u>	<u>0</u>

You may obtain from the institution a list of the employment positions determined to be in the field for which a student received education and training through the administrative office at the Delancey Street Office Room 202.

Gainfully Employed Categories

Part—Time vs. Full-Time Employment (Includes data for the two calendar years prior to reporting)

Calendar Year	Graduates Employed in the Field 20-29 hours per week	Graduates Employed in the Field at least 30 hours per week	Total Graduates Employed in the Field
2021	<u>0</u>	<u>0</u>	<u>0</u>
2022	<u>0</u>	<u>0</u>	<u>0</u>



Single Positions vs. Concurrent Aggregated Position

Calendar Year	Graduates Employed in the Field in a Single Position	Graduates Employed in the Field in Concurrent Aggregated Positions	Total Graduates Employed in the Field
2021	<u>0</u>	<u>0</u>	<u>0</u>
2022	<u>0</u>	<u>0</u>	<u>0</u>

Self-Employed / Freelance Positions

Calendar Year	Graduates Employed who are Self- Employed or Working Freelance	Total Graduates Employed in the Field
2021	<u>0</u>	<u>0</u>
2022	<u>0</u>	<u>0</u>

Institutional Employment

Calendar Year	Graduates Employed in the Field who are Employed by the Institution, an Employer Owned by the Institution, or an Employer who Shares Ownership with the Institution	Total Graduates Employed in the Field
2021	<u>0</u>	<u>0</u>
2022	<u>0</u>	<u>0</u>

Student's Initials:	Date:
Initial only after you have had suffici	ent time to read and understand the information.



Salary and Wage Information (includes data for the two calendar years prior to reporting)

Calendar Year	Graduates Available for Employment	Graduates Employed in Field	\$15,000 - \$20,000	\$20,001 - \$25,000	\$25,001 - \$30,000	\$30,001 - \$35,000	Salary Not Reported
2021	0	0	0	0	0	0	0
2022	0	0	0	0	0	0	0

A list of sources used to substantiate salary disclosures is available from the school. To obtain this list, please ask an institutional representative.							
Students Initials: Date: Initial only after you have had sufficient time to read and understand the information.							
Cost of Education Pr	<u>rogram</u>						
Total charges for the program for students completing on time in 2020: \$0 Total charges may be higher for students that do not complete on time.							
Total charges for the Total charges may be	· -	-					
Students Initials: Initial only after you		Date: time to read and u		mation.			
License Examination	<u>License Examination Passage Rates</u>						
	Number of	Number of	Number Who	Number Who			
Calendar Year	Graduates in	Graduates	Passed First	Failed First	Passage Rate		
2021	Calendar Year	Taking Exam	Available Exam	Available Exam	0		
2021	0	0	0	0	0		
Licensure examination	ŭ	<u> </u>	ŭ	ŭ	_		
	unable to collect data from # graduates. This program does not require passage of state examination.						
, -							
Students Initials: Initial only after you		Date:		nation.			
Students Initials:		Date:	 nderstand the inforr	nation.			
Students Initials:	ı have had sufficient	Date: time to read and un Federal Stude y are not eligible for	nderstand the inforrent Loan Debt federal student loar	ns. This institution do			





STUDENTS RIGHT TO CANCEL:

The student has the right to cancel and obtain a refund of charges paid through attendance at the first class session, or the seventh day after enrollment, whichever is later. The student has the right to a full refund of all charges if he/she cancels this agreement by submitting a Delancey Street Academy drop or withdrawal form, handed in to the administration office prior to close of business on Monday of the second week of the session.

In addition, the student may withdraw from a course after instruction has started by submitting a drop or withdrawal form and receive a pro-rated refund for the unused portion of the tuition and other refundable charges if the student has completed 60% or less of the instruction. If the student has received federal student financial aid funds, the student is entitled to a refund of monies not paid from federal student financial aid program funds. Refunds will be made within 30 days of cancellation or withdrawal. Students who have completed 60% or less of the period of attendance shall receive a pro-rata refund.

If the student obtains a loan to pay for an educational program, the student will have the responsibility to repay the full amount of the loan plus interest, less the amount of any refund. If the student is eligible for a loan guaranteed by the federal or state government and the student defaults on the loan, both of the following may occur.

- 1. The federal or state government or a loan guarantee agency may take action against the student, including applying any income tax refund to which the person is entitled to reduce the balance owed on the loan; and
- 2. The student may not be eligible for any other federal student financial aid at another institution or other governmental financial assistance until the loan is repaid.

Delancey Street Academy charges no monies in any aspect and no student requires loans, grants or any financing during the duration of the institution. Thus a refund policy does not apply.

Student Name - Print	_	
Student Signature	Date	
School Official		



DEFINITIONS

- "Number of Students Who Began the Program" means the number of students who began a program who were scheduled to complete the program within 100% of the published length within the reporting calendar year and excludes all students who cancelled during the cancellation period.
- "Students Available for Graduation" is the number of students who began the program minus the number of students who have died, been incarcerated, or been called to active military duty.
- "Number of On-time Graduates" is the number of students who completed the program within 100% of the published program length within the reporting calendar year.
- "On-Time Completion Rate" is the number of on-time graduates divided by the number of students available for graduation.
- "150% Graduates" is the number of students who completed the program within 150% of the program length (includes on time graduates).
- "150% Completion Rate" is the number of students who completed the program in the reported calendar year within 150% of the published program length, including ontime graduates, divided by the number of students available for graduation.
- "Graduates Available for Employment" means the number of graduates minus the number of graduates unavailable for employment.
- "Graduates Unavailable for Employment" means the graduates who, after graduation, die, become incarcerated, are called to active military duty, are international students that leave the United States or do not have a visa allowing employment in the United States, or are continuing their education in an accredited or bureau-approved postsecondary institution.
- "Graduates Employed in the Field" means graduates who beginning within six months after a student completes the applicable educational program are gainfully employed, whose employment has been reported, and for whom the institution has documented verification of employment for occupations for which the state requires passing an examination, the six months period begins after the announcement of the examination results for the first examination available after a student completes an applicable educational program.
- "Placement Rate Employed in the Field" is calculated by dividing the number of graduates gainfully employed in the field by the number of graduates available for employment.
- "Number of Graduates Taking Exam" is the number of graduates who took the first available exam in the reported calendar year
- "First Available Exam Date" is the date for the first available exam after a student completed a program.
- "Passage Rate" is calculated by dividing the number of graduates who passed the exam by the number of graduates who took the reported licensing exam.



Delancey Street Academy 600 The Embarcadero, San Francisco, CA 94107 (415) 957-9800 www.delanceystreetfoundation.org

- "Number Who Passed First Available Exam" is the number of graduates who took and passed the first available licensing exam after completing the program.
- "Salary" is as reported by graduate or graduates employer.
- "No Salary Information Reported" is the number of graduates for whom, after making reasonable attempts, the school was not able to obtain salary information.

Student's Initials: Date:	
Initial only after you have had sufficient tin information.	ne to read and understand the
This fact sheet is filed with the Bureau for Priva any information you may have relating to comp salaries, or license exam passage rates, this fac- calculated pursuant to state law.	pletion rates, placement rates, starting
Any questions a student may have regarding the satisfactorily answered by the institution may be Postsecondary Education at 2535 Capitol Oaks www.bppe.ca.gov, toll-free telephone number (8)	be directed to the Bureau for Private s Drive, Suite 400, Sacramento, CA 95833,
Student Name - Print	
Student Signature	Date
School Official	 Date



SCHOOL PERFORMANCE FACT SHEET

CALENDAR YEARS 2021-2022 Printing & Publishing-700 hours

On-Time Completion Rates (Graduation Rates), (Includes data for the two calendar years prior to reporting)

Calendar Year	Number of Students Who Began Program	Students Available for Graduation	Number of On Time Graduates	On-Time Completion Rate
2021	<u>0</u>	<u>0</u>	<u>0</u>	<u>0</u>
2022	<u>0</u>	<u>0</u>	<u>0</u>	<u>0</u>

Student's Initials:	Date:
Initial only after you have had suffice	cient time to read and understand the information.

Job Placement Rates (Includes data for the two calendar years prior to reporting).

Calendar Year	Number of Students Who Began Program	Number of Graduates	Graduates Available for Employment	Graduates Employed in the Field	Placement Rate % Employed in the Field
2021	<u>0</u>	<u>0</u>	<u>0</u>	<u>0</u>	<u>0</u>
2022	<u>0</u>	<u>0</u>	<u>0</u>	<u>0</u>	<u>0</u>

You may obtain from the institution a list of the employment positions determined to be in the field for which a student received education and training through the administrative office at the Delancey Street Office Room 202.

Gainfully Employed Categories

Part—Time vs. Full-Time Employment (Includes data for the two calendar years prior to reporting)

Calendar Year	Graduates Employed in the Field 20-29 hours per week	Graduates Employed in the Field at least 30 hours per week	Total Graduates Employed in the Field
2021	<u>0</u>	<u>0</u>	<u>0</u>
2022	<u>0</u>	<u>0</u>	<u>0</u>



Single Positions vs. Concurrent Aggregated Position

Calendar Year	Graduates Employed in the Field in a Single Position	Graduates Employed in the Field in Concurrent Aggregated Positions	Total Graduates Employed in the Field
2021	<u>0</u>	<u>0</u>	<u>0</u>
2022	<u>0</u>	<u>0</u>	<u>0</u>

Self-Employed / Freelance Positions

Calendar Year	Graduates Employed who are Self- Employed or Working Freelance	Total Graduates Employed in the Field
2021	<u>0</u>	<u>0</u>
2022	<u>0</u>	<u>0</u>

Institutional Employment

Calendar Year	Graduates Employed in the Field who are Employed by the Institution, an Employer Owned by the Institution, or an Employer who Shares Ownership with the Institution	Total Graduates Employed in the Field
2021	<u>0</u>	<u>0</u>
2022	<u>0</u>	<u>0</u>

Student's Initials:	Date:
Initial only after you have had suffici	ent time to read and understand the information.




Salary and Wage Information (includes data for the two calendar years prior to reporting)

A list of sources used to substantiate salary disclosures is available from the school.

To obtain this list, please ask an institutional representative.

Calendar Year	Graduates Available for Employment	Graduates Employed in Field	\$15,000 - \$20,000	\$20,001 - \$25,000	\$25,001 - \$30,000	\$30,001 - \$35,000	Salary Not Reported
2021	0	0	0	0	0	0	0
2022	0	0	0	0	0	0	0

Students Initials: Date: nitial only after you have had sufficient time to read and understand the information.					
Cost of Education P		t tille to read allu d	nuerstanu the imon	mation.	
Total charges for the Total charges may b	e program for studer				
Total charges for the Total charges may b					
Students Initials: Initial only after you		Date: t time to read and u		mation.	
License Examination	n Passage Rates				
Calendar Year	Number of Graduates in Calendar Year	Number of Graduates Taking Exam	Number Who Passed First Available Exam	Number Who Failed First Available Exam	Passage Rate
2021	Na	Na	Na	Na	Na
2022	Na	Na	Na	Na	Na
Licensure examinati	on passage data is n	ot available from the	state agency admir	istering the examina	ation. We are
unable to collect dat	ta from # graduates.				
This program does n	ot require passage o	of state examination			
Students Initials:		Date:			
Initial only after you				mation.	
		Federal Stude	ent Loan Debt		
Students at the Dela U.S. Department of	incey Street Academ Education criteria th				
Students Initials: Initial only after you		Date: t time to read and u		mation.	
		3	3		





STUDENTS RIGHT TO CANCEL:

The student has the right to cancel and obtain a refund of charges paid through attendance at the first class session, or the seventh day after enrollment, whichever is later. The student has the right to a full refund of all charges if he/she cancels this agreement by submitting a Delancey Street Academy drop or withdrawal form, handed in to the administration office prior to close of business on Monday of the second week of the session.

In addition, the student may withdraw from a course after instruction has started by submitting a drop or withdrawal form and receive a pro-rated refund for the unused portion of the tuition and other refundable charges if the student has completed 60% or less of the instruction. If the student has received federal student financial aid funds, the student is entitled to a refund of monies not paid from federal student financial aid program funds. Refunds will be made within 30 days of cancellation or withdrawal. Students who have completed 60% or less of the period of attendance shall receive a pro-rata refund.

If the student obtains a loan to pay for an educational program, the student will have the responsibility to repay the full amount of the loan plus interest, less the amount of any refund. If the student is eligible for a loan guaranteed by the federal or state government and the student defaults on the loan, both of the following may occur.

- 1. The federal or state government or a loan guarantee agency may take action against the student, including applying any income tax refund to which the person is entitled to reduce the balance owed on the loan; and
- 2. The student may not be eligible for any other federal student financial aid at another institution or other governmental financial assistance until the loan is repaid.

Delancey Street Academy charges no monies in any aspect and no student requires loans, grants or any financing during the duration of the institution. Thus a refund policy does not apply.

Student Name - Print	
Student Signature	Date
School Official	



DEFINITIONS

- "Number of Students Who Began the Program" means the number of students who began a program who were scheduled to complete the program within 100% of the published length within the reporting calendar year and excludes all students who cancelled during the cancellation period.
- "Students Available for Graduation" is the number of students who began the program minus the number of students who have died, been incarcerated, or been called to active military duty.
- "Number of On-time Graduates" is the number of students who completed the program within 100% of the published program length within the reporting calendar year.
- "On-Time Completion Rate" is the number of on-time graduates divided by the number of students available for graduation.
- "150% Graduates" is the number of students who completed the program within 150% of the program length (includes on time graduates).
- "150% Completion Rate" is the number of students who completed the program in the reported calendar year within 150% of the published program length, including ontime graduates, divided by the number of students available for graduation.
- "Graduates Available for Employment" means the number of graduates minus the number of graduates unavailable for employment.
- "Graduates Unavailable for Employment" means the graduates who, after graduation, die, become incarcerated, are called to active military duty, are international students that leave the United States or do not have a visa allowing employment in the United States, or are continuing their education in an accredited or bureau-approved postsecondary institution.
- "Graduates Employed in the Field" means graduates who beginning within six months after a student completes the applicable educational program are gainfully employed, whose employment has been reported, and for whom the institution has documented verification of employment for occupations for which the state requires passing an examination, the six months period begins after the announcement of the examination results for the first examination available after a student completes an applicable educational program.
- "Placement Rate Employed in the Field" is calculated by dividing the number of graduates gainfully employed in the field by the number of graduates available for employment.
- "Number of Graduates Taking Exam" is the number of graduates who took the first available exam in the reported calendar year
- "First Available Exam Date" is the date for the first available exam after a student completed a program.
- "Passage Rate" is calculated by dividing the number of graduates who passed the exam by the number of graduates who took the reported licensing exam.



Delancey Street Academy 600 The Embarcadero, San Francisco, CA 94107 (415) 957-9800 www.delanceystreetfoundation.org

- "Number Who Passed First Available Exam" is the number of graduates who took and passed the first available licensing exam after completing the program.
- "Salary" is as reported by graduate or graduates employer.
- "No Salary Information Reported" is the number of graduates for whom, after making reasonable attempts, the school was not able to obtain salary information.

Student's Initials: Date:	<u></u> _
Initial only after you have had sufficient information.	time to read and understand the
This fact sheet is filed with the Bureau for I any information you may have relating to consularies, or license exam passage rates, this calculated pursuant to state law.	· · · · · · · · · · · · · · · · · · ·
5	_
Student Name - Print	
Student Signature	Date
School Official	 Date



SCHOOL PERFORMANCE FACT SHEET

CALENDAR YEARS 2021-2022 Sales Training-700 hours

On-Time Completion Rates (Graduation Rates), (Includes data for the two calendar years prior to reporting)

Calendar Year	Number of Students Who Began Program	Students Available for Graduation	Number of On Time Graduates	On-Time Completion Rate
2021	<u>0</u>	<u>0</u>	<u>0</u>	<u>0</u>
2022	0	0	0	100%

Student's Initials:	Date:	
Initial only after y	ou have had sufficient time to read and understand the information.	

Job Placement Rates (Includes data for the two calendar years prior to reporting).

Calendar Year	Number of Students Who Began Program	Number of Graduates	Graduates Available for Employment	Graduates Employed in the Field	Placement Rate % Employed in the Field
2020	<u>0</u>	<u>0</u>	<u>0</u>	<u>0</u>	<u>0</u>
2021	0	0	0	0	0

You may obtain from the institution a list of the employment positions determined to be in the field for which a student received education and training through the administrative office at the Delancey Street Office Room 202.

Gainfully Employed Categories

Part—Time vs. Full-Time Employment (Includes data for the two calendar years prior to reporting)

Calendar Year	Graduates Employed in the Field 20-29 hours per week	Graduates Employed in the Field at least 30 hours per week	Total Graduates Employed in the Field
2021	<u>0</u>	<u>0</u>	<u>0</u>
2022	<u>0</u>	<u>0</u>	<u>1</u>



Single Positions vs. Concurrent Aggregated Position

Calendar Year	Graduates Employed in the Field in a Single Position	Graduates Employed in the Field in Concurrent Aggregated Positions	Total Graduates Employed in the Field
2021	<u>0</u>	<u>0</u>	<u>o</u>
2022	<u>0</u>	<u>0</u>	<u>0</u>

Self-Employed / Freelance Positions

Calendar Year	Graduates Employed who are Self- Employed or Working Freelance	Total Graduates Employed in the Field
2021	<u>0</u>	<u>0</u>
2022	<u>0</u>	<u>0</u>

Institutional Employment

Calendar Year	Graduates Employed in the Field who are Employed by the Institution, an Employer Owned by the Institution, or an Employer who Shares Ownership with the Institution	Total Graduates Employed in the Field
2021	<u>0</u>	<u>0</u>
2022	<u>0</u>	<u>0</u>

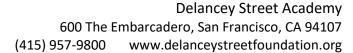
Student's Initials:	Date:
Initial only after you have had sufficient time	e to read and understand the information.



Salary and Wage Information (includes data for the two calendar years prior to reporting)

Calendar Year	Graduates Available for Employment	Graduates Employed in Field	\$15,000 - \$20,000	\$20,001 - \$25,000	\$25,001 - \$30,000	\$30,001 - \$35,000	Salary Not Reported
2021	0	0	0	0	0	0	0
2022	0	0	0	0	0	0	0

A list of sources used To obtain this list, pl		•	ailable from the scho	ol.		
Students Initials: Date: Initial only after you have had sufficient time to read and understand the information.						
Cost of Education Pr	rogram_					
Total charges for the Total charges may b						
Total charges for the Total charges may b	. •					
Students Initials: Initial only after you		Date: t time to read and u		mation.		
License Examination	n Passage Rates					
Calendar Year	Number of Graduates in Calendar Year	Number of Graduates Taking Exam	Number Who Passed First Available Exam	Number Who Failed First Available Exam	Passage Rate	
2021	0	0	0	0	0	
2022	0	0	0	0	0	
Licensure examination unable to collect date. This program does not be a second to the collect date of the collect date.	ta from # graduates.			istering the examina	ation. We are	
Students Initials:		Date:				
Initial only after you	u have had sufficient			mation.		
		Federal Stude	ent Loan Debt			
Students at the Dela U.S. Department of	•	-				
Students Initials:		Date:				
Initial only after you	ı have had sufficient	t time to read and u	nderstand the infor	mation.		





STUDENTS RIGHT TO CANCEL:

The student has the right to cancel and obtain a refund of charges paid through attendance at the first class session, or the seventh day after enrollment, whichever is later. The student has the right to a full refund of all charges if he/she cancels this agreement by submitting a Delancey Street Academy drop or withdrawal form, handed in to the administration office prior to close of business on Monday of the second week of the session.

In addition, the student may withdraw from a course after instruction has started by submitting a drop or withdrawal form and receive a pro-rated refund for the unused portion of the tuition and other refundable charges if the student has completed 60% or less of the instruction. If the student has received federal student financial aid funds, the student is entitled to a refund of monies not paid from federal student financial aid program funds. Refunds will be made within 30 days of cancellation or withdrawal. Students who have completed 60% or less of the period of attendance shall receive a pro-rata refund.

If the student obtains a loan to pay for an educational program, the student will have the responsibility to repay the full amount of the loan plus interest, less the amount of any refund. If the student is eligible for a loan guaranteed by the federal or state government and the student defaults on the loan, both of the following may occur.

- 1. The federal or state government or a loan guarantee agency may take action against the student, including applying any income tax refund to which the person is entitled to reduce the balance owed on the loan; and
- 2. The student may not be eligible for any other federal student financial aid at another institution or other governmental financial assistance until the loan is repaid.

Delancey Street Academy charges no monies in any aspect and no student requires loans, grants or any financing during the duration of the institution. Thus a refund policy does not apply.

Student Name - Print		
Student Signature	 Date	
School Official	 Date	



DEFINITIONS

- "Number of Students Who Began the Program" means the number of students who began a program who were scheduled to complete the program within 100% of the published length within the reporting calendar year and excludes all students who cancelled during the cancellation period.
- "Students Available for Graduation" is the number of students who began the program minus the number of students who have died, been incarcerated, or been called to active military duty.
- "Number of On-time Graduates" is the number of students who completed the program within 100% of the published program length within the reporting calendar year.
- "On-Time Completion Rate" is the number of on-time graduates divided by the number of students available for graduation.
- "150% Graduates" is the number of students who completed the program within 150% of the program length (includes on time graduates).
- "150% Completion Rate" is the number of students who completed the program in the reported calendar year within 150% of the published program length, including ontime graduates, divided by the number of students available for graduation.
- "Graduates Available for Employment" means the number of graduates minus the number of graduates unavailable for employment.
- "Graduates Unavailable for Employment" means the graduates who, after graduation, die, become incarcerated, are called to active military duty, are international students that leave the United States or do not have a visa allowing employment in the United States, or are continuing their education in an accredited or bureau-approved postsecondary institution.
- "Graduates Employed in the Field" means graduates who beginning within six months after a student completes the applicable educational program are gainfully employed, whose employment has been reported, and for whom the institution has documented verification of employment for occupations for which the state requires passing an examination, the six months period begins after the announcement of the examination results for the first examination available after a student completes an applicable educational program.
- "Placement Rate Employed in the Field" is calculated by dividing the number of graduates gainfully employed in the field by the number of graduates available for employment.
- "Number of Graduates Taking Exam" is the number of graduates who took the first available exam in the reported calendar year
- "First Available Exam Date" is the date for the first available exam after a student completed a program.
- "Passage Rate" is calculated by dividing the number of graduates who passed the exam by the number of graduates who took the reported licensing exam.



Delancey Street Academy 600 The Embarcadero, San Francisco, CA 94107 (415) 957-9800 www.delanceystreetfoundation.org

- "Number Who Passed First Available Exam" is the number of graduates who took and passed the first available licensing exam after completing the program.
- "Salary" is as reported by graduate or graduates employer.
- "No Salary Information Reported" is the number of graduates for whom, after making reasonable attempts, the school was not able to obtain salary information.

Student's Initials: D	eate:
Initial only after you have had information.	sufficient time to read and understand the
any information you may have re	ureau for Private Postsecondary Education. Regardless of lating to completion rates, placement rates, starting rates, this fact sheet contains the information as
satisfactorily answered by the ins Postsecondary Education at 2535	re regarding this fact sheet that have not been stitution may be directed to the Bureau for Private 5 Capitol Oaks Drive, Suite 400, Sacramento, CA 95833, one number (888) 370-7589 or by fax (916) 263-1897.
Student Name - Print	
Student Signature	
School Official	 Date



SCHOOL PERFORMANCE FACT SHEET

CALENDAR YEARS 2021-2022 Secretarial Services -700 hours

On-Time Completion Rates (Graduation Rates), (Includes data for the two calendar years prior to reporting)

Calendar Year	Number of Students Who Began Program	Students Available for Graduation	Number of On Time Graduates	On-Time Completion Rate
2021	<u>0</u>	<u>0</u>	<u>0</u>	<u>0</u>
2022	<u>0</u>	<u>0</u>	<u>0</u>	<u>0</u>

Student's Initials	: Date:	
Initial only after	you have had sufficient time to read and understand the information.	

Job Placement Rates (Includes data for the two calendar years prior to reporting).

Calendar Year	Number of Students Who Began Program	Number of Graduates	Graduates Available for Employment	Graduates Employed in the Field	Placement Rate % Employed in the Field
2021	<u>0</u>	<u>0</u>	<u>0</u>	<u>0</u>	<u>0</u>
2022	<u>0</u>	<u>0</u>	<u>0</u>	<u>0</u>	<u>0</u>

You may obtain from the institution a list of the employment positions determined to be in the field for which a student received education and training through the administrative office at the Delancey Street Office Room 202.

Gainfully Employed Categories

Part—Time vs. Full-Time Employment (Includes data for the two calendar years prior to reporting)

Calendar Year	Graduates Employed in the Field 20-29 hours per week	Graduates Employed in the Field at least 30 hours per week	Total Graduates Employed in the Field
2021	<u>0</u>	<u>0</u>	<u>0</u>
2022	<u>0</u>	<u>0</u>	<u>0</u>



Single Positions vs. Concurrent Aggregated Position

Calendar Year	Graduates Employed in the Field in a Single Position	Graduates Employed in the Field in Concurrent Aggregated Positions	Total Graduates Employed in the Field
2021	<u>0</u>	<u>0</u>	<u>0</u>
2022	<u>0</u>	<u>0</u>	<u>0</u>

Self-Employed / Freelance Positions

Calendar Year	Graduates Employed who are Self- Employed or Working Freelance	Total Graduates Employed in the Field
2021	<u>0</u>	<u>0</u>
2022	<u>0</u>	<u>0</u>

Institutional Employment

Calendar Year	Graduates Employed in the Field who are Employed by the Institution, an Employer Owned by the Institution, or an Employer who Shares Ownership with the Institution	Total Graduates Employed in the Field
2021	<u>0</u>	<u>0</u>
2022	0	0

Student's Initials:	Date:
Initial only after you have had suffici	ent time to read and understand the information.



Salary and Wage Information (includes data for the two calendar years prior to reporting)

Calendar Year	Graduates Available for Employment	Graduates Employed in Field	\$15,000 - \$20,000	\$20,001 - \$25,000	\$25,001 - \$30,000	\$30,001 - \$35,000	Salary Not Reported
2021	0	0	0	0	0	0	0
2022	0	0	0	0	0	0	0

A list of sources used to substantiate salary disclosures is available from the school. To obtain this list, please ask an institutional representative.						
Students Initials: Date: Initial only after you have had sufficient time to read and understand the information.						
Cost of Education Pr	ogram_					
Total charges for the Total charges may be	. •	. •	•			
Total charges for the Total charges may be	. •					
Students Initials: Initial only after you		Date: t time to read and u		mation.		
License Examination	Passage Rates					
	Number of	Number of	Number Who	Number Who		
				Failed First		
Calendar Year	Graduates in	Graduates	Passed First	Failed First	Passage Rate	
Calendar Year	Graduates in Calendar Year	Graduates Taking Exam	Passed First Available Exam	Available Exam	Passage Rate	
Calendar Year 2020				1 3111 3 3 1 1 1 3 3	Passage Rate 0	
	Calendar Year	Taking Exam	Available Exam	Available Exam		
2020	Calendar Year 0 0 on passage data is not a from # graduates.	Taking Exam 0 0 ot available from the	Available Exam 0 0 e state agency admir	Available Exam 0 0	0	

Federal Student Loan Debt

Students at the Delancey Street Academy are not eligible for federal student loans. This institution does not meet the U.S. Department of Education criteria that would allow its students to participate in federal student aid programs.



School Official

Delancey Street Academy 600 The Embarcadero, San Francisco, CA 94107 (415) 957-9800 www.delanceystreetfoundation.org


nd understand the information.
of charges paid through attendance at the first class session, or e student has the right to a full refund of all charges if he/she Academy drop or withdrawal form, handed in to the ay of the second week of the session.
ter instruction has started by submitting a drop or withdrawal tion of the tuition and other refundable charges if the student lent has received federal student financial aid funds, the student tudent financial aid program funds. Refunds will be made within we completed 60% or less of the period of attendance shall
rogram, the student will have the responsibility to repay the full refund. If the student is eligible for a loan guaranteed by the the loan, both of the following may occur.
ntee agency may take action against the student, including rson is entitled to reduce the balance owed on the loan; and deral student financial aid at another institution or other is repaid.
ect and no student requires loans, grants or any financing during s not apply.
-
 Date

Date



DEFINITIONS

- "Number of Students Who Began the Program" means the number of students who began a program who were scheduled to complete the program within 100% of the published length within the reporting calendar year and excludes all students who cancelled during the cancellation period.
- "Students Available for Graduation" is the number of students who began the program minus the number of students who have died, been incarcerated, or been called to active military duty.
- "Number of On-time Graduates" is the number of students who completed the program within 100% of the published program length within the reporting calendar year.
- "On-Time Completion Rate" is the number of on-time graduates divided by the number of students available for graduation.
- "150% Graduates" is the number of students who completed the program within 150% of the program length (includes on time graduates).
- "150% Completion Rate" is the number of students who completed the program in the reported calendar year within 150% of the published program length, including ontime graduates, divided by the number of students available for graduation.
- "Graduates Available for Employment" means the number of graduates minus the number of graduates unavailable for employment.
- "Graduates Unavailable for Employment" means the graduates who, after graduation, die, become incarcerated, are called to active military duty, are international students that leave the United States or do not have a visa allowing employment in the United States, or are continuing their education in an accredited or bureau-approved postsecondary institution.
- "Graduates Employed in the Field" means graduates who beginning within six months after a student completes the applicable educational program are gainfully employed, whose employment has been reported, and for whom the institution has documented verification of employment for occupations for which the state requires passing an examination, the six months period begins after the announcement of the examination results for the first examination available after a student completes an applicable educational program.
- "Placement Rate Employed in the Field" is calculated by dividing the number of graduates gainfully employed in the field by the number of graduates available for employment.
- "Number of Graduates Taking Exam" is the number of graduates who took the first available exam in the reported calendar year
- "First Available Exam Date" is the date for the first available exam after a student completed a program.
- "Passage Rate" is calculated by dividing the number of graduates who passed the exam by the number of graduates who took the reported licensing exam.





- "Number Who Passed First Available Exam" is the number of graduates who took and passed the first available licensing exam after completing the program.
- "Salary" is as reported by graduate or graduates employer.
- "No Salary Information Reported" is the number of graduates for whom, after making reasonable attempts, the school was not able to obtain salary information.

Student's Initials: Date:	
Initial only after you have had sufficient information.	ent time to read and understand the
any information you may have relating to	or Private Postsecondary Education. Regardless of completion rates, placement rates, starting this fact sheet contains the information as
Postsecondary Education at 2535 Capito	ding this fact sheet that have not been a may be directed to the Bureau for Private of Oaks Drive, Suite 400, Sacramento, CA 95833, and (888) 370-7589 or by fax (916) 263-1897.
Student Name - Print	
Student Signature	 Date
School Official	 Date