

# SCHOOL PERFORMANCE FACT SHEET CALENDAR YEARS 2021 & 2022

Master of Business Administration (2 Years)

## **On-Time Completion Rates (Graduation Rates)**

Includes data for the two calendar years prior to reporting.

Calendar Year	Number of Students Who Began the Program	Students Available for Graduation	Number of On- Time Graduates	On-Time Completion Rate
2021	41	35	25	61%
2022	26	26	17	65%

Student's Initials:\_\_\_\_Date: \_\_\_\_\_

SOUTHERN STATES UNIVERSITY



### Job Placement Rates (includes data for the two calendar years prior toreporting)

Calendar Year	Number of Students Who Began Program	Number of Graduates	Graduates Available for Employment	Graduates Employed in the Field	Placement Rate % Employed in the Field
2021	41	25	0	0	0
2022	26	17	0	0	0

You may obtain from the institution a list of the employment positions determined to be in the field for which a student received education and training. (careerservices@ssu.edu)

#### <u>Gainfully Employed Categories (includes data for the two calendar years prior to</u> <u>reporting)</u>

## Part-Time vs. Full-Time Employment

Calendar Year	Graduate Employed in the Field 20-29 Hours Per Week	Graduates Employed in the Fieldat Least 30 Hours Per Week	Total Graduates Employed in the Field
2021	0	0	0
2022	0	0	0

#### Single Position vs. Concurrent Aggregated Position

Calendar Year	Graduates Employed in the Field in a Single Position	Graduates Employed in the Field in Concurrent Aggregated Positions	Total Graduates Employed in the Field
2021	0	0	0
2022	0	0	0



## Self-Employed / Freelance Positions

Calendar Year	Graduates Employed who are Self- Employed or Working Freelance	
2021	0	0
2022	0	0

## Institutional Employment

Calendar Year	Graduates Employed in the Field who are Employed by the Institution, an Employer Owned by the Institution, or an Employer who Shares Ownership with the Institution.	Total Graduates Employed in the Field
2021	0	0
2022	0	0

Student's Initials:\_\_\_\_\_Date: \_\_\_\_\_ Initial only after you have had sufficient time to read and understand the information.

This program may result in freelance or self-employment.

- The work available to graduates of this program is usually for freelance or self-employment.
- This type of work may not be consistent.
- The period of employment can range from one day to weeks to several months.
- Hoursworkedinadayorweekmaybemoreorlessthanthetraditional8hourworkdayor40hourworkweek.
- You can expect to spend unpaid time expanding your networks, advertising, promoting your services, or honing your skills.
- Once graduates begin to work freelance or are self-employed, they will be asked to provide documentation that they are employed as such so that they may be counted as placed for our job placement records.
- Students initialing this disclosure understand that either a majority or all of this school's graduates are employed in this manner and understand what comprises this work style.

#### Student's Initials:\_\_\_\_Date: \_



Calendar Year	Number of Graduates in Calendar Year	Number of Graduates Taking Exam	Number Who Passed First Available Exam Exam	Number Who Failed First Available Exam	Passage Rate
2021	N/A	N/A	N/A	N/A	N/A
2022	N/A	N/A	N/A	N/A	N/A

Licensure examination passage rates – NOT APPLICABLE

Student's Initials:\_\_\_\_Date: \_\_\_\_\_



# Salary and Wage Information (includes data for the two calendar years prior to reporting)

## Annual salary and wages reported for graduates employed in the field.

Calendar Year	Graduates Available for Employment	Graduates Employed in Field	-	-	-	<u>-</u> \$50,000	No Salary Information Reported
2021	0	0	0	0	0	0	0
2022	0	0	0	0	0	0	0

A list of sources used to substantiate salary disclosures is available from the school. (careerservices@ssu.edu)

Student's Initials:\_\_\_\_Date: \_\_\_\_

Initial only after you have had sufficient time to read and understand the information.

#### Cost of Educational Program

Total charges for the program for students completing on time in 2021: \$14,261.55 Total charges may be higher for students that do not complete on time.

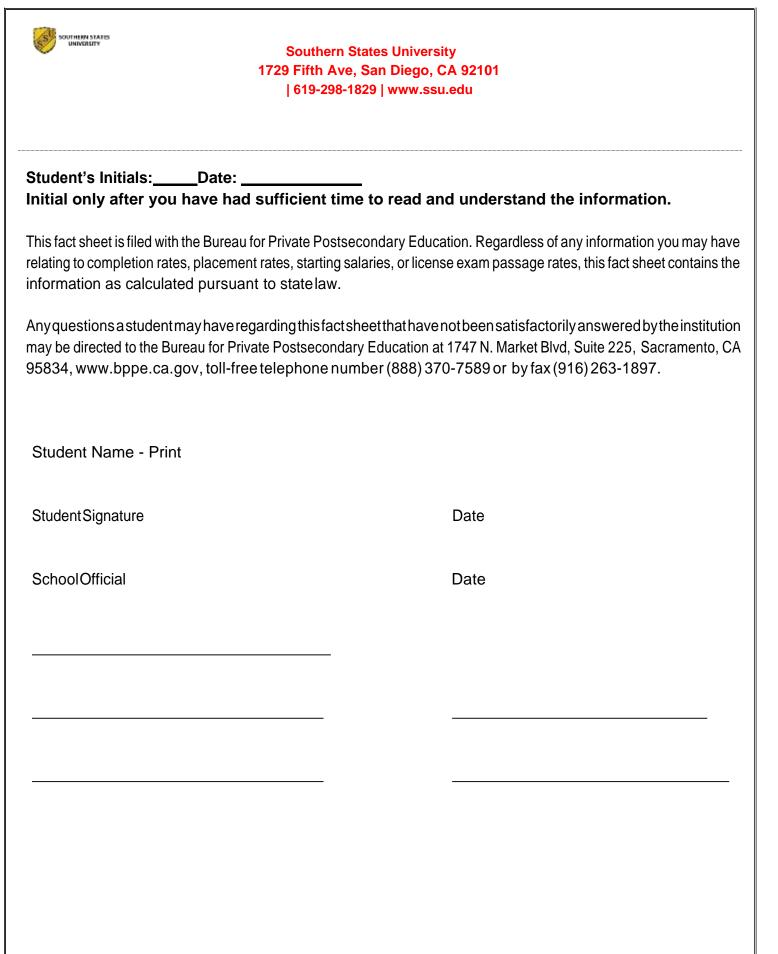
Total charges for the program for students completing on time in 2022: \$14,304.55 Total charges may be higher for students that do not complete on time.

Student's Initials:\_\_\_\_\_Date: \_\_\_\_\_ Initial only after you have had sufficient time to read and understand the information.

# Federal Student Loan Debt

Calendar Year(s)	Most recent three year cohort default rate, as reportedby the United State Department of Education. <sup>1</sup>		Thepercentageof graduates in 2021/22 who took out federal student loans to pay for this program.	The average amount of federal student loan debt of 2021/22 graduates who took out federal student loans at this institution.
2021	0	0	0	0
2022	0	0	0	0

<sup>1</sup>The percentage of students who defaulted on their federal student loans is called the Cohort Default Rate (CDR). It shows the percentage of this school'sstudents who were more than 270 days (9months) behindon their federal student loans within three years of when the first payment was due. This is the most recent CDR reported by the U.S. Department of Education.



Revised: January28,2020 Page 6 of 9



# **Definitions**

- "Number of Students Who Began the Program" means the number of students who began a program who were scheduled to complete the program within 100% of the published program length within the reporting calendar year and excludes all students who cancelled during the cancellation period.
- "Students Available for Graduation" is the number of students who began the program minus the number of students who have died, been incarcerated, or been called to active military duty.
- "Number of On-time Graduates" is the number of students who completed the program within 100% of the published program length within the reporting calendar year.
- "On-time Completion Rate" is the number of on-time graduates divided by the number of students available for graduation.
- "150% Graduates" is the number of students who completed the program within 150% of the program length (includes on-time graduates).
- "150% Completion Rate" is the number of students who completed the program in the reported calendar year within 150% of the published program length, including on-time graduates, divided by the number of students available for graduation.
- "Graduates Available for Employment" means the number of graduates minus the number of graduates unavailable for employment.
- "Graduates Unavailable for Employment" means the graduates who, after graduation, die, become incarcerated, are called to active military duty, are international students that leave the United States or do not have a visa allowing employment in the United States, or are continuing their education in an accredited or bureau-approved postsecondary institution.
- "Graduates Employed in the Field" means graduates who beginning within six months after a student completes the applicable educational program are gainfully employed, whose employment has been reported, and for whom the institution has documented verification of employment. For occupations for which the state requires passing an examination, the sixmonths period begins after the announcement of the examination results for the first examination available after a student completes an applicable educational program.
- "Placement Rate Employed in the Field" is calculated by dividing the number of graduates gainfully employed in the field by the number of graduates available for employment.
- "Number of Graduates Taking Exam" is the number of graduates who took the first available exam in the reported calendar year.



- "FirstAvailableExamDate" is the date for the first available exam after a student completed a program.
- "Passage Rate" is calculated by dividing the number of graduates who passed the exam by the number of graduates who took the reported licensing exam.
- "Number Who Passed First Available Exam" is the number of graduates who took and passed the first available licensing exam after completing the program.
- "Salary" is as reported by graduate or graduate's employer.
- "No Salary Information Reported" is the number of graduates for whom, after making reasonable attempts, the school was not able to obtain salary information.



# STUDENT'S RIGHT TO CANCEL

The student has the right to cancel the Enrollment Agreement and obtain a refund of charges paid for attendance through the first class session or the seventh day after enrollment, whichever is later. To cancel enrollment and/or obtain a refund, the student must provide written notice to the Office of the Registrar. If the student cancels the Agreement, the School will refund any money that s/he has paid, less any deduction for nonrefundable fees, and for any equipment not returned in good condition; within thirty days after his/her Notice of Cancellation is received.

If a student has received federal student financial aid funds, the student is entitled to a refund of moneys not paid from federal student financial aid program funds. SSU does not currently participate in federal aid programs. To cancel enrollment and/or obtain a refund, the student must provide written notice to the Office of Registrar, Southern States University, by mail at 1094 Cudahy Place, Suite 120, San Diego, CA, 92110, or by email at registrar@ssu.edu

Student's Initials:\_\_\_\_\_Date:\_\_\_\_\_Initial only after you have had sufficient time to read and understand the information.



# SCHOOL PERFORMANCE FACT SHEET CALENDAR YEARS 2021 & 2022

Masters of Information Technology (2 Years)

## **On-Time Completion Rates (Graduation Rates)**

Includes data for the two calendar years prior to reporting.

Calendar Year	Number of Students Who Began the Program	Students Available for Graduation	Number of On- Time Graduates	On-Time Completion Rate
2021	13	9	8	88%
2022	12	11	8	73%

Student's Initials: \_\_\_\_\_Date: \_\_\_\_\_



### Job Placement Rates (includes data for the twocalendar years prior toreporting)

Calendar Year	Number of Students Who Began Program	Number of Graduates	Graduates Available for Employment	Graduates Employed in the Field	Placement Rate % Employed in the Field
2021	13	8	0	0	0
2022	12	8	0	0	0

You may obtain from the institution a list of the employment positions determined to be in the field for which a student received education and training. (careerservices@ssu.edu)

#### GainfullyEmployedCategories (includesdataforthetwo calendaryearspriortoreporting)

Calendar Year	Graduate Employed in the Field 20-29 Hours Per Week	Graduates Employed in the Fieldat Least 30Hours Per Week	Total Graduates Employed in the Field
2021	0	0	0
2022	0	0	0

## Part-Time vs. Full-Time Employment

## Single Position vs. Concurrent Aggregated Position

Calendar Year	Graduates Employed in the Field in a Single Position	Graduates Employed in the Field in Concurrent Aggregated Positions	Total Graduates Employed in the Field
2021	0	0	0
2022	0	0	0



## Self-Employed / Freelance Positions

Calendar Year	Graduates Employed who are Self- Employed or Working Freelance	
2021	0	0
2022	0	0

## Institutional Employment

Calendar Year	Graduates Employed in the Field who are Employed by the Institution, an Employer Owned by the Institution, or an Employer who Shares Ownership with the Institution.	Total Graduates Employed in the Field
2021	0	0
2022	0	0

Student's Initials:\_\_\_\_\_Date: \_\_\_\_\_ Initial only after you have had sufficient time to read and understand the information.

This program may result in freelance or self-employment.

- The work available to graduates of this program is usually for freelance or self-employment.
- This type of work may not be consistent.
- The period of employment can range from one day to weeks to several months.
- Hoursworkedinadayorweekmaybemoreorlessthanthetraditional8hourworkdayor40hourworkweek.
- You can expect to spend unpaid time expanding your networks, advertising, promoting your services, or honing your skills.
- Oncegraduatesbegintoworkfreelanceorareself-employed, they will be asked to provide documentation that they are employed assuch so that they may be counted as placed for our job placement records.
- Students initialing this disclosure understand that either a majority or all of this school's graduates are employed in this manner and understand what comprises this work style.

#### Student's Initials:\_\_\_\_Date: \_\_



Calendar Year	Number of Graduates in Calendar Year	Number of Graduates Taking Exam	Number Who Passed First Available Exam Exam	Number Who Failed First Available Exam	Passage Rate
2021	N/A	N/A	N/A	N/A	N/A
2022	N/A	N/A	N/A	N/A	N/A

Licensure examination passage rates – NOT APPLICABLE

Student's Initials:\_\_\_\_Date: \_\_\_\_\_



### Salaryand Wage Information (includes data for the two calendaryears prior toreporting)

#### Annual salary and wages reported for graduates employed in the field.

Calendar Year	Graduates Available for Employment	Graduates Employed in Field	-	-	-	-	NoSalary Information Reported
2021	0	0	0	0	0	0	0
2022	0	0	0	0	0	0	0

A list of sources used to substantiate salary disclosures is available from the school. (careerservices@ssu.edu)

Student's Initials:\_\_\_\_Date: \_\_\_\_

Initial only after you have had sufficient time to read and understand the information.

## **Cost of Educational Program**

Total charges for the program for students completing on time in 2021: \$14,876.40 Total charges may be higher for students that do not complete on time.

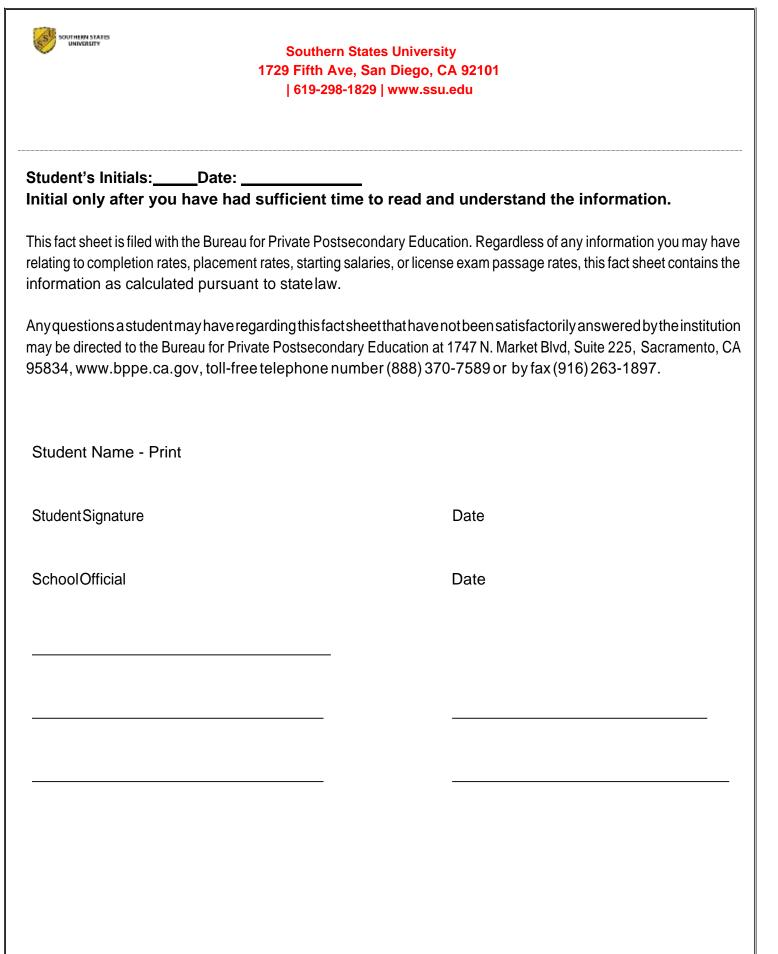
Total charges for the program for students completing on time in 2022: \$16,241.40 Total charges may be higher for students that do not complete on time.

Student's Initials:\_\_\_\_\_Date: \_\_\_\_\_ Initial only after you have had sufficient time to read and understand the information.

## Federal Student Loan Debt

Calendar Year(s)	Most recent three year cohort default rate,as reportedby the United State Department of Education. <sup>1</sup>	The percentage of enrolled students in 2021/22 receiving federal student loans to pay for this program.	Thepercentage of graduates in 2021/22 who took out federal student loans to pay for this program.	The average amount of federal student loan debt of 2021/22 graduates who took out federal student loans at this institution.
2021	0	0	0	0
2022	0	0	0	0

<sup>1</sup>The percentage of students who defaulted on their federal student loans is called the Cohort Default Rate (CDR). It shows the percentage of this school's students who were more than 270 days (9 months) behind on their federal student loans within three years of when the first payment was due. This is the most recent CDR reported by the U.S. Department of Education.



Revised: January28,2020 Page 6 of 9



# **Definitions**

- "Number of Students Who Began the Program" means the number of students who began a program who were scheduled to complete the program within 100% of the published program length within the reporting calendar year and excludes all students who cancelled during the cancellation period.
- "Students Available for Graduation" is the number of students who began the program minus the number of students who have died, been incarcerated, or been called to active military duty.
- "Number of On-time Graduates" is the number of students who completed the program within 100% of the published program length within the reporting calendar year.
- "On-time Completion Rate" is the number of on-time graduates divided by the number of students available for graduation.
- "150% Graduates" is the number of students who completed the program within 150% of the program length (includes on-time graduates).
- "150% Completion Rate" is the number of students who completed the program in the reported calendar year within 150% of the published program length, including on-time graduates, divided by the number of students available for graduation.
- "Graduates Available for Employment" means the number of graduates minus the number of graduates unavailable for employment.
- "Graduates Unavailable for Employment" means the graduates who, after graduation, die, become incarcerated, are called to active military duty, are international students that leave the United States or do not have a visa allowing employment in the United States, or are continuing their education in an accredited or bureau-approved postsecondary institution.
- "Graduates Employed in the Field" means graduates who beginning within six months after a student completes the applicable educational program are gainfully employed, whose employment has been reported, and for whom the institution has documented verification of employment. For occupations for which the state requires passing an examination, the sixmonths period begins after the announcement of the examination results for the first examination available after a student completes an applicable educational program.
- "Placement Rate Employed in the Field" is calculated by dividing the number of graduates gainfully employed in the field by the number of graduates available for employment.
- "Number of Graduates Taking Exam" is the number of graduates who took the first available exam in the reported calendar year.



- "First Available Exam Date" is the date for the first available exama fter as tudent completed a program.
- "Passage Rate" is calculated by dividing the number of graduates who passed the exam by the number of graduates who took the reported licensing exam.
- "Number Who Passed First Available Exam" is the number of graduates who took and passed the first available licensing exam after completing the program.
- "Salary" is as reported by graduate or graduate's employer.
- "No Salary Information Reported" is the number of graduates for whom, after making reasonable attempts, the school was not able to obtain salary information.



# STUDENT'S RIGHT TO CANCEL

The student has the right to cancel the Enrollment Agreement and obtain a refund of charges paid for attendance through the first class session or the seventh day after enrollment, whichever is later. To cancel enrollment and/or obtain a refund, the student must provide written notice to the Office of the Registrar. If the student cancels the Agreement, the School will refund any money that s/he has paid, less any deduction for nonrefundable fees, and for any equipment not returned in good condition; within thirty days after his/her Notice of Cancellation is received.

If a student has received federal student financial aid funds, the student is entitled to a refund of moneys not paid from federal student financial aid program funds. SSU does not currently participate in federal aid programs. To cancel enrollment and/or obtain a refund, the student must provide written notice to the Office of Registrar, Southern States University, by mail at 1094 Cudahy Place, Suite 120, San Diego, CA, 92110, or by email at registrar@ssu.edu

Student's Initials:\_\_\_\_\_Date:\_\_\_\_\_Initial only after you have had sufficient time to read and understand the information.



# SCHOOL PERFORMANCE FACT SHEET CALENDAR YEARS 2021 &2022

**Bachelors in Business Administration (4 Years)** 

## **On-Time Completion Rates (Graduation Rates)**

Includes data for the two calendar years prior to reporting.

Calendar Year	Number of Students Who Began the Program	Students Available for Graduation	Number of On- Time Graduates	On-Time Completion Rate
2021	15	14	2	7%
2022	2	2	1	50%

Student's Initials:\_\_\_\_Date: \_\_\_\_\_



### Job Placement Rates (includes data for the twocalendar years prior toreporting)

Calendar Year	Number of Students Who Began Program	Number of Graduates	Graduates Available for Employment	Graduates Employed in the Field	Placement Rate % Employed in the Field
2021	15	2	0	0	0
2022	2	1	0	0	0

You may obtain from the institution a list of the employment positions determined to be in the field for which a student received education and training. (careerservices@ssu.edu)

## GainfullyEmployedCategories (includesdataforthetwo calendaryearspriortoreporting)

Calendar Year	Graduate Employed in the Field 20-29 Hours Per Week	Graduates Employed in the Fieldat Least 30Hours Per Week	Total Graduates Employed in the Field
2021	0	0	0
2022	0	0	0

## Part-Time vs. Full-Time Employment

# Single Position vs. Concurrent Aggregated Position

Calendar Year	Graduates Employed in the Field in a Single Position	Graduates Employed in the Field in Concurrent Aggregated Positions	Total Graduates Employed in the Field
2021	0	0	0
2022	0	0	0



## Self-Employed / Freelance Positions

Calendar Year	Graduates Employed who are Self- Employed or Working Freelance	
2021	0	0
2022	0	0

## Institutional Employment

Calendar Year	Graduates Employed in the Field who are Employed by the Institution, an Employer Owned by the Institution, or an Employer who Shares Ownership with the Institution.	Total Graduates Employed in the Field
2021	0	0
2022	0	0

Student's Initials:\_\_\_\_\_Date: \_\_\_\_\_ Initial only after you have had sufficient time to read and understand the information.

This program may result in freelance or self-employment.

- The work available to graduates of this program is usually for freelance or self-employment.
- This type of work may not be consistent.
- The period of employment can range from one day to weeks to several months.
- Hoursworkedinadayorweekmaybemoreorlessthanthetraditional8hourworkdayor40hourworkweek.
- You can expect to spend unpaid time expanding your networks, advertising, promoting your services, or honing your skills.
- Oncegraduatesbegintoworkfreelanceorareself-employed,theywillbeasked to provide documentation that they are employed as such so that they may be counted as placed for our job placement records.
- Students initialing this disclosure understand that either a majority or all of this school's graduates are employed in this manner and understand what comprises this work style.

#### Student's Initials:\_\_\_\_Date: \_\_



Calendar Year	Number of Graduates in Calendar Year	Number of Graduates Taking Exam	Number Who Passed First Available Exam Exam	Number Who Failed First Available Exam	Passage Rate
2021	N/A	N/A	N/A	N/A	N/A
2022	N/A	N/A	N/A	N/A	N/A

Licensure examination passage rates – NOT APPLICABLE

Student's Initials:\_\_\_\_Date: \_\_\_\_\_



# Salary and Wage Information (includes data for the two calendar years prior to reporting)

## Annual salary and wages reported for graduates employed in the field.

	Calendar Year	Graduates Available for Employment	Graduates Employed in Field	-	-	-	-	NoSalary Information Reported
	2021	0	0	0	0	0	0	0
ĺ	2022	0	0	0	0	0	0	0

A list of sources used to substantiate salary disclosures is available from the school. (careerservices@ssu.edu)

Student's Initials:\_\_\_\_Date: \_\_\_\_

Initial only after you have had sufficient time to read and understand the information.

## **Cost of Educational Program**

Total charges for the program for students completing on time in 2021: \$28,461.60 Total charges may be higher for students that do not complete on time.

Total charges for the program for students completing on time in 2022: \$31,191.60 Total charges may be higher for students that do not complete on time.

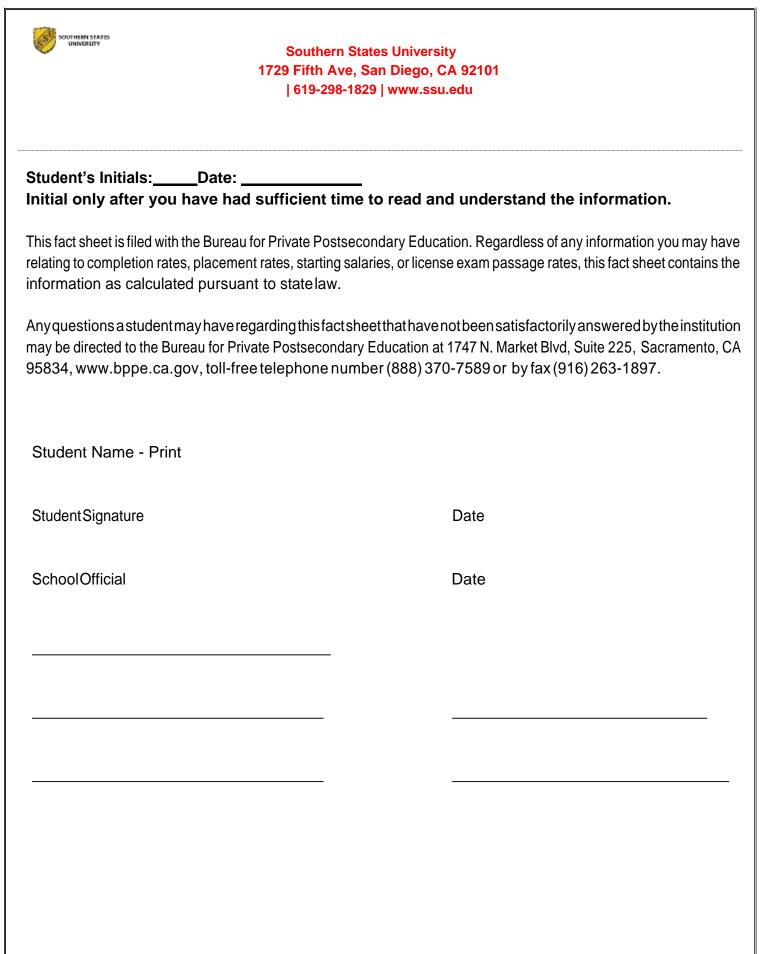
Student's Initials:\_\_\_\_\_Date: \_\_\_

Initial only after you have had sufficient time to read and understand the information.

## Federal Student Loan Debt

Calendar Year(s)	Most recent three year cohort default rate,as reported by the United State Department of Education. <sup>1</sup>	The percentage of enrolled students in 2021/22 receiving federal student loans to pay for this program.	Thepercentage of graduates in 2021/22 who took out federal student loans to pay for this program.	The average amount of federal student loan debt of 2021/22 graduates who took out federal student loans at this institution.
2021	0	0	0	0
2022	0	0	0	0

<sup>1</sup>The percentage of students who defaulted on their federal student loans is called the Cohort Default Rate (CDR). It shows the percentage of this school's students who were more than 270 days (9months) behind on their federal student loans within three years of when the first payment was due. This is the most recent CDR reported by the U.S. Department of Education.



Revised: January28,2020 Page 6 of 9



# **Definitions**

- "Number of Students Who Beganthe Program" means the number of students who began aprogram whowere scheduled to complete the program within 100% of the published program length within the reporting calendar year and excludes all students who cancelled during the cancellation period.
- "Students Available for Graduation" is the number of students who began the program minus the number of students who have died, been incarcerated, or been called to active military duty.
- "Number of On-time Graduates" is the number of students who completed the program within 100% of the published program length within the reporting calendar year.
- "On-time Completion Rate" is the number of on-time graduates divided by the number of students available for graduation.
- "150% Graduates" is the number of students who completed the program within 150% of the program length (includes on-time graduates).
- "150% Completion Rate" is the number of students who completed the program in the reported calendar year within 150% of the published program length, including on-time graduates, divided by the number of students available for graduation.
- "Graduates Available for Employment" means the number of graduates minus the number of graduates unavailable for employment.
- "Graduates Unavailable for Employment" means the graduates who, after graduation, die, become incarcerated, are called to active military duty, are international students that leave the United States or do not have a visa allowing employment in the United States, or are continuing their education in an accredited or bureau-approved postsecondary institution.
- "Graduates Employed in the Field" means graduates who beginning within six months after a student completes the applicable educational program are gainfully employed, whose employment has been reported, and for whom the institution has documented verification of employment. For occupations for which the state requires passing an examination, the sixmonths period begins after the announcement of the examination results for the first examination available after a student completes an applicable educational program.
- "Placement Rate Employed in the Field" is calculated by dividing the number of graduates gainfully employed in the field by the number of graduates available for employment.
- "Number of Graduates Taking Exam" is the number of graduates who took the first available exam in the reported calendar year.



- "First Available Exam Date" is the date for the first available exama fter as tudent completed a program.
- "Passage Rate" is calculated by dividing the number of graduates who passed the exam by the number of graduates who took the reported licensing exam.
- "Number Who Passed First Available Exam" is the number of graduates who took and passed the first available licensing exam after completing the program.
- "Salary" is as reported by graduate or graduate's employer.
- "No Salary Information Reported" is the number of graduates for whom, after making reasonable attempts, the school was not able to obtain salary information.



# STUDENT'S RIGHT TO CANCEL

The student has the right to cancel the Enrollment Agreement and obtain a refund of charges paid for attendance through the first class session or the seventh day after enrollment, whichever is later. To cancel enrollment and/or obtain a refund, the student must provide written notice to the Office of the Registrar. If the student cancels the Agreement, the School will refund any money that s/he has paid, less any deduction for nonrefundable fees, and for any equipment not returned in good condition; within thirty days after his/her Notice of Cancellation is received.

If a student has received federal student financial aid funds, the student is entitled to a refund of moneys not paid from federal student financial aid program funds. SSU does not currently participate in federal aid programs. To cancel enrollment and/or obtain a refund, the student must provide written notice to the Office of Registrar, Southern States University, by mail at 1094 Cudahy Place, Suite 120, San Diego, CA, 92110, or by email at registrar@ssu.edu

Student's Initials:\_\_\_\_\_Date:\_\_\_\_\_Initial only after you have had sufficient time to read and understand the information.



## SCHOOL PERFORMANCE FACT SHEET CALENDAR YEARS 2021 & 2022

**Certificate in Business (1 Year)** 

## **On-Time Completion Rates (Graduation Rates)**

Includes data for the two calendar years prior to reporting.

Calendar Year	Number of Students Who Began the Program	Students Available for Graduation	Number of On- Time Graduates	On-Time Completion Rate
2021	11	10	6	60%
2022	4	4	4	100%

Student's Initials:\_\_\_\_Date: \_\_\_\_\_

SOUTHERN STATES UNIVERSITY



#### Job Placement Rates (includes data for the two calendar years prior toreporting)

Calendar Year	Number of Students Who Began Program	Number of Graduates	Graduates Available for Employment	Graduates Employed in the Field	Placement Rate % Employed in the Field
2021	11	6	0	0	0
2022	4	4	0	0	0

You may obtain from the institution a list of the employment positions determined to be in the field for which a student received education and training. (careerservices@ssu.edu)

#### GainfullyEmployedCategories (includesdataforthetwo calendaryearspriortoreporting)

Calendar Year	Graduate Employed in the Field 20-29 Hours Per Week	Graduates Employed in the Fieldat Least 30Hours Per Week	Total Graduates Employed in the Field
2021	0	0	0
2022	0	0	0

## Part-Time vs. Full-Time Employment

# Single Position vs. Concurrent Aggregated Position

Calendar Year	Graduates Employed in the Field in a Single Position	Graduates Employed in the Field in Concurrent Aggregated Positions	Total Graduates Employed in the Field
2021	0	0	0
2022	0	0	0



## **Self-Employed / Freelance Positions**

Calendar Year	Graduates Employed who are Self- Employed or Working Freelance	
2021	0	0
2022	0	0

## Institutional Employment

Calendar Year	Graduates Employed in the Field who are Employed by the Institution, an Employer Owned by the Institution, or an Employer who Shares Ownership with the Institution.	Total Graduates Employed in the Field
2021	0	0
2022	0	0

Student's Initials:\_\_\_\_\_Date: \_\_\_\_\_ Initial only after you have had sufficient time to read and understand the information.

This program may result in freelance or self-employment.

- The work available to graduates of this program is usually for freelance or self-employment.
- This type of work may not be consistent.
- The period of employment can range from one day to weeks to several months.
- Hoursworkedinadayorweekmaybemoreorlessthanthetraditional8hourworkdayor40hourworkweek.
- You can expect to spend unpaid time expanding your networks, advertising, promoting your services, or honing your skills.
- Once graduates begin to work free lance or are self-employed, they will be asked to provide documentation that they are employed as such so that they may be counted as placed for our job placement records.
- Students initialing this disclosure understand that either a majority or all of this school's graduates are employed in this manner and understand what comprises this work style.

#### Student's Initials:\_\_\_\_Date: \_



Calendar Year	Number of Graduates in Calendar Year	Number of Graduates Taking Exam	Number Who Passed First Available Exam Exam	Number Who Failed First Available Exam	Passage Rate
2021	N/A	N/A	N/A	N/A	N/A
2022	N/A	N/A	N/A	N/A	N/A

Licensure examination passage rates – NOT APPLICABLE

Student's Initials:\_\_\_\_Date: \_\_\_\_\_



#### Salaryand Wage Information (includesdatafor the two calendaryears prior toreporting)

## Annual salary and wages reported for graduates employed in the field.

Calendar Year	Graduates Available for Employment	Graduates Employed in Field	-	-	-	-	NoSalary Information Reported
2021	0	0	0	0	0	0	0
2022	0	0	0	0	0	0	0

A list of sources used to substantiate salary disclosures is available from the school. (careerservices@ssu.edu)

Student's Initials:\_\_\_\_Date: \_\_\_\_

Initial only after you have had sufficient time to read and understand the information.

## **Cost of Educational Program**

Total charges for the program for students completing on time in 2021: \$5,293.89 Total charges may be higher for students that do not complete on time.

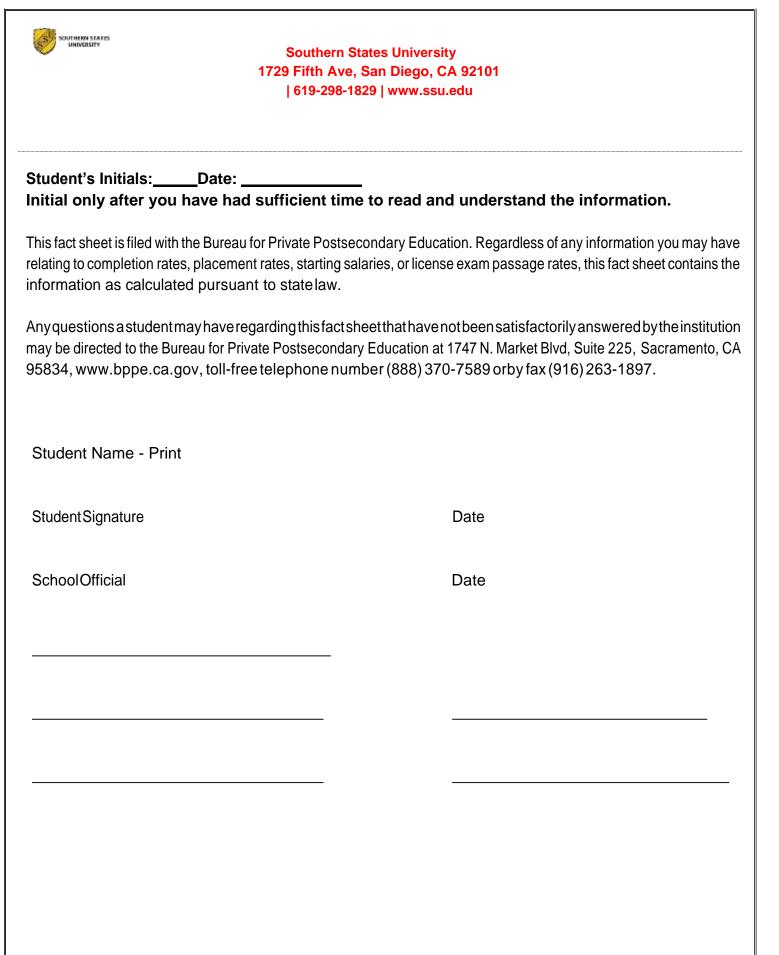
Total charges for the program for students completing on time in 2022: \$5,682.82 Total charges may be higher for students that do not complete on time.

Student's Initials:\_\_\_\_\_Date: \_\_\_\_\_ Initial only after you have had sufficient time to read and understand the information.

## Federal Student Loan Debt

Calendar Year(s)	Most recent three year cohort default rate, as reported by the United State Department of Education. <sup>1</sup>	The percentage of enrolled students in 2021/22 receiving federal student loans to pay for this program.	Thepercentageof graduates in 2021/22 who took out federal student loans to pay for this program.	The average amount of federal student loan debt of 2021/22 graduates who took out federal student loans at this institution.
2021	0	0	0	0
2022	0	0	0	0

<sup>1</sup>The percentage of students who defaulted on their federal student loans is called the Cohort Default Rate (CDR). It shows the percentage of this school's students who were more than 270 days (9 months) behind on their federal student loans within three years of when the first payment was due. This is the most recent CDR reported by the U.S. Department of Education.



Revised: January28,2020 Page 6 of 9



# **Definitions**

- "Number of Students Who Began the Program" means the number of students who began a program who were scheduled to complete the program within 100% of the published program length within the reporting calendar year and excludes all students who cancelled during the cancellation period.
- "Students Available for Graduation" is the number of students who began the program minus the number of students who have died, been incarcerated, or been called to active military duty.
- "Number of On-time Graduates" is the number of students who completed the program within 100% of the published program length within the reporting calendar year.
- "On-time Completion Rate" is the number of on-time graduates divided by the number of students available for graduation.
- "150% Graduates" is the number of students who completed the program within 150% of the program length (includes on-time graduates).
- "150% Completion Rate" is the number of students who completed the program in the reported calendar year within 150% of the published program length, including on-time graduates, divided by the number of students available for graduation.
- "Graduates Available for Employment" means the number of graduates minus the number of graduates unavailable for employment.
- "Graduates Unavailable for Employment" means the graduates who, after graduation, die, become incarcerated, are called to active military duty, are international students that leave the United States or do not have a visa allowing employment in the United States, or are continuing their education in an accredited or bureau-approved postsecondary institution.
- "Graduates Employed in the Field" means graduates who beginning within six months after a student completes the applicable educational program are gainfully employed, whose employment has been reported, and for whom the institution has documented verification of employment. For occupations for which the state requires passing an examination, the sixmonths period begins after the announcement of the examination results for the first examination available after a student completes an applicable educational program.
- "Placement Rate Employed in the Field" is calculated by dividing the number of graduates gainfully employed in the field by the number of graduates available for employment.
- "Number of Graduates Taking Exam" is the number of graduates who took the first available exam in the reported calendar year.



- "First Available Exam Date" is the date for the first available exama fter as tudent completed a program.
- "Passage Rate" is calculated by dividing the number of graduates who passed the exam by the number of graduates who took the reported licensing exam.
- "Number Who Passed First Available Exam" is the number of graduates who took and passed the first available licensing exam after completing the program.
- "Salary" is as reported by graduate or graduate's employer.
- "No Salary Information Reported" is the number of graduates for whom, after making reasonable attempts, the school was not able to obtain salary information.



# STUDENT'S RIGHT TO CANCEL

The student has the right to cancel the Enrollment Agreement and obtain a refund of charges paid for attendance through the first class session or the seventh day after enrollment, whichever is later. To cancel enrollment and/or obtain a refund, the student must provide written notice to the Office of the Registrar. If the student cancels the Agreement, the School will refund any money that s/he has paid, less any deduction for nonrefundable fees, and for any equipment not returned in good condition; within thirty days after his/her Notice of Cancellation is received.

If a student has received federal student financial aid funds, the student is entitled to a refund of moneys not paid from federal student financial aid program funds. SSU does not currently participate in federal aid programs. To cancel enrollment and/or obtain a refund, the student must provide written notice to the Office of Registrar, Southern States University, by mail at 1094 Cudahy Place, Suite 120, San Diego, CA, 92110, or by email at registrar@ssu.edu

Student's Initials:\_\_\_\_\_Date:\_\_\_\_\_Initial only after you have had sufficient time to read and understand the information.



# SCHOOL PERFORMANCE FACT SHEET CALENDAR YEARS 2021 & 2022

**Certificate in Information Technology (1 Year)** 

### **On-Time Completion Rates (Graduation Rates)**

Includes data for the two calendar years prior to reporting.

Calendar Year	Number of Students Who Began the Program	Students Available for Graduation	Number of On- Time Graduates	On-Time Completion Rate
2021	0	0	0	0
2022	4	4	3	75%

Student's Initials:\_\_\_\_Date: \_\_\_\_\_



### Job Placement Rates (includes data for the twocalendar years prior toreporting)

Calendar Year	Number of Students Who Began Program	Number of Graduates	Graduates Available for Employment	Graduates Employed in the Field	Placement Rate % Employed in the Field
2021	0	0	0	0	0
2022	4	3	0	0	0

You may obtain from the institution a list of the employment positions determined to be in the field for which a student received education and training. (careerservices@ssu.edu)

### GainfullyEmployedCategories (includes data for the two calendaryearspriortoreporting)

Calendar Year	Graduate Employed in the Field 20-29 Hours Per Week	Graduates Employed in the Fieldat Least 30HoursPer Week	Total Graduates Employed in the Field
2021	N/A	N/A	N/A
2022	N/A	N/A	N/A

# Part-Time vs. Full-Time Employment

# Single Position vs. Concurrent Aggregated Position

Calendar Year	Graduates Employed in the Field in a Single Position	Graduates Employed in the Field in Concurrent Aggregated Positions	Total Graduates Employed in the Field
2021	N/A	N/A	N/A
2022	N/A	N/A	N/A



# Self-Employed / Freelance Positions

Calendar Year	Graduates Employed who are Self- Employed or Working Freelance	
2021	0	0
2022	0	0

### Institutional Employment

Calendar Year	Graduates Employed in the Field who are Employed by the Institution, an Employer Owned by the Institution, or an Employer who Shares Ownership with the Institution.	Total Graduates Employed in the Field
2021	0	0
2022	0	0

Student's Initials:\_\_\_\_\_Date: \_\_\_\_\_ Initial only after you have had sufficient time to read and understand the information.

This program may result in freelance or self-employment.

- The work available to graduates of this program is usually for freelance or self-employment.
- This type of work may not be consistent.
- The period of employment can range from one day to weeks to several months.
- Hoursworkedinadayorweekmaybemoreorlessthanthetraditional8hourworkdayor40hourworkweek.
- You can expect to spend unpaid time expanding your networks, advertising, promoting your services, or honing your skills.
- Once graduates begin to work freelance or are self-employed, they will be asked to provide documentation that they are employed as such so that they may be counted as placed for our job placement records.
- Students initialing this disclosure understand that either a majority or all of this school's graduates are employed in this manner and understand what comprises this work style.

#### Student's Initials:\_\_\_\_Date: \_



Calendar Year	Number of Graduates in Calendar Year	Number of Graduates Taking Exam	Number Who Passed First Available Exam Exam	Number Who Failed First Available Exam	Passage Rate
2021	N/A	N/A	N/A	N/A	N/A
2022	N/A	N/A	N/A	N/A	N/A

Licensure examination passage rates – NOT APPLICABLE

Student's Initials:\_\_\_\_Date: \_\_\_\_\_



### Salaryand Wage Information (includesdatafor the two calendaryears prior toreporting)

### Annual salary and wages reported for graduates employed in the field.

Calendar Year	Graduates Available for Employment	Graduates Employed in Field	-	-	-	-	NoSalary Information Reported
2021	0	0	0	0	0	0	0
2022	0	0	0	0	0	0	0

A list of sources used to substantiate salary disclosures is available from the school. (careerservices@ssu.edu)

Student's Initials:\_\_\_\_Date: \_\_\_\_

Initial only after you have had sufficient time to read and understand the information.

### **Cost of Educational Program**

Total charges for the program for students completing on time in 2021: \$6,906.90 Total charges may be higher for students that do not complete on time.

Total charges for the program for students completing on time in 2022: \$7,491.90 Total charges may be higher for students that do not complete on time.

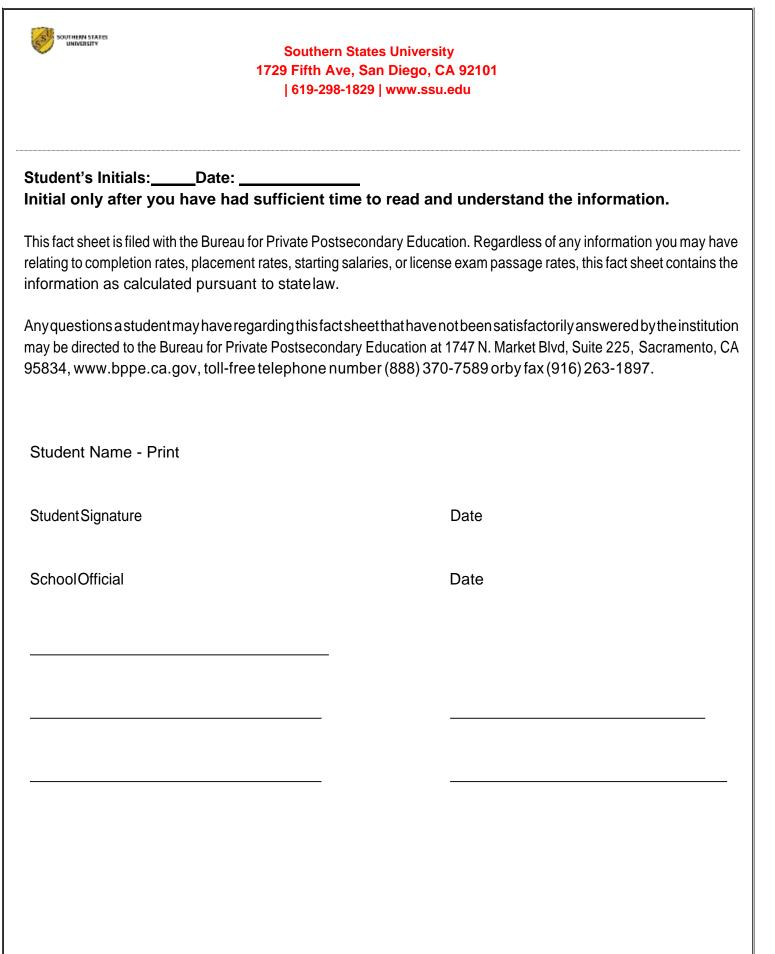
Student's Initials:\_\_\_\_\_Date: \_\_\_\_\_

Initial only after you have had sufficient time to read and understand the information.

# Federal Student Loan Debt

Calendar Year(s)	Most recent three year cohort default rate, as reported by the United State Department of Education. <sup>1</sup>	The percentage of enrolled students in 2021/22receiving federal student loans to pay for this program.	Thepercentageof graduates in 2021/22 who took out federal student loans to pay for this program.	Theaverage amount of federal student loan debt of 2021/22 graduates who took out federal student loans at this institution.
2021	0	0	0	0
2022	0	0	0	0

<sup>1</sup>The percentage of students who defaulted on their federal student loans is called the Cohort Default Rate (CDR). It shows the percentage of this school's students who were more than 270 days (9 months) behind on their federal student loans within three years of when the first payment was due. This is the most recent CDR reported by the U.S. Department of Education.



Revised: January28,2020 Page 6 of 9



# **Definitions**

- "Number of Students Who Began the Program" means the number of students who began a program who were scheduled to complete the program within 100% of the published program length within the reporting calendar year and excludes all students who cancelled during the cancellation period.
- "Students Available for Graduation" is the number of students who began the program minus the number of students who have died, been incarcerated, or been called to active military duty.
- "Number of On-time Graduates" is the number of students who completed the program within 100% of the published program length within the reporting calendar year.
- "On-time Completion Rate" is the number of on-time graduates divided by the number of students available for graduation.
- "150% Graduates" is the number of students who completed the program within 150% of the program length (includes on-time graduates).
- "150% Completion Rate" is the number of students who completed the program in the reported calendar year within 150% of the published program length, including on-time graduates, divided by the number of students available for graduation.
- "Graduates Available for Employment" means the number of graduates minus the number of graduates unavailable for employment.
- "Graduates Unavailable for Employment" means the graduates who, after graduation, die, become incarcerated, are called to active military duty, are international students that leave the United States or do not have a visa allowing employment in the United States, or are continuing their education in an accredited or bureau-approved postsecondary institution.
- "Graduates Employed in the Field" means graduates who beginning within six months after a student completes the applicable educational program are gainfully employed, whose employment has been reported, and for whom the institution has documented verification of employment. For occupations for which the state requires passing an examination, the sixmonths period begins after the announcement of the examination results for the first examination available after a student completes an applicable educational program.
- "Placement Rate Employed in the Field" is calculated by dividing the number of graduates gainfully employed in the field by the number of graduates available for employment.
- "Number of Graduates Taking Exam" is the number of graduates who took the first available exam in the reported calendar year.



- "First Available Exam Date" is the date for the first available exama fter as tudent completed a program.
- "Passage Rate" is calculated by dividing the number of graduates who passed the exam by the number of graduates who took the reported licensing exam.
- "Number Who Passed First Available Exam" is the number of graduates who took and passed the first available licensing exam after completing the program.
- "Salary" is as reported by graduate or graduate's employer.
- "No Salary Information Reported" is the number of graduates for whom, after making reasonable attempts, the school was not able to obtain salary information.



# STUDENT'S RIGHT TO CANCEL

The student has the right to cancel the Enrollment Agreement and obtain a refund of charges paid for attendance through the first class session or the seventh day after enrollment, whichever is later. To cancel enrollment and/or obtain a refund, the student must provide written notice to the Office of the Registrar. If the student cancels the Agreement, the School will refund any money that s/he has paid, less any deduction for nonrefundable fees, and for any equipment not returned in good condition; within thirty days after his/her Notice of Cancellation is received.

If a student has received federal student financial aid funds, the student is entitled to a refund of moneys not paid from federal student financial aid program funds. SSU does not currently participate in federal aid programs. To cancel enrollment and/or obtain a refund, the student must provide written notice to the Office of Registrar, Southern States University, by mail at 1094 Cudahy Place, Suite 120, San Diego, CA, 92110, or by email at registrar@ssu.edu

Student's Initials:\_\_\_\_\_Date:\_\_\_\_\_Initial only after you have had sufficient time to read and understand the information.



# SCHOOL PERFORMANCE FACT SHEET CALENDAR YEARS 2021 & 2022

**Certificate in Marketing (1 Year)** 

# **On-Time Completion Rates (Graduation Rates)**

Includes data for the two calendar years prior to reporting.

Calendar Year	Number of Students Who Began the Program	Students Available for Graduation	Number of On- Time Graduates	On-Time Completion Rate
2021	20	17	14	82%
2022	23	22	19	86%

Student's Initials: \_\_\_\_Date: \_\_\_\_\_

SOUTHERN STATES UNIVERSITY



### Job Placement Rates (includes data for the two calendar years prior toreporting)

Calendar Year	Number of Students Who Began Program	Number of Graduates	Graduates Available for Employment	Graduates Employed in the Field	Placement Rate % Employed in the Field
2021	20	14	0	0	0
2022	23	19	0	0	0

You may obtain from the institution a list of the employment positions determined to be in the field for which a student received education and training. (careerservices@ssu.edu)

# Gainfully Employed Categories (includes data for thetwo calendar years prior to reporting)

### Part-Time vs. Full-Time Employment

Calendar Year	Graduate Employed in the Field 20-29 Hours Per Week	Graduates Employed in the Fieldat Least 30Hours Per Week	Total Graduates Employed in the Field
2021	0	0	0
2022	0	0	0

### Single Position vs. Concurrent Aggregated Position

Calendar Year	Graduates Employed in the Field in a Single Position	Graduates Employed in the Field in Concurrent Aggregated Positions	Total Graduates Employed in the Field
2021	0	0	0
2022	0	0	0



# Self-Employed / Freelance Positions

Calendar Year	Graduates Employed who are Self- Employed or Working Freelance	
2021	0	0
2022	0	0

### Institutional Employment

Calendar Year	Graduates Employed in the Field who are Employed by the Institution, an Employer Owned by the Institution, or an Employer who Shares Ownership with the Institution.	Total Graduates Employed in the Field
2021	0	0
2022	0	0

Student's Initials:\_\_\_\_\_Date: \_\_\_\_\_ Initial only after you have had sufficient time to read and understand the information.

This program may result in freelance or self-employment.

- The work available to graduates of this program is usually for freelance or self-employment.
- This type of work may not be consistent.
- The period of employment can range from one day to weeks to several months.
- Hoursworkedinadayorweekmaybemoreorlessthanthetraditional8hourworkdayor40hourworkweek.
- You can expect to spend unpaid time expanding your networks, advertising, promoting your services, or honing your skills.
- Oncegraduatesbegintoworkfreelanceorareself-employed,theywillbeasked to provide documentation that they are employed as such so that they may be counted as placed for our job placement records.
- Students initialing this disclosure understand that either a majority or all of this school's graduates are employed in this manner and understand what comprises this work style.

#### Student's Initials:\_\_\_\_Date: \_\_



Calendar Year	Number of Graduates in Calendar Year	Number of Graduates Taking Exam	Number Who Passed First Available Exam Exam	Number Who Failed First Available Exam	Passage Rate
2021	N/A	N/A	N/A	N/A	N/A
2022	N/A	N/A	N/A	N/A	N/A

Licensure examination passage rates – NOT APPLICABLE

Student's Initials:\_\_\_\_Date: \_\_\_\_\_



### Salaryand Wage Information (includesdatafor the two calendaryears prior toreporting)

### Annual salary and wages reported for graduates employed in the field.

Calendar Year	Graduates Available for Employment	Graduates Employed in Field	-	-	-	-	NoSalary Information Reported
2021	0	0	0	0	0	0	0
2022	0	0	0	0	0	0	0

A list of sources used to substantiate salary disclosures is available from the school. (careerservices@ssu.edu)

Student's Initials: \_\_\_\_\_Date: \_\_\_\_\_

Initial only after you have had sufficient time to read and understand the information.

### **Cost of Educational Program**

Total charges for the program for students completing on time in 2021: \$6,403.86 Total charges may be higher for students that do not complete on time.

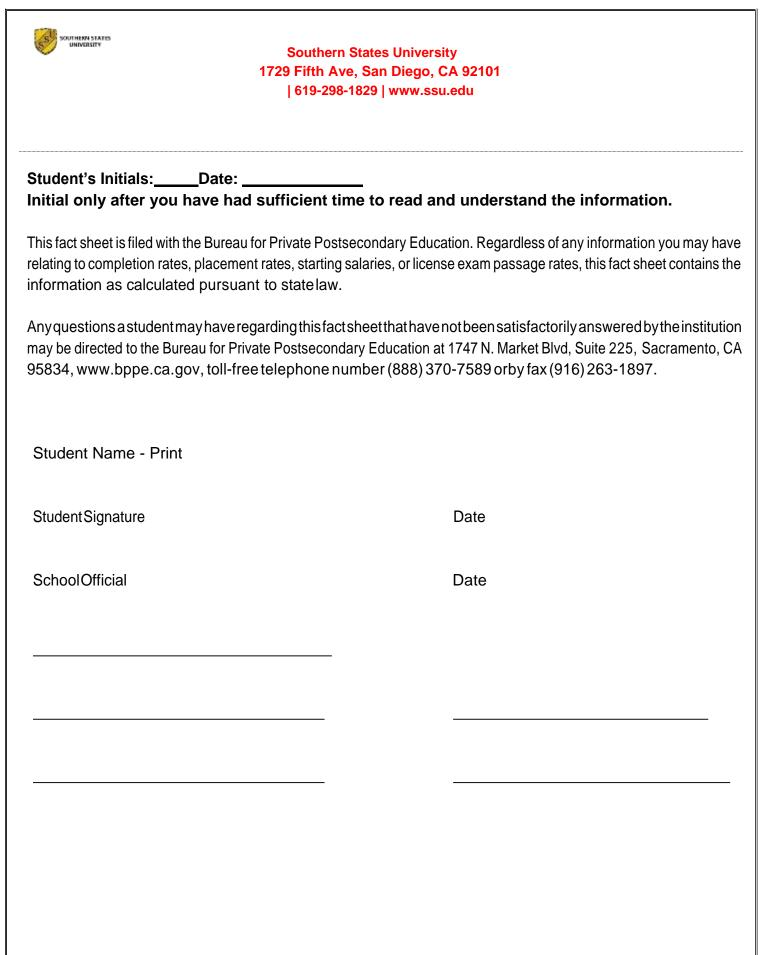
Total charges for the program for students completing on time in 2022: \$6,988.86 Total charges may be higher for students that do not complete on time.

Student's Initials:\_\_\_\_\_Date: \_\_\_\_\_ Initial only after you have had sufficient time to read and understand the information.

# Federal Student Loan Debt

Calendar Year(s)	Most recent three year cohort default rate, as reported by the United State Department of Education. <sup>1</sup>	The percentage of enrolled students in 2021/22receiving federal student loans to pay for this program.	The percentage of graduates in 2021/22 who took out federal student loans to pay for this program.	The average amount of federal student loan debt of 2021/22 graduates who took out federal student loan sat this institution.
2021	0	0	0	0
2022	0	0	0	0

<sup>1</sup>The percentage of students who defaulted on their federal student loans is called the Cohort Default Rate (CDR). It shows the percentage of this school's students who were more than 270 days (9months) behind on their federal student loans within three years of when the first payment was due. This is the most recent CDR reported by the U.S. Department of Education.



Revised: January28,2020 Page 6 of 9



# **Definitions**

- "Number of Students Who Began the Program" means the number of students who began a program who were scheduled to complete the program within 100% of the published program length within the reporting calendar year and excludes all students who cancelled during the cancellation period.
- "Students Available for Graduation" is the number of students who began the program minus the number of students who have died, been incarcerated, or been called to active military duty.
- "Number of On-time Graduates" is the number of students who completed the program within 100% of the published program length within the reporting calendar year.
- "On-time Completion Rate" is the number of on-time graduates divided by the number of students available for graduation.
- "150% Graduates" is the number of students who completed the program within 150% of the program length (includes on-time graduates).
- "150% Completion Rate" is the number of students who completed the program in the reported calendar year within 150% of the published program length, including on-time graduates, divided by the number of students available for graduation.
- "Graduates Available for Employment" means the number of graduates minus the number of graduates unavailable for employment.
- "Graduates Unavailable for Employment" means the graduates who, after graduation, die, become incarcerated, are called to active military duty, are international students that leave the United States or do not have a visa allowing employment in the United States, or are continuing their education in an accredited or bureau-approved postsecondary institution.
- "Graduates Employed in the Field" means graduates who beginning within six months after a student completes the applicable educational program are gainfully employed, whose employment has been reported, and for whom the institution has documented verification of employment. For occupations for which the state requires passing an examination, the sixmonths period begins after the announcement of the examination results for the first examination available after a student completes an applicable educational program.
- "Placement Rate Employed in the Field" is calculated by dividing the number of graduates gainfully employed in the field by the number of graduates available for employment.
- "Number of Graduates Taking Exam" is the number of graduates who took the first available exam in the reported calendar year.



- "First Available Exam Date" is the date for the first available exama fter as tudent completed a program.
- "Passage Rate" is calculated by dividing the number of graduates who passed the exam by the number of graduates who took the reported licensing exam.
- "Number Who Passed First Available Exam" is the number of graduates who took and passed the first available licensing exam after completing the program.
- "Salary" is as reported by graduate or graduate's employer.
- "No Salary Information Reported" is the number of graduates for whom, after making reasonable attempts, the school was not able to obtain salary information.



# STUDENT'S RIGHT TO CANCEL

The student has the right to cancel the Enrollment Agreement and obtain a refund of charges paid for attendance through the first class session or the seventh day after enrollment, whichever is later. To cancel enrollment and/or obtain a refund, the student must provide written notice to the Office of the Registrar. If the student cancels the Agreement, the School will refund any money that s/he has paid, less any deduction for nonrefundable fees, and for any equipment not returned in good condition; within thirty days after his/her Notice of Cancellation is received.

If a student has received federal student financial aid funds, the student is entitled to a refund of moneys not paid from federal student financial aid program funds. SSU does not currently participate in federal aid programs. To cancel enrollment and/or obtain a refund, the student must provide written notice to the Office of Registrar, Southern States University, by mail at 1094 Cudahy Place, Suite 120, San Diego, CA, 92110, or by email at registrar@ssu.edu

Student's Initials:\_\_\_\_\_Date:\_\_\_\_\_Initial only after you have had sufficient time to read and understand the information.



# SCHOOL PERFORMANCE FACT SHEET CALENDAR YEARS 2020 & 2021

Master of Business Administration (2 Years)

### **On-Time Completion Rates (Graduation Rates)**

Includes data for the two calendar years prior to reporting.

Calendar Year	Number of Students Who Began the Program	Students Available for Graduation	Number of On- Time Graduates	On-Time Completion Rate
2021	54	47	32	68%
2022	27	26	16	62%

Student's Initials:\_\_\_\_Date: \_\_\_\_\_



# Job Placement Rates (includes data for the two calendar years prior toreporting)

Calendar Year	Number of Students Who Began Program	Number of Graduates	Graduates Available for Employment	Graduates Employed in the Field	Placement Rate % Employed in the Field
2021	54	47	0	0	0
2022	27	16	2	2	100%

You may obtain from the institution a list of the employment positions determined to be in the field for which a student received education and training. (careerservices@ssu.edu)

# GainfullyEmployedCategories (includesdataforthetwo calendaryearspriortoreporting)

Calendar Year	Graduate Employed in the Field 20-29 Hours Per Week	Graduates Employed in the Fieldat Least 30HoursPer Week	Total Graduates Employed in the Field
2021	0	0	0
2022	0	2	2

# Part-Time vs. Full-Time Employment

# Single Position vs. Concurrent Aggregated Position

Calendar Year	Graduates Employed in the Field in a Single Position	Graduates Employed in the Field in Concurrent Aggregated Positions	Total Graduates Employed in the Field
2021	0	0	0
2022	2	0	2



# Self-Employed / Freelance Positions

Calendar Year	Graduates Employed who are Self- Employed or Working Freelance	
2021	0	0
2022	0	0

# Institutional Employment

Calendar Year	Graduates Employed in the Field who are Employed by the Institution, an Employer Owned by the Institution, or an Employer who Shares Ownership with the Institution.	Total Graduates Employed in the Field
2021	0	0
2022	0	0

### Student's Initials:\_\_\_\_\_Date: \_\_\_\_\_ Initial only after you have had sufficient time to read and understand the information.

This program may result in freelance or self-employment.

- The work available to graduates of this program is usually for freelance or self-employment.
- This type of work may not be consistent.
- The period of employment can range from one day to weeks to several months.
- Hoursworkedinadayorweekmaybemoreorlessthanthetraditional8hourworkdayor40hourworkweek.
- You can expect to spend unpaid time expanding your networks, advertising, promoting your services, or honing your skills.
- Once graduates begin to work free lance or are self-employed, they will be asked to provide documentation that they are employed as such so that they may be counted as placed for our job placement records.
- Students initialing this disclosure understand that either a majority or all of this school's graduates are employed in this manner and understand what comprises this work style.

### Student's Initials: \_\_\_\_\_Date: \_



Calendar Year	Number of Graduates in Calendar Year	Number of Graduates Taking Exam	Number Who Passed First Available Exam Exam	Number Who Failed First Available Exam	Passage Rate
2021	N/A	N/A	N/A	N/A	N/A
2022	N/A	N/A	N/A	N/A	N/A

Licensure examination passage rates – NOT APPLICABLE

Student's Initials:\_\_\_\_\_Date: \_\_\_\_\_



### Salaryand Wage Information (includesdatafor the two calendaryears prior toreporting)

### Annual salary and wages reported for graduates employed in the field.

Calendar Year	Graduates Available for Employment	Graduates Employed in Field	-	-	-	-	NoSalary Information Reported
2021	0	0	0	0	0	0	0
2022	2	2	0	0	0	0	2

A list of sources used to substantiate salary disclosures is available from the school. (careerservices@ssu.edu)

#### Student's Initials:\_\_\_\_Date: \_\_\_\_

Initial only after you have had sufficient time to read and understand the information.

### **Cost of Educational Program**

Total charges for the program for students completing on time in 2021: \$12,744.55 Total charges may be higher for students that do not complete on time.

Total charges for the program for students completing on time in 2022: \$14,304.55 Total charges may be higher for students that do not complete on time.

Student's Initials:\_\_\_\_\_Date: \_\_\_\_\_ Initial only after you have had sufficient time to read and understand the information.

# Federal Student Loan Debt

Calendar Year(s)	Most recent three year cohort default rate, as reported by the United State Department of Education. <sup>1</sup>	The percentage of enrolled students in 2021/22 receiving federal student loanstopayforthis program.	Thepercentageof graduates in 2021/22 who took out federal student loans to pay for this program.	Theaverage amount of federal student loan debt of 2021/22 graduates who took out federal student loans at this institution.
2021	0	0	0	0
2022	0	0	0	0

<sup>1</sup>The percentage of students who defaulted on their federal student loans is called the Cohort Default Rate (CDR). It shows the percentage of this school's students who were more than 270 days (9 months) behind on their federal student loans within three years of when the first payment was due. This is the most recent CDR reported by the U.S. Department of Education.



### Student's Initials:\_\_\_\_\_Date: \_\_\_\_\_ Initial only after you have had sufficient time to read and understand the information.

This fact sheet is filed with the Bureau for Private Postsecondary Education. Regardless of any information you may have relating to completion rates, placement rates, starting salaries, or license exam passage rates, this fact sheet contains the information as calculated pursuant to state law.

Any questions a student may have regarding this fact sheet that have not been satisfactorily answered by the institution may be directed to the Bureau for Private Postsecondary Education at 1747 N. Market Blvd, Suite 225, Sacramento, CA 95834, www.bppe.ca.gov, toll-free telephone number (888) 370-7589 or by fax (916) 263-1897.

Student Signature

**SchoolOfficial** 

Date

Date

Revised:January28,2020 Page 6 of 9



# **Definitions**

- "Number of Students Who Began the Program" means the number of students who began a program who were scheduled to complete the program within 100% of the published program length within the reporting calendar year and excludes all students who cancelled during the cancellation period.
- "Students Available for Graduation" is the number of students who began the program minus the number of students who have died, been incarcerated, or been called to active military duty.
- "Number of On-time Graduates" is the number of students who completed the program within 100% of the published program length within the reporting calendar year.
- "On-time Completion Rate" is the number of on-time graduates divided by the number of students available for graduation.
- "150% Graduates" is the number of students who completed the program within 150% of the program length (includes on-time graduates).
- "150% Completion Rate" is the number of students who completed the program in the reported calendar year within 150% of the published program length, including on-time graduates, divided by the number of students available for graduation.
- "Graduates Available for Employment" means the number of graduates minus the number of graduates unavailable for employment.
- "Graduates Unavailable for Employment" means the graduates who, after graduation, die, become incarcerated, are called to active military duty, are international students that leave the United States or do not have a visa allowing employment in the United States, or are continuing their education in an accredited or bureau-approved postsecondary institution.
- "Graduates Employed in the Field" means graduates who beginning within six months after a student completes the applicable educational program are gainfully employed, whose employment has been reported, and for whom the institution has documented verification of employment. For occupations for which the state requires passing an examination, the sixmonths period begins after the announcement of the examination results for the first examination available after a student completes an applicable educational program.
- "Placement Rate Employed in the Field" is calculated by dividing the number of graduates gainfully employed in the field by the number of graduates available for employment.
- "Number of Graduates Taking Exam" is the number of graduates who took the first available exam in the reported calendar year.



- "FirstAvailableExamDate" is the date for the first available exama fter as tudent completed approgram.
- "Passage Rate" is calculated by dividing the number of graduates who passed the exam by the number of graduates who took the reported licensing exam.
- "Number Who Passed First Available Exam" is the number of graduates who took and passed the first available licensing exam after completing the program.
- "Salary" is as reported by graduate or graduate's employer.
- "No Salary Information Reported" is the number of graduates for whom, after making reasonable attempts, the school was not able to obtain salary information.



# STUDENT'S RIGHT TO CANCEL

The student has the right to cancel the Enrollment Agreement and obtain a refund of charges paid for attendance through the first class session or the seventh day after enrollment, whichever is later. To cancel enrollment and/or obtain a refund, the student must provide written notice to the Office of the Registrar. If the student cancels the Agreement, the School will refund any money that s/he has paid, less any deduction for nonrefundable fees, and for any equipment not returned in good condition; within thirty days after his/her Notice of Cancellation is received.

If a student has received federal student financial aid funds, the student is entitled to a refund of moneys not paid from federal student financial aid program funds. SSU does not currently participate in federal aid programs. To cancel enrollment and/or obtain a refund, the student must provide written notice to the Office of Registrar, Southern States University, by mail at 1094 Cudahy Place, Suite 120, San Diego, CA, 92110, or by email at registrar@ssu.edu

Student's Initials:\_\_\_\_\_Date:\_\_\_\_\_Initial only after you have had sufficient time to read and understand the information.



# SCHOOL PERFORMANCE FACT SHEET CALENDAR YEARS 2021 & 2022

Masters of Information Technology (2 Years)

# **On-Time Completion Rates (Graduation Rates)**

Includes data for the two calendar years prior to reporting.

Calendar Year	Number of Students Who Began the Program	Students Available for Graduation	Number of On- Time Graduates	On-Time Completion Rate
2021	21	19	13	68%
2022	22	20	14	64%

Student's Initials: \_\_\_\_Date: \_\_\_\_\_



# Job Placement Rates (includes data for the twocalendar years prior toreporting)

Calendar Year	Number of Students Who Began Program	Number of Graduates	Graduates Available for Employment	Graduates Employed in the Field	Placement Rate % Employed in the Field
2021	21	13	0	0	0
2022	22	14	0	0	0

You may obtain from the institution a list of the employment positions determined to be in the field for which a student received education and training. (careerservices@ssu.edu)

# GainfullyEmployedCategories (includesdataforthetwo calendaryearspriortoreporting)

Calendar Year	Graduate Employed in the Field 20-29 Hours Per Week	Graduates Employed in the Fieldat Least 30Hours Per Week	Total Graduates Employed in the Field
2021	0	0	0
2022	0	0	0

# Part-Time vs. Full-Time Employment

# Single Position vs. Concurrent Aggregated Position

Calendar Year	Graduates Employed in the Field in a Single Position	Graduates Employed in the Field in Concurrent Aggregated Positions	Total Graduates Employed in the Field
2021	0	0	0
2022	0	0	0



# Self-Employed / Freelance Positions

Calendar Year	Graduates Employed who are Self- Employed or Working Freelance	
2021	0	0
2022	0	0

# Institutional Employment

Calendar Year	Graduates Employed in the Field who are Employed by the Institution, an Employer Owned by the Institution, or an Employer who Shares Ownership with the Institution.	Total Graduates Employed in the Field
2021	0	0
2022	0	0

### Student's Initials:\_\_\_\_\_Date: \_\_\_\_\_ Initial only after you have had sufficient time to read and understand the information.

This program may result in freelance or self-employment.

- The work available to graduates of this program is usually for freelance or self-employment.
- This type of work may not be consistent.
- The period of employment can range from one day to weeks to several months.
- Hoursworkedinadayorweekmaybemoreorlessthanthetraditional8hourworkdayor40hourworkweek.
- You can expect to spend unpaid time expanding your networks, advertising, promoting your services, or honing your skills.
- Once graduates begin to work freelance or are self-employed, they will be asked to provide documentation that they are employed as such so that they may be counted as placed for our job placement records.
- Students initialing this disclosure understand that either a majority or all of this school's graduates are employed in this manner and understand what comprises this work style.

#### Student's Initials:\_\_\_\_\_Date: \_



Calendar Year	Number of Graduates in Calendar Year	Number of Graduates Taking Exam	Number Who Passed First Available Exam Exam	Number Who Failed First Available Exam	Passage Rate
2021	N/A	N/A	N/A	N/A	N/A
2022	N/A	N/A	N/A	N/A	N/A

Licensure examination passage rates – NOT APPLICABLE

Student's Initials:\_\_\_\_\_Date: \_\_\_\_\_



# Salary and Wage Information (includes data for the two calendaryears prior toreporting)

### Annual salary and wages reported for graduates employed in the field.

Calendar Year	Graduates Available for Employment	Graduates Employed in Field	\$20,001 - \$25,000	-	-	-	NoSalary Information Reported
2021	0	0	0	0	0	0	0
2022	0	0	0	0	0	0	0

A list of sources used to substantiate salary disclosures is available from the school. (careerservices@ssu.edu)

#### Student's Initials:\_\_\_\_Date: \_\_\_

Initial only after you have had sufficient time to read and understand the information.

### Cost of Educational Program

Total charges for the program for students completing on time in 2021: \$14,876.40 Total charges may be higher for students that do not complete on time.

Total charges for the program for students completing on time in 2022: \$16,241.40 Total charges may be higher for students that do not complete on time.

Student's Initials:\_\_\_\_\_Date: \_\_\_\_\_ Initial only after you have had sufficient time to read and understand the information.

# Federal Student Loan Debt

Calendar Year(s)	Most recent three year cohort default rate, as reportedby the United State Department of Education. <sup>1</sup>	The percentage of enrolled students in 2021/22 receiving federal student loanstopayforthis program.	Thepercentageof graduates in 2021/22 who took out federal student loans to pay for this program.	The average amount of federal student loan debt of 2021/22 graduates who took out federal student loans at this institution.
2021	0	0	0	0
2022	0	0	0	0

<sup>1</sup>The percentage of students who defaulted on their federal student loans is called the Cohort Default Rate (CDR). It shows the percentage of this school's students who were more than 270 days (9 months) behind on their federal student loans within three years of when the first payment was due. This is the most recent CDR reported by the U.S. Department of Education.



### Student's Initials:\_\_\_\_\_Date: \_\_\_\_\_ Initial only after you have had sufficient time to read and understand the information.

This fact sheet is filed with the Bureau for Private Postsecondary Education. Regardless of any information you may have relating to completion rates, placement rates, starting salaries, or license exam passage rates, this fact sheet contains the information as calculated pursuant to state law.

Any questions a student may have regarding this fact sheet that have not been satisfactorily answered by the institution may be directed to the Bureau for Private Postsecondary Education at 1747 N. Market Blvd, Suite 225, Sacramento, CA 95834, www.bppe.ca.gov, toll-free telephone number (888) 370-7589 orby fax (916) 263-1897.

Student Name - Print
----------------------

Student Signature

**SchoolOfficial** 

Date

Date

Revised: January28,2020 Page 6 of 9



# **Definitions**

- "Number of Students Who Began the Program" means the number of students who began a program who were scheduled to complete the program within 100% of the published program length within the reporting calendar year and excludes all students who cancelled during the cancellation period.
- "Students Available for Graduation" is the number of students who began the program minus the number of students who have died, been incarcerated, or been called to active military duty.
- "Number of On-time Graduates" is the number of students who completed the program within 100% of the published program length within the reporting calendar year.
- "On-time Completion Rate" is the number of on-time graduates divided by the number of students available for graduation.
- "150% Graduates" is the number of students who completed the program within 150% of the program length (includes on-time graduates).
- "150% Completion Rate" is the number of students who completed the program in the reported calendar year within 150% of the published program length, including on-time graduates, divided by the number of students available for graduation.
- "Graduates Available for Employment" means the number of graduates minus the number of graduates unavailable for employment.
- "Graduates Unavailable for Employment" means the graduates who, after graduation, die, become incarcerated, are called to active military duty, are international students that leave the United States or do not have a visa allowing employment in the United States, or are continuing their education in an accredited or bureau-approved postsecondary institution.
- "Graduates Employed in the Field" means graduates who beginning within six months after a student completes the applicable educational program are gainfully employed, whose employment has been reported, and for whom the institution has documented verification of employment. For occupations for which the state requires passing an examination, the sixmonths period begins after the announcement of the examination results for the first examination available after a student completes an applicable educational program.
- "Placement Rate Employed in the Field" is calculated by dividing the number of graduates gainfully employed in the field by the number of graduates available for employment.
- "Number of Graduates Taking Exam" is the number of graduates who took the first available exam in the reported calendar year.



- "FirstAvailableExamDate" is the date for the first available exama fter as tudent completed approgram.
- "Passage Rate" is calculated by dividing the number of graduates who passed the exam by the number of graduates who took the reported licensing exam.
- "Number Who Passed First Available Exam" is the number of graduates who took and passed the first available licensing exam after completing the program.
- "Salary" is as reported by graduate or graduate's employer.
- "No Salary Information Reported" is the number of graduates for whom, after making reasonable attempts, the school was not able to obtain salary information.



# STUDENT'S RIGHT TO CANCEL

The student has the right to cancel the Enrollment Agreement and obtain a refund of charges paid for attendance through the first class session or the seventh day after enrollment, whichever is later. To cancel enrollment and/or obtain a refund, the student must provide written notice to the Office of the Registrar. If the student cancels the Agreement, the School will refund any money that s/he has paid, less any deduction for nonrefundable fees, and for any equipment not returned in good condition; within thirty days after his/her Notice of Cancellation is received.

If a student has received federal student financial aid funds, the student is entitled to a refund of moneys not paid from federal student financial aid program funds. SSU does not currently participate in federal aid programs. To cancel enrollment and/or obtain a refund, the student must provide written notice to the Office of Registrar, Southern States University, by mail at 1094 Cudahy Place, Suite 120, San Diego, CA, 92110, or by email at registrar@ssu.edu

Student's Initials:\_\_\_\_\_Date:\_\_\_\_\_Initial only after you have had sufficient time to read and understand the information.



# SCHOOL PERFORMANCE FACT SHEET CALENDAR YEARS 2021 & 2022

**Bachelors in Business Administration (4 Years)** 

### **On-Time Completion Rates (Graduation Rates)**

Includes data for the two calendar years prior to reporting.

Calendar Year	Number of Students Who Began the Program	Students Available for Graduation	Number of On- Time Graduates	On-Time Completion Rate
2021	17	15	6	40%
2022	14	13	7	54%

Student's Initials: \_\_\_\_Date: \_\_\_\_\_



# Job Placement Rates (includes data for the twocalendar years prior toreporting)

Calendar Year	Number of Students Who Began Program	Number of Graduates	Graduates Available for Employment	Graduates Employed in the Field	Placement Rate % Employed in the Field
2021	17	6	0	0	0
2022	14	7	1	1	100%

You may obtain from the institution a list of the employment positions determined to be in the field for which a student received education and training. (careerservices@ssu.edu)

## Gainfully Employed Categories (includesdataforthetwo calendaryearspriortoreporting)

Calendar Year	Graduate Employed in the Field 20-29 Hours Per Week	Graduates Employed in the Fieldat Least 30Hours Per Week	Total Graduates Employed in the Field
2021	0	0	0
2022	0	1	100%

## Part-Time vs. Full-Time Employment

## Single Position vs. Concurrent Aggregated Position

Calendar Year	Graduates Employed in the Field in a Single Position	Graduates Employed in the Field in Concurrent Aggregated Positions	Total Graduates Employed in the Field
2021	0	0	0
2022	1	0	100%



# Self-Employed / Freelance Positions

Calendar Year	Graduates Employed who are Self- Employed or Working Freelance	
2021	0	0
2022	0	0

## Institutional Employment

Calendar Year	Graduates Employed in the Field who are Employed by the Institution, an Employer Owned by the Institution, or an Employer who Shares Ownership with the Institution.	Total Graduates Employed in the Field
2021	0	0
2022	0	0

### Student's Initials:\_\_\_\_\_Date: \_\_\_\_\_ Initial only after you have had sufficient time to read and understand the information.

This program may result in freelance or self-employment.

- The work available to graduates of this program is usually for freelance or self-employment.
- This type of work may not be consistent.
- The period of employment can range from one day to weeks to several months.
- Hoursworkedinadayorweekmaybemoreorlessthanthetraditional8hourworkdayor40hourworkweek.
- You can expect to spend unpaid time expanding your networks, advertising, promoting your services, or honing your skills.
- Once graduates begin to work free lance or are self-employed, they will be asked to provide documentation that they are employed as such so that they may be counted as placed for our job placement records.
- Students initialing this disclosure understand that either a majority or all of this school's graduates are employed in this manner and understand what comprises this work style.

### Student's Initials:\_\_\_\_\_Date: \_



Calendar Year	Number of Graduates in Calendar Year	Number of Graduates Taking Exam	Number Who Passed First Available Exam Exam	Number Who Failed First Available Exam	Passage Rate
2021	N/A	N/A	N/A	N/A	N/A
2022	N/A	N/A	N/A	N/A	N/A

Licensure examination passage rates – NOT APPLICABLE

Student's Initials:\_\_\_\_\_Date: \_\_\_\_\_



### Salaryand Wage Information (includesdatafor the two calendaryears prior toreporting)

### Annual salary and wages reported for graduates employed in the field.

Calendar Year	Graduates Available for Employment	Graduates Employed in Field	-	-	-	-	NoSalary Information Reported
2021	0	0	0	0	0	0	0
2022	0	0	0	0	0	0	0

A list of sources used to substantiate salary disclosures is available from the school. (careerservices@ssu.edu)

### Student's Initials:\_\_\_\_Date: \_\_\_\_

Initial only after you have had sufficient time to read and understand the information.

### **Cost of Educational Program**

Total charges for the program for students completing on time in 2021: \$28,461.60Total charges may be higher for students that do not complete on time.

Total charges for the program for students completing on time in 2022: \$31,191.60 Total charges may be higher for students that do not complete on time.

Student's Initials:\_\_\_\_\_Date: \_\_\_\_\_ Initial only after you have had sufficient time to read and understand the information.

# Federal Student Loan Debt

Calendar Year(s)	Most recent three year cohort default rate, as reportedby the United State Department of Education. <sup>1</sup>		Thepercentage of graduates in 2021/22 who took out federal student loans to pay for this program.	The average amount of federal student loan debt of 2021/22 graduates who took out federal student loans at this institution.
2021	0	0	0	0
2022	0	0	0	0

<sup>1</sup>The percentage of students who defaulted on their federal student loans is called the Cohort Default Rate (CDR). It shows the percentage of this school's students who were more than 270 days (9 months) behind on their federal student loans within three years of when the first payment was due. This is the most recent CDR reported by the U.S. Department of Education.



### Student's Initials:\_\_\_\_\_Date: \_\_\_\_\_ Initial only after you have had sufficient time to read and understand the information.

This fact sheet is filed with the Bureau for Private Postsecondary Education. Regardless of any information you may have relating to completion rates, placement rates, starting salaries, or license exam passage rates, this fact sheet contains the information as calculated pursuant to state law.

Any questions a student may have regarding this fact sheet that have not been satisfactorily answered by the institution may be directed to the Bureau for Private Postsecondary Education at 1747 N. Market Blvd, Suite 225, Sacramento, CA 95834, www.bppe.ca.gov, toll-free telephone number (888) 370-7589 orby fax (916) 263-1897.

Student Signature

**SchoolOfficial** 

Date

Date

Revised: January28,2020 Page 6 of 9



# **Definitions**

- "Number of Students Who Beganthe Program" means the number of students who began aprogram whowere scheduled to complete the program within 100% of the published program length within the reporting calendar year and excludes all students who cancelled during the cancellation period.
- "Students Available for Graduation" is the number of students who began the program minus the number of students who have died, been incarcerated, or been called to active military duty.
- "Number of On-time Graduates" is the number of students who completed the program within 100% of the published program length within the reporting calendar year.
- "On-time Completion Rate" is the number of on-time graduates divided by the number of students available for graduation.
- "150% Graduates" is the number of students who completed the program within 150% of the program length (includes on-time graduates).
- "150% Completion Rate" is the number of students who completed the program in the reported calendar year within 150% of the published program length, including on-time graduates, divided by the number of students available for graduation.
- "Graduates Available for Employment" means the number of graduates minus the number of graduates unavailable for employment.
- "Graduates Unavailable for Employment" means the graduates who, after graduation, die, become incarcerated, are called to active military duty, are international students that leave the United States or do not have a visa allowing employment in the United States, or are continuing their education in an accredited or bureau-approved postsecondary institution.
- "Graduates Employed in the Field" means graduates who beginning within six months after a student completes the applicable educational program are gainfully employed, whose employment has been reported, and for whom the institution has documented verification of employment. For occupations for which the state requires passing an examination, the sixmonths period begins after the announcement of the examination results for the first examination available after a student completes an applicable educational program.
- "Placement Rate Employed in the Field" is calculated by dividing the number of graduates gainfully employed in the field by the number of graduates available for employment.
- "Number of Graduates Taking Exam" is the number of graduates who took the first available exam in the reported calendar year.



- "FirstAvailableExamDate" is the date for the first available exama fter as tudent completed approgram.
- "Passage Rate" is calculated by dividing the number of graduates who passed the exam by the number of graduates who took the reported licensing exam.
- "Number Who Passed First Available Exam" is the number of graduates who took and passed the first available licensing exam after completing the program.
- "Salary" is as reported by graduate or graduate's employer.
- "No Salary Information Reported" is the number of graduates for whom, after making reasonable attempts, the school was not able to obtain salary information.



# STUDENT'S RIGHT TO CANCEL

The student has the right to cancel the Enrollment Agreement and obtain a refund of charges paid for attendance through the first class session or the seventh day after enrollment, whichever is later. To cancel enrollment and/or obtain a refund, the student must provide written notice to the Office of the Registrar. If the student cancels the Agreement, the School will refund any money that s/he has paid, less any deduction for nonrefundable fees, and for any equipment not returned in good condition; within thirty days after his/her Notice of Cancellation is received.

If a student has received federal student financial aid funds, the student is entitled to a refund of moneys not paid from federal student financial aid program funds. SSU does not currently participate in federal aid programs. To cancel enrollment and/or obtain a refund, the student must provide written notice to the Office of Registrar, Southern States University, by mail at 1094 Cudahy Place, Suite 120, San Diego, CA, 92110, or by email at registrar@ssu.edu

Student's Initials:\_\_\_\_\_Date:\_\_\_\_\_Initial only after you have had sufficient time to read and understand the information.



# SCHOOL PERFORMANCE FACT SHEET CALENDAR YEARS 2021 & 2022

**Certificate in Business (1 Year)** 

## **On-Time Completion Rates (Graduation Rates)**

Includes data for the two calendar years prior to reporting.

Calendar Year	Number of Students Who Began the Program	Students Available for Graduation	Number of On- Time Graduates	On-Time Completion Rate
2021	5	4	3	75%
2022	1	0	0	0%

Student's Initials: \_\_\_\_Date: \_\_\_\_\_



# Job Placement Rates (includes data for the twocalendar years prior toreporting)

Calendar Year	Number of Students Who Began Program	Number of Graduates	Graduates Available for Employment	Graduates Employed in the Field	Placement Rate % Employed in the Field
2021	5	5	0	0	0
2022	1	0	0	0	0

You may obtain from the institution a list of the employment positions determined to be in the field for which a student received education and training. (careerservices@ssu.edu)

## GainfullyEmployedCategories (includesdataforthetwo calendaryearspriortoreporting)

Calendar Year	Graduate Employed in the Field 20-29 Hours Per Week	Graduates Employed in the Fieldat Least 30HoursPer Week	Total Graduates Employed in the Field
2021	0	0	0
2022	0	0	0

# Part-Time vs. Full-Time Employment

## Single Position vs. Concurrent Aggregated Position

Calendar Year	Graduates Employed in the Field in a Single Position	Graduates Employed in the Field in Concurrent Aggregated Positions	Total Graduates Employed in the Field
2021	0	0	0
2022	0	0	0



# **Self-Employed / Freelance Positions**

Calendar Year	Graduates Employed who are Self- Employed or Working Freelance	
2021	0	0
2022	0	0

## Institutional Employment

Calendar Year	Graduates Employed in the Field who are Employed by the Institution, an Employer Owned by the Institution, or an Employer who Shares Ownership with the Institution.	Total Graduates Employed in the Field
2021	0	0
2022	0	0

### Student's Initials:\_\_\_\_\_Date: \_\_\_\_\_ Initial only after you have had sufficient time to read and understand the information.

This program may result in freelance or self-employment.

- The work available to graduates of this program is usually for freelance or self-employment.
- This type of work may not be consistent.
- The period of employment can range from one day to weeks to several months.
- Hoursworkedinadayorweekmaybemoreorlessthanthetraditional8hourworkdayor40hourworkweek.
- You can expect to spend unpaid time expanding your networks, advertising, promoting your services, or honing your skills.
- Oncegraduatesbegintoworkfreelanceorareself-employed, they will be asked to provide documentation that they are employed assuch so that they may be counted as placed for our job placement records.
- Students initialing this disclosure understand that either a majority or all of this school's graduates are employed in this manner and understand what comprises this work style.

Student's Initials:\_\_\_\_Date: \_\_\_\_\_



Calendar Year	Number of Graduates in Calendar Year	Number of Graduates Taking Exam	Number Who Passed First Available Exam Exam	Number Who Failed First Available Exam	Passage Rate
2021	N/A	N/A	N/A	N/A	N/A
2022	N/A	N/A	N/A	N/A	N/A

Licensure examination passage rates – NOT APPLICABLE

Student's Initials:\_\_\_\_\_Date: \_\_\_\_\_



### Salaryand Wage Information (includesdatafor the two calendaryears prior toreporting)

### Annual salary and wages reported for graduates employed in the field.

Calendar Year	Graduates Available for Employment	Graduates Employed in Field	-	\$35,001 - \$40,000	-	-	NoSalary Information Reported
2021	0	0	0	0	0	0	0
2022	0	0	0	0	0	0	0

A list of sources used to substantiate salary disclosures is available from the school. (careerservices@ssu.edu)

#### Student's Initials:\_\_\_\_\_Date: \_\_\_\_

Initial only after you have had sufficient time to read and understand the information.

### **Cost of Educational Program**

Total charges for the program for students completing on time in 2021: \$5,293.89 Total charges may be higher for students that do not complete on time.

Total charges for the program for students completing on time in 2022: \$5,682.89 Total charges may be higher for students that do not complete on time.

Student's Initials:\_\_\_\_\_Date: \_\_\_\_\_

Initial only after you have had sufficient time to read and understand the information.

### Federal Student Loan Debt

Calendar Year(s)	Most recent three year cohort default rate, as reportedby the United State Department of Education. <sup>1</sup>		Thepercentage of graduates in 2021/22 who took out federal student loans to pay for this program.	Theaverage amount of federal student loan debt of 2021/22 graduates who took out federal student loan sat this institution.
2021	0	0	0	0
2022	0	0	0	0

<sup>1</sup>The percentage of students who defaulted on their federal student loans is called the Cohort Default Rate (CDR). It shows the percentage of this school's students who were more than 270 days (9 months) behind on their federal student loans within three years of when the first payment was due. This is the most recent CDR reported by the U.S. Department of Education.



### Student's Initials:\_\_\_\_\_Date: \_\_\_\_\_ Initial only after you have had sufficient time to read and understand the information.

This fact sheet is filed with the Bureau for Private Postsecondary Education. Regardless of any information you may have relating to completion rates, placement rates, starting salaries, or license exam passage rates, this fact sheet contains the information as calculated pursuant to state law.

Any questions a student may have regarding this fact sheet that have not been satisfactorily answered by the institution may be directed to the Bureau for Private Postsecondary Education at 1747 N. Market Blvd, Suite 225, Sacramento, CA 95834, www.bppe.ca.gov, toll-free telephone number (888) 370-7589 orby fax (916) 263-1897.

Student Signature

**SchoolOfficial** 

Date

Date

Revised:January28,2020 Page 6 of 9



# **Definitions**

- "Number of Students Who Beganthe Program" means the number of students who began aprogram whowere scheduled to complete the program within 100% of the published program length within the reporting calendar year and excludes all students who cancelled during the cancellation period.
- "Students Available for Graduation" is the number of students who began the program minus the number of students who have died, been incarcerated, or been called to active military duty.
- "Number of On-time Graduates" is the number of students who completed the program within 100% of the published program length within the reporting calendar year.
- "On-time Completion Rate" is the number of on-time graduates divided by the number of students available for graduation.
- "150% Graduates" is the number of students who completed the program within 150% of the program length (includes on-time graduates).
- "150% Completion Rate" is the number of students who completed the program in the reported calendar year within 150% of the published program length, including on-time graduates, divided by the number of students available for graduation.
- "Graduates Available for Employment" means the number of graduates minus the number of graduates unavailable for employment.
- "Graduates Unavailable for Employment" means the graduates who, after graduation, die, become incarcerated, are called to active military duty, are international students that leave the United States or do not have a visa allowing employment in the United States, or are continuing their education in an accredited or bureau-approved postsecondary institution.
- "Graduates Employed in the Field" means graduates who beginning within six months after a student completes the applicable educational program are gainfully employed, whose employment has been reported, and for whom the institution has documented verification of employment. For occupations for which the state requires passing an examination, the sixmonths period begins after the announcement of the examination results for the first examination available after a student completes an applicable educational program.
- "Placement Rate Employed in the Field" is calculated by dividing the number of graduates gainfully employed in the field by the number of graduates available for employment.
- "Number of Graduates Taking Exam" is the number of graduates who took the first available exam in the reported calendar year.



- "FirstAvailableExamDate" is the date for the first available exama fter as tudent completed approgram.
- "Passage Rate" is calculated by dividing the number of graduates who passed the exam by the number of graduates who took the reported licensing exam.
- "Number Who Passed First Available Exam" is the number of graduates who took and passed the first available licensing exam after completing the program.
- "Salary" is as reported by graduate or graduate's employer.
- "No Salary Information Reported" is the number of graduates for whom, after making reasonable attempts, the school was not able to obtain salary information.



# STUDENT'S RIGHT TO CANCEL

The student has the right to cancel the Enrollment Agreement and obtain a refund of charges paid for attendance through the first class session or the seventh day after enrollment, whichever is later. To cancel enrollment and/or obtain a refund, the student must provide written notice to the Office of the Registrar. If the student cancels the Agreement, the School will refund any money that s/he has paid, less any deduction for nonrefundable fees, and for any equipment not returned in good condition; within thirty days after his/her Notice of Cancellation is received.

If a student has received federal student financial aid funds, the student is entitled to a refund of moneys not paid from federal student financial aid program funds. SSU does not currently participate in federal aid programs. To cancel enrollment and/or obtain a refund, the student must provide written notice to the Office of Registrar, Southern States University, by mail at 1094 Cudahy Place, Suite 120, San Diego, CA, 92110, or by email at registrar@ssu.edu

Student's Initials:\_\_\_\_\_Date:\_\_\_\_\_Initial only after you have had sufficient time to read and understand the information.



# SCHOOL PERFORMANCE FACT SHEET CALENDAR YEARS 2021 & 2022

**Certificate in Information Technology (1 Year)** 

## **On-Time Completion Rates (Graduation Rates)**

Includes data for the two calendar years prior to reporting.

Calendar Year	Number of Students Who Began the Program	Students Available for Graduation	Number of On- Time Graduates	On-Time Completion Rate
2021	2	2	2	100%
2022	2	2	1	50%

Student's Initials: \_\_\_\_Date: \_\_\_\_\_



# Job Placement Rates (includes data for the twocalendar years prior toreporting)

Calendar Year	Number of Students Who Began Program	Number of Graduates	Graduates Available for Employment	Graduates Employed in the Field	Placement Rate % Employed in the Field
2021	2	2	0	0	0
2022	2	1	0	0	0

You may obtain from the institution a list of the employment positions determined to be in the field for which a student received education and training. (careerservices@ssu.edu)

## GainfullyEmployedCategories (includesdataforthetwo calendaryearspriortoreporting)

Calendar Year	Graduate Employed in the Field 20-29 Hours Per Week	Graduates Employed in the Fieldat Least 30HoursPer Week	Total Graduates Employed in the Field
2021	0	0	0
2022	0	0	0

# Part-Time vs. Full-Time Employment

## Single Position vs. Concurrent Aggregated Position

Calendar Year	Graduates Employed in the Field in a Single Position	Graduates Employed in the Field in Concurrent Aggregated Positions	Total Graduates Employed in the Field
2021	0	0	0
2022	0	0	0



# Self-Employed / Freelance Positions

Calendar Year	Graduates Employed who are Self- Employed or Working Freelance	
2021	0	0
2022	0	0

## Institutional Employment

Calendar Year	Graduates Employed in the Field who are Employed by the Institution, an Employer Owned by the Institution, or an Employer who Shares Ownership with the Institution.	Total Graduates Employed in the Field
2021	0	0
2022	0	0

### Student's Initials:\_\_\_\_\_Date: \_\_\_\_\_ Initial only after you have had sufficient time to read and understand the information.

This program may result in freelance or self-employment.

- The work available to graduates of this program is usually for freelance or self-employment.
- This type of work may not be consistent.
- The period of employment can range from one day to weeks to several months.
- Hoursworkedinadayorweekmaybemoreorlessthanthetraditional8hourworkdayor40hourworkweek.
- You can expect to spend unpaid time expanding your networks, advertising, promoting your services, or honing your skills.
- Oncegraduatesbegintoworkfreelanceorareself-employed,theywillbeaskedto providedocumentationthat they are employed as such so that they may be counted as placed for our job placement records.
- Students initialing this disclosure understand that either a majority or all of this school's graduates are employed in this manner and understand what comprises this work style.

Student's Initials:\_\_\_\_Date: \_\_\_\_\_



Calendar Year	Number of Graduates in Calendar Year	Number of Graduates Taking Exam	Number Who Passed First Available Exam Exam	Number Who Failed First Available Exam	Passage Rate
2021	N/A	N/A	N/A	N/A	N/A
2022	N/A	N/A	N/A	N/A	N/A

Licensure examination passage rates – NOT APPLICABLE

Student's Initials:\_\_\_\_Date: \_\_\_\_\_



### Salaryand Wage Information (includesdatafor the two calendaryears prior toreporting)

### Annual salary and wages reported for graduates employed in the field.

Calendar Year	Graduates Available for Employment	Graduates Employed in Field	-	-	-	-	NoSalary Information Reported
2021	0	0	0	0	0	0	0
2022	0	0	0	0	0	0	0

A list of sources used to substantiate salary disclosures is available from the school. (careerservices@ssu.edu)

Student's Initials:\_\_\_\_\_Date: \_\_\_\_

Initial only after you have had sufficient time to read and understand the information.

### **Cost of Educational Program**

Total charges for the program for students completing on time in 2021: \$6,906.90 Total charges may be higher for students that do not complete on time.

Total charges for the program for students completing on time in 2022: \$7,491.90 Total charges may be higher for students that do not complete on time.

Student's Initials:\_\_\_\_\_Date: \_\_\_\_\_

Initial only after you have had sufficient time to read and understand the information.

## Federal Student Loan Debt

Calendar Year(s)	Most recent three year cohort default rate, as reportedby the United State Department of Education. <sup>1</sup>		Thepercentageof graduates in 2021/22 who took out federal student loans to pay for this program.	The average amount of federal student loan debt of 2021/22 graduates who took out federal student loans at this institution.
2021	0	0	0	0
2022	0	0	0	0

<sup>1</sup>The percentage of students who defaulted on their federal student loans is called the Cohort Default Rate (CDR). It shows the percentage of this school's students who were more than 270 days (9 months) behind on their federal student loans within three years of when the first payment was due. This is the most recent CDR reported by the U.S. Department of Education.



### Student's Initials:\_\_\_\_\_Date: \_\_\_\_\_ Initial only after you have had sufficient time to read and understand the information.

This fact sheet is filed with the Bureau for Private Postsecondary Education. Regardless of any information you may have relating to completion rates, placement rates, starting salaries, or license exam passage rates, this fact sheet contains the information as calculated pursuant to state law.

Any questions a student may have regarding this fact sheet that have not been satisfactorily answered by the institution may be directed to the Bureau for Private Postsecondary Education at 1747 N. Market Blvd, Suite 225, Sacramento, CA 95834, www.bppe.ca.gov, toll-free telephone number (888) 370-7589 orby fax (916) 263-1897.

Student Signature

**SchoolOfficial** 

Date

Date

Revised: January28,2020 Page 6 of 9



# **Definitions**

- "Number of Students Who Beganthe Program" means the number of students who began aprogram whowere scheduled to complete the program within 100% of the published program length within the reporting calendar year and excludes all students who cancelled during the cancellation period.
- "Students Available for Graduation" is the number of students who began the program minus the number of students who have died, been incarcerated, or been called to active military duty.
- "Number of On-time Graduates" is the number of students who completed the program within 100% of the published program length within the reporting calendar year.
- "On-time Completion Rate" is the number of on-time graduates divided by the number of students available for graduation.
- "150% Graduates" is the number of students who completed the program within 150% of the program length (includes on-time graduates).
- "150% Completion Rate" is the number of students who completed the program in the reported calendar year within 150% of the published program length, including on-time graduates, divided by the number of students available for graduation.
- "Graduates Available for Employment" means the number of graduates minus the number of graduates unavailable for employment.
- "Graduates Unavailable for Employment" means the graduates who, after graduation, die, become incarcerated, are called to active military duty, are international students that leave the United States or do not have a visa allowing employment in the United States, or are continuing their education in an accredited or bureau-approved postsecondary institution.
- "Graduates Employed in the Field" means graduates who beginning within six months after a student completes the applicable educational program are gainfully employed, whose employment has been reported, and for whom the institution has documented verification of employment. For occupations for which the state requires passing an examination, the sixmonths period begins after the announcement of the examination results for the first examination available after a student completes an applicable educational program.
- "Placement Rate Employed in the Field" is calculated by dividing the number of graduates gainfully employed in the field by the number of graduates available for employment.
- "Number of Graduates Taking Exam" is the number of graduates who took the first available exam in the reported calendar year.



- "FirstAvailableExamDate" is the date for the first available exama fter as tudent completed approgram.
- "Passage Rate" is calculated by dividing the number of graduates who passed the exam by the number of graduates who took the reported licensing exam.
- "Number Who Passed First Available Exam" is the number of graduates who took and passed the first available licensing exam after completing the program.
- "Salary" is as reported by graduate or graduate's employer.
- "No Salary Information Reported" is the number of graduates for whom, after making reasonable attempts, the school was not able to obtain salary information.



# STUDENT'S RIGHT TO CANCEL

The student has the right to cancel the Enrollment Agreement and obtain a refund of charges paid for attendance through the first class session or the seventh day after enrollment, whichever is later. To cancel enrollment and/or obtain a refund, the student must provide written notice to the Office of the Registrar. If the student cancels the Agreement, the School will refund any money that s/he has paid, less any deduction for nonrefundable fees, and for any equipment not returned in good condition; within thirty days after his/her Notice of Cancellation is received.

If a student has received federal student financial aid funds, the student is entitled to a refund of moneys not paid from federal student financial aid program funds. SSU does not currently participate in federal aid programs. To cancel enrollment and/or obtain a refund, the student must provide written notice to the Office of Registrar, Southern States University, by mail at 1094 Cudahy Place, Suite 120, San Diego, CA, 92110, or by email at registrar@ssu.edu

Student's Initials:\_\_\_\_\_Date:\_\_\_\_\_Initial only after you have had sufficient time to read and understand the information.



# SCHOOL PERFORMANCE FACT SHEET CALENDAR YEARS 2021 & 2022

**Certificate in Marketing (1 Year)** 

## **On-Time Completion Rates (Graduation Rates)**

Includes data for the two calendar years prior to reporting.

Calendar Year	Number of Students Who Began the Program	Students Available for Graduation	Number of On- Time Graduates	On-Time Completion Rate
2021	7	7	5	71%
2022	10	10	8	80%

Student's Initials: \_\_\_\_Date: \_\_\_\_\_



# Job Placement Rates (includes data for the twocalendar years prior toreporting)

Calendar Year	Number of Students Who Began Program	Number of Graduates	Graduates Available for Employment	Graduates Employed in the Field	Placement Rate % Employed in the Field
2021	8	5	0	0	0
2022	10	8	0	0	0

You may obtain from the institution a list of the employment positions determined to be in the field for which a student received education and training. (careerservices@ssu.edu)

## GainfullyEmployedCategories (includesdataforthetwo calendaryearspriortoreporting)

Calendar Year	Graduate Employed in the Field 20-29 Hours Per Week	Graduates Employed in the Fieldat Least 30HoursPer Week	Total Graduates Employed in the Field
2021	0	0	0
2022	0	0	0

# Part-Time vs. Full-Time Employment

## Single Position vs. Concurrent Aggregated Position

Calendar Year	Graduates Employed in the Field in a Single Position	Graduates Employed in the Field in Concurrent Aggregated Positions	Total Graduates Employed in the Field
2021	0	0	0
2022	0	0	0



# Self-Employed / Freelance Positions

Calendar Year	Graduates Employed who are Self- Employed or Working Freelance	
2021	0	0
2022	0	0

## Institutional Employment

Calendar Year	Graduates Employed in the Field who are Employed by the Institution, an Employer Owned by the Institution, or an Employer who Shares Ownership with the Institution.	Total Graduates Employed in the Field
2021	0	0
2022	0	0

### Student's Initials:\_\_\_\_\_Date: \_\_\_\_\_ Initial only after you have had sufficient time to read and understand the information.

This program may result in freelance or self-employment.

- The work available to graduates of this program is usually for freelance or self-employment.
- This type of work may not be consistent.
- The period of employment can range from one day to weeks to several months.
- Hoursworkedinadayorweekmaybemoreorlessthanthetraditional8hourworkdayor40hourworkweek.
- You can expect to spend unpaid time expanding your networks, advertising, promoting your services, or honing your skills.
- Once graduates begin to work freelance or are self-employed, they will be asked to provide documentation that they are employed as such so that they may be counted as placed for our job placement records.
- Students initialing this disclosure understand that either a majority or all of this school's graduates are employed in this manner and understand what comprises this work style.

### Student's Initials: \_\_\_\_\_Date: \_



Calendar Year	Number of Graduates in Calendar Year	Number of Graduates Taking Exam	Number Who Passed First Available Exam Exam	Number Who Failed First Available Exam	Passage Rate
2021	N/A	N/A	N/A	N/A	N/A
2022	N/A	N/A	N/A	N/A	N/A

Licensure examination passage rates – NOT APPLICABLE

Student's Initials:\_\_\_\_\_Date: \_\_\_\_\_



### Salary and Wage Information (includesdatafor the two calendaryears prior toreporting)

### Annual salary and wages reported for graduates employed in the field.

Calendar Year	Graduates Available for Employment	Graduates Employed in Field	-	\$35,001 - \$40,000	-	-	NoSalary Information Reported
2021	0	0	0	0	0	0	0
2022	0	0	0	0	0	0	0

A list of sources used to substantiate salary disclosures is available from the school. (careerservices@ssu.edu)

### Student's Initials:\_\_\_\_Date: \_\_\_\_

Initial only after you have had sufficient time to read and understand the information.

### **Cost of Educational Program**

Total charges for the program for students completing on time in 2021: \$6,403.86 Total charges may be higher for students that do not complete on time.

Total charges for the program for students completing on time in 2022: \$6,988.86 Total charges may be higher for students that do not complete on time.

Student's Initials:\_\_\_\_\_Date: \_\_\_\_\_

Initial only after you have had sufficient time to read and understand the information.

## Federal Student Loan Debt

Calendar Year(s)	Most recent three year cohort default rate, as reportedby the United State Department of Education. <sup>1</sup>		Thepercentageof graduates in 2021/22 who took out federal student loans to pay for this program.	The average amount of federal student loan debt of 2021/22 graduates who took out federal student loans at this institution.
2021	0	0	0	0
2022	0	0	0	0

<sup>1</sup>The percentage of students who defaulted on their federal student loans is called the Cohort Default Rate (CDR). It shows the percentage of this school's students who were more than 270 days (9 months) behind on their federal student loans within three years of when the first payment was due. This is the most recent CDR reported by the U.S. Department of Education.



### Student's Initials:\_\_\_\_\_Date: \_\_\_\_\_ Initial only after you have had sufficient time to read and understand the information.

This fact sheet is filed with the Bureau for Private Postsecondary Education. Regardless of any information you may have relating to completion rates, placement rates, starting salaries, or license exam passage rates, this fact sheet contains the information as calculated pursuant to state law.

Any questions a student may have regarding this fact sheet that have not been satisfactorily answered by the institution may be directed to the Bureau for Private Postsecondary Education at 1747 N. Market Blvd, Suite 225, Sacramento, CA 95834, www.bppe.ca.gov, toll-free telephone number (888) 370-7589 orby fax (916) 263-1897.

StudentSignature

**SchoolOfficial** 

Date

Date

Revised: January28,2020 Page 6 of 9



# **Definitions**

- "Number of Students Who Beganthe Program" means the number of students who began aprogram whowere scheduled to complete the program within 100% of the published program length within the reporting calendar year and excludes all students who cancelled during the cancellation period.
- "Students Available for Graduation" is the number of students who began the program minus the number of students who have died, been incarcerated, or been called to active military duty.
- "Number of On-time Graduates" is the number of students who completed the program within 100% of the published program length within the reporting calendar year.
- "On-time Completion Rate" is the number of on-time graduates divided by the number of students available for graduation.
- "150% Graduates" is the number of students who completed the program within 150% of the program length (includes on-time graduates).
- "150% Completion Rate" is the number of students who completed the program in the reported calendar year within 150% of the published program length, including on-time graduates, divided by the number of students available for graduation.
- "Graduates Available for Employment" means the number of graduates minus the number of graduates unavailable for employment.
- "Graduates Unavailable for Employment" means the graduates who, after graduation, die, become incarcerated, are called to active military duty, are international students that leave the United States or do not have a visa allowing employment in the United States, or are continuing their education in an accredited or bureau-approved postsecondary institution.
- "Graduates Employed in the Field" means graduates who beginning within six months after a student completes the applicable educational program are gainfully employed, whose employment has been reported, and for whom the institution has documented verification of employment. For occupations for which the state requires passing an examination, the sixmonths period begins after the announcement of the examination results for the first examination available after a student completes an applicable educational program.
- "Placement Rate Employed in the Field" is calculated by dividing the number of graduates gainfully employed in the field by the number of graduates available for employment.
- "Number of Graduates Taking Exam" is the number of graduates who took the first available exam in the reported calendar year.



- "FirstAvailableExamDate" is the date for the first available exama fter as tudent completed approgram.
- "Passage Rate" is calculated by dividing the number of graduates who passed the exam by the number of graduates who took the reported licensing exam.
- "Number Who Passed First Available Exam" is the number of graduates who took and passed the first available licensing exam after completing the program.
- "Salary" is as reported by graduate or graduate's employer.
- "No Salary Information Reported" is the number of graduates for whom, after making reasonable attempts, the school was not able to obtain salary information.



# STUDENT'S RIGHT TO CANCEL

The student has the right to cancel the Enrollment Agreement and obtain a refund of charges paid for attendance through the first class session or the seventh day after enrollment, whichever is later. To cancel enrollment and/or obtain a refund, the student must provide written notice to the Office of the Registrar. If the student cancels the Agreement, the School will refund any money that s/he has paid, less any deduction for nonrefundable fees, and for any equipment not returned in good condition; within thirty days after his/her Notice of Cancellation is received.

If a student has received federal student financial aid funds, the student is entitled to a refund of moneys not paid from federal student financial aid program funds. SSU does not currently participate in federal aid programs. To cancel enrollment and/or obtain a refund, the student must provide written notice to the Office of Registrar, Southern States University, by mail at 1094 Cudahy Place, Suite 120, San Diego, CA, 92110, or by email at registrar@ssu.edu

Student's Initials:\_\_\_\_\_Date:\_\_\_\_\_Initial only after you have had sufficient time to read and understand the information.