

Associate of Applied Science in Business

2 years with full-time enrollment 3880 Kilroy Airport Way Long Beach, CA 90806 562-427-0861

www.devry.edu

SCHOOL PERFORMANCE FACT SHEET: Calendar years 2020 & 2021

On-Time Completion Rates (Graduation Rates) (includes data for the two calendar years prior to reporting)

Calendar Year	Number of Students Who Began The Program	Students Available for Graduation	Number of On- Time Graduates	On-Time Completion Rate
2020	7	7	1	14.3%
2021	0	0	0	0%

			Student's	Initials:		Date:		
Initial only	after yo	ou have had	sufficient	time to	read and	understar	nd the informa	ition.



Job Placement Rates (includes data for the two calendar years prior to reporting)

Calendar Year	Number of Students Who Began Program	Number of Graduates	Graduates Available for Employment	Graduates Employed in the Field	Placement Rate % Employed in the Field
2020	7	1	1	0	0%
2021	0	0	0	0	0%

You may obtain from the institution a list of the employment positions determined to be in the field for which a student received education and training. For undergraduate programs, this information is found within the academic catalog accessible at https://www.devry.edu/d/US Catalog.pdf. For graduate programs, this information is found within the academic catalog accessible at https://www.devry.edu/d/Keller_Catalog.pdf.

Gainfully Employed Categories (includes data for the two calendar years prior to reporting)

Part-Time vs. Full-Time Employment

Calendar Year	Graduates Employed in the Field 20-29 Hours per Week	Graduates Employed in the Field at Least 30 Hours Per Week	Total Graduates Employed in the Field
2020	0	0	0
2021	0	0	0

Single Position vs. Concurrent Aggregated Position

Calendar Year	Graduates Employed in the Field in a Single Position	Graduates Employed in the Field in Concurrent Aggregated Positions	Total Graduates Employed in the Field
2020	0	0	0
2021	0	0	0



Self-Employed / Freelance Positions

Calendar Year	Graduates Employed who are Self-Employed or Working Freelance	Total Graduates Employed in the Field		
2020	0	0		
2021	0	0		

Institutional Employment

Calendar Year	Graduates Employed in the Field who are Employed by the Institution, an Employer owned by the Institution, or an employer who Shares Ownership with the Institution.	Total Graduates Employed in the Field
2020	0	0
2021	0	0

	Student's Initials:	Date:	
--	---------------------	-------	--

Initial only after you have had sufficient time to read and understand the information.

License Examination Passage Rates (includes data for the two calendar years prior to reporting)

This program does not prepare students for a state licensure examination or this information is not available.

Calendar Year	Number of Graduates	Number of Students Taking Exam	Number Who Passed Exam	Number Who Failed Exam	Passage Rate
2020	n/a	n/a	n/a	n/a	n/a
2021	n/a	n/a	n/a	n/a	n/a

				Student	t's Initia	ls:			Date	:		
 _	_	_	_		_		_	_	_			_

Initial only after you have had sufficient time to read and understand the information.



Salary and Wage Information (includes data for the two calendar years prior to reporting)

Annual Salary and Wages Reported for Graduates Employed in the Field

Calendar Year	Graduates Available for Employment	Graduates Employed in Field
2020	1	0
2021	0	0

Calendar Year	\$20,001 - \$25,000	\$25,001 - \$30,000	\$30,001 - \$35,000	\$35,001 - \$40,000	\$40,001 - \$45,000	\$45,001 - \$50,000	No Salary Information Reported
2020	0	0	0	0	0	0	1
2021	0	0	0	0	0	0	0

A list of sources used to substantiate salary disclosures is available from the school. To obtain this information, please contact a local student support advisor.

Student's Initials:	D	ate:
	<u> </u>	

Initial only after you have had sufficient time to read and understand the information.

Cost of Educational Program

Total charges for the program for students completing on time in 2020: \$34,104 Total charges may be higher for students that do not complete on time.

Total charges for the program for students completing on time in 2021: \$34,104 Total charges may be higher for students that do not complete on time.

Student's Initials:	Date:
---------------------	-------

Initial only after you have had sufficient time to read and understand the information.

Page 4 of 9 Published: 12/1/2022



Federal Student Loan Debt

Calendar Year(s)	Most recent three year cohort default rate, as reported by the United States Department of Education.1	The percentage of enrolled students in 2020/21 receiving federal student loans to pay for this program.	The percentage of graduates in 2020/21 who took out federal student loans to pay for this program.	The average amount of federal student loan debt of 2020/21 graduates who took out federal student loans at this institution.
2020	8.6%	28.6%	100%	\$22,185
2021	2.3%	0%	0%	\$0

¹The percentage of students who defaulted on their federal student loans is called the Cohort Default Rate (CDR). It shows the percentage of this school's students who were more than 270 days (9 months) behind on their federal student loans within three years of when the first payment was due. This is the most recent CDR reported by the U.S. Department of Education.

Student's Initials:	Date:

Initial only after you have had sufficient time to read and understand the information.

Page 5 of 9 Published: 12/1/2022





This fact sheet is filed with the Bureau for Private Postsecondary Education. Regardless of any information you may have relating to completion rates, placement rates, starting salaries, or license exam passage rates, this fact sheet contains the information as calculated pursuant to state law.

Any questions a student may have regarding this fact sheet that have not been satisfactorily answered by the institution may be directed to the Bureau for Private Postsecondary Education at 1747 North Market, Suite 225, Sacramento, CA 95834, www.bppe.ca.gov, toll-free telephone number (888) 370-7589 or by fax (916) 263-1897.

School Performance Fact Sheet was reviewed and discussed with a school official prior to signing an enrollment agreement.		
Student's Name (print)		
Student's Signature		
Advisor's Signature	 	

My signature below certifies that I have read and understand this School Performance Fact Sheet. The



Definitions

- "Number of Students Who Began the Program" means the number of students who began a program who were scheduled to complete the program within 100% of the published program length within the reporting calendar year and excludes all students who cancelled during the cancellation period.
- "Students Available for Graduation" is the number of students who began the program minus the number of students who have died, been incarcerated, or been called to active military duty.
- "Number of On-time Graduates" is the number of students who completed the program within 100% of the published program length within the reporting calendar year.
- "On-time Completion Rate" is the number of on-time graduates divided by the number of students available for graduation.
- "150% Graduates" is the number of students who completed the program within 150% of the program length (includes on-time graduates).
- "150% Completion Rate" is the number of students who completed the program in the reported calendar year within 150% of the published program length, including on-time graduates, divided by the number of students available for graduation.
- "Graduates Available for Employment" means the number of graduates minus the number of graduates unavailable for employment.
- "Graduates Unavailable for Employment" means the graduates who, after graduation, die, become incarcerated, are called to active military duty, are international students that leave the United States or do not have a visa allowing employment in the United States, or are continuing their education in an accredited or bureau-approved postsecondary institution.
- "Graduates Employed in the Field" means graduates who beginning within six months after a student completes the applicable educational program are gainfully employed, whose employment has been reported, and for whom the institution has documented verification of employment. For occupations for which the state requires passing an examination, the six month period begins after the announcement of the examination results for the first examination available after a student completes an applicable educational program.



- "Placement Rate Employed in the Field" is calculated by dividing the number of graduates gainfully employed in the field by the number of graduates available for employment.
- "Number of Graduates Taking Exam" is the number of graduates who took the first available exam in the reported calendar year.
- "First Available Exam Date" is the date for the first available exam after a student completed a program.
- "Passage Rate" is calculated by dividing the number of graduates who passed the exam by the number of graduates who took the reported licensing exam.
- "Number Who Passed First Available Exam" is the number of graduates who took and passed the first available licensing exam after completing the program.
- "Salary" is as reported by graduate or graduate's employer.
- "No Salary Information Reported" is the number of graduates for whom, after making reasonable attempts, the school was not able to obtain salary information.
- "n/a" indicates that information is not available because either the program is too new or the information is not applicable to the program.

Page 8 of 9 Published: 12/1/2022



STATE OF CALIFORNIA STUDENT'S RIGHT TO CANCEL

A signed and dated copy of right to cancel must be attached to the enrollment agreement/graduate registration form of every California resident enrolling at DeVry University.

The Bureau for Private Postsecondary Education (BPPE) requires a full refund will be made to any student who cancels the enrollment agreement and obtains a refund of charges paid through attendance at the first class session, or the seventh day after enrollment, whichever is later.

DeVry's California Buyer's Right to Cancel policy allows students to cancel their enrollment agreement at any time prior to midnight of the tenth business day after signing an enrollment agreement, or through attendance at the first class session, whichever is later, for a return of all monies paid. The application fee will be refunded within 10 business days. To cancel enrollment, submit a signed and dated notice stating the applicant no longer wishes to enroll with the applicant's name and address (required to process the cancellation) to:

By mail:

DeVry University 1200 East Diehl Road Naperville, IL 60563 Attn: Customer Service

By fax: 630-574-1968

By email: DVUApplicationCancellations@devry.edu

My signature below certifies that I have read and understand the information contained in the California Student's Right to Cancel and that I have received an exact copy.

Student's Name (print)	Student's Signature	Date	
Advisor's Signature	Date		

Page 9 of 9 Published: 12/1/2022



Associate of Applied Science in Information Technology and Networking

2 years with full-time enrollment 3880 Kilroy Airport Way Long Beach, CA 90806 562-427-0861

www.devry.edu

SCHOOL PERFORMANCE FACT SHEET: Calendar years 2020 & 2021

On-Time Completion Rates (Graduation Rates) (includes data for the two calendar years prior to reporting)

Calendar Year	Number of Students Who Began The Program	Students Available for Graduation	Number of On- Time Graduates	On-Time Completion Rate
2020	0	0	0	0%
2021	1	1	1	100%

Student's Initia	ls:Date:	
Initial only after you have had sufficient time	to read and understand the	e information.



Job Placement Rates (includes data for the two calendar years prior to reporting)

Calendar Year	Number of Students Who Began Program	Number of Graduates	Graduates Available for Employment	Graduates Employed in the Field	Placement Rate % Employed in the Field
2020	0	0	0	0	0%
2021	1	1	1	0	0%

You may obtain from the institution a list of the employment positions determined to be in the field for which a student received education and training. For undergraduate programs, this information is found within the academic catalog accessible at https://www.devry.edu/d/US Catalog.pdf. For graduate programs, this information is found within the academic catalog accessible at https://www.devry.edu/d/Keller_Catalog.pdf.

Gainfully Employed Categories (includes data for the two calendar years prior to reporting)

Part-Time vs. Full-Time Employment

Calendar Year	Graduates Employed in the Field 20-29 Hours per Week	Graduates Employed in the Field at Least 30 Hours Per Week	Total Graduates Employed in the Field
2020	0	0	0
2021	0	0	0

Single Position vs. Concurrent Aggregated Position

Calendar Year	Graduates Employed in the Field in a Single Position	Graduates Employed in the Field in Concurrent Aggregated Positions	Total Graduates Employed in the Field
2020	0	0	0
2021	0	0	0



Self-Employed / Freelance Positions

Calendar Year	Graduates Employed who are Self-Employed or Working Freelance	Total Graduates Employed in the Field
2020	0	0
2021	0	0

Institutional Employment

Calendar Year	Graduates Employed in the Field who are Employed by the Institution, an Employer owned by the Institution, or an employer who Shares Ownership with the Institution.	Total Graduates Employed in the Field
2020	0	0
2021	0	0

Student's Initials: Date:	Student's Initials: Date:
---------------------------	---------------------------

Initial only after you have had sufficient time to read and understand the information.

License Examination Passage Rates (includes data for the two calendar years prior to reporting)

This program does not prepare students for a state licensure examination or this information is not available.

Calendar Year	Number of Graduates	Number of Students Taking Exam	Number Who Passed Exam	Number Who Failed Exam	Passage Rate
2020	n/a	n/a	n/a	n/a	n/a
2021	n/a	n/a	n/a	n/a	n/a

	Student's Initials:	Date:	
Initial only after	you have had sufficient time to re	ead and understan	d the information.



Salary and Wage Information (includes data for the two calendar years prior to reporting)

Annual Salary and Wages Reported for Graduates Employed in the Field

Calendar Year	Graduates Available for Employment	Graduates Employed in Field
2020	0	0
2021	1	0

Calendar Year	\$20,001 - \$25,000	\$25,001 - \$30,000	\$30,001 - \$35,000	\$35,001 - \$40,000	\$40,001 - \$45,000	\$45,001 - \$50,000	No Salary Information Reported
2020	0	0	0	0	0	0	0
2021	0	0	0	0	0	0	1

A list of sources used to substantiate salary disclosures is available from the school. To obtain this information, please contact a local student support advisor.

	Student's Initials:	Date:
Initial only a	fter you have had sufficient time to read a	and understand the information.
Cost of Educational Progra	m	
Total charges for the program f	or students completing on time in 2020: \$3	34,920
Total charges may be higher for	r students that do not complete on time.	

Total charges for the program for students completing on time in 2021: \$34,920 Total charges may be higher for students that do not complete on time.

Student's Initials:_	Date:	

Initial only after you have had sufficient time to read and understand the information.

Page 4 of 9 Published: 12/1/2022



Federal Student Loan Debt

Calendar Year(s)	Most recent three year cohort default rate, as reported by the United States Department of Education.1	The percentage of enrolled students in 2020/21 receiving federal student loans to pay for this program.	The percentage of graduates in 2020/21 who took out federal student loans to pay for this program.	The average amount of federal student loan debt of 2020/21 graduates who took out federal student loans at this institution.
2020	8.6%	0%	0%	\$0
2021	2.3%	100%	100%	\$53,283

¹The percentage of students who defaulted on their federal student loans is called the Cohort Default Rate (CDR). It shows the percentage of this school's students who were more than 270 days (9 months) behind on their federal student loans within three years of when the first payment was due. This is the most recent CDR reported by the U.S. Department of Education.

S	tudent's Initials:	Date:

Initial only after you have had sufficient time to read and understand the information.

Page 5 of 9 Published: 12/1/2022





This fact sheet is filed with the Bureau for Private Postsecondary Education. Regardless of any information you may have relating to completion rates, placement rates, starting salaries, or license exam passage rates, this fact sheet contains the information as calculated pursuant to state law.

Any questions a student may have regarding this fact sheet that have not been satisfactorily answered by the institution may be directed to the Bureau for Private Postsecondary Education at 1747 North Market, Suite 225, Sacramento, CA 95834, www.bppe.ca.gov, toll-free telephone number (888) 370-7589 or by fax (916) 263-1897.

School Performance Fact Sheet was reviewe enrollment agreement.	d and discussed with a school official prior to signing an
Student's Name (print)	
Student's Signature	
Advisor's Signature	

My signature below certifies that I have read and understand this School Performance Fact Sheet. The



Definitions

- "Number of Students Who Began the Program" means the number of students who began a program who were scheduled to complete the program within 100% of the published program length within the reporting calendar year and excludes all students who cancelled during the cancellation period.
- "Students Available for Graduation" is the number of students who began the program minus the number of students who have died, been incarcerated, or been called to active military duty.
- "Number of On-time Graduates" is the number of students who completed the program within 100% of the published program length within the reporting calendar year.
- "On-time Completion Rate" is the number of on-time graduates divided by the number of students available for graduation.
- "150% Graduates" is the number of students who completed the program within 150% of the program length (includes on-time graduates).
- "150% Completion Rate" is the number of students who completed the program in the reported calendar year within 150% of the published program length, including on-time graduates, divided by the number of students available for graduation.
- "Graduates Available for Employment" means the number of graduates minus the number of graduates unavailable for employment.
- "Graduates Unavailable for Employment" means the graduates who, after graduation, die, become incarcerated, are called to active military duty, are international students that leave the United States or do not have a visa allowing employment in the United States, or are continuing their education in an accredited or bureau-approved postsecondary institution.
- "Graduates Employed in the Field" means graduates who beginning within six months after a student completes the applicable educational program are gainfully employed, whose employment has been reported, and for whom the institution has documented verification of employment. For occupations for which the state requires passing an examination, the six month period begins after the announcement of the examination results for the first examination available after a student completes an applicable educational program.



- "Placement Rate Employed in the Field" is calculated by dividing the number of graduates gainfully employed in the field by the number of graduates available for employment.
- "Number of Graduates Taking Exam" is the number of graduates who took the first available exam in the reported calendar year.
- "First Available Exam Date" is the date for the first available exam after a student completed a program.
- "Passage Rate" is calculated by dividing the number of graduates who passed the exam by the number of graduates who took the reported licensing exam.
- "Number Who Passed First Available Exam" is the number of graduates who took and passed the first available licensing exam after completing the program.
- "Salary" is as reported by graduate or graduate's employer.
- "No Salary Information Reported" is the number of graduates for whom, after making reasonable attempts, the school was not able to obtain salary information.
- "n/a" indicates that information is not available because either the program is too new or the information is not applicable to the program.

Page 8 of 9 Published: 12/1/2022



STATE OF CALIFORNIA STUDENT'S RIGHT TO CANCEL

A signed and dated copy of right to cancel must be attached to the enrollment agreement/graduate registration form of every California resident enrolling at DeVry University.

The Bureau for Private Postsecondary Education (BPPE) requires a full refund will be made to any student who cancels the enrollment agreement and obtains a refund of charges paid through attendance at the first class session, or the seventh day after enrollment, whichever is later.

DeVry's California Buyer's Right to Cancel policy allows students to cancel their enrollment agreement at any time prior to midnight of the tenth business day after signing an enrollment agreement, or through attendance at the first class session, whichever is later, for a return of all monies paid. The application fee will be refunded within 10 business days. To cancel enrollment, submit a signed and dated notice stating the applicant no longer wishes to enroll with the applicant's name and address (required to process the cancellation) to:

By mail:

DeVry University 1200 East Diehl Road Naperville, IL 60563 Attn: Customer Service

By fax: 630-574-1968

By email: DVUApplicationCancellations@devry.edu

My signature below certifies that I have read and understand the information contained in the California Student's Right to Cancel and that I have received an exact copy.

Student's Name (print)	Student's Signature	Date	
Advisor's Signature	Date		

Page 9 of 9 Published: 12/1/2022



Bachelor of Science in Information Technology and Networking

4 years with full-time enrollment 3880 Kilroy Airport Way Long Beach, CA 90806 562-427-0861

www.devry.edu

SCHOOL PERFORMANCE FACT SHEET: Calendar years 2020 & 2021

On-Time Completion Rates (Graduation Rates) (includes data for the two calendar years prior to reporting)

Calendar Year	Number of Students Who Began The Program	Students Available for Graduation	Number of On- Time Graduates	On-Time Completion Rate
2020	0	0	0	0%
2021	0	0	0	0%

			Student's Ir	nitials:		_Date:		
Initial only	after y	ou have had	sufficient ti	me to rea	d and und	derstand	I the informa	tion.



Job Placement Rates (includes data for the two calendar years prior to reporting)

Calendar Year	Number of Students Who Began Program	Number of Graduates	Graduates Available for Employment	Graduates Employed in the Field	Placement Rate % Employed in the Field
2020	0	0	0	0	0%
2021	0	0	0	0	0%

You may obtain from the institution a list of the employment positions determined to be in the field for which a student received education and training. For undergraduate programs, this information is found within the academic catalog accessible at https://www.devry.edu/d/US Catalog.pdf. For graduate programs, this information is found within the academic catalog accessible at https://www.devry.edu/d/Keller_Catalog.pdf.

Gainfully Employed Categories (includes data for the two calendar years prior to reporting)

Part-Time vs. Full-Time Employment

Calendar Year	Graduates Employed in the Field 20-29 Hours per Week	Graduates Employed in the Field at Least 30 Hours Per Week	Total Graduates Employed in the Field
2020	0	0	0
2021	0	0	0

Single Position vs. Concurrent Aggregated Position

Calendar Year	Graduates Employed in the Field in a Single Position	Graduates Employed in the Field in Concurrent Aggregated Positions	Total Graduates Employed in the Field
2020	0	0	0
2021	0	0	0



Self-Employed / Freelance Positions

Calendar Year	Graduates Employed who are Self-Employed or Working Freelance	Total Graduates Employed in the Field
2020	0	0
2021	0	0

Institutional Employment

Calendar Year	Graduates Employed in the Field who are Employed by the Institution, an Employer owned by the Institution, or an employer who Shares Ownership with the Institution.	Total Graduates Employed in the Field
2020	0	0
2021	0	0

Student's Initials: Date:	Student's Initials: Date:
---------------------------	---------------------------

Initial only after you have had sufficient time to read and understand the information.

License Examination Passage Rates (includes data for the two calendar years prior to reporting)

This program does not prepare students for a state licensure examination or this information is not available.

Calendar Year	Number of Graduates	Number of Students Taking Exam	Number Who Passed Exam	Number Who Failed Exam	Passage Rate
2020	n/a	n/a	n/a	n/a	n/a
2021	n/a	n/a	n/a	n/a	n/a

	Student's Initials:	Date:	
Initial only after	you have had sufficient time to re	ead and understan	d the information.



Salary and Wage Information (includes data for the two calendar years prior to reporting)

Annual Salary and Wages Reported for Graduates Employed in the Field

Calendar Year	Graduates Available for Employment	Graduates Employed in Field
2020	0	0
2021	0	0

Calendar Year	\$20,001 - \$25,000	\$25,001 - \$30,000	\$30,001 - \$35,000	\$35,001 - \$40,000	\$40,001 - \$45,000	\$45,001 - \$50,000	No Salary Information Reported
2020	0	0	0	0	0	0	0
2021	0	0	0	0	0	0	0

A list of sources used to substantiate salary disclosures is available from the school. To obtain this information, please contact a local student support advisor.

	Student's Initials:	Date:
Initial only	after you have had sufficient time to read and	d understand the information.
Cost of Educational Progr	ram	

Total charges for the program for students completing on time in 2020: \$67,950 Total charges may be higher for students that do not complete on time.

Total charges for the program for students completing on time in 2021: \$67,050

Total charges for the program for students completing on time in 2021: \$67,950 Total charges may be higher for students that do not complete on time.

Student's Initials:	Date:

Initial only after you have had sufficient time to read and understand the information.

Page 4 of 9 Published: 12/1/2022



Federal Student Loan Debt

Calendar Year(s)	Most recent three year cohort default rate, as reported by the United States Department of Education.1	The percentage of enrolled students in 2020/21 receiving federal student loans to pay for this program.	The percentage of graduates in 2020/21 who took out federal student loans to pay for this program.	The average amount of federal student loan debt of 2020/21 graduates who took out federal student loans at this institution.
2020	8.6%	0%	0%	\$0
2021	2.3%	0%	0%	\$0

¹The percentage of students who defaulted on their federal student loans is called the Cohort Default Rate (CDR). It shows the percentage of this school's students who were more than 270 days (9 months) behind on their federal student loans within three years of when the first payment was due. This is the most recent CDR reported by the U.S. Department of Education.

Initial only after you have had sufficient time to read and understand the information.

Page 5 of 9 Published: 12/1/2022





This fact sheet is filed with the Bureau for Private Postsecondary Education. Regardless of any information you may have relating to completion rates, placement rates, starting salaries, or license exam passage rates, this fact sheet contains the information as calculated pursuant to state law.

Any questions a student may have regarding this fact sheet that have not been satisfactorily answered by the institution may be directed to the Bureau for Private Postsecondary Education at 1747 North Market, Suite 225, Sacramento, CA 95834, www.bppe.ca.gov, toll-free telephone number (888) 370-7589 or by fax (916) 263-1897.

School Performance Fact Sheet was reviewed and discussed with a school official prior to signing an enrollment agreement.				
Student's Name (print)				
Student's Signature				
Advisor's Signature	 			

My signature below certifies that I have read and understand this School Performance Fact Sheet. The



Definitions

- "Number of Students Who Began the Program" means the number of students who began a program who
 were scheduled to complete the program within 100% of the published program length within the
 reporting calendar year and excludes all students who cancelled during the cancellation period.
- "Students Available for Graduation" is the number of students who began the program minus the number of students who have died, been incarcerated, or been called to active military duty.
- "Number of On-time Graduates" is the number of students who completed the program within 100% of the published program length within the reporting calendar year.
- "On-time Completion Rate" is the number of on-time graduates divided by the number of students available for graduation.
- "150% Graduates" is the number of students who completed the program within 150% of the program length (includes on-time graduates).
- "150% Completion Rate" is the number of students who completed the program in the reported calendar year within 150% of the published program length, including on-time graduates, divided by the number of students available for graduation.
- "Graduates Available for Employment" means the number of graduates minus the number of graduates unavailable for employment.
- "Graduates Unavailable for Employment" means the graduates who, after graduation, die, become
 incarcerated, are called to active military duty, are international students that leave the United States or
 do not have a visa allowing employment in the United States, or are continuing their education in an
 accredited or bureau-approved postsecondary institution.
- "Graduates Employed in the Field" means graduates who beginning within six months after a student completes the applicable educational program are gainfully employed, whose employment has been reported, and for whom the institution has documented verification of employment. For occupations for which the state requires passing an examination, the six month period begins after the announcement of the examination results for the first examination available after a student completes an applicable educational program.



- "Placement Rate Employed in the Field" is calculated by dividing the number of graduates gainfully employed in the field by the number of graduates available for employment.
- "Number of Graduates Taking Exam" is the number of graduates who took the first available exam in the reported calendar year.
- "First Available Exam Date" is the date for the first available exam after a student completed a program.
- "Passage Rate" is calculated by dividing the number of graduates who passed the exam by the number of graduates who took the reported licensing exam.
- "Number Who Passed First Available Exam" is the number of graduates who took and passed the first available licensing exam after completing the program.
- "Salary" is as reported by graduate or graduate's employer.
- "No Salary Information Reported" is the number of graduates for whom, after making reasonable attempts, the school was not able to obtain salary information.
- "n/a" indicates that information is not available because either the program is too new or the information is not applicable to the program.

Page 8 of 9 Published: 12/1/2022



STATE OF CALIFORNIA STUDENT'S RIGHT TO CANCEL

A signed and dated copy of right to cancel must be attached to the enrollment agreement/graduate registration form of every California resident enrolling at DeVry University.

The Bureau for Private Postsecondary Education (BPPE) requires a full refund will be made to any student who cancels the enrollment agreement and obtains a refund of charges paid through attendance at the first class session, or the seventh day after enrollment, whichever is later.

DeVry's California Buyer's Right to Cancel policy allows students to cancel their enrollment agreement at any time prior to midnight of the tenth business day after signing an enrollment agreement, or through attendance at the first class session, whichever is later, for a return of all monies paid. The application fee will be refunded within 10 business days. To cancel enrollment, submit a signed and dated notice stating the applicant no longer wishes to enroll with the applicant's name and address (required to process the cancellation) to:

By mail:

DeVry University 1200 East Diehl Road Naperville, IL 60563 Attn: Customer Service

By fax: 630-574-1968

By email: DVUApplicationCancellations@devry.edu

My signature below certifies that I have read and understand the information contained in the California Student's Right to Cancel and that I have received an exact copy.

Student's Name (print)	Student's Signature	Date	
Advisor's Signature	Date		

Page 9 of 9 Published: 12/1/2022



Bachelor of Science in Business Administration

4 years with full-time enrollment 3880 Kilroy Airport Way Long Beach, CA 90806 562-427-0861

www.devry.edu

SCHOOL PERFORMANCE FACT SHEET: Calendar years 2020 & 2021

On-Time Completion Rates (Graduation Rates) (includes data for the two calendar years prior to reporting)

Calendar Year	Number of Students Who Began The Program	Students Available for Graduation	Number of On- Time Graduates	On-Time Completion Rate
2020	42	42	9	21.4%
2021	0	0	0	0%

			Student's	Initials:		Date:		
Initial only	after yo	ou have had	sufficient	time to	read and	understar	nd the informa	ition.



Job Placement Rates (includes data for the two calendar years prior to reporting)

Calendar Year	Number of Students Who Began Program	Number of Graduates	Graduates Available for Employment	Graduates Employed in the Field	Placement Rate % Employed in the Field
2020	42	9	9	0	0%
2021	0	0	0	0	0%

You may obtain from the institution a list of the employment positions determined to be in the field for which a student received education and training. For undergraduate programs, this information is found within the academic catalog accessible at https://www.devry.edu/d/US. For graduate programs, this information is found within the academic catalog accessible at https://www.devry.edu/d/Keller_Catalog.pdf.

Gainfully Employed Categories (includes data for the two calendar years prior to reporting)

Part-Time vs. Full-Time Employment

Calendar Year	Graduates Employed in the Field 20-29 Hours per Week	Graduates Employed in the Field at Least 30 Hours Per Week	Total Graduates Employed in the Field
2020	0	0	0
2021	0	0	0

Single Position vs. Concurrent Aggregated Position

Calendar Year	Graduates Employed in the Field in a Single Position	Graduates Employed in the Field in Concurrent Aggregated Positions	Total Graduates Employed in the Field
2020	0	0	0
2021	0	0	0



Self-Employed / Freelance Positions

Calendar Year	Graduates Employed who are Self-Employed or Working Freelance	Total Graduates Employed in the Field
2020	0	0
2021	0	0

Institutional Employment

Calendar Year	Graduates Employed in the Field who are Employed by the Institution, an Employer owned by the Institution, or an employer who Shares Ownership with the Institution.	Total Graduates Employed in the Field
2020	0	0
2021	0	0

Stadent Similars. Date.	Student's Initials:	Date:	
-------------------------	---------------------	-------	--

Initial only after you have had sufficient time to read and understand the information.

License Examination Passage Rates (includes data for the two calendar years prior to reporting)

This program does not prepare students for a state licensure examination or this information is not available.

Calendar Year	Number of Graduates	Number of Students Taking Exam	Number Who Passed Exam	Number Who Failed Exam	Passage Rate
2020	n/a	n/a	n/a	n/a	n/a
2021	n/a	n/a	n/a	n/a	n/a

			Student's Initia	als:	Date:	
Initial only	after y	you have had	sufficient time	to read and	understand	the information.

, ,



Salary and Wage Information (includes data for the two calendar years prior to reporting)

Annual Salary and Wages Reported for Graduates Employed in the Field

Calendar Year	Graduates Available for Employment	Graduates Employed in Field
2020	9	0
2021	0	0

Calendar Year	\$20,001 - \$25,000	\$25,001 - \$30,000	\$30,001 - \$35,000	\$35,001 - \$40,000	\$40,001 - \$45,000	\$45,001 - \$50,000	No Salary Information Reported
2020	0	0	0	0	0	0	9
2021	0	0	0	0	0	0	0

A list of sources used to substantiate salary disclosures is available from the school. To obtain this information, please contact a local student support advisor.

	Student's Initials:	Date:
Initial only after you have had	sufficient time to read and i	understand the information.

Cost of Educational Program

Total charges for the program for students completing on time in 2020: \$68,806 Total charges may be higher for students that do not complete on time.

Total charges for the program for students completing on time in 2021: \$68,806 Total charges may be higher for students that do not complete on time.

Student's Initials:Date:	

Initial only after you have had sufficient time to read and understand the information.

Page 4 of 9 Published: 12/1/2022



Federal Student Loan Debt

Calendar Year(s)	Most recent three year cohort default rate, as reported by the United States Department of Education.1	The percentage of enrolled students in 2020/21 receiving federal student loans to pay for this program.	The percentage of graduates in 2020/21 who took out federal student loans to pay for this program.	The average amount of federal student loan debt of 2020/21 graduates who took out federal student loans at this institution.
2020	8.6%	9.5%	44.4%	\$47,486.25
2021	2.3%	0%	0%	\$0

¹The percentage of students who defaulted on their federal student loans is called the Cohort Default Rate (CDR). It shows the percentage of this school's students who were more than 270 days (9 months) behind on their federal student loans within three years of when the first payment was due. This is the most recent CDR reported by the U.S. Department of Education.

Student's Initials: Date:	
---------------------------	--

Initial only after you have had sufficient time to read and understand the information.

Page 5 of 9 Published: 12/1/2022





This fact sheet is filed with the Bureau for Private Postsecondary Education. Regardless of any information you may have relating to completion rates, placement rates, starting salaries, or license exam passage rates, this fact sheet contains the information as calculated pursuant to state law.

Any questions a student may have regarding this fact sheet that have not been satisfactorily answered by the institution may be directed to the Bureau for Private Postsecondary Education at 1747 North Market, Suite 225, Sacramento, CA 95834, www.bppe.ca.gov, toll-free telephone number (888) 370-7589 or by fax (916) 263-1897.

School Performance Fact Sheet was reviewe enrollment agreement.	d and discussed with a school official prior to signing an
Student's Name (print)	
Student's Signature	
Advisor's Signature	

My signature below certifies that I have read and understand this School Performance Fact Sheet. The



Definitions

- "Number of Students Who Began the Program" means the number of students who began a program who were scheduled to complete the program within 100% of the published program length within the reporting calendar year and excludes all students who cancelled during the cancellation period.
- "Students Available for Graduation" is the number of students who began the program minus the number of students who have died, been incarcerated, or been called to active military duty.
- "Number of On-time Graduates" is the number of students who completed the program within 100% of the published program length within the reporting calendar year.
- "On-time Completion Rate" is the number of on-time graduates divided by the number of students available for graduation.
- "150% Graduates" is the number of students who completed the program within 150% of the program length (includes on-time graduates).
- "150% Completion Rate" is the number of students who completed the program in the reported calendar year within 150% of the published program length, including on-time graduates, divided by the number of students available for graduation.
- "Graduates Available for Employment" means the number of graduates minus the number of graduates unavailable for employment.
- "Graduates Unavailable for Employment" means the graduates who, after graduation, die, become incarcerated, are called to active military duty, are international students that leave the United States or do not have a visa allowing employment in the United States, or are continuing their education in an accredited or bureau-approved postsecondary institution.
- "Graduates Employed in the Field" means graduates who beginning within six months after a student completes the applicable educational program are gainfully employed, whose employment has been reported, and for whom the institution has documented verification of employment. For occupations for which the state requires passing an examination, the six month period begins after the announcement of the examination results for the first examination available after a student completes an applicable educational program.



- "Placement Rate Employed in the Field" is calculated by dividing the number of graduates gainfully employed in the field by the number of graduates available for employment.
- "Number of Graduates Taking Exam" is the number of graduates who took the first available exam in the reported calendar year.
- "First Available Exam Date" is the date for the first available exam after a student completed a program.
- "Passage Rate" is calculated by dividing the number of graduates who passed the exam by the number of graduates who took the reported licensing exam.
- "Number Who Passed First Available Exam" is the number of graduates who took and passed the first available licensing exam after completing the program.
- "Salary" is as reported by graduate or graduate's employer.
- "No Salary Information Reported" is the number of graduates for whom, after making reasonable attempts, the school was not able to obtain salary information.
- "n/a" indicates that information is not available because either the program is too new or the information is not applicable to the program.

Page 8 of 9 Published: 12/1/2022



STATE OF CALIFORNIA STUDENT'S RIGHT TO CANCEL

A signed and dated copy of right to cancel must be attached to the enrollment agreement/graduate registration form of every California resident enrolling at DeVry University.

The Bureau for Private Postsecondary Education (BPPE) requires a full refund will be made to any student who cancels the enrollment agreement and obtains a refund of charges paid through attendance at the first class session, or the seventh day after enrollment, whichever is later.

DeVry's California Buyer's Right to Cancel policy allows students to cancel their enrollment agreement at any time prior to midnight of the tenth business day after signing an enrollment agreement, or through attendance at the first class session, whichever is later, for a return of all monies paid. The application fee will be refunded within 10 business days. To cancel enrollment, submit a signed and dated notice stating the applicant no longer wishes to enroll with the applicant's name and address (required to process the cancellation) to:

By mail:

DeVry University 1200 East Diehl Road Naperville, IL 60563 Attn: Customer Service

By fax: 630-574-1968

By email: DVUApplicationCancellations@devry.edu

My signature below certifies that I have read and understand the information contained in the California Student's Right to Cancel and that I have received an exact copy.

Student's Name (print)	Student's Signature	Date	
Advisor's Signature	Date		

Page 9 of 9 Published: 12/1/2022



Bachelor of Science in Business Administration, Plan II

4 years with full-time enrollment 3880 Kilroy Airport Way Long Beach, CA 90806 562-427-0861

www.devry.edu

SCHOOL PERFORMANCE FACT SHEET: Calendar years 2020 & 2021

On-Time Completion Rates (Graduation Rates) (includes data for the two calendar years prior to reporting)

Calendar Year	Number of Students Who Began The Program	Students Available for Graduation	Number of On- Time Graduates	On-Time Completion Rate
2020	42	42	9	21.4%
2021	0	0	0	0%

		Student's Initial	s:	Date:	
Initial only aft	ter you have had	sufficient time	o read and un	derstand	the information.



Job Placement Rates (includes data for the two calendar years prior to reporting)

Calendar Year	Number of Students Who Began Program	Number of Graduates	Graduates Available for Employment	Graduates Employed in the Field	Placement Rate % Employed in the Field
2020	42	9	9	0	0%
2021	0	0	0	0	0%

You may obtain from the institution a list of the employment positions determined to be in the field for which a student received education and training. For undergraduate programs, this information is found within the academic catalog accessible at https://www.devry.edu/d/US. For graduate programs, this information is found within the academic catalog accessible at https://www.devry.edu/d/Keller_Catalog.pdf.

Gainfully Employed Categories (includes data for the two calendar years prior to reporting)

Part-Time vs. Full-Time Employment

Calendar Year	Graduates Employed in the Field 20-29 Hours per Week	Graduates Employed in the Field at Least 30 Hours Per Week	Total Graduates Employed in the Field
2020	0	0	0
2021	0	0	0

Single Position vs. Concurrent Aggregated Position

Calendar Year	Graduates Employed in the Field in a Single Position	Graduates Employed in the Field in Concurrent Aggregated Positions	Total Graduates Employed in the Field
2020	0	0	0
2021	0	0	0



Self-Employed / Freelance Positions

Calendar Year	Graduates Employed who are Self-Employed or Working Freelance	Total Graduates Employed in the Field
2020	0	0
2021	0	0

Institutional Employment

Calendar Year	Graduates Employed in the Field who are Employed by the Institution, an Employer owned by the Institution, or an employer who Shares Ownership with the Institution.	Total Graduates Employed in the Field
2020	0	0
2021	0	0

Stadent Similars. Date.	Student's Initials:	Date:	
-------------------------	---------------------	-------	--

Initial only after you have had sufficient time to read and understand the information.

License Examination Passage Rates (includes data for the two calendar years prior to reporting)

This program does not prepare students for a state licensure examination or this information is not available.

Calendar Year	Number of Graduates	Number of Students Taking Exam	Number Who Passed Exam	Number Who Failed Exam	Passage Rate
2020	n/a	n/a	n/a	n/a	n/a
2021	n/a	n/a	n/a	n/a	n/a

			Student's Initia	als:	Date:	
Initial only	after y	you have had	sufficient time	to read and	understand	the information.

, ,



Salary and Wage Information (includes data for the two calendar years prior to reporting)

Annual Salary and Wages Reported for Graduates Employed in the Field

Calendar Year	Graduates Available for Employment	Graduates Employed in Field
2020	9	0
2021	0	0

Calendar Year	\$20,001 - \$25,000	\$25,001 - \$30,000	\$30,001 - \$35,000	\$35,001 - \$40,000	\$40,001 - \$45,000	\$45,001 - \$50,000	No Salary Information Reported
2020	0	0	0	0	0	0	9
2021	0	0	0	0	0	0	0

A list of sources used to substantiate salary disclosures is available from the school. To obtain this information, please contact a local student support advisor.

	Student's Initials:	Date:
Initial only after you have had	sufficient time to read and i	understand the information.

Cost of Educational Program

Total charges for the program for students completing on time in 2020: \$68,806 Total charges may be higher for students that do not complete on time.

Total charges for the program for students completing on time in 2021: \$68,806 Total charges may be higher for students that do not complete on time.

Student's Initials:Date:	

Initial only after you have had sufficient time to read and understand the information.

Page 4 of 9 Published: 12/1/2022



Federal Student Loan Debt

Calendar Year(s)	Most recent three year cohort default rate, as reported by the United States Department of Education.1	The percentage of enrolled students in 2020/21 receiving federal student loans to pay for this program.	The percentage of graduates in 2020/21 who took out federal student loans to pay for this program.	The average amount of federal student loan debt of 2020/21 graduates who took out federal student loans at this institution.
2020	8.6%	9.5%	44.4%	\$47,486.25
2021	2.3%	0%	0%	\$0

¹The percentage of students who defaulted on their federal student loans is called the Cohort Default Rate (CDR). It shows the percentage of this school's students who were more than 270 days (9 months) behind on their federal student loans within three years of when the first payment was due. This is the most recent CDR reported by the U.S. Department of Education.

Student's Initials: Date:	
---------------------------	--

Initial only after you have had sufficient time to read and understand the information.

Page 5 of 9 Published: 12/1/2022





This fact sheet is filed with the Bureau for Private Postsecondary Education. Regardless of any information you may have relating to completion rates, placement rates, starting salaries, or license exam passage rates, this fact sheet contains the information as calculated pursuant to state law.

Any questions a student may have regarding this fact sheet that have not been satisfactorily answered by the institution may be directed to the Bureau for Private Postsecondary Education at 1747 North Market, Suite 225, Sacramento, CA 95834, www.bppe.ca.gov, toll-free telephone number (888) 370-7589 or by fax (916) 263-1897.

School Performance Fact Sheet was reviewe enrollment agreement.	d and discussed with a school official prior to signing an
Student's Name (print)	
Student's Signature	
Advisor's Signature	

My signature below certifies that I have read and understand this School Performance Fact Sheet. The



Definitions

- "Number of Students Who Began the Program" means the number of students who began a program who were scheduled to complete the program within 100% of the published program length within the reporting calendar year and excludes all students who cancelled during the cancellation period.
- "Students Available for Graduation" is the number of students who began the program minus the number of students who have died, been incarcerated, or been called to active military duty.
- "Number of On-time Graduates" is the number of students who completed the program within 100% of the published program length within the reporting calendar year.
- "On-time Completion Rate" is the number of on-time graduates divided by the number of students available for graduation.
- "150% Graduates" is the number of students who completed the program within 150% of the program length (includes on-time graduates).
- "150% Completion Rate" is the number of students who completed the program in the reported calendar year within 150% of the published program length, including on-time graduates, divided by the number of students available for graduation.
- "Graduates Available for Employment" means the number of graduates minus the number of graduates unavailable for employment.
- "Graduates Unavailable for Employment" means the graduates who, after graduation, die, become incarcerated, are called to active military duty, are international students that leave the United States or do not have a visa allowing employment in the United States, or are continuing their education in an accredited or bureau-approved postsecondary institution.
- "Graduates Employed in the Field" means graduates who beginning within six months after a student completes the applicable educational program are gainfully employed, whose employment has been reported, and for whom the institution has documented verification of employment. For occupations for which the state requires passing an examination, the six month period begins after the announcement of the examination results for the first examination available after a student completes an applicable educational program.



- "Placement Rate Employed in the Field" is calculated by dividing the number of graduates gainfully employed in the field by the number of graduates available for employment.
- "Number of Graduates Taking Exam" is the number of graduates who took the first available exam in the reported calendar year.
- "First Available Exam Date" is the date for the first available exam after a student completed a program.
- "Passage Rate" is calculated by dividing the number of graduates who passed the exam by the number of graduates who took the reported licensing exam.
- "Number Who Passed First Available Exam" is the number of graduates who took and passed the first available licensing exam after completing the program.
- "Salary" is as reported by graduate or graduate's employer.
- "No Salary Information Reported" is the number of graduates for whom, after making reasonable attempts, the school was not able to obtain salary information.
- "n/a" indicates that information is not available because either the program is too new or the information is not applicable to the program.

Page 8 of 9 Published: 12/1/2022



STATE OF CALIFORNIA STUDENT'S RIGHT TO CANCEL

A signed and dated copy of right to cancel must be attached to the enrollment agreement/graduate registration form of every California resident enrolling at DeVry University.

The Bureau for Private Postsecondary Education (BPPE) requires a full refund will be made to any student who cancels the enrollment agreement and obtains a refund of charges paid through attendance at the first class session, or the seventh day after enrollment, whichever is later.

DeVry's California Buyer's Right to Cancel policy allows students to cancel their enrollment agreement at any time prior to midnight of the tenth business day after signing an enrollment agreement, or through attendance at the first class session, whichever is later, for a return of all monies paid. The application fee will be refunded within 10 business days. To cancel enrollment, submit a signed and dated notice stating the applicant no longer wishes to enroll with the applicant's name and address (required to process the cancellation) to:

By mail:

DeVry University 1200 East Diehl Road Naperville, IL 60563 Attn: Customer Service

By fax: 630-574-1968

By email: DVUApplicationCancellations@devry.edu

My signature below certifies that I have read and understand the information contained in the California Student's Right to Cancel and that I have received an exact copy.

Student's Name (print)	Student's Signature	Date	
Advisor's Signature	Date		

Page 9 of 9 Published: 12/1/2022



Bachelor of Science in Healthcare Administration

4 years with full-time enrollment 3880 Kilroy Airport Way Long Beach, CA 90806 562-427-0861

www.devry.edu

SCHOOL PERFORMANCE FACT SHEET: Calendar years 2020 & 2021

On-Time Completion Rates (Graduation Rates) (includes data for the two calendar years prior to reporting)

Calendar Year	Number of Students Who Began The Program	Students Available for Graduation	Number of On- Time Graduates	On-Time Completion Rate
2020	4	4	0	0%
2021	0	0	0	0%

			Student's Ir	nitials:		_Date:		
Initial only	after y	ou have had	sufficient ti	me to rea	d and und	derstand	I the informa	tion.



Job Placement Rates (includes data for the two calendar years prior to reporting)

Calendar Year	Number of Students Who Began Program	Number of Graduates	Graduates Available for Employment	Graduates Employed in the Field	Placement Rate % Employed in the Field
2020	4	0	0	0	0%
2021	0	0	0	0	0%

You may obtain from the institution a list of the employment positions determined to be in the field for which a student received education and training. For undergraduate programs, this information is found within the academic catalog accessible at https://www.devry.edu/d/US Catalog.pdf. For graduate programs, this information is found within the academic catalog accessible at https://www.devry.edu/d/Keller Catalog.pdf.

Gainfully Employed Categories (includes data for the two calendar years prior to reporting)

Part-Time vs. Full-Time Employment

Calendar Year	Graduates Employed in the Field 20-29 Hours per Week	Graduates Employed in the Field at Least 30 Hours Per Week	Total Graduates Employed in the Field
2020	0	0	0
2021	0	0	0

Single Position vs. Concurrent Aggregated Position

Calendar Year	Graduates Employed in the Field in a Single Position	Graduates Employed in the Field in Concurrent Aggregated Positions	Total Graduates Employed in the Field
2020	0	0	0
2021	0	0	0



Self-Employed / Freelance Positions

Calendar Year	Graduates Employed who are Self-Employed or Working Freelance	Total Graduates Employed in the Field
2020	0	0
2021	0	0

Institutional Employment

Calendar Year	Graduates Employed in the Field who are Employed by the Institution, an Employer owned by the Institution, or an employer who Shares Ownership with the Institution.	Total Graduates Employed in the Field
2020	0	0
2021	0	0

	Student's Initials:	Date:	
--	---------------------	-------	--

Initial only after you have had sufficient time to read and understand the information.

License Examination Passage Rates (includes data for the two calendar years prior to reporting)

This program does not prepare students for a state licensure examination or this information is not available.

Calendar Year	Number of Graduates	Number of Students Taking Exam	Number Who Passed Exam	Number Who Failed Exam	Passage Rate
2020	n/a	n/a	n/a	n/a	n/a
2021	n/a	n/a	n/a	n/a	n/a

				Student	t's Initia	ls:			Date	:		
 _	_	_	_		_		_	_	_			_

Initial only after you have had sufficient time to read and understand the information.



Salary and Wage Information (includes data for the two calendar years prior to reporting)

Annual Salary and Wages Reported for Graduates Employed in the Field

Calendar Year	Graduates Available for Employment	Graduates Employed in Field
2020	0	0
2021	0	0

Calendar Year	\$20,001 - \$25,000	\$25,001 - \$30,000	\$30,001 - \$35,000	\$35,001 - \$40,000	\$40,001 - \$45,000	\$45,001 - \$50,000	No Salary Information Reported
2020	0	0	0	0	0	0	0
2021	0	0	0	0	0	0	0

A list of sources used to substantiate salary disclosures is available from the school. To obtain this information, please contact a local student support advisor.

Student's Initials:	Date:	

Initial only after you have had sufficient time to read and understand the information.

Cost of Educational Program

Total charges for the program for students completing on time in 2020: \$69,834 Total charges may be higher for students that do not complete on time.

Total charges for the program for students completing on time in 2021: \$69,834 Total charges may be higher for students that do not complete on time.

Student's Initials:Date:	
--------------------------	--

Initial only after you have had sufficient time to read and understand the information.

Page 4 of 9 Published: 12/1/2022



Federal Student Loan Debt

Calendar Year(s)	Most recent three year cohort default rate, as reported by the United States Department of Education.1	The percentage of enrolled students in 2020/21 receiving federal student loans to pay for this program.	The percentage of graduates in 2020/21 who took out federal student loans to pay for this program.	The average amount of federal student loan debt of 2020/21 graduates who took out federal student loans at this institution.
2020	8.6%	0%	0%	\$0
2021	2.3%	0%	0%	\$0

¹The percentage of students who defaulted on their federal student loans is called the Cohort Default Rate (CDR). It shows the percentage of this school's students who were more than 270 days (9 months) behind on their federal student loans within three years of when the first payment was due. This is the most recent CDR reported by the U.S. Department of Education.

Student's Initials:	 Date:
Student's Initials:	 Date:

Initial only after you have had sufficient time to read and understand the information.

Page 5 of 9 Published: 12/1/2022





This fact sheet is filed with the Bureau for Private Postsecondary Education. Regardless of any information you may have relating to completion rates, placement rates, starting salaries, or license exam passage rates, this fact sheet contains the information as calculated pursuant to state law.

Any questions a student may have regarding this fact sheet that have not been satisfactorily answered by the institution may be directed to the Bureau for Private Postsecondary Education at 1747 North Market, Suite 225, Sacramento, CA 95834, www.bppe.ca.gov, toll-free telephone number (888) 370-7589 or by fax (916) 263-1897.

School Performance Fact Sheet was reviewe enrollment agreement.	d and discussed with a school official prior to signing an
Student's Name (print)	
Student's Signature	
Advisor's Signature	

My signature below certifies that I have read and understand this School Performance Fact Sheet. The



Definitions

- "Number of Students Who Began the Program" means the number of students who began a program who were scheduled to complete the program within 100% of the published program length within the reporting calendar year and excludes all students who cancelled during the cancellation period.
- "Students Available for Graduation" is the number of students who began the program minus the number of students who have died, been incarcerated, or been called to active military duty.
- "Number of On-time Graduates" is the number of students who completed the program within 100% of the published program length within the reporting calendar year.
- "On-time Completion Rate" is the number of on-time graduates divided by the number of students available for graduation.
- "150% Graduates" is the number of students who completed the program within 150% of the program length (includes on-time graduates).
- "150% Completion Rate" is the number of students who completed the program in the reported calendar year within 150% of the published program length, including on-time graduates, divided by the number of students available for graduation.
- "Graduates Available for Employment" means the number of graduates minus the number of graduates unavailable for employment.
- "Graduates Unavailable for Employment" means the graduates who, after graduation, die, become incarcerated, are called to active military duty, are international students that leave the United States or do not have a visa allowing employment in the United States, or are continuing their education in an accredited or bureau-approved postsecondary institution.
- "Graduates Employed in the Field" means graduates who beginning within six months after a student completes the applicable educational program are gainfully employed, whose employment has been reported, and for whom the institution has documented verification of employment. For occupations for which the state requires passing an examination, the six month period begins after the announcement of the examination results for the first examination available after a student completes an applicable educational program.



- "Placement Rate Employed in the Field" is calculated by dividing the number of graduates gainfully employed in the field by the number of graduates available for employment.
- "Number of Graduates Taking Exam" is the number of graduates who took the first available exam in the reported calendar year.
- "First Available Exam Date" is the date for the first available exam after a student completed a program.
- "Passage Rate" is calculated by dividing the number of graduates who passed the exam by the number of graduates who took the reported licensing exam.
- "Number Who Passed First Available Exam" is the number of graduates who took and passed the first available licensing exam after completing the program.
- "Salary" is as reported by graduate or graduate's employer.
- "No Salary Information Reported" is the number of graduates for whom, after making reasonable attempts, the school was not able to obtain salary information.
- "n/a" indicates that information is not available because either the program is too new or the information is not applicable to the program.

Page 8 of 9 Published: 12/1/2022



STATE OF CALIFORNIA STUDENT'S RIGHT TO CANCEL

A signed and dated copy of right to cancel must be attached to the enrollment agreement/graduate registration form of every California resident enrolling at DeVry University.

The Bureau for Private Postsecondary Education (BPPE) requires a full refund will be made to any student who cancels the enrollment agreement and obtains a refund of charges paid through attendance at the first class session, or the seventh day after enrollment, whichever is later.

DeVry's California Buyer's Right to Cancel policy allows students to cancel their enrollment agreement at any time prior to midnight of the tenth business day after signing an enrollment agreement, or through attendance at the first class session, whichever is later, for a return of all monies paid. The application fee will be refunded within 10 business days. To cancel enrollment, submit a signed and dated notice stating the applicant no longer wishes to enroll with the applicant's name and address (required to process the cancellation) to:

By mail:

DeVry University 1200 East Diehl Road Naperville, IL 60563 Attn: Customer Service

By fax: 630-574-1968

By email: DVUApplicationCancellations@devry.edu

My signature below certifies that I have read and understand the information contained in the California Student's Right to Cancel and that I have received an exact copy.

Student's Name (print)	Student's Signature	Date	
Advisor's Signature	Date		

Page 9 of 9 Published: 12/1/2022



Bachelor of Science in Justice Administration

4 years with full-time enrollment 3880 Kilroy Airport Way Long Beach, CA 90806 562-427-0861

www.devry.edu

SCHOOL PERFORMANCE FACT SHEET: Calendar years 2020 & 2021

On-Time Completion Rates (Graduation Rates) (includes data for the two calendar years prior to reporting)

Calendar Year	Number of Students Who Began The Program	Students Available for Graduation	Number of On- Time Graduates	On-Time Completion Rate
2020	22	21	6	28.6%
2021	0	0	0	0%

			Student's	Initials:		Date:		
Initial only	after yo	ou have had	sufficient	time to	read and	understar	nd the informa	ition.



Job Placement Rates (includes data for the two calendar years prior to reporting)

Calendar Year	Number of Students Who Began Program	Number of Graduates	Graduates Available for Employment	Graduates Employed in the Field	Placement Rate % Employed in the Field
2020	22	6	6	0	0%
2021	0	0	0	0	0%

You may obtain from the institution a list of the employment positions determined to be in the field for which a student received education and training. For undergraduate programs, this information is found within the academic catalog accessible at https://www.devry.edu/d/US Catalog.pdf. For graduate programs, this information is found within the academic catalog accessible at https://www.devry.edu/d/Keller_Catalog.pdf.

Gainfully Employed Categories (includes data for the two calendar years prior to reporting)

Part-Time vs. Full-Time Employment

Calendar Year	Graduates Employed in the Field 20-29 Hours per Week	Graduates Employed in the Field at Least 30 Hours Per Week	Total Graduates Employed in the Field
2020	0	0	0
2021	0	0	0

Single Position vs. Concurrent Aggregated Position

Calendar Year	Graduates Employed in the Field in a Single Position	Graduates Employed in the Field in Concurrent Aggregated Positions	Total Graduates Employed in the Field
2020	0	0	0
2021	0	0	0



Self-Employed / Freelance Positions

Calendar Year	Graduates Employed who are Self-Employed or Working Freelance	Total Graduates Employed in the Field		
2020	0	0		
2021	0	0		

Institutional Employment

Calendar Year	Graduates Employed in the Field who are Employed by the Institution, an Employer owned by the Institution, or an employer who Shares Ownership with the Institution.	Total Graduates Employed in the Field
2020	0	0
2021	0	0

	Student's Initials:	Date:	
--	---------------------	-------	--

Initial only after you have had sufficient time to read and understand the information.

License Examination Passage Rates (includes data for the two calendar years prior to reporting)

This program does not prepare students for a state licensure examination or this information is not available.

Calendar Year	Number of Graduates	Number of Students Taking Exam	Number Who Passed Exam	Number Who Failed Exam	Passage Rate
2020	n/a	n/a	n/a	n/a	n/a
2021	n/a	n/a	n/a	n/a	n/a

				Student	t's Initia	ls:			Date	:		
 _	_	_	_		_		_	_	_			_

Initial only after you have had sufficient time to read and understand the information.



Salary and Wage Information (includes data for the two calendar years prior to reporting)

Annual Salary and Wages Reported for Graduates Employed in the Field

Calendar Year	Graduates Available for Employment	Graduates Employed in Field
2020	6	0
2021	0	0

Calendar Year	\$20,001 - \$25,000	\$25,001 - \$30,000	\$30,001 - \$35,000	\$35,001 - \$40,000	\$40,001 - \$45,000	\$45,001 - \$50,000	No Salary Information Reported
2020	0	0	0	0	0	0	6
2021	0	0	0	0	0	0	0

A list of sources used to substantiate salary disclosures is available from the school. To obtain this information, please contact a local student support advisor.

Student's Initials:	D	ate:	
-	<u> </u>		

Initial only after you have had sufficient time to read and understand the information.

Cost of Educational Program

Total charges for the program for students completing on time in 2020: \$68,978 Total charges may be higher for students that do not complete on time.

Total charges for the program for students completing on time in 2021: \$68,978 Total charges may be higher for students that do not complete on time.

Student's Ini	tials:	Date:

Initial only after you have had sufficient time to read and understand the information.

Page 4 of 9 Published: 12/1/2022



Federal Student Loan Debt

Calendar Year(s)	Most recent three year cohort default rate, as reported by the United States Department of Education.1	The percentage of enrolled students in 2020/21 receiving federal student loans to pay for this program.	The percentage of graduates in 2020/21 who took out federal student loans to pay for this program.	The average amount of federal student loan debt of 2020/21 graduates who took out federal student loans at this institution.
2020	8.6%	4.5%	16.7%	\$27,182
2021	2.3%	0%	0%	\$0

¹The percentage of students who defaulted on their federal student loans is called the Cohort Default Rate (CDR). It shows the percentage of this school's students who were more than 270 days (9 months) behind on their federal student loans within three years of when the first payment was due. This is the most recent CDR reported by the U.S. Department of Education.

Student's Initials: Date:	
---------------------------	--

Initial only after you have had sufficient time to read and understand the information.

Page 5 of 9 Published: 12/1/2022





This fact sheet is filed with the Bureau for Private Postsecondary Education. Regardless of any information you may have relating to completion rates, placement rates, starting salaries, or license exam passage rates, this fact sheet contains the information as calculated pursuant to state law.

Any questions a student may have regarding this fact sheet that have not been satisfactorily answered by the institution may be directed to the Bureau for Private Postsecondary Education at 1747 North Market, Suite 225, Sacramento, CA 95834, www.bppe.ca.gov, toll-free telephone number (888) 370-7589 or by fax (916) 263-1897.

School Performance Fact Sheet was reviewed and discussed with a school official prior to signing ar enrollment agreement.				
Student's Name (print)				
Student's Signature				
Advisor's Signature	 			

My signature below certifies that I have read and understand this School Performance Fact Sheet. The



Definitions

- "Number of Students Who Began the Program" means the number of students who began a program who were scheduled to complete the program within 100% of the published program length within the reporting calendar year and excludes all students who cancelled during the cancellation period.
- "Students Available for Graduation" is the number of students who began the program minus the number of students who have died, been incarcerated, or been called to active military duty.
- "Number of On-time Graduates" is the number of students who completed the program within 100% of the published program length within the reporting calendar year.
- "On-time Completion Rate" is the number of on-time graduates divided by the number of students available for graduation.
- "150% Graduates" is the number of students who completed the program within 150% of the program length (includes on-time graduates).
- "150% Completion Rate" is the number of students who completed the program in the reported calendar year within 150% of the published program length, including on-time graduates, divided by the number of students available for graduation.
- "Graduates Available for Employment" means the number of graduates minus the number of graduates unavailable for employment.
- "Graduates Unavailable for Employment" means the graduates who, after graduation, die, become incarcerated, are called to active military duty, are international students that leave the United States or do not have a visa allowing employment in the United States, or are continuing their education in an accredited or bureau-approved postsecondary institution.
- "Graduates Employed in the Field" means graduates who beginning within six months after a student completes the applicable educational program are gainfully employed, whose employment has been reported, and for whom the institution has documented verification of employment. For occupations for which the state requires passing an examination, the six month period begins after the announcement of the examination results for the first examination available after a student completes an applicable educational program.



- "Placement Rate Employed in the Field" is calculated by dividing the number of graduates gainfully employed in the field by the number of graduates available for employment.
- "Number of Graduates Taking Exam" is the number of graduates who took the first available exam in the reported calendar year.
- "First Available Exam Date" is the date for the first available exam after a student completed a program.
- "Passage Rate" is calculated by dividing the number of graduates who passed the exam by the number of graduates who took the reported licensing exam.
- "Number Who Passed First Available Exam" is the number of graduates who took and passed the first available licensing exam after completing the program.
- "Salary" is as reported by graduate or graduate's employer.
- "No Salary Information Reported" is the number of graduates for whom, after making reasonable attempts, the school was not able to obtain salary information.
- "n/a" indicates that information is not available because either the program is too new or the information is not applicable to the program.

Page 8 of 9 Published: 12/1/2022



STATE OF CALIFORNIA STUDENT'S RIGHT TO CANCEL

A signed and dated copy of right to cancel must be attached to the enrollment agreement/graduate registration form of every California resident enrolling at DeVry University.

The Bureau for Private Postsecondary Education (BPPE) requires a full refund will be made to any student who cancels the enrollment agreement and obtains a refund of charges paid through attendance at the first class session, or the seventh day after enrollment, whichever is later.

DeVry's California Buyer's Right to Cancel policy allows students to cancel their enrollment agreement at any time prior to midnight of the tenth business day after signing an enrollment agreement, or through attendance at the first class session, whichever is later, for a return of all monies paid. The application fee will be refunded within 10 business days. To cancel enrollment, submit a signed and dated notice stating the applicant no longer wishes to enroll with the applicant's name and address (required to process the cancellation) to:

By mail:

DeVry University 1200 East Diehl Road Naperville, IL 60563 Attn: Customer Service

By fax: 630-574-1968

By email: DVUApplicationCancellations@devry.edu

My signature below certifies that I have read and understand the information contained in the California Student's Right to Cancel and that I have received an exact copy.

Student's Name (print)	Student's Signature	Date	
Advisor's Signature	Date		

Page 9 of 9 Published: 12/1/2022



Bachelor of Science in Management

4 years with full-time enrollment 3880 Kilroy Airport Way Long Beach, CA 90806 562-427-0861

www.devry.edu

SCHOOL PERFORMANCE FACT SHEET: Calendar years 2020 & 2021

On-Time Completion Rates (Graduation Rates) (includes data for the two calendar years prior to reporting)

Calendar Year	Number of Students Who Began The Program	Students Available for Graduation	Number of On- Time Graduates	On-Time Completion Rate
2020	10	10	2	20%
2021	0	0	0	0%

	Student's Initials:	Date:	
Initial only after you have had	sufficient time to read	d and understand th	a information



Job Placement Rates (includes data for the two calendar years prior to reporting)

Calendar Year	Number of Students Who Began Program	Number of Graduates	Graduates Available for Employment	Graduates Employed in the Field	Placement Rate % Employed in the Field
2020	10	2	2	0	0%
2021	0	0	0	0	0%

You may obtain from the institution a list of the employment positions determined to be in the field for which a student received education and training. For undergraduate programs, this information is found within the academic catalog accessible at https://www.devry.edu/d/US Catalog.pdf. For graduate programs, this information is found within the academic catalog accessible at https://www.devry.edu/d/Keller_Catalog.pdf.

Gainfully Employed Categories (includes data for the two calendar years prior to reporting)

Part-Time vs. Full-Time Employment

Calendar Year	Graduates Employed in the Field 20-29 Hours per Week	Graduates Employed in the Field at Least 30 Hours Per Week	Total Graduates Employed in the Field
2020	0	0	0
2021	0	0	0

Single Position vs. Concurrent Aggregated Position

Calendar Year	Graduates Employed in the Field in a Single Position	Graduates Employed in the Field in Concurrent Aggregated Positions	Total Graduates Employed in the Field
2020	0	0	0
2021	0	0	0



Self-Employed / Freelance Positions

Calendar Year	Graduates Employed who are Self-Employed or Working Freelance	Total Graduates Employed in the Field
2020	0	0
2021	0	0

Institutional Employment

Calendar Year	Graduates Employed in the Field who are Employed by the Institution, an Employer owned by the Institution, or an employer who Shares Ownership with the Institution.	Total Graduates Employed in the Field
2020	0	0
2021	0	0

Stadent Similars. Date.	Student's Initials:	Date:	
-------------------------	---------------------	-------	--

Initial only after you have had sufficient time to read and understand the information.

License Examination Passage Rates (includes data for the two calendar years prior to reporting)

This program does not prepare students for a state licensure examination or this information is not available.

Calendar Year	Number of Graduates	Number of Students Taking Exam	Number Who Passed Exam	Number Who Failed Exam	Passage Rate
2020	n/a	n/a	n/a	n/a	n/a
2021	n/a	n/a	n/a	n/a	n/a

			Student's Initia	als:	Date:	
Initial only	after y	you have had	sufficient time	to read and	understand	the information.

, ,



Salary and Wage Information (includes data for the two calendar years prior to reporting)

Annual Salary and Wages Reported for Graduates Employed in the Field

Calendar Year	Graduates Available for Employment	Graduates Employed in Field
2020	2	0
2021	0	0

Calendar Year	\$20,001 - \$25,000	\$25,001 - \$30,000	\$30,001 - \$35,000	\$35,001 - \$40,000	\$40,001 - \$45,000	\$45,001 - \$50,000	No Salary Information Reported
2020	0	0	0	0	0	0	2
2021	0	0	0	0	0	0	0

A list of sources used to substantiate salary disclosures is available from the school. To obtain this information, please contact a local student support advisor.

Student's Initials:	Date:	
	•	

Initial only after you have had sufficient time to read and understand the information.

Cost of Educational Program

Total charges for the program for students completing on time in 2020: \$68,978 Total charges may be higher for students that do not complete on time.

Total charges for the program for students completing on time in 2021: \$68,978 Total charges may be higher for students that do not complete on time.

Student's Initials:Date:	
--------------------------	--

Initial only after you have had sufficient time to read and understand the information.

Page 4 of 9 Published: 12/1/2022



Federal Student Loan Debt

Calendar Year(s)	Most recent three year cohort default rate, as reported by the United States Department of Education.1	The percentage of enrolled students in 2020/21 receiving federal student loans to pay for this program.	The percentage of graduates in 2020/21 who took out federal student loans to pay for this program.	The average amount of federal student loan debt of 2020/21 graduates who took out federal student loans at this institution.
2020	8.6%	0%	0%	\$0
2021	2.3%	0%	0%	\$0

¹The percentage of students who defaulted on their federal student loans is called the Cohort Default Rate (CDR). It shows the percentage of this school's students who were more than 270 days (9 months) behind on their federal student loans within three years of when the first payment was due. This is the most recent CDR reported by the U.S. Department of Education.

Student's Initials: Date:	
---------------------------	--

Initial only after you have had sufficient time to read and understand the information.

Page 5 of 9 Published: 12/1/2022





This fact sheet is filed with the Bureau for Private Postsecondary Education. Regardless of any information you may have relating to completion rates, placement rates, starting salaries, or license exam passage rates, this fact sheet contains the information as calculated pursuant to state law.

Any questions a student may have regarding this fact sheet that have not been satisfactorily answered by the institution may be directed to the Bureau for Private Postsecondary Education at 1747 North Market, Suite 225, Sacramento, CA 95834, www.bppe.ca.gov, toll-free telephone number (888) 370-7589 or by fax (916) 263-1897.

School Performance Fact Sheet was reviewe enrollment agreement.	d and discussed with a school official prior to signing an
Student's Name (print)	
Student's Signature	
Advisor's Signature	 Date

My signature below certifies that I have read and understand this School Performance Fact Sheet. The



Definitions

- "Number of Students Who Began the Program" means the number of students who began a program who
 were scheduled to complete the program within 100% of the published program length within the
 reporting calendar year and excludes all students who cancelled during the cancellation period.
- "Students Available for Graduation" is the number of students who began the program minus the number of students who have died, been incarcerated, or been called to active military duty.
- "Number of On-time Graduates" is the number of students who completed the program within 100% of the published program length within the reporting calendar year.
- "On-time Completion Rate" is the number of on-time graduates divided by the number of students available for graduation.
- "150% Graduates" is the number of students who completed the program within 150% of the program length (includes on-time graduates).
- "150% Completion Rate" is the number of students who completed the program in the reported calendar year within 150% of the published program length, including on-time graduates, divided by the number of students available for graduation.
- "Graduates Available for Employment" means the number of graduates minus the number of graduates unavailable for employment.
- "Graduates Unavailable for Employment" means the graduates who, after graduation, die, become
 incarcerated, are called to active military duty, are international students that leave the United States or
 do not have a visa allowing employment in the United States, or are continuing their education in an
 accredited or bureau-approved postsecondary institution.
- "Graduates Employed in the Field" means graduates who beginning within six months after a student completes the applicable educational program are gainfully employed, whose employment has been reported, and for whom the institution has documented verification of employment. For occupations for which the state requires passing an examination, the six month period begins after the announcement of the examination results for the first examination available after a student completes an applicable educational program.



- "Placement Rate Employed in the Field" is calculated by dividing the number of graduates gainfully employed in the field by the number of graduates available for employment.
- "Number of Graduates Taking Exam" is the number of graduates who took the first available exam in the reported calendar year.
- "First Available Exam Date" is the date for the first available exam after a student completed a program.
- "Passage Rate" is calculated by dividing the number of graduates who passed the exam by the number of graduates who took the reported licensing exam.
- "Number Who Passed First Available Exam" is the number of graduates who took and passed the first available licensing exam after completing the program.
- "Salary" is as reported by graduate or graduate's employer.
- "No Salary Information Reported" is the number of graduates for whom, after making reasonable attempts, the school was not able to obtain salary information.
- "n/a" indicates that information is not available because either the program is too new or the information is not applicable to the program.

Page 8 of 9 Published: 12/1/2022



STATE OF CALIFORNIA STUDENT'S RIGHT TO CANCEL

A signed and dated copy of right to cancel must be attached to the enrollment agreement/graduate registration form of every California resident enrolling at DeVry University.

The Bureau for Private Postsecondary Education (BPPE) requires a full refund will be made to any student who cancels the enrollment agreement and obtains a refund of charges paid through attendance at the first class session, or the seventh day after enrollment, whichever is later.

DeVry's California Buyer's Right to Cancel policy allows students to cancel their enrollment agreement at any time prior to midnight of the tenth business day after signing an enrollment agreement, or through attendance at the first class session, whichever is later, for a return of all monies paid. The application fee will be refunded within 10 business days. To cancel enrollment, submit a signed and dated notice stating the applicant no longer wishes to enroll with the applicant's name and address (required to process the cancellation) to:

By mail:

DeVry University 1200 East Diehl Road Naperville, IL 60563 Attn: Customer Service

By fax: 630-574-1968

By email: DVUApplicationCancellations@devry.edu

My signature below certifies that I have read and understand the information contained in the California Student's Right to Cancel and that I have received an exact copy.

Student's Name (print)	Student's Signature	Date	
Advisor's Signature	Date		

Page 9 of 9 Published: 12/1/2022



Bachelor of Science in Technical Management

4 years with full-time enrollment 3880 Kilroy Airport Way Long Beach, CA 90806 562-427-0861

www.devry.edu

SCHOOL PERFORMANCE FACT SHEET: Calendar years 2020 & 2021

On-Time Completion Rates (Graduation Rates) (includes data for the two calendar years prior to reporting)

Calendar Year	Number of Students Who Began The Program	Students Available for Graduation	Number of On- Time Graduates	On-Time Completion Rate
2020	29	29	10	34.5%
2021	3	3	3	100%

			Student's Initia	ıls:	_Date:	
Initial only	after y	you have had	sufficient time	to read and un	derstand	the information.



Job Placement Rates (includes data for the two calendar years prior to reporting)

Calendar Year	Number of Students Who Began Program	Number of Graduates	Graduates Available for Employment	Graduates Employed in the Field	Placement Rate % Employed in the Field
2020	29	10	10	0	0%
2021	3	3	3	0	0%

You may obtain from the institution a list of the employment positions determined to be in the field for which a student received education and training. For undergraduate programs, this information is found within the academic catalog accessible at https://www.devry.edu/d/US Catalog.pdf. For graduate programs, this information is found within the academic catalog accessible at https://www.devry.edu/d/Keller_Catalog.pdf.

Gainfully Employed Categories (includes data for the two calendar years prior to reporting)

Part-Time vs. Full-Time Employment

Calendar Year	Graduates Employed in the Field 20-29 Hours per Week	Graduates Employed in the Field at Least 30 Hours Per Week	Total Graduates Employed in the Field
2020	0	0	0
2021	0	0	0

Single Position vs. Concurrent Aggregated Position

Calendar Year	Graduates Employed in the Field in a Single Position	Graduates Employed in the Field in Concurrent Aggregated Positions	Total Graduates Employed in the Field
2020	0	0	0
2021	0	0	0



Self-Employed / Freelance Positions

Calendar Year	Graduates Employed who are Self-Employed or Working Freelance	Total Graduates Employed in the Field		
2020	0	0		
2021	0	0		

Institutional Employment

Calendar Year	Graduates Employed in the Field who are Employed by the Institution, an Employer owned by the Institution, or an employer who Shares Ownership with the Institution.	Total Graduates Employed in the Field
2020	0	0
2021	0	0

	Student's Initials:	Date:	
--	---------------------	-------	--

Initial only after you have had sufficient time to read and understand the information.

License Examination Passage Rates (includes data for the two calendar years prior to reporting)

This program does not prepare students for a state licensure examination or this information is not available.

Calendar Year	Number of Graduates	Number of Students Taking Exam	Number Who Passed Exam	Number Who Failed Exam	Passage Rate
2020	n/a	n/a	n/a	n/a	n/a
2021	n/a	n/a	n/a	n/a	n/a

				Student	t's Initia	ls:			Date	:		
 _	_	_	_		_		_	_	_			_

Initial only after you have had sufficient time to read and understand the information.



Salary and Wage Information (includes data for the two calendar years prior to reporting)

Annual Salary and Wages Reported for Graduates Employed in the Field

Calendar Year	Graduates Available for Employment	Graduates Employed in Field
2020	10	0
2021	3	0

Calendar Year	\$20,001 - \$25,000	\$25,001 - \$30,000	\$30,001 - \$35,000	\$35,001 - \$40,000	\$40,001 - \$45,000	\$45,001 - \$50,000	No Salary Information Reported
2020	0	0	0	0	0	0	10
2021	0	0	0	0	0	0	3

A list of sources used to substantiate salary disclosures is available from the school. To obtain this information, please contact a local student support advisor.

Student's Initials:	Date:	

Initial only after you have had sufficient time to read and understand the information.

Cost of Educational Program

Total charges for the program for students completing on time in 2020: \$67,778 Total charges may be higher for students that do not complete on time.

Total charges for the program for students completing on time in 2021: \$67,778 Total charges may be higher for students that do not complete on time.

Initial only after you have had sufficient time to read and understand the information.

Page 4 of 9 Published: 12/1/2022



Federal Student Loan Debt

Calendar Year(s)	Most recent three year cohort default rate, as reported by the United States Department of Education.1	The percentage of enrolled students in 2020/21 receiving federal student loans to pay for this program.	The percentage of graduates in 2020/21 who took out federal student loans to pay for this program.	The average amount of federal student loan debt of 2020/21 graduates who took out federal student loans at this institution.
2020	8.6%	6.9%	20%	\$21,496
2021	2.3%	0%	0%	\$0

¹The percentage of students who defaulted on their federal student loans is called the Cohort Default Rate (CDR). It shows the percentage of this school's students who were more than 270 days (9 months) behind on their federal student loans within three years of when the first payment was due. This is the most recent CDR reported by the U.S. Department of Education.

Student's Initials:	Date:

Initial only after you have had sufficient time to read and understand the information.

Page 5 of 9 Published: 12/1/2022





This fact sheet is filed with the Bureau for Private Postsecondary Education. Regardless of any information you may have relating to completion rates, placement rates, starting salaries, or license exam passage rates, this fact sheet contains the information as calculated pursuant to state law.

Any questions a student may have regarding this fact sheet that have not been satisfactorily answered by the institution may be directed to the Bureau for Private Postsecondary Education at 1747 North Market, Suite 225, Sacramento, CA 95834, www.bppe.ca.gov, toll-free telephone number (888) 370-7589 or by fax (916) 263-1897.

School Performance Fact Sheet was reviewed and discussed with a school official prior to signing a enrollment agreement.				
Student's Name (print)				
Student's Signature				
Advisor's Signature	 			

My signature below certifies that I have read and understand this School Performance Fact Sheet. The



Definitions

- "Number of Students Who Began the Program" means the number of students who began a program who were scheduled to complete the program within 100% of the published program length within the reporting calendar year and excludes all students who cancelled during the cancellation period.
- "Students Available for Graduation" is the number of students who began the program minus the number of students who have died, been incarcerated, or been called to active military duty.
- "Number of On-time Graduates" is the number of students who completed the program within 100% of the published program length within the reporting calendar year.
- "On-time Completion Rate" is the number of on-time graduates divided by the number of students available for graduation.
- "150% Graduates" is the number of students who completed the program within 150% of the program length (includes on-time graduates).
- "150% Completion Rate" is the number of students who completed the program in the reported calendar year within 150% of the published program length, including on-time graduates, divided by the number of students available for graduation.
- "Graduates Available for Employment" means the number of graduates minus the number of graduates unavailable for employment.
- "Graduates Unavailable for Employment" means the graduates who, after graduation, die, become incarcerated, are called to active military duty, are international students that leave the United States or do not have a visa allowing employment in the United States, or are continuing their education in an accredited or bureau-approved postsecondary institution.
- "Graduates Employed in the Field" means graduates who beginning within six months after a student completes the applicable educational program are gainfully employed, whose employment has been reported, and for whom the institution has documented verification of employment. For occupations for which the state requires passing an examination, the six month period begins after the announcement of the examination results for the first examination available after a student completes an applicable educational program.



- "Placement Rate Employed in the Field" is calculated by dividing the number of graduates gainfully employed in the field by the number of graduates available for employment.
- "Number of Graduates Taking Exam" is the number of graduates who took the first available exam in the reported calendar year.
- "First Available Exam Date" is the date for the first available exam after a student completed a program.
- "Passage Rate" is calculated by dividing the number of graduates who passed the exam by the number of graduates who took the reported licensing exam.
- "Number Who Passed First Available Exam" is the number of graduates who took and passed the first available licensing exam after completing the program.
- "Salary" is as reported by graduate or graduate's employer.
- "No Salary Information Reported" is the number of graduates for whom, after making reasonable attempts, the school was not able to obtain salary information.
- "n/a" indicates that information is not available because either the program is too new or the information is not applicable to the program.

Page 8 of 9 Published: 12/1/2022



STATE OF CALIFORNIA STUDENT'S RIGHT TO CANCEL

A signed and dated copy of right to cancel must be attached to the enrollment agreement/graduate registration form of every California resident enrolling at DeVry University.

The Bureau for Private Postsecondary Education (BPPE) requires a full refund will be made to any student who cancels the enrollment agreement and obtains a refund of charges paid through attendance at the first class session, or the seventh day after enrollment, whichever is later.

DeVry's California Buyer's Right to Cancel policy allows students to cancel their enrollment agreement at any time prior to midnight of the tenth business day after signing an enrollment agreement, or through attendance at the first class session, whichever is later, for a return of all monies paid. The application fee will be refunded within 10 business days. To cancel enrollment, submit a signed and dated notice stating the applicant no longer wishes to enroll with the applicant's name and address (required to process the cancellation) to:

By mail:

DeVry University 1200 East Diehl Road Naperville, IL 60563 Attn: Customer Service

By fax: 630-574-1968

By email: DVUApplicationCancellations@devry.edu

My signature below certifies that I have read and understand the information contained in the California Student's Right to Cancel and that I have received an exact copy.

Student's Name (print)	Student's Signature	Date	
Advisor's Signature	Date		

Page 9 of 9 Published: 12/1/2022



Bachelor of Science in Computer Information Systems

4 years with full-time enrollment 3880 Kilroy Airport Way Long Beach, CA 90806 562-427-0861

www.devry.edu

SCHOOL PERFORMANCE FACT SHEET: Calendar years 2020 & 2021

On-Time Completion Rates (Graduation Rates) (includes data for the two calendar years prior to reporting)

Calendar Year	Number of Students Who Began The Program	Students Available for Graduation	Number of On- Time Graduates	On-Time Completion Rate
2020	60	60	20	33.3%
2021	3	3	3	100%

			Student's Initial	s:	Date:	
Initial only	after	you have had	sufficient time t	o read and und	derstand	the information.



Job Placement Rates (includes data for the two calendar years prior to reporting)

Calendar Year	Number of Students Who Began Program	Number of Graduates	Graduates Available for Employment	Graduates Employed in the Field	Placement Rate % Employed in the Field
2020	60	20	20	0	0%
2021	3	3	3	0	0%

You may obtain from the institution a list of the employment positions determined to be in the field for which a student received education and training. For undergraduate programs, this information is found within the academic catalog accessible at https://www.devry.edu/d/US Catalog.pdf. For graduate programs, this information is found within the academic catalog accessible at https://www.devry.edu/d/Keller_Catalog.pdf.

Gainfully Employed Categories (includes data for the two calendar years prior to reporting)

Part-Time vs. Full-Time Employment

Calendar Year	Graduates Employed in the Field 20-29 Hours per Week	Graduates Employed in the Field at Least 30 Hours Per Week	Total Graduates Employed in the Field
2020	0	0	0
2021	0	0	0

Single Position vs. Concurrent Aggregated Position

Calendar Year	Graduates Employed in the Field in a Single Position	Graduates Employed in the Field in Concurrent Aggregated Positions	Total Graduates Employed in the Field
2020	0	0	0
2021	0	0	0



Self-Employed / Freelance Positions

Calendar Year	Graduates Employed who are Self-Employed or Working Freelance	Total Graduates Employed in the Field
2020	0	0
2021	0	0

Institutional Employment

Calendar Year	Graduates Employed in the Field who are Employed by the Institution, an Employer owned by the Institution, or an employer who Shares Ownership with the Institution.	Total Graduates Employed in the Field
2020	0	0
2021	0	0

	Student's Initials:	Date:	
--	---------------------	-------	--

Initial only after you have had sufficient time to read and understand the information.

License Examination Passage Rates (includes data for the two calendar years prior to reporting)

This program does not prepare students for a state licensure examination or this information is not available.

Calendar Year	Number of Graduates	Number of Students Taking Exam	Number Who Passed Exam	Number Who Failed Exam	Passage Rate
2020	n/a	n/a	n/a	n/a	n/a
2021	n/a	n/a	n/a	n/a	n/a

				Student	t's Initia	ls:			Date	:		
 _	_	_	_		_		_	_	_			_

Initial only after you have had sufficient time to read and understand the information.



Salary and Wage Information (includes data for the two calendar years prior to reporting)

Annual Salary and Wages Reported for Graduates Employed in the Field

Calendar Year	Graduates Available for Employment	Graduates Employed in Field
2020	20	0
2021	3	0

Calendar Year	\$20,001 - \$25,000	\$25,001 - \$30,000	\$30,001 - \$35,000	\$35,001 - \$40,000	\$40,001 - \$45,000	\$45,001 - \$50,000	No Salary Information Reported
2020	0	0	0	0	0	0	20
2021	0	0	0	0	0	0	3

A list of sources used to substantiate salary disclosures is available from the school. To obtain this information, please contact a local student support advisor.

	Student's Initials:	Date:
Initial only after you have had	I sufficient time to read	and understand the information.
Cost of Educational Program		

Total charges for the program for students completing on time in 2020: \$70,006 Total charges may be higher for students that do not complete on time.

Total charges for the program for students completing on time in 2021: \$70,006 Total charges may be higher for students that do not complete on time.

Student's Initials	: Date:	

Initial only after you have had sufficient time to read and understand the information.

Page 4 of 9 Published: 12/1/2022



Federal Student Loan Debt

Calendar Year(s)	Most recent three year cohort default rate, as reported by the United States Department of Education.1	The percentage of enrolled students in 2020/21 receiving federal student loans to pay for this program.	The percentage of graduates in 2020/21 who took out federal student loans to pay for this program.	The average amount of federal student loan debt of 2020/21 graduates who took out federal student loans at this institution.
2020	8.6%	20%	45%	\$42,453.92
2021	2.3%	66.7%	66.7%	\$102,872.50

¹The percentage of students who defaulted on their federal student loans is called the Cohort Default Rate (CDR). It shows the percentage of this school's students who were more than 270 days (9 months) behind on their federal student loans within three years of when the first payment was due. This is the most recent CDR reported by the U.S. Department of Education.

Student's Initials: Date:

Initial only after you have had sufficient time to read and understand the information.

Page 5 of 9 Published: 12/1/2022





This fact sheet is filed with the Bureau for Private Postsecondary Education. Regardless of any information you may have relating to completion rates, placement rates, starting salaries, or license exam passage rates, this fact sheet contains the information as calculated pursuant to state law.

Any questions a student may have regarding this fact sheet that have not been satisfactorily answered by the institution may be directed to the Bureau for Private Postsecondary Education at 1747 North Market, Suite 225, Sacramento, CA 95834, www.bppe.ca.gov, toll-free telephone number (888) 370-7589 or by fax (916) 263-1897.

School Performance Fact Sheet was reviewe enrollment agreement.	d and discussed with a school official prior to signing an
Student's Name (print)	
Student's Signature	
Advisor's Signature	

My signature below certifies that I have read and understand this School Performance Fact Sheet. The



Definitions

- "Number of Students Who Began the Program" means the number of students who began a program who were scheduled to complete the program within 100% of the published program length within the reporting calendar year and excludes all students who cancelled during the cancellation period.
- "Students Available for Graduation" is the number of students who began the program minus the number of students who have died, been incarcerated, or been called to active military duty.
- "Number of On-time Graduates" is the number of students who completed the program within 100% of the published program length within the reporting calendar year.
- "On-time Completion Rate" is the number of on-time graduates divided by the number of students available for graduation.
- "150% Graduates" is the number of students who completed the program within 150% of the program length (includes on-time graduates).
- "150% Completion Rate" is the number of students who completed the program in the reported calendar year within 150% of the published program length, including on-time graduates, divided by the number of students available for graduation.
- "Graduates Available for Employment" means the number of graduates minus the number of graduates unavailable for employment.
- "Graduates Unavailable for Employment" means the graduates who, after graduation, die, become incarcerated, are called to active military duty, are international students that leave the United States or do not have a visa allowing employment in the United States, or are continuing their education in an accredited or bureau-approved postsecondary institution.
- "Graduates Employed in the Field" means graduates who beginning within six months after a student completes the applicable educational program are gainfully employed, whose employment has been reported, and for whom the institution has documented verification of employment. For occupations for which the state requires passing an examination, the six month period begins after the announcement of the examination results for the first examination available after a student completes an applicable educational program.



- "Placement Rate Employed in the Field" is calculated by dividing the number of graduates gainfully employed in the field by the number of graduates available for employment.
- "Number of Graduates Taking Exam" is the number of graduates who took the first available exam in the reported calendar year.
- "First Available Exam Date" is the date for the first available exam after a student completed a program.
- "Passage Rate" is calculated by dividing the number of graduates who passed the exam by the number of graduates who took the reported licensing exam.
- "Number Who Passed First Available Exam" is the number of graduates who took and passed the first available licensing exam after completing the program.
- "Salary" is as reported by graduate or graduate's employer.
- "No Salary Information Reported" is the number of graduates for whom, after making reasonable attempts, the school was not able to obtain salary information.
- "n/a" indicates that information is not available because either the program is too new or the information is not applicable to the program.

Page 8 of 9 Published: 12/1/2022



STATE OF CALIFORNIA STUDENT'S RIGHT TO CANCEL

A signed and dated copy of right to cancel must be attached to the enrollment agreement/graduate registration form of every California resident enrolling at DeVry University.

The Bureau for Private Postsecondary Education (BPPE) requires a full refund will be made to any student who cancels the enrollment agreement and obtains a refund of charges paid through attendance at the first class session, or the seventh day after enrollment, whichever is later.

DeVry's California Buyer's Right to Cancel policy allows students to cancel their enrollment agreement at any time prior to midnight of the tenth business day after signing an enrollment agreement, or through attendance at the first class session, whichever is later, for a return of all monies paid. The application fee will be refunded within 10 business days. To cancel enrollment, submit a signed and dated notice stating the applicant no longer wishes to enroll with the applicant's name and address (required to process the cancellation) to:

By mail:

DeVry University 1200 East Diehl Road Naperville, IL 60563 Attn: Customer Service

By fax: 630-574-1968

By email: DVUApplicationCancellations@devry.edu

My signature below certifies that I have read and understand the information contained in the California Student's Right to Cancel and that I have received an exact copy.

Student's Name (print)	Student's Signature	Date	
Advisor's Signature	Date		

Page 9 of 9 Published: 12/1/2022



Graduate Certificate in CPA Preparation

2.5 years with full-time enrollment3880 Kilroy Airport WayLong Beach, CA 90806562-427-0861

www.devry.edu

SCHOOL PERFORMANCE FACT SHEET: Calendar years 2020 & 2021

On-Time Completion Rates (Graduation Rates) (includes data for the two calendar years prior to reporting)

Calendar Year	Number of Students Who Began The Program	Students Available for Graduation	Number of On- Time Graduates	On-Time Completion Rate
2020	1	1	0	0%
2021	0	0	0	0%

			Student's Ir	nitials:		_Date:		
Initial only	after y	ou have had	sufficient ti	me to rea	d and und	derstand	I the informa	tion.



Job Placement Rates (includes data for the two calendar years prior to reporting)

Calendar Year	Number of Students Who Began Program	Number of Graduates	Graduates Available for Employment	Graduates Employed in the Field	Placement Rate % Employed in the Field
2020	1	0	0	0	0%
2021	0	0	0	0	0%

You may obtain from the institution a list of the employment positions determined to be in the field for which a student received education and training. For undergraduate programs, this information is found within the academic catalog accessible at https://www.devry.edu/d/US. For graduate programs, this information is found within the academic catalog accessible at https://www.devry.edu/d/Keller_Catalog.pdf.

Gainfully Employed Categories (includes data for the two calendar years prior to reporting)

Part-Time vs. Full-Time Employment

Calendar Year	Graduates Employed in the Field 20-29 Hours per Week	Graduates Employed in the Field at Least 30 Hours Per Week	Total Graduates Employed in the Field
2020	0	0	0
2021	0	0	0

Single Position vs. Concurrent Aggregated Position

Calendar Year	Graduates Employed in the Field in a Single Position	Graduates Employed in the Field in Concurrent Aggregated Positions	Total Graduates Employed in the Field
2020	0	0	0
2021	0	0	0



Self-Employed / Freelance Positions

Calendar Year	Graduates Employed who are Self-Employed or Working Freelance	Total Graduates Employed in the Field		
2020	0	0		
2021	0	0		

Institutional Employment

Calendar Year	Graduates Employed in the Field who are Employed by the Institution, an Employer owned by the Institution, or an employer who Shares Ownership with the Institution.	Total Graduates Employed in the Field
2020	0	0
2021	0	0

	Student's Initials:	Date:	
--	---------------------	-------	--

Initial only after you have had sufficient time to read and understand the information.

License Examination Passage Rates (includes data for the two calendar years prior to reporting)

This program does not prepare students for a state licensure examination or this information is not available.

Calendar Year	Number of Graduates	Number of Students Taking Exam	Number Who Passed Exam	Number Who Failed Exam	Passage Rate
2020	n/a	n/a	n/a	n/a	n/a
2021	n/a	n/a	n/a	n/a	n/a

				Student	t's Initia	ls:			Date	:		
 _	_	_	_		_		_	_	_			_

Initial only after you have had sufficient time to read and understand the information.



Salary and Wage Information (includes data for the two calendar years prior to reporting)

Annual Salary and Wages Reported for Graduates Employed in the Field

Calendar Year	Graduates Available for Employment	Graduates Employed in Field
2020	0	0
2021	0	0

Calendar Year	\$20,001 - \$25,000	\$25,001 - \$30,000	\$30,001 - \$35,000	\$35,001 - \$40,000	\$40,001 - \$45,000	\$45,001 - \$50,000	No Salary Information Reported
2020	0	0	0	0	0	0	0
2021	0	0	0	0	0	0	0

A list of sources used to substantiate salary disclosures is available from the school. To obtain this information, please contact a local student support advisor.

	Student's Initials:	Date:
Initial only after you have	had sufficient time to read a	nd understand the information.
Cost of Educational Program		

Total charges for the program for students completing on time in 2020: \$24,410 Total charges may be higher for students that do not complete on time.

Total charges for the program for students completing on time in 2021: \$24,410 Total charges may be higher for students that do not complete on time.

Student's Initials:	_Date:

Initial only after you have had sufficient time to read and understand the information.

Page 4 of 9 Published: 12/1/2022



Federal Student Loan Debt

Calendar Year(s)	Most recent three year cohort default rate, as reported by the United States Department of Education.1	The percentage of enrolled students in 2020/21 receiving federal student loans to pay for this program.	The percentage of graduates in 2020/21 who took out federal student loans to pay for this program.	The average amount of federal student loan debt of 2020/21 graduates who took out federal student loans at this institution.
2020	8.6%	0%	0%	\$0
2021	2.3%	0%	0%	\$0

¹The percentage of students who defaulted on their federal student loans is called the Cohort Default Rate (CDR). It shows the percentage of this school's students who were more than 270 days (9 months) behind on their federal student loans within three years of when the first payment was due. This is the most recent CDR reported by the U.S. Department of Education.

Student's Initials:	 Date:
Student's Initials:	 Date:

Initial only after you have had sufficient time to read and understand the information.

Page 5 of 9 Published: 12/1/2022





This fact sheet is filed with the Bureau for Private Postsecondary Education. Regardless of any information you may have relating to completion rates, placement rates, starting salaries, or license exam passage rates, this fact sheet contains the information as calculated pursuant to state law.

Any questions a student may have regarding this fact sheet that have not been satisfactorily answered by the institution may be directed to the Bureau for Private Postsecondary Education at 1747 North Market, Suite 225, Sacramento, CA 95834, www.bppe.ca.gov, toll-free telephone number (888) 370-7589 or by fax (916) 263-1897.

School Performance Fact Sheet was reviewed and discussed with a school official prior to signing ar enrollment agreement.				
Student's Name (print)				
Student's Signature				
Advisor's Signature	 			

My signature below certifies that I have read and understand this School Performance Fact Sheet. The



Definitions

- "Number of Students Who Began the Program" means the number of students who began a program who were scheduled to complete the program within 100% of the published program length within the reporting calendar year and excludes all students who cancelled during the cancellation period.
- "Students Available for Graduation" is the number of students who began the program minus the number of students who have died, been incarcerated, or been called to active military duty.
- "Number of On-time Graduates" is the number of students who completed the program within 100% of the published program length within the reporting calendar year.
- "On-time Completion Rate" is the number of on-time graduates divided by the number of students available for graduation.
- "150% Graduates" is the number of students who completed the program within 150% of the program length (includes on-time graduates).
- "150% Completion Rate" is the number of students who completed the program in the reported calendar year within 150% of the published program length, including on-time graduates, divided by the number of students available for graduation.
- "Graduates Available for Employment" means the number of graduates minus the number of graduates unavailable for employment.
- "Graduates Unavailable for Employment" means the graduates who, after graduation, die, become incarcerated, are called to active military duty, are international students that leave the United States or do not have a visa allowing employment in the United States, or are continuing their education in an accredited or bureau-approved postsecondary institution.
- "Graduates Employed in the Field" means graduates who beginning within six months after a student completes the applicable educational program are gainfully employed, whose employment has been reported, and for whom the institution has documented verification of employment. For occupations for which the state requires passing an examination, the six month period begins after the announcement of the examination results for the first examination available after a student completes an applicable educational program.



- "Placement Rate Employed in the Field" is calculated by dividing the number of graduates gainfully employed in the field by the number of graduates available for employment.
- "Number of Graduates Taking Exam" is the number of graduates who took the first available exam in the reported calendar year.
- "First Available Exam Date" is the date for the first available exam after a student completed a program.
- "Passage Rate" is calculated by dividing the number of graduates who passed the exam by the number of graduates who took the reported licensing exam.
- "Number Who Passed First Available Exam" is the number of graduates who took and passed the first available licensing exam after completing the program.
- "Salary" is as reported by graduate or graduate's employer.
- "No Salary Information Reported" is the number of graduates for whom, after making reasonable attempts, the school was not able to obtain salary information.
- "n/a" indicates that information is not available because either the program is too new or the information is not applicable to the program.

Page 8 of 9 Published: 12/1/2022



STATE OF CALIFORNIA STUDENT'S RIGHT TO CANCEL

A signed and dated copy of right to cancel must be attached to the enrollment agreement/graduate registration form of every California resident enrolling at DeVry University.

The Bureau for Private Postsecondary Education (BPPE) requires a full refund will be made to any student who cancels the enrollment agreement and obtains a refund of charges paid through attendance at the first class session, or the seventh day after enrollment, whichever is later.

DeVry's California Buyer's Right to Cancel policy allows students to cancel their enrollment agreement at any time prior to midnight of the tenth business day after signing an enrollment agreement, or through attendance at the first class session, whichever is later, for a return of all monies paid. The application fee will be refunded within 10 business days. To cancel enrollment, submit a signed and dated notice stating the applicant no longer wishes to enroll with the applicant's name and address (required to process the cancellation) to:

By mail:

DeVry University 1200 East Diehl Road Naperville, IL 60563 Attn: Customer Service

By fax: 630-574-1968

By email: DVUApplicationCancellations@devry.edu

My signature below certifies that I have read and understand the information contained in the California Student's Right to Cancel and that I have received an exact copy.

Student's Name (print)	Student's Signature	Date	
Advisor's Signature	Date		

Page 9 of 9 Published: 12/1/2022



Master of Accounting and Financial Management

3.5 years and 4 years with full-time enrollment 3880 Kilroy Airport Way Long Beach, CA 90806 562-427-0861

www.devry.edu

SCHOOL PERFORMANCE FACT SHEET: Calendar years 2020 & 2021

On-Time Completion Rates (Graduation Rates) (includes data for the two calendar years prior to reporting)

Calendar Year	Number of Students Who Began The Program	Students Available for Graduation	Number of On- Time Graduates	On-Time Completion Rate
2020	5	5	3	60%
2021	1	1	1	100%

			Student's Initia	ıls:	_Date:	
Initial only	after y	you have had	sufficient time	to read and un	derstand	the information.



Job Placement Rates (includes data for the two calendar years prior to reporting)

Calendar Year	Number of Students Who Began Program	Number of Graduates	Graduates Available for Employment	Graduates Employed in the Field	Placement Rate % Employed in the Field
2020	5	3	3	0	0%
2021	1	1	1	0	0%

You may obtain from the institution a list of the employment positions determined to be in the field for which a student received education and training. For undergraduate programs, this information is found within the academic catalog accessible at https://www.devry.edu/d/US. For graduate programs, this information is found within the academic catalog accessible at https://www.devry.edu/d/Keller_Catalog.pdf.

Gainfully Employed Categories (includes data for the two calendar years prior to reporting)

Part-Time vs. Full-Time Employment

Calendar Year	Graduates Employed in the Field 20-29 Hours per Week	Graduates Employed in the Field at Least 30 Hours Per Week	Total Graduates Employed in the Field
2020	0	0	0
2021	0	0	0

Single Position vs. Concurrent Aggregated Position

Calendar Year	Graduates Employed in the Field in a Single Position	Graduates Employed in the Field in Concurrent Aggregated Positions	Total Graduates Employed in the Field
2020	0	0	0
2021	0	0	0



Self-Employed / Freelance Positions

Calendar Year	Graduates Employed who are Self-Employed or Working Freelance	Total Graduates Employed in the Field
2020	0	0
2021	0	0

Institutional Employment

Calendar Year	Graduates Employed in the Field who are Employed by the Institution, an Employer owned by the Institution, or an employer who Shares Ownership with the Institution.	Total Graduates Employed in the Field
2020	0	0
2021	0	0

	Student's Initials:	Date:	
--	---------------------	-------	--

Initial only after you have had sufficient time to read and understand the information.

License Examination Passage Rates (includes data for the two calendar years prior to reporting)

This program does not prepare students for a state licensure examination or this information is not available.

Calendar Year	Number of Graduates	Number of Students Taking Exam	Number Who Passed Exam	Number Who Failed Exam	Passage Rate
2020	n/a	n/a	n/a	n/a	n/a
2021	n/a	n/a	n/a	n/a	n/a

				Student	t's Initia	ls:			Date	:		
 _	_	_	_		_		_	_	_			_

Initial only after you have had sufficient time to read and understand the information.



Salary and Wage Information (includes data for the two calendar years prior to reporting)

Annual Salary and Wages Reported for Graduates Employed in the Field

Calendar Year	Graduates Available for Employment	Graduates Employed in Field
2020	3	0
2021	1	0

Calendar Year	\$20,001 - \$25,000	\$25,001 - \$30,000	\$30,001 - \$35,000	\$35,001 - \$40,000	\$40,001 - \$45,000	\$45,001 - \$50,000	No Salary Information Reported
2020	0	0	0	0	0	0	3
2021	0	0	0	0	0	0	1

A list of sources used to substantiate salary disclosures is available from the school. To obtain this information, please contact a local student support advisor.

Student's Initials:	Date:
 Initial only after you have had sufficient time to rea	d and understand the information.

Cost of Educational Program

Total charges for the program for students completing on time in 2020: \$31,694/\$31,994 Total charges may be higher for students that do not complete on time.

Total charges for the program for students completing on time in 2021: \$31,694/\$31,994 Total charges may be higher for students that do not complete on time.

Student's Initials: Date:	
Student's Initials: Date:	

Initial only after you have had sufficient time to read and understand the information.

Page 4 of 9 Published: 12/1/2022



Federal Student Loan Debt

Calendar Year(s)	Most recent three year cohort default rate, as reported by the United States Department of Education.1	The percentage of enrolled students in 2020/21 receiving federal student loans to pay for this program.	The percentage of graduates in 2020/21 who took out federal student loans to pay for this program.	The average amount of federal student loan debt of 2020/21 graduates who took out federal student loans at this institution.
2020	8.6%	20%	33.3%	\$30,942
2021	2.3%	100%	100%	\$128,402

¹The percentage of students who defaulted on their federal student loans is called the Cohort Default Rate (CDR). It shows the percentage of this school's students who were more than 270 days (9 months) behind on their federal student loans within three years of when the first payment was due. This is the most recent CDR reported by the U.S. Department of Education.

S	tudent's Initials:	Date:

Initial only after you have had sufficient time to read and understand the information.

Page 5 of 9 Published: 12/1/2022





This fact sheet is filed with the Bureau for Private Postsecondary Education. Regardless of any information you may have relating to completion rates, placement rates, starting salaries, or license exam passage rates, this fact sheet contains the information as calculated pursuant to state law.

Any questions a student may have regarding this fact sheet that have not been satisfactorily answered by the institution may be directed to the Bureau for Private Postsecondary Education at 1747 North Market, Suite 225, Sacramento, CA 95834, www.bppe.ca.gov, toll-free telephone number (888) 370-7589 or by fax (916) 263-1897.

School Performance Fact Sheet was reviewe enrollment agreement.	d and discussed with a school official prior to signing an
Student's Name (print)	
Student's Signature	
Advisor's Signature	

My signature below certifies that I have read and understand this School Performance Fact Sheet. The



Definitions

- "Number of Students Who Began the Program" means the number of students who began a program who were scheduled to complete the program within 100% of the published program length within the reporting calendar year and excludes all students who cancelled during the cancellation period.
- "Students Available for Graduation" is the number of students who began the program minus the number of students who have died, been incarcerated, or been called to active military duty.
- "Number of On-time Graduates" is the number of students who completed the program within 100% of the published program length within the reporting calendar year.
- "On-time Completion Rate" is the number of on-time graduates divided by the number of students available for graduation.
- "150% Graduates" is the number of students who completed the program within 150% of the program length (includes on-time graduates).
- "150% Completion Rate" is the number of students who completed the program in the reported calendar year within 150% of the published program length, including on-time graduates, divided by the number of students available for graduation.
- "Graduates Available for Employment" means the number of graduates minus the number of graduates unavailable for employment.
- "Graduates Unavailable for Employment" means the graduates who, after graduation, die, become incarcerated, are called to active military duty, are international students that leave the United States or do not have a visa allowing employment in the United States, or are continuing their education in an accredited or bureau-approved postsecondary institution.
- "Graduates Employed in the Field" means graduates who beginning within six months after a student completes the applicable educational program are gainfully employed, whose employment has been reported, and for whom the institution has documented verification of employment. For occupations for which the state requires passing an examination, the six month period begins after the announcement of the examination results for the first examination available after a student completes an applicable educational program.



- "Placement Rate Employed in the Field" is calculated by dividing the number of graduates gainfully employed in the field by the number of graduates available for employment.
- "Number of Graduates Taking Exam" is the number of graduates who took the first available exam in the reported calendar year.
- "First Available Exam Date" is the date for the first available exam after a student completed a program.
- "Passage Rate" is calculated by dividing the number of graduates who passed the exam by the number of graduates who took the reported licensing exam.
- "Number Who Passed First Available Exam" is the number of graduates who took and passed the first available licensing exam after completing the program.
- "Salary" is as reported by graduate or graduate's employer.
- "No Salary Information Reported" is the number of graduates for whom, after making reasonable attempts, the school was not able to obtain salary information.
- "n/a" indicates that information is not available because either the program is too new or the information is not applicable to the program.

Page 8 of 9 Published: 12/1/2022



STATE OF CALIFORNIA STUDENT'S RIGHT TO CANCEL

A signed and dated copy of right to cancel must be attached to the enrollment agreement/graduate registration form of every California resident enrolling at DeVry University.

The Bureau for Private Postsecondary Education (BPPE) requires a full refund will be made to any student who cancels the enrollment agreement and obtains a refund of charges paid through attendance at the first class session, or the seventh day after enrollment, whichever is later.

DeVry's California Buyer's Right to Cancel policy allows students to cancel their enrollment agreement at any time prior to midnight of the tenth business day after signing an enrollment agreement, or through attendance at the first class session, whichever is later, for a return of all monies paid. The application fee will be refunded within 10 business days. To cancel enrollment, submit a signed and dated notice stating the applicant no longer wishes to enroll with the applicant's name and address (required to process the cancellation) to:

By mail:

DeVry University 1200 East Diehl Road Naperville, IL 60563 Attn: Customer Service

By fax: 630-574-1968

By email: DVUApplicationCancellations@devry.edu

My signature below certifies that I have read and understand the information contained in the California Student's Right to Cancel and that I have received an exact copy.

Student's Name (print)	Student's Signature	Date	
Advisor's Signature	Date		

Page 9 of 9 Published: 12/1/2022



Master of Business Administration

4 years with full-time enrollment 3880 Kilroy Airport Way Long Beach, CA 90806 562-427-0861

www.devry.edu

SCHOOL PERFORMANCE FACT SHEET: Calendar years 2020 & 2021

On-Time Completion Rates (Graduation Rates) (includes data for the two calendar years prior to reporting)

Calendar Year	Number of Students Who Began The Program	Students Available for Graduation	Number of On- Time Graduates	On-Time Completion Rate
2020	34	34	18	52.9%
2021	10	10	10	100%

Student's Initials:	Date:	

Initial only after you have had sufficient time to read and understand the information.



Job Placement Rates (includes data for the two calendar years prior to reporting)

Calendar Year	Number of Students Who Began Program	Number of Graduates	Graduates Available for Employment	Graduates Employed in the Field	Placement Rate % Employed in the Field
2020	34	18	18	0	0%
2021	10	10	10	0	0%

You may obtain from the institution a list of the employment positions determined to be in the field for which a student received education and training. For undergraduate programs, this information is found within the academic catalog accessible at https://www.devry.edu/d/US Catalog.pdf. For graduate programs, this information is found within the academic catalog accessible at https://www.devry.edu/d/Keller_Catalog.pdf.

Gainfully Employed Categories (includes data for the two calendar years prior to reporting)

Part-Time vs. Full-Time Employment

Calendar Year	Graduates Employed in the Field 20-29 Hours per Week	Graduates Employed in the Field at Least 30 Hours Per Week	Total Graduates Employed in the Field
2020	0	0	0
2021	0	0	0

Single Position vs. Concurrent Aggregated Position

Calendar Year	Graduates Employed in the Field in a Single Position	Graduates Employed in the Field in Concurrent Aggregated Positions	Total Graduates Employed in the Field
2020	0	0	0
2021	0	0	0



Self-Employed / Freelance Positions

Calendar Year	Graduates Employed who are Self-Employed or Working Freelance	Total Graduates Employed in the Field		
2020	0	0		
2021	0	0		

Institutional Employment

Calendar Year	Graduates Employed in the Field who are Employed by the Institution, an Employer owned by the Institution, or an employer who Shares Ownership with the Institution.	Total Graduates Employed in the Field
2020	0	0
2021	0	0

	Student's Initials:	Date:	
--	---------------------	-------	--

Initial only after you have had sufficient time to read and understand the information.

License Examination Passage Rates (includes data for the two calendar years prior to reporting)

This program does not prepare students for a state licensure examination or this information is not available.

Calendar Year	Number of Graduates	Number of Students Taking Exam	Number Who Passed Exam	Number Who Failed Exam	Passage Rate
2020	n/a	n/a	n/a	n/a	n/a
2021	n/a	n/a	n/a	n/a	n/a

				Student	t's Initia	ls:			Date	:		
 _	_	_	_		_		_	_	_			_

Initial only after you have had sufficient time to read and understand the information.



Salary and Wage Information (includes data for the two calendar years prior to reporting)

Annual Salary and Wages Reported for Graduates Employed in the Field

Calendar Year	Graduates Available for Employment	Graduates Employed in Field
2020	18	0
2021	10	0

Calendar Year	\$20,001 - \$25,000	\$25,001 - \$30,000	\$30,001 - \$35,000	\$35,001 - \$40,000	\$40,001 - \$45,000	\$45,001 - \$50,000	No Salary Information Reported
2020	0	0	0	0	0	0	18
2021	0	0	0	0	0	0	10

A list of sources used to substantiate salary disclosures is available from the school. To obtain this information, please contact a local student support advisor.

Student's Initials	Date:	

Initial only after you have had sufficient time to read and understand the information.

Cost of Educational Program

Total charges for the program for students completing on time in 2020: \$31,994/\$39,278/\$46,562 Total charges may be higher for students that do not complete on time.

Total charges for the program for students completing on time in 2021: \$31,994/\$39,278/\$46,562 Total charges may be higher for students that do not complete on time.

Student's Initials:	Date:

Initial only after you have had sufficient time to read and understand the information.

Page 4 of 9 Published: 12/1/2022



Federal Student Loan Debt

Calendar Year(s)	Most recent three year cohort default rate, as reported by the United States Department of Education.1	The percentage of enrolled students in 2020/21 receiving federal student loans to pay for this program.	The percentage of graduates in 2020/21 who took out federal student loans to pay for this program.	The average amount of federal student loan debt of 2020/21 graduates who took out federal student loans at this institution.
2020	8.6%	2.9%	5.6%	\$98,849
2021	2.3%	60%	60%	\$110,570.67

¹The percentage of students who defaulted on their federal student loans is called the Cohort Default Rate (CDR). It shows the percentage of this school's students who were more than 270 days (9 months) behind on their federal student loans within three years of when the first payment was due. This is the most recent CDR reported by the U.S. Department of Education.

Student's Initials: Date:

Initial only after you have had sufficient time to read and understand the information.

Page 5 of 9 Published: 12/1/2022





This fact sheet is filed with the Bureau for Private Postsecondary Education. Regardless of any information you may have relating to completion rates, placement rates, starting salaries, or license exam passage rates, this fact sheet contains the information as calculated pursuant to state law.

Any questions a student may have regarding this fact sheet that have not been satisfactorily answered by the institution may be directed to the Bureau for Private Postsecondary Education at 1747 North Market, Suite 225, Sacramento, CA 95834, www.bppe.ca.gov, toll-free telephone number (888) 370-7589 or by fax (916) 263-1897.

School Performance Fact Sheet was reviewe enrollment agreement.	d and discussed with a school official prior to signing an
Student's Name (print)	
Student's Signature	
Advisor's Signature	

My signature below certifies that I have read and understand this School Performance Fact Sheet. The



Definitions

- "Number of Students Who Began the Program" means the number of students who began a program who were scheduled to complete the program within 100% of the published program length within the reporting calendar year and excludes all students who cancelled during the cancellation period.
- "Students Available for Graduation" is the number of students who began the program minus the number of students who have died, been incarcerated, or been called to active military duty.
- "Number of On-time Graduates" is the number of students who completed the program within 100% of the published program length within the reporting calendar year.
- "On-time Completion Rate" is the number of on-time graduates divided by the number of students available for graduation.
- "150% Graduates" is the number of students who completed the program within 150% of the program length (includes on-time graduates).
- "150% Completion Rate" is the number of students who completed the program in the reported calendar year within 150% of the published program length, including on-time graduates, divided by the number of students available for graduation.
- "Graduates Available for Employment" means the number of graduates minus the number of graduates unavailable for employment.
- "Graduates Unavailable for Employment" means the graduates who, after graduation, die, become incarcerated, are called to active military duty, are international students that leave the United States or do not have a visa allowing employment in the United States, or are continuing their education in an accredited or bureau-approved postsecondary institution.
- "Graduates Employed in the Field" means graduates who beginning within six months after a student completes the applicable educational program are gainfully employed, whose employment has been reported, and for whom the institution has documented verification of employment. For occupations for which the state requires passing an examination, the six month period begins after the announcement of the examination results for the first examination available after a student completes an applicable educational program.



- "Placement Rate Employed in the Field" is calculated by dividing the number of graduates gainfully employed in the field by the number of graduates available for employment.
- "Number of Graduates Taking Exam" is the number of graduates who took the first available exam in the reported calendar year.
- "First Available Exam Date" is the date for the first available exam after a student completed a program.
- "Passage Rate" is calculated by dividing the number of graduates who passed the exam by the number of graduates who took the reported licensing exam.
- "Number Who Passed First Available Exam" is the number of graduates who took and passed the first available licensing exam after completing the program.
- "Salary" is as reported by graduate or graduate's employer.
- "No Salary Information Reported" is the number of graduates for whom, after making reasonable attempts, the school was not able to obtain salary information.
- "n/a" indicates that information is not available because either the program is too new or the information is not applicable to the program.

Page 8 of 9 Published: 12/1/2022



STATE OF CALIFORNIA STUDENT'S RIGHT TO CANCEL

A signed and dated copy of right to cancel must be attached to the enrollment agreement/graduate registration form of every California resident enrolling at DeVry University.

The Bureau for Private Postsecondary Education (BPPE) requires a full refund will be made to any student who cancels the enrollment agreement and obtains a refund of charges paid through attendance at the first class session, or the seventh day after enrollment, whichever is later.

DeVry's California Buyer's Right to Cancel policy allows students to cancel their enrollment agreement at any time prior to midnight of the tenth business day after signing an enrollment agreement, or through attendance at the first class session, whichever is later, for a return of all monies paid. The application fee will be refunded within 10 business days. To cancel enrollment, submit a signed and dated notice stating the applicant no longer wishes to enroll with the applicant's name and address (required to process the cancellation) to:

By mail:

DeVry University 1200 East Diehl Road Naperville, IL 60563 Attn: Customer Service

By fax: 630-574-1968

By email: DVUApplicationCancellations@devry.edu

My signature below certifies that I have read and understand the information contained in the California Student's Right to Cancel and that I have received an exact copy.

Student's Name (print)	Student's Signature	Date	
Advisor's Signature	Date		

Page 9 of 9 Published: 12/1/2022



Master of Information Systems Management

4 years with full-time enrollment 3880 Kilroy Airport Way Long Beach, CA 90806 562-427-0861

www.devry.edu

SCHOOL PERFORMANCE FACT SHEET: Calendar years 2020 & 2021

On-Time Completion Rates (Graduation Rates) (includes data for the two calendar years prior to reporting)

Calendar Year	Number of Students Who Began The Program	Students Available for Graduation	Number of On- Time Graduates	On-Time Completion Rate
2020	3	3	2	66.7%
2021	0	0	0	0%

	Student's Initials:	_Date:
Initial only after you have had	sufficient time to read and un	darstand the information



Job Placement Rates (includes data for the two calendar years prior to reporting)

Calendar Year	Number of Students Who Began Program	Number of Graduates	Graduates Available for Employment	Graduates Employed in the Field	Placement Rate % Employed in the Field
2020	3	2	2	0	0%
2021	0	0	0	0	0%

You may obtain from the institution a list of the employment positions determined to be in the field for which a student received education and training. For undergraduate programs, this information is found within the academic catalog accessible at https://www.devry.edu/d/US Catalog.pdf. For graduate programs, this information is found within the academic catalog accessible at https://www.devry.edu/d/Keller_Catalog.pdf.

Gainfully Employed Categories (includes data for the two calendar years prior to reporting)

Part-Time vs. Full-Time Employment

Calendar Year	Graduates Employed in the Field 20-29 Hours per Week	Graduates Employed in the Field at Least 30 Hours Per Week	Total Graduates Employed in the Field
2020	0	0	0
2021	0	0	0

Single Position vs. Concurrent Aggregated Position

Calendar Year	Graduates Employed in the Field in a Single Position	Graduates Employed in the Field in Concurrent Aggregated Positions	Total Graduates Employed in the Field
2020	0	0	0
2021	0	0	0



Self-Employed / Freelance Positions

Calendar Year	Graduates Employed who are Self-Employed or Working Freelance	Total Graduates Employed in the Field
2020	0	0
2021	0	0

Institutional Employment

Calendar Year	Graduates Employed in the Field who are Employed by the Institution, an Employer owned by the Institution, or an employer who Shares Ownership with the Institution.	Total Graduates Employed in the Field
2020	0	0
2021	0	0

	Student's Initials:	Date:	
--	---------------------	-------	--

Initial only after you have had sufficient time to read and understand the information.

License Examination Passage Rates (includes data for the two calendar years prior to reporting)

This program does not prepare students for a state licensure examination or this information is not available.

Calendar Year	Number of Graduates	Number of Students Taking Exam	Number Who Passed Exam	Number Who Failed Exam	Passage Rate
2020	n/a	n/a	n/a	n/a	n/a
2021	n/a	n/a	n/a	n/a	n/a

				Student	t's Initia	ls:			Date	:		
 _	_	_	_		_		_	_	_			_

Initial only after you have had sufficient time to read and understand the information.



Salary and Wage Information (includes data for the two calendar years prior to reporting)

Annual Salary and Wages Reported for Graduates Employed in the Field

Calendar Year	Graduates Available for Employment	Graduates Employed in Field
2020	2	0
2021	0	0

Calendar Year	\$20,001 - \$25,000	\$25,001 - \$30,000	\$30,001 - \$35,000	\$35,001 - \$40,000	\$40,001 - \$45,000	\$45,001 - \$50,000	No Salary Information Reported
2020	0	0	0	0	0	0	2
2021	0	0	0	0	0	0	0

A list of sources used to substantiate salary disclosures is available from the school. To obtain this information, please contact a local student support advisor.

	Student's Initials:	Date:	
Initial only after you ha	ave had sufficient time to read an	d understand the infor	mation.

Cost of Educational Program

Total charges for the program for students completing on time in 2020: \$36,850 Total charges may be higher for students that do not complete on time.

Total charges for the program for students completing on time in 2021: \$36,850 Total charges may be higher for students that do not complete on time.

Student's Initials:Date:	

Initial only after you have had sufficient time to read and understand the information.

Page 4 of 9 Published: 12/1/2022



Federal Student Loan Debt

Calendar Year(s)	Most recent three year cohort default rate, as reported by the United States Department of Education.1	The percentage of enrolled students in 2020/21 receiving federal student loans to pay for this program.	The percentage of graduates in 2020/21 who took out federal student loans to pay for this program.	The average amount of federal student loan debt of 2020/21 graduates who took out federal student loans at this institution.
2020	8.6%	0%	0%	\$0
2021	2.3%	0%	0%	\$0

¹The percentage of students who defaulted on their federal student loans is called the Cohort Default Rate (CDR). It shows the percentage of this school's students who were more than 270 days (9 months) behind on their federal student loans within three years of when the first payment was due. This is the most recent CDR reported by the U.S. Department of Education.

Student's Initials:	 Date:
Student's Initials:	 Date:

Initial only after you have had sufficient time to read and understand the information.

Page 5 of 9 Published: 12/1/2022





This fact sheet is filed with the Bureau for Private Postsecondary Education. Regardless of any information you may have relating to completion rates, placement rates, starting salaries, or license exam passage rates, this fact sheet contains the information as calculated pursuant to state law.

Any questions a student may have regarding this fact sheet that have not been satisfactorily answered by the institution may be directed to the Bureau for Private Postsecondary Education at 1747 North Market, Suite 225, Sacramento, CA 95834, www.bppe.ca.gov, toll-free telephone number (888) 370-7589 or by fax (916) 263-1897.

School Performance Fact Sheet was reviewe enrollment agreement.	d and discussed with a school official prior to signing an
Student's Name (print)	
Student's Signature	
Advisor's Signature	

My signature below certifies that I have read and understand this School Performance Fact Sheet. The



Definitions

- "Number of Students Who Began the Program" means the number of students who began a program who were scheduled to complete the program within 100% of the published program length within the reporting calendar year and excludes all students who cancelled during the cancellation period.
- "Students Available for Graduation" is the number of students who began the program minus the number of students who have died, been incarcerated, or been called to active military duty.
- "Number of On-time Graduates" is the number of students who completed the program within 100% of the published program length within the reporting calendar year.
- "On-time Completion Rate" is the number of on-time graduates divided by the number of students available for graduation.
- "150% Graduates" is the number of students who completed the program within 150% of the program length (includes on-time graduates).
- "150% Completion Rate" is the number of students who completed the program in the reported calendar year within 150% of the published program length, including on-time graduates, divided by the number of students available for graduation.
- "Graduates Available for Employment" means the number of graduates minus the number of graduates unavailable for employment.
- "Graduates Unavailable for Employment" means the graduates who, after graduation, die, become incarcerated, are called to active military duty, are international students that leave the United States or do not have a visa allowing employment in the United States, or are continuing their education in an accredited or bureau-approved postsecondary institution.
- "Graduates Employed in the Field" means graduates who beginning within six months after a student completes the applicable educational program are gainfully employed, whose employment has been reported, and for whom the institution has documented verification of employment. For occupations for which the state requires passing an examination, the six month period begins after the announcement of the examination results for the first examination available after a student completes an applicable educational program.



- "Placement Rate Employed in the Field" is calculated by dividing the number of graduates gainfully employed in the field by the number of graduates available for employment.
- "Number of Graduates Taking Exam" is the number of graduates who took the first available exam in the reported calendar year.
- "First Available Exam Date" is the date for the first available exam after a student completed a program.
- "Passage Rate" is calculated by dividing the number of graduates who passed the exam by the number of graduates who took the reported licensing exam.
- "Number Who Passed First Available Exam" is the number of graduates who took and passed the first available licensing exam after completing the program.
- "Salary" is as reported by graduate or graduate's employer.
- "No Salary Information Reported" is the number of graduates for whom, after making reasonable attempts, the school was not able to obtain salary information.
- "n/a" indicates that information is not available because either the program is too new or the information is not applicable to the program.

Page 8 of 9 Published: 12/1/2022



STATE OF CALIFORNIA STUDENT'S RIGHT TO CANCEL

A signed and dated copy of right to cancel must be attached to the enrollment agreement/graduate registration form of every California resident enrolling at DeVry University.

The Bureau for Private Postsecondary Education (BPPE) requires a full refund will be made to any student who cancels the enrollment agreement and obtains a refund of charges paid through attendance at the first class session, or the seventh day after enrollment, whichever is later.

DeVry's California Buyer's Right to Cancel policy allows students to cancel their enrollment agreement at any time prior to midnight of the tenth business day after signing an enrollment agreement, or through attendance at the first class session, whichever is later, for a return of all monies paid. The application fee will be refunded within 10 business days. To cancel enrollment, submit a signed and dated notice stating the applicant no longer wishes to enroll with the applicant's name and address (required to process the cancellation) to:

By mail:

DeVry University 1200 East Diehl Road Naperville, IL 60563 Attn: Customer Service

By fax: 630-574-1968

By email: DVUApplicationCancellations@devry.edu

My signature below certifies that I have read and understand the information contained in the California Student's Right to Cancel and that I have received an exact copy.

Student's Name (print)	Student's Signature	Date	
Advisor's Signature	Date		

Page 9 of 9 Published: 12/1/2022



Master of Project Management

3.5 years with full-time enrollment 3880 Kilroy Airport Way Long Beach, CA 90806 562-427-0861

www.devry.edu

SCHOOL PERFORMANCE FACT SHEET: Calendar years 2020 & 2021

On-Time Completion Rates (Graduation Rates) (includes data for the two calendar years prior to reporting)

Calendar Year	Number of Students Who Began The Program	Students Available for Graduation	Number of On- Time Graduates	On-Time Completion Rate
2020	6	6	4	66.7%
2021	0	0	0	0%

		Student's Initials		Date:	
Initial only af	fter you have had	sufficient time to	read and	understand	I the information.



Job Placement Rates (includes data for the two calendar years prior to reporting)

Calendar Year	Number of Students Who Began Program	Number of Graduates	Graduates Available for Employment	Graduates Employed in the Field	Placement Rate % Employed in the Field
2020	6	4	4	0	0%
2021	0	0	0	0	0%

You may obtain from the institution a list of the employment positions determined to be in the field for which a student received education and training. For undergraduate programs, this information is found within the academic catalog accessible at https://www.devry.edu/d/US. For graduate programs, this information is found within the academic catalog accessible at https://www.devry.edu/d/Keller_Catalog.pdf.

Gainfully Employed Categories (includes data for the two calendar years prior to reporting)

Part-Time vs. Full-Time Employment

Calendar Year	Graduates Employed in the Field 20-29 Hours per Week	Graduates Employed in the Field at Least 30 Hours Per Week	Total Graduates Employed in the Field
2020	0	0	0
2021	0	0	0

Single Position vs. Concurrent Aggregated Position

Calendar Year	Graduates Employed in the Field in a Single Position	Graduates Employed in the Field in Concurrent Aggregated Positions	Total Graduates Employed in the Field
2020	0	0	0
2021	0	0	0



Self-Employed / Freelance Positions

Calendar Year	Graduates Employed who are Self-Employed or Working Freelance	Total Graduates Employed in the Field		
2020	0	0		
2021	0	0		

Institutional Employment

Calendar Year	Graduates Employed in the Field who are Employed by the Institution, an Employer owned by the Institution, or an employer who Shares Ownership with the Institution.	Total Graduates Employed in the Field
2020	0	0
2021	0	0

	Student's Initials:	Date:	
--	---------------------	-------	--

Initial only after you have had sufficient time to read and understand the information.

License Examination Passage Rates (includes data for the two calendar years prior to reporting)

This program does not prepare students for a state licensure examination or this information is not available.

Calendar Year	Number of Graduates	Number of Students Taking Exam	Number Who Passed Exam	Number Who Failed Exam	Passage Rate
2020	n/a	n/a	n/a	n/a	n/a
2021	n/a	n/a	n/a	n/a	n/a

				Student	t's Initia	ls:			Date	:		
 _	_	_	_		_		_	_	_			_

Initial only after you have had sufficient time to read and understand the information.



Salary and Wage Information (includes data for the two calendar years prior to reporting)

Annual Salary and Wages Reported for Graduates Employed in the Field

Calendar Year	Graduates Available for Employment	Graduates Employed in Field
2020	4	0
2021	0	0

Calendar Year	\$20,001 - \$25,000	\$25,001 - \$30,000	\$30,001 - \$35,000	\$35,001 - \$40,000	\$40,001 - \$45,000	\$45,001 - \$50,000	No Salary Information Reported
2020	0	0	0	0	0	0	4
2021	0	0	0	0	0	0	0

A list of sources used to substantiate salary disclosures is available from the school. To obtain this information, please contact a local student support advisor.

Student's Initials:	Date:	
	•	

Initial only after you have had sufficient time to read and understand the information.

Cost of Educational Program

Total charges for the program for students completing on time in 2020: \$31,994 Total charges may be higher for students that do not complete on time.

Total charges for the program for students completing on time in 2021: \$31,994 Total charges may be higher for students that do not complete on time.

Initial only after you have had sufficient time to read and understand the information.

Page 4 of 9 Published: 12/1/2022



Federal Student Loan Debt

Calendar Year(s)	Most recent three year cohort default rate, as reported by the United States Department of Education.1	The percentage of enrolled students in 2020/21 receiving federal student loans to pay for this program.	The percentage of graduates in 2020/21 who took out federal student loans to pay for this program.	The average amount of federal student loan debt of 2020/21 graduates who took out federal student loans at this institution.
2020	8.6%	16.7%	25%	\$36,390
2021	2.3%	0%	0%	\$0

¹The percentage of students who defaulted on their federal student loans is called the Cohort Default Rate (CDR). It shows the percentage of this school's students who were more than 270 days (9 months) behind on their federal student loans within three years of when the first payment was due. This is the most recent CDR reported by the U.S. Department of Education.

Student's Initials: _	Date:

Initial only after you have had sufficient time to read and understand the information.

Page 5 of 9 Published: 12/1/2022





This fact sheet is filed with the Bureau for Private Postsecondary Education. Regardless of any information you may have relating to completion rates, placement rates, starting salaries, or license exam passage rates, this fact sheet contains the information as calculated pursuant to state law.

Any questions a student may have regarding this fact sheet that have not been satisfactorily answered by the institution may be directed to the Bureau for Private Postsecondary Education at 1747 North Market, Suite 225, Sacramento, CA 95834, www.bppe.ca.gov, toll-free telephone number (888) 370-7589 or by fax (916) 263-1897.

School Performance Fact Sheet was reviewed and discussed with a school official prior to signing an enrollment agreement.			
Student's Name (print)			
Student's Signature			
Advisor's Signature	 		

My signature below certifies that I have read and understand this School Performance Fact Sheet. The



Definitions

- "Number of Students Who Began the Program" means the number of students who began a program who were scheduled to complete the program within 100% of the published program length within the reporting calendar year and excludes all students who cancelled during the cancellation period.
- "Students Available for Graduation" is the number of students who began the program minus the number of students who have died, been incarcerated, or been called to active military duty.
- "Number of On-time Graduates" is the number of students who completed the program within 100% of the published program length within the reporting calendar year.
- "On-time Completion Rate" is the number of on-time graduates divided by the number of students available for graduation.
- "150% Graduates" is the number of students who completed the program within 150% of the program length (includes on-time graduates).
- "150% Completion Rate" is the number of students who completed the program in the reported calendar year within 150% of the published program length, including on-time graduates, divided by the number of students available for graduation.
- "Graduates Available for Employment" means the number of graduates minus the number of graduates unavailable for employment.
- "Graduates Unavailable for Employment" means the graduates who, after graduation, die, become incarcerated, are called to active military duty, are international students that leave the United States or do not have a visa allowing employment in the United States, or are continuing their education in an accredited or bureau-approved postsecondary institution.
- "Graduates Employed in the Field" means graduates who beginning within six months after a student completes the applicable educational program are gainfully employed, whose employment has been reported, and for whom the institution has documented verification of employment. For occupations for which the state requires passing an examination, the six month period begins after the announcement of the examination results for the first examination available after a student completes an applicable educational program.



- "Placement Rate Employed in the Field" is calculated by dividing the number of graduates gainfully employed in the field by the number of graduates available for employment.
- "Number of Graduates Taking Exam" is the number of graduates who took the first available exam in the reported calendar year.
- "First Available Exam Date" is the date for the first available exam after a student completed a program.
- "Passage Rate" is calculated by dividing the number of graduates who passed the exam by the number of graduates who took the reported licensing exam.
- "Number Who Passed First Available Exam" is the number of graduates who took and passed the first available licensing exam after completing the program.
- "Salary" is as reported by graduate or graduate's employer.
- "No Salary Information Reported" is the number of graduates for whom, after making reasonable attempts, the school was not able to obtain salary information.
- "n/a" indicates that information is not available because either the program is too new or the information is not applicable to the program.

Page 8 of 9 Published: 12/1/2022



STATE OF CALIFORNIA STUDENT'S RIGHT TO CANCEL

A signed and dated copy of right to cancel must be attached to the enrollment agreement/graduate registration form of every California resident enrolling at DeVry University.

The Bureau for Private Postsecondary Education (BPPE) requires a full refund will be made to any student who cancels the enrollment agreement and obtains a refund of charges paid through attendance at the first class session, or the seventh day after enrollment, whichever is later.

DeVry's California Buyer's Right to Cancel policy allows students to cancel their enrollment agreement at any time prior to midnight of the tenth business day after signing an enrollment agreement, or through attendance at the first class session, whichever is later, for a return of all monies paid. The application fee will be refunded within 10 business days. To cancel enrollment, submit a signed and dated notice stating the applicant no longer wishes to enroll with the applicant's name and address (required to process the cancellation) to:

By mail:

DeVry University 1200 East Diehl Road Naperville, IL 60563 Attn: Customer Service

By fax: 630-574-1968

By email: DVUApplicationCancellations@devry.edu

My signature below certifies that I have read and understand the information contained in the California Student's Right to Cancel and that I have received an exact copy.

Student's Name (print)	Student's Signature	Date	
Advisor's Signature	Date		

Page 9 of 9 Published: 12/1/2022



Master of Science in Accounting

2.5 years with full-time enrollment3880 Kilroy Airport WayLong Beach, CA 90806562-427-0861

www.devry.edu

SCHOOL PERFORMANCE FACT SHEET: Calendar years 2020 & 2021

On-Time Completion Rates (Graduation Rates) (includes data for the two calendar years prior to reporting)

Calendar Year	Number of Students Who Began The Program	Students Available for Graduation	Number of On- Time Graduates	On-Time Completion Rate
2020	4	4	2	50%
2021	1	1	1	100%

			Student's Initi	als:	Date:	
Initial only a	after you	u have had	sufficient time	e to read an	d understand	I the information.



Job Placement Rates (includes data for the two calendar years prior to reporting)

Calendar Year	Number of Students Who Began Program	Number of Graduates	Graduates Available for Employment	Graduates Employed in the Field	Placement Rate % Employed in the Field
2020	4	2	2	0	0%
2021	1	1	1	0	0%

You may obtain from the institution a list of the employment positions determined to be in the field for which a student received education and training. For undergraduate programs, this information is found within the academic catalog accessible at https://www.devry.edu/d/US Catalog.pdf. For graduate programs, this information is found within the academic catalog accessible at https://www.devry.edu/d/Keller_Catalog.pdf.

Gainfully Employed Categories (includes data for the two calendar years prior to reporting)

Part-Time vs. Full-Time Employment

Calendar Year	Graduates Employed in the Field 20-29 Hours per Week	Graduates Employed in the Field at Least 30 Hours Per Week	Total Graduates Employed in the Field
2020	0	0	0
2021	0	0	0

Single Position vs. Concurrent Aggregated Position

Calendar Year	Graduates Employed in the Field in a Single Position	Graduates Employed in the Field in Concurrent Aggregated Positions	Total Graduates Employed in the Field
2020	0	0	0
2021	0	0	0



Self-Employed / Freelance Positions

Calendar Year	Graduates Employed who are Self-Employed or Working Freelance	Total Graduates Employed in the Field
2020	0	0
2021	0	0

Institutional Employment

Calendar Year	Graduates Employed in the Field who are Employed by the Institution, an Employer owned by the Institution, or an employer who Shares Ownership with the Institution.	Total Graduates Employed in the Field
2020	0	0
2021	0	0

	Student's Initials:	Date:	
--	---------------------	-------	--

Initial only after you have had sufficient time to read and understand the information.

License Examination Passage Rates (includes data for the two calendar years prior to reporting)

This program does not prepare students for a state licensure examination or this information is not available.

Calendar Year	Number of Graduates	Number of Students Taking Exam	Number Who Passed Exam	Number Who Failed Exam	Passage Rate
2020	n/a	n/a	n/a	n/a	n/a
2021	n/a	n/a	n/a	n/a	n/a

				Student	t's Initia	ls:			Date	:		
 _	_	_	_		_		_	_	_			_

Initial only after you have had sufficient time to read and understand the information.



Salary and Wage Information (includes data for the two calendar years prior to reporting)

Annual Salary and Wages Reported for Graduates Employed in the Field

Calendar Year	Graduates Available for Employment	Graduates Employed in Field
2020	2	0
2021	1	0

Calendar Year	\$20,001 - \$25,000	\$25,001 - \$30,000	\$30,001 - \$35,000	\$35,001 - \$40,000	\$40,001 - \$45,000	\$45,001 - \$50,000	No Salary Information Reported
2020	0	0	0	0	0	0	2
2021	0	0	0	0	0	0	1

A list of sources used to substantiate salary disclosures is available from the school. To obtain this information, please contact a local student support advisor.

	Student's Initials:	Date:
Initial only after you have had	sufficient time to read and un	derstand the information.
Cost of Educational Program		
Total charges for the program for students compl	eting on time in 2020: \$24,410	

Total charges may be higher for students that do not complete on time.

Total charges for the program for students completing on time in 2021: \$24,410 Total charges may be higher for students that do not complete on time.

Student's Initials:	Date:

Initial only after you have had sufficient time to read and understand the information.

Page 4 of 9 Published: 12/1/2022



Federal Student Loan Debt

Calendar Year(s)	Most recent three year cohort default rate, as reported by the United States Department of Education.1	The percentage of enrolled students in 2020/21 receiving federal student loans to pay for this program.	The percentage of graduates in 2020/21 who took out federal student loans to pay for this program.	The average amount of federal student loan debt of 2020/21 graduates who took out federal student loans at this institution.
2020	8.6%	25%	50%	\$20,284
2021	2.3%	0%	0%	\$0

¹The percentage of students who defaulted on their federal student loans is called the Cohort Default Rate (CDR). It shows the percentage of this school's students who were more than 270 days (9 months) behind on their federal student loans within three years of when the first payment was due. This is the most recent CDR reported by the U.S. Department of Education.

Student's Initials: Date:	
---------------------------	--

Initial only after you have had sufficient time to read and understand the information.

Page 5 of 9 Published: 12/1/2022





This fact sheet is filed with the Bureau for Private Postsecondary Education. Regardless of any information you may have relating to completion rates, placement rates, starting salaries, or license exam passage rates, this fact sheet contains the information as calculated pursuant to state law.

Any questions a student may have regarding this fact sheet that have not been satisfactorily answered by the institution may be directed to the Bureau for Private Postsecondary Education at 1747 North Market, Suite 225, Sacramento, CA 95834, www.bppe.ca.gov, toll-free telephone number (888) 370-7589 or by fax (916) 263-1897.

School Performance Fact Sheet was reviewe enrollment agreement.	d and discussed with a school official prior to signing an
Student's Name (print)	
Student's Signature	
Advisor's Signature	 Date

My signature below certifies that I have read and understand this School Performance Fact Sheet. The



Definitions

- "Number of Students Who Began the Program" means the number of students who began a program who were scheduled to complete the program within 100% of the published program length within the reporting calendar year and excludes all students who cancelled during the cancellation period.
- "Students Available for Graduation" is the number of students who began the program minus the number of students who have died, been incarcerated, or been called to active military duty.
- "Number of On-time Graduates" is the number of students who completed the program within 100% of the published program length within the reporting calendar year.
- "On-time Completion Rate" is the number of on-time graduates divided by the number of students available for graduation.
- "150% Graduates" is the number of students who completed the program within 150% of the program length (includes on-time graduates).
- "150% Completion Rate" is the number of students who completed the program in the reported calendar year within 150% of the published program length, including on-time graduates, divided by the number of students available for graduation.
- "Graduates Available for Employment" means the number of graduates minus the number of graduates unavailable for employment.
- "Graduates Unavailable for Employment" means the graduates who, after graduation, die, become incarcerated, are called to active military duty, are international students that leave the United States or do not have a visa allowing employment in the United States, or are continuing their education in an accredited or bureau-approved postsecondary institution.
- "Graduates Employed in the Field" means graduates who beginning within six months after a student completes the applicable educational program are gainfully employed, whose employment has been reported, and for whom the institution has documented verification of employment. For occupations for which the state requires passing an examination, the six month period begins after the announcement of the examination results for the first examination available after a student completes an applicable educational program.



- "Placement Rate Employed in the Field" is calculated by dividing the number of graduates gainfully employed in the field by the number of graduates available for employment.
- "Number of Graduates Taking Exam" is the number of graduates who took the first available exam in the reported calendar year.
- "First Available Exam Date" is the date for the first available exam after a student completed a program.
- "Passage Rate" is calculated by dividing the number of graduates who passed the exam by the number of graduates who took the reported licensing exam.
- "Number Who Passed First Available Exam" is the number of graduates who took and passed the first available licensing exam after completing the program.
- "Salary" is as reported by graduate or graduate's employer.
- "No Salary Information Reported" is the number of graduates for whom, after making reasonable attempts, the school was not able to obtain salary information.
- "n/a" indicates that information is not available because either the program is too new or the information is not applicable to the program.

Page 8 of 9 Published: 12/1/2022



STATE OF CALIFORNIA STUDENT'S RIGHT TO CANCEL

A signed and dated copy of right to cancel must be attached to the enrollment agreement/graduate registration form of every California resident enrolling at DeVry University.

The Bureau for Private Postsecondary Education (BPPE) requires a full refund will be made to any student who cancels the enrollment agreement and obtains a refund of charges paid through attendance at the first class session, or the seventh day after enrollment, whichever is later.

DeVry's California Buyer's Right to Cancel policy allows students to cancel their enrollment agreement at any time prior to midnight of the tenth business day after signing an enrollment agreement, or through attendance at the first class session, whichever is later, for a return of all monies paid. The application fee will be refunded within 10 business days. To cancel enrollment, submit a signed and dated notice stating the applicant no longer wishes to enroll with the applicant's name and address (required to process the cancellation) to:

By mail:

DeVry University 1200 East Diehl Road Naperville, IL 60563 Attn: Customer Service

By fax: 630-574-1968

By email: DVUApplicationCancellations@devry.edu

My signature below certifies that I have read and understand the information contained in the California Student's Right to Cancel and that I have received an exact copy.

Student's Name (print)	Student's Signature	Date	
Advisor's Signature	Date		

Page 9 of 9 Published: 12/1/2022



Bachelor of Science in Network and Communications Management

4 years with full-time enrollment 3880 Kilroy Airport Way Long Beach, CA 90806 562-427-0861

www.devry.edu

SCHOOL PERFORMANCE FACT SHEET: Calendar years 2020 & 2021

On-Time Completion Rates (Graduation Rates) (includes data for the two calendar years prior to reporting)

Calendar Year	Number of Students Who Began The Program	Students Available for Graduation	Number of On- Time Graduates	On-Time Completion Rate
2020	29	29	15	51.7%
2021	4	4	4	100%

Student's Initials:_	Date:
location con base had a tile a subtime to	

Initial only after you have had sufficient time to read and understand the information.



Job Placement Rates (includes data for the two calendar years prior to reporting)

Calendar Year	Number of Students Who Began Program	Number of Graduates	Graduates Available for Employment	Graduates Employed in the Field	Placement Rate % Employed in the Field
2020	29	15	15	0	0%
2021	4	4	4	0	0%

You may obtain from the institution a list of the employment positions determined to be in the field for which a student received education and training. For undergraduate programs, this information is found within the academic catalog accessible at https://www.devry.edu/d/US Catalog.pdf. For graduate programs, this information is found within the academic catalog accessible at https://www.devry.edu/d/Keller_Catalog.pdf.

Gainfully Employed Categories (includes data for the two calendar years prior to reporting)

Part-Time vs. Full-Time Employment

Calendar Year	Graduates Employed in the Field 20-29 Hours per Week	Graduates Employed in the Field at Least 30 Hours Per Week	Total Graduates Employed in the Field
2020	0	0	0
2021	0	0	0

Single Position vs. Concurrent Aggregated Position

Calendar Year	Graduates Employed in the Field in a Single Position	Graduates Employed in the Field in Concurrent Aggregated Positions	Total Graduates Employed in the Field
2020	0	0	0
2021	0	0	0



Self-Employed / Freelance Positions

Calendar Year	Graduates Employed who are Self-Employed or Working Freelance	Total Graduates Employed in the Field		
2020	0	0		
2021	0	0		

Institutional Employment

Calendar Year	Graduates Employed in the Field who are Employed by the Institution, an Employer owned by the Institution, or an employer who Shares Ownership with the Institution.	Total Graduates Employed in the Field
2020	0	0
2021	0	0

	Student's Initials:	Date:	
--	---------------------	-------	--

Initial only after you have had sufficient time to read and understand the information.

License Examination Passage Rates (includes data for the two calendar years prior to reporting)

This program does not prepare students for a state licensure examination or this information is not available.

Calendar Year	Number of Graduates	Number of Students Taking Exam	Number Who Passed Exam	Number Who Failed Exam	Passage Rate
2020	n/a	n/a	n/a	n/a	n/a
2021	n/a	n/a	n/a	n/a	n/a

				Student	t's Initia	ls:			Date	:		
 _	_	_	_		_		_	_	_			_

Initial only after you have had sufficient time to read and understand the information.



Salary and Wage Information (includes data for the two calendar years prior to reporting)

Annual Salary and Wages Reported for Graduates Employed in the Field

Calendar Year	Graduates Available for Employment	Graduates Employed in Field
2020	15	0
2021	4	0

Calendar Year	\$20,001 - \$25,000	\$25,001 - \$30,000	\$30,001 - \$35,000	\$35,001 - \$40,000	\$40,001 - \$45,000	\$45,001 - \$50,000	No Salary Information Reported
2020	0	0	0	0	0	0	15
2021	0	0	0	0	0	0	4

A list of sources used to substantiate salary disclosures is available from the school. To obtain this information, please contact a local student support advisor.

Student's Initials:	Date:	

Initial only after you have had sufficient time to read and understand the information.

Cost of Educational Program

Total charges for the program for students completing on time in 2020: \$70,006 Total charges may be higher for students that do not complete on time.

Total charges for the program for students completing on time in 2021: \$70,006 Total charges may be higher for students that do not complete on time.

Student's Initials:Date:	
--------------------------	--

Initial only after you have had sufficient time to read and understand the information.

Page 4 of 9 Published: 12/1/2022



Federal Student Loan Debt

Calendar Year(s)	Most recent three year cohort default rate, as reported by the United States Department of Education.1	The percentage of enrolled students in 2020/21 receiving federal student loans to pay for this program.	The percentage of graduates in 2020/21 who took out federal student loans to pay for this program.	The average amount of federal student loan debt of 2020/21 graduates who took out federal student loans at this institution.
2020	8.6%	27.6%	46.7%	\$36,239.88
2021	2.3%	50%	50%	\$66,746

¹The percentage of students who defaulted on their federal student loans is called the Cohort Default Rate (CDR). It shows the percentage of this school's students who were more than 270 days (9 months) behind on their federal student loans within three years of when the first payment was due. This is the most recent CDR reported by the U.S. Department of Education.

Student's Initi	als: Date: _	
	-	

Initial only after you have had sufficient time to read and understand the information.

Page 5 of 9 Published: 12/1/2022





This fact sheet is filed with the Bureau for Private Postsecondary Education. Regardless of any information you may have relating to completion rates, placement rates, starting salaries, or license exam passage rates, this fact sheet contains the information as calculated pursuant to state law.

Any questions a student may have regarding this fact sheet that have not been satisfactorily answered by the institution may be directed to the Bureau for Private Postsecondary Education at 1747 North Market, Suite 225, Sacramento, CA 95834, www.bppe.ca.gov, toll-free telephone number (888) 370-7589 or by fax (916) 263-1897.

School Performance Fact Sheet was reviewed and discussed with a school official prior to signing an enrollment agreement.				
Student's Name (print)				
Student's Signature				
Advisor's Signature	 			

My signature below certifies that I have read and understand this School Performance Fact Sheet. The



Definitions

- "Number of Students Who Began the Program" means the number of students who began a program who were scheduled to complete the program within 100% of the published program length within the reporting calendar year and excludes all students who cancelled during the cancellation period.
- "Students Available for Graduation" is the number of students who began the program minus the number of students who have died, been incarcerated, or been called to active military duty.
- "Number of On-time Graduates" is the number of students who completed the program within 100% of the published program length within the reporting calendar year.
- "On-time Completion Rate" is the number of on-time graduates divided by the number of students available for graduation.
- "150% Graduates" is the number of students who completed the program within 150% of the program length (includes on-time graduates).
- "150% Completion Rate" is the number of students who completed the program in the reported calendar year within 150% of the published program length, including on-time graduates, divided by the number of students available for graduation.
- "Graduates Available for Employment" means the number of graduates minus the number of graduates unavailable for employment.
- "Graduates Unavailable for Employment" means the graduates who, after graduation, die, become incarcerated, are called to active military duty, are international students that leave the United States or do not have a visa allowing employment in the United States, or are continuing their education in an accredited or bureau-approved postsecondary institution.
- "Graduates Employed in the Field" means graduates who beginning within six months after a student completes the applicable educational program are gainfully employed, whose employment has been reported, and for whom the institution has documented verification of employment. For occupations for which the state requires passing an examination, the six month period begins after the announcement of the examination results for the first examination available after a student completes an applicable educational program.



- "Placement Rate Employed in the Field" is calculated by dividing the number of graduates gainfully employed in the field by the number of graduates available for employment.
- "Number of Graduates Taking Exam" is the number of graduates who took the first available exam in the reported calendar year.
- "First Available Exam Date" is the date for the first available exam after a student completed a program.
- "Passage Rate" is calculated by dividing the number of graduates who passed the exam by the number of graduates who took the reported licensing exam.
- "Number Who Passed First Available Exam" is the number of graduates who took and passed the first available licensing exam after completing the program.
- "Salary" is as reported by graduate or graduate's employer.
- "No Salary Information Reported" is the number of graduates for whom, after making reasonable attempts, the school was not able to obtain salary information.
- "n/a" indicates that information is not available because either the program is too new or the information is not applicable to the program.

Page 8 of 9 Published: 12/1/2022



STATE OF CALIFORNIA STUDENT'S RIGHT TO CANCEL

A signed and dated copy of right to cancel must be attached to the enrollment agreement/graduate registration form of every California resident enrolling at DeVry University.

The Bureau for Private Postsecondary Education (BPPE) requires a full refund will be made to any student who cancels the enrollment agreement and obtains a refund of charges paid through attendance at the first class session, or the seventh day after enrollment, whichever is later.

DeVry's California Buyer's Right to Cancel policy allows students to cancel their enrollment agreement at any time prior to midnight of the tenth business day after signing an enrollment agreement, or through attendance at the first class session, whichever is later, for a return of all monies paid. The application fee will be refunded within 10 business days. To cancel enrollment, submit a signed and dated notice stating the applicant no longer wishes to enroll with the applicant's name and address (required to process the cancellation) to:

By mail:

DeVry University 1200 East Diehl Road Naperville, IL 60563 Attn: Customer Service

By fax: 630-574-1968

By email: DVUApplicationCancellations@devry.edu

My signature below certifies that I have read and understand the information contained in the California Student's Right to Cancel and that I have received an exact copy.

Student's Name (print)	Student's Signature	Date	
Advisor's Signature	Date		

Page 9 of 9 Published: 12/1/2022



Associate of Applied Science in Network Systems Administration

2.5 years with full-time enrollment 3880 Kilroy Airport Way Long Beach, CA 90806 562-427-0861

www.devry.edu

SCHOOL PERFORMANCE FACT SHEET: Calendar years 2020 & 2021

On-Time Completion Rates (Graduation Rates) (includes data for the two calendar years prior to reporting)

Calendar Year	Number of Students Who Began The Program	Students Available for Graduation	Number of On- Time Graduates	On-Time Completion Rate
2020	9	9	3	33.3%
2021	2	2	2	100%

			Student's Initi	als:	Date:	
Initial only a	after you	u have had	sufficient time	e to read an	d understand	I the information.



Job Placement Rates (includes data for the two calendar years prior to reporting)

Calendar Year	Number of Students Who Began Program	Number of Graduates	Graduates Available for Employment	Graduates Employed in the Field	Placement Rate % Employed in the Field
2020	9	3	3	0	0%
2021	2	2	2	0	0%

You may obtain from the institution a list of the employment positions determined to be in the field for which a student received education and training. For undergraduate programs, this information is found within the academic catalog accessible at https://www.devry.edu/d/US Catalog.pdf. For graduate programs, this information is found within the academic catalog accessible at https://www.devry.edu/d/Keller Catalog.pdf.

Gainfully Employed Categories (includes data for the two calendar years prior to reporting)

Part-Time vs. Full-Time Employment

Calendar Year	Graduates Employed in the Field 20-29 Hours per Week	Graduates Employed in the Field at Least 30 Hours Per Week	Total Graduates Employed in the Field
2020	0	0	0
2021	0	0	0

Single Position vs. Concurrent Aggregated Position

Calendar Year	Graduates Employed in the Field in a Single Position	Graduates Employed in the Field in Concurrent Aggregated Positions	Total Graduates Employed in the Field
2020	0	0	0
2021	0	0	0

Published: 12/1/2022



Self-Employed / Freelance Positions

Calendar Year	Graduates Employed who are Self-Employed or Working Freelance	Total Graduates Employed in the Field
2020	0	0
2021	0	0

Institutional Employment

Calendar Year	Graduates Employed in the Field who are Employed by the Institution, an Employer owned by the Institution, or an employer who Shares Ownership with the Institution.	Total Graduates Employed in the Field
2020	0	0
2021	0	0

Student's Initials:	Date:	

Initial only after you have had sufficient time to read and understand the information.

License Examination Passage Rates (includes data for the two calendar years prior to reporting)

This program does not prepare students for a state licensure examination or this information is not available.

Calendar Year	Number of Graduates	Number of Students Taking Exam	Number Who Passed Exam	Number Who Failed Exam	Passage Rate
2020	n/a	n/a	n/a	n/a	n/a
2021	n/a	n/a	n/a	n/a	n/a

		Student's Initia	ls:	Date:	
Initial only aft	er you have had	sufficient time	to read and	understand	the information.

Page 3 of 9



Salary and Wage Information (includes data for the two calendar years prior to reporting)

Annual Salary and Wages Reported for Graduates Employed in the Field

Calendar Year	Graduates Available for Employment	Graduates Employed in Field
2020	3	0
2021	2	0

Calendar Year	\$20,001 - \$25,000	\$25,001 - \$30,000	\$30,001 - \$35,000	\$35,001 - \$40,000	\$40,001 - \$45,000	\$45,001 - \$50,000	No Salary Information Reported
2020	0	0	0	0	0	0	3
2021	0	0	0	0	0	0	2

A list of sources used to substantiate salary disclosures is available from the school. To obtain this information, please contact a local student support advisor.

	Student's Initials:_		_Date:	
Initial only after you have ha	nd sufficient time to r	ead and und	derstand the inf	ormation.
Cost of Educational Program				
Total charges for the program for students com	pleting on time in 202	20: \$38,518		
Total charges may be higher for students that d	o not complete on tin	ne.		

Total charges for the program for students completing on time in 2021: \$38,518

Total charges for the program for students completing on time in 2021: \$38,518 Total charges may be higher for students that do not complete on time.

Student's Initials:	Date:

Initial only after you have had sufficient time to read and understand the information.

Page 4 of 9 Published: 12/1/2022



Federal Student Loan Debt

Calendar Year(s)	Most recent three year cohort default rate, as reported by the United States Department of Education.1	The percentage of enrolled students in 2020/21 receiving federal student loans to pay for this program.	The percentage of graduates in 2020/21 who took out federal student loans to pay for this program.	The average amount of federal student loan debt of 2020/21 graduates who took out federal student loans at this institution.
2020	8.6%	33.3%	100%	\$25,297.67
2021	2.3%	100%	100%	\$64,180

¹The percentage of students who defaulted on their federal student loans is called the Cohort Default Rate (CDR). It shows the percentage of this school's students who were more than 270 days (9 months) behind on their federal student loans within three years of when the first payment was due. This is the most recent CDR reported by the U.S. Department of Education.

Student's Initials:	 Date:

Initial only after you have had sufficient time to read and understand the information.

Page 5 of 9 Published: 12/1/2022





This fact sheet is filed with the Bureau for Private Postsecondary Education. Regardless of any information you may have relating to completion rates, placement rates, starting salaries, or license exam passage rates, this fact sheet contains the information as calculated pursuant to state law.

Any questions a student may have regarding this fact sheet that have not been satisfactorily answered by the institution may be directed to the Bureau for Private Postsecondary Education at 1747 North Market, Suite 225, Sacramento, CA 95834, www.bppe.ca.gov, toll-free telephone number (888) 370-7589 or by fax (916) 263-1897.

School Performance Fact Sheet was reviewe enrollment agreement.	d and discussed with a school official prior to signing an
Student's Name (print)	
Student's Signature	
Advisor's Signature	

My signature below certifies that I have read and understand this School Performance Fact Sheet. The



Definitions

- "Number of Students Who Began the Program" means the number of students who began a program who were scheduled to complete the program within 100% of the published program length within the reporting calendar year and excludes all students who cancelled during the cancellation period.
- "Students Available for Graduation" is the number of students who began the program minus the number of students who have died, been incarcerated, or been called to active military duty.
- "Number of On-time Graduates" is the number of students who completed the program within 100% of the published program length within the reporting calendar year.
- "On-time Completion Rate" is the number of on-time graduates divided by the number of students available for graduation.
- "150% Graduates" is the number of students who completed the program within 150% of the program length (includes on-time graduates).
- "150% Completion Rate" is the number of students who completed the program in the reported calendar year within 150% of the published program length, including on-time graduates, divided by the number of students available for graduation.
- "Graduates Available for Employment" means the number of graduates minus the number of graduates unavailable for employment.
- "Graduates Unavailable for Employment" means the graduates who, after graduation, die, become incarcerated, are called to active military duty, are international students that leave the United States or do not have a visa allowing employment in the United States, or are continuing their education in an accredited or bureau-approved postsecondary institution.
- "Graduates Employed in the Field" means graduates who beginning within six months after a student completes the applicable educational program are gainfully employed, whose employment has been reported, and for whom the institution has documented verification of employment. For occupations for which the state requires passing an examination, the six month period begins after the announcement of the examination results for the first examination available after a student completes an applicable educational program.



- "Placement Rate Employed in the Field" is calculated by dividing the number of graduates gainfully employed in the field by the number of graduates available for employment.
- "Number of Graduates Taking Exam" is the number of graduates who took the first available exam in the reported calendar year.
- "First Available Exam Date" is the date for the first available exam after a student completed a program.
- "Passage Rate" is calculated by dividing the number of graduates who passed the exam by the number of graduates who took the reported licensing exam.
- "Number Who Passed First Available Exam" is the number of graduates who took and passed the first available licensing exam after completing the program.
- "Salary" is as reported by graduate or graduate's employer.
- "No Salary Information Reported" is the number of graduates for whom, after making reasonable attempts, the school was not able to obtain salary information.
- "n/a" indicates that information is not available because either the program is too new or the information is not applicable to the program.

Page 8 of 9 Published: 12/1/2022



STATE OF CALIFORNIA STUDENT'S RIGHT TO CANCEL

A signed and dated copy of right to cancel must be attached to the enrollment agreement/graduate registration form of every California resident enrolling at DeVry University.

The Bureau for Private Postsecondary Education (BPPE) requires a full refund will be made to any student who cancels the enrollment agreement and obtains a refund of charges paid through attendance at the first class session, or the seventh day after enrollment, whichever is later.

DeVry's California Buyer's Right to Cancel policy allows students to cancel their enrollment agreement at any time prior to midnight of the tenth business day after signing an enrollment agreement, or through attendance at the first class session, whichever is later, for a return of all monies paid. The application fee will be refunded within 10 business days. To cancel enrollment, submit a signed and dated notice stating the applicant no longer wishes to enroll with the applicant's name and address (required to process the cancellation) to:

By mail:

DeVry University 1200 East Diehl Road Naperville, IL 60563 Attn: Customer Service

By fax: 630-574-1968

By email: DVUApplicationCancellations@devry.edu

My signature below certifies that I have read and understand the information contained in the California Student's Right to Cancel and that I have received an exact copy.

Student's Name (print)	Student's Signature	Date	
Advisor's Signature	Date		

Page 9 of 9 Published: 12/1/2022



Associate of Applied Science in Business

2 years with full-time enrollment
8000 Jarvis Ave, Ste. 220
Newark, CA 94560

510-574-1200

www.devry.edu

SCHOOL PERFORMANCE FACT SHEET: Calendar years 2020 & 2021

On-Time Completion Rates (Graduation Rates) (includes data for the two calendar years prior to reporting)

Calendar Year	Number of Students Who Began The Program	Students Available for Graduation	Number of On- Time Graduates	On-Time Completion Rate
2020	27	27	3	11.1%
2021	4	4	3	75%

			Student's Initi	als:	Date:	
Initial only a	after you	u have had	sufficient time	e to read an	d understand	I the information.



Job Placement Rates (includes data for the two calendar years prior to reporting)

Calendar Year	Number of Students Who Began Program	Number of Graduates	Graduates Available for Employment	Graduates Employed in the Field	Placement Rate % Employed in the Field
2020	27	3	3	0	0%
2021	4	3	3	0	0%

You may obtain from the institution a list of the employment positions determined to be in the field for which a student received education and training. For undergraduate programs, this information is found within the academic catalog accessible at https://www.devry.edu/d/US. For graduate programs, this information is found within the academic catalog accessible at https://www.devry.edu/d/Keller_Catalog.pdf.

Gainfully Employed Categories (includes data for the two calendar years prior to reporting)

Part-Time vs. Full-Time Employment

Calendar Year	Graduates Employed in the Field 20-29 Hours per Week	Graduates Employed in the Field at Least 30 Hours Per Week	Total Graduates Employed in the Field
2020	0	0	0
2021	0	0	0

Single Position vs. Concurrent Aggregated Position

Calendar Year	Graduates Employed in the Field in a Single Position	Graduates Employed in the Field in Concurrent Aggregated Positions	Total Graduates Employed in the Field
2020	0	0	0
2021	0	0	0



Self-Employed / Freelance Positions

Calendar Year	Graduates Employed who are Self-Employed or Working Freelance	Total Graduates Employed in the Field
2020	0	0
2021	0	0

Institutional Employment

Calendar Year	Graduates Employed in the Field who are Employed by the Institution, an Employer owned by the Institution, or an employer who Shares Ownership with the Institution.	Total Graduates Employed in the Field
2020	0	0
2021	0	0

Stadent Similars. Date.	Student's Initials:	Date:	
-------------------------	---------------------	-------	--

Initial only after you have had sufficient time to read and understand the information.

License Examination Passage Rates (includes data for the two calendar years prior to reporting)

This program does not prepare students for a state licensure examination or this information is not available.

Calendar Year	Number of Graduates	Number of Students Taking Exam	Number Who Passed Exam	Number Who Failed Exam	Passage Rate
2020	n/a	n/a	n/a	n/a	n/a
2021	n/a	n/a	n/a	n/a	n/a

			Student's Initia	als:	Date:	
Initial only	after y	you have had	sufficient time	to read and	understand	the information.

, ,



Salary and Wage Information (includes data for the two calendar years prior to reporting)

Annual Salary and Wages Reported for Graduates Employed in the Field

Calendar Year	Graduates Available for Employment	Graduates Employed in Field
2020	3	0
2021	3	0

Calendar Year	\$20,001 - \$25,000	\$25,001 - \$30,000	\$30,001 - \$35,000	\$35,001 - \$40,000	\$40,001 - \$45,000	\$45,001 - \$50,000	No Salary Information Reported
2020	0	0	0	0	0	0	3
2021	0	0	0	0	0	0	3

A list of sources used to substantiate salary disclosures is available from the school. To obtain this information, please contact a local student support advisor.

Student's Initials:	Date:	

Initial only after you have had sufficient time to read and understand the information.

Cost of Educational Program

Total charges for the program for students completing on time in 2020: \$34,104 Total charges may be higher for students that do not complete on time.

Total charges for the program for students completing on time in 2021: \$34,104 Total charges may be higher for students that do not complete on time.

Initial only after you have had sufficient time to read and understand the information.

Page 4 of 9 Published: 12/1/2022



Federal Student Loan Debt

Calendar Year(s)	Most recent three year cohort default rate, as reported by the United States Department of Education.1	The percentage of enrolled students in 2020/21 receiving federal student loans to pay for this program.	The percentage of graduates in 2020/21 who took out federal student loans to pay for this program.	The average amount of federal student loan debt of 2020/21 graduates who took out federal student loans at this institution.
2020	8.6%	11.1%	100%	\$20,668
2021	2.3%	75%	66.7%	\$63,805

¹The percentage of students who defaulted on their federal student loans is called the Cohort Default Rate (CDR). It shows the percentage of this school's students who were more than 270 days (9 months) behind on their federal student loans within three years of when the first payment was due. This is the most recent CDR reported by the U.S. Department of Education.

Stu	udent's Initials:	Date:

Initial only after you have had sufficient time to read and understand the information.

Page 5 of 9 Published: 12/1/2022





This fact sheet is filed with the Bureau for Private Postsecondary Education. Regardless of any information you may have relating to completion rates, placement rates, starting salaries, or license exam passage rates, this fact sheet contains the information as calculated pursuant to state law.

Any questions a student may have regarding this fact sheet that have not been satisfactorily answered by the institution may be directed to the Bureau for Private Postsecondary Education at 1747 North Market, Suite 225, Sacramento, CA 95834, www.bppe.ca.gov, toll-free telephone number (888) 370-7589 or by fax (916) 263-1897.

School Performance Fact Sheet was reviewed and discussed with a school official prior to signing a enrollment agreement.		
Student's Name (print)		
Student's Signature		
Advisor's Signature	 	

My signature below certifies that I have read and understand this School Performance Fact Sheet. The



Definitions

- "Number of Students Who Began the Program" means the number of students who began a program who were scheduled to complete the program within 100% of the published program length within the reporting calendar year and excludes all students who cancelled during the cancellation period.
- "Students Available for Graduation" is the number of students who began the program minus the number of students who have died, been incarcerated, or been called to active military duty.
- "Number of On-time Graduates" is the number of students who completed the program within 100% of the published program length within the reporting calendar year.
- "On-time Completion Rate" is the number of on-time graduates divided by the number of students available for graduation.
- "150% Graduates" is the number of students who completed the program within 150% of the program length (includes on-time graduates).
- "150% Completion Rate" is the number of students who completed the program in the reported calendar year within 150% of the published program length, including on-time graduates, divided by the number of students available for graduation.
- "Graduates Available for Employment" means the number of graduates minus the number of graduates unavailable for employment.
- "Graduates Unavailable for Employment" means the graduates who, after graduation, die, become incarcerated, are called to active military duty, are international students that leave the United States or do not have a visa allowing employment in the United States, or are continuing their education in an accredited or bureau-approved postsecondary institution.
- "Graduates Employed in the Field" means graduates who beginning within six months after a student completes the applicable educational program are gainfully employed, whose employment has been reported, and for whom the institution has documented verification of employment. For occupations for which the state requires passing an examination, the six month period begins after the announcement of the examination results for the first examination available after a student completes an applicable educational program.



- "Placement Rate Employed in the Field" is calculated by dividing the number of graduates gainfully employed in the field by the number of graduates available for employment.
- "Number of Graduates Taking Exam" is the number of graduates who took the first available exam in the reported calendar year.
- "First Available Exam Date" is the date for the first available exam after a student completed a program.
- "Passage Rate" is calculated by dividing the number of graduates who passed the exam by the number of graduates who took the reported licensing exam.
- "Number Who Passed First Available Exam" is the number of graduates who took and passed the first available licensing exam after completing the program.
- "Salary" is as reported by graduate or graduate's employer.
- "No Salary Information Reported" is the number of graduates for whom, after making reasonable attempts, the school was not able to obtain salary information.
- "n/a" indicates that information is not available because either the program is too new or the information is not applicable to the program.

Page 8 of 9 Published: 12/1/2022



STATE OF CALIFORNIA STUDENT'S RIGHT TO CANCEL

A signed and dated copy of right to cancel must be attached to the enrollment agreement/graduate registration form of every California resident enrolling at DeVry University.

The Bureau for Private Postsecondary Education (BPPE) requires a full refund will be made to any student who cancels the enrollment agreement and obtains a refund of charges paid through attendance at the first class session, or the seventh day after enrollment, whichever is later.

DeVry's California Buyer's Right to Cancel policy allows students to cancel their enrollment agreement at any time prior to midnight of the tenth business day after signing an enrollment agreement, or through attendance at the first class session, whichever is later, for a return of all monies paid. The application fee will be refunded within 10 business days. To cancel enrollment, submit a signed and dated notice stating the applicant no longer wishes to enroll with the applicant's name and address (required to process the cancellation) to:

By mail:

DeVry University 1200 East Diehl Road Naperville, IL 60563 Attn: Customer Service

By fax: 630-574-1968

By email: DVUApplicationCancellations@devry.edu

My signature below certifies that I have read and understand the information contained in the California Student's Right to Cancel and that I have received an exact copy.

Student's Name (print)	Student's Signature	Date	
Advisor's Signature	Date		

Page 9 of 9 Published: 12/1/2022



Associate of Applied Science in Information Technology and Networking

2 years with full-time enrollment 8000 Jarvis Ave, Ste. 220 Newark, CA 94560 510-574-1200

www.devry.edu

SCHOOL PERFORMANCE FACT SHEET: Calendar years 2020 & 2021

On-Time Completion Rates (Graduation Rates) (includes data for the two calendar years prior to reporting)

Calendar Year	Number of Students Who Began The Program	Students Available for Graduation	Number of On- Time Graduates	On-Time Completion Rate
2020	0	0	0	0%
2021	2	2	2	100%

	Student's Initials:	_Date:
Initial only after you have had	sufficient time to read and un	derstand the information.



Job Placement Rates (includes data for the two calendar years prior to reporting)

Calendar Year	Number of Students Who Began Program	Number of Graduates	Graduates Available for Employment	Graduates Employed in the Field	Placement Rate % Employed in the Field
2020	0	0	0	0	0%
2021	2	2	2	0	0%

You may obtain from the institution a list of the employment positions determined to be in the field for which a student received education and training. For undergraduate programs, this information is found within the academic catalog accessible at https://www.devry.edu/d/US Catalog.pdf. For graduate programs, this information is found within the academic catalog accessible at https://www.devry.edu/d/Keller_Catalog.pdf.

Gainfully Employed Categories (includes data for the two calendar years prior to reporting)

Part-Time vs. Full-Time Employment

Calendar Year	Graduates Employed in the Field 20-29 Hours per Week	Graduates Employed in the Field at Least 30 Hours Per Week	Total Graduates Employed in the Field
2020	0	0	0
2021	0	0	0

Single Position vs. Concurrent Aggregated Position

Calendar Year	Graduates Employed in the Field in a Single Position	Graduates Employed in the Field in Concurrent Aggregated Positions	Total Graduates Employed in the Field
2020	0	0	0
2021	0	0	0



Self-Employed / Freelance Positions

Calendar Year	Graduates Employed who are Self-Employed or Working Freelance	Total Graduates Employed in the Field
2020	0	0
2021	0	0

Institutional Employment

Calendar Year	Graduates Employed in the Field who are Employed by the Institution, an Employer owned by the Institution, or an employer who Shares Ownership with the Institution.	Total Graduates Employed in the Field
2020	0	0
2021	0	0

Student's Initials: Date:	
---------------------------	--

Initial only after you have had sufficient time to read and understand the information.

License Examination Passage Rates (includes data for the two calendar years prior to reporting)

This program does not prepare students for a state licensure examination or this information is not available.

Calendar Year	Number of Graduates	Number of Students Taking Exam	Number Who Passed Exam	Number Who Failed Exam	Passage Rate
2020	n/a	n/a	n/a	n/a	n/a
2021	n/a	n/a	n/a	n/a	n/a

Student's Initials:	Date:	

Initial only after you have had sufficient time to read and understand the information.



Salary and Wage Information (includes data for the two calendar years prior to reporting)

Annual Salary and Wages Reported for Graduates Employed in the Field

Calendar Year	Graduates Available for Employment	Graduates Employed in Field
2020	0	0
2021	2	0

Calendar Year	\$20,001 - \$25,000	\$25,001 - \$30,000	\$30,001 - \$35,000	\$35,001 - \$40,000	\$40,001 - \$45,000	\$45,001 - \$50,000	No Salary Information Reported
2020	0	0	0	0	0	0	0
2021	0	0	0	0	0	0	2

A list of sources used to substantiate salary disclosures is available from the school. To obtain this information, please contact a local student support advisor.

Student's Initials:		Date:			

Initial only after you have had sufficient time to read and understand the information.

Cost of Educational Program

Total charges for the program for students completing on time in 2020: \$34,920 Total charges may be higher for students that do not complete on time.

Total charges for the program for students completing on time in 2021: \$34,920 Total charges may be higher for students that do not complete on time.

Initial only after you have had sufficient time to read and understand the information.

Page 4 of 9 Published: 12/1/2022



Federal Student Loan Debt

Calendar Year(s)	Most recent three year cohort default rate, as reported by the United States Department of Education.1	The percentage of enrolled students in 2020/21 receiving federal student loans to pay for this program.	The percentage of graduates in 2020/21 who took out federal student loans to pay for this program.	The average amount of federal student loan debt of 2020/21 graduates who took out federal student loans at this institution.
2020	8.6%	0%	0%	\$0
2021	2.3%	50%	50%	\$168,143

¹The percentage of students who defaulted on their federal student loans is called the Cohort Default Rate (CDR). It shows the percentage of this school's students who were more than 270 days (9 months) behind on their federal student loans within three years of when the first payment was due. This is the most recent CDR reported by the U.S. Department of Education.

Student's Initials:	 Date:
Student's Initials:	 Date:

Initial only after you have had sufficient time to read and understand the information.

Page 5 of 9 Published: 12/1/2022





This fact sheet is filed with the Bureau for Private Postsecondary Education. Regardless of any information you may have relating to completion rates, placement rates, starting salaries, or license exam passage rates, this fact sheet contains the information as calculated pursuant to state law.

Any questions a student may have regarding this fact sheet that have not been satisfactorily answered by the institution may be directed to the Bureau for Private Postsecondary Education at 1747 North Market, Suite 225, Sacramento, CA 95834, www.bppe.ca.gov, toll-free telephone number (888) 370-7589 or by fax (916) 263-1897.

School Performance Fact Sheet was reviewed and enrollment agreement.	discussed with a school official prior to signing an
Student's Name (print)	
Student's Signature	Date
Advisor's Signature	- Date

My signature below certifies that I have read and understand this School Performance Fact Sheet. The



Definitions

- "Number of Students Who Began the Program" means the number of students who began a program who
 were scheduled to complete the program within 100% of the published program length within the
 reporting calendar year and excludes all students who cancelled during the cancellation period.
- "Students Available for Graduation" is the number of students who began the program minus the number of students who have died, been incarcerated, or been called to active military duty.
- "Number of On-time Graduates" is the number of students who completed the program within 100% of the published program length within the reporting calendar year.
- "On-time Completion Rate" is the number of on-time graduates divided by the number of students available for graduation.
- "150% Graduates" is the number of students who completed the program within 150% of the program length (includes on-time graduates).
- "150% Completion Rate" is the number of students who completed the program in the reported calendar year within 150% of the published program length, including on-time graduates, divided by the number of students available for graduation.
- "Graduates Available for Employment" means the number of graduates minus the number of graduates unavailable for employment.
- "Graduates Unavailable for Employment" means the graduates who, after graduation, die, become incarcerated, are called to active military duty, are international students that leave the United States or do not have a visa allowing employment in the United States, or are continuing their education in an accredited or bureau-approved postsecondary institution.
- "Graduates Employed in the Field" means graduates who beginning within six months after a student completes the applicable educational program are gainfully employed, whose employment has been reported, and for whom the institution has documented verification of employment. For occupations for which the state requires passing an examination, the six month period begins after the announcement of the examination results for the first examination available after a student completes an applicable educational program.



- "Placement Rate Employed in the Field" is calculated by dividing the number of graduates gainfully employed in the field by the number of graduates available for employment.
- "Number of Graduates Taking Exam" is the number of graduates who took the first available exam in the reported calendar year.
- "First Available Exam Date" is the date for the first available exam after a student completed a program.
- "Passage Rate" is calculated by dividing the number of graduates who passed the exam by the number of graduates who took the reported licensing exam.
- "Number Who Passed First Available Exam" is the number of graduates who took and passed the first available licensing exam after completing the program.
- "Salary" is as reported by graduate or graduate's employer.
- "No Salary Information Reported" is the number of graduates for whom, after making reasonable attempts, the school was not able to obtain salary information.
- "n/a" indicates that information is not available because either the program is too new or the information is not applicable to the program.

Page 8 of 9 Published: 12/1/2022



STATE OF CALIFORNIA STUDENT'S RIGHT TO CANCEL

A signed and dated copy of right to cancel must be attached to the enrollment agreement/graduate registration form of every California resident enrolling at DeVry University.

The Bureau for Private Postsecondary Education (BPPE) requires a full refund will be made to any student who cancels the enrollment agreement and obtains a refund of charges paid through attendance at the first class session, or the seventh day after enrollment, whichever is later.

DeVry's California Buyer's Right to Cancel policy allows students to cancel their enrollment agreement at any time prior to midnight of the tenth business day after signing an enrollment agreement, or through attendance at the first class session, whichever is later, for a return of all monies paid. The application fee will be refunded within 10 business days. To cancel enrollment, submit a signed and dated notice stating the applicant no longer wishes to enroll with the applicant's name and address (required to process the cancellation) to:

By mail:

DeVry University 1200 East Diehl Road Naperville, IL 60563 Attn: Customer Service

By fax: 630-574-1968

By email: DVUApplicationCancellations@devry.edu

My signature below certifies that I have read and understand the information contained in the California Student's Right to Cancel and that I have received an exact copy.

Student's Name (print)	Student's Signature	Date	
Advisor's Signature	Date		

Page 9 of 9 Published: 12/1/2022



Bachelor of Science in Healthcare Administration

4 years with full-time enrollment 8000 Jarvis Ave, Ste. 220 Newark, CA 94560 510-574-1200

www.devry.edu

SCHOOL PERFORMANCE FACT SHEET: Calendar years 2020 & 2021

On-Time Completion Rates (Graduation Rates) (includes data for the two calendar years prior to reporting)

Calendar Year	Number of Students Who Began The Program	Students Available for Graduation	Number of On- Time Graduates	On-Time Completion Rate
2020	19	19	1	5.3%
2021	1	1	1	100%

Student's Initials	:Date:	
Initial only after you have had sufficient time to	read and understand the inform	nation.



Job Placement Rates (includes data for the two calendar years prior to reporting)

Calendar Year	Number of Students Who Began Program	Number of Graduates	Graduates Available for Employment	Graduates Employed in the Field	Placement Rate % Employed in the Field
2020	19	1	1	0	0%
2021	1	1	1	0	0%

You may obtain from the institution a list of the employment positions determined to be in the field for which a student received education and training. For undergraduate programs, this information is found within the academic catalog accessible at https://www.devry.edu/d/US Catalog.pdf. For graduate programs, this information is found within the academic catalog accessible at https://www.devry.edu/d/Keller_Catalog.pdf.

Gainfully Employed Categories (includes data for the two calendar years prior to reporting)

Part-Time vs. Full-Time Employment

Calendar Year	Graduates Employed in the Field 20-29 Hours per Week	Graduates Employed in the Field at Least 30 Hours Per Week	Total Graduates Employed in the Field
2020	0	0	0
2021	0	0	0

Single Position vs. Concurrent Aggregated Position

Calendar Year	Graduates Employed in the Field in a Single Position	Graduates Employed in the Field in Concurrent Aggregated Positions	Total Graduates Employed in the Field
2020	0	0	0
2021	0	0	0



Self-Employed / Freelance Positions

Calendar Year	Graduates Employed who are Self-Employed or Working Freelance	Total Graduates Employed in the Field		
2020	0	0		
2021	0	0		

Institutional Employment

Calendar Year	Graduates Employed in the Field who are Employed by the Institution, an Employer owned by the Institution, or an employer who Shares Ownership with the Institution.	Total Graduates Employed in the Field
2020	0	0
2021	0	0

	Student's Initials:	Date:	
--	---------------------	-------	--

Initial only after you have had sufficient time to read and understand the information.

License Examination Passage Rates (includes data for the two calendar years prior to reporting)

This program does not prepare students for a state licensure examination or this information is not available.

Calendar Year	Number of Graduates	Number of Students Taking Exam	Number Who Passed Exam	Number Who Failed Exam	Passage Rate
2020	n/a	n/a	n/a	n/a	n/a
2021	n/a	n/a	n/a	n/a	n/a

				Student	t's Initia	ls:			Date	:		
 _	_	_	_		_		_	_	_			_

Initial only after you have had sufficient time to read and understand the information.



Salary and Wage Information (includes data for the two calendar years prior to reporting)

Annual Salary and Wages Reported for Graduates Employed in the Field

Calendar Year	Graduates Available for Employment	Graduates Employed in Field
2020	1	0
2021	1	0

Calendar Year	\$20,001 - \$25,000	\$25,001 - \$30,000	\$30,001 - \$35,000	\$35,001 - \$40,000	\$40,001 - \$45,000	\$45,001 - \$50,000	No Salary Information Reported
2020	0	0	0	0	0	0	1
2021	0	0	0	0	0	0	1

A list of sources used to substantiate salary disclosures is available from the school. To obtain this information, please contact a local student support advisor.

	Student's Initials:	Date:	
Initial only after you have had	sufficient time to read	and understand the info	ormation.

Cost of Educational Program

Total charges for the program for students completing on time in 2020: \$69,834 Total charges may be higher for students that do not complete on time.

Total charges for the program for students completing on time in 2021: \$69,834 Total charges may be higher for students that do not complete on time.

Student's Initials:Date:	

Initial only after you have had sufficient time to read and understand the information.

Page 4 of 9 Published: 12/1/2022



Federal Student Loan Debt

Calendar Year(s)	Most recent three year cohort default rate, as reported by the United States Department of Education.1	The percentage of enrolled students in 2020/21 receiving federal student loans to pay for this program.	The percentage of graduates in 2020/21 who took out federal student loans to pay for this program.	The average amount of federal student loan debt of 2020/21 graduates who took out federal student loans at this institution.
2020	8.6%	15.8%	100%	\$36,607
2021	2.3%	100%	100%	\$49,248

¹The percentage of students who defaulted on their federal student loans is called the Cohort Default Rate (CDR). It shows the percentage of this school's students who were more than 270 days (9 months) behind on their federal student loans within three years of when the first payment was due. This is the most recent CDR reported by the U.S. Department of Education.

Student's Initials: Date:	
---------------------------	--

Initial only after you have had sufficient time to read and understand the information.

Page 5 of 9 Published: 12/1/2022





This fact sheet is filed with the Bureau for Private Postsecondary Education. Regardless of any information you may have relating to completion rates, placement rates, starting salaries, or license exam passage rates, this fact sheet contains the information as calculated pursuant to state law.

Any questions a student may have regarding this fact sheet that have not been satisfactorily answered by the institution may be directed to the Bureau for Private Postsecondary Education at 1747 North Market, Suite 225, Sacramento, CA 95834, www.bppe.ca.gov, toll-free telephone number (888) 370-7589 or by fax (916) 263-1897.

School Performance Fact Sheet was reviewed and discussed with a school official prior to signing a enrollment agreement.				
Student's Name (print)				
Student's Signature				
Advisor's Signature	 			

My signature below certifies that I have read and understand this School Performance Fact Sheet. The



Definitions

- "Number of Students Who Began the Program" means the number of students who began a program who
 were scheduled to complete the program within 100% of the published program length within the
 reporting calendar year and excludes all students who cancelled during the cancellation period.
- "Students Available for Graduation" is the number of students who began the program minus the number of students who have died, been incarcerated, or been called to active military duty.
- "Number of On-time Graduates" is the number of students who completed the program within 100% of the published program length within the reporting calendar year.
- "On-time Completion Rate" is the number of on-time graduates divided by the number of students available for graduation.
- "150% Graduates" is the number of students who completed the program within 150% of the program length (includes on-time graduates).
- "150% Completion Rate" is the number of students who completed the program in the reported calendar year within 150% of the published program length, including on-time graduates, divided by the number of students available for graduation.
- "Graduates Available for Employment" means the number of graduates minus the number of graduates unavailable for employment.
- "Graduates Unavailable for Employment" means the graduates who, after graduation, die, become
 incarcerated, are called to active military duty, are international students that leave the United States or
 do not have a visa allowing employment in the United States, or are continuing their education in an
 accredited or bureau-approved postsecondary institution.
- "Graduates Employed in the Field" means graduates who beginning within six months after a student completes the applicable educational program are gainfully employed, whose employment has been reported, and for whom the institution has documented verification of employment. For occupations for which the state requires passing an examination, the six month period begins after the announcement of the examination results for the first examination available after a student completes an applicable educational program.



- "Placement Rate Employed in the Field" is calculated by dividing the number of graduates gainfully employed in the field by the number of graduates available for employment.
- "Number of Graduates Taking Exam" is the number of graduates who took the first available exam in the reported calendar year.
- "First Available Exam Date" is the date for the first available exam after a student completed a program.
- "Passage Rate" is calculated by dividing the number of graduates who passed the exam by the number of graduates who took the reported licensing exam.
- "Number Who Passed First Available Exam" is the number of graduates who took and passed the first available licensing exam after completing the program.
- "Salary" is as reported by graduate or graduate's employer.
- "No Salary Information Reported" is the number of graduates for whom, after making reasonable attempts, the school was not able to obtain salary information.
- "n/a" indicates that information is not available because either the program is too new or the information is not applicable to the program.

Page 8 of 9 Published: 12/1/2022



STATE OF CALIFORNIA STUDENT'S RIGHT TO CANCEL

A signed and dated copy of right to cancel must be attached to the enrollment agreement/graduate registration form of every California resident enrolling at DeVry University.

The Bureau for Private Postsecondary Education (BPPE) requires a full refund will be made to any student who cancels the enrollment agreement and obtains a refund of charges paid through attendance at the first class session, or the seventh day after enrollment, whichever is later.

DeVry's California Buyer's Right to Cancel policy allows students to cancel their enrollment agreement at any time prior to midnight of the tenth business day after signing an enrollment agreement, or through attendance at the first class session, whichever is later, for a return of all monies paid. The application fee will be refunded within 10 business days. To cancel enrollment, submit a signed and dated notice stating the applicant no longer wishes to enroll with the applicant's name and address (required to process the cancellation) to:

By mail:

DeVry University 1200 East Diehl Road Naperville, IL 60563 Attn: Customer Service

By fax: 630-574-1968

By email: DVUApplicationCancellations@devry.edu

My signature below certifies that I have read and understand the information contained in the California Student's Right to Cancel and that I have received an exact copy.

Student's Name (print)	Student's Signature	Date	
Advisor's Signature	Date		

Page 9 of 9 Published: 12/1/2022



Bachelor of Science in Information Technology and Networking

4 years with full-time enrollment 8000 Jarvis Ave, Ste. 220 Newark, CA 94560 510-574-1200

www.devry.edu

SCHOOL PERFORMANCE FACT SHEET: Calendar years 2020 & 2021

On-Time Completion Rates (Graduation Rates) (includes data for the two calendar years prior to reporting)

Calendar Year	Number of Students Who Began The Program	Students Available for Graduation	Number of On- Time Graduates	On-Time Completion Rate
2020	0	0	0	0%
2021	0	0	0	0%

			Student's Ir	nitials:		_Date:		
Initial only	after y	ou have had	sufficient ti	me to rea	d and und	derstand	I the informa	tion.



Job Placement Rates (includes data for the two calendar years prior to reporting)

Calendar Year	Number of Students Who Began Program	Number of Graduates	Graduates Available for Employment	Graduates Employed in the Field	Placement Rate % Employed in the Field
2020	0	0	0	0	0%
2021	0	0	0	0	0%

You may obtain from the institution a list of the employment positions determined to be in the field for which a student received education and training. For undergraduate programs, this information is found within the academic catalog accessible at https://www.devry.edu/d/US Catalog.pdf. For graduate programs, this information is found within the academic catalog accessible at https://www.devry.edu/d/Keller_Catalog.pdf.

Gainfully Employed Categories (includes data for the two calendar years prior to reporting)

Part-Time vs. Full-Time Employment

Calendar Year	Graduates Employed in the Field 20-29 Hours per Week	Graduates Employed in the Field at Least 30 Hours Per Week	Total Graduates Employed in the Field
2020	0	0	0
2021	0	0	0

Single Position vs. Concurrent Aggregated Position

Calendar Year	Graduates Employed in the Field in a Single Position	Graduates Employed in the Field in Concurrent Aggregated Positions	Total Graduates Employed in the Field
2020	0	0	0
2021	0	0	0



Self-Employed / Freelance Positions

Calendar Year	Graduates Employed who are Self-Employed or Working Freelance	Total Graduates Employed in the Field
2020	0	0
2021	0	0

Institutional Employment

Calendar Year	Graduates Employed in the Field who are Employed by the Institution, an Employer owned by the Institution, or an employer who Shares Ownership with the Institution.	Total Graduates Employed in the Field
2020	0	0
2021	0	0

	Student's Initials:	Date:	
--	---------------------	-------	--

Initial only after you have had sufficient time to read and understand the information.

License Examination Passage Rates (includes data for the two calendar years prior to reporting)

This program does not prepare students for a state licensure examination or this information is not available.

Calendar Year	Number of Graduates	Number of Students Taking Exam	Number Who Passed Exam	Number Who Failed Exam	Passage Rate
2020	n/a	n/a	n/a	n/a	n/a
2021	n/a	n/a	n/a	n/a	n/a

				Student	t's Initia	ls:			Date	:		
 _	_	_	_		_		_	_	_			_

Initial only after you have had sufficient time to read and understand the information.



Salary and Wage Information (includes data for the two calendar years prior to reporting)

Annual Salary and Wages Reported for Graduates Employed in the Field

Calendar Year	Graduates Available for Employment	Graduates Employed in Field
2020	0	0
2021	0	0

Calendar Year	\$20,001 - \$25,000	\$25,001 - \$30,000	\$30,001 - \$35,000	\$35,001 - \$40,000	\$40,001 - \$45,000	\$45,001 - \$50,000	No Salary Information Reported
2020	0	0	0	0	0	0	0
2021	0	0	0	0	0	0	0

A list of sources used to substantiate salary disclosures is available from the school. To obtain this information, please contact a local student support advisor.

		Student's Initials:	Date:	
	Initial only after you have h	nad sufficient time to rea	d and understand the informa	tion.
Cost of Education	onal Program			
Total charges for t	the program for students cor	mpleting on time in 2020	: \$67,950	
Total charges may	y be higher for students that	do not complete on time		

Total charges for the program for students completing on time in 2021: \$67,950 Total charges may be higher for students that do not complete on time.

Student's Initials:	Date:

Initial only after you have had sufficient time to read and understand the information.

Page 4 of 9 Published: 12/1/2022



Federal Student Loan Debt

Calendar Year(s)	Most recent three year cohort default rate, as reported by the United States Department of Education.1	The percentage of enrolled students in 2020/21 receiving federal student loans to pay for this program.	The percentage of graduates in 2020/21 who took out federal student loans to pay for this program.	The average amount of federal student loan debt of 2020/21 graduates who took out federal student loans at this institution.
2020	8.6%	0%	0%	\$0
2021	2.3%	0%	0%	\$0

¹The percentage of students who defaulted on their federal student loans is called the Cohort Default Rate (CDR). It shows the percentage of this school's students who were more than 270 days (9 months) behind on their federal student loans within three years of when the first payment was due. This is the most recent CDR reported by the U.S. Department of Education.

Student's Initials:	 Date:
Student's Initials:	 Date:

Initial only after you have had sufficient time to read and understand the information.

Page 5 of 9 Published: 12/1/2022





This fact sheet is filed with the Bureau for Private Postsecondary Education. Regardless of any information you may have relating to completion rates, placement rates, starting salaries, or license exam passage rates, this fact sheet contains the information as calculated pursuant to state law.

Any questions a student may have regarding this fact sheet that have not been satisfactorily answered by the institution may be directed to the Bureau for Private Postsecondary Education at 1747 North Market, Suite 225, Sacramento, CA 95834, www.bppe.ca.gov, toll-free telephone number (888) 370-7589 or by fax (916) 263-1897.

School Performance Fact Sheet was reviewe enrollment agreement.	d and discussed with a school official prior to signing an
Student's Name (print)	
Student's Signature	
Advisor's Signature	

My signature below certifies that I have read and understand this School Performance Fact Sheet. The



Definitions

- "Number of Students Who Began the Program" means the number of students who began a program who
 were scheduled to complete the program within 100% of the published program length within the
 reporting calendar year and excludes all students who cancelled during the cancellation period.
- "Students Available for Graduation" is the number of students who began the program minus the number of students who have died, been incarcerated, or been called to active military duty.
- "Number of On-time Graduates" is the number of students who completed the program within 100% of the published program length within the reporting calendar year.
- "On-time Completion Rate" is the number of on-time graduates divided by the number of students available for graduation.
- "150% Graduates" is the number of students who completed the program within 150% of the program length (includes on-time graduates).
- "150% Completion Rate" is the number of students who completed the program in the reported calendar year within 150% of the published program length, including on-time graduates, divided by the number of students available for graduation.
- "Graduates Available for Employment" means the number of graduates minus the number of graduates unavailable for employment.
- "Graduates Unavailable for Employment" means the graduates who, after graduation, die, become
 incarcerated, are called to active military duty, are international students that leave the United States or
 do not have a visa allowing employment in the United States, or are continuing their education in an
 accredited or bureau-approved postsecondary institution.
- "Graduates Employed in the Field" means graduates who beginning within six months after a student completes the applicable educational program are gainfully employed, whose employment has been reported, and for whom the institution has documented verification of employment. For occupations for which the state requires passing an examination, the six month period begins after the announcement of the examination results for the first examination available after a student completes an applicable educational program.



- "Placement Rate Employed in the Field" is calculated by dividing the number of graduates gainfully employed in the field by the number of graduates available for employment.
- "Number of Graduates Taking Exam" is the number of graduates who took the first available exam in the reported calendar year.
- "First Available Exam Date" is the date for the first available exam after a student completed a program.
- "Passage Rate" is calculated by dividing the number of graduates who passed the exam by the number of graduates who took the reported licensing exam.
- "Number Who Passed First Available Exam" is the number of graduates who took and passed the first available licensing exam after completing the program.
- "Salary" is as reported by graduate or graduate's employer.
- "No Salary Information Reported" is the number of graduates for whom, after making reasonable attempts, the school was not able to obtain salary information.
- "n/a" indicates that information is not available because either the program is too new or the information is not applicable to the program.

Page 8 of 9 Published: 12/1/2022



STATE OF CALIFORNIA STUDENT'S RIGHT TO CANCEL

A signed and dated copy of right to cancel must be attached to the enrollment agreement/graduate registration form of every California resident enrolling at DeVry University.

The Bureau for Private Postsecondary Education (BPPE) requires a full refund will be made to any student who cancels the enrollment agreement and obtains a refund of charges paid through attendance at the first class session, or the seventh day after enrollment, whichever is later.

DeVry's California Buyer's Right to Cancel policy allows students to cancel their enrollment agreement at any time prior to midnight of the tenth business day after signing an enrollment agreement, or through attendance at the first class session, whichever is later, for a return of all monies paid. The application fee will be refunded within 10 business days. To cancel enrollment, submit a signed and dated notice stating the applicant no longer wishes to enroll with the applicant's name and address (required to process the cancellation) to:

By mail:

DeVry University 1200 East Diehl Road Naperville, IL 60563 Attn: Customer Service

By fax: 630-574-1968

By email: DVUApplicationCancellations@devry.edu

My signature below certifies that I have read and understand the information contained in the California Student's Right to Cancel and that I have received an exact copy.

Student's Name (print)	Student's Signature	Date	
Advisor's Signature	Date		

Page 9 of 9 Published: 12/1/2022



Bachelor of Science in Business Administration

4 years with full-time enrollment 8000 Jarvis Ave, Ste. 220 Newark, CA 94560 510-574-1200

www.devry.edu

SCHOOL PERFORMANCE FACT SHEET: Calendar years 2020 & 2021

On-Time Completion Rates (Graduation Rates) (includes data for the two calendar years prior to reporting)

Calendar Year	Number of Students Who Began The Program	Students Available for Graduation	Number of On- Time Graduates	On-Time Completion Rate
2020	95	95	21	22.1%
2021	2	2	2	100%

			Student's Initial	s:	Date:	
Initial only	after	you have had	sufficient time t	o read and und	derstand	the information.



Job Placement Rates (includes data for the two calendar years prior to reporting)

Calendar Year	Number of Students Who Began Program	Number of Graduates	Graduates Available for Employment	Graduates Employed in the Field	Placement Rate % Employed in the Field
2020	95	21	21	0	0%
2021	2	2	2	0	0%

You may obtain from the institution a list of the employment positions determined to be in the field for which a student received education and training. For undergraduate programs, this information is found within the academic catalog accessible at https://www.devry.edu/d/US Catalog.pdf. For graduate programs, this information is found within the academic catalog accessible at https://www.devry.edu/d/Keller_Catalog.pdf.

Gainfully Employed Categories (includes data for the two calendar years prior to reporting)

Part-Time vs. Full-Time Employment

Calendar Year	Graduates Employed in the Field 20-29 Hours per Week	Graduates Employed in the Field at Least 30 Hours Per Week	Total Graduates Employed in the Field
2020	0	0	0
2021	0	0	0

Single Position vs. Concurrent Aggregated Position

Calendar Year	Graduates Employed in the Field in a Single Position	Graduates Employed in the Field in Concurrent Aggregated Positions	Total Graduates Employed in the Field
2020	0	0	0
2021	0	0	0



Self-Employed / Freelance Positions

Calendar Year	Graduates Employed who are Self-Employed or Working Freelance	Total Graduates Employed in the Field
2020	0	0
2021	0	0

Institutional Employment

Calendar Year	Graduates Employed in the Field who are Employed by the Institution, an Employer owned by the Institution, or an employer who Shares Ownership with the Institution.	Total Graduates Employed in the Field
2020	0	0
2021	0	0

Stadent Similars. Date.	Student's Initials:	Date:	
-------------------------	---------------------	-------	--

Initial only after you have had sufficient time to read and understand the information.

License Examination Passage Rates (includes data for the two calendar years prior to reporting)

This program does not prepare students for a state licensure examination or this information is not available.

Calendar Year	Number of Graduates	Number of Students Taking Exam	Number Who Passed Exam	Number Who Failed Exam	Passage Rate
2020	n/a	n/a	n/a	n/a	n/a
2021	n/a	n/a	n/a	n/a	n/a

			Student's Initia	als:	Date:	
Initial only	after y	you have had	sufficient time	to read and	understand	the information.

, ,



Salary and Wage Information (includes data for the two calendar years prior to reporting)

Annual Salary and Wages Reported for Graduates Employed in the Field

Calendar Year	Graduates Available for Employment	Graduates Employed in Field
2020	21	0
2021	2	0

Calendar Year	\$20,001 - \$25,000	\$25,001 - \$30,000	\$30,001 - \$35,000	\$35,001 - \$40,000	\$40,001 - \$45,000	\$45,001 - \$50,000	No Salary Information Reported
2020	0	0	0	0	0	0	21
2021	0	0	0	0	0	0	2

A list of sources used to substantiate salary disclosures is available from the school. To obtain this information, please contact a local student support advisor.

Student's Initials:	Date:	

Initial only after you have had sufficient time to read and understand the information.

Cost of Educational Program

Total charges for the program for students completing on time in 2020: \$68,806 Total charges may be higher for students that do not complete on time.

Total charges for the program for students completing on time in 2021: \$68,806 Total charges may be higher for students that do not complete on time.

Initial only after you have had sufficient time to read and understand the information.

Page 4 of 9 Published: 12/1/2022



Federal Student Loan Debt

Calendar Year(s)	Most recent three year cohort default rate, as reported by the United States Department of Education.1	The percentage of enrolled students in 2020/21 receiving federal student loans to pay for this program.	The percentage of graduates in 2020/21 who took out federal student loans to pay for this program.	The average amount of federal student loan debt of 2020/21 graduates who took out federal student loans at this institution.
2020	8.6%	9.5%	23.8%	\$40,761.22
2021	2.3%	100%	100%	\$52,848.52

¹The percentage of students who defaulted on their federal student loans is called the Cohort Default Rate (CDR). It shows the percentage of this school's students who were more than 270 days (9 months) behind on their federal student loans within three years of when the first payment was due. This is the most recent CDR reported by the U.S. Department of Education.

Student's Initials:	Date:	
---------------------	-------	--

Initial only after you have had sufficient time to read and understand the information.

Page 5 of 9 Published: 12/1/2022





This fact sheet is filed with the Bureau for Private Postsecondary Education. Regardless of any information you may have relating to completion rates, placement rates, starting salaries, or license exam passage rates, this fact sheet contains the information as calculated pursuant to state law.

Any questions a student may have regarding this fact sheet that have not been satisfactorily answered by the institution may be directed to the Bureau for Private Postsecondary Education at 1747 North Market, Suite 225, Sacramento, CA 95834, www.bppe.ca.gov, toll-free telephone number (888) 370-7589 or by fax (916) 263-1897.

School Performance Fact Sheet was reviewed and discussed with a school official prior to signing an enrollment agreement.				
Student's Name (print)				
Student's Signature				
Advisor's Signature	 			

My signature below certifies that I have read and understand this School Performance Fact Sheet. The



Definitions

- "Number of Students Who Began the Program" means the number of students who began a program who were scheduled to complete the program within 100% of the published program length within the reporting calendar year and excludes all students who cancelled during the cancellation period.
- "Students Available for Graduation" is the number of students who began the program minus the number of students who have died, been incarcerated, or been called to active military duty.
- "Number of On-time Graduates" is the number of students who completed the program within 100% of the published program length within the reporting calendar year.
- "On-time Completion Rate" is the number of on-time graduates divided by the number of students available for graduation.
- "150% Graduates" is the number of students who completed the program within 150% of the program length (includes on-time graduates).
- "150% Completion Rate" is the number of students who completed the program in the reported calendar year within 150% of the published program length, including on-time graduates, divided by the number of students available for graduation.
- "Graduates Available for Employment" means the number of graduates minus the number of graduates unavailable for employment.
- "Graduates Unavailable for Employment" means the graduates who, after graduation, die, become incarcerated, are called to active military duty, are international students that leave the United States or do not have a visa allowing employment in the United States, or are continuing their education in an accredited or bureau-approved postsecondary institution.
- "Graduates Employed in the Field" means graduates who beginning within six months after a student completes the applicable educational program are gainfully employed, whose employment has been reported, and for whom the institution has documented verification of employment. For occupations for which the state requires passing an examination, the six month period begins after the announcement of the examination results for the first examination available after a student completes an applicable educational program.



- "Placement Rate Employed in the Field" is calculated by dividing the number of graduates gainfully employed in the field by the number of graduates available for employment.
- "Number of Graduates Taking Exam" is the number of graduates who took the first available exam in the reported calendar year.
- "First Available Exam Date" is the date for the first available exam after a student completed a program.
- "Passage Rate" is calculated by dividing the number of graduates who passed the exam by the number of graduates who took the reported licensing exam.
- "Number Who Passed First Available Exam" is the number of graduates who took and passed the first available licensing exam after completing the program.
- "Salary" is as reported by graduate or graduate's employer.
- "No Salary Information Reported" is the number of graduates for whom, after making reasonable attempts, the school was not able to obtain salary information.
- "n/a" indicates that information is not available because either the program is too new or the information is not applicable to the program.

Page 8 of 9 Published: 12/1/2022



STATE OF CALIFORNIA STUDENT'S RIGHT TO CANCEL

A signed and dated copy of right to cancel must be attached to the enrollment agreement/graduate registration form of every California resident enrolling at DeVry University.

The Bureau for Private Postsecondary Education (BPPE) requires a full refund will be made to any student who cancels the enrollment agreement and obtains a refund of charges paid through attendance at the first class session, or the seventh day after enrollment, whichever is later.

DeVry's California Buyer's Right to Cancel policy allows students to cancel their enrollment agreement at any time prior to midnight of the tenth business day after signing an enrollment agreement, or through attendance at the first class session, whichever is later, for a return of all monies paid. The application fee will be refunded within 10 business days. To cancel enrollment, submit a signed and dated notice stating the applicant no longer wishes to enroll with the applicant's name and address (required to process the cancellation) to:

By mail:

DeVry University 1200 East Diehl Road Naperville, IL 60563 Attn: Customer Service

By fax: 630-574-1968

By email: DVUApplicationCancellations@devry.edu

My signature below certifies that I have read and understand the information contained in the California Student's Right to Cancel and that I have received an exact copy.

Student's Name (print)	Student's Signature	Date	
Advisor's Signature	Date		

Page 9 of 9 Published: 12/1/2022



Bachelor of Science in Justice Administration

4 years with full-time enrollment 8000 Jarvis Ave, Ste. 220 Newark, CA 94560 510-574-1200

www.devry.edu

SCHOOL PERFORMANCE FACT SHEET: Calendar years 2020 & 2021

On-Time Completion Rates (Graduation Rates) (includes data for the two calendar years prior to reporting)

Calendar Year	Number of Students Who Began The Program	Students Available for Graduation	Number of On- Time Graduates	On-Time Completion Rate
2020	20	20	0	0%
2021	1	1	1	100%

			Student's Ir	nitials:		_Date:		
Initial only	after y	ou have had	sufficient ti	me to rea	d and und	derstand	I the informa	tion.



Job Placement Rates (includes data for the two calendar years prior to reporting)

Calendar Year	Number of Students Who Began Program	Number of Graduates	Graduates Available for Employment	Graduates Employed in the Field	Placement Rate % Employed in the Field
2020	20	0	0	0	0%
2021	1	1	1	0	0%

You may obtain from the institution a list of the employment positions determined to be in the field for which a student received education and training. For undergraduate programs, this information is found within the academic catalog accessible at https://www.devry.edu/d/US Catalog.pdf. For graduate programs, this information is found within the academic catalog accessible at https://www.devry.edu/d/Keller_Catalog.pdf.

Gainfully Employed Categories (includes data for the two calendar years prior to reporting)

Part-Time vs. Full-Time Employment

Calendar Year	Graduates Employed in the Field 20-29 Hours per Week	Graduates Employed in the Field at Least 30 Hours Per Week	Total Graduates Employed in the Field
2020	0	0	0
2021	0	0	0

Single Position vs. Concurrent Aggregated Position

Calendar Year	Graduates Employed in the Field in a Single Position	Graduates Employed in the Field in Concurrent Aggregated Positions	Total Graduates Employed in the Field
2020	0	0	0
2021	0	0	0



Self-Employed / Freelance Positions

Calendar Year	Graduates Employed who are Self-Employed or Working Freelance	Total Graduates Employed in the Field
2020	0	0
2021	0	0

Institutional Employment

Calendar Year	Graduates Employed in the Field who are Employed by the Institution, an Employer owned by the Institution, or an employer who Shares Ownership with the Institution.	Total Graduates Employed in the Field
2020	0	0
2021	0	0

	Student's Initials:	Date:	
--	---------------------	-------	--

Initial only after you have had sufficient time to read and understand the information.

License Examination Passage Rates (includes data for the two calendar years prior to reporting)

This program does not prepare students for a state licensure examination or this information is not available.

Calendar Year	Number of Graduates	Number of Students Taking Exam	Number Who Passed Exam	Number Who Failed Exam	Passage Rate
2020	n/a	n/a	n/a	n/a	n/a
2021	n/a	n/a	n/a	n/a	n/a

				Student	t's Initia	ls:			Date	:		
 _	_	_	_		_		_	_	_			_

Initial only after you have had sufficient time to read and understand the information.



Salary and Wage Information (includes data for the two calendar years prior to reporting)

Annual Salary and Wages Reported for Graduates Employed in the Field

Calendar Year	Graduates Available for Employment	Graduates Employed in Field
2020	0	0
2021	1	0

Calendar Year	\$20,001 - \$25,000	\$25,001 - \$30,000	\$30,001 - \$35,000	\$35,001 - \$40,000	\$40,001 - \$45,000	\$45,001 - \$50,000	No Salary Information Reported
2020	0	0	0	0	0	0	0
2021	0	0	0	0	0	0	1

A list of sources used to substantiate salary disclosures is available from the school. To obtain this information, please contact a local student support advisor.

Student's Initials:	 ate:	

Initial only after you have had sufficient time to read and understand the information.

Cost of Educational Program

Total charges for the program for students completing on time in 2020: \$68,978 Total charges may be higher for students that do not complete on time.

Total charges for the program for students completing on time in 2021: \$68,978 Total charges may be higher for students that do not complete on time.

Initial only after you have had sufficient time to read and understand the information.

Page 4 of 9 Published: 12/1/2022



Federal Student Loan Debt

Calendar Year(s)	Most recent three year cohort default rate, as reported by the United States Department of Education.1	The percentage of enrolled students in 2020/21 receiving federal student loans to pay for this program.	The percentage of graduates in 2020/21 who took out federal student loans to pay for this program.	The average amount of federal student loan debt of 2020/21 graduates who took out federal student loans at this institution.
2020	8.6%	0%	0%	\$0
2021	2.3%	100%	100%	\$188,620

¹The percentage of students who defaulted on their federal student loans is called the Cohort Default Rate (CDR). It shows the percentage of this school's students who were more than 270 days (9 months) behind on their federal student loans within three years of when the first payment was due. This is the most recent CDR reported by the U.S. Department of Education.

Student's Initials:	Date:

Initial only after you have had sufficient time to read and understand the information.

Page 5 of 9 Published: 12/1/2022





This fact sheet is filed with the Bureau for Private Postsecondary Education. Regardless of any information you may have relating to completion rates, placement rates, starting salaries, or license exam passage rates, this fact sheet contains the information as calculated pursuant to state law.

Any questions a student may have regarding this fact sheet that have not been satisfactorily answered by the institution may be directed to the Bureau for Private Postsecondary Education at 1747 North Market, Suite 225, Sacramento, CA 95834, www.bppe.ca.gov, toll-free telephone number (888) 370-7589 or by fax (916) 263-1897.

School Performance Fact Sheet was reviewe enrollment agreement.	d and discussed with a school official prior to signing an
Student's Name (print)	
Student's Signature	
Advisor's Signature	

My signature below certifies that I have read and understand this School Performance Fact Sheet. The



Definitions

- "Number of Students Who Began the Program" means the number of students who began a program who were scheduled to complete the program within 100% of the published program length within the reporting calendar year and excludes all students who cancelled during the cancellation period.
- "Students Available for Graduation" is the number of students who began the program minus the number of students who have died, been incarcerated, or been called to active military duty.
- "Number of On-time Graduates" is the number of students who completed the program within 100% of the published program length within the reporting calendar year.
- "On-time Completion Rate" is the number of on-time graduates divided by the number of students available for graduation.
- "150% Graduates" is the number of students who completed the program within 150% of the program length (includes on-time graduates).
- "150% Completion Rate" is the number of students who completed the program in the reported calendar year within 150% of the published program length, including on-time graduates, divided by the number of students available for graduation.
- "Graduates Available for Employment" means the number of graduates minus the number of graduates unavailable for employment.
- "Graduates Unavailable for Employment" means the graduates who, after graduation, die, become incarcerated, are called to active military duty, are international students that leave the United States or do not have a visa allowing employment in the United States, or are continuing their education in an accredited or bureau-approved postsecondary institution.
- "Graduates Employed in the Field" means graduates who beginning within six months after a student completes the applicable educational program are gainfully employed, whose employment has been reported, and for whom the institution has documented verification of employment. For occupations for which the state requires passing an examination, the six month period begins after the announcement of the examination results for the first examination available after a student completes an applicable educational program.



- "Placement Rate Employed in the Field" is calculated by dividing the number of graduates gainfully employed in the field by the number of graduates available for employment.
- "Number of Graduates Taking Exam" is the number of graduates who took the first available exam in the reported calendar year.
- "First Available Exam Date" is the date for the first available exam after a student completed a program.
- "Passage Rate" is calculated by dividing the number of graduates who passed the exam by the number of graduates who took the reported licensing exam.
- "Number Who Passed First Available Exam" is the number of graduates who took and passed the first available licensing exam after completing the program.
- "Salary" is as reported by graduate or graduate's employer.
- "No Salary Information Reported" is the number of graduates for whom, after making reasonable attempts, the school was not able to obtain salary information.
- "n/a" indicates that information is not available because either the program is too new or the information is not applicable to the program.

Page 8 of 9 Published: 12/1/2022



STATE OF CALIFORNIA STUDENT'S RIGHT TO CANCEL

A signed and dated copy of right to cancel must be attached to the enrollment agreement/graduate registration form of every California resident enrolling at DeVry University.

The Bureau for Private Postsecondary Education (BPPE) requires a full refund will be made to any student who cancels the enrollment agreement and obtains a refund of charges paid through attendance at the first class session, or the seventh day after enrollment, whichever is later.

DeVry's California Buyer's Right to Cancel policy allows students to cancel their enrollment agreement at any time prior to midnight of the tenth business day after signing an enrollment agreement, or through attendance at the first class session, whichever is later, for a return of all monies paid. The application fee will be refunded within 10 business days. To cancel enrollment, submit a signed and dated notice stating the applicant no longer wishes to enroll with the applicant's name and address (required to process the cancellation) to:

By mail:

DeVry University 1200 East Diehl Road Naperville, IL 60563 Attn: Customer Service

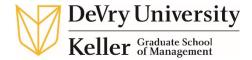
By fax: 630-574-1968

By email: DVUApplicationCancellations@devry.edu

My signature below certifies that I have read and understand the information contained in the California Student's Right to Cancel and that I have received an exact copy.

Student's Name (print)	Student's Signature	Date	
Advisor's Signature	Date		

Page 9 of 9 Published: 12/1/2022



Bachelor of Science in Management 4 years with full-time enrollment 8000 Jarvis Ave, Ste. 220

> Newark, CA 94560 510-574-1200

www.devry.edu

SCHOOL PERFORMANCE FACT SHEET: Calendar years 2020 & 2021

On-Time Completion Rates (Graduation Rates) (includes data for the two calendar years prior to reporting)

Calendar Year	Number of Students Who Began The Program	Students Available for Graduation	Number of On- Time Graduates	On-Time Completion Rate	
2020	10	10	1	10%	
2021	1	1	1	100%	

		Student's Initials:		Date:	
Initial only a	fter you have had	sufficient time to	read and und	derstand th	e information.



Job Placement Rates (includes data for the two calendar years prior to reporting)

Calendar Year	Number of Students Who Began Program	Number of Graduates	Graduates Available for Employment	Graduates Employed in the Field	Placement Rate % Employed in the Field
2020	10	1	1	0	0%
2021	1	1	1	0	0%

You may obtain from the institution a list of the employment positions determined to be in the field for which a student received education and training. For undergraduate programs, this information is found within the academic catalog accessible at https://www.devry.edu/d/US Catalog.pdf. For graduate programs, this information is found within the academic catalog accessible at https://www.devry.edu/d/Keller_Catalog.pdf.

Gainfully Employed Categories (includes data for the two calendar years prior to reporting)

Part-Time vs. Full-Time Employment

Calendar Year	Graduates Employed in the Field 20-29 Hours per Week	Graduates Employed in the Field at Least 30 Hours Per Week	Total Graduates Employed in the Field
2020	0	0	0
2021	0	0	0

Single Position vs. Concurrent Aggregated Position

Calendar Year	Graduates Employed in the Field in a Single Position	Graduates Employed in the Field in Concurrent Aggregated Positions	Total Graduates Employed in the Field
2020	0	0	0
2021	0	0	0



Self-Employed / Freelance Positions

Calendar Year	Graduates Employed who are Self-Employed or Working Freelance	Total Graduates Employed in the Field		
2020	0	0		
2021	0	0		

Institutional Employment

Calendar Year	Graduates Employed in the Field who are Employed by the Institution, an Employer owned by the Institution, or an employer who Shares Ownership with the Institution.	Total Graduates Employed in the Field
2020	0	0
2021	0	0

	Student's Initials:	Date:	
--	---------------------	-------	--

Initial only after you have had sufficient time to read and understand the information.

License Examination Passage Rates (includes data for the two calendar years prior to reporting)

This program does not prepare students for a state licensure examination or this information is not available.

Calendar Year	Number of Graduates	Number of Students Taking Exam	Number Who Passed Exam	Number Who Failed Exam	Passage Rate
2020	n/a	n/a	n/a	n/a	n/a
2021	n/a	n/a	n/a	n/a	n/a

				Student	t's Initia	ls:			Date	:		
 _	_	_	_		_		_	_	_			_

Initial only after you have had sufficient time to read and understand the information.



Salary and Wage Information (includes data for the two calendar years prior to reporting)

Annual Salary and Wages Reported for Graduates Employed in the Field

Calendar Year	Graduates Available for Employment	Graduates Employed in Field
2020	1	0
2021	1	0

Calendar Year	\$20,001 - \$25,000	\$25,001 - \$30,000	\$30,001 - \$35,000	\$35,001 - \$40,000	\$40,001 - \$45,000	\$45,001 - \$50,000	No Salary Information Reported
2020	0	0	0	0	0	0	1
2021	0	0	0	0	0	0	1

A list of sources used to substantiate salary disclosures is available from the school. To obtain this information, please contact a local student support advisor.

	Student's Initials:	Date:
Initial only after you have h	ad sufficient time to read	d and understand the information.
Cost of Educational Program		
Total charges for the program for students con	npleting on time in 2020:	\$68,978
Total charges may be higher for students that of	do not complete on time.	

Total charges for the program for students completing on time in 2021: \$68,978

Total charges may be higher for students that do not complete on time.

Student's Initials:	Date:

Initial only after you have had sufficient time to read and understand the information.

Page 4 of 9 Published: 12/1/2022



Federal Student Loan Debt

Calendar Year(s)	Most recent three year cohort default rate, as reported by the United States Department of Education.1	The percentage of enrolled students in 2020/21 receiving federal student loans to pay for this program.	The percentage of graduates in 2020/21 who took out federal student loans to pay for this program.	The average amount of federal student loan debt of 2020/21 graduates who took out federal student loans at this institution.
2020	8.6%	0%	0%	\$0
2021	2.3%	100%	100%	\$153,076

¹The percentage of students who defaulted on their federal student loans is called the Cohort Default Rate (CDR). It shows the percentage of this school's students who were more than 270 days (9 months) behind on their federal student loans within three years of when the first payment was due. This is the most recent CDR reported by the U.S. Department of Education.

Student's Initials:	Date:

Initial only after you have had sufficient time to read and understand the information.

Page 5 of 9 Published: 12/1/2022





This fact sheet is filed with the Bureau for Private Postsecondary Education. Regardless of any information you may have relating to completion rates, placement rates, starting salaries, or license exam passage rates, this fact sheet contains the information as calculated pursuant to state law.

Any questions a student may have regarding this fact sheet that have not been satisfactorily answered by the institution may be directed to the Bureau for Private Postsecondary Education at 1747 North Market, Suite 225, Sacramento, CA 95834, www.bppe.ca.gov, toll-free telephone number (888) 370-7589 or by fax (916) 263-1897.

School Performance Fact Sheet was reviewed and discussed with a school official prior to signing a enrollment agreement.		
Student's Name (print)		
Student's Signature		
Advisor's Signature	 	

My signature below certifies that I have read and understand this School Performance Fact Sheet. The



Definitions

- "Number of Students Who Began the Program" means the number of students who began a program who were scheduled to complete the program within 100% of the published program length within the reporting calendar year and excludes all students who cancelled during the cancellation period.
- "Students Available for Graduation" is the number of students who began the program minus the number of students who have died, been incarcerated, or been called to active military duty.
- "Number of On-time Graduates" is the number of students who completed the program within 100% of the published program length within the reporting calendar year.
- "On-time Completion Rate" is the number of on-time graduates divided by the number of students available for graduation.
- "150% Graduates" is the number of students who completed the program within 150% of the program length (includes on-time graduates).
- "150% Completion Rate" is the number of students who completed the program in the reported calendar year within 150% of the published program length, including on-time graduates, divided by the number of students available for graduation.
- "Graduates Available for Employment" means the number of graduates minus the number of graduates unavailable for employment.
- "Graduates Unavailable for Employment" means the graduates who, after graduation, die, become incarcerated, are called to active military duty, are international students that leave the United States or do not have a visa allowing employment in the United States, or are continuing their education in an accredited or bureau-approved postsecondary institution.
- "Graduates Employed in the Field" means graduates who beginning within six months after a student completes the applicable educational program are gainfully employed, whose employment has been reported, and for whom the institution has documented verification of employment. For occupations for which the state requires passing an examination, the six month period begins after the announcement of the examination results for the first examination available after a student completes an applicable educational program.



- "Placement Rate Employed in the Field" is calculated by dividing the number of graduates gainfully employed in the field by the number of graduates available for employment.
- "Number of Graduates Taking Exam" is the number of graduates who took the first available exam in the reported calendar year.
- "First Available Exam Date" is the date for the first available exam after a student completed a program.
- "Passage Rate" is calculated by dividing the number of graduates who passed the exam by the number of graduates who took the reported licensing exam.
- "Number Who Passed First Available Exam" is the number of graduates who took and passed the first available licensing exam after completing the program.
- "Salary" is as reported by graduate or graduate's employer.
- "No Salary Information Reported" is the number of graduates for whom, after making reasonable attempts, the school was not able to obtain salary information.
- "n/a" indicates that information is not available because either the program is too new or the information is not applicable to the program.

Page 8 of 9 Published: 12/1/2022



STATE OF CALIFORNIA STUDENT'S RIGHT TO CANCEL

A signed and dated copy of right to cancel must be attached to the enrollment agreement/graduate registration form of every California resident enrolling at DeVry University.

The Bureau for Private Postsecondary Education (BPPE) requires a full refund will be made to any student who cancels the enrollment agreement and obtains a refund of charges paid through attendance at the first class session, or the seventh day after enrollment, whichever is later.

DeVry's California Buyer's Right to Cancel policy allows students to cancel their enrollment agreement at any time prior to midnight of the tenth business day after signing an enrollment agreement, or through attendance at the first class session, whichever is later, for a return of all monies paid. The application fee will be refunded within 10 business days. To cancel enrollment, submit a signed and dated notice stating the applicant no longer wishes to enroll with the applicant's name and address (required to process the cancellation) to:

By mail:

DeVry University 1200 East Diehl Road Naperville, IL 60563 Attn: Customer Service

By fax: 630-574-1968

By email: DVUApplicationCancellations@devry.edu

My signature below certifies that I have read and understand the information contained in the California Student's Right to Cancel and that I have received an exact copy.

Student's Name (print)	Student's Signature	Date	
Advisor's Signature	Date		

Page 9 of 9 Published: 12/1/2022



Bachelor of Science in Business Administration, Plan II

4 years with full-time enrollment 8000 Jarvis Ave, Ste. 220 Newark, CA 94560 510-574-1200

www.devry.edu

SCHOOL PERFORMANCE FACT SHEET: Calendar years 2020 & 2021

On-Time Completion Rates (Graduation Rates) (includes data for the two calendar years prior to reporting)

Calendar Year	Number of Students Who Began The Program	Students Available for Graduation	Number of On- Time Graduates	On-Time Completion Rate
2020	0	0	0	0%
2021	0	0	0	0%

Student's Initial	s:Date:	
Initial only after you have had sufficient time t	o road and understan	ad the information



Job Placement Rates (includes data for the two calendar years prior to reporting)

Calendar Year	Number of Students Who Began Program	Number of Graduates	Graduates Available for Employment	Graduates Employed in the Field	Placement Rate % Employed in the Field
2020	0	0	0	0	0%
2021	0	0	0	0	0%

You may obtain from the institution a list of the employment positions determined to be in the field for which a student received education and training. For undergraduate programs, this information is found within the academic catalog accessible at https://www.devry.edu/d/US Catalog.pdf. For graduate programs, this information is found within the academic catalog accessible at https://www.devry.edu/d/Keller_Catalog.pdf.

Gainfully Employed Categories (includes data for the two calendar years prior to reporting)

Part-Time vs. Full-Time Employment

Calendar Year	Graduates Employed in the Field 20-29 Hours per Week	Graduates Employed in the Field at Least 30 Hours Per Week	Total Graduates Employed in the Field
2020	0	0	0
2021	0	0	0

Single Position vs. Concurrent Aggregated Position

Calendar Year	Graduates Employed in the Field in a Single Position	Graduates Employed in the Field in Concurrent Aggregated Positions	Total Graduates Employed in the Field
2020	0	0	0
2021	0	0	0



Self-Employed / Freelance Positions

Calendar Year	Graduates Employed who are Self-Employed or Working Freelance	Total Graduates Employed in the Field
2020	0	0
2021	0	0

Institutional Employment

Calendar Year	Graduates Employed in the Field who are Employed by the Institution, an Employer owned by the Institution, or an employer who Shares Ownership with the Institution.	Total Graduates Employed in the Field
2020	0	0
2021	0	0

Stadent Similars. Date.	Student's Initials:	Date:	
-------------------------	---------------------	-------	--

Initial only after you have had sufficient time to read and understand the information.

License Examination Passage Rates (includes data for the two calendar years prior to reporting)

This program does not prepare students for a state licensure examination or this information is not available.

Calendar Year	Number of Graduates	Number of Students Taking Exam	Number Who Passed Exam	Number Who Failed Exam	Passage Rate
2020	n/a	n/a	n/a	n/a	n/a
2021	n/a	n/a	n/a	n/a	n/a

			Student's Initia	als:	Date:	
Initial only	after y	you have had	sufficient time	to read and	understand	the information.

, ,



Salary and Wage Information (includes data for the two calendar years prior to reporting)

Annual Salary and Wages Reported for Graduates Employed in the Field

Calendar Year	Graduates Available for Employment	Graduates Employed in Field
2020	0	0
2021	0	0

Calendar Year	\$20,001 - \$25,000	\$25,001 - \$30,000	\$30,001 - \$35,000	\$35,001 - \$40,000	\$40,001 - \$45,000	\$45,001 - \$50,000	No Salary Information Reported
2020	0	0	0	0	0	0	0
2021	0	0	0	0	0	0	0

A list of sources used to substantiate salary disclosures is available from the school. To obtain this information, please contact a local student support advisor.

	Student's Initials:	Date:	
Initial only after you h	ave had sufficient time to read a	nd understand the info	ormation.
Cost of Educational Program			
Total charges for the program for studen	ts completing on time in 2020; \$6	8.806	

Total charges for the program for students completing on time in 2020: \$68,806 Total charges may be higher for students that do not complete on time.

Total charges for the program for students completing on time in 2021: \$68,806 Total charges may be higher for students that do not complete on time.

St	tudent's Initials:	Date:

Initial only after you have had sufficient time to read and understand the information.

Page 4 of 9 Published: 12/1/2022



Federal Student Loan Debt

Calendar Year(s)	Most recent three year cohort default rate, as reported by the United States Department of Education.1	The percentage of enrolled students in 2020/21 receiving federal student loans to pay for this program.	The percentage of graduates in 2020/21 who took out federal student loans to pay for this program.	The average amount of federal student loan debt of 2020/21 graduates who took out federal student loans at this institution.
2020	8.6%	0%	0%	\$0
2021	2.3%	0%	0%	\$0

¹The percentage of students who defaulted on their federal student loans is called the Cohort Default Rate (CDR). It shows the percentage of this school's students who were more than 270 days (9 months) behind on their federal student loans within three years of when the first payment was due. This is the most recent CDR reported by the U.S. Department of Education.

Student's Initials: Date:	
---------------------------	--

Initial only after you have had sufficient time to read and understand the information.

Page 5 of 9 Published: 12/1/2022





This fact sheet is filed with the Bureau for Private Postsecondary Education. Regardless of any information you may have relating to completion rates, placement rates, starting salaries, or license exam passage rates, this fact sheet contains the information as calculated pursuant to state law.

Any questions a student may have regarding this fact sheet that have not been satisfactorily answered by the institution may be directed to the Bureau for Private Postsecondary Education at 1747 North Market, Suite 225, Sacramento, CA 95834, www.bppe.ca.gov, toll-free telephone number (888) 370-7589 or by fax (916) 263-1897.

School Performance Fact Sheet was reviewe enrollment agreement.	d and discussed with a school official prior to signing an
Student's Name (print)	
Student's Signature	
Advisor's Signature	

My signature below certifies that I have read and understand this School Performance Fact Sheet. The



Definitions

- "Number of Students Who Began the Program" means the number of students who began a program who were scheduled to complete the program within 100% of the published program length within the reporting calendar year and excludes all students who cancelled during the cancellation period.
- "Students Available for Graduation" is the number of students who began the program minus the number of students who have died, been incarcerated, or been called to active military duty.
- "Number of On-time Graduates" is the number of students who completed the program within 100% of the published program length within the reporting calendar year.
- "On-time Completion Rate" is the number of on-time graduates divided by the number of students available for graduation.
- "150% Graduates" is the number of students who completed the program within 150% of the program length (includes on-time graduates).
- "150% Completion Rate" is the number of students who completed the program in the reported calendar year within 150% of the published program length, including on-time graduates, divided by the number of students available for graduation.
- "Graduates Available for Employment" means the number of graduates minus the number of graduates unavailable for employment.
- "Graduates Unavailable for Employment" means the graduates who, after graduation, die, become incarcerated, are called to active military duty, are international students that leave the United States or do not have a visa allowing employment in the United States, or are continuing their education in an accredited or bureau-approved postsecondary institution.
- "Graduates Employed in the Field" means graduates who beginning within six months after a student completes the applicable educational program are gainfully employed, whose employment has been reported, and for whom the institution has documented verification of employment. For occupations for which the state requires passing an examination, the six month period begins after the announcement of the examination results for the first examination available after a student completes an applicable educational program.



- "Placement Rate Employed in the Field" is calculated by dividing the number of graduates gainfully employed in the field by the number of graduates available for employment.
- "Number of Graduates Taking Exam" is the number of graduates who took the first available exam in the reported calendar year.
- "First Available Exam Date" is the date for the first available exam after a student completed a program.
- "Passage Rate" is calculated by dividing the number of graduates who passed the exam by the number of graduates who took the reported licensing exam.
- "Number Who Passed First Available Exam" is the number of graduates who took and passed the first available licensing exam after completing the program.
- "Salary" is as reported by graduate or graduate's employer.
- "No Salary Information Reported" is the number of graduates for whom, after making reasonable attempts, the school was not able to obtain salary information.
- "n/a" indicates that information is not available because either the program is too new or the information is not applicable to the program.

Page 8 of 9 Published: 12/1/2022



STATE OF CALIFORNIA STUDENT'S RIGHT TO CANCEL

A signed and dated copy of right to cancel must be attached to the enrollment agreement/graduate registration form of every California resident enrolling at DeVry University.

The Bureau for Private Postsecondary Education (BPPE) requires a full refund will be made to any student who cancels the enrollment agreement and obtains a refund of charges paid through attendance at the first class session, or the seventh day after enrollment, whichever is later.

DeVry's California Buyer's Right to Cancel policy allows students to cancel their enrollment agreement at any time prior to midnight of the tenth business day after signing an enrollment agreement, or through attendance at the first class session, whichever is later, for a return of all monies paid. The application fee will be refunded within 10 business days. To cancel enrollment, submit a signed and dated notice stating the applicant no longer wishes to enroll with the applicant's name and address (required to process the cancellation) to:

By mail:

DeVry University 1200 East Diehl Road Naperville, IL 60563 Attn: Customer Service

By fax: 630-574-1968

By email: DVUApplicationCancellations@devry.edu

My signature below certifies that I have read and understand the information contained in the California Student's Right to Cancel and that I have received an exact copy.

Student's Name (print)	Student's Signature	Date	
Advisor's Signature	Date		

Page 9 of 9 Published: 12/1/2022



Bachelor of Science in Technical Management

4 years with full-time enrollment 8000 Jarvis Ave, Ste. 220 Newark, CA 94560 510-574-1200

www.devry.edu

SCHOOL PERFORMANCE FACT SHEET: Calendar years 2020 & 2021

On-Time Completion Rates (Graduation Rates) (includes data for the two calendar years prior to reporting)

Calendar Year	Number of Students Who Began The Program	Students Available for Graduation	Number of On- Time Graduates	On-Time Completion Rate
2020	186	186	80	43%
2021	11	11	11	100%

Stu	dent's Initials:	Date:	
Initial only after you have had suff	icient time to read	and understand the	information.



Job Placement Rates (includes data for the two calendar years prior to reporting)

Calendar Year	Number of Students Who Began Program	Number of Graduates	Graduates Available for Employment	Graduates Employed in the Field	Placement Rate % Employed in the Field
2020	186	80	80	0	0%
2021	11	11	11	0	0%

You may obtain from the institution a list of the employment positions determined to be in the field for which a student received education and training. For undergraduate programs, this information is found within the academic catalog accessible at https://www.devry.edu/d/US Catalog.pdf. For graduate programs, this information is found within the academic catalog accessible at https://www.devry.edu/d/Keller_Catalog.pdf.

Gainfully Employed Categories (includes data for the two calendar years prior to reporting)

Part-Time vs. Full-Time Employment

Calendar Year	Graduates Employed in the Field 20-29 Hours per Week	Graduates Employed in the Field at Least 30 Hours Per Week	Total Graduates Employed in the Field
2020	0	0	0
2021	0	0	0

Single Position vs. Concurrent Aggregated Position

Calendar Year	Graduates Employed in the Field in a Single Position	Graduates Employed in the Field in Concurrent Aggregated Positions	Total Graduates Employed in the Field
2020	0	0	0
2021	0	0	0



Self-Employed / Freelance Positions

Calendar Year	Graduates Employed who are Self-Employed or Working Freelance	Total Graduates Employed in the Field		
2020	0	0		
2021	0	0		

Institutional Employment

Calendar Year	Graduates Employed in the Field who are Employed by the Institution, an Employer owned by the Institution, or an employer who Shares Ownership with the Institution.	Total Graduates Employed in the Field
2020	0	0
2021	0	0

	Student's Initials:	Date:	
--	---------------------	-------	--

Initial only after you have had sufficient time to read and understand the information.

License Examination Passage Rates (includes data for the two calendar years prior to reporting)

This program does not prepare students for a state licensure examination or this information is not available.

Calendar Year	Number of Graduates	Number of Students Taking Exam	Number Who Passed Exam	Number Who Failed Exam	Passage Rate
2020	n/a	n/a	n/a	n/a	n/a
2021	n/a	n/a	n/a	n/a	n/a

				Student	t's Initia	ls:			Date	:		
 _	_	_	_		_		_	_	_			_

Initial only after you have had sufficient time to read and understand the information.



Salary and Wage Information (includes data for the two calendar years prior to reporting)

Annual Salary and Wages Reported for Graduates Employed in the Field

Calendar Year	Graduates Available for Employment	Graduates Employed in Field
2020	80	0
2021	11	0

Calendar Year	\$20,001 - \$25,000	\$25,001 - \$30,000	\$30,001 - \$35,000	\$35,001 - \$40,000	\$40,001 - \$45,000	\$45,001 - \$50,000	No Salary Information Reported
2020	0	0	0	0	0	0	80
2021	0	0	0	0	0	0	11

A list of sources used to substantiate salary disclosures is available from the school. To obtain this information, please contact a local student support advisor.

Student's Initials:	D	ate:	
-	<u> </u>		

Initial only after you have had sufficient time to read and understand the information.

Cost of Educational Program

Total charges for the program for students completing on time in 2020: \$67,778 Total charges may be higher for students that do not complete on time.

Total charges for the program for students completing on time in 2021: \$67,778 Total charges may be higher for students that do not complete on time.

_Date:

Initial only after you have had sufficient time to read and understand the information.

Page 4 of 9 Published: 12/1/2022



Federal Student Loan Debt

Calendar Year(s)	Most recent three year cohort default rate, as reported by the United States Department of Education.1	The percentage of enrolled students in 2020/21 receiving federal student loans to pay for this program.	The percentage of graduates in 2020/21 who took out federal student loans to pay for this program.	The average amount of federal student loan debt of 2020/21 graduates who took out federal student loans at this institution.
2020	8.6%	12.4%	27.5%	\$30,982.74
2021	2.3%	54.5%	54.5%	\$120,709.92

¹The percentage of students who defaulted on their federal student loans is called the Cohort Default Rate (CDR). It shows the percentage of this school's students who were more than 270 days (9 months) behind on their federal student loans within three years of when the first payment was due. This is the most recent CDR reported by the U.S. Department of Education.

Student's Initials:	Date:
---------------------	-------

Initial only after you have had sufficient time to read and understand the information.

Page 5 of 9 Published: 12/1/2022





This fact sheet is filed with the Bureau for Private Postsecondary Education. Regardless of any information you may have relating to completion rates, placement rates, starting salaries, or license exam passage rates, this fact sheet contains the information as calculated pursuant to state law.

Any questions a student may have regarding this fact sheet that have not been satisfactorily answered by the institution may be directed to the Bureau for Private Postsecondary Education at 1747 North Market, Suite 225, Sacramento, CA 95834, www.bppe.ca.gov, toll-free telephone number (888) 370-7589 or by fax (916) 263-1897.

School Performance Fact Sheet was reviewed and discussed with a school official prior to signing an enrollment agreement.				
Student's Name (print)				
Student's Signature				
Advisor's Signature	 			

My signature below certifies that I have read and understand this School Performance Fact Sheet. The



Definitions

- "Number of Students Who Began the Program" means the number of students who began a program who were scheduled to complete the program within 100% of the published program length within the reporting calendar year and excludes all students who cancelled during the cancellation period.
- "Students Available for Graduation" is the number of students who began the program minus the number of students who have died, been incarcerated, or been called to active military duty.
- "Number of On-time Graduates" is the number of students who completed the program within 100% of the published program length within the reporting calendar year.
- "On-time Completion Rate" is the number of on-time graduates divided by the number of students available for graduation.
- "150% Graduates" is the number of students who completed the program within 150% of the program length (includes on-time graduates).
- "150% Completion Rate" is the number of students who completed the program in the reported calendar year within 150% of the published program length, including on-time graduates, divided by the number of students available for graduation.
- "Graduates Available for Employment" means the number of graduates minus the number of graduates unavailable for employment.
- "Graduates Unavailable for Employment" means the graduates who, after graduation, die, become incarcerated, are called to active military duty, are international students that leave the United States or do not have a visa allowing employment in the United States, or are continuing their education in an accredited or bureau-approved postsecondary institution.
- "Graduates Employed in the Field" means graduates who beginning within six months after a student completes the applicable educational program are gainfully employed, whose employment has been reported, and for whom the institution has documented verification of employment. For occupations for which the state requires passing an examination, the six month period begins after the announcement of the examination results for the first examination available after a student completes an applicable educational program.



- "Placement Rate Employed in the Field" is calculated by dividing the number of graduates gainfully employed in the field by the number of graduates available for employment.
- "Number of Graduates Taking Exam" is the number of graduates who took the first available exam in the reported calendar year.
- "First Available Exam Date" is the date for the first available exam after a student completed a program.
- "Passage Rate" is calculated by dividing the number of graduates who passed the exam by the number of graduates who took the reported licensing exam.
- "Number Who Passed First Available Exam" is the number of graduates who took and passed the first available licensing exam after completing the program.
- "Salary" is as reported by graduate or graduate's employer.
- "No Salary Information Reported" is the number of graduates for whom, after making reasonable attempts, the school was not able to obtain salary information.
- "n/a" indicates that information is not available because either the program is too new or the information is not applicable to the program.

Page 8 of 9 Published: 12/1/2022



STATE OF CALIFORNIA STUDENT'S RIGHT TO CANCEL

A signed and dated copy of right to cancel must be attached to the enrollment agreement/graduate registration form of every California resident enrolling at DeVry University.

The Bureau for Private Postsecondary Education (BPPE) requires a full refund will be made to any student who cancels the enrollment agreement and obtains a refund of charges paid through attendance at the first class session, or the seventh day after enrollment, whichever is later.

DeVry's California Buyer's Right to Cancel policy allows students to cancel their enrollment agreement at any time prior to midnight of the tenth business day after signing an enrollment agreement, or through attendance at the first class session, whichever is later, for a return of all monies paid. The application fee will be refunded within 10 business days. To cancel enrollment, submit a signed and dated notice stating the applicant no longer wishes to enroll with the applicant's name and address (required to process the cancellation) to:

By mail:

DeVry University 1200 East Diehl Road Naperville, IL 60563 Attn: Customer Service

By fax: 630-574-1968

By email: DVUApplicationCancellations@devry.edu

My signature below certifies that I have read and understand the information contained in the California Student's Right to Cancel and that I have received an exact copy.

Student's Name (print)	Student's Signature	Date	
Advisor's Signature	Date		

Page 9 of 9 Published: 12/1/2022



Bachelor of Science in Computer Information Systems

4 years with full-time enrollment 8000 Jarvis Ave, Ste. 220 Newark, CA 94560 510-574-1200

www.devry.edu

SCHOOL PERFORMANCE FACT SHEET: Calendar years 2020 & 2021

On-Time Completion Rates (Graduation Rates) (includes data for the two calendar years prior to reporting)

Calendar Year	Number of Students Who Began The Program	Students Available for Graduation	Number of On- Time Graduates	On-Time Completion Rate
2020	44	44	6	13.6%
2021	0	0	0	0%

		Student's Initial	s:	Date:	
Initial only aft	ter you have had	sufficient time	o read and un	derstand	the information.



Job Placement Rates (includes data for the two calendar years prior to reporting)

Calendar Year	Number of Students Who Began Program	Number of Graduates	Graduates Available for Employment	Graduates Employed in the Field	Placement Rate % Employed in the Field
2020	44	6	6	0	0%
2021	0	0	0	0	0%

You may obtain from the institution a list of the employment positions determined to be in the field for which a student received education and training. For undergraduate programs, this information is found within the academic catalog accessible at https://www.devry.edu/d/US Catalog.pdf. For graduate programs, this information is found within the academic catalog accessible at https://www.devry.edu/d/Keller_Catalog.pdf.

Gainfully Employed Categories (includes data for the two calendar years prior to reporting)

Part-Time vs. Full-Time Employment

Calendar Year	Graduates Employed in the Field 20-29 Hours per Week	Graduates Employed in the Field at Least 30 Hours Per Week	Total Graduates Employed in the Field
2020	0	0	0
2021	0	0	0

Single Position vs. Concurrent Aggregated Position

Calendar Year	Graduates Employed in the Field in a Single Position	Graduates Employed in the Field in Concurrent Aggregated Positions	Total Graduates Employed in the Field
2020	0	0	0
2021	0	0	0



Self-Employed / Freelance Positions

Calendar Year	Graduates Employed who are Self-Employed or Working Freelance	Total Graduates Employed in the Field
2020	0	0
2021	0	0

Institutional Employment

Calendar Year	Graduates Employed in the Field who are Employed by the Institution, an Employer owned by the Institution, or an employer who Shares Ownership with the Institution.	Total Graduates Employed in the Field
2020	0	0
2021	0	0

	Student's Initials:	Date:	
--	---------------------	-------	--

Initial only after you have had sufficient time to read and understand the information.

License Examination Passage Rates (includes data for the two calendar years prior to reporting)

This program does not prepare students for a state licensure examination or this information is not available.

Calendar Year	Number of Graduates	Number of Students Taking Exam	Number Who Passed Exam	Number Who Failed Exam	Passage Rate
2020	n/a	n/a	n/a	n/a	n/a
2021	n/a	n/a	n/a	n/a	n/a

				Student	t's Initia	ls:			Date	:		
 _	_	_	_		_		_	_	_			_

Initial only after you have had sufficient time to read and understand the information.



Salary and Wage Information (includes data for the two calendar years prior to reporting)

Annual Salary and Wages Reported for Graduates Employed in the Field

Calendar Year	Graduates Available for Employment	Graduates Employed in Field
2020	6	0
2021	0	0

Calendar Year	\$20,001 - \$25,000	\$25,001 - \$30,000	\$30,001 - \$35,000	\$35,001 - \$40,000	\$40,001 - \$45,000	\$45,001 - \$50,000	No Salary Information Reported
2020	0	0	0	0	0	0	6
2021	0	0	0	0	0	0	0

A list of sources used to substantiate salary disclosures is available from the school. To obtain this information, please contact a local student support advisor.

Student's Initials:	Dat	e:
	<u> </u>	-

Initial only after you have had sufficient time to read and understand the information.

Cost of Educational Program

Total charges for the program for students completing on time in 2020: \$70,006 Total charges may be higher for students that do not complete on time.

Total charges for the program for students completing on time in 2021: \$70,006 Total charges may be higher for students that do not complete on time.

Student's Initials:Date:	
--------------------------	--

Initial only after you have had sufficient time to read and understand the information.

Page 4 of 9 Published: 12/1/2022



Federal Student Loan Debt

Calendar Year(s)	Most recent three year cohort default rate, as reported by the United States Department of Education.1	The percentage of enrolled students in 2020/21 receiving federal student loans to pay for this program.	The percentage of graduates in 2020/21 who took out federal student loans to pay for this program.	The average amount of federal student loan debt of 2020/21 graduates who took out federal student loans at this institution.
2020	8.6%	9.1%	50%	\$33,918.75
2021	2.3%	0%	0%	\$0

¹The percentage of students who defaulted on their federal student loans is called the Cohort Default Rate (CDR). It shows the percentage of this school's students who were more than 270 days (9 months) behind on their federal student loans within three years of when the first payment was due. This is the most recent CDR reported by the U.S. Department of Education.

S	tudent's Initials:	Date:

Initial only after you have had sufficient time to read and understand the information.

Page 5 of 9 Published: 12/1/2022





This fact sheet is filed with the Bureau for Private Postsecondary Education. Regardless of any information you may have relating to completion rates, placement rates, starting salaries, or license exam passage rates, this fact sheet contains the information as calculated pursuant to state law.

Any questions a student may have regarding this fact sheet that have not been satisfactorily answered by the institution may be directed to the Bureau for Private Postsecondary Education at 1747 North Market, Suite 225, Sacramento, CA 95834, www.bppe.ca.gov, toll-free telephone number (888) 370-7589 or by fax (916) 263-1897.

School Performance Fact Sheet was reviewe enrollment agreement.	d and discussed with a school official prior to signing an
Student's Name (print)	
Student's Signature	
Advisor's Signature	

My signature below certifies that I have read and understand this School Performance Fact Sheet. The



Definitions

- "Number of Students Who Began the Program" means the number of students who began a program who were scheduled to complete the program within 100% of the published program length within the reporting calendar year and excludes all students who cancelled during the cancellation period.
- "Students Available for Graduation" is the number of students who began the program minus the number of students who have died, been incarcerated, or been called to active military duty.
- "Number of On-time Graduates" is the number of students who completed the program within 100% of the published program length within the reporting calendar year.
- "On-time Completion Rate" is the number of on-time graduates divided by the number of students available for graduation.
- "150% Graduates" is the number of students who completed the program within 150% of the program length (includes on-time graduates).
- "150% Completion Rate" is the number of students who completed the program in the reported calendar year within 150% of the published program length, including on-time graduates, divided by the number of students available for graduation.
- "Graduates Available for Employment" means the number of graduates minus the number of graduates unavailable for employment.
- "Graduates Unavailable for Employment" means the graduates who, after graduation, die, become incarcerated, are called to active military duty, are international students that leave the United States or do not have a visa allowing employment in the United States, or are continuing their education in an accredited or bureau-approved postsecondary institution.
- "Graduates Employed in the Field" means graduates who beginning within six months after a student completes the applicable educational program are gainfully employed, whose employment has been reported, and for whom the institution has documented verification of employment. For occupations for which the state requires passing an examination, the six month period begins after the announcement of the examination results for the first examination available after a student completes an applicable educational program.



- "Placement Rate Employed in the Field" is calculated by dividing the number of graduates gainfully employed in the field by the number of graduates available for employment.
- "Number of Graduates Taking Exam" is the number of graduates who took the first available exam in the reported calendar year.
- "First Available Exam Date" is the date for the first available exam after a student completed a program.
- "Passage Rate" is calculated by dividing the number of graduates who passed the exam by the number of graduates who took the reported licensing exam.
- "Number Who Passed First Available Exam" is the number of graduates who took and passed the first available licensing exam after completing the program.
- "Salary" is as reported by graduate or graduate's employer.
- "No Salary Information Reported" is the number of graduates for whom, after making reasonable attempts, the school was not able to obtain salary information.
- "n/a" indicates that information is not available because either the program is too new or the information is not applicable to the program.

Page 8 of 9 Published: 12/1/2022



STATE OF CALIFORNIA STUDENT'S RIGHT TO CANCEL

A signed and dated copy of right to cancel must be attached to the enrollment agreement/graduate registration form of every California resident enrolling at DeVry University.

The Bureau for Private Postsecondary Education (BPPE) requires a full refund will be made to any student who cancels the enrollment agreement and obtains a refund of charges paid through attendance at the first class session, or the seventh day after enrollment, whichever is later.

DeVry's California Buyer's Right to Cancel policy allows students to cancel their enrollment agreement at any time prior to midnight of the tenth business day after signing an enrollment agreement, or through attendance at the first class session, whichever is later, for a return of all monies paid. The application fee will be refunded within 10 business days. To cancel enrollment, submit a signed and dated notice stating the applicant no longer wishes to enroll with the applicant's name and address (required to process the cancellation) to:

By mail:

DeVry University 1200 East Diehl Road Naperville, IL 60563 Attn: Customer Service

By fax: 630-574-1968

By email: DVUApplicationCancellations@devry.edu

My signature below certifies that I have read and understand the information contained in the California Student's Right to Cancel and that I have received an exact copy.

Student's Name (print)	Student's Signature	Date	
Advisor's Signature	Date		

Page 9 of 9 Published: 12/1/2022



Graduate Certificate in CPA Preparation

2.5 years with full-time enrollment 8000 Jarvis Ave, Ste. 220 Newark, CA 94560 510-574-1200

www.devry.edu

SCHOOL PERFORMANCE FACT SHEET: Calendar years 2020 & 2021

On-Time Completion Rates (Graduation Rates) (includes data for the two calendar years prior to reporting)

Calendar Year	Number of Students Who Began The Program	Students Available for Graduation	Number of On- Time Graduates	On-Time Completion Rate	
2020	1	1	0	0%	
2021	0	0	0	0%	

			Student's Ir	nitials:		_Date:		
Initial only	after y	ou have had	sufficient ti	me to rea	d and und	derstand	I the informa	tion.



Job Placement Rates (includes data for the two calendar years prior to reporting)

Calendar Year	Number of Students Who Began Program	Number of Graduates	Graduates Available for Employment	Graduates Employed in the Field	Placement Rate % Employed in the Field
2020	1	0	0	0	0%
2021	0	0	0	0	0%

You may obtain from the institution a list of the employment positions determined to be in the field for which a student received education and training. For undergraduate programs, this information is found within the academic catalog accessible at https://www.devry.edu/d/US. For graduate programs, this information is found within the academic catalog accessible at https://www.devry.edu/d/Keller_Catalog.pdf.

Gainfully Employed Categories (includes data for the two calendar years prior to reporting)

Part-Time vs. Full-Time Employment

Calendar Year	Graduates Employed in the Field 20-29 Hours per Week	Graduates Employed in the Field at Least 30 Hours Per Week	Total Graduates Employed in the Field
2020	0	0	0
2021	0	0	0

Single Position vs. Concurrent Aggregated Position

Calendar Year	Graduates Employed in the Field in a Single Position	Graduates Employed in the Field in Concurrent Aggregated Positions	Total Graduates Employed in the Field
2020	0	0	0
2021	0	0	0



Self-Employed / Freelance Positions

Calendar Year	Graduates Employed who are Self-Employed or Working Freelance	Total Graduates Employed in the Field		
2020	0	0		
2021	0	0		

Institutional Employment

Calendar Year	Graduates Employed in the Field who are Employed by the Institution, an Employer owned by the Institution, or an employer who Shares Ownership with the Institution.	Total Graduates Employed in the Field
2020	0	0
2021	0	0

	Student's Initials:	Date:	
--	---------------------	-------	--

Initial only after you have had sufficient time to read and understand the information.

License Examination Passage Rates (includes data for the two calendar years prior to reporting)

This program does not prepare students for a state licensure examination or this information is not available.

Calendar Year	Number of Graduates	Number of Students Taking Exam	Number Who Passed Exam	Number Who Failed Exam	Passage Rate
2020	n/a	n/a	n/a	n/a	n/a
2021	n/a	n/a	n/a	n/a	n/a

				Student	t's Initia	ls:			Date	:		
 _	_	_	_		_		_	_	_			_

Initial only after you have had sufficient time to read and understand the information.



Salary and Wage Information (includes data for the two calendar years prior to reporting)

Annual Salary and Wages Reported for Graduates Employed in the Field

Calendar Year	Graduates Available for Employment	Graduates Employed in Field
2020	0	0
2021	0	0

Calendar Year	\$20,001 - \$25,000	\$25,001 - \$30,000	\$30,001 - \$35,000	\$35,001 - \$40,000	\$40,001 - \$45,000	\$45,001 - \$50,000	No Salary Information Reported
2020	0	0	0	0	0	0	0
2021	0	0	0	0	0	0	0

A list of sources used to substantiate salary disclosures is available from the school. To obtain this information, please contact a local student support advisor.

Student's Initials:	Date:	

Initial only after you have had sufficient time to read and understand the information.

Cost of Educational Program

Total charges for the program for students completing on time in 2020: \$24,410 Total charges may be higher for students that do not complete on time.

Total charges for the program for students completing on time in 2021: \$24,410 Total charges may be higher for students that do not complete on time.

_Date:

Initial only after you have had sufficient time to read and understand the information.

Page 4 of 9 Published: 12/1/2022



Federal Student Loan Debt

Calendar Year(s)	Most recent three year cohort default rate, as reported by the United States Department of Education.1	The percentage of enrolled students in 2020/21 receiving federal student loans to pay for this program.	The percentage of graduates in 2020/21 who took out federal student loans to pay for this program.	The average amount of federal student loan debt of 2020/21 graduates who took out federal student loans at this institution.
2020	8.6%	0%	0%	\$0
2021	2.3%	0%	0%	\$0

¹The percentage of students who defaulted on their federal student loans is called the Cohort Default Rate (CDR). It shows the percentage of this school's students who were more than 270 days (9 months) behind on their federal student loans within three years of when the first payment was due. This is the most recent CDR reported by the U.S. Department of Education.

Student's Initials:	Date:

Initial only after you have had sufficient time to read and understand the information.

Page 5 of 9 Published: 12/1/2022





This fact sheet is filed with the Bureau for Private Postsecondary Education. Regardless of any information you may have relating to completion rates, placement rates, starting salaries, or license exam passage rates, this fact sheet contains the information as calculated pursuant to state law.

Any questions a student may have regarding this fact sheet that have not been satisfactorily answered by the institution may be directed to the Bureau for Private Postsecondary Education at 1747 North Market, Suite 225, Sacramento, CA 95834, www.bppe.ca.gov, toll-free telephone number (888) 370-7589 or by fax (916) 263-1897.

School Performance Fact Sheet was reviewed and discussed with a school official prior to signing a enrollment agreement.		
Student's Name (print)		
Student's Signature		
Advisor's Signature	 	

My signature below certifies that I have read and understand this School Performance Fact Sheet. The



Definitions

- "Number of Students Who Began the Program" means the number of students who began a program who were scheduled to complete the program within 100% of the published program length within the reporting calendar year and excludes all students who cancelled during the cancellation period.
- "Students Available for Graduation" is the number of students who began the program minus the number of students who have died, been incarcerated, or been called to active military duty.
- "Number of On-time Graduates" is the number of students who completed the program within 100% of the published program length within the reporting calendar year.
- "On-time Completion Rate" is the number of on-time graduates divided by the number of students available for graduation.
- "150% Graduates" is the number of students who completed the program within 150% of the program length (includes on-time graduates).
- "150% Completion Rate" is the number of students who completed the program in the reported calendar year within 150% of the published program length, including on-time graduates, divided by the number of students available for graduation.
- "Graduates Available for Employment" means the number of graduates minus the number of graduates unavailable for employment.
- "Graduates Unavailable for Employment" means the graduates who, after graduation, die, become incarcerated, are called to active military duty, are international students that leave the United States or do not have a visa allowing employment in the United States, or are continuing their education in an accredited or bureau-approved postsecondary institution.
- "Graduates Employed in the Field" means graduates who beginning within six months after a student completes the applicable educational program are gainfully employed, whose employment has been reported, and for whom the institution has documented verification of employment. For occupations for which the state requires passing an examination, the six month period begins after the announcement of the examination results for the first examination available after a student completes an applicable educational program.



- "Placement Rate Employed in the Field" is calculated by dividing the number of graduates gainfully employed in the field by the number of graduates available for employment.
- "Number of Graduates Taking Exam" is the number of graduates who took the first available exam in the reported calendar year.
- "First Available Exam Date" is the date for the first available exam after a student completed a program.
- "Passage Rate" is calculated by dividing the number of graduates who passed the exam by the number of graduates who took the reported licensing exam.
- "Number Who Passed First Available Exam" is the number of graduates who took and passed the first available licensing exam after completing the program.
- "Salary" is as reported by graduate or graduate's employer.
- "No Salary Information Reported" is the number of graduates for whom, after making reasonable attempts, the school was not able to obtain salary information.
- "n/a" indicates that information is not available because either the program is too new or the information is not applicable to the program.

Page 8 of 9 Published: 12/1/2022



STATE OF CALIFORNIA STUDENT'S RIGHT TO CANCEL

A signed and dated copy of right to cancel must be attached to the enrollment agreement/graduate registration form of every California resident enrolling at DeVry University.

The Bureau for Private Postsecondary Education (BPPE) requires a full refund will be made to any student who cancels the enrollment agreement and obtains a refund of charges paid through attendance at the first class session, or the seventh day after enrollment, whichever is later.

DeVry's California Buyer's Right to Cancel policy allows students to cancel their enrollment agreement at any time prior to midnight of the tenth business day after signing an enrollment agreement, or through attendance at the first class session, whichever is later, for a return of all monies paid. The application fee will be refunded within 10 business days. To cancel enrollment, submit a signed and dated notice stating the applicant no longer wishes to enroll with the applicant's name and address (required to process the cancellation) to:

By mail:

DeVry University 1200 East Diehl Road Naperville, IL 60563 Attn: Customer Service

By fax: 630-574-1968

By email: DVUApplicationCancellations@devry.edu

My signature below certifies that I have read and understand the information contained in the California Student's Right to Cancel and that I have received an exact copy.

Student's Name (print)	Student's Signature	Date	
Advisor's Signature	Date		

Page 9 of 9 Published: 12/1/2022



Master of Accounting and Financial Management

3.5 years and 4 years with full-time enrollment 8000 Jarvis Ave, Ste. 220 Newark, CA 94560 510-574-1200

www.devry.edu

SCHOOL PERFORMANCE FACT SHEET: Calendar years 2020 & 2021

On-Time Completion Rates (Graduation Rates) (includes data for the two calendar years prior to reporting)

Calendar Year	Number of Students Who Began The Program	Students Available for Graduation	Number of On- Time Graduates	On-Time Completion Rate
2020	13	13	7	53.8%
2021	1	1	1	100%

		Student's Initials:	Date:	
Initial only a	fter you have h	nad sufficient time to read a	nd understand	the information.



Job Placement Rates (includes data for the two calendar years prior to reporting)

Calendar Year	Number of Students Who Began Program	Number of Graduates	Graduates Available for Employment	Graduates Employed in the Field	Placement Rate % Employed in the Field
2020	13	7	7	0	0%
2021	1	1	1	0	0%

You may obtain from the institution a list of the employment positions determined to be in the field for which a student received education and training. For undergraduate programs, this information is found within the academic catalog accessible at https://www.devry.edu/d/US Catalog.pdf. For graduate programs, this information is found within the academic catalog accessible at https://www.devry.edu/d/Keller_Catalog.pdf.

Gainfully Employed Categories (includes data for the two calendar years prior to reporting)

Part-Time vs. Full-Time Employment

Calendar Year	Graduates Employed in the Field 20-29 Hours per Week	Graduates Employed in the Field at Least 30 Hours Per Week	Total Graduates Employed in the Field
2020	0	0	0
2021	0	0	0

Single Position vs. Concurrent Aggregated Position

Calendar Year	Graduates Employed in the Field in a Single Position	Graduates Employed in the Field in Concurrent Aggregated Positions	Total Graduates Employed in the Field
2020	0	0	0
2021	0	0	0



Self-Employed / Freelance Positions

Calendar Year	Graduates Employed who are Self-Employed or Working Freelance	Total Graduates Employed in the Field
2020	0	0
2021	0	0

Institutional Employment

Calendar Year	Graduates Employed in the Field who are Employed by the Institution, an Employer owned by the Institution, or an employer who Shares Ownership with the Institution.	Total Graduates Employed in the Field
2020	0	0
2021	0	0

	Student's Initials:	Date:	
--	---------------------	-------	--

Initial only after you have had sufficient time to read and understand the information.

License Examination Passage Rates (includes data for the two calendar years prior to reporting)

This program does not prepare students for a state licensure examination or this information is not available.

Calendar Year	Number of Graduates	Number of Students Taking Exam	Number Who Passed Exam	Number Who Failed Exam	Passage Rate
2020	n/a	n/a	n/a	n/a	n/a
2021	n/a	n/a	n/a	n/a	n/a

				Student	t's Initia	ls:			Date	:		
 _	_	_	_		_		_	_	_			_

Initial only after you have had sufficient time to read and understand the information.



Salary and Wage Information (includes data for the two calendar years prior to reporting)

Annual Salary and Wages Reported for Graduates Employed in the Field

Calendar Year	Graduates Available for Employment	Graduates Employed in Field
2020	7	0
2021	1	0

Calendar Year	\$20,001 - \$25,000	\$25,001 - \$30,000	\$30,001 - \$35,000	\$35,001 - \$40,000	\$40,001 - \$45,000	\$45,001 - \$50,000	No Salary Information Reported
2020	0	0	0	0	0	0	7
2021	0	0	0	0	0	0	1

A list of sources used to substantiate salary disclosures is available from the school. To obtain this information, please contact a local student support advisor.

Student's Initials:	Date:	

Initial only after you have had sufficient time to read and understand the information.

Cost of Educational Program

Total charges for the program for students completing on time in 2020: \$31,694/\$31,994 Total charges may be higher for students that do not complete on time.

Total charges for the program for students completing on time in 2021: \$31,694/\$31,994 Total charges may be higher for students that do not complete on time.

Student's Initials:	Date:

Initial only after you have had sufficient time to read and understand the information.

Page 4 of 9 Published: 12/1/2022



Federal Student Loan Debt

Calendar Year(s)	Most recent three year cohort default rate, as reported by the United States Department of Education.1	The percentage of enrolled students in 2020/21 receiving federal student loans to pay for this program.	The percentage of graduates in 2020/21 who took out federal student loans to pay for this program.	The average amount of federal student loan debt of 2020/21 graduates who took out federal student loans at this institution.
2020	8.6%	7.7%	14.3%	\$38,239
2021	2.3%	100%	100%	\$62,097

¹The percentage of students who defaulted on their federal student loans is called the Cohort Default Rate (CDR). It shows the percentage of this school's students who were more than 270 days (9 months) behind on their federal student loans within three years of when the first payment was due. This is the most recent CDR reported by the U.S. Department of Education.

Student's Initials:	Date:
---------------------	-------

Initial only after you have had sufficient time to read and understand the information.

Page 5 of 9 Published: 12/1/2022





This fact sheet is filed with the Bureau for Private Postsecondary Education. Regardless of any information you may have relating to completion rates, placement rates, starting salaries, or license exam passage rates, this fact sheet contains the information as calculated pursuant to state law.

Any questions a student may have regarding this fact sheet that have not been satisfactorily answered by the institution may be directed to the Bureau for Private Postsecondary Education at 1747 North Market, Suite 225, Sacramento, CA 95834, www.bppe.ca.gov, toll-free telephone number (888) 370-7589 or by fax (916) 263-1897.

School Performance Fact Sheet was reviewe enrollment agreement.	d and discussed with a school official prior to signing an
Student's Name (print)	
Student's Signature	
Advisor's Signature	

My signature below certifies that I have read and understand this School Performance Fact Sheet. The



Definitions

- "Number of Students Who Began the Program" means the number of students who began a program who were scheduled to complete the program within 100% of the published program length within the reporting calendar year and excludes all students who cancelled during the cancellation period.
- "Students Available for Graduation" is the number of students who began the program minus the number of students who have died, been incarcerated, or been called to active military duty.
- "Number of On-time Graduates" is the number of students who completed the program within 100% of the published program length within the reporting calendar year.
- "On-time Completion Rate" is the number of on-time graduates divided by the number of students available for graduation.
- "150% Graduates" is the number of students who completed the program within 150% of the program length (includes on-time graduates).
- "150% Completion Rate" is the number of students who completed the program in the reported calendar year within 150% of the published program length, including on-time graduates, divided by the number of students available for graduation.
- "Graduates Available for Employment" means the number of graduates minus the number of graduates unavailable for employment.
- "Graduates Unavailable for Employment" means the graduates who, after graduation, die, become incarcerated, are called to active military duty, are international students that leave the United States or do not have a visa allowing employment in the United States, or are continuing their education in an accredited or bureau-approved postsecondary institution.
- "Graduates Employed in the Field" means graduates who beginning within six months after a student completes the applicable educational program are gainfully employed, whose employment has been reported, and for whom the institution has documented verification of employment. For occupations for which the state requires passing an examination, the six month period begins after the announcement of the examination results for the first examination available after a student completes an applicable educational program.



- "Placement Rate Employed in the Field" is calculated by dividing the number of graduates gainfully employed in the field by the number of graduates available for employment.
- "Number of Graduates Taking Exam" is the number of graduates who took the first available exam in the reported calendar year.
- "First Available Exam Date" is the date for the first available exam after a student completed a program.
- "Passage Rate" is calculated by dividing the number of graduates who passed the exam by the number of graduates who took the reported licensing exam.
- "Number Who Passed First Available Exam" is the number of graduates who took and passed the first available licensing exam after completing the program.
- "Salary" is as reported by graduate or graduate's employer.
- "No Salary Information Reported" is the number of graduates for whom, after making reasonable attempts, the school was not able to obtain salary information.
- "n/a" indicates that information is not available because either the program is too new or the information is not applicable to the program.

Page 8 of 9 Published: 12/1/2022



STATE OF CALIFORNIA STUDENT'S RIGHT TO CANCEL

A signed and dated copy of right to cancel must be attached to the enrollment agreement/graduate registration form of every California resident enrolling at DeVry University.

The Bureau for Private Postsecondary Education (BPPE) requires a full refund will be made to any student who cancels the enrollment agreement and obtains a refund of charges paid through attendance at the first class session, or the seventh day after enrollment, whichever is later.

DeVry's California Buyer's Right to Cancel policy allows students to cancel their enrollment agreement at any time prior to midnight of the tenth business day after signing an enrollment agreement, or through attendance at the first class session, whichever is later, for a return of all monies paid. The application fee will be refunded within 10 business days. To cancel enrollment, submit a signed and dated notice stating the applicant no longer wishes to enroll with the applicant's name and address (required to process the cancellation) to:

By mail:

DeVry University 1200 East Diehl Road Naperville, IL 60563 Attn: Customer Service

By fax: 630-574-1968

By email: DVUApplicationCancellations@devry.edu

My signature below certifies that I have read and understand the information contained in the California Student's Right to Cancel and that I have received an exact copy.

Student's Name (print)	Student's Signature	Date	
Advisor's Signature	Date		

Page 9 of 9 Published: 12/1/2022



Master of Business Administration

4 years with full-time enrollment 8000 Jarvis Ave, Ste. 220 Newark, CA 94560 510-574-1200

www.devry.edu

SCHOOL PERFORMANCE FACT SHEET: Calendar years 2020 & 2021

On-Time Completion Rates (Graduation Rates) (includes data for the two calendar years prior to reporting)

Calendar Year	Number of Students Who Began The Program	Students Available for Graduation	Number of On- Time Graduates	On-Time Completion Rate
2020	113	113	55	48.7%
2021	13	13	13	100%

			Student's Initial	s:	Date:	
Initial only	after	you have had	sufficient time t	o read and und	derstand	the information.



Job Placement Rates (includes data for the two calendar years prior to reporting)

Calendar Year	Number of Students Who Began Program	Number of Graduates	Graduates Available for Employment	Graduates Employed in the Field	Placement Rate % Employed in the Field
2020	113	55	55	0	0%
2021	13	13	13	0	0%

You may obtain from the institution a list of the employment positions determined to be in the field for which a student received education and training. For undergraduate programs, this information is found within the academic catalog accessible at https://www.devry.edu/d/US Catalog.pdf. For graduate programs, this information is found within the academic catalog accessible at https://www.devry.edu/d/Keller_Catalog.pdf.

Gainfully Employed Categories (includes data for the two calendar years prior to reporting)

Part-Time vs. Full-Time Employment

Calendar Year	Graduates Employed in the Field 20-29 Hours per Week	Graduates Employed in the Field at Least 30 Hours Per Week	Total Graduates Employed in the Field
2020	0	0	0
2021	0	0	0

Single Position vs. Concurrent Aggregated Position

Calendar Year	Graduates Employed in the Field in a Single Position	Graduates Employed in the Field in Concurrent Aggregated Positions	Total Graduates Employed in the Field
2020	0	0	0
2021	0	0	0



Self-Employed / Freelance Positions

Calendar Year	Graduates Employed who are Self-Employed or Working Freelance	Total Graduates Employed in the Field		
2020	0	0		
2021	0	0		

Institutional Employment

Calendar Year	Graduates Employed in the Field who are Employed by the Institution, an Employer owned by the Institution, or an employer who Shares Ownership with the Institution.	Total Graduates Employed in the Field
2020	0	0
2021	0	0

	Student's Initials:	Date:	
--	---------------------	-------	--

Initial only after you have had sufficient time to read and understand the information.

License Examination Passage Rates (includes data for the two calendar years prior to reporting)

This program does not prepare students for a state licensure examination or this information is not available.

Calendar Year	Number of Graduates	Number of Students Taking Exam	Number Who Passed Exam	Number Who Failed Exam	Passage Rate
2020	n/a	n/a	n/a	n/a	n/a
2021	n/a	n/a	n/a	n/a	n/a

				Student	t's Initia	ls:			Date	:		
 _	_	_	_		_		_	_	_			_

Initial only after you have had sufficient time to read and understand the information.



Salary and Wage Information (includes data for the two calendar years prior to reporting)

Annual Salary and Wages Reported for Graduates Employed in the Field

Calendar Year	Graduates Available for Employment	Graduates Employed in Field
2020	55	0
2021	13	0

Calendar Year	\$20,001 - \$25,000	\$25,001 - \$30,000	\$30,001 - \$35,000	\$35,001 - \$40,000	\$40,001 - \$45,000	\$45,001 - \$50,000	No Salary Information Reported
2020	0	0	0	0	0	0	55
2021	0	0	0	0	0	0	13

A list of sources used to substantiate salary disclosures is available from the school. To obtain this information, please contact a local student support advisor.

Student's Initials:	Date:	
	<u></u>	

Initial only after you have had sufficient time to read and understand the information.

Cost of Educational Program

Total charges for the program for students completing on time in 2020: \$31,994/\$39,278/\$46,562 Total charges may be higher for students that do not complete on time.

Total charges for the program for students completing on time in 2021: \$31,994/\$39,278/\$46,562 Total charges may be higher for students that do not complete on time.

Student's Initials:Date:	
--------------------------	--

Initial only after you have had sufficient time to read and understand the information.

Page 4 of 9 Published: 12/1/2022



Federal Student Loan Debt

Calendar Year(s)	Most recent three year cohort default rate, as reported by the United States Department of Education.1	The percentage of enrolled students in 2020/21 receiving federal student loans to pay for this program.	The percentage of graduates in 2020/21 who took out federal student loans to pay for this program.	The average amount of federal student loan debt of 2020/21 graduates who took out federal student loans at this institution.
2020	8.6%	4.4%	9.1%	\$52,900.80
2021	2.3%	30.8%	30.8%	\$106,736.50

¹The percentage of students who defaulted on their federal student loans is called the Cohort Default Rate (CDR). It shows the percentage of this school's students who were more than 270 days (9 months) behind on their federal student loans within three years of when the first payment was due. This is the most recent CDR reported by the U.S. Department of Education.

Student's Initials: Date:	
---------------------------	--

Initial only after you have had sufficient time to read and understand the information.

Page 5 of 9 Published: 12/1/2022





This fact sheet is filed with the Bureau for Private Postsecondary Education. Regardless of any information you may have relating to completion rates, placement rates, starting salaries, or license exam passage rates, this fact sheet contains the information as calculated pursuant to state law.

Any questions a student may have regarding this fact sheet that have not been satisfactorily answered by the institution may be directed to the Bureau for Private Postsecondary Education at 1747 North Market, Suite 225, Sacramento, CA 95834, www.bppe.ca.gov, toll-free telephone number (888) 370-7589 or by fax (916) 263-1897.

School Performance Fact Sheet was reviewed and discussed with a school official prior to signing an enrollment agreement.				
Student's Name (print)				
Student's Signature				
Advisor's Signature	 			

My signature below certifies that I have read and understand this School Performance Fact Sheet. The



Definitions

- "Number of Students Who Began the Program" means the number of students who began a program who were scheduled to complete the program within 100% of the published program length within the reporting calendar year and excludes all students who cancelled during the cancellation period.
- "Students Available for Graduation" is the number of students who began the program minus the number of students who have died, been incarcerated, or been called to active military duty.
- "Number of On-time Graduates" is the number of students who completed the program within 100% of the published program length within the reporting calendar year.
- "On-time Completion Rate" is the number of on-time graduates divided by the number of students available for graduation.
- "150% Graduates" is the number of students who completed the program within 150% of the program length (includes on-time graduates).
- "150% Completion Rate" is the number of students who completed the program in the reported calendar year within 150% of the published program length, including on-time graduates, divided by the number of students available for graduation.
- "Graduates Available for Employment" means the number of graduates minus the number of graduates unavailable for employment.
- "Graduates Unavailable for Employment" means the graduates who, after graduation, die, become incarcerated, are called to active military duty, are international students that leave the United States or do not have a visa allowing employment in the United States, or are continuing their education in an accredited or bureau-approved postsecondary institution.
- "Graduates Employed in the Field" means graduates who beginning within six months after a student completes the applicable educational program are gainfully employed, whose employment has been reported, and for whom the institution has documented verification of employment. For occupations for which the state requires passing an examination, the six month period begins after the announcement of the examination results for the first examination available after a student completes an applicable educational program.



- "Placement Rate Employed in the Field" is calculated by dividing the number of graduates gainfully employed in the field by the number of graduates available for employment.
- "Number of Graduates Taking Exam" is the number of graduates who took the first available exam in the reported calendar year.
- "First Available Exam Date" is the date for the first available exam after a student completed a program.
- "Passage Rate" is calculated by dividing the number of graduates who passed the exam by the number of graduates who took the reported licensing exam.
- "Number Who Passed First Available Exam" is the number of graduates who took and passed the first available licensing exam after completing the program.
- "Salary" is as reported by graduate or graduate's employer.
- "No Salary Information Reported" is the number of graduates for whom, after making reasonable attempts, the school was not able to obtain salary information.
- "n/a" indicates that information is not available because either the program is too new or the information is not applicable to the program.

Page 8 of 9 Published: 12/1/2022



STATE OF CALIFORNIA STUDENT'S RIGHT TO CANCEL

A signed and dated copy of right to cancel must be attached to the enrollment agreement/graduate registration form of every California resident enrolling at DeVry University.

The Bureau for Private Postsecondary Education (BPPE) requires a full refund will be made to any student who cancels the enrollment agreement and obtains a refund of charges paid through attendance at the first class session, or the seventh day after enrollment, whichever is later.

DeVry's California Buyer's Right to Cancel policy allows students to cancel their enrollment agreement at any time prior to midnight of the tenth business day after signing an enrollment agreement, or through attendance at the first class session, whichever is later, for a return of all monies paid. The application fee will be refunded within 10 business days. To cancel enrollment, submit a signed and dated notice stating the applicant no longer wishes to enroll with the applicant's name and address (required to process the cancellation) to:

By mail:

DeVry University 1200 East Diehl Road Naperville, IL 60563 Attn: Customer Service

By fax: 630-574-1968

By email: DVUApplicationCancellations@devry.edu

My signature below certifies that I have read and understand the information contained in the California Student's Right to Cancel and that I have received an exact copy.

Student's Name (print)	Student's Signature	Date	
Advisor's Signature	Date		

Page 9 of 9 Published: 12/1/2022



Master of Information Systems Management

4 years with full-time enrollment 8000 Jarvis Ave, Ste. 220 Newark, CA 94560 510-574-1200

www.devry.edu

SCHOOL PERFORMANCE FACT SHEET: Calendar years 2020 & 2021

On-Time Completion Rates (Graduation Rates) (includes data for the two calendar years prior to reporting)

Calendar Year	Number of Students Who Began The Program	Students Available for Graduation	Number of On- Time Graduates	On-Time Completion Rate
2020	4	4	1	25%
2021	2	2	2	100%

			Student's Initia	ıls:	_Date:	
Initial only	after y	you have had	sufficient time	to read and un	derstand	the information.



Job Placement Rates (includes data for the two calendar years prior to reporting)

Calendar Year	Number of Students Who Began Program	Number of Graduates	Graduates Available for Employment	Graduates Employed in the Field	Placement Rate % Employed in the Field
2020	4	1	1	0	0%
2021	2	2	2	0	0%

You may obtain from the institution a list of the employment positions determined to be in the field for which a student received education and training. For undergraduate programs, this information is found within the academic catalog accessible at https://www.devry.edu/d/US Catalog.pdf. For graduate programs, this information is found within the academic catalog accessible at https://www.devry.edu/d/Keller_Catalog.pdf.

Gainfully Employed Categories (includes data for the two calendar years prior to reporting)

Part-Time vs. Full-Time Employment

Calendar Year	Graduates Employed in the Field 20-29 Hours per Week	Graduates Employed in the Field at Least 30 Hours Per Week	Total Graduates Employed in the Field
2020	0	0	0
2021	0	0	0

Single Position vs. Concurrent Aggregated Position

Calendar Year	Graduates Employed in the Field in a Single Position	Graduates Employed in the Field in Concurrent Aggregated Positions	Total Graduates Employed in the Field
2020	0	0	0
2021	0	0	0



Self-Employed / Freelance Positions

Calendar Year	Graduates Employed who are Self-Employed or Working Freelance	Total Graduates Employed in the Field
2020	0	0
2021	0	0

Institutional Employment

Calendar Year	Graduates Employed in the Field who are Employed by the Institution, an Employer owned by the Institution, or an employer who Shares Ownership with the Institution.	Total Graduates Employed in the Field
2020	0	0
2021	0	0

	Student's Initials:	Date:	
--	---------------------	-------	--

Initial only after you have had sufficient time to read and understand the information.

License Examination Passage Rates (includes data for the two calendar years prior to reporting)

This program does not prepare students for a state licensure examination or this information is not available.

Calendar Year	Number of Graduates	Number of Students Taking Exam	Number Who Passed Exam	Number Who Failed Exam	Passage Rate
2020	n/a	n/a	n/a	n/a	n/a
2021	n/a	n/a	n/a	n/a	n/a

				Student	t's Initia	ls:			Date	:		
 _	_	_	_		_		_	_	_			_

Initial only after you have had sufficient time to read and understand the information.



Salary and Wage Information (includes data for the two calendar years prior to reporting)

Annual Salary and Wages Reported for Graduates Employed in the Field

Calendar Year	Graduates Available for Employment	Graduates Employed in Field
2020	1	0
2021	2	0

Calendar Year	\$20,001 - \$25,000	\$25,001 - \$30,000	\$30,001 - \$35,000	\$35,001 - \$40,000	\$40,001 - \$45,000	\$45,001 - \$50,000	No Salary Information Reported
2020	0	0	0	0	0	0	1
2021	0	0	0	0	0	0	2

A list of sources used to substantiate salary disclosures is available from the school. To obtain this information, please contact a local student support advisor.

Student's Initials:	D	ate:	
-	<u> </u>		

Initial only after you have had sufficient time to read and understand the information.

Cost of Educational Program

Total charges for the program for students completing on time in 2020: \$36,850 Total charges may be higher for students that do not complete on time.

Total charges for the program for students completing on time in 2021: \$36,850 Total charges may be higher for students that do not complete on time.

Initial only after you have had sufficient time to read and understand the information.

Page 4 of 9 Published: 12/1/2022



Federal Student Loan Debt

Calendar Year(s)	Most recent three year cohort default rate, as reported by the United States Department of Education.1	The percentage of enrolled students in 2020/21 receiving federal student loans to pay for this program.	The percentage of graduates in 2020/21 who took out federal student loans to pay for this program.	The average amount of federal student loan debt of 2020/21 graduates who took out federal student loans at this institution.
2020	8.6%	25%	100%	\$65,717
2021	2.3%	50%	50%	\$51,280

¹The percentage of students who defaulted on their federal student loans is called the Cohort Default Rate (CDR). It shows the percentage of this school's students who were more than 270 days (9 months) behind on their federal student loans within three years of when the first payment was due. This is the most recent CDR reported by the U.S. Department of Education.

Student's Initials:	 Date:
Student's Initials:	 Date:

Initial only after you have had sufficient time to read and understand the information.

Page 5 of 9 Published: 12/1/2022





This fact sheet is filed with the Bureau for Private Postsecondary Education. Regardless of any information you may have relating to completion rates, placement rates, starting salaries, or license exam passage rates, this fact sheet contains the information as calculated pursuant to state law.

Any questions a student may have regarding this fact sheet that have not been satisfactorily answered by the institution may be directed to the Bureau for Private Postsecondary Education at 1747 North Market, Suite 225, Sacramento, CA 95834, www.bppe.ca.gov, toll-free telephone number (888) 370-7589 or by fax (916) 263-1897.

School Performance Fact Sheet was reviewe enrollment agreement.	d and discussed with a school official prior to signing an
Student's Name (print)	
Student's Signature	
Advisor's Signature	

My signature below certifies that I have read and understand this School Performance Fact Sheet. The



Definitions

- "Number of Students Who Began the Program" means the number of students who began a program who were scheduled to complete the program within 100% of the published program length within the reporting calendar year and excludes all students who cancelled during the cancellation period.
- "Students Available for Graduation" is the number of students who began the program minus the number of students who have died, been incarcerated, or been called to active military duty.
- "Number of On-time Graduates" is the number of students who completed the program within 100% of the published program length within the reporting calendar year.
- "On-time Completion Rate" is the number of on-time graduates divided by the number of students available for graduation.
- "150% Graduates" is the number of students who completed the program within 150% of the program length (includes on-time graduates).
- "150% Completion Rate" is the number of students who completed the program in the reported calendar year within 150% of the published program length, including on-time graduates, divided by the number of students available for graduation.
- "Graduates Available for Employment" means the number of graduates minus the number of graduates unavailable for employment.
- "Graduates Unavailable for Employment" means the graduates who, after graduation, die, become incarcerated, are called to active military duty, are international students that leave the United States or do not have a visa allowing employment in the United States, or are continuing their education in an accredited or bureau-approved postsecondary institution.
- "Graduates Employed in the Field" means graduates who beginning within six months after a student completes the applicable educational program are gainfully employed, whose employment has been reported, and for whom the institution has documented verification of employment. For occupations for which the state requires passing an examination, the six month period begins after the announcement of the examination results for the first examination available after a student completes an applicable educational program.



- "Placement Rate Employed in the Field" is calculated by dividing the number of graduates gainfully employed in the field by the number of graduates available for employment.
- "Number of Graduates Taking Exam" is the number of graduates who took the first available exam in the reported calendar year.
- "First Available Exam Date" is the date for the first available exam after a student completed a program.
- "Passage Rate" is calculated by dividing the number of graduates who passed the exam by the number of graduates who took the reported licensing exam.
- "Number Who Passed First Available Exam" is the number of graduates who took and passed the first available licensing exam after completing the program.
- "Salary" is as reported by graduate or graduate's employer.
- "No Salary Information Reported" is the number of graduates for whom, after making reasonable attempts, the school was not able to obtain salary information.
- "n/a" indicates that information is not available because either the program is too new or the information is not applicable to the program.

Page 8 of 9 Published: 12/1/2022



STATE OF CALIFORNIA STUDENT'S RIGHT TO CANCEL

A signed and dated copy of right to cancel must be attached to the enrollment agreement/graduate registration form of every California resident enrolling at DeVry University.

The Bureau for Private Postsecondary Education (BPPE) requires a full refund will be made to any student who cancels the enrollment agreement and obtains a refund of charges paid through attendance at the first class session, or the seventh day after enrollment, whichever is later.

DeVry's California Buyer's Right to Cancel policy allows students to cancel their enrollment agreement at any time prior to midnight of the tenth business day after signing an enrollment agreement, or through attendance at the first class session, whichever is later, for a return of all monies paid. The application fee will be refunded within 10 business days. To cancel enrollment, submit a signed and dated notice stating the applicant no longer wishes to enroll with the applicant's name and address (required to process the cancellation) to:

By mail:

DeVry University 1200 East Diehl Road Naperville, IL 60563 Attn: Customer Service

By fax: 630-574-1968

By email: DVUApplicationCancellations@devry.edu

My signature below certifies that I have read and understand the information contained in the California Student's Right to Cancel and that I have received an exact copy.

Student's Name (print)	Student's Signature	Date	
Advisor's Signature	Date		

Page 9 of 9 Published: 12/1/2022



Master of Project Management

3.5 years with full-time enrollment 8000 Jarvis Ave, Ste. 220 Newark, CA 94560 510-574-1200

www.devry.edu

SCHOOL PERFORMANCE FACT SHEET: Calendar years 2020 & 2021

On-Time Completion Rates (Graduation Rates) (includes data for the two calendar years prior to reporting)

Calendar Year	Number of Students Who Began The Program	Students Available for Graduation	Number of On- Time Graduates	On-Time Completion Rate
2020	9	9	3	33.3%
2021	1	1	1	100%

	Student's Initials:	_Date:
Initial only after you have had	sufficient time to read and und	derstand the information.



Job Placement Rates (includes data for the two calendar years prior to reporting)

Calendar Year	Number of Students Who Began Program	Number of Graduates	Graduates Available for Employment	Graduates Employed in the Field	Placement Rate % Employed in the Field
2020	9	3	3	0	0%
2021	1	1	1	0	0%

You may obtain from the institution a list of the employment positions determined to be in the field for which a student received education and training. For undergraduate programs, this information is found within the academic catalog accessible at https://www.devry.edu/d/US. For graduate programs, this information is found within the academic catalog accessible at https://www.devry.edu/d/Keller_Catalog.pdf.

Gainfully Employed Categories (includes data for the two calendar years prior to reporting)

Part-Time vs. Full-Time Employment

Calendar Year	Graduates Employed in the Field 20-29 Hours per Week	Graduates Employed in the Field at Least 30 Hours Per Week	Total Graduates Employed in the Field
2020	0	0	0
2021	0	0	0

Single Position vs. Concurrent Aggregated Position

Calendar Year	Graduates Employed in the Field in a Single Position	Graduates Employed in the Field in Concurrent Aggregated Positions	Total Graduates Employed in the Field
2020	0	0	0
2021	0	0	0



Self-Employed / Freelance Positions

Calendar Year	Graduates Employed who are Self-Employed or Working Freelance	Total Graduates Employed in the Field		
2020	0	0		
2021	0	0		

Institutional Employment

Calendar Year	Graduates Employed in the Field who are Employed by the Institution, an Employer owned by the Institution, or an employer who Shares Ownership with the Institution.	Total Graduates Employed in the Field
2020	0	0
2021	0	0

	Student's Initials:	Date:	
--	---------------------	-------	--

Initial only after you have had sufficient time to read and understand the information.

License Examination Passage Rates (includes data for the two calendar years prior to reporting)

This program does not prepare students for a state licensure examination or this information is not available.

Calendar Year	Number of Graduates	Number of Students Taking Exam	Number Who Passed Exam	Number Who Failed Exam	Passage Rate
2020	n/a	n/a	n/a	n/a	n/a
2021	n/a	n/a	n/a	n/a	n/a

				Student	t's Initia	ls:			Date	:		
 _	_	_	_		_		_	_	_			_

Initial only after you have had sufficient time to read and understand the information.



Salary and Wage Information (includes data for the two calendar years prior to reporting)

Annual Salary and Wages Reported for Graduates Employed in the Field

Calendar Year	Graduates Available for Employment	Graduates Employed in Field
2020	3	0
2021	1	0

Calendar Year	\$20,001 - \$25,000	\$25,001 - \$30,000	\$30,001 - \$35,000	\$35,001 - \$40,000	\$40,001 - \$45,000	\$45,001 - \$50,000	No Salary Information Reported
2020	0	0	0	0	0	0	3
2021	0	0	0	0	0	0	1

A list of sources used to substantiate salary disclosures is available from the school. To obtain this information, please contact a local student support advisor.

Stu	dent's Initials:	Date:
Initial only after you have had suff	ficient time to read and u	nderstand the information.

Cost of Educational Program

Total charges for the program for students completing on time in 2020: \$31,994 Total charges may be higher for students that do not complete on time.

Total charges for the program for students completing on time in 2021: \$31,994 Total charges may be higher for students that do not complete on time.

		Student's Initials:		Date:	
Initial only at	fter you have had	sufficient time to	read and un	derstand t	he information.

Page 4 of 9 Published: 12/1/2022



Federal Student Loan Debt

Calendar Year(s)	Most recent three year cohort default rate, as reported by the United States Department of Education.1	The percentage of enrolled students in 2020/21 receiving federal student loans to pay for this program.	The percentage of graduates in 2020/21 who took out federal student loans to pay for this program.	The average amount of federal student loan debt of 2020/21 graduates who took out federal student loans at this institution.
2020	8.6%	0%	0%	\$0
2021	2.3%	100%	100%	\$31,319

¹The percentage of students who defaulted on their federal student loans is called the Cohort Default Rate (CDR). It shows the percentage of this school's students who were more than 270 days (9 months) behind on their federal student loans within three years of when the first payment was due. This is the most recent CDR reported by the U.S. Department of Education.

Student's Initials	s: [Date:
Student's Initials	s: [Date:

Initial only after you have had sufficient time to read and understand the information.

Page 5 of 9 Published: 12/1/2022





This fact sheet is filed with the Bureau for Private Postsecondary Education. Regardless of any information you may have relating to completion rates, placement rates, starting salaries, or license exam passage rates, this fact sheet contains the information as calculated pursuant to state law.

Any questions a student may have regarding this fact sheet that have not been satisfactorily answered by the institution may be directed to the Bureau for Private Postsecondary Education at 1747 North Market, Suite 225, Sacramento, CA 95834, www.bppe.ca.gov, toll-free telephone number (888) 370-7589 or by fax (916) 263-1897.

School Performance Fact Sheet was reviewed and discussed with a school official prior to signing ar enrollment agreement.					
Student's Name (print)					
Student's Signature					
Advisor's Signature	 				

My signature below certifies that I have read and understand this School Performance Fact Sheet. The



Definitions

- "Number of Students Who Began the Program" means the number of students who began a program who were scheduled to complete the program within 100% of the published program length within the reporting calendar year and excludes all students who cancelled during the cancellation period.
- "Students Available for Graduation" is the number of students who began the program minus the number of students who have died, been incarcerated, or been called to active military duty.
- "Number of On-time Graduates" is the number of students who completed the program within 100% of the published program length within the reporting calendar year.
- "On-time Completion Rate" is the number of on-time graduates divided by the number of students available for graduation.
- "150% Graduates" is the number of students who completed the program within 150% of the program length (includes on-time graduates).
- "150% Completion Rate" is the number of students who completed the program in the reported calendar year within 150% of the published program length, including on-time graduates, divided by the number of students available for graduation.
- "Graduates Available for Employment" means the number of graduates minus the number of graduates unavailable for employment.
- "Graduates Unavailable for Employment" means the graduates who, after graduation, die, become incarcerated, are called to active military duty, are international students that leave the United States or do not have a visa allowing employment in the United States, or are continuing their education in an accredited or bureau-approved postsecondary institution.
- "Graduates Employed in the Field" means graduates who beginning within six months after a student completes the applicable educational program are gainfully employed, whose employment has been reported, and for whom the institution has documented verification of employment. For occupations for which the state requires passing an examination, the six month period begins after the announcement of the examination results for the first examination available after a student completes an applicable educational program.



- "Placement Rate Employed in the Field" is calculated by dividing the number of graduates gainfully employed in the field by the number of graduates available for employment.
- "Number of Graduates Taking Exam" is the number of graduates who took the first available exam in the reported calendar year.
- "First Available Exam Date" is the date for the first available exam after a student completed a program.
- "Passage Rate" is calculated by dividing the number of graduates who passed the exam by the number of graduates who took the reported licensing exam.
- "Number Who Passed First Available Exam" is the number of graduates who took and passed the first available licensing exam after completing the program.
- "Salary" is as reported by graduate or graduate's employer.
- "No Salary Information Reported" is the number of graduates for whom, after making reasonable attempts, the school was not able to obtain salary information.
- "n/a" indicates that information is not available because either the program is too new or the information is not applicable to the program.

Page 8 of 9 Published: 12/1/2022



STATE OF CALIFORNIA STUDENT'S RIGHT TO CANCEL

A signed and dated copy of right to cancel must be attached to the enrollment agreement/graduate registration form of every California resident enrolling at DeVry University.

The Bureau for Private Postsecondary Education (BPPE) requires a full refund will be made to any student who cancels the enrollment agreement and obtains a refund of charges paid through attendance at the first class session, or the seventh day after enrollment, whichever is later.

DeVry's California Buyer's Right to Cancel policy allows students to cancel their enrollment agreement at any time prior to midnight of the tenth business day after signing an enrollment agreement, or through attendance at the first class session, whichever is later, for a return of all monies paid. The application fee will be refunded within 10 business days. To cancel enrollment, submit a signed and dated notice stating the applicant no longer wishes to enroll with the applicant's name and address (required to process the cancellation) to:

By mail:

DeVry University 1200 East Diehl Road Naperville, IL 60563 Attn: Customer Service

By fax: 630-574-1968

By email: DVUApplicationCancellations@devry.edu

My signature below certifies that I have read and understand the information contained in the California Student's Right to Cancel and that I have received an exact copy.

Student's Name (print)	Student's Signature	Date	
Advisor's Signature	Date		

Page 9 of 9 Published: 12/1/2022



Aster of Science in Accounting
2.5 years with full-time enrollment
8000 Jarvis Ave, Ste. 220
Newark, CA 94560
510-574-1200

www.devry.edu

SCHOOL PERFORMANCE FACT SHEET: Calendar years 2020 & 2021

On-Time Completion Rates (Graduation Rates) (includes data for the two calendar years prior to reporting)

Calendar Year	Number of Students Who Began The Program	Students Available for Graduation	Number of On- Time Graduates	On-Time Completion Rate
2020	1	1	1	100%
2021	0	0	0	0%

			Student's Init	ials:	Da	ite:	
Initial only a	after you	ı have had	sufficient tim	e to read a	and under	stand th	he information.



Job Placement Rates (includes data for the two calendar years prior to reporting)

Calendar Year	Number of Students Who Began Program	Number of Graduates	Graduates Available for Employment	Graduates Employed in the Field	Placement Rate % Employed in the Field
2020	1	1	1	0	0%
2021	0	0	0	0	0%

You may obtain from the institution a list of the employment positions determined to be in the field for which a student received education and training. For undergraduate programs, this information is found within the academic catalog accessible at https://www.devry.edu/d/US. For graduate programs, this information is found within the academic catalog accessible at https://www.devry.edu/d/Keller_Catalog.pdf.

Gainfully Employed Categories (includes data for the two calendar years prior to reporting)

Part-Time vs. Full-Time Employment

Calendar Year	Graduates Employed in the Field 20-29 Hours per Week	Graduates Employed in the Field at Least 30 Hours Per Week	Total Graduates Employed in the Field
2020	0	0	0
2021	0	0	0

Single Position vs. Concurrent Aggregated Position

Calendar Year	Graduates Employed in the Field in a Single Position	Graduates Employed in the Field in Concurrent Aggregated Positions	Total Graduates Employed in the Field
2020	0	0	0
2021	0	0	0



Self-Employed / Freelance Positions

Calendar Year	Graduates Employed who are Self-Employed or Working Freelance	Total Graduates Employed in the Field
2020	0	0
2021	0	0

Institutional Employment

Calendar Year	Graduates Employed in the Field who are Employed by the Institution, an Employer owned by the Institution, or an employer who Shares Ownership with the Institution.	Total Graduates Employed in the Field
2020	0	0
2021	0	0

	Student's Initials:	Date:	
--	---------------------	-------	--

Initial only after you have had sufficient time to read and understand the information.

License Examination Passage Rates (includes data for the two calendar years prior to reporting)

This program does not prepare students for a state licensure examination or this information is not available.

Calendar Year	Number of Graduates	Number of Students Taking Exam	Number Who Passed Exam	Number Who Failed Exam	Passage Rate
2020	n/a	n/a	n/a	n/a	n/a
2021	n/a	n/a	n/a	n/a	n/a

				Student	t's Initia	ls:			Date	:		
 _	_	_	_		_		_	_	_			_

Initial only after you have had sufficient time to read and understand the information.



Salary and Wage Information (includes data for the two calendar years prior to reporting)

Annual Salary and Wages Reported for Graduates Employed in the Field

Calendar Year	Graduates Available for Employment	Graduates Employed in Field
2020	1	0
2021	0	0

Calendar Year	\$20,001 - \$25,000	\$25,001 - \$30,000	\$30,001 - \$35,000	\$35,001 - \$40,000	\$40,001 - \$45,000	\$45,001 - \$50,000	No Salary Information Reported
2020	0	0	0	0	0	0	1
2021	0	0	0	0	0	0	0

A list of sources used to substantiate salary disclosures is available from the school. To obtain this information, please contact a local student support advisor.

9	Student's Initials:	Date:					
Initial only after you have had sufficient time to read and understand the information.							
Cost of Educational Program							
Total charges for the program for students comple	ting on time in 2020	: \$24,410					
Total charges may be higher for students that do n	ot complete on time						

Total charges for the program for students completing on time in 2021: \$24,410 Total charges may be higher for students that do not complete on time.

Student's Initials:	_Date:

Initial only after you have had sufficient time to read and understand the information.

Page 4 of 9 Published: 12/1/2022



Federal Student Loan Debt

Calendar Year(s)	Most recent three year cohort default rate, as reported by the United States Department of Education.1	The percentage of enrolled students in 2020/21 receiving federal student loans to pay for this program.	The percentage of graduates in 2020/21 who took out federal student loans to pay for this program.	The average amount of federal student loan debt of 2020/21 graduates who took out federal student loans at this institution.
2020	8.6%	0%	0%	\$0
2021	2.3%	0%	0%	\$0

¹The percentage of students who defaulted on their federal student loans is called the Cohort Default Rate (CDR). It shows the percentage of this school's students who were more than 270 days (9 months) behind on their federal student loans within three years of when the first payment was due. This is the most recent CDR reported by the U.S. Department of Education.

Student's Initials:	 Date:
Student's Initials:	 Date:

Initial only after you have had sufficient time to read and understand the information.

Page 5 of 9 Published: 12/1/2022





This fact sheet is filed with the Bureau for Private Postsecondary Education. Regardless of any information you may have relating to completion rates, placement rates, starting salaries, or license exam passage rates, this fact sheet contains the information as calculated pursuant to state law.

Any questions a student may have regarding this fact sheet that have not been satisfactorily answered by the institution may be directed to the Bureau for Private Postsecondary Education at 1747 North Market, Suite 225, Sacramento, CA 95834, www.bppe.ca.gov, toll-free telephone number (888) 370-7589 or by fax (916) 263-1897.

School Performance Fact Sheet was reviewe enrollment agreement.	d and discussed with a school official prior to signing an
Student's Name (print)	
Student's Signature	
Advisor's Signature	

My signature below certifies that I have read and understand this School Performance Fact Sheet. The



Definitions

- "Number of Students Who Began the Program" means the number of students who began a program who were scheduled to complete the program within 100% of the published program length within the reporting calendar year and excludes all students who cancelled during the cancellation period.
- "Students Available for Graduation" is the number of students who began the program minus the number of students who have died, been incarcerated, or been called to active military duty.
- "Number of On-time Graduates" is the number of students who completed the program within 100% of the published program length within the reporting calendar year.
- "On-time Completion Rate" is the number of on-time graduates divided by the number of students available for graduation.
- "150% Graduates" is the number of students who completed the program within 150% of the program length (includes on-time graduates).
- "150% Completion Rate" is the number of students who completed the program in the reported calendar year within 150% of the published program length, including on-time graduates, divided by the number of students available for graduation.
- "Graduates Available for Employment" means the number of graduates minus the number of graduates unavailable for employment.
- "Graduates Unavailable for Employment" means the graduates who, after graduation, die, become incarcerated, are called to active military duty, are international students that leave the United States or do not have a visa allowing employment in the United States, or are continuing their education in an accredited or bureau-approved postsecondary institution.
- "Graduates Employed in the Field" means graduates who beginning within six months after a student completes the applicable educational program are gainfully employed, whose employment has been reported, and for whom the institution has documented verification of employment. For occupations for which the state requires passing an examination, the six month period begins after the announcement of the examination results for the first examination available after a student completes an applicable educational program.



- "Placement Rate Employed in the Field" is calculated by dividing the number of graduates gainfully employed in the field by the number of graduates available for employment.
- "Number of Graduates Taking Exam" is the number of graduates who took the first available exam in the reported calendar year.
- "First Available Exam Date" is the date for the first available exam after a student completed a program.
- "Passage Rate" is calculated by dividing the number of graduates who passed the exam by the number of graduates who took the reported licensing exam.
- "Number Who Passed First Available Exam" is the number of graduates who took and passed the first available licensing exam after completing the program.
- "Salary" is as reported by graduate or graduate's employer.
- "No Salary Information Reported" is the number of graduates for whom, after making reasonable attempts, the school was not able to obtain salary information.
- "n/a" indicates that information is not available because either the program is too new or the information is not applicable to the program.

Page 8 of 9 Published: 12/1/2022



STATE OF CALIFORNIA STUDENT'S RIGHT TO CANCEL

A signed and dated copy of right to cancel must be attached to the enrollment agreement/graduate registration form of every California resident enrolling at DeVry University.

The Bureau for Private Postsecondary Education (BPPE) requires a full refund will be made to any student who cancels the enrollment agreement and obtains a refund of charges paid through attendance at the first class session, or the seventh day after enrollment, whichever is later.

DeVry's California Buyer's Right to Cancel policy allows students to cancel their enrollment agreement at any time prior to midnight of the tenth business day after signing an enrollment agreement, or through attendance at the first class session, whichever is later, for a return of all monies paid. The application fee will be refunded within 10 business days. To cancel enrollment, submit a signed and dated notice stating the applicant no longer wishes to enroll with the applicant's name and address (required to process the cancellation) to:

By mail:

DeVry University 1200 East Diehl Road Naperville, IL 60563 Attn: Customer Service

By fax: 630-574-1968

By email: DVUApplicationCancellations@devry.edu

My signature below certifies that I have read and understand the information contained in the California Student's Right to Cancel and that I have received an exact copy.

Student's Name (print)	Student's Signature	Date	
Advisor's Signature	Date		

Page 9 of 9 Published: 12/1/2022



Bachelor of Science in Network and Communications Management

4 years with full-time enrollment 8000 Jarvis Ave, Ste. 220 Newark, CA 94560 510-574-1200

www.devry.edu

SCHOOL PERFORMANCE FACT SHEET: Calendar years 2020 & 2021

On-Time Completion Rates (Graduation Rates) (includes data for the two calendar years prior to reporting)

Calendar Year	Number of Students Who Began The Program	Students Available for Graduation	Number of On- Time Graduates	On-Time Completion Rate
2020	37	37	13	35.1%
2021	2	2	2	100%

		Student's Initials	: <u> </u>	Date:	
Initial only a	after you have had	d sufficient time to	read and un	derstand t	he information.



Job Placement Rates (includes data for the two calendar years prior to reporting)

Calendar Year	Number of Students Who Began Program	Number of Graduates	Graduates Available for Employment	Graduates Employed in the Field	Placement Rate % Employed in the Field
2020	37	13	13	0	0%
2021	2	2	2	0	0%

You may obtain from the institution a list of the employment positions determined to be in the field for which a student received education and training. For undergraduate programs, this information is found within the academic catalog accessible at https://www.devry.edu/d/US Catalog.pdf. For graduate programs, this information is found within the academic catalog accessible at https://www.devry.edu/d/Keller_Catalog.pdf.

Gainfully Employed Categories (includes data for the two calendar years prior to reporting)

Part-Time vs. Full-Time Employment

Calendar Year	Graduates Employed in the Field 20-29 Hours per Week	Graduates Employed in the Field at Least 30 Hours Per Week	Total Graduates Employed in the Field
2020	0	0	0
2021	0	0	0

Single Position vs. Concurrent Aggregated Position

Calendar Year	Graduates Employed in the Field in a Single Position	Graduates Employed in the Field in Concurrent Aggregated Positions	Total Graduates Employed in the Field
2020	0	0	0
2021	0	0	0



Self-Employed / Freelance Positions

Calendar Year	Graduates Employed who are Self-Employed or Working Freelance	Total Graduates Employed in the Field		
2020	0	0		
2021	0	0		

Institutional Employment

Calendar Year	Graduates Employed in the Field who are Employed by the Institution, an Employer owned by the Institution, or an employer who Shares Ownership with the Institution.	Total Graduates Employed in the Field
2020	0	0
2021	0	0

	Student's Initials:	Date:	
--	---------------------	-------	--

Initial only after you have had sufficient time to read and understand the information.

License Examination Passage Rates (includes data for the two calendar years prior to reporting)

This program does not prepare students for a state licensure examination or this information is not available.

Calendar Year	Number of Graduates	Number of Students Taking Exam	Number Who Passed Exam	Number Who Failed Exam	Passage Rate
2020	n/a	n/a	n/a	n/a	n/a
2021	n/a	n/a	n/a	n/a	n/a

				Student	t's Initia	ls:			Date	:		
 _	_	_	_		_		_	_	_			_

Initial only after you have had sufficient time to read and understand the information.



Salary and Wage Information (includes data for the two calendar years prior to reporting)

Annual Salary and Wages Reported for Graduates Employed in the Field

Calendar Year	Graduates Available for Employment	Graduates Employed in Field
2020	13	0
2021	2	0

Calendar Year	\$20,001 - \$25,000	\$25,001 - \$30,000	\$30,001 - \$35,000	\$35,001 - \$40,000	\$40,001 - \$45,000	\$45,001 - \$50,000	No Salary Information Reported
2020	0	0	0	0	0	0	13
2021	0	0	0	0	0	0	2

A list of sources used to substantiate salary disclosures is available from the school. To obtain this information, please contact a local student support advisor.

Student's Initials:	Date:
d aufficiant time to man	d anddaustand that information

Initial only after you have had sufficient time to read and understand the information.

Cost of Educational Program

Total charges for the program for students completing on time in 2020: \$70,006 Total charges may be higher for students that do not complete on time.

Total charges for the program for students completing on time in 2021: \$70,006 Total charges may be higher for students that do not complete on time.

Student's Initials:	Date:
	<u> </u>

Initial only after you have had sufficient time to read and understand the information.

Page 4 of 9 Published: 12/1/2022



Federal Student Loan Debt

Calendar Year(s)	Most recent three year cohort default rate, as reported by the United States Department of Education.1	The percentage of enrolled students in 2020/21 receiving federal student loans to pay for this program.	The percentage of graduates in 2020/21 who took out federal student loans to pay for this program.	The average amount of federal student loan debt of 2020/21 graduates who took out federal student loans at this institution.
2020	8.6%	8.1%	15.4%	\$50,744.67
2021	2.3%	50%	50%	\$179,726

¹The percentage of students who defaulted on their federal student loans is called the Cohort Default Rate (CDR). It shows the percentage of this school's students who were more than 270 days (9 months) behind on their federal student loans within three years of when the first payment was due. This is the most recent CDR reported by the U.S. Department of Education.

Student's Initials	Date:	

Initial only after you have had sufficient time to read and understand the information.

Page 5 of 9 Published: 12/1/2022





This fact sheet is filed with the Bureau for Private Postsecondary Education. Regardless of any information you may have relating to completion rates, placement rates, starting salaries, or license exam passage rates, this fact sheet contains the information as calculated pursuant to state law.

Any questions a student may have regarding this fact sheet that have not been satisfactorily answered by the institution may be directed to the Bureau for Private Postsecondary Education at 1747 North Market, Suite 225, Sacramento, CA 95834, www.bppe.ca.gov, toll-free telephone number (888) 370-7589 or by fax (916) 263-1897.

School Performance Fact Sheet was reviewed and discussed with a school official prior to signing a enrollment agreement.				
Student's Name (print)				
Student's Signature				
Advisor's Signature	 			

My signature below certifies that I have read and understand this School Performance Fact Sheet. The



Definitions

- "Number of Students Who Began the Program" means the number of students who began a program who were scheduled to complete the program within 100% of the published program length within the reporting calendar year and excludes all students who cancelled during the cancellation period.
- "Students Available for Graduation" is the number of students who began the program minus the number of students who have died, been incarcerated, or been called to active military duty.
- "Number of On-time Graduates" is the number of students who completed the program within 100% of the published program length within the reporting calendar year.
- "On-time Completion Rate" is the number of on-time graduates divided by the number of students available for graduation.
- "150% Graduates" is the number of students who completed the program within 150% of the program length (includes on-time graduates).
- "150% Completion Rate" is the number of students who completed the program in the reported calendar year within 150% of the published program length, including on-time graduates, divided by the number of students available for graduation.
- "Graduates Available for Employment" means the number of graduates minus the number of graduates unavailable for employment.
- "Graduates Unavailable for Employment" means the graduates who, after graduation, die, become incarcerated, are called to active military duty, are international students that leave the United States or do not have a visa allowing employment in the United States, or are continuing their education in an accredited or bureau-approved postsecondary institution.
- "Graduates Employed in the Field" means graduates who beginning within six months after a student completes the applicable educational program are gainfully employed, whose employment has been reported, and for whom the institution has documented verification of employment. For occupations for which the state requires passing an examination, the six month period begins after the announcement of the examination results for the first examination available after a student completes an applicable educational program.



- "Placement Rate Employed in the Field" is calculated by dividing the number of graduates gainfully employed in the field by the number of graduates available for employment.
- "Number of Graduates Taking Exam" is the number of graduates who took the first available exam in the reported calendar year.
- "First Available Exam Date" is the date for the first available exam after a student completed a program.
- "Passage Rate" is calculated by dividing the number of graduates who passed the exam by the number of graduates who took the reported licensing exam.
- "Number Who Passed First Available Exam" is the number of graduates who took and passed the first available licensing exam after completing the program.
- "Salary" is as reported by graduate or graduate's employer.
- "No Salary Information Reported" is the number of graduates for whom, after making reasonable attempts, the school was not able to obtain salary information.
- "n/a" indicates that information is not available because either the program is too new or the information is not applicable to the program.

Page 8 of 9 Published: 12/1/2022



STATE OF CALIFORNIA STUDENT'S RIGHT TO CANCEL

A signed and dated copy of right to cancel must be attached to the enrollment agreement/graduate registration form of every California resident enrolling at DeVry University.

The Bureau for Private Postsecondary Education (BPPE) requires a full refund will be made to any student who cancels the enrollment agreement and obtains a refund of charges paid through attendance at the first class session, or the seventh day after enrollment, whichever is later.

DeVry's California Buyer's Right to Cancel policy allows students to cancel their enrollment agreement at any time prior to midnight of the tenth business day after signing an enrollment agreement, or through attendance at the first class session, whichever is later, for a return of all monies paid. The application fee will be refunded within 10 business days. To cancel enrollment, submit a signed and dated notice stating the applicant no longer wishes to enroll with the applicant's name and address (required to process the cancellation) to:

By mail:

DeVry University 1200 East Diehl Road Naperville, IL 60563 Attn: Customer Service

By fax: 630-574-1968

By email: DVUApplicationCancellations@devry.edu

My signature below certifies that I have read and understand the information contained in the California Student's Right to Cancel and that I have received an exact copy.

Student's Name (print)	Student's Signature	Date	
Advisor's Signature	Date		

Page 9 of 9 Published: 12/1/2022



Associate of Applied Science in Network Systems Administration

2.5 years with full-time enrollment 8000 Jarvis Ave, Ste. 220 Newark, CA 94560 510-574-1200

www.devry.edu

SCHOOL PERFORMANCE FACT SHEET: Calendar years 2020 & 2021

On-Time Completion Rates (Graduation Rates) (includes data for the two calendar years prior to reporting)

Calendar Year	Number of Students Who Began The Program	Students Available for Graduation	Number of On- Time Graduates	On-Time Completion Rate
2020	18	18	4	22.2%
2021	3	3	3	100%

			Student's Init	ials:		Date:		
Initial only a	after you	have had	sufficient tim	e to read a	and und	erstand	the informati	on.



Job Placement Rates (includes data for the two calendar years prior to reporting)

Calendar Year	Number of Students Who Began Program	Number of Graduates	Graduates Available for Employment	Graduates Employed in the Field	Placement Rate % Employed in the Field
2020	18	4	4	0	0%
2021	3	3	3	0	0%

You may obtain from the institution a list of the employment positions determined to be in the field for which a student received education and training. For undergraduate programs, this information is found within the academic catalog accessible at https://www.devry.edu/d/US Catalog.pdf. For graduate programs, this information is found within the academic catalog accessible at https://www.devry.edu/d/Keller_Catalog.pdf.

Gainfully Employed Categories (includes data for the two calendar years prior to reporting)

Part-Time vs. Full-Time Employment

Calendar Year	Graduates Employed in the Field 20-29 Hours per Week	Graduates Employed in the Field at Least 30 Hours Per Week	Total Graduates Employed in the Field
2020	0	0	0
2021	0	0	0

Single Position vs. Concurrent Aggregated Position

Calendar Year	Graduates Employed in the Field in a Single Position	Graduates Employed in the Field in Concurrent Aggregated Positions	Total Graduates Employed in the Field
2020	0	0	0
2021	0	0	0



Self-Employed / Freelance Positions

Calendar Year	Graduates Employed who are Self-Employed or Working Freelance	Total Graduates Employed in the Field
2020	0	0
2021	0	0

Institutional Employment

Calendar Year	Graduates Employed in the Field who are Employed by the Institution, an Employer owned by the Institution, or an employer who Shares Ownership with the Institution.	Total Graduates Employed in the Field
2020	0	0
2021	0	0

	Student's Initials:	Date:	
--	---------------------	-------	--

Initial only after you have had sufficient time to read and understand the information.

License Examination Passage Rates (includes data for the two calendar years prior to reporting)

This program does not prepare students for a state licensure examination or this information is not available.

Calendar Year	Number of Graduates	Number of Students Taking Exam	Number Who Passed Exam	Number Who Failed Exam	Passage Rate
2020	n/a	n/a	n/a	n/a	n/a
2021	n/a	n/a	n/a	n/a	n/a

				Student	t's Initia	ls:			Date	:		
 _	_	_	_		_		_	_	_			_

Initial only after you have had sufficient time to read and understand the information.



Salary and Wage Information (includes data for the two calendar years prior to reporting)

Annual Salary and Wages Reported for Graduates Employed in the Field

Calendar Year	Graduates Available for Employment	Graduates Employed in Field
2020	4	0
2021	3	0

Calendar Year	\$20,001 - \$25,000	\$25,001 - \$30,000	\$30,001 - \$35,000	\$35,001 - \$40,000	\$40,001 - \$45,000	\$45,001 - \$50,000	No Salary Information Reported
2020	0	0	0	0	0	0	4
2021	0	0	0	0	0	0	3

A list of sources used to substantiate salary disclosures is available from the school. To obtain this information, please contact a local student support advisor.

Student's Initials:	Date:	

Initial only after you have had sufficient time to read and understand the information.

Cost of Educational Program

Total charges for the program for students completing on time in 2020: \$38,518 Total charges may be higher for students that do not complete on time.

Total charges for the program for students completing on time in 2021: \$38,518 Total charges may be higher for students that do not complete on time.

Initial only after you have had sufficient time to read and understand the information.

Page 4 of 9 Published: 12/1/2022



Federal Student Loan Debt

Calendar Year(s)	Most recent three year cohort default rate, as reported by the United States Department of Education.1	The percentage of enrolled students in 2020/21 receiving federal student loans to pay for this program.	The percentage of graduates in 2020/21 who took out federal student loans to pay for this program.	The average amount of federal student loan debt of 2020/21 graduates who took out federal student loans at this institution.
2020	8.6%	11.1%	50%	\$22,144
2021	2.3%	66.7%	66.7%	\$47,675

¹The percentage of students who defaulted on their federal student loans is called the Cohort Default Rate (CDR). It shows the percentage of this school's students who were more than 270 days (9 months) behind on their federal student loans within three years of when the first payment was due. This is the most recent CDR reported by the U.S. Department of Education.

Student's Initials:	Date:
---------------------	-------

Initial only after you have had sufficient time to read and understand the information.

Page 5 of 9 Published: 12/1/2022





This fact sheet is filed with the Bureau for Private Postsecondary Education. Regardless of any information you may have relating to completion rates, placement rates, starting salaries, or license exam passage rates, this fact sheet contains the information as calculated pursuant to state law.

Any questions a student may have regarding this fact sheet that have not been satisfactorily answered by the institution may be directed to the Bureau for Private Postsecondary Education at 1747 North Market, Suite 225, Sacramento, CA 95834, www.bppe.ca.gov, toll-free telephone number (888) 370-7589 or by fax (916) 263-1897.

School Performance Fact Sheet was reviewe enrollment agreement.	d and discussed with a school official prior to signing an
Student's Name (print)	
Student's Signature	
Advisor's Signature	

My signature below certifies that I have read and understand this School Performance Fact Sheet. The



Definitions

- "Number of Students Who Began the Program" means the number of students who began a program who were scheduled to complete the program within 100% of the published program length within the reporting calendar year and excludes all students who cancelled during the cancellation period.
- "Students Available for Graduation" is the number of students who began the program minus the number of students who have died, been incarcerated, or been called to active military duty.
- "Number of On-time Graduates" is the number of students who completed the program within 100% of the published program length within the reporting calendar year.
- "On-time Completion Rate" is the number of on-time graduates divided by the number of students available for graduation.
- "150% Graduates" is the number of students who completed the program within 150% of the program length (includes on-time graduates).
- "150% Completion Rate" is the number of students who completed the program in the reported calendar year within 150% of the published program length, including on-time graduates, divided by the number of students available for graduation.
- "Graduates Available for Employment" means the number of graduates minus the number of graduates unavailable for employment.
- "Graduates Unavailable for Employment" means the graduates who, after graduation, die, become incarcerated, are called to active military duty, are international students that leave the United States or do not have a visa allowing employment in the United States, or are continuing their education in an accredited or bureau-approved postsecondary institution.
- "Graduates Employed in the Field" means graduates who beginning within six months after a student completes the applicable educational program are gainfully employed, whose employment has been reported, and for whom the institution has documented verification of employment. For occupations for which the state requires passing an examination, the six month period begins after the announcement of the examination results for the first examination available after a student completes an applicable educational program.



- "Placement Rate Employed in the Field" is calculated by dividing the number of graduates gainfully employed in the field by the number of graduates available for employment.
- "Number of Graduates Taking Exam" is the number of graduates who took the first available exam in the reported calendar year.
- "First Available Exam Date" is the date for the first available exam after a student completed a program.
- "Passage Rate" is calculated by dividing the number of graduates who passed the exam by the number of graduates who took the reported licensing exam.
- "Number Who Passed First Available Exam" is the number of graduates who took and passed the first available licensing exam after completing the program.
- "Salary" is as reported by graduate or graduate's employer.
- "No Salary Information Reported" is the number of graduates for whom, after making reasonable attempts, the school was not able to obtain salary information.
- "n/a" indicates that information is not available because either the program is too new or the information is not applicable to the program.

Page 8 of 9 Published: 12/1/2022



STATE OF CALIFORNIA STUDENT'S RIGHT TO CANCEL

A signed and dated copy of right to cancel must be attached to the enrollment agreement/graduate registration form of every California resident enrolling at DeVry University.

The Bureau for Private Postsecondary Education (BPPE) requires a full refund will be made to any student who cancels the enrollment agreement and obtains a refund of charges paid through attendance at the first class session, or the seventh day after enrollment, whichever is later.

DeVry's California Buyer's Right to Cancel policy allows students to cancel their enrollment agreement at any time prior to midnight of the tenth business day after signing an enrollment agreement, or through attendance at the first class session, whichever is later, for a return of all monies paid. The application fee will be refunded within 10 business days. To cancel enrollment, submit a signed and dated notice stating the applicant no longer wishes to enroll with the applicant's name and address (required to process the cancellation) to:

By mail:

DeVry University 1200 East Diehl Road Naperville, IL 60563 Attn: Customer Service

By fax: 630-574-1968

By email: DVUApplicationCancellations@devry.edu

My signature below certifies that I have read and understand the information contained in the California Student's Right to Cancel and that I have received an exact copy.

Student's Name (print)	Student's Signature	Date	
Advisor's Signature	Date		

Page 9 of 9 Published: 12/1/2022



Undergraduate Certificate in Business Essentials

.7 Years with full-time enrollment 8000 Jarvis Ave, Ste. 220 Newark, CA 94560 510-574-1200

www.devry.edu

SCHOOL PERFORMANCE FACT SHEET: Calendar years 2020 & 2021

On-Time Completion Rates (Graduation Rates) (includes data for the two calendar years prior to reporting)

Calendar Year	Number of Students Who Began The Program	Students Who for Graduation		On-Time Completion Rate	
2020	n/a	n/a	n/a	n/a	
2021	n/a	n/a	n/a	n/a	

	Student's Initials:	Date:	
Initial only afte	r you have had sufficient time to	read and understar	d the information.

This program is new.

Therefore, the number of students who graduate, the number of students who are placed, or the starting salary you can earn after finishing the educational program are unknown at this time. Information regarding general salary and placement statistics may be available from government sources or from the institution, but is not equivalent to actual performance data.

This program began on 05/10/2021

As of 12/1/2023, two full years of data for this program will be available.



Job Placement Rates (includes data for the two calendar years prior to reporting)

Calendar Year	Number of Students Who Began Program	Number of Graduates	Graduates Available for Employment	Graduates Employed in the Field	Placement Rate % Employed in the Field
2020	n/a	n/a	n/a	n/a	n/a
2021	n/a	n/a	n/a	n/a	n/a

You may obtain from the institution a list of the employment positions determined to be in the field for which a student received education and training. For undergraduate programs, this information is found within the academic catalog accessible at https://www.devry.edu/d/US Catalog.pdf. For graduate programs, this information is found within the academic catalog accessible at https://www.devry.edu/d/Keller_Catalog.pdf.

Gainfully Employed Categories (includes data for the two calendar years prior to reporting)

Part-Time vs. Full-Time Employment

Calendar Year	Graduates Employed in the Field 20-29 Hours per Week	Graduates Employed in the Field at Least 30 Hours Per Week	Total Graduates Employed in the Field
2020	n/a	n/a	n/a
2021	n/a	n/a	n/a

Single Position vs. Concurrent Aggregated Position

Calendar Year	Graduates Employed in the Field in a Single Position	Graduates Employed in the Field in Concurrent Aggregated Positions	Total Graduates Employed in the Field
2020	n/a	n/a	n/a
2021	n/a	n/a	n/a



Self-Employed / Freelance Positions

Calendar Year	Graduates Employed who are Self-Employed or Working Freelance	Total Graduates Employed in the Field	
2020	n/a	n/a	
2021	n/a	n/a	

Institutional Employment

Calendar Year	Graduates Employed in the Field who are Employed by the Institution, an Employer owned by the Institution, or an employer who Shares Ownership with the Institution.	Total Graduates Employed in the Field
2020	n/a	n/a
2021	n/a	n/a

Student's Initials:	Date): ::

Initial only after you have had sufficient time to read and understand the information.

License Examination Passage Rates (includes data for the two calendar years prior to reporting)

This program does not prepare students for a state licensure examination or this information is not available.

Calendar Year	Number of Graduates	Number of Students Taking Exam	Number Who Passed Exam	Number Who Failed Exam	Passage Rate
2020	n/a	n/a	n/a	n/a	n/a
2021	n/a	n/a	n/a	n/a	n/a

			Student's Initia	als:	Date:	
Initial only	after	you have had	sufficient time	to read and	understand	the information.

Page 3 of 9 Published: 12/1/2022



Salary and Wage Information (includes data for the two calendar years prior to reporting)

Annual Salary and Wages Reported for Graduates Employed in the Field

Calendar Year	Graduates Available for Employment	Graduates Employed in Field
2020	n/a	n/a
2021	n/a	n/a

Calendar Year	\$20,001 - \$25,000	\$25,001 - \$30,000	\$30,001 - \$35,000	\$35,001 - \$40,000	\$40,001 - \$45,000	\$45,001 - \$50,000	No Salary Information Reported
2020	n/a						
2021	n/a						

A list of sources used to substantiate salary disclosures is available from the school. To obtain this information, please contact a local student support advisor.

Student's Initials:	Date:
ad sufficient time to read a	nd understand the information.
npleting on time in 2020: \$1	4,440
do not complete on time.	
1	ad sufficient time to read a

Total charges for the program for students completing on time in 2021: \$14,440 Total charges may be higher for students that do not complete on time.

Student's Initials:	Date:	

Initial only after you have had sufficient time to read and understand the information.

Page 4 of 9 Published: 12/1/2022



Federal Student Loan Debt

Calendar Year(s)	Most recent three year cohort default rate, as reported by the United States Department of Education.1	The percentage of enrolled students in 2020/21 receiving federal student loans to pay for this program.	The percentage of graduates in 2020/21 who took out federal student loans to pay for this program.	The average amount of federal student loan debt of 2020/21 graduates who took out federal student loans at this institution.
2020	8.6%	n/a	n/a	n/a
2021	2.3%	n/a	n/a	n/a

¹The percentage of students who defaulted on their federal student loans is called the Cohort Default Rate (CDR). It shows the percentage of this school's students who were more than 270 days (9 months) behind on their federal student loans within three years of when the first payment was due. This is the most recent CDR reported by the U.S. Department of Education.

Student's Initials: Date:	
---------------------------	--

Initial only after you have had sufficient time to read and understand the information.

Page 5 of 9 Published: 12/1/2022





This fact sheet is filed with the Bureau for Private Postsecondary Education. Regardless of any information you may have relating to completion rates, placement rates, starting salaries, or license exam passage rates, this fact sheet contains the information as calculated pursuant to state law.

Any questions a student may have regarding this fact sheet that have not been satisfactorily answered by the institution may be directed to the Bureau for Private Postsecondary Education at 1747 North Market, Suite 225, Sacramento, CA 95834, www.bppe.ca.gov, toll-free telephone number (888) 370-7589 or by fax (916) 263-1897.

School Performance Fact Sheet was reviewed and discussed with a school official prior to signing ar enrollment agreement.		
Student's Name (print)		
Student's Signature		
Advisor's Signature	 	

My signature below certifies that I have read and understand this School Performance Fact Sheet. The



Definitions

- "Number of Students Who Began the Program" means the number of students who began a program who were scheduled to complete the program within 100% of the published program length within the reporting calendar year and excludes all students who cancelled during the cancellation period.
- "Students Available for Graduation" is the number of students who began the program minus the number of students who have died, been incarcerated, or been called to active military duty.
- "Number of On-time Graduates" is the number of students who completed the program within 100% of the published program length within the reporting calendar year.
- "On-time Completion Rate" is the number of on-time graduates divided by the number of students available for graduation.
- "150% Graduates" is the number of students who completed the program within 150% of the program length (includes on-time graduates).
- "150% Completion Rate" is the number of students who completed the program in the reported calendar year within 150% of the published program length, including on-time graduates, divided by the number of students available for graduation.
- "Graduates Available for Employment" means the number of graduates minus the number of graduates unavailable for employment.
- "Graduates Unavailable for Employment" means the graduates who, after graduation, die, become incarcerated, are called to active military duty, are international students that leave the United States or do not have a visa allowing employment in the United States, or are continuing their education in an accredited or bureau-approved postsecondary institution.
- "Graduates Employed in the Field" means graduates who beginning within six months after a student completes the applicable educational program are gainfully employed, whose employment has been reported, and for whom the institution has documented verification of employment. For occupations for which the state requires passing an examination, the six month period begins after the announcement of the examination results for the first examination available after a student completes an applicable educational program.



- "Placement Rate Employed in the Field" is calculated by dividing the number of graduates gainfully employed in the field by the number of graduates available for employment.
- "Number of Graduates Taking Exam" is the number of graduates who took the first available exam in the reported calendar year.
- "First Available Exam Date" is the date for the first available exam after a student completed a program.
- "Passage Rate" is calculated by dividing the number of graduates who passed the exam by the number of graduates who took the reported licensing exam.
- "Number Who Passed First Available Exam" is the number of graduates who took and passed the first available licensing exam after completing the program.
- "Salary" is as reported by graduate or graduate's employer.
- "No Salary Information Reported" is the number of graduates for whom, after making reasonable attempts, the school was not able to obtain salary information.
- "n/a" indicates that information is not available because either the program is too new or the information is not applicable to the program.

Page 8 of 9 Published: 12/1/2022



STATE OF CALIFORNIA STUDENT'S RIGHT TO CANCEL

A signed and dated copy of right to cancel must be attached to the enrollment agreement/graduate registration form of every California resident enrolling at DeVry University.

The Bureau for Private Postsecondary Education (BPPE) requires a full refund will be made to any student who cancels the enrollment agreement and obtains a refund of charges paid through attendance at the first class session, or the seventh day after enrollment, whichever is later.

DeVry's California Buyer's Right to Cancel policy allows students to cancel their enrollment agreement at any time prior to midnight of the tenth business day after signing an enrollment agreement, or through attendance at the first class session, whichever is later, for a return of all monies paid. The application fee will be refunded within 10 business days. To cancel enrollment, submit a signed and dated notice stating the applicant no longer wishes to enroll with the applicant's name and address (required to process the cancellation) to:

By mail:

DeVry University 1200 East Diehl Road Naperville, IL 60563 Attn: Customer Service

By fax: 630-574-1968

By email: DVUApplicationCancellations@devry.edu

My signature below certifies that I have read and understand the information contained in the California Student's Right to Cancel and that I have received an exact copy.

Student's Name (print)	Student's Signature	Date	
Advisor's Signature	Date		

Page 9 of 9 Published: 12/1/2022



Undergraduate Certificate in Cloud Computing

1.5 years with full-time enrollment 8000 Jarvis Ave, Ste. 220 Newark, CA 94560 510-574-1200

www.devry.edu

SCHOOL PERFORMANCE FACT SHEET: Calendar years 2020 & 2021

On-Time Completion Rates (Graduation Rates) (includes data for the two calendar years prior to reporting)

Calendar Year	Number of Students Who Began The Program	Students Available for Graduation	Number of On- Time Graduates	On-Time Completion Rate
2020	n/a	n/a	n/a	n/a
2021	n/a	n/a	n/a	n/a

	Student's Initials:	Date:	
Initial only after you have had	sufficient time to read and	understand the	information.

This program is new.

Therefore, the number of students who graduate, the number of students who are placed, or the starting salary you can earn after finishing the educational program are unknown at this time. Information regarding general salary and placement statistics may be available from government sources or from the institution, but is not equivalent to actual performance data.

This program began on 07/08/2021

As of 12/1/2023, two full years of data for this program will be available.



Job Placement Rates (includes data for the two calendar years prior to reporting)

Calendar Year	Number of Students Who Began Program	Number of Graduates	Graduates Available for Employment	Graduates Employed in the Field	Placement Rate % Employed in the Field
2020	n/a	n/a	n/a	n/a	n/a
2021	n/a	n/a	n/a	n/a	n/a

You may obtain from the institution a list of the employment positions determined to be in the field for which a student received education and training. For undergraduate programs, this information is found within the academic catalog accessible at https://www.devry.edu/d/US Catalog.pdf. For graduate programs, this information is found within the academic catalog accessible at https://www.devry.edu/d/Keller_Catalog.pdf.

Gainfully Employed Categories (includes data for the two calendar years prior to reporting)

Part-Time vs. Full-Time Employment

Calendar Year	Graduates Employed in the Field 20-29 Hours per Week	Graduates Employed in the Field at Least 30 Hours Per Week	Total Graduates Employed in the Field
2020	n/a	n/a	n/a
2021	n/a	n/a	n/a

Single Position vs. Concurrent Aggregated Position

Calendar Year	Graduates Employed in the Field in a Single Position	Graduates Employed in the Field in Concurrent Aggregated Positions	Total Graduates Employed in the Field
2020	n/a	n/a	n/a
2021	n/a	n/a	n/a



Self-Employed / Freelance Positions

Calendar Year	Graduates Employed who are Self-Employed or Working Freelance	Total Graduates Employed in the Field
2020	n/a	n/a
2021	n/a	n/a

Institutional Employment

Calendar Year	Graduates Employed in the Field who are Employed by the Institution, an Employer owned by the Institution, or an employer who Shares Ownership with the Institution.	Total Graduates Employed in the Field
2020	n/a	n/a
2021	n/a	n/a

Student's Initials:	Date): ::

Initial only after you have had sufficient time to read and understand the information.

License Examination Passage Rates (includes data for the two calendar years prior to reporting)

This program does not prepare students for a state licensure examination or this information is not available.

Calendar Year	Number of Graduates	Number of Students Taking Exam	Number Who Passed Exam	Number Who Failed Exam	Passage Rate
2020	n/a	n/a	n/a	n/a	n/a
2021	n/a	n/a	n/a	n/a	n/a

			Student's Initia	als:	Date:	
Initial only	after	you have had	sufficient time	to read and	understand	the information.

Page 3 of 9 Published: 12/1/2022



Salary and Wage Information (includes data for the two calendar years prior to reporting)

Annual Salary and Wages Reported for Graduates Employed in the Field

Calendar Year	Graduates Available for Employment	Graduates Employed in Field
2020	n/a	n/a
2021	n/a	n/a

Calendar Year	\$20,001 - \$25,000	\$25,001 - \$30,000	\$30,001 - \$35,000	\$35,001 - \$40,000	\$40,001 - \$45,000	\$45,001 - \$50,000	No Salary Information Reported
2020	n/a						
2021	n/a						

A list of sources used to substantiate salary disclosures is available from the school. To obtain this information, please contact a local student support advisor.

	Student's Initials:	Date:
Initial only after you have I	had sufficient time to read a	and understand the information.
Cost of Educational Program		
Total charges for the program for students co	mpleting on time in 2020: \$2	23,180
Total charges may be higher for students that	do not complete on time.	

Total charges for the program for students completing on time in 2021: \$23,180 Total charges may be higher for students that do not complete on time.

Student's Initials:	Date:

Initial only after you have had sufficient time to read and understand the information.

Page 4 of 9 Published: 12/1/2022



Federal Student Loan Debt

Calendar Year(s)	Most recent three year cohort default rate, as reported by the United States Department of Education.1	The percentage of enrolled students in 2020/21 receiving federal student loans to pay for this program.	The percentage of graduates in 2020/21 who took out federal student loans to pay for this program.	The average amount of federal student loan debt of 2020/21 graduates who took out federal student loans at this institution.
2020	8.6%	n/a	n/a	n/a
2021	2.3%	n/a	n/a	n/a

¹The percentage of students who defaulted on their federal student loans is called the Cohort Default Rate (CDR). It shows the percentage of this school's students who were more than 270 days (9 months) behind on their federal student loans within three years of when the first payment was due. This is the most recent CDR reported by the U.S. Department of Education.

Student's Initials: Date:	
---------------------------	--

Initial only after you have had sufficient time to read and understand the information.

Page 5 of 9 Published: 12/1/2022





This fact sheet is filed with the Bureau for Private Postsecondary Education. Regardless of any information you may have relating to completion rates, placement rates, starting salaries, or license exam passage rates, this fact sheet contains the information as calculated pursuant to state law.

Any questions a student may have regarding this fact sheet that have not been satisfactorily answered by the institution may be directed to the Bureau for Private Postsecondary Education at 1747 North Market, Suite 225, Sacramento, CA 95834, www.bppe.ca.gov, toll-free telephone number (888) 370-7589 or by fax (916) 263-1897.

School Performance Fact Sheet was reviewe enrollment agreement.	d and discussed with a school official prior to signing an
Student's Name (print)	
Student's Signature	
Advisor's Signature	

My signature below certifies that I have read and understand this School Performance Fact Sheet. The



Definitions

- "Number of Students Who Began the Program" means the number of students who began a program who were scheduled to complete the program within 100% of the published program length within the reporting calendar year and excludes all students who cancelled during the cancellation period.
- "Students Available for Graduation" is the number of students who began the program minus the number of students who have died, been incarcerated, or been called to active military duty.
- "Number of On-time Graduates" is the number of students who completed the program within 100% of the published program length within the reporting calendar year.
- "On-time Completion Rate" is the number of on-time graduates divided by the number of students available for graduation.
- "150% Graduates" is the number of students who completed the program within 150% of the program length (includes on-time graduates).
- "150% Completion Rate" is the number of students who completed the program in the reported calendar year within 150% of the published program length, including on-time graduates, divided by the number of students available for graduation.
- "Graduates Available for Employment" means the number of graduates minus the number of graduates unavailable for employment.
- "Graduates Unavailable for Employment" means the graduates who, after graduation, die, become incarcerated, are called to active military duty, are international students that leave the United States or do not have a visa allowing employment in the United States, or are continuing their education in an accredited or bureau-approved postsecondary institution.
- "Graduates Employed in the Field" means graduates who beginning within six months after a student completes the applicable educational program are gainfully employed, whose employment has been reported, and for whom the institution has documented verification of employment. For occupations for which the state requires passing an examination, the six month period begins after the announcement of the examination results for the first examination available after a student completes an applicable educational program.



- "Placement Rate Employed in the Field" is calculated by dividing the number of graduates gainfully employed in the field by the number of graduates available for employment.
- "Number of Graduates Taking Exam" is the number of graduates who took the first available exam in the reported calendar year.
- "First Available Exam Date" is the date for the first available exam after a student completed a program.
- "Passage Rate" is calculated by dividing the number of graduates who passed the exam by the number of graduates who took the reported licensing exam.
- "Number Who Passed First Available Exam" is the number of graduates who took and passed the first available licensing exam after completing the program.
- "Salary" is as reported by graduate or graduate's employer.
- "No Salary Information Reported" is the number of graduates for whom, after making reasonable attempts, the school was not able to obtain salary information.
- "n/a" indicates that information is not available because either the program is too new or the information is not applicable to the program.

Page 8 of 9 Published: 12/1/2022



STATE OF CALIFORNIA STUDENT'S RIGHT TO CANCEL

A signed and dated copy of right to cancel must be attached to the enrollment agreement/graduate registration form of every California resident enrolling at DeVry University.

The Bureau for Private Postsecondary Education (BPPE) requires a full refund will be made to any student who cancels the enrollment agreement and obtains a refund of charges paid through attendance at the first class session, or the seventh day after enrollment, whichever is later.

DeVry's California Buyer's Right to Cancel policy allows students to cancel their enrollment agreement at any time prior to midnight of the tenth business day after signing an enrollment agreement, or through attendance at the first class session, whichever is later, for a return of all monies paid. The application fee will be refunded within 10 business days. To cancel enrollment, submit a signed and dated notice stating the applicant no longer wishes to enroll with the applicant's name and address (required to process the cancellation) to:

By mail:

DeVry University 1200 East Diehl Road Naperville, IL 60563 Attn: Customer Service

By fax: 630-574-1968

By email: DVUApplicationCancellations@devry.edu

My signature below certifies that I have read and understand the information contained in the California Student's Right to Cancel and that I have received an exact copy.

Student's Name (print)	Student's Signature	Date	
Advisor's Signature	Date		

Page 9 of 9 Published: 12/1/2022



Undergraduate Certificate in Internet of Things

1.5 years with full-time enrollment 8000 Jarvis Ave, Ste. 220 Newark, CA 94560 510-574-1200

www.devry.edu

SCHOOL PERFORMANCE FACT SHEET: Calendar years 2020 & 2021

On-Time Completion Rates (Graduation Rates) (includes data for the two calendar years prior to reporting)

Calendar Year	Number of Students Who Began The Program	Students Available for Graduation	Number of On- Time Graduates	On-Time Completion Rate	
2020	n/a	n/a	n/a	n/a	
2021	n/a	n/a	n/a	n/a	

	Student's Initials:	Date:	
Initial only afte	r you have had sufficient time to	read and understar	d the information.

This program is new.

Therefore, the number of students who graduate, the number of students who are placed, or the starting salary you can earn after finishing the educational program are unknown at this time. Information regarding general salary and placement statistics may be available from government sources or from the institution, but is not equivalent to actual performance data.

This program began on 03/8/2021

As of 12/1/2023, two full years of data for this program will be available.



Job Placement Rates (includes data for the two calendar years prior to reporting)

Calendar Year	Number of Students Who Began Program	Number of Graduates	Graduates Available for Employment	Graduates Employed in the Field	Placement Rate % Employed in the Field
2020	n/a	n/a	n/a	n/a	n/a
2021	n/a	n/a	n/a	n/a	n/a

You may obtain from the institution a list of the employment positions determined to be in the field for which a student received education and training. For undergraduate programs, this information is found within the academic catalog accessible at https://www.devry.edu/d/US Catalog.pdf. For graduate programs, this information is found within the academic catalog accessible at https://www.devry.edu/d/Keller_Catalog.pdf.

Gainfully Employed Categories (includes data for the two calendar years prior to reporting)

Part-Time vs. Full-Time Employment

Calendar Year	Graduates Employed in the Field 20-29 Hours per Week	Graduates Employed in the Field at Least 30 Hours Per Week	Total Graduates Employed in the Field
2020	n/a	n/a	n/a
2021	n/a	n/a	n/a

Single Position vs. Concurrent Aggregated Position

Calendar Year	Graduates Employed in the Field in a Single Position	Graduates Employed in the Field in Concurrent Aggregated Positions	Total Graduates Employed in the Field
2020	n/a	n/a	n/a
2021	n/a	n/a	n/a



Self-Employed / Freelance Positions

Calendar Year	Graduates Employed who are Self-Employed or Working Freelance	Total Graduates Employed in the Field	
2020	n/a	n/a	
2021	n/a	n/a	

Institutional Employment

Calendar Year	Graduates Employed in the Field who are Employed by the Institution, an Employer owned by the Institution, or an employer who Shares Ownership with the Institution.	Total Graduates Employed in the Field
2020	n/a	n/a
2021	n/a	n/a

Student's Initials:	Date): ::

Initial only after you have had sufficient time to read and understand the information.

License Examination Passage Rates (includes data for the two calendar years prior to reporting)

This program does not prepare students for a state licensure examination or this information is not available.

Calendar Year	Number of Graduates	Number of Students Taking Exam	Number Who Passed Exam	Number Who Failed Exam	Passage Rate
2020	n/a	n/a	n/a	n/a	n/a
2021	n/a	n/a	n/a	n/a	n/a

			Student's Initia	als:	Date:	
Initial only	after	you have had	sufficient time	to read and	understand	the information.

Page 3 of 9 Published: 12/1/2022



Salary and Wage Information (includes data for the two calendar years prior to reporting)

Annual Salary and Wages Reported for Graduates Employed in the Field

Calendar Year	Graduates Available for Employment	Graduates Employed in Field
2020	n/a	n/a
2021	n/a	n/a

Calendar Year	\$20,001 - \$25,000	\$25,001 - \$30,000	\$30,001 - \$35,000	\$35,001 - \$40,000	\$40,001 - \$45,000	\$45,001 - \$50,000	No Salary Information Reported
2020	n/a						
2021	n/a						

A list of sources used to substantiate salary disclosures is available from the school. To obtain this information, please contact a local student support advisor.

	Student's Initials:	Date:
Initial only after you have I	had sufficient time to read a	and understand the information.
Cost of Educational Program		
Total charges for the program for students co	mpleting on time in 2020: \$2	23,180
Total charges may be higher for students that	do not complete on time.	

Total charges for the program for students completing on time in 2021: \$23,180 Total charges may be higher for students that do not complete on time.

Student's Initials:	Date:

Initial only after you have had sufficient time to read and understand the information.

Page 4 of 9 Published: 12/1/2022



Federal Student Loan Debt

Calendar Year(s)	Most recent three year cohort default rate, as reported by the United States Department of Education.1	The percentage of enrolled students in 2020/21 receiving federal student loans to pay for this program.	The percentage of graduates in 2020/21 who took out federal student loans to pay for this program.	The average amount of federal student loan debt of 2020/21 graduates who took out federal student loans at this institution.
2020	8.6%	n/a	n/a	n/a
2021	2.3%	n/a	n/a	n/a

¹The percentage of students who defaulted on their federal student loans is called the Cohort Default Rate (CDR). It shows the percentage of this school's students who were more than 270 days (9 months) behind on their federal student loans within three years of when the first payment was due. This is the most recent CDR reported by the U.S. Department of Education.

Student's Initials: Date:	
---------------------------	--

Initial only after you have had sufficient time to read and understand the information.

Page 5 of 9 Published: 12/1/2022





This fact sheet is filed with the Bureau for Private Postsecondary Education. Regardless of any information you may have relating to completion rates, placement rates, starting salaries, or license exam passage rates, this fact sheet contains the information as calculated pursuant to state law.

Any questions a student may have regarding this fact sheet that have not been satisfactorily answered by the institution may be directed to the Bureau for Private Postsecondary Education at 1747 North Market, Suite 225, Sacramento, CA 95834, www.bppe.ca.gov, toll-free telephone number (888) 370-7589 or by fax (916) 263-1897.

School Performance Fact Sheet was reviewed and discussed with a school official prior to signing enrollment agreement.				
Student's Name (print)				
Student's Signature				
Advisor's Signature	 			

My signature below certifies that I have read and understand this School Performance Fact Sheet. The



Definitions

- "Number of Students Who Began the Program" means the number of students who began a program who were scheduled to complete the program within 100% of the published program length within the reporting calendar year and excludes all students who cancelled during the cancellation period.
- "Students Available for Graduation" is the number of students who began the program minus the number of students who have died, been incarcerated, or been called to active military duty.
- "Number of On-time Graduates" is the number of students who completed the program within 100% of the published program length within the reporting calendar year.
- "On-time Completion Rate" is the number of on-time graduates divided by the number of students available for graduation.
- "150% Graduates" is the number of students who completed the program within 150% of the program length (includes on-time graduates).
- "150% Completion Rate" is the number of students who completed the program in the reported calendar year within 150% of the published program length, including on-time graduates, divided by the number of students available for graduation.
- "Graduates Available for Employment" means the number of graduates minus the number of graduates unavailable for employment.
- "Graduates Unavailable for Employment" means the graduates who, after graduation, die, become incarcerated, are called to active military duty, are international students that leave the United States or do not have a visa allowing employment in the United States, or are continuing their education in an accredited or bureau-approved postsecondary institution.
- "Graduates Employed in the Field" means graduates who beginning within six months after a student completes the applicable educational program are gainfully employed, whose employment has been reported, and for whom the institution has documented verification of employment. For occupations for which the state requires passing an examination, the six month period begins after the announcement of the examination results for the first examination available after a student completes an applicable educational program.



- "Placement Rate Employed in the Field" is calculated by dividing the number of graduates gainfully employed in the field by the number of graduates available for employment.
- "Number of Graduates Taking Exam" is the number of graduates who took the first available exam in the reported calendar year.
- "First Available Exam Date" is the date for the first available exam after a student completed a program.
- "Passage Rate" is calculated by dividing the number of graduates who passed the exam by the number of graduates who took the reported licensing exam.
- "Number Who Passed First Available Exam" is the number of graduates who took and passed the first available licensing exam after completing the program.
- "Salary" is as reported by graduate or graduate's employer.
- "No Salary Information Reported" is the number of graduates for whom, after making reasonable attempts, the school was not able to obtain salary information.
- "n/a" indicates that information is not available because either the program is too new or the information is not applicable to the program.

Page 8 of 9 Published: 12/1/2022



STATE OF CALIFORNIA STUDENT'S RIGHT TO CANCEL

A signed and dated copy of right to cancel must be attached to the enrollment agreement/graduate registration form of every California resident enrolling at DeVry University.

The Bureau for Private Postsecondary Education (BPPE) requires a full refund will be made to any student who cancels the enrollment agreement and obtains a refund of charges paid through attendance at the first class session, or the seventh day after enrollment, whichever is later.

DeVry's California Buyer's Right to Cancel policy allows students to cancel their enrollment agreement at any time prior to midnight of the tenth business day after signing an enrollment agreement, or through attendance at the first class session, whichever is later, for a return of all monies paid. The application fee will be refunded within 10 business days. To cancel enrollment, submit a signed and dated notice stating the applicant no longer wishes to enroll with the applicant's name and address (required to process the cancellation) to:

By mail:

DeVry University 1200 East Diehl Road Naperville, IL 60563 Attn: Customer Service

By fax: 630-574-1968

By email: DVUApplicationCancellations@devry.edu

My signature below certifies that I have read and understand the information contained in the California Student's Right to Cancel and that I have received an exact copy.

Student's Name (print)	Student's Signature	Date	
Advisor's Signature	Date		

Page 9 of 9 Published: 12/1/2022



Undergraduate Certificate in Information Technology Essentials

1.5 years with full-time enrollment 8000 Jarvis Ave, Ste. 220 Newark, CA 94560 510-574-1200

www.devry.edu

SCHOOL PERFORMANCE FACT SHEET: Calendar years 2020 & 2021

On-Time Completion Rates (Graduation Rates) (includes data for the two calendar years prior to reporting)

Calendar Year	Number of Students Who Began The Program	Students Available for Graduation	Number of On- Time Graduates	On-Time Completion Rate
2020	0	0	0	0%
2021	0	0	0	0%

			Student's Ir	nitials:		_Date:		
Initial only	after y	ou have had	sufficient ti	me to rea	d and und	derstand	I the informa	tion.



Job Placement Rates (includes data for the two calendar years prior to reporting)

Calendar Year	Number of Students Who Began Program	Number of Graduates	Graduates Available for Employment	Graduates Employed in the Field	Placement Rate % Employed in the Field
2020	0	0	0	0	0%
2021	0	0	0	0	0%

You may obtain from the institution a list of the employment positions determined to be in the field for which a student received education and training. For undergraduate programs, this information is found within the academic catalog accessible at https://www.devry.edu/d/US. For graduate programs, this information is found within the academic catalog accessible at https://www.devry.edu/d/Keller_Catalog.pdf.

Gainfully Employed Categories (includes data for the two calendar years prior to reporting)

Part-Time vs. Full-Time Employment

Calendar Year	Graduates Employed in the Field 20-29 Hours per Week	Graduates Employed in the Field at Least 30 Hours Per Week	Total Graduates Employed in the Field
2020	0	0	0
2021	0	0	0

Single Position vs. Concurrent Aggregated Position

Calendar Year	Graduates Employed in the Field in a Single Position	Graduates Employed in the Field in Concurrent Aggregated Positions	Total Graduates Employed in the Field
2020	0	0	0
2021	0	0	0



Self-Employed / Freelance Positions

Calendar Year	Graduates Employed who are Self-Employed or Working Freelance	Total Graduates Employed in the Field
2020	0	0
2021	0	0

Institutional Employment

Calendar Year	Graduates Employed in the Field who are Employed by the Institution, an Employer owned by the Institution, or an employer who Shares Ownership with the Institution.	Total Graduates Employed in the Field
2020	0	0
2021	0	0

Student's Initials:	Date:	

Initial only after you have had sufficient time to read and understand the information.

License Examination Passage Rates (includes data for the two calendar years prior to reporting)

This program does not prepare students for a state licensure examination or this information is not available.

Calendar Year	Number of Graduates	Number of Students Taking Exam	Number Who Passed Exam	Number Who Failed Exam	Passage Rate
2020	n/a	n/a	n/a	n/a	n/a
2021	n/a	n/a	n/a	n/a	n/a

				9	Stuc	dent	t's	Initi	als:			_Da	te:						
 _	_	_	_	_				_		_	_	_		_	_	_	_	_	

Initial only after you have had sufficient time to read and understand the information.



Salary and Wage Information (includes data for the two calendar years prior to reporting)

Annual Salary and Wages Reported for Graduates Employed in the Field

Calendar Year	Graduates Available for Employment	Graduates Employed in Field
2020	0	0
2021	0	0

Calendar Year	\$20,001 - \$25,000	\$25,001 - \$30,000	\$30,001 - \$35,000	\$35,001 - \$40,000	\$40,001 - \$45,000	\$45,001 - \$50,000	No Salary Information Reported
2020	0	0	0	0	0	0	0
2021	0	0	0	0	0	0	0

A list of sources used to substantiate salary disclosures is available from the school. To obtain this information, please contact a local student support advisor.

Initial only after you have had sufficient time to read and understand the information.

Cost of Educational Program

Total charges for the program for students completing on time in 2020: \$14,077 Total charges may be higher for students that do not complete on time.

Total charges for the program for students completing on time in 2021: \$14,077 Total charges may be higher for students that do not complete on time.

Student's Initials:Date:	
--------------------------	--

Initial only after you have had sufficient time to read and understand the information.

Page 4 of 9 Published: 12/1/2022



Federal Student Loan Debt

Calendar Year(s)	Most recent three year cohort default rate, as reported by the United States Department of Education.1	The percentage of enrolled students in 2020/21 receiving federal student loans to pay for this program.	The percentage of graduates in 2020/21 who took out federal student loans to pay for this program.	The average amount of federal student loan debt of 2020/21 graduates who took out federal student loans at this institution.
2020	8.6%	0%	0%	\$0
2021	2.3%	0%	0%	\$0

¹The percentage of students who defaulted on their federal student loans is called the Cohort Default Rate (CDR). It shows the percentage of this school's students who were more than 270 days (9 months) behind on their federal student loans within three years of when the first payment was due. This is the most recent CDR reported by the U.S. Department of Education.

Student's Initials:	 Date:
Student's Initials:	 Date:

Initial only after you have had sufficient time to read and understand the information.

Page 5 of 9 Published: 12/1/2022





This fact sheet is filed with the Bureau for Private Postsecondary Education. Regardless of any information you may have relating to completion rates, placement rates, starting salaries, or license exam passage rates, this fact sheet contains the information as calculated pursuant to state law.

Any questions a student may have regarding this fact sheet that have not been satisfactorily answered by the institution may be directed to the Bureau for Private Postsecondary Education at 1747 North Market, Suite 225, Sacramento, CA 95834, www.bppe.ca.gov, toll-free telephone number (888) 370-7589 or by fax (916) 263-1897.

School Performance Fact Sheet was reviewe enrollment agreement.	d and discussed with a school official prior to signing an
Student's Name (print)	
Student's Signature	
Advisor's Signature	

My signature below certifies that I have read and understand this School Performance Fact Sheet. The



Definitions

- "Number of Students Who Began the Program" means the number of students who began a program who were scheduled to complete the program within 100% of the published program length within the reporting calendar year and excludes all students who cancelled during the cancellation period.
- "Students Available for Graduation" is the number of students who began the program minus the number of students who have died, been incarcerated, or been called to active military duty.
- "Number of On-time Graduates" is the number of students who completed the program within 100% of the published program length within the reporting calendar year.
- "On-time Completion Rate" is the number of on-time graduates divided by the number of students available for graduation.
- "150% Graduates" is the number of students who completed the program within 150% of the program length (includes on-time graduates).
- "150% Completion Rate" is the number of students who completed the program in the reported calendar year within 150% of the published program length, including on-time graduates, divided by the number of students available for graduation.
- "Graduates Available for Employment" means the number of graduates minus the number of graduates unavailable for employment.
- "Graduates Unavailable for Employment" means the graduates who, after graduation, die, become incarcerated, are called to active military duty, are international students that leave the United States or do not have a visa allowing employment in the United States, or are continuing their education in an accredited or bureau-approved postsecondary institution.
- "Graduates Employed in the Field" means graduates who beginning within six months after a student completes the applicable educational program are gainfully employed, whose employment has been reported, and for whom the institution has documented verification of employment. For occupations for which the state requires passing an examination, the six month period begins after the announcement of the examination results for the first examination available after a student completes an applicable educational program.



- "Placement Rate Employed in the Field" is calculated by dividing the number of graduates gainfully employed in the field by the number of graduates available for employment.
- "Number of Graduates Taking Exam" is the number of graduates who took the first available exam in the reported calendar year.
- "First Available Exam Date" is the date for the first available exam after a student completed a program.
- "Passage Rate" is calculated by dividing the number of graduates who passed the exam by the number of graduates who took the reported licensing exam.
- "Number Who Passed First Available Exam" is the number of graduates who took and passed the first available licensing exam after completing the program.
- "Salary" is as reported by graduate or graduate's employer.
- "No Salary Information Reported" is the number of graduates for whom, after making reasonable attempts, the school was not able to obtain salary information.
- "n/a" indicates that information is not available because either the program is too new or the information is not applicable to the program.

Page 8 of 9 Published: 12/1/2022



STATE OF CALIFORNIA STUDENT'S RIGHT TO CANCEL

A signed and dated copy of right to cancel must be attached to the enrollment agreement/graduate registration form of every California resident enrolling at DeVry University.

The Bureau for Private Postsecondary Education (BPPE) requires a full refund will be made to any student who cancels the enrollment agreement and obtains a refund of charges paid through attendance at the first class session, or the seventh day after enrollment, whichever is later.

DeVry's California Buyer's Right to Cancel policy allows students to cancel their enrollment agreement at any time prior to midnight of the tenth business day after signing an enrollment agreement, or through attendance at the first class session, whichever is later, for a return of all monies paid. The application fee will be refunded within 10 business days. To cancel enrollment, submit a signed and dated notice stating the applicant no longer wishes to enroll with the applicant's name and address (required to process the cancellation) to:

By mail:

DeVry University 1200 East Diehl Road Naperville, IL 60563 Attn: Customer Service

By fax: 630-574-1968

By email: DVUApplicationCancellations@devry.edu

My signature below certifies that I have read and understand the information contained in the California Student's Right to Cancel and that I have received an exact copy.

Student's Name (print)	Student's Signature	Date	
Advisor's Signature	Date		

Page 9 of 9 Published: 12/1/2022



Associate of Applied Science in Business

2 years with full-time enrollment

2970 E. Inland Empire Blvd., Ste. 100

Ontario, CA 91764 909-622-8866

www.devry.edu

SCHOOL PERFORMANCE FACT SHEET: Calendar years 2020 & 2021

On-Time Completion Rates (Graduation Rates) (includes data for the two calendar years prior to reporting)

Calendar Year	Number of Students Who Began The Program	Students Available for Graduation	Number of On- Time Graduates	On-Time Completion Rate
2020	31	31	4	12.9%
2021	2	2	0	0%

Student's Initials:	Date:
6	

Initial only after you have had sufficient time to read and understand the information.



Job Placement Rates (includes data for the two calendar years prior to reporting)

Calendar Year	Number of Students Who Began Program	Number of Graduates	Graduates Available for Employment	Graduates Employed in the Field	Placement Rate % Employed in the Field
2020	31	4	4	0	0%
2021	2	0	0	0	0%

You may obtain from the institution a list of the employment positions determined to be in the field for which a student received education and training. For undergraduate programs, this information is found within the academic catalog accessible at https://www.devry.edu/d/US Catalog.pdf. For graduate programs, this information is found within the academic catalog accessible at https://www.devry.edu/d/Keller_Catalog.pdf.

Gainfully Employed Categories (includes data for the two calendar years prior to reporting)

Part-Time vs. Full-Time Employment

Calendar Year	Graduates Employed in the Field 20-29 Hours per Week	Graduates Employed in the Field at Least 30 Hours Per Week	Total Graduates Employed in the Field
2020	0	0	0
2021	0	0	0

Single Position vs. Concurrent Aggregated Position

Calendar Year	Graduates Employed in the Field in a Single Position	Graduates Employed in the Field in Concurrent Aggregated Positions	Total Graduates Employed in the Field	
2020	0	0	0	
2021	0	0	0	



Self-Employed / Freelance Positions

Calendar Year	Graduates Employed who are Self-Employed or Working Freelance	Total Graduates Employed in the Field		
2020	0	0		
2021	0	0		

Institutional Employment

Calendar Year	Graduates Employed in the Field who are Employed by the Institution, an Employer owned by the Institution, or an employer who Shares Ownership with the Institution.	Total Graduates Employed in the Field
2020	0	0
2021	0	0

	Student's Initials:	Date:	
--	---------------------	-------	--

Initial only after you have had sufficient time to read and understand the information.

License Examination Passage Rates (includes data for the two calendar years prior to reporting)

This program does not prepare students for a state licensure examination or this information is not available.

Calendar Year	Number of Graduates	Number of Students Taking Exam	Number Who Passed Exam	Number Who Failed Exam	Passage Rate
2020	n/a	n/a	n/a	n/a	n/a
2021	n/a	n/a	n/a	n/a	n/a

				Student	t's Initia	ls:			Date	:		
 _	_	_	_		_		_	_	_			_

Initial only after you have had sufficient time to read and understand the information.



Salary and Wage Information (includes data for the two calendar years prior to reporting)

Annual Salary and Wages Reported for Graduates Employed in the Field

Calendar Year	Graduates Available for Employment	Graduates Employed in Field
2020	4	0
2021	0	0

Calendar Year	\$20,001 - \$25,000	\$25,001 - \$30,000	\$30,001 - \$35,000	\$35,001 - \$40,000	\$40,001 - \$45,000	\$45,001 - \$50,000	No Salary Information Reported
2020	0	0	0	0	0	0	4
2021	0	0	0	0	0	0	0

A list of sources used to substantiate salary disclosures is available from the school. To obtain this information, please contact a local student support advisor.

Student's Initials:	 ate:	

Initial only after you have had sufficient time to read and understand the information.

Cost of Educational Program

Total charges for the program for students completing on time in 2020: \$34,104 Total charges may be higher for students that do not complete on time.

Total charges for the program for students completing on time in 2021: \$34,104 Total charges may be higher for students that do not complete on time.

Student's Initials:	Date:	
---------------------	-------	--

Initial only after you have had sufficient time to read and understand the information.

Page 4 of 9 Published: 12/1/2022



Federal Student Loan Debt

Calendar Year(s)	Most recent three year cohort default rate, as reported by the United States Department of Education.1	The percentage of enrolled students in 2020/21 receiving federal student loans to pay for this program.	The percentage of graduates in 2020/21 who took out federal student loans to pay for this program.	The average amount of federal student loan debt of 2020/21 graduates who took out federal student loans at this institution.
2020	8.9%	19.4%	100%	\$20,005.67
2021	2.3%	100%	0%	\$74,699.50

¹The percentage of students who defaulted on their federal student loans is called the Cohort Default Rate (CDR). It shows the percentage of this school's students who were more than 270 days (9 months) behind on their federal student loans within three years of when the first payment was due. This is the most recent CDR reported by the U.S. Department of Education.

Student's Initials:	 Date:

Initial only after you have had sufficient time to read and understand the information.

Page 5 of 9 Published: 12/1/2022





This fact sheet is filed with the Bureau for Private Postsecondary Education. Regardless of any information you may have relating to completion rates, placement rates, starting salaries, or license exam passage rates, this fact sheet contains the information as calculated pursuant to state law.

Any questions a student may have regarding this fact sheet that have not been satisfactorily answered by the institution may be directed to the Bureau for Private Postsecondary Education at 1747 North Market, Suite 225, Sacramento, CA 95834, www.bppe.ca.gov, toll-free telephone number (888) 370-7589 or by fax (916) 263-1897.

School Performance Fact Sheet was reviewed and discussed with a school official prior to signing an enrollment agreement.				
Student's Name (print)				
Student's Signature				
Advisor's Signature	 			

My signature below certifies that I have read and understand this School Performance Fact Sheet. The



Definitions

- "Number of Students Who Began the Program" means the number of students who began a program who were scheduled to complete the program within 100% of the published program length within the reporting calendar year and excludes all students who cancelled during the cancellation period.
- "Students Available for Graduation" is the number of students who began the program minus the number of students who have died, been incarcerated, or been called to active military duty.
- "Number of On-time Graduates" is the number of students who completed the program within 100% of the published program length within the reporting calendar year.
- "On-time Completion Rate" is the number of on-time graduates divided by the number of students available for graduation.
- "150% Graduates" is the number of students who completed the program within 150% of the program length (includes on-time graduates).
- "150% Completion Rate" is the number of students who completed the program in the reported calendar year within 150% of the published program length, including on-time graduates, divided by the number of students available for graduation.
- "Graduates Available for Employment" means the number of graduates minus the number of graduates unavailable for employment.
- "Graduates Unavailable for Employment" means the graduates who, after graduation, die, become incarcerated, are called to active military duty, are international students that leave the United States or do not have a visa allowing employment in the United States, or are continuing their education in an accredited or bureau-approved postsecondary institution.
- "Graduates Employed in the Field" means graduates who beginning within six months after a student completes the applicable educational program are gainfully employed, whose employment has been reported, and for whom the institution has documented verification of employment. For occupations for which the state requires passing an examination, the six month period begins after the announcement of the examination results for the first examination available after a student completes an applicable educational program.



- "Placement Rate Employed in the Field" is calculated by dividing the number of graduates gainfully employed in the field by the number of graduates available for employment.
- "Number of Graduates Taking Exam" is the number of graduates who took the first available exam in the reported calendar year.
- "First Available Exam Date" is the date for the first available exam after a student completed a program.
- "Passage Rate" is calculated by dividing the number of graduates who passed the exam by the number of graduates who took the reported licensing exam.
- "Number Who Passed First Available Exam" is the number of graduates who took and passed the first available licensing exam after completing the program.
- "Salary" is as reported by graduate or graduate's employer.
- "No Salary Information Reported" is the number of graduates for whom, after making reasonable attempts, the school was not able to obtain salary information.
- "n/a" indicates that information is not available because either the program is too new or the information is not applicable to the program.

Page 8 of 9 Published: 12/1/2022



STATE OF CALIFORNIA STUDENT'S RIGHT TO CANCEL

A signed and dated copy of right to cancel must be attached to the enrollment agreement/graduate registration form of every California resident enrolling at DeVry University.

The Bureau for Private Postsecondary Education (BPPE) requires a full refund will be made to any student who cancels the enrollment agreement and obtains a refund of charges paid through attendance at the first class session, or the seventh day after enrollment, whichever is later.

DeVry's California Buyer's Right to Cancel policy allows students to cancel their enrollment agreement at any time prior to midnight of the tenth business day after signing an enrollment agreement, or through attendance at the first class session, whichever is later, for a return of all monies paid. The application fee will be refunded within 10 business days. To cancel enrollment, submit a signed and dated notice stating the applicant no longer wishes to enroll with the applicant's name and address (required to process the cancellation) to:

By mail:

DeVry University 1200 East Diehl Road Naperville, IL 60563 Attn: Customer Service

By fax: 630-574-1968

By email: DVUApplicationCancellations@devry.edu

My signature below certifies that I have read and understand the information contained in the California Student's Right to Cancel and that I have received an exact copy.

Student's Name (print)	Student's Signature	Date	
Advisor's Signature	Date		

Page 9 of 9 Published: 12/1/2022



Associate of Applied Science in Information Technology and Networking

2 years with full-time enrollment 2970 E. Inland Empire Blvd., Ste. 100 Ontario, CA 91764 909-622-8866

www.devry.edu

SCHOOL PERFORMANCE FACT SHEET: Calendar years 2020 & 2021

On-Time Completion Rates (Graduation Rates) (includes data for the two calendar years prior to reporting)

Calendar Year	Number of Students Who Began The Program	Students Available for Graduation	Number of On- Time Graduates	On-Time Completion Rate
2020	0	0	0	0%
2021	5	5	5	100%

		Student's Initials:	Date:	
Initial only a	after you have ha	ad sufficient time to	read and understan	d the information.



Job Placement Rates (includes data for the two calendar years prior to reporting)

Calendar Year	Number of Students Who Began Program	Number of Graduates	Graduates Available for Employment	Graduates Employed in the Field	Placement Rate % Employed in the Field
2020	0	0	0	0	0%
2021	5	5	5	0	0%

You may obtain from the institution a list of the employment positions determined to be in the field for which a student received education and training. For undergraduate programs, this information is found within the academic catalog accessible at https://www.devry.edu/d/US Catalog.pdf. For graduate programs, this information is found within the academic catalog accessible at https://www.devry.edu/d/Keller_Catalog.pdf.

Gainfully Employed Categories (includes data for the two calendar years prior to reporting)

Part-Time vs. Full-Time Employment

Calendar Year	Graduates Employed in the Field 20-29 Hours per Week	Graduates Employed in the Field at Least 30 Hours Per Week	Total Graduates Employed in the Field
2020	0	0	0
2021	0	0	0

Single Position vs. Concurrent Aggregated Position

Calendar Year	Graduates Employed in the Field in a Single Position	Graduates Employed in the Field in Concurrent Aggregated Positions	Total Graduates Employed in the Field
2020	0	0	0
2021	0	0	0



Self-Employed / Freelance Positions

Calendar Year	Graduates Employed who are Self-Employed or Working Freelance	Total Graduates Employed in the Field
2020	0	0
2021	0	0

Institutional Employment

Calendar Year	Graduates Employed in the Field who are Employed by the Institution, an Employer owned by the Institution, or an employer who Shares Ownership with the Institution.	Total Graduates Employed in the Field
2020	0	0
2021	0	0

Student's Initials: Date:	Student's Initials: Date:
---------------------------	---------------------------

Initial only after you have had sufficient time to read and understand the information.

License Examination Passage Rates (includes data for the two calendar years prior to reporting)

This program does not prepare students for a state licensure examination or this information is not available.

Calendar Year	Number of Graduates	Number of Students Taking Exam	Number Who Passed Exam	Number Who Failed Exam	Passage Rate
2020	n/a	n/a	n/a	n/a	n/a
2021	n/a	n/a	n/a	n/a	n/a

	Student's Initials:	Date:	
Initial only after	you have had sufficient time to re	ead and understan	d the information.



Salary and Wage Information (includes data for the two calendar years prior to reporting)

Annual Salary and Wages Reported for Graduates Employed in the Field

Calendar Year	Graduates Available for Employment	Graduates Employed in Field
2020	0	0
2021	5	0

Calendar Year	\$20,001 - \$25,000	\$25,001 - \$30,000	\$30,001 - \$35,000	\$35,001 - \$40,000	\$40,001 - \$45,000	\$45,001 - \$50,000	No Salary Information Reported
2020	0	0	0	0	0	0	0
2021	0	0	0	0	0	0	5

A list of sources used to substantiate salary disclosures is available from the school. To obtain this information, please contact a local student support advisor.

Student's Initials:_	Date:	

Initial only after you have had sufficient time to read and understand the information.

Cost of Educational Program

Total charges for the program for students completing on time in 2020: \$34,920 Total charges may be higher for students that do not complete on time.

Total charges for the program for students completing on time in 2021: \$34,920 Total charges may be higher for students that do not complete on time.

Initial only after you have had sufficient time to read and understand the information.

Page 4 of 9 Published: 12/1/2022



Federal Student Loan Debt

Calendar Year(s)	Most recent three year cohort default rate, as reported by the United States Department of Education.1	The percentage of enrolled students in 2020/21 receiving federal student loans to pay for this program.	The percentage of graduates in 2020/21 who took out federal student loans to pay for this program.	The average amount of federal student loan debt of 2020/21 graduates who took out federal student loans at this institution.
2020	8.6%	0%	0%	\$0
2021	2.3%	60%	60%	\$119,648.33

¹The percentage of students who defaulted on their federal student loans is called the Cohort Default Rate (CDR). It shows the percentage of this school's students who were more than 270 days (9 months) behind on their federal student loans within three years of when the first payment was due. This is the most recent CDR reported by the U.S. Department of Education.

Student's Initials	Date:	

Initial only after you have had sufficient time to read and understand the information.

Page 5 of 9 Published: 12/1/2022





This fact sheet is filed with the Bureau for Private Postsecondary Education. Regardless of any information you may have relating to completion rates, placement rates, starting salaries, or license exam passage rates, this fact sheet contains the information as calculated pursuant to state law.

Any questions a student may have regarding this fact sheet that have not been satisfactorily answered by the institution may be directed to the Bureau for Private Postsecondary Education at 1747 North Market, Suite 225, Sacramento, CA 95834, www.bppe.ca.gov, toll-free telephone number (888) 370-7589 or by fax (916) 263-1897.

School Performance Fact Sheet was reviewe enrollment agreement.	d and discussed with a school official prior to signing an
Student's Name (print)	
Student's Signature	
Advisor's Signature	

My signature below certifies that I have read and understand this School Performance Fact Sheet. The



Definitions

- "Number of Students Who Began the Program" means the number of students who began a program who were scheduled to complete the program within 100% of the published program length within the reporting calendar year and excludes all students who cancelled during the cancellation period.
- "Students Available for Graduation" is the number of students who began the program minus the number of students who have died, been incarcerated, or been called to active military duty.
- "Number of On-time Graduates" is the number of students who completed the program within 100% of the published program length within the reporting calendar year.
- "On-time Completion Rate" is the number of on-time graduates divided by the number of students available for graduation.
- "150% Graduates" is the number of students who completed the program within 150% of the program length (includes on-time graduates).
- "150% Completion Rate" is the number of students who completed the program in the reported calendar year within 150% of the published program length, including on-time graduates, divided by the number of students available for graduation.
- "Graduates Available for Employment" means the number of graduates minus the number of graduates unavailable for employment.
- "Graduates Unavailable for Employment" means the graduates who, after graduation, die, become incarcerated, are called to active military duty, are international students that leave the United States or do not have a visa allowing employment in the United States, or are continuing their education in an accredited or bureau-approved postsecondary institution.
- "Graduates Employed in the Field" means graduates who beginning within six months after a student completes the applicable educational program are gainfully employed, whose employment has been reported, and for whom the institution has documented verification of employment. For occupations for which the state requires passing an examination, the six month period begins after the announcement of the examination results for the first examination available after a student completes an applicable educational program.



- "Placement Rate Employed in the Field" is calculated by dividing the number of graduates gainfully employed in the field by the number of graduates available for employment.
- "Number of Graduates Taking Exam" is the number of graduates who took the first available exam in the reported calendar year.
- "First Available Exam Date" is the date for the first available exam after a student completed a program.
- "Passage Rate" is calculated by dividing the number of graduates who passed the exam by the number of graduates who took the reported licensing exam.
- "Number Who Passed First Available Exam" is the number of graduates who took and passed the first available licensing exam after completing the program.
- "Salary" is as reported by graduate or graduate's employer.
- "No Salary Information Reported" is the number of graduates for whom, after making reasonable attempts, the school was not able to obtain salary information.
- "n/a" indicates that information is not available because either the program is too new or the information is not applicable to the program.

Page 8 of 9 Published: 12/1/2022



STATE OF CALIFORNIA STUDENT'S RIGHT TO CANCEL

A signed and dated copy of right to cancel must be attached to the enrollment agreement/graduate registration form of every California resident enrolling at DeVry University.

The Bureau for Private Postsecondary Education (BPPE) requires a full refund will be made to any student who cancels the enrollment agreement and obtains a refund of charges paid through attendance at the first class session, or the seventh day after enrollment, whichever is later.

DeVry's California Buyer's Right to Cancel policy allows students to cancel their enrollment agreement at any time prior to midnight of the tenth business day after signing an enrollment agreement, or through attendance at the first class session, whichever is later, for a return of all monies paid. The application fee will be refunded within 10 business days. To cancel enrollment, submit a signed and dated notice stating the applicant no longer wishes to enroll with the applicant's name and address (required to process the cancellation) to:

By mail:

DeVry University 1200 East Diehl Road Naperville, IL 60563 Attn: Customer Service

By fax: 630-574-1968

By email: DVUApplicationCancellations@devry.edu

My signature below certifies that I have read and understand the information contained in the California Student's Right to Cancel and that I have received an exact copy.

Student's Name (print)	Student's Signature	Date	
Advisor's Signature	Date		

Page 9 of 9 Published: 12/1/2022



Bachelor of Science in Information Technology and Networking

4 years with full-time enrollment 2970 E. Inland Empire Blvd., Ste. 100 Ontario, CA 91764 909-622-8866

www.devry.edu

SCHOOL PERFORMANCE FACT SHEET: Calendar years 2020 & 2021

On-Time Completion Rates (Graduation Rates) (includes data for the two calendar years prior to reporting)

Calendar Year	Number of Students Who Began The Program	Students Available for Graduation	Number of On- Time Graduates	On-Time Completion Rate
2020	0	0	0	0%
2021	0	0	0	0%

	Student's Initials:	Date:	
nitial only after you have had	Loufficient time to rea	d and understand ti	ao information



Job Placement Rates (includes data for the two calendar years prior to reporting)

Calendar Year	Number of Students Who Began Program	Number of Graduates	Graduates Available for Employment	Graduates Employed in the Field	Placement Rate % Employed in the Field
2020	0	0	0	0	0%
2021	0	0	0	0	0%

You may obtain from the institution a list of the employment positions determined to be in the field for which a student received education and training. For undergraduate programs, this information is found within the academic catalog accessible at https://www.devry.edu/d/US Catalog.pdf. For graduate programs, this information is found within the academic catalog accessible at https://www.devry.edu/d/Keller_Catalog.pdf.

Gainfully Employed Categories (includes data for the two calendar years prior to reporting)

Part-Time vs. Full-Time Employment

Calendar Year	Graduates Employed in the Field 20-29 Hours per Week	Graduates Employed in the Field at Least 30 Hours Per Week	Total Graduates Employed in the Field
2020	0	0	0
2021	0	0	0

Single Position vs. Concurrent Aggregated Position

Calendar Year	Graduates Employed in the Field in a Single Position	Graduates Employed in the Field in Concurrent Aggregated Positions	Total Graduates Employed in the Field
2020	0	0	0
2021	0	0	0



Self-Employed / Freelance Positions

Calendar Year	Graduates Employed who are Self-Employed or Working Freelance	Total Graduates Employed in the Field
2020	0	0
2021	0	0

Institutional Employment

Calendar Year	Graduates Employed in the Field who are Employed by the Institution, an Employer owned by the Institution, or an employer who Shares Ownership with the Institution.	Total Graduates Employed in the Field
2020	0	0
2021	0	0

Student's Initials: Date:	Student's Initials: Date:
---------------------------	---------------------------

Initial only after you have had sufficient time to read and understand the information.

License Examination Passage Rates (includes data for the two calendar years prior to reporting)

This program does not prepare students for a state licensure examination or this information is not available.

Calendar Year	Number of Graduates	Number of Students Taking Exam	Number Who Passed Exam	Number Who Failed Exam	Passage Rate
2020	n/a	n/a	n/a	n/a	n/a
2021	n/a	n/a	n/a	n/a	n/a

	Student's Initials:	Date:	
Initial only after	you have had sufficient time to re	ead and understan	d the information.



Salary and Wage Information (includes data for the two calendar years prior to reporting)

Annual Salary and Wages Reported for Graduates Employed in the Field

Calendar Year	Graduates Available for Employment	Graduates Employed in Field
2020	0	0
2021	0	0

Calendar Year	\$20,001 - \$25,000	\$25,001 - \$30,000	\$30,001 - \$35,000	\$35,001 - \$40,000	\$40,001 - \$45,000	\$45,001 - \$50,000	No Salary Information Reported
2020	0	0	0	0	0	0	0
2021	0	0	0	0	0	0	0

A list of sources used to substantiate salary disclosures is available from the school. To obtain this information, please contact a local student support advisor.

Student's Initials:	Date:	
	•	

Initial only after you have had sufficient time to read and understand the information.

Cost of Educational Program

Total charges for the program for students completing on time in 2020: \$67,950 Total charges may be higher for students that do not complete on time.

Total charges for the program for students completing on time in 2021: \$67,950 Total charges may be higher for students that do not complete on time.

Initial only after you have had sufficient time to read and understand the information.

Page 4 of 9 Published: 12/1/2022



Federal Student Loan Debt

Calendar Year(s)	Most recent three year cohort default rate, as reported by the United States Department of Education.1	The percentage of enrolled students in 2020/21 receiving federal student loans to pay for this program.	The percentage of graduates in 2020/21 who took out federal student loans to pay for this program.	The average amount of federal student loan debt of 2020/21 graduates who took out federal student loans at this institution.
2020	8.6%	0%	0%	\$0
2021	2.3%	0%	0%	\$0

¹The percentage of students who defaulted on their federal student loans is called the Cohort Default Rate (CDR). It shows the percentage of this school's students who were more than 270 days (9 months) behind on their federal student loans within three years of when the first payment was due. This is the most recent CDR reported by the U.S. Department of Education.

Initial only after you have had sufficient time to read and understand the information.

Page 5 of 9 Published: 12/1/2022





This fact sheet is filed with the Bureau for Private Postsecondary Education. Regardless of any information you may have relating to completion rates, placement rates, starting salaries, or license exam passage rates, this fact sheet contains the information as calculated pursuant to state law.

Any questions a student may have regarding this fact sheet that have not been satisfactorily answered by the institution may be directed to the Bureau for Private Postsecondary Education at 1747 North Market, Suite 225, Sacramento, CA 95834, www.bppe.ca.gov, toll-free telephone number (888) 370-7589 or by fax (916) 263-1897.

School Performance Fact Sheet was reviewe enrollment agreement.	d and discussed with a school official prior to signing an
Student's Name (print)	
Student's Signature	
Advisor's Signature	

My signature below certifies that I have read and understand this School Performance Fact Sheet. The



Definitions

- "Number of Students Who Began the Program" means the number of students who began a program who were scheduled to complete the program within 100% of the published program length within the reporting calendar year and excludes all students who cancelled during the cancellation period.
- "Students Available for Graduation" is the number of students who began the program minus the number of students who have died, been incarcerated, or been called to active military duty.
- "Number of On-time Graduates" is the number of students who completed the program within 100% of the published program length within the reporting calendar year.
- "On-time Completion Rate" is the number of on-time graduates divided by the number of students available for graduation.
- "150% Graduates" is the number of students who completed the program within 150% of the program length (includes on-time graduates).
- "150% Completion Rate" is the number of students who completed the program in the reported calendar year within 150% of the published program length, including on-time graduates, divided by the number of students available for graduation.
- "Graduates Available for Employment" means the number of graduates minus the number of graduates unavailable for employment.
- "Graduates Unavailable for Employment" means the graduates who, after graduation, die, become incarcerated, are called to active military duty, are international students that leave the United States or do not have a visa allowing employment in the United States, or are continuing their education in an accredited or bureau-approved postsecondary institution.
- "Graduates Employed in the Field" means graduates who beginning within six months after a student completes the applicable educational program are gainfully employed, whose employment has been reported, and for whom the institution has documented verification of employment. For occupations for which the state requires passing an examination, the six month period begins after the announcement of the examination results for the first examination available after a student completes an applicable educational program.



- "Placement Rate Employed in the Field" is calculated by dividing the number of graduates gainfully employed in the field by the number of graduates available for employment.
- "Number of Graduates Taking Exam" is the number of graduates who took the first available exam in the reported calendar year.
- "First Available Exam Date" is the date for the first available exam after a student completed a program.
- "Passage Rate" is calculated by dividing the number of graduates who passed the exam by the number of graduates who took the reported licensing exam.
- "Number Who Passed First Available Exam" is the number of graduates who took and passed the first available licensing exam after completing the program.
- "Salary" is as reported by graduate or graduate's employer.
- "No Salary Information Reported" is the number of graduates for whom, after making reasonable attempts, the school was not able to obtain salary information.
- "n/a" indicates that information is not available because either the program is too new or the information is not applicable to the program.

Page 8 of 9 Published: 12/1/2022



STATE OF CALIFORNIA STUDENT'S RIGHT TO CANCEL

A signed and dated copy of right to cancel must be attached to the enrollment agreement/graduate registration form of every California resident enrolling at DeVry University.

The Bureau for Private Postsecondary Education (BPPE) requires a full refund will be made to any student who cancels the enrollment agreement and obtains a refund of charges paid through attendance at the first class session, or the seventh day after enrollment, whichever is later.

DeVry's California Buyer's Right to Cancel policy allows students to cancel their enrollment agreement at any time prior to midnight of the tenth business day after signing an enrollment agreement, or through attendance at the first class session, whichever is later, for a return of all monies paid. The application fee will be refunded within 10 business days. To cancel enrollment, submit a signed and dated notice stating the applicant no longer wishes to enroll with the applicant's name and address (required to process the cancellation) to:

By mail:

DeVry University 1200 East Diehl Road Naperville, IL 60563 Attn: Customer Service

By fax: 630-574-1968

By email: DVUApplicationCancellations@devry.edu

My signature below certifies that I have read and understand the information contained in the California Student's Right to Cancel and that I have received an exact copy.

Student's Name (print)	Student's Signature	Date	
Advisor's Signature	Date		

Page 9 of 9 Published: 12/1/2022



Bachelor of Science in Business Administration

4 years with full-time enrollment 2970 E. Inland Empire Blvd., Ste. 100 Ontario, CA 91764 909-622-8866

www.devry.edu

SCHOOL PERFORMANCE FACT SHEET: Calendar years 2020 & 2021

On-Time Completion Rates (Graduation Rates) (includes data for the two calendar years prior to reporting)

Calendar Year	Number of Students Who Began The Program	Students Available for Graduation	Number of On- Time Graduates	On-Time Completion Rate
2020	195	194	37	19.1%
2021	15	15	15	100%

Student'	s Initials:	Date:	
Initial only after you have had sufficient	t time to read and ເ	understand the	information.



Job Placement Rates (includes data for the two calendar years prior to reporting)

Calendar Year	Number of Students Who Began Program	Number of Graduates	Graduates Available for Employment	Graduates Employed in the Field	Placement Rate % Employed in the Field
2020	195	37	37	0	0%
2021	15	15	15	0	0%

You may obtain from the institution a list of the employment positions determined to be in the field for which a student received education and training. For undergraduate programs, this information is found within the academic catalog accessible at https://www.devry.edu/d/US Catalog.pdf. For graduate programs, this information is found within the academic catalog accessible at https://www.devry.edu/d/Keller_Catalog.pdf.

Gainfully Employed Categories (includes data for the two calendar years prior to reporting)

Part-Time vs. Full-Time Employment

Calendar Year	Graduates Employed in the Field 20-29 Hours per Week	Graduates Employed in the Field at Least 30 Hours Per Week	Total Graduates Employed in the Field
2020	0	0	0
2021	0	0	0

Single Position vs. Concurrent Aggregated Position

Calendar Year	Graduates Employed in the Field in a Single Position	Graduates Employed in the Field in Concurrent Aggregated Positions	Total Graduates Employed in the Field
2020	0	0	0
2021	0	0	0



Self-Employed / Freelance Positions

Calendar Year	Graduates Employed who are Self-Employed or Working Freelance	Total Graduates Employed in the Field
2020	0	0
2021	0	0

Institutional Employment

Calendar Year	Graduates Employed in the Field who are Employed by the Institution, an Employer owned by the Institution, or an employer who Shares Ownership with the Institution.	Total Graduates Employed in the Field
2020	0	0
2021	0	0

	Student's Initials:	Date:	
--	---------------------	-------	--

Initial only after you have had sufficient time to read and understand the information.

License Examination Passage Rates (includes data for the two calendar years prior to reporting)

This program does not prepare students for a state licensure examination or this information is not available.

Calendar Year	Number of Graduates	Number of Students Taking Exam	Number Who Passed Exam	Number Who Failed Exam	Passage Rate
2020	n/a	n/a	n/a	n/a	n/a
2021	n/a	n/a	n/a	n/a	n/a

				Student	t's Initia	ls:			Date	:		
 _	_	_	_		_		_	_	_			_

Initial only after you have had sufficient time to read and understand the information.



Salary and Wage Information (includes data for the two calendar years prior to reporting)

Annual Salary and Wages Reported for Graduates Employed in the Field

Calendar Year	Graduates Available for Employment	Graduates Employed in Field
2020	37	0
2021	15	0

Calendar Year	\$20,001 - \$25,000	\$25,001 - \$30,000	\$30,001 - \$35,000	\$35,001 - \$40,000	\$40,001 - \$45,000	\$45,001 - \$50,000	No Salary Information Reported
2020	0	0	0	0	0	0	37
2021	0	0	0	0	0	0	15

A list of sources used to substantiate salary disclosures is available from the school. To obtain this information, please contact a local student support advisor.

Student's Initials:	D	ate:
	<u> </u>	

Initial only after you have had sufficient time to read and understand the information.

Cost of Educational Program

Total charges for the program for students completing on time in 2020: \$68,806 Total charges may be higher for students that do not complete on time.

Total charges for the program for students completing on time in 2021: \$68,806 Total charges may be higher for students that do not complete on time.

Student's Initials:Date:	
--------------------------	--

Initial only after you have had sufficient time to read and understand the information.

Page 4 of 9 Published: 12/1/2022



Federal Student Loan Debt

Calendar Year(s)	Most recent three year cohort default rate, as reported by the United States Department of Education.1	The percentage of enrolled students in 2020/21 receiving federal student loans to pay for this program.	The percentage of graduates in 2020/21 who took out federal student loans to pay for this program.	The average amount of federal student loan debt of 2020/21 graduates who took out federal student loans at this institution.
2020	8.6%	7.7%	24.3%	\$35,552.42
2021	2.3%	86.7%	86.7%	\$84,840.12

¹The percentage of students who defaulted on their federal student loans is called the Cohort Default Rate (CDR). It shows the percentage of this school's students who were more than 270 days (9 months) behind on their federal student loans within three years of when the first payment was due. This is the most recent CDR reported by the U.S. Department of Education.

Student's Initials: _	Date:
-----------------------	-------

Initial only after you have had sufficient time to read and understand the information.

Page 5 of 9 Published: 12/1/2022





This fact sheet is filed with the Bureau for Private Postsecondary Education. Regardless of any information you may have relating to completion rates, placement rates, starting salaries, or license exam passage rates, this fact sheet contains the information as calculated pursuant to state law.

Any questions a student may have regarding this fact sheet that have not been satisfactorily answered by the institution may be directed to the Bureau for Private Postsecondary Education at 1747 North Market, Suite 225, Sacramento, CA 95834, www.bppe.ca.gov, toll-free telephone number (888) 370-7589 or by fax (916) 263-1897.

School Performance Fact Sheet was reviewe enrollment agreement.	d and discussed with a school official prior to signing an
Student's Name (print)	
Student's Signature	
Advisor's Signature	 Date

My signature below certifies that I have read and understand this School Performance Fact Sheet. The



Definitions

- "Number of Students Who Began the Program" means the number of students who began a program who were scheduled to complete the program within 100% of the published program length within the reporting calendar year and excludes all students who cancelled during the cancellation period.
- "Students Available for Graduation" is the number of students who began the program minus the number of students who have died, been incarcerated, or been called to active military duty.
- "Number of On-time Graduates" is the number of students who completed the program within 100% of the published program length within the reporting calendar year.
- "On-time Completion Rate" is the number of on-time graduates divided by the number of students available for graduation.
- "150% Graduates" is the number of students who completed the program within 150% of the program length (includes on-time graduates).
- "150% Completion Rate" is the number of students who completed the program in the reported calendar year within 150% of the published program length, including on-time graduates, divided by the number of students available for graduation.
- "Graduates Available for Employment" means the number of graduates minus the number of graduates unavailable for employment.
- "Graduates Unavailable for Employment" means the graduates who, after graduation, die, become incarcerated, are called to active military duty, are international students that leave the United States or do not have a visa allowing employment in the United States, or are continuing their education in an accredited or bureau-approved postsecondary institution.
- "Graduates Employed in the Field" means graduates who beginning within six months after a student completes the applicable educational program are gainfully employed, whose employment has been reported, and for whom the institution has documented verification of employment. For occupations for which the state requires passing an examination, the six month period begins after the announcement of the examination results for the first examination available after a student completes an applicable educational program.



- "Placement Rate Employed in the Field" is calculated by dividing the number of graduates gainfully employed in the field by the number of graduates available for employment.
- "Number of Graduates Taking Exam" is the number of graduates who took the first available exam in the reported calendar year.
- "First Available Exam Date" is the date for the first available exam after a student completed a program.
- "Passage Rate" is calculated by dividing the number of graduates who passed the exam by the number of graduates who took the reported licensing exam.
- "Number Who Passed First Available Exam" is the number of graduates who took and passed the first available licensing exam after completing the program.
- "Salary" is as reported by graduate or graduate's employer.
- "No Salary Information Reported" is the number of graduates for whom, after making reasonable attempts, the school was not able to obtain salary information.
- "n/a" indicates that information is not available because either the program is too new or the information is not applicable to the program.

Page 8 of 9 Published: 12/1/2022



STATE OF CALIFORNIA STUDENT'S RIGHT TO CANCEL

A signed and dated copy of right to cancel must be attached to the enrollment agreement/graduate registration form of every California resident enrolling at DeVry University.

The Bureau for Private Postsecondary Education (BPPE) requires a full refund will be made to any student who cancels the enrollment agreement and obtains a refund of charges paid through attendance at the first class session, or the seventh day after enrollment, whichever is later.

DeVry's California Buyer's Right to Cancel policy allows students to cancel their enrollment agreement at any time prior to midnight of the tenth business day after signing an enrollment agreement, or through attendance at the first class session, whichever is later, for a return of all monies paid. The application fee will be refunded within 10 business days. To cancel enrollment, submit a signed and dated notice stating the applicant no longer wishes to enroll with the applicant's name and address (required to process the cancellation) to:

By mail:

DeVry University 1200 East Diehl Road Naperville, IL 60563 Attn: Customer Service

By fax: 630-574-1968

By email: DVUApplicationCancellations@devry.edu

My signature below certifies that I have read and understand the information contained in the California Student's Right to Cancel and that I have received an exact copy.

Student's Name (print)	Student's Signature	Date	
Advisor's Signature	Date		

Page 9 of 9 Published: 12/1/2022



Bachelor of Science in Business Administration, Plan II

4 years with full-time enrollment 2970 E. Inland Empire Blvd., Ste. 100 Ontario, CA 91764 909-622-8866

www.devry.edu

SCHOOL PERFORMANCE FACT SHEET: Calendar years 2020 & 2021

On-Time Completion Rates (Graduation Rates) (includes data for the two calendar years prior to reporting)

Calendar Year	Number of Students Who Began The Program	Students Available for Graduation	Number of On- Time Graduates	On-Time Completion Rate	
2020	0	0	0	0%	
2021	0	0	0	0%	

		Student's Initials:	Date:	
Initial only a	after you have ha	ad sufficient time to	read and understan	d the information.



Job Placement Rates (includes data for the two calendar years prior to reporting)

Calendar Year	Number of Students Who Began Program	Number of Graduates	Graduates Available for Employment	Graduates Employed in the Field	Placement Rate % Employed in the Field
2020	0	0	0	0	0%
2021	0	0	0	0	0%

You may obtain from the institution a list of the employment positions determined to be in the field for which a student received education and training. For undergraduate programs, this information is found within the academic catalog accessible at https://www.devry.edu/d/US Catalog.pdf. For graduate programs, this information is found within the academic catalog accessible at https://www.devry.edu/d/Keller_Catalog.pdf.

Gainfully Employed Categories (includes data for the two calendar years prior to reporting)

Part-Time vs. Full-Time Employment

Calendar Year	Graduates Employed in the Field 20-29 Hours per Week	Graduates Employed in the Field at Least 30 Hours Per Week	Total Graduates Employed in the Field
2020	0	0	0
2021	0	0	0

Single Position vs. Concurrent Aggregated Position

Calendar Year	Graduates Employed in the Field in a Single Position	Graduates Employed in the Field in Concurrent Aggregated Positions	Total Graduates Employed in the Field
2020	0	0	0
2021	0	0	0



Self-Employed / Freelance Positions

Calendar Year	Graduates Employed who are Self-Employed or Working Freelance	Total Graduates Employed in the Field		
2020	0	0		
2021	0	0		

Institutional Employment

Calendar Year	Graduates Employed in the Field who are Employed by the Institution, an Employer owned by the Institution, or an employer who Shares Ownership with the Institution.	Total Graduates Employed in the Field
2020	0	0
2021	0	0

	Student's Initials:	Date:	
--	---------------------	-------	--

Initial only after you have had sufficient time to read and understand the information.

License Examination Passage Rates (includes data for the two calendar years prior to reporting)

This program does not prepare students for a state licensure examination or this information is not available.

Calendar Year	Number of Graduates	Number of Students Taking Exam	Number Who Passed Exam	Number Who Failed Exam	Passage Rate
2020	n/a	n/a	n/a	n/a	n/a
2021	n/a	n/a	n/a	n/a	n/a

				Student	t's Initia	ls:			Date	:		
 _	_	_	_		_		_	_	_			_

Initial only after you have had sufficient time to read and understand the information.



Salary and Wage Information (includes data for the two calendar years prior to reporting)

Annual Salary and Wages Reported for Graduates Employed in the Field

Calendar Year	Graduates Available for Employment	Graduates Employed in Field
2020	0	0
2021	0	0

Calendar Year	\$20,001 - \$25,000	\$25,001 - \$30,000	\$30,001 - \$35,000	\$35,001 - \$40,000	\$40,001 - \$45,000	\$45,001 - \$50,000	No Salary Information Reported
2020	0	0	0	0	0	0	0
2021	0	0	0	0	0	0	0

A list of sources used to substantiate salary disclosures is available from the school. To obtain this information, please contact a local student support advisor.

Student's Initials:	Date:	

Initial only after you have had sufficient time to read and understand the information.

Cost of Educational Program

Total charges for the program for students completing on time in 2020: \$68,806 Total charges may be higher for students that do not complete on time.

Total charges for the program for students completing on time in 2021: \$68,806 Total charges may be higher for students that do not complete on time.

Studer	nt's Initials:	Date:
		•

Initial only after you have had sufficient time to read and understand the information.

Page 4 of 9 Published: 12/1/2022



Federal Student Loan Debt

Calendar Year(s)	Most recent three year cohort default rate, as reported by the United States Department of Education.1	The percentage of enrolled students in 2020/21 receiving federal student loans to pay for this program.	The percentage of graduates in 2020/21 who took out federal student loans to pay for this program.	The average amount of federal student loan debt of 2020/21 graduates who took out federal student loans at this institution.
2020	8.6%	7.7%	24.3%	\$35,552.42
2021	2.3%	0%	0%	\$0

¹The percentage of students who defaulted on their federal student loans is called the Cohort Default Rate (CDR). It shows the percentage of this school's students who were more than 270 days (9 months) behind on their federal student loans within three years of when the first payment was due. This is the most recent CDR reported by the U.S. Department of Education.

Student's Initials: Date:	
---------------------------	--

Initial only after you have had sufficient time to read and understand the information.

Page 5 of 9 Published: 12/1/2022





This fact sheet is filed with the Bureau for Private Postsecondary Education. Regardless of any information you may have relating to completion rates, placement rates, starting salaries, or license exam passage rates, this fact sheet contains the information as calculated pursuant to state law.

Any questions a student may have regarding this fact sheet that have not been satisfactorily answered by the institution may be directed to the Bureau for Private Postsecondary Education at 1747 North Market, Suite 225, Sacramento, CA 95834, www.bppe.ca.gov, toll-free telephone number (888) 370-7589 or by fax (916) 263-1897.

School Performance Fact Sheet was reviewed and discussed with a school official prior to signing a enrollment agreement.				
Student's Name (print)				
Student's Signature				
Advisor's Signature	 			

My signature below certifies that I have read and understand this School Performance Fact Sheet. The



Definitions

- "Number of Students Who Began the Program" means the number of students who began a program who were scheduled to complete the program within 100% of the published program length within the reporting calendar year and excludes all students who cancelled during the cancellation period.
- "Students Available for Graduation" is the number of students who began the program minus the number of students who have died, been incarcerated, or been called to active military duty.
- "Number of On-time Graduates" is the number of students who completed the program within 100% of the published program length within the reporting calendar year.
- "On-time Completion Rate" is the number of on-time graduates divided by the number of students available for graduation.
- "150% Graduates" is the number of students who completed the program within 150% of the program length (includes on-time graduates).
- "150% Completion Rate" is the number of students who completed the program in the reported calendar year within 150% of the published program length, including on-time graduates, divided by the number of students available for graduation.
- "Graduates Available for Employment" means the number of graduates minus the number of graduates unavailable for employment.
- "Graduates Unavailable for Employment" means the graduates who, after graduation, die, become incarcerated, are called to active military duty, are international students that leave the United States or do not have a visa allowing employment in the United States, or are continuing their education in an accredited or bureau-approved postsecondary institution.
- "Graduates Employed in the Field" means graduates who beginning within six months after a student completes the applicable educational program are gainfully employed, whose employment has been reported, and for whom the institution has documented verification of employment. For occupations for which the state requires passing an examination, the six month period begins after the announcement of the examination results for the first examination available after a student completes an applicable educational program.



- "Placement Rate Employed in the Field" is calculated by dividing the number of graduates gainfully employed in the field by the number of graduates available for employment.
- "Number of Graduates Taking Exam" is the number of graduates who took the first available exam in the reported calendar year.
- "First Available Exam Date" is the date for the first available exam after a student completed a program.
- "Passage Rate" is calculated by dividing the number of graduates who passed the exam by the number of graduates who took the reported licensing exam.
- "Number Who Passed First Available Exam" is the number of graduates who took and passed the first available licensing exam after completing the program.
- "Salary" is as reported by graduate or graduate's employer.
- "No Salary Information Reported" is the number of graduates for whom, after making reasonable attempts, the school was not able to obtain salary information.
- "n/a" indicates that information is not available because either the program is too new or the information is not applicable to the program.

Page 8 of 9 Published: 12/1/2022



STATE OF CALIFORNIA STUDENT'S RIGHT TO CANCEL

A signed and dated copy of right to cancel must be attached to the enrollment agreement/graduate registration form of every California resident enrolling at DeVry University.

The Bureau for Private Postsecondary Education (BPPE) requires a full refund will be made to any student who cancels the enrollment agreement and obtains a refund of charges paid through attendance at the first class session, or the seventh day after enrollment, whichever is later.

DeVry's California Buyer's Right to Cancel policy allows students to cancel their enrollment agreement at any time prior to midnight of the tenth business day after signing an enrollment agreement, or through attendance at the first class session, whichever is later, for a return of all monies paid. The application fee will be refunded within 10 business days. To cancel enrollment, submit a signed and dated notice stating the applicant no longer wishes to enroll with the applicant's name and address (required to process the cancellation) to:

By mail:

DeVry University 1200 East Diehl Road Naperville, IL 60563 Attn: Customer Service

By fax: 630-574-1968

By email: DVUApplicationCancellations@devry.edu

My signature below certifies that I have read and understand the information contained in the California Student's Right to Cancel and that I have received an exact copy.

Student's Name (print)	Student's Signature	Date	
Advisor's Signature	Date		

Page 9 of 9 Published: 12/1/2022



Bachelor of Science in Healthcare Administration

4 years with full-time enrollment 2970 E. Inland Empire Blvd., Ste. 100 Ontario, CA 91764 909-622-8866

www.devry.edu

SCHOOL PERFORMANCE FACT SHEET: Calendar years 2020 & 2021

On-Time Completion Rates (Graduation Rates) (includes data for the two calendar years prior to reporting)

Calendar Year	Number of Students Who Began The Program	Students Available for Graduation	Number of On- Time Graduates	On-Time Completion Rate
2020	22	22	3	13.6%
2021	2	2	2	100%

			Student's Initial	s:	Date:	
Initial only	after	you have had	sufficient time t	o read and und	derstand	the information.



Job Placement Rates (includes data for the two calendar years prior to reporting)

Calendar Year	Number of Students Who Began Program	Number of Graduates	Graduates Available for Employment	Graduates Employed in the Field	Placement Rate % Employed in the Field
2020	22	3	3	0	0%
2021	2	2	2	0	0%

You may obtain from the institution a list of the employment positions determined to be in the field for which a student received education and training. For undergraduate programs, this information is found within the academic catalog accessible at https://www.devry.edu/d/US Catalog.pdf. For graduate programs, this information is found within the academic catalog accessible at https://www.devry.edu/d/Keller_Catalog.pdf.

Gainfully Employed Categories (includes data for the two calendar years prior to reporting)

Part-Time vs. Full-Time Employment

Calendar Year	Graduates Employed in the Field 20-29 Hours per Week	Graduates Employed in the Field at Least 30 Hours Per Week	Total Graduates Employed in the Field
2020	0	0	0
2021	0	0	0

Single Position vs. Concurrent Aggregated Position

Calendar Year	Graduates Employed in the Field in a Single Position	Graduates Employed in the Field in Concurrent Aggregated Positions	Total Graduates Employed in the Field
2020	0	0	0
2021	0	0	0



Self-Employed / Freelance Positions

Calendar Year	Graduates Employed who are Self-Employed or Working Freelance	Total Graduates Employed in the Field
2020	0	0
2021	0	0

Institutional Employment

Calendar Year	Graduates Employed in the Field who are Employed by the Institution, an Employer owned by the Institution, or an employer who Shares Ownership with the Institution.	Total Graduates Employed in the Field
2020	0	0
2021	0	0

	Student's Initials:	Date:	
--	---------------------	-------	--

Initial only after you have had sufficient time to read and understand the information.

License Examination Passage Rates (includes data for the two calendar years prior to reporting)

This program does not prepare students for a state licensure examination or this information is not available.

Calendar Year	Number of Graduates	Number of Students Taking Exam	Number Who Passed Exam	Number Who Failed Exam	Passage Rate
2020	n/a	n/a	n/a	n/a	n/a
2021	n/a	n/a	n/a	n/a	n/a

				Student	t's Initia	ls:			Date	:		
 _	_	_	_		_		_	_	_			_

Initial only after you have had sufficient time to read and understand the information.



Salary and Wage Information (includes data for the two calendar years prior to reporting)

Annual Salary and Wages Reported for Graduates Employed in the Field

Calendar Year	Graduates Available for Employment	Graduates Employed in Field
2020	3	0
2021	2	0

Calendar Year	\$20,001 - \$25,000	\$25,001 - \$30,000	\$30,001 - \$35,000	\$35,001 - \$40,000	\$40,001 - \$45,000	\$45,001 - \$50,000	No Salary Information Reported
2020	0	0	0	0	0	0	3
2021	0	0	0	0	0	0	2

A list of sources used to substantiate salary disclosures is available from the school. To obtain this information, please contact a local student support advisor.

	Student's Initials:	Date:
Initial only a	fter you have had sufficient time to read	and understand the information.
Cost of Educational Progra	am	
Total charges for the program f	for students completing on time in 2020: \$	669,834
Total charges may be higher fo	r students that do not complete on time.	

Total charges for the program for students completing on time in 2021: \$69,834 Total charges may be higher for students that do not complete on time.

				S	tuc	lent	's Init	ials:			Da	te:				
 _	_	_	_	_		_	_		_	_				_		

Initial only after you have had sufficient time to read and understand the information.

Page 4 of 9 Published: 12/1/2022



Federal Student Loan Debt

Calendar Year(s)	Most recent three year cohort default rate, as reported by the United States Department of Education.1	The percentage of enrolled students in 2020/21 receiving federal student loans to pay for this program.	The percentage of graduates in 2020/21 who took out federal student loans to pay for this program.	The average amount of federal student loan debt of 2020/21 graduates who took out federal student loans at this institution.
2020	8.6%	13.6%	33.3%	\$36,152.67
2021	2.3%	0%	0%	\$0

¹The percentage of students who defaulted on their federal student loans is called the Cohort Default Rate (CDR). It shows the percentage of this school's students who were more than 270 days (9 months) behind on their federal student loans within three years of when the first payment was due. This is the most recent CDR reported by the U.S. Department of Education.

Student's Initials: Date:	
---------------------------	--

Initial only after you have had sufficient time to read and understand the information.

Page 5 of 9 Published: 12/1/2022





This fact sheet is filed with the Bureau for Private Postsecondary Education. Regardless of any information you may have relating to completion rates, placement rates, starting salaries, or license exam passage rates, this fact sheet contains the information as calculated pursuant to state law.

Any questions a student may have regarding this fact sheet that have not been satisfactorily answered by the institution may be directed to the Bureau for Private Postsecondary Education at 1747 North Market, Suite 225, Sacramento, CA 95834, www.bppe.ca.gov, toll-free telephone number (888) 370-7589 or by fax (916) 263-1897.

School Performance Fact Sheet was reviewe enrollment agreement.	d and discussed with a school official prior to signing an
Student's Name (print)	
Student's Signature	
Advisor's Signature	

My signature below certifies that I have read and understand this School Performance Fact Sheet. The



Definitions

- "Number of Students Who Began the Program" means the number of students who began a program who were scheduled to complete the program within 100% of the published program length within the reporting calendar year and excludes all students who cancelled during the cancellation period.
- "Students Available for Graduation" is the number of students who began the program minus the number of students who have died, been incarcerated, or been called to active military duty.
- "Number of On-time Graduates" is the number of students who completed the program within 100% of the published program length within the reporting calendar year.
- "On-time Completion Rate" is the number of on-time graduates divided by the number of students available for graduation.
- "150% Graduates" is the number of students who completed the program within 150% of the program length (includes on-time graduates).
- "150% Completion Rate" is the number of students who completed the program in the reported calendar year within 150% of the published program length, including on-time graduates, divided by the number of students available for graduation.
- "Graduates Available for Employment" means the number of graduates minus the number of graduates unavailable for employment.
- "Graduates Unavailable for Employment" means the graduates who, after graduation, die, become incarcerated, are called to active military duty, are international students that leave the United States or do not have a visa allowing employment in the United States, or are continuing their education in an accredited or bureau-approved postsecondary institution.
- "Graduates Employed in the Field" means graduates who beginning within six months after a student completes the applicable educational program are gainfully employed, whose employment has been reported, and for whom the institution has documented verification of employment. For occupations for which the state requires passing an examination, the six month period begins after the announcement of the examination results for the first examination available after a student completes an applicable educational program.



- "Placement Rate Employed in the Field" is calculated by dividing the number of graduates gainfully employed in the field by the number of graduates available for employment.
- "Number of Graduates Taking Exam" is the number of graduates who took the first available exam in the reported calendar year.
- "First Available Exam Date" is the date for the first available exam after a student completed a program.
- "Passage Rate" is calculated by dividing the number of graduates who passed the exam by the number of graduates who took the reported licensing exam.
- "Number Who Passed First Available Exam" is the number of graduates who took and passed the first available licensing exam after completing the program.
- "Salary" is as reported by graduate or graduate's employer.
- "No Salary Information Reported" is the number of graduates for whom, after making reasonable attempts, the school was not able to obtain salary information.
- "n/a" indicates that information is not available because either the program is too new or the information is not applicable to the program.

Page 8 of 9 Published: 12/1/2022



STATE OF CALIFORNIA STUDENT'S RIGHT TO CANCEL

A signed and dated copy of right to cancel must be attached to the enrollment agreement/graduate registration form of every California resident enrolling at DeVry University.

The Bureau for Private Postsecondary Education (BPPE) requires a full refund will be made to any student who cancels the enrollment agreement and obtains a refund of charges paid through attendance at the first class session, or the seventh day after enrollment, whichever is later.

DeVry's California Buyer's Right to Cancel policy allows students to cancel their enrollment agreement at any time prior to midnight of the tenth business day after signing an enrollment agreement, or through attendance at the first class session, whichever is later, for a return of all monies paid. The application fee will be refunded within 10 business days. To cancel enrollment, submit a signed and dated notice stating the applicant no longer wishes to enroll with the applicant's name and address (required to process the cancellation) to:

By mail:

DeVry University 1200 East Diehl Road Naperville, IL 60563 Attn: Customer Service

By fax: 630-574-1968

By email: DVUApplicationCancellations@devry.edu

My signature below certifies that I have read and understand the information contained in the California Student's Right to Cancel and that I have received an exact copy.

Student's Name (print)	Student's Signature	Date	
Advisor's Signature	Date		

Page 9 of 9 Published: 12/1/2022



Bachelor of Science in Justice Administration

4 years with full-time enrollment 2970 E. Inland Empire Blvd., Ste. 100 Ontario, CA 91764 909-622-8866

www.devry.edu

SCHOOL PERFORMANCE FACT SHEET: Calendar years 2020 & 2021

On-Time Completion Rates (Graduation Rates) (includes data for the two calendar years prior to reporting)

Calendar Year	Number of Students Who Began The Program	Students Available for Graduation	Number of On- Time Graduates	On-Time Completion Rate	
2020	71	71	7	9.9%	
2021	3	3	3	100%	

			Student's Initial	s:	Date:	
Initial only	after	you have had	sufficient time t	o read and und	derstand	the information.



Job Placement Rates (includes data for the two calendar years prior to reporting)

Calendar Year	Number of Students Who Began Program	Number of Graduates	Graduates Available for Employment	Graduates Employed in the Field	Placement Rate % Employed in the Field
2020	71	7	7	0	0%
2021	3	3	3	0	0%

You may obtain from the institution a list of the employment positions determined to be in the field for which a student received education and training. For undergraduate programs, this information is found within the academic catalog accessible at https://www.devry.edu/d/US. For graduate programs, this information is found within the academic catalog accessible at https://www.devry.edu/d/Keller_Catalog.pdf.

Gainfully Employed Categories (includes data for the two calendar years prior to reporting)

Part-Time vs. Full-Time Employment

Calendar Year	Graduates Employed in the Field 20-29 Hours per Week	Graduates Employed in the Field at Least 30 Hours Per Week	Total Graduates Employed in the Field
2020	0	0	0
2021	0	0	0

Single Position vs. Concurrent Aggregated Position

Calendar Year	Graduates Employed in the Field in a Single Position	Graduates Employed in the Field in Concurrent Aggregated Positions	Total Graduates Employed in the Field
2020	0	0	0
2021	0	0	0



Self-Employed / Freelance Positions

Calendar Year	Graduates Employed who are Self-Employed or Working Freelance	Total Graduates Employed in the Field
2020	0	0
2021	0	0

Institutional Employment

Calendar Year	Graduates Employed in the Field who are Employed by the Institution, an Employer owned by the Institution, or an employer who Shares Ownership with the Institution.	Total Graduates Employed in the Field
2020	0	0
2021	0	0

	Student's Initials:	Date:	
--	---------------------	-------	--

Initial only after you have had sufficient time to read and understand the information.

License Examination Passage Rates (includes data for the two calendar years prior to reporting)

This program does not prepare students for a state licensure examination or this information is not available.

Calendar Year	Number of Graduates	Number of Students Taking Exam	Number Who Passed Exam	Number Who Failed Exam	Passage Rate
2020	n/a	n/a	n/a	n/a	n/a
2021	n/a	n/a	n/a	n/a	n/a

				Student	t's Initia	ls:			Date	:		
 _	_	_	_		_		_	_	_			_

Initial only after you have had sufficient time to read and understand the information.



Salary and Wage Information (includes data for the two calendar years prior to reporting)

Annual Salary and Wages Reported for Graduates Employed in the Field

Calendar Year	Graduates Available for Employment	Graduates Employed in Field
2020	7	0
2021	3	0

Calendar Year	\$20,001 - \$25,000	\$25,001 - \$30,000	\$30,001 - \$35,000	\$35,001 - \$40,000	\$40,001 - \$45,000	\$45,001 - \$50,000	No Salary Information Reported
2020	0	0	0	0	0	0	7
2021	0	0	0	0	0	0	3

A list of sources used to substantiate salary disclosures is available from the school. To obtain this information, please contact a local student support advisor.

	Student's Initials:	Date:	
Initial only after you hav	re had sufficient time to read a	nd understand the in	formation.
st of Educational Program			

Cost o

Total charges for the program for students completing on time in 2020: \$68,978 Total charges may be higher for students that do not complete on time.

Total charges for the program for students completing on time in 2021: \$68,978 Total charges may be higher for students that do not complete on time.

Stu	dent's Initials:	Date:

Initial only after you have had sufficient time to read and understand the information.

Page 4 of 9 Published: 12/1/2022



Federal Student Loan Debt

Calendar Year(s)	Most recent three year cohort default rate, as reported by the United States Department of Education.1	The percentage of enrolled students in 2020/21 receiving federal student loans to pay for this program.	The percentage of graduates in 2020/21 who took out federal student loans to pay for this program.	The average amount of federal student loan debt of 2020/21 graduates who took out federal student loans at this institution.
2020	8.6%	9.9%	71.4%	\$29,453.43
2021	2.3%	100%	100%	\$102,367

¹The percentage of students who defaulted on their federal student loans is called the Cohort Default Rate (CDR). It shows the percentage of this school's students who were more than 270 days (9 months) behind on their federal student loans within three years of when the first payment was due. This is the most recent CDR reported by the U.S. Department of Education.

Student's Initials:	Date:	
---------------------	-------	--

Initial only after you have had sufficient time to read and understand the information.

Page 5 of 9 Published: 12/1/2022





This fact sheet is filed with the Bureau for Private Postsecondary Education. Regardless of any information you may have relating to completion rates, placement rates, starting salaries, or license exam passage rates, this fact sheet contains the information as calculated pursuant to state law.

Any questions a student may have regarding this fact sheet that have not been satisfactorily answered by the institution may be directed to the Bureau for Private Postsecondary Education at 1747 North Market, Suite 225, Sacramento, CA 95834, www.bppe.ca.gov, toll-free telephone number (888) 370-7589 or by fax (916) 263-1897.

School Performance Fact Sheet was reviewed and discussed with a school official prior to signing ar enrollment agreement.				
Student's Name (print)				
Student's Signature				
Advisor's Signature	 			

My signature below certifies that I have read and understand this School Performance Fact Sheet. The



Definitions

- "Number of Students Who Began the Program" means the number of students who began a program who were scheduled to complete the program within 100% of the published program length within the reporting calendar year and excludes all students who cancelled during the cancellation period.
- "Students Available for Graduation" is the number of students who began the program minus the number of students who have died, been incarcerated, or been called to active military duty.
- "Number of On-time Graduates" is the number of students who completed the program within 100% of the published program length within the reporting calendar year.
- "On-time Completion Rate" is the number of on-time graduates divided by the number of students available for graduation.
- "150% Graduates" is the number of students who completed the program within 150% of the program length (includes on-time graduates).
- "150% Completion Rate" is the number of students who completed the program in the reported calendar year within 150% of the published program length, including on-time graduates, divided by the number of students available for graduation.
- "Graduates Available for Employment" means the number of graduates minus the number of graduates unavailable for employment.
- "Graduates Unavailable for Employment" means the graduates who, after graduation, die, become incarcerated, are called to active military duty, are international students that leave the United States or do not have a visa allowing employment in the United States, or are continuing their education in an accredited or bureau-approved postsecondary institution.
- "Graduates Employed in the Field" means graduates who beginning within six months after a student completes the applicable educational program are gainfully employed, whose employment has been reported, and for whom the institution has documented verification of employment. For occupations for which the state requires passing an examination, the six month period begins after the announcement of the examination results for the first examination available after a student completes an applicable educational program.



- "Placement Rate Employed in the Field" is calculated by dividing the number of graduates gainfully employed in the field by the number of graduates available for employment.
- "Number of Graduates Taking Exam" is the number of graduates who took the first available exam in the reported calendar year.
- "First Available Exam Date" is the date for the first available exam after a student completed a program.
- "Passage Rate" is calculated by dividing the number of graduates who passed the exam by the number of graduates who took the reported licensing exam.
- "Number Who Passed First Available Exam" is the number of graduates who took and passed the first available licensing exam after completing the program.
- "Salary" is as reported by graduate or graduate's employer.
- "No Salary Information Reported" is the number of graduates for whom, after making reasonable attempts, the school was not able to obtain salary information.
- "n/a" indicates that information is not available because either the program is too new or the information is not applicable to the program.

Page 8 of 9 Published: 12/1/2022



STATE OF CALIFORNIA STUDENT'S RIGHT TO CANCEL

A signed and dated copy of right to cancel must be attached to the enrollment agreement/graduate registration form of every California resident enrolling at DeVry University.

The Bureau for Private Postsecondary Education (BPPE) requires a full refund will be made to any student who cancels the enrollment agreement and obtains a refund of charges paid through attendance at the first class session, or the seventh day after enrollment, whichever is later.

DeVry's California Buyer's Right to Cancel policy allows students to cancel their enrollment agreement at any time prior to midnight of the tenth business day after signing an enrollment agreement, or through attendance at the first class session, whichever is later, for a return of all monies paid. The application fee will be refunded within 10 business days. To cancel enrollment, submit a signed and dated notice stating the applicant no longer wishes to enroll with the applicant's name and address (required to process the cancellation) to:

By mail:

DeVry University 1200 East Diehl Road Naperville, IL 60563 Attn: Customer Service

By fax: 630-574-1968

By email: DVUApplicationCancellations@devry.edu

My signature below certifies that I have read and understand the information contained in the California Student's Right to Cancel and that I have received an exact copy.

Student's Name (print)	Student's Signature	Date	
Advisor's Signature	Date		

Page 9 of 9 Published: 12/1/2022



Bachelor of Science in Management

4 years with full-time enrollment 2970 E. Inland Empire Blvd., Ste. 100 Ontario, CA 91764 909-622-8866

www.devry.edu

SCHOOL PERFORMANCE FACT SHEET: Calendar years 2020 & 2021

On-Time Completion Rates (Graduation Rates) (includes data for the two calendar years prior to reporting)

Calendar Year	Number of Students Who Began The Program	Students Available for Graduation	Number of On- Time Graduates	On-Time Completion Rate
2020	23	23	6	26.1%
2021	0	0	0	0%

	Student's Initials:	Date:	
Initial only afte	r you have had sufficient time to	read and understan	d the information.



Job Placement Rates (includes data for the two calendar years prior to reporting)

Calendar Year	Number of Students Who Began Program	Number of Graduates	Graduates Available for Employment	Graduates Employed in the Field	Placement Rate % Employed in the Field
2020	23	6	6	0	0%
2021	0	0	0	0	0%

You may obtain from the institution a list of the employment positions determined to be in the field for which a student received education and training. For undergraduate programs, this information is found within the academic catalog accessible at https://www.devry.edu/d/US Catalog.pdf. For graduate programs, this information is found within the academic catalog accessible at https://www.devry.edu/d/Keller_Catalog.pdf.

Gainfully Employed Categories (includes data for the two calendar years prior to reporting)

Part-Time vs. Full-Time Employment

Calendar Year	Graduates Employed in the Field 20-29 Hours per Week	Graduates Employed in the Field at Least 30 Hours Per Week	Total Graduates Employed in the Field
2020	0	0	0
2021	0	0	0

Single Position vs. Concurrent Aggregated Position

Calendar Year	Graduates Employed in the Field in a Single Position	Graduates Employed in the Field in Concurrent Aggregated Positions	Total Graduates Employed in the Field
2020	0	0	0
2021	0	0	0



Self-Employed / Freelance Positions

Calendar Year	Graduates Employed who are Self-Employed or Working Freelance	Total Graduates Employed in the Field
2020	0	0
2021	0	0

Institutional Employment

Calendar Year	Graduates Employed in the Field who are Employed by the Institution, an Employer owned by the Institution, or an employer who Shares Ownership with the Institution.	Total Graduates Employed in the Field
2020	0	0
2021	0	0

Stadent Similars. Date.	Student's Initials:	Date:	
-------------------------	---------------------	-------	--

Initial only after you have had sufficient time to read and understand the information.

License Examination Passage Rates (includes data for the two calendar years prior to reporting)

This program does not prepare students for a state licensure examination or this information is not available.

Calendar Year	Number of Graduates	Number of Students Taking Exam	Number Who Passed Exam	Number Who Failed Exam	Passage Rate
2020	n/a	n/a	n/a	n/a	n/a
2021	n/a	n/a	n/a	n/a	n/a

			Student's Initia	als:	Date:	
Initial only	after y	you have had	sufficient time	to read and	understand	the information.

, ,



Salary and Wage Information (includes data for the two calendar years prior to reporting)

Annual Salary and Wages Reported for Graduates Employed in the Field

Calendar Year	Graduates Available for Employment	Graduates Employed in Field
2020	6	0
2021	0	0

Calendar Year	\$20,001 - \$25,000	\$25,001 - \$30,000	\$30,001 - \$35,000	\$35,001 - \$40,000	\$40,001 - \$45,000	\$45,001 - \$50,000	No Salary Information Reported
2020	0	0	0	0	0	0	6
2021	0	0	0	0	0	0	0

A list of sources used to substantiate salary disclosures is available from the school. To obtain this information, please contact a local student support advisor.

Student's Initials:	D	ate:
	<u> </u>	

Initial only after you have had sufficient time to read and understand the information.

Cost of Educational Program

Total charges for the program for students completing on time in 2020: \$68,978 Total charges may be higher for students that do not complete on time.

Total charges for the program for students completing on time in 2021: \$68,978 Total charges may be higher for students that do not complete on time.

Initial only after you have had sufficient time to read and understand the information.

Page 4 of 9 Published: 12/1/2022



Federal Student Loan Debt

Calendar Year(s)	Most recent three year cohort default rate, as reported by the United States Department of Education.1	The percentage of enrolled students in 2020/21 receiving federal student loans to pay for this program.	The percentage of graduates in 2020/21 who took out federal student loans to pay for this program.	The average amount of federal student loan debt of 2020/21 graduates who took out federal student loans at this institution.
2020	8.6%	8.7%	33.3%	\$25,076.50
2021	2.3%	0%	0%	\$0

¹The percentage of students who defaulted on their federal student loans is called the Cohort Default Rate (CDR). It shows the percentage of this school's students who were more than 270 days (9 months) behind on their federal student loans within three years of when the first payment was due. This is the most recent CDR reported by the U.S. Department of Education.

Student's Initials: _	Date:	
-		

Initial only after you have had sufficient time to read and understand the information.

Page 5 of 9 Published: 12/1/2022





This fact sheet is filed with the Bureau for Private Postsecondary Education. Regardless of any information you may have relating to completion rates, placement rates, starting salaries, or license exam passage rates, this fact sheet contains the information as calculated pursuant to state law.

Any questions a student may have regarding this fact sheet that have not been satisfactorily answered by the institution may be directed to the Bureau for Private Postsecondary Education at 1747 North Market, Suite 225, Sacramento, CA 95834, www.bppe.ca.gov, toll-free telephone number (888) 370-7589 or by fax (916) 263-1897.

School Performance Fact Sheet was reviewe enrollment agreement.	d and discussed with a school official prior to signing an
Student's Name (print)	
Student's Signature	
Advisor's Signature	

My signature below certifies that I have read and understand this School Performance Fact Sheet. The



Definitions

- "Number of Students Who Began the Program" means the number of students who began a program who were scheduled to complete the program within 100% of the published program length within the reporting calendar year and excludes all students who cancelled during the cancellation period.
- "Students Available for Graduation" is the number of students who began the program minus the number of students who have died, been incarcerated, or been called to active military duty.
- "Number of On-time Graduates" is the number of students who completed the program within 100% of the published program length within the reporting calendar year.
- "On-time Completion Rate" is the number of on-time graduates divided by the number of students available for graduation.
- "150% Graduates" is the number of students who completed the program within 150% of the program length (includes on-time graduates).
- "150% Completion Rate" is the number of students who completed the program in the reported calendar year within 150% of the published program length, including on-time graduates, divided by the number of students available for graduation.
- "Graduates Available for Employment" means the number of graduates minus the number of graduates unavailable for employment.
- "Graduates Unavailable for Employment" means the graduates who, after graduation, die, become incarcerated, are called to active military duty, are international students that leave the United States or do not have a visa allowing employment in the United States, or are continuing their education in an accredited or bureau-approved postsecondary institution.
- "Graduates Employed in the Field" means graduates who beginning within six months after a student completes the applicable educational program are gainfully employed, whose employment has been reported, and for whom the institution has documented verification of employment. For occupations for which the state requires passing an examination, the six month period begins after the announcement of the examination results for the first examination available after a student completes an applicable educational program.



- "Placement Rate Employed in the Field" is calculated by dividing the number of graduates gainfully employed in the field by the number of graduates available for employment.
- "Number of Graduates Taking Exam" is the number of graduates who took the first available exam in the reported calendar year.
- "First Available Exam Date" is the date for the first available exam after a student completed a program.
- "Passage Rate" is calculated by dividing the number of graduates who passed the exam by the number of graduates who took the reported licensing exam.
- "Number Who Passed First Available Exam" is the number of graduates who took and passed the first available licensing exam after completing the program.
- "Salary" is as reported by graduate or graduate's employer.
- "No Salary Information Reported" is the number of graduates for whom, after making reasonable attempts, the school was not able to obtain salary information.
- "n/a" indicates that information is not available because either the program is too new or the information is not applicable to the program.

Page 8 of 9 Published: 12/1/2022



STATE OF CALIFORNIA STUDENT'S RIGHT TO CANCEL

A signed and dated copy of right to cancel must be attached to the enrollment agreement/graduate registration form of every California resident enrolling at DeVry University.

The Bureau for Private Postsecondary Education (BPPE) requires a full refund will be made to any student who cancels the enrollment agreement and obtains a refund of charges paid through attendance at the first class session, or the seventh day after enrollment, whichever is later.

DeVry's California Buyer's Right to Cancel policy allows students to cancel their enrollment agreement at any time prior to midnight of the tenth business day after signing an enrollment agreement, or through attendance at the first class session, whichever is later, for a return of all monies paid. The application fee will be refunded within 10 business days. To cancel enrollment, submit a signed and dated notice stating the applicant no longer wishes to enroll with the applicant's name and address (required to process the cancellation) to:

By mail:

DeVry University 1200 East Diehl Road Naperville, IL 60563 Attn: Customer Service

By fax: 630-574-1968

By email: DVUApplicationCancellations@devry.edu

My signature below certifies that I have read and understand the information contained in the California Student's Right to Cancel and that I have received an exact copy.

Student's Name (print)	Student's Signature	Date	
Advisor's Signature	Date		

Page 9 of 9 Published: 12/1/2022



Bachelor of Science in Technical Management

4 years with full-time enrollment 2970 E. Inland Empire Blvd., Ste. 100 Ontario, CA 91764 909-622-8866

www.devry.edu

SCHOOL PERFORMANCE FACT SHEET: Calendar years 2020 & 2021

On-Time Completion Rates (Graduation Rates) (includes data for the two calendar years prior to reporting)

Calendar Year	Number of Students Who Began The Program	Students Available for Graduation	Number of On- Time Graduates	On-Time Completion Rate
2020	176	174	71	40.8%
2021	26	26	26	100%

Student's Initials:_	Date:	
land, after the base had sufficient time to		-l +l : f +:

Initial only after you have had sufficient time to read and understand the information.



Job Placement Rates (includes data for the two calendar years prior to reporting)

Calendar Year	Number of Students Who Began Program	Number of Graduates	Graduates Available for Employment	Graduates Employed in the Field	Placement Rate % Employed in the Field
2020	176	71	71	0	0%
2021	26	26	26	0	0%

You may obtain from the institution a list of the employment positions determined to be in the field for which a student received education and training. For undergraduate programs, this information is found within the academic catalog accessible at https://www.devry.edu/d/US Catalog.pdf. For graduate programs, this information is found within the academic catalog accessible at https://www.devry.edu/d/Keller_Catalog.pdf.

Gainfully Employed Categories (includes data for the two calendar years prior to reporting)

Part-Time vs. Full-Time Employment

Calendar Year	Graduates Employed in the Field 20-29 Hours per Week	Graduates Employed in the Field at Least 30 Hours Per Week	Total Graduates Employed in the Field
2020	0	0	0
2021	0	0	0

Single Position vs. Concurrent Aggregated Position

Calendar Year	Graduates Employed in the Field in a Single Position	Graduates Employed in the Field in Concurrent Aggregated Positions	Total Graduates Employed in the Field
2020	0	0	0
2021	0	0	0



Self-Employed / Freelance Positions

Calendar Year	Graduates Employed who are Self-Employed or Working Freelance	Total Graduates Employed in the Field
2020	0	0
2021	0	0

Institutional Employment

Calendar Year	Graduates Employed in the Field who are Employed by the Institution, an Employer owned by the Institution, or an employer who Shares Ownership with the Institution.	Total Graduates Employed in the Field
2020	0	0
2021	0	0

Stadent Similars. Date.	Student's Initials:	Date:	
-------------------------	---------------------	-------	--

Initial only after you have had sufficient time to read and understand the information.

License Examination Passage Rates (includes data for the two calendar years prior to reporting)

This program does not prepare students for a state licensure examination or this information is not available.

Calendar Year	Number of Graduates	Number of Students Taking Exam	Number Who Passed Exam	Number Who Failed Exam	Passage Rate
2020	n/a	n/a	n/a	n/a	n/a
2021	n/a	n/a	n/a	n/a	n/a

			Student's Initia	als:	Date:	
Initial only	after y	you have had	sufficient time	to read and	understand	the information.

, ,



Salary and Wage Information (includes data for the two calendar years prior to reporting)

Annual Salary and Wages Reported for Graduates Employed in the Field

Calendar Year	Graduates Available for Employment	Graduates Employed in Field
2020	71	0
2021	26	0

Calendar Year	\$20,001 - \$25,000	\$25,001 - \$30,000	\$30,001 - \$35,000	\$35,001 - \$40,000	\$40,001 - \$45,000	\$45,001 - \$50,000	No Salary Information Reported
2020	0	0	0	0	0	0	71
2021	0	0	0	0	0	0	26

A list of sources used to substantiate salary disclosures is available from the school. To obtain this information, please contact a local student support advisor.

Student's Initials:	D	ate:	
-	<u> </u>		

Initial only after you have had sufficient time to read and understand the information.

Cost of Educational Program

Total charges for the program for students completing on time in 2020: \$67,778 Total charges may be higher for students that do not complete on time.

Total charges for the program for students completing on time in 2021: \$67,778 Total charges may be higher for students that do not complete on time.

Student's Initials:Date:	
--------------------------	--

Initial only after you have had sufficient time to read and understand the information.

Page 4 of 9 Published: 12/1/2022



Federal Student Loan Debt

Calendar Year(s)	Most recent three year cohort default rate, as reported by the United States Department of Education.1	The percentage of enrolled students in 2020/21 receiving federal student loans to pay for this program.	The percentage of graduates in 2020/21 who took out federal student loans to pay for this program.	The average amount of federal student loan debt of 2020/21 graduates who took out federal student loans at this institution.
2020	8.6%	8%	14.1%	\$27,113.57
2021	2.3%	65.4%	65.4%	\$100,882.56

¹The percentage of students who defaulted on their federal student loans is called the Cohort Default Rate (CDR). It shows the percentage of this school's students who were more than 270 days (9 months) behind on their federal student loans within three years of when the first payment was due. This is the most recent CDR reported by the U.S. Department of Education.

Initial only after you have had sufficient time to read and understand the information.

Page 5 of 9 Published: 12/1/2022





This fact sheet is filed with the Bureau for Private Postsecondary Education. Regardless of any information you may have relating to completion rates, placement rates, starting salaries, or license exam passage rates, this fact sheet contains the information as calculated pursuant to state law.

Any questions a student may have regarding this fact sheet that have not been satisfactorily answered by the institution may be directed to the Bureau for Private Postsecondary Education at 1747 North Market, Suite 225, Sacramento, CA 95834, www.bppe.ca.gov, toll-free telephone number (888) 370-7589 or by fax (916) 263-1897.

School Performance Fact Sheet was reviewed and discussed with a school official prior to signing an enrollment agreement.				
Student's Name (print)				
Student's Signature				
Advisor's Signature	 			

My signature below certifies that I have read and understand this School Performance Fact Sheet. The



Definitions

- "Number of Students Who Began the Program" means the number of students who began a program who were scheduled to complete the program within 100% of the published program length within the reporting calendar year and excludes all students who cancelled during the cancellation period.
- "Students Available for Graduation" is the number of students who began the program minus the number of students who have died, been incarcerated, or been called to active military duty.
- "Number of On-time Graduates" is the number of students who completed the program within 100% of the published program length within the reporting calendar year.
- "On-time Completion Rate" is the number of on-time graduates divided by the number of students available for graduation.
- "150% Graduates" is the number of students who completed the program within 150% of the program length (includes on-time graduates).
- "150% Completion Rate" is the number of students who completed the program in the reported calendar year within 150% of the published program length, including on-time graduates, divided by the number of students available for graduation.
- "Graduates Available for Employment" means the number of graduates minus the number of graduates unavailable for employment.
- "Graduates Unavailable for Employment" means the graduates who, after graduation, die, become incarcerated, are called to active military duty, are international students that leave the United States or do not have a visa allowing employment in the United States, or are continuing their education in an accredited or bureau-approved postsecondary institution.
- "Graduates Employed in the Field" means graduates who beginning within six months after a student completes the applicable educational program are gainfully employed, whose employment has been reported, and for whom the institution has documented verification of employment. For occupations for which the state requires passing an examination, the six month period begins after the announcement of the examination results for the first examination available after a student completes an applicable educational program.



- "Placement Rate Employed in the Field" is calculated by dividing the number of graduates gainfully employed in the field by the number of graduates available for employment.
- "Number of Graduates Taking Exam" is the number of graduates who took the first available exam in the reported calendar year.
- "First Available Exam Date" is the date for the first available exam after a student completed a program.
- "Passage Rate" is calculated by dividing the number of graduates who passed the exam by the number of graduates who took the reported licensing exam.
- "Number Who Passed First Available Exam" is the number of graduates who took and passed the first available licensing exam after completing the program.
- "Salary" is as reported by graduate or graduate's employer.
- "No Salary Information Reported" is the number of graduates for whom, after making reasonable attempts, the school was not able to obtain salary information.
- "n/a" indicates that information is not available because either the program is too new or the information is not applicable to the program.

Page 8 of 9 Published: 12/1/2022



STATE OF CALIFORNIA STUDENT'S RIGHT TO CANCEL

A signed and dated copy of right to cancel must be attached to the enrollment agreement/graduate registration form of every California resident enrolling at DeVry University.

The Bureau for Private Postsecondary Education (BPPE) requires a full refund will be made to any student who cancels the enrollment agreement and obtains a refund of charges paid through attendance at the first class session, or the seventh day after enrollment, whichever is later.

DeVry's California Buyer's Right to Cancel policy allows students to cancel their enrollment agreement at any time prior to midnight of the tenth business day after signing an enrollment agreement, or through attendance at the first class session, whichever is later, for a return of all monies paid. The application fee will be refunded within 10 business days. To cancel enrollment, submit a signed and dated notice stating the applicant no longer wishes to enroll with the applicant's name and address (required to process the cancellation) to:

By mail:

DeVry University 1200 East Diehl Road Naperville, IL 60563 Attn: Customer Service

By fax: 630-574-1968

By email: DVUApplicationCancellations@devry.edu

My signature below certifies that I have read and understand the information contained in the California Student's Right to Cancel and that I have received an exact copy.

Student's Name (print)	Student's Signature	Date	
Advisor's Signature	Date		

Page 9 of 9 Published: 12/1/2022



Bachelor of Science in Computer Information Systems

4 years with full-time enrollment 2970 E. Inland Empire Blvd., Ste. 100 Ontario, CA 91764 909-622-8866

www.devry.edu

SCHOOL PERFORMANCE FACT SHEET: Calendar years 2020 & 2021

On-Time Completion Rates (Graduation Rates) (includes data for the two calendar years prior to reporting)

Calendar Year	Number of Students Who Began The Program	Students Available for Graduation	Number of On- Time Graduates	On-Time Completion Rate
2020	90	89	13	14.6%
2021	0	0	0	0%

			Student's Initial	s:	Date:	
Initial only	after	you have had	sufficient time t	o read and und	derstand	the information.



Job Placement Rates (includes data for the two calendar years prior to reporting)

Calendar Year	Number of Students Who Began Program	Number of Graduates	Graduates Available for Employment	Graduates Employed in the Field	Placement Rate % Employed in the Field
2020	90	13	13	0	0%
2021	0	0	0	0	0%

You may obtain from the institution a list of the employment positions determined to be in the field for which a student received education and training. For undergraduate programs, this information is found within the academic catalog accessible at https://www.devry.edu/d/US Catalog.pdf. For graduate programs, this information is found within the academic catalog accessible at https://www.devry.edu/d/Keller_Catalog.pdf.

Gainfully Employed Categories (includes data for the two calendar years prior to reporting)

Part-Time vs. Full-Time Employment

Calendar Year	Graduates Employed in the Field 20-29 Hours per Week	Graduates Employed in the Field at Least 30 Hours Per Week	Total Graduates Employed in the Field
2020	0	0	0
2021	0	0	0

Single Position vs. Concurrent Aggregated Position

Calendar Year	Graduates Employed in the Field in a Single Position	Graduates Employed in the Field in Concurrent Aggregated Positions	Total Graduates Employed in the Field
2020	0	0	0
2021	0	0	0



Self-Employed / Freelance Positions

Calendar Year	Graduates Employed who are Self-Employed or Working Freelance	Total Graduates Employed in the Field
2020	0	0
2021	0	0

Institutional Employment

Calendar Year	Graduates Employed in the Field who are Employed by the Institution, an Employer owned by the Institution, or an employer who Shares Ownership with the Institution.	Total Graduates Employed in the Field
2020	0	0
2021	0	0

	Student's Initials:	Date:	
--	---------------------	-------	--

Initial only after you have had sufficient time to read and understand the information.

License Examination Passage Rates (includes data for the two calendar years prior to reporting)

This program does not prepare students for a state licensure examination or this information is not available.

Calendar Year	Number of Graduates	Number of Students Taking Exam	Number Who Passed Exam	Number Who Failed Exam	Passage Rate
2020	n/a	n/a	n/a	n/a	n/a
2021	n/a	n/a	n/a	n/a	n/a

				Student	t's Initia	ls:			Date	:		
 _	_	_	_		_		_	_	_			_

Initial only after you have had sufficient time to read and understand the information.



Salary and Wage Information (includes data for the two calendar years prior to reporting)

Annual Salary and Wages Reported for Graduates Employed in the Field

Calendar Year	Graduates Available for Employment	Graduates Employed in Field
2020	13	0
2021	0	0

Calendar Year	\$20,001 - \$25,000	\$25,001 - \$30,000	\$30,001 - \$35,000	\$35,001 - \$40,000	\$40,001 - \$45,000	\$45,001 - \$50,000	No Salary Information Reported
2020	0	0	0	0	0	0	13
2021	0	0	0	0	0	0	0

A list of sources used to substantiate salary disclosures is available from the school. To obtain this information, please contact a local student support advisor.

Student's Initials:	Dat	e:
	<u> </u>	-

Initial only after you have had sufficient time to read and understand the information.

Cost of Educational Program

Total charges for the program for students completing on time in 2020: \$70,006 Total charges may be higher for students that do not complete on time.

Total charges for the program for students completing on time in 2021: \$70,006 Total charges may be higher for students that do not complete on time.

Initial only after you have had sufficient time to read and understand the information.

Page 4 of 9 Published: 12/1/2022



Federal Student Loan Debt

Calendar Year(s)	Most recent three year cohort default rate, as reported by the United States Department of Education.1	The percentage of enrolled students in 2020/21 receiving federal student loans to pay for this program.	The percentage of graduates in 2020/21 who took out federal student loans to pay for this program.	The average amount of federal student loan debt of 2020/21 graduates who took out federal student loans at this institution.
2020	8.6%	12.2%	38.5%	\$35,043.27
2021	2.3%	0%	0%	\$0

¹The percentage of students who defaulted on their federal student loans is called the Cohort Default Rate (CDR). It shows the percentage of this school's students who were more than 270 days (9 months) behind on their federal student loans within three years of when the first payment was due. This is the most recent CDR reported by the U.S. Department of Education.

Student's Initi	als: Date: _	
	-	

Initial only after you have had sufficient time to read and understand the information.

Page 5 of 9 Published: 12/1/2022





This fact sheet is filed with the Bureau for Private Postsecondary Education. Regardless of any information you may have relating to completion rates, placement rates, starting salaries, or license exam passage rates, this fact sheet contains the information as calculated pursuant to state law.

Any questions a student may have regarding this fact sheet that have not been satisfactorily answered by the institution may be directed to the Bureau for Private Postsecondary Education at 1747 North Market, Suite 225, Sacramento, CA 95834, www.bppe.ca.gov, toll-free telephone number (888) 370-7589 or by fax (916) 263-1897.

School Performance Fact Sheet was reviewe enrollment agreement.	d and discussed with a school official prior to signing an
Student's Name (print)	
Student's Signature	
Advisor's Signature	

My signature below certifies that I have read and understand this School Performance Fact Sheet. The



Definitions

- "Number of Students Who Began the Program" means the number of students who began a program who were scheduled to complete the program within 100% of the published program length within the reporting calendar year and excludes all students who cancelled during the cancellation period.
- "Students Available for Graduation" is the number of students who began the program minus the number of students who have died, been incarcerated, or been called to active military duty.
- "Number of On-time Graduates" is the number of students who completed the program within 100% of the published program length within the reporting calendar year.
- "On-time Completion Rate" is the number of on-time graduates divided by the number of students available for graduation.
- "150% Graduates" is the number of students who completed the program within 150% of the program length (includes on-time graduates).
- "150% Completion Rate" is the number of students who completed the program in the reported calendar year within 150% of the published program length, including on-time graduates, divided by the number of students available for graduation.
- "Graduates Available for Employment" means the number of graduates minus the number of graduates unavailable for employment.
- "Graduates Unavailable for Employment" means the graduates who, after graduation, die, become incarcerated, are called to active military duty, are international students that leave the United States or do not have a visa allowing employment in the United States, or are continuing their education in an accredited or bureau-approved postsecondary institution.
- "Graduates Employed in the Field" means graduates who beginning within six months after a student completes the applicable educational program are gainfully employed, whose employment has been reported, and for whom the institution has documented verification of employment. For occupations for which the state requires passing an examination, the six month period begins after the announcement of the examination results for the first examination available after a student completes an applicable educational program.



- "Placement Rate Employed in the Field" is calculated by dividing the number of graduates gainfully employed in the field by the number of graduates available for employment.
- "Number of Graduates Taking Exam" is the number of graduates who took the first available exam in the reported calendar year.
- "First Available Exam Date" is the date for the first available exam after a student completed a program.
- "Passage Rate" is calculated by dividing the number of graduates who passed the exam by the number of graduates who took the reported licensing exam.
- "Number Who Passed First Available Exam" is the number of graduates who took and passed the first available licensing exam after completing the program.
- "Salary" is as reported by graduate or graduate's employer.
- "No Salary Information Reported" is the number of graduates for whom, after making reasonable attempts, the school was not able to obtain salary information.
- "n/a" indicates that information is not available because either the program is too new or the information is not applicable to the program.

Page 8 of 9 Published: 12/1/2022



STATE OF CALIFORNIA STUDENT'S RIGHT TO CANCEL

A signed and dated copy of right to cancel must be attached to the enrollment agreement/graduate registration form of every California resident enrolling at DeVry University.

The Bureau for Private Postsecondary Education (BPPE) requires a full refund will be made to any student who cancels the enrollment agreement and obtains a refund of charges paid through attendance at the first class session, or the seventh day after enrollment, whichever is later.

DeVry's California Buyer's Right to Cancel policy allows students to cancel their enrollment agreement at any time prior to midnight of the tenth business day after signing an enrollment agreement, or through attendance at the first class session, whichever is later, for a return of all monies paid. The application fee will be refunded within 10 business days. To cancel enrollment, submit a signed and dated notice stating the applicant no longer wishes to enroll with the applicant's name and address (required to process the cancellation) to:

By mail:

DeVry University 1200 East Diehl Road Naperville, IL 60563 Attn: Customer Service

By fax: 630-574-1968

By email: DVUApplicationCancellations@devry.edu

My signature below certifies that I have read and understand the information contained in the California Student's Right to Cancel and that I have received an exact copy.

Student's Name (print)	Student's Signature	Date	
Advisor's Signature	Date		

Page 9 of 9 Published: 12/1/2022



Graduate Certificate in CPA Preparation

2.5 years with full-time enrollment 2970 E. Inland Empire Blvd., Ste. 100 Ontario, CA 91764 909-622-8866

www.devry.edu

SCHOOL PERFORMANCE FACT SHEET: Calendar years 2020 & 2021

On-Time Completion Rates (Graduation Rates) (includes data for the two calendar years prior to reporting)

Calendar Year	Number of Students Who Began The Program	Students Available for Graduation	Number of On- Time Graduates	On-Time Completion Rate
2020	1	1	0	0%
2021	0	0	0	0%

			Student's Initia	ıls:	_Date:	
Initial only	after y	you have had	sufficient time	to read and un	derstand	the information.



Job Placement Rates (includes data for the two calendar years prior to reporting)

Calendar Year	Number of Students Who Began Program	Number of Graduates	Graduates Available for Employment	Graduates Employed in the Field	Placement Rate % Employed in the Field
2020	1	0	0	0	0%
2021	0	0	0	0	0%

You may obtain from the institution a list of the employment positions determined to be in the field for which a student received education and training. For undergraduate programs, this information is found within the academic catalog accessible at https://www.devry.edu/d/US. For graduate programs, this information is found within the academic catalog accessible at https://www.devry.edu/d/Keller_Catalog.pdf.

Gainfully Employed Categories (includes data for the two calendar years prior to reporting)

Part-Time vs. Full-Time Employment

Calendar Year	Graduates Employed in the Field 20-29 Hours per Week	Graduates Employed in the Field at Least 30 Hours Per Week	Total Graduates Employed in the Field
2020	0	0	0
2021	0	0	0

Single Position vs. Concurrent Aggregated Position

Calendar Year	Graduates Employed in the Field in a Single Position	Graduates Employed in the Field in Concurrent Aggregated Positions	Total Graduates Employed in the Field
2020	0	0	0
2021	0	0	0



Self-Employed / Freelance Positions

Calendar Year	Graduates Employed who are Self-Employed or Working Freelance	Total Graduates Employed in the Field		
2020	0	0		
2021	0	0		

Institutional Employment

Calendar Year	Graduates Employed in the Field who are Employed by the Institution, an Employer owned by the Institution, or an employer who Shares Ownership with the Institution.	Total Graduates Employed in the Field
2020	0	0
2021	0	0

	Student's Initials:	Date:	
--	---------------------	-------	--

Initial only after you have had sufficient time to read and understand the information.

License Examination Passage Rates (includes data for the two calendar years prior to reporting)

This program does not prepare students for a state licensure examination or this information is not available.

Calendar Year	Number of Graduates	Number of Students Taking Exam	Number Who Passed Exam	Number Who Failed Exam	Passage Rate
2020	n/a	n/a	n/a	n/a	n/a
2021	n/a	n/a	n/a	n/a	n/a

				Student	t's Initia	ls:			Date	:		
 _	_	_	_		_		_	_	_			_

Initial only after you have had sufficient time to read and understand the information.



Salary and Wage Information (includes data for the two calendar years prior to reporting)

Annual Salary and Wages Reported for Graduates Employed in the Field

Calendar Year	Graduates Available for Employment	Graduates Employed in Field
2020	0	0
	0	0

Calendar Year	\$20,001 - \$25,000	\$25,001 - \$30,000	\$30,001 - \$35,000	\$35,001 - \$40,000	\$40,001 - \$45,000	\$45,001 - \$50,000	No Salary Information Reported
2020	0	0	0	0	0	0	0
2021	0	0	0	0	0	0	0

A list of sources used to substantiate salary disclosures is available from the school. To obtain this information, please contact a local student support advisor.

Student's Initials:	 Date:	

Initial only after you have had sufficient time to read and understand the information.

Cost of Educational Program

Total charges for the program for students completing on time in 2020: \$24,410 Total charges may be higher for students that do not complete on time.

Total charges for the program for students completing on time in 2021: \$24,410 Total charges may be higher for students that do not complete on time.

Initial only after you have had sufficient time to read and understand the information.

Page 4 of 9 Published: 12/1/2022



Federal Student Loan Debt

Calendar Year(s)	Most recent three year cohort default rate, as reported by the United States Department of Education.1	The percentage of enrolled students in 2020/201 receiving federal student loans to pay for this program.	The percentage of graduates in 2020/21 who took out federal student loans to pay for this program.	The average amount of federal student loan debt of 2020/21 graduates who took out federal student loans at this institution.
2020	8.6%	0%	0%	\$0
2021	2.3%	0%	0%	\$0

¹The percentage of students who defaulted on their federal student loans is called the Cohort Default Rate (CDR). It shows the percentage of this school's students who were more than 270 days (9 months) behind on their federal student loans within three years of when the first payment was due. This is the most recent CDR reported by the U.S. Department of Education.

S	tudent's Initials:	Date:

Initial only after you have had sufficient time to read and understand the information.

Page 5 of 9 Published: 12/1/2022





This fact sheet is filed with the Bureau for Private Postsecondary Education. Regardless of any information you may have relating to completion rates, placement rates, starting salaries, or license exam passage rates, this fact sheet contains the information as calculated pursuant to state law.

Any questions a student may have regarding this fact sheet that have not been satisfactorily answered by the institution may be directed to the Bureau for Private Postsecondary Education at 1747 North Market, Suite 225, Sacramento, CA 95834, www.bppe.ca.gov, toll-free telephone number (888) 370-7589 or by fax (916) 263-1897.

School Performance Fact Sheet was reviewed and discussed with a school official prior to signing ar enrollment agreement.				
Student's Name (print)				
Student's Signature				
Advisor's Signature	 			

My signature below certifies that I have read and understand this School Performance Fact Sheet. The



Definitions

- "Number of Students Who Began the Program" means the number of students who began a program who were scheduled to complete the program within 100% of the published program length within the reporting calendar year and excludes all students who cancelled during the cancellation period.
- "Students Available for Graduation" is the number of students who began the program minus the number of students who have died, been incarcerated, or been called to active military duty.
- "Number of On-time Graduates" is the number of students who completed the program within 100% of the published program length within the reporting calendar year.
- "On-time Completion Rate" is the number of on-time graduates divided by the number of students available for graduation.
- "150% Graduates" is the number of students who completed the program within 150% of the program length (includes on-time graduates).
- "150% Completion Rate" is the number of students who completed the program in the reported calendar year within 150% of the published program length, including on-time graduates, divided by the number of students available for graduation.
- "Graduates Available for Employment" means the number of graduates minus the number of graduates unavailable for employment.
- "Graduates Unavailable for Employment" means the graduates who, after graduation, die, become incarcerated, are called to active military duty, are international students that leave the United States or do not have a visa allowing employment in the United States, or are continuing their education in an accredited or bureau-approved postsecondary institution.
- "Graduates Employed in the Field" means graduates who beginning within six months after a student completes the applicable educational program are gainfully employed, whose employment has been reported, and for whom the institution has documented verification of employment. For occupations for which the state requires passing an examination, the six month period begins after the announcement of the examination results for the first examination available after a student completes an applicable educational program.



- "Placement Rate Employed in the Field" is calculated by dividing the number of graduates gainfully employed in the field by the number of graduates available for employment.
- "Number of Graduates Taking Exam" is the number of graduates who took the first available exam in the reported calendar year.
- "First Available Exam Date" is the date for the first available exam after a student completed a program.
- "Passage Rate" is calculated by dividing the number of graduates who passed the exam by the number of graduates who took the reported licensing exam.
- "Number Who Passed First Available Exam" is the number of graduates who took and passed the first available licensing exam after completing the program.
- "Salary" is as reported by graduate or graduate's employer.
- "No Salary Information Reported" is the number of graduates for whom, after making reasonable attempts, the school was not able to obtain salary information.
- "n/a" indicates that information is not available because either the program is too new or the information is not applicable to the program.

Page 8 of 9 Published: 12/1/2022



STATE OF CALIFORNIA STUDENT'S RIGHT TO CANCEL

A signed and dated copy of right to cancel must be attached to the enrollment agreement/graduate registration form of every California resident enrolling at DeVry University.

The Bureau for Private Postsecondary Education (BPPE) requires a full refund will be made to any student who cancels the enrollment agreement and obtains a refund of charges paid through attendance at the first class session, or the seventh day after enrollment, whichever is later.

DeVry's California Buyer's Right to Cancel policy allows students to cancel their enrollment agreement at any time prior to midnight of the tenth business day after signing an enrollment agreement, or through attendance at the first class session, whichever is later, for a return of all monies paid. The application fee will be refunded within 10 business days. To cancel enrollment, submit a signed and dated notice stating the applicant no longer wishes to enroll with the applicant's name and address (required to process the cancellation) to:

By mail:

DeVry University 1200 East Diehl Road Naperville, IL 60563 Attn: Customer Service

By fax: 630-574-1968

By email: DVUApplicationCancellations@devry.edu

My signature below certifies that I have read and understand the information contained in the California Student's Right to Cancel and that I have received an exact copy.

Student's Name (print)	Student's Signature	Date	
Advisor's Signature	Date		

Page 9 of 9 Published: 12/1/2022



Master of Accounting and Financial Management

3.5 years and 4 years with full-time enrollment 2970 E. Inland Empire Blvd., Ste. 100 Ontario, CA 91764 909-622-8866

www.devry.edu

SCHOOL PERFORMANCE FACT SHEET: Calendar years 2020 & 2021

On-Time Completion Rates (Graduation Rates) (includes data for the two calendar years prior to reporting)

Calendar Year	Number of Students Who Began The Program	Students Available for Graduation	Number of On- Time Graduates	On-Time Completion Rate
2020	13	13	6	46.2%
2021	3	3	3	100%

			Student's Initi	als:	Date:	
Initial only a	after you	u have had	sufficient time	e to read an	d understand	I the information.



Job Placement Rates (includes data for the two calendar years prior to reporting)

Calendar Year	Number of Students Who Began Program	Number of Graduates	Graduates Available for Employment	Graduates Employed in the Field	Placement Rate % Employed in the Field
2020	13	6	6	0	0%
2021	3	3	3	0	0%

You may obtain from the institution a list of the employment positions determined to be in the field for which a student received education and training. For undergraduate programs, this information is found within the academic catalog accessible at https://www.devry.edu/d/US Catalog.pdf. For graduate programs, this information is found within the academic catalog accessible at https://www.devry.edu/d/Keller_Catalog.pdf.

Gainfully Employed Categories (includes data for the two calendar years prior to reporting)

Part-Time vs. Full-Time Employment

Calendar Year	Graduates Employed in the Field 20-29 Hours per Week	Graduates Employed in the Field at Least 30 Hours Per Week	Total Graduates Employed in the Field
2020	0	0	0
2019	0	0	0

Single Position vs. Concurrent Aggregated Position

Calendar Year	Graduates Employed in the Field in a Single Position	Graduates Employed in the Field in Concurrent Aggregated Positions	Total Graduates Employed in the Field
2020	0	0	0
2021	0	0	0



Self-Employed / Freelance Positions

Calendar Year	Graduates Employed who are Self-Employed or Working Freelance	Total Graduates Employed in the Field
2020	0	0
2021	0	0

Institutional Employment

Calendar Year	Graduates Employed in the Field who are Employed by the Institution, an Employer owned by the Institution, or an employer who Shares Ownership with the Institution.	Total Graduates Employed in the Field
2020	0	0
2021	0	0

	Student's Initials:	Date:	
--	---------------------	-------	--

Initial only after you have had sufficient time to read and understand the information.

License Examination Passage Rates (includes data for the two calendar years prior to reporting)

This program does not prepare students for a state licensure examination or this information is not available.

Calendar Year	Number of Graduates	Number of Students Taking Exam	Number Who Passed Exam	Number Who Failed Exam	Passage Rate
2020	n/a	n/a	n/a	n/a	n/a
2021	n/a	n/a	n/a	n/a	n/a

				Student	t's Initia	ls:			Date	:		
 _	_	_	_		_		_	_	_			_

Initial only after you have had sufficient time to read and understand the information.



Salary and Wage Information (includes data for the two calendar years prior to reporting)

Annual Salary and Wages Reported for Graduates Employed in the Field

Calendar Year	Graduates Available for Employment	Graduates Employed in Field
2020	6	0
2021	3	0

Calendar Year	\$20,001 - \$25,000	\$25,001 - \$30,000	\$30,001 - \$35,000	\$35,001 - \$40,000	\$40,001 - \$45,000	\$45,001 - \$50,000	No Salary Information Reported
2020	0	0	0	0	0	0	6
2021	0	0	0	0	0	0	3

A list of sources used to substantiate salary disclosures is available from the school. To obtain this information, please contact a local student support advisor.

	Student's Initials:	Date:
Initial only after you have ha	nd sufficient time to read a	nd understand the information.

Cost of Educational Program

Total charges for the program for students completing on time in 2020: \$31,694/\$31,994 Total charges may be higher for students that do not complete on time.

Total charges for the program for students completing on time in 2021: \$31,694/\$31,994 Total charges may be higher for students that do not complete on time.

Student's Initials:	Date:	
---------------------	-------	--

Initial only after you have had sufficient time to read and understand the information.

Page 4 of 9 Published: 12/1/2022



Federal Student Loan Debt

Calendar Year(s)	Most recent three year cohort default rate, as reported by the United States Department of Education.1	The percentage of enrolled students in 2020/21 receiving federal student loans to pay for this program.	The percentage of graduates in 2020/21 who took out federal student loans to pay for this program.	The average amount of federal student loan debt of 2020/21 graduates who took out federal student loans at this institution.
2020	8.6%	7.7%	16.7%	\$59,961
2021	2.3%	100%	100%	\$47,040.67

¹The percentage of students who defaulted on their federal student loans is called the Cohort Default Rate (CDR). It shows the percentage of this school's students who were more than 270 days (9 months) behind on their federal student loans within three years of when the first payment was due. This is the most recent CDR reported by the U.S. Department of Education.

Student's Initials:	Date:

Initial only after you have had sufficient time to read and understand the information.

Page 5 of 9 Published: 12/1/2022





This fact sheet is filed with the Bureau for Private Postsecondary Education. Regardless of any information you may have relating to completion rates, placement rates, starting salaries, or license exam passage rates, this fact sheet contains the information as calculated pursuant to state law.

Any questions a student may have regarding this fact sheet that have not been satisfactorily answered by the institution may be directed to the Bureau for Private Postsecondary Education at 1747 North Market, Suite 225, Sacramento, CA 95834, www.bppe.ca.gov, toll-free telephone number (888) 370-7589 or by fax (916) 263-1897.

School Performance Fact Sheet was reviewe enrollment agreement.	d and discussed with a school official prior to signing an
Student's Name (print)	
Student's Signature	
Advisor's Signature	

My signature below certifies that I have read and understand this School Performance Fact Sheet. The



Definitions

- "Number of Students Who Began the Program" means the number of students who began a program who were scheduled to complete the program within 100% of the published program length within the reporting calendar year and excludes all students who cancelled during the cancellation period.
- "Students Available for Graduation" is the number of students who began the program minus the number of students who have died, been incarcerated, or been called to active military duty.
- "Number of On-time Graduates" is the number of students who completed the program within 100% of the published program length within the reporting calendar year.
- "On-time Completion Rate" is the number of on-time graduates divided by the number of students available for graduation.
- "150% Graduates" is the number of students who completed the program within 150% of the program length (includes on-time graduates).
- "150% Completion Rate" is the number of students who completed the program in the reported calendar year within 150% of the published program length, including on-time graduates, divided by the number of students available for graduation.
- "Graduates Available for Employment" means the number of graduates minus the number of graduates unavailable for employment.
- "Graduates Unavailable for Employment" means the graduates who, after graduation, die, become incarcerated, are called to active military duty, are international students that leave the United States or do not have a visa allowing employment in the United States, or are continuing their education in an accredited or bureau-approved postsecondary institution.
- "Graduates Employed in the Field" means graduates who beginning within six months after a student completes the applicable educational program are gainfully employed, whose employment has been reported, and for whom the institution has documented verification of employment. For occupations for which the state requires passing an examination, the six month period begins after the announcement of the examination results for the first examination available after a student completes an applicable educational program.



- "Placement Rate Employed in the Field" is calculated by dividing the number of graduates gainfully employed in the field by the number of graduates available for employment.
- "Number of Graduates Taking Exam" is the number of graduates who took the first available exam in the reported calendar year.
- "First Available Exam Date" is the date for the first available exam after a student completed a program.
- "Passage Rate" is calculated by dividing the number of graduates who passed the exam by the number of graduates who took the reported licensing exam.
- "Number Who Passed First Available Exam" is the number of graduates who took and passed the first available licensing exam after completing the program.
- "Salary" is as reported by graduate or graduate's employer.
- "No Salary Information Reported" is the number of graduates for whom, after making reasonable attempts, the school was not able to obtain salary information.
- "n/a" indicates that information is not available because either the program is too new or the information is not applicable to the program.

Page 8 of 9 Published: 12/1/2022



STATE OF CALIFORNIA STUDENT'S RIGHT TO CANCEL

A signed and dated copy of right to cancel must be attached to the enrollment agreement/graduate registration form of every California resident enrolling at DeVry University.

The Bureau for Private Postsecondary Education (BPPE) requires a full refund will be made to any student who cancels the enrollment agreement and obtains a refund of charges paid through attendance at the first class session, or the seventh day after enrollment, whichever is later.

DeVry's California Buyer's Right to Cancel policy allows students to cancel their enrollment agreement at any time prior to midnight of the tenth business day after signing an enrollment agreement, or through attendance at the first class session, whichever is later, for a return of all monies paid. The application fee will be refunded within 10 business days. To cancel enrollment, submit a signed and dated notice stating the applicant no longer wishes to enroll with the applicant's name and address (required to process the cancellation) to:

By mail:

DeVry University 1200 East Diehl Road Naperville, IL 60563 Attn: Customer Service

By fax: 630-574-1968

By email: DVUApplicationCancellations@devry.edu

My signature below certifies that I have read and understand the information contained in the California Student's Right to Cancel and that I have received an exact copy.

Student's Name (print)	Student's Signature	Date	
Advisor's Signature	Date		

Page 9 of 9 Published: 12/1/2022



Master of Business Administration

4 years with full-time enrollment 2970 E. Inland Empire Blvd., Ste. 100 Ontario, CA 91764 909-622-8866

www.devry.edu

SCHOOL PERFORMANCE FACT SHEET: Calendar years 2020 & 2021

On-Time Completion Rates (Graduation Rates) (includes data for the two calendar years prior to reporting)

Calendar Year	Number of Students Who Began The Program	Students Available for Graduation	Number of On- Time Graduates	On-Time Completion Rate
2020	124	124	57	46%
2021	34	34	34	100%

			Student's Initial	s:	Date:	
Initial only	after y	you have had	sufficient time t	o read and un	derstand	the information.



Job Placement Rates (includes data for the two calendar years prior to reporting)

Calendar Year	Number of Students Who Began Program	Number of Graduates	Graduates Available for Employment	Graduates Employed in the Field	Placement Rate % Employed in the Field
2020	124	57	57	0	0%
2021	34	34	34	0	0%

You may obtain from the institution a list of the employment positions determined to be in the field for which a student received education and training. For undergraduate programs, this information is found within the academic catalog accessible at https://www.devry.edu/d/US Catalog.pdf. For graduate programs, this information is found within the academic catalog accessible at https://www.devry.edu/d/Keller Catalog.pdf.

Gainfully Employed Categories (includes data for the two calendar years prior to reporting)

Part-Time vs. Full-Time Employment

Calendar Year	Graduates Employed in the Field 20-29 Hours per Week	Graduates Employed in the Field at Least 30 Hours Per Week	Total Graduates Employed in the Field
2020	0	0	0
2021	0	0	0

Single Position vs. Concurrent Aggregated Position

Calendar Year	Graduates Employed in the Field in a Single Position	Graduates Employed in the Field in Concurrent Aggregated Positions	Total Graduates Employed in the Field
2020	0	0	0
2021	0	0	0



Self-Employed / Freelance Positions

Calendar Year	Graduates Employed who are Self-Employed or Working Freelance	Total Graduates Employed in the Field		
2020	0	0		
2021	0	0		

Institutional Employment

Calendar Year	Graduates Employed in the Field who are Employed by the Institution, an Employer owned by the Institution, or an employer who Shares Ownership with the Institution.	Total Graduates Employed in the Field
2020	0	0
2021	0	0

	Student's Initials:	Date:	
--	---------------------	-------	--

Initial only after you have had sufficient time to read and understand the information.

License Examination Passage Rates (includes data for the two calendar years prior to reporting)

This program does not prepare students for a state licensure examination or this information is not available.

Calendar Year	Number of Graduates	Number of Students Taking Exam	Number Who Passed Exam		
2020	n/a	n/a	n/a	n/a	n/a
2021	n/a	n/a	n/a	n/a	n/a

				Student	t's Initia	ls:			Date	:		
 _	_	_	_		_		_	_	_			_

Initial only after you have had sufficient time to read and understand the information.



Salary and Wage Information (includes data for the two calendar years prior to reporting)

Annual Salary and Wages Reported for Graduates Employed in the Field

Calendar Year	Graduates Available for Employment	Graduates Employed in Field
2020	57	0
2021	34	0

Calendar Year	\$20,001 - \$25,000	\$25,001 - \$30,000	\$30,001 - \$35,000	\$35,001 - \$40,000	\$40,001 - \$45,000	\$45,001 - \$50,000	No Salary Information Reported
2020	0	0	0	0	0	0	57
2021	0	0	0	0	0	0	34

A list of sources used to substantiate salary disclosures is available from the school. To obtain this information, please contact a local student support advisor.

Student's Initials:	Date:	

Initial only after you have had sufficient time to read and understand the information.

Cost of Educational Program

Total charges for the program for students completing on time in 2020: \$31,994/\$39,278/\$46,562 Total charges may be higher for students that do not complete on time.

Total charges for the program for students completing on time in 2021: \$31,994/\$39,278/\$46,562 Total charges may be higher for students that do not complete on time.

Student's Initials:Date:	
--------------------------	--

Initial only after you have had sufficient time to read and understand the information.

Page 4 of 9 Published: 12/1/2022



Federal Student Loan Debt

Calendar Year(s)	Most recent three year cohort default rate, as reported by the United States Department of Education.1	The percentage of enrolled students in 2020/201 receiving federal student loans to pay for this program.	The percentage of graduates in 2020/21 who took out federal student loans to pay for this program.	The average amount of federal student loan debt of 2020/21 graduates who took out federal student loans at this institution.
2020	8.6%	10.5%	14%	\$49,277.62
2021	2.3%	52.9%	52.9%	\$104,438.08

¹The percentage of students who defaulted on their federal student loans is called the Cohort Default Rate (CDR). It shows the percentage of this school's students who were more than 270 days (9 months) behind on their federal student loans within three years of when the first payment was due. This is the most recent CDR reported by the U.S. Department of Education.

Student's Initials: Date:

Initial only after you have had sufficient time to read and understand the information.

Page 5 of 9 Published: 12/1/2022





This fact sheet is filed with the Bureau for Private Postsecondary Education. Regardless of any information you may have relating to completion rates, placement rates, starting salaries, or license exam passage rates, this fact sheet contains the information as calculated pursuant to state law.

Any questions a student may have regarding this fact sheet that have not been satisfactorily answered by the institution may be directed to the Bureau for Private Postsecondary Education at 1747 North Market, Suite 225, Sacramento, CA 95834, www.bppe.ca.gov, toll-free telephone number (888) 370-7589 or by fax (916) 263-1897.

School Performance Fact Sheet was reviewe enrollment agreement.	d and discussed with a school official prior to signing an
Student's Name (print)	
Student's Signature	
Advisor's Signature	

My signature below certifies that I have read and understand this School Performance Fact Sheet. The



Definitions

- "Number of Students Who Began the Program" means the number of students who began a program who were scheduled to complete the program within 100% of the published program length within the reporting calendar year and excludes all students who cancelled during the cancellation period.
- "Students Available for Graduation" is the number of students who began the program minus the number of students who have died, been incarcerated, or been called to active military duty.
- "Number of On-time Graduates" is the number of students who completed the program within 100% of the published program length within the reporting calendar year.
- "On-time Completion Rate" is the number of on-time graduates divided by the number of students available for graduation.
- "150% Graduates" is the number of students who completed the program within 150% of the program length (includes on-time graduates).
- "150% Completion Rate" is the number of students who completed the program in the reported calendar year within 150% of the published program length, including on-time graduates, divided by the number of students available for graduation.
- "Graduates Available for Employment" means the number of graduates minus the number of graduates unavailable for employment.
- "Graduates Unavailable for Employment" means the graduates who, after graduation, die, become incarcerated, are called to active military duty, are international students that leave the United States or do not have a visa allowing employment in the United States, or are continuing their education in an accredited or bureau-approved postsecondary institution.
- "Graduates Employed in the Field" means graduates who beginning within six months after a student completes the applicable educational program are gainfully employed, whose employment has been reported, and for whom the institution has documented verification of employment. For occupations for which the state requires passing an examination, the six month period begins after the announcement of the examination results for the first examination available after a student completes an applicable educational program.



- "Placement Rate Employed in the Field" is calculated by dividing the number of graduates gainfully employed in the field by the number of graduates available for employment.
- "Number of Graduates Taking Exam" is the number of graduates who took the first available exam in the reported calendar year.
- "First Available Exam Date" is the date for the first available exam after a student completed a program.
- "Passage Rate" is calculated by dividing the number of graduates who passed the exam by the number of graduates who took the reported licensing exam.
- "Number Who Passed First Available Exam" is the number of graduates who took and passed the first available licensing exam after completing the program.
- "Salary" is as reported by graduate or graduate's employer.
- "No Salary Information Reported" is the number of graduates for whom, after making reasonable attempts, the school was not able to obtain salary information.
- "n/a" indicates that information is not available because either the program is too new or the information is not applicable to the program.

Page 8 of 9 Published: 12/1/2022



STATE OF CALIFORNIA STUDENT'S RIGHT TO CANCEL

A signed and dated copy of right to cancel must be attached to the enrollment agreement/graduate registration form of every California resident enrolling at DeVry University.

The Bureau for Private Postsecondary Education (BPPE) requires a full refund will be made to any student who cancels the enrollment agreement and obtains a refund of charges paid through attendance at the first class session, or the seventh day after enrollment, whichever is later.

DeVry's California Buyer's Right to Cancel policy allows students to cancel their enrollment agreement at any time prior to midnight of the tenth business day after signing an enrollment agreement, or through attendance at the first class session, whichever is later, for a return of all monies paid. The application fee will be refunded within 10 business days. To cancel enrollment, submit a signed and dated notice stating the applicant no longer wishes to enroll with the applicant's name and address (required to process the cancellation) to:

By mail:

DeVry University 1200 East Diehl Road Naperville, IL 60563 Attn: Customer Service

By fax: 630-574-1968

By email: DVUApplicationCancellations@devry.edu

My signature below certifies that I have read and understand the information contained in the California Student's Right to Cancel and that I have received an exact copy.

Student's Name (print)	Student's Signature	Date	
Advisor's Signature	Date		

Page 9 of 9 Published: 12/1/2022



Master of Human Resource Management

3.5 years with full-time enrollment 2970 E. Inland Empire Blvd., Ste. 100 Ontario, CA 91764 909-622-8866

www.devry.edu

SCHOOL PERFORMANCE FACT SHEET: Calendar years 2020 & 2021

On-Time Completion Rates (Graduation Rates) (includes data for the two calendar years prior to reporting)

Calendar Year	Number of Students Who Began The Program	Students Available for Graduation	Number of On- Time Graduates	On-Time Completion Rate
2020	14	13	6	46.2%
2021	4	4	4	100%

			Student's Initi	als:	Date:	
Initial only a	after you	u have had	sufficient time	e to read an	d understand	I the information.



Job Placement Rates (includes data for the two calendar years prior to reporting)

Calendar Year	Number of Students Who Began Program	Number of Graduates	Graduates Available for Employment	Graduates Employed in the Field	Placement Rate % Employed in the Field
2020	14	6	6	0	0%
2021	4	4	4	0	0%

You may obtain from the institution a list of the employment positions determined to be in the field for which a student received education and training. For undergraduate programs, this information is found within the academic catalog accessible at https://www.devry.edu/d/US Catalog.pdf. For graduate programs, this information is found within the academic catalog accessible at https://www.devry.edu/d/Keller Catalog.pdf.

Gainfully Employed Categories (includes data for the two calendar years prior to reporting)

Part-Time vs. Full-Time Employment

Calendar Year	Graduates Employed in the Field 20-29 Hours per Week	Graduates Employed in the Field at Least 30 Hours Per Week	Total Graduates Employed in the Field
2020	0	0	0
2021	0	0	0

Single Position vs. Concurrent Aggregated Position

Calendar Year	Graduates Employed in the Field in a Single Position	Graduates Employed in the Field in Concurrent Aggregated Positions	Total Graduates Employed in the Field
2020	0	0	0
2021	0	0	0



Self-Employed / Freelance Positions

Calendar Year	Graduates Employed who are Self-Employed or Working Freelance	Total Graduates Employed in the Field
2020	0	0
2021	0	0

Institutional Employment

Calendar Year	Graduates Employed in the Field who are Employed by the Institution, an Employer owned by the Institution, or an employer who Shares Ownership with the Institution.	Total Graduates Employed in the Field
2020	0	0
2021	0	0

	Student's Initials:	Date:	
--	---------------------	-------	--

Initial only after you have had sufficient time to read and understand the information.

License Examination Passage Rates (includes data for the two calendar years prior to reporting)

This program does not prepare students for a state licensure examination or this information is not available.

Calendar Year	Number of Graduates	Number of Students Taking Exam	Number Who Passed Exam	Number Who Failed Exam	Passage Rate
2020	n/a	n/a	n/a	n/a	n/a
2021	n/a	n/a	n/a	n/a	n/a

				Student	t's Initia	ls:			Date	:		
 _	_	_	_		_		_	_	_			_

Initial only after you have had sufficient time to read and understand the information.



Salary and Wage Information (includes data for the two calendar years prior to reporting)

Annual Salary and Wages Reported for Graduates Employed in the Field

Calendar Year	Graduates Available for Employment	Graduates Employed in Field
2020	6	0
2021	4	0

Calendar Year	\$20,001 - \$25,000	\$25,001 - \$30,000	\$30,001 - \$35,000	\$35,001 - \$40,000	\$40,001 - \$45,000	\$45,001 - \$50,000	No Salary Information Reported
2020	0	0	0	0	0	0	6
2021	0	0	0	0	0	0	4

A list of sources used to substantiate salary disclosures is available from the school. To obtain this information, please contact a local student support advisor.

Student's Initials:	Dat	e:
	<u> </u>	-

Initial only after you have had sufficient time to read and understand the information.

Cost of Educational Program

Total charges for the program for students completing on time in 2020: \$31,994 Total charges may be higher for students that do not complete on time.

Total charges for the program for students completing on time in 2021: \$31,994 Total charges may be higher for students that do not complete on time.

Student's Initials:	Date:	
---------------------	-------	--

Initial only after you have had sufficient time to read and understand the information.

Page 4 of 9 Published: 12/1/2022



Federal Student Loan Debt

Calendar Year(s)	Most recent three year cohort default rate, as reported by the United States Department of Education.1	The percentage of enrolled students in 2020/21 receiving federal student loans to pay for this program.	The percentage of graduates in 2020/21 who took out federal student loans to pay for this program.	The average amount of federal student loan debt of 2020/21 graduates who took out federal student loans at this institution.
2020	8.6%	21.4%	33.3%	\$61,157
2021	2.3%	100%	100%	\$96,708

¹The percentage of students who defaulted on their federal student loans is called the Cohort Default Rate (CDR). It shows the percentage of this school's students who were more than 270 days (9 months) behind on their federal student loans within three years of when the first payment was due. This is the most recent CDR reported by the U.S. Department of Education.

Student's Initials:	Date:
---------------------	-------

Initial only after you have had sufficient time to read and understand the information.

Page 5 of 9 Published: 12/1/2022





This fact sheet is filed with the Bureau for Private Postsecondary Education. Regardless of any information you may have relating to completion rates, placement rates, starting salaries, or license exam passage rates, this fact sheet contains the information as calculated pursuant to state law.

Any questions a student may have regarding this fact sheet that have not been satisfactorily answered by the institution may be directed to the Bureau for Private Postsecondary Education at 1747 North Market, Suite 225, Sacramento, CA 95834, www.bppe.ca.gov, toll-free telephone number (888) 370-7589 or by fax (916) 263-1897.

School Performance Fact Sheet was reviewe enrollment agreement.	d and discussed with a school official prior to signing an
Student's Name (print)	
Student's Signature	
Advisor's Signature	

My signature below certifies that I have read and understand this School Performance Fact Sheet. The



Definitions

- "Number of Students Who Began the Program" means the number of students who began a program who were scheduled to complete the program within 100% of the published program length within the reporting calendar year and excludes all students who cancelled during the cancellation period.
- "Students Available for Graduation" is the number of students who began the program minus the number of students who have died, been incarcerated, or been called to active military duty.
- "Number of On-time Graduates" is the number of students who completed the program within 100% of the published program length within the reporting calendar year.
- "On-time Completion Rate" is the number of on-time graduates divided by the number of students available for graduation.
- "150% Graduates" is the number of students who completed the program within 150% of the program length (includes on-time graduates).
- "150% Completion Rate" is the number of students who completed the program in the reported calendar year within 150% of the published program length, including on-time graduates, divided by the number of students available for graduation.
- "Graduates Available for Employment" means the number of graduates minus the number of graduates unavailable for employment.
- "Graduates Unavailable for Employment" means the graduates who, after graduation, die, become incarcerated, are called to active military duty, are international students that leave the United States or do not have a visa allowing employment in the United States, or are continuing their education in an accredited or bureau-approved postsecondary institution.
- "Graduates Employed in the Field" means graduates who beginning within six months after a student completes the applicable educational program are gainfully employed, whose employment has been reported, and for whom the institution has documented verification of employment. For occupations for which the state requires passing an examination, the six month period begins after the announcement of the examination results for the first examination available after a student completes an applicable educational program.



- "Placement Rate Employed in the Field" is calculated by dividing the number of graduates gainfully employed in the field by the number of graduates available for employment.
- "Number of Graduates Taking Exam" is the number of graduates who took the first available exam in the reported calendar year.
- "First Available Exam Date" is the date for the first available exam after a student completed a program.
- "Passage Rate" is calculated by dividing the number of graduates who passed the exam by the number of graduates who took the reported licensing exam.
- "Number Who Passed First Available Exam" is the number of graduates who took and passed the first available licensing exam after completing the program.
- "Salary" is as reported by graduate or graduate's employer.
- "No Salary Information Reported" is the number of graduates for whom, after making reasonable attempts, the school was not able to obtain salary information.
- "n/a" indicates that information is not available because either the program is too new or the information is not applicable to the program.

Page 8 of 9 Published: 12/1/2022



STATE OF CALIFORNIA STUDENT'S RIGHT TO CANCEL

A signed and dated copy of right to cancel must be attached to the enrollment agreement/graduate registration form of every California resident enrolling at DeVry University.

The Bureau for Private Postsecondary Education (BPPE) requires a full refund will be made to any student who cancels the enrollment agreement and obtains a refund of charges paid through attendance at the first class session, or the seventh day after enrollment, whichever is later.

DeVry's California Buyer's Right to Cancel policy allows students to cancel their enrollment agreement at any time prior to midnight of the tenth business day after signing an enrollment agreement, or through attendance at the first class session, whichever is later, for a return of all monies paid. The application fee will be refunded within 10 business days. To cancel enrollment, submit a signed and dated notice stating the applicant no longer wishes to enroll with the applicant's name and address (required to process the cancellation) to:

By mail:

DeVry University 1200 East Diehl Road Naperville, IL 60563 Attn: Customer Service

By fax: 630-574-1968

By email: DVUApplicationCancellations@devry.edu

My signature below certifies that I have read and understand the information contained in the California Student's Right to Cancel and that I have received an exact copy.

Student's Name (print)	Student's Signature	Date	
Advisor's Signature	Date		

Page 9 of 9 Published: 12/1/2022



Master of Information Systems Management

4 years with full-time enrollment 2970 E. Inland Empire Blvd., Ste. 100 Ontario, CA 91764 909-622-8866

www.devry.edu

SCHOOL PERFORMANCE FACT SHEET: Calendar years 2020 & 2021

On-Time Completion Rates (Graduation Rates) (includes data for the two calendar years prior to reporting)

Calendar Year	Number of Students Who Began The Program	Students Available for Graduation	Number of On- Time Graduates	On-Time Completion Rate
2020	17	17	7	41.2%
2021	0	0	0	0%

			Student's	Initials:		Date:		
Initial only	after yo	ou have had	sufficient	time to	read and	understan	d the information.	



Job Placement Rates (includes data for the two calendar years prior to reporting)

Calendar Year	Number of Students Who Began Program	Number of Graduates	Graduates Available for Employment	Graduates Employed in the Field	Placement Rate % Employed in the Field
2020	17	7	7	0	0%
2021	0	0	0	0	0%

You may obtain from the institution a list of the employment positions determined to be in the field for which a student received education and training. For undergraduate programs, this information is found within the academic catalog accessible at https://www.devry.edu/d/US. For graduate programs, this information is found within the academic catalog accessible at https://www.devry.edu/d/Keller_Catalog.pdf.

Gainfully Employed Categories (includes data for the two calendar years prior to reporting)

Part-Time vs. Full-Time Employment

Calendar Year	Graduates Employed in the Field 20-29 Hours per Week	Graduates Employed in the Field at Least 30 Hours Per Week	Total Graduates Employed in the Field
2020	0	0	0
2021	0	0	0

Single Position vs. Concurrent Aggregated Position

Calendar Year	Graduates Employed in the Field in a Single Position	Graduates Employed in the Field in Concurrent Aggregated Positions	Total Graduates Employed in the Field
2020	0	0	0
2021	0	0	0



Self-Employed / Freelance Positions

Calendar Year	Graduates Employed who are Self-Employed or Working Freelance	Total Graduates Employed in the Field		
2020	0	0		
2021	0	0		

Institutional Employment

Calendar Year	Graduates Employed in the Field who are Employed by the Institution, an Employer owned by the Institution, or an employer who Shares Ownership with the Institution.	Total Graduates Employed in the Field
2020	0	0
2021	0	0

	Student's Initials:	Date:	
--	---------------------	-------	--

Initial only after you have had sufficient time to read and understand the information.

License Examination Passage Rates (includes data for the two calendar years prior to reporting)

This program does not prepare students for a state licensure examination or this information is not available.

Calendar Year	Number of Graduates	Number of Students Taking Exam	Number Who Passed Exam	Number Who Failed Exam	Passage Rate
2020	n/a	n/a	n/a	n/a	n/a
2021	n/a	n/a	n/a	n/a	n/a

				Student	t's Initia	ls:			Date	:		
 _	_	_	_		_		_	_	_			_

Initial only after you have had sufficient time to read and understand the information.



Salary and Wage Information (includes data for the two calendar years prior to reporting)

Annual Salary and Wages Reported for Graduates Employed in the Field

Calendar Year	Graduates Available for Employment	Graduates Employed in Field
2020	7	0
2021	0	0

Calendar Year	\$20,001 - \$25,000	\$25,001 - \$30,000	\$30,001 - \$35,000	\$35,001 - \$40,000	\$40,001 - \$45,000	\$45,001 - \$50,000	No Salary Information Reported
2020	0	0	0	0	0	0	7
2021	0	0	0	0	0	0	0

A list of sources used to substantiate salary disclosures is available from the school. To obtain this information, please contact a local student support advisor.

Student's Initials:	Date:
d auttiaiame eimaa ea uaad a	and the infermedian

Initial only after you have had sufficient time to read and understand the information.

Cost of Educational Program

Total charges for the program for students completing on time in 2020: \$36,850 Total charges may be higher for students that do not complete on time.

Total charges for the program for students completing on time in 2021: \$36,850 Total charges may be higher for students that do not complete on time.

Initial only after you have had sufficient time to read and understand the information.

Page 4 of 9 Published: 12/1/2022



Federal Student Loan Debt

Calendar Year(s)	Most recent three year cohort default rate, as reported by the United States Department of Education.1	The percentage of enrolled students in 2020/21 receiving federal student loans to pay for this program.	The percentage of graduates in 2020/201 who took out federal student loans to pay for this program.	The average amount of federal student loan debt of 2020/21 graduates who took out federal student loans at this institution.
2020	8.6%	17.6%	28.6%	\$40,401.33
2021	2.3%	0%	0%	\$0

¹The percentage of students who defaulted on their federal student loans is called the Cohort Default Rate (CDR). It shows the percentage of this school's students who were more than 270 days (9 months) behind on their federal student loans within three years of when the first payment was due. This is the most recent CDR reported by the U.S. Department of Education.

Student's Initials: _	Date:
-	

Initial only after you have had sufficient time to read and understand the information.

Page 5 of 9 Published: 12/1/2022





This fact sheet is filed with the Bureau for Private Postsecondary Education. Regardless of any information you may have relating to completion rates, placement rates, starting salaries, or license exam passage rates, this fact sheet contains the information as calculated pursuant to state law.

Any questions a student may have regarding this fact sheet that have not been satisfactorily answered by the institution may be directed to the Bureau for Private Postsecondary Education at 1747 North Market, Suite 225, Sacramento, CA 95834, www.bppe.ca.gov, toll-free telephone number (888) 370-7589 or by fax (916) 263-1897.

School Performance Fact Sheet was reviewed and discussed with a school official prior to signing a enrollment agreement.		
Student's Name (print)		
Student's Signature		
Advisor's Signature	 	

My signature below certifies that I have read and understand this School Performance Fact Sheet. The



Definitions

- "Number of Students Who Began the Program" means the number of students who began a program who were scheduled to complete the program within 100% of the published program length within the reporting calendar year and excludes all students who cancelled during the cancellation period.
- "Students Available for Graduation" is the number of students who began the program minus the number of students who have died, been incarcerated, or been called to active military duty.
- "Number of On-time Graduates" is the number of students who completed the program within 100% of the published program length within the reporting calendar year.
- "On-time Completion Rate" is the number of on-time graduates divided by the number of students available for graduation.
- "150% Graduates" is the number of students who completed the program within 150% of the program length (includes on-time graduates).
- "150% Completion Rate" is the number of students who completed the program in the reported calendar year within 150% of the published program length, including on-time graduates, divided by the number of students available for graduation.
- "Graduates Available for Employment" means the number of graduates minus the number of graduates unavailable for employment.
- "Graduates Unavailable for Employment" means the graduates who, after graduation, die, become incarcerated, are called to active military duty, are international students that leave the United States or do not have a visa allowing employment in the United States, or are continuing their education in an accredited or bureau-approved postsecondary institution.
- "Graduates Employed in the Field" means graduates who beginning within six months after a student completes the applicable educational program are gainfully employed, whose employment has been reported, and for whom the institution has documented verification of employment. For occupations for which the state requires passing an examination, the six month period begins after the announcement of the examination results for the first examination available after a student completes an applicable educational program.



- "Placement Rate Employed in the Field" is calculated by dividing the number of graduates gainfully employed in the field by the number of graduates available for employment.
- "Number of Graduates Taking Exam" is the number of graduates who took the first available exam in the reported calendar year.
- "First Available Exam Date" is the date for the first available exam after a student completed a program.
- "Passage Rate" is calculated by dividing the number of graduates who passed the exam by the number of graduates who took the reported licensing exam.
- "Number Who Passed First Available Exam" is the number of graduates who took and passed the first available licensing exam after completing the program.
- "Salary" is as reported by graduate or graduate's employer.
- "No Salary Information Reported" is the number of graduates for whom, after making reasonable attempts, the school was not able to obtain salary information.
- "n/a" indicates that information is not available because either the program is too new or the information is not applicable to the program.

Page 8 of 9 Published: 12/1/2022



STATE OF CALIFORNIA STUDENT'S RIGHT TO CANCEL

A signed and dated copy of right to cancel must be attached to the enrollment agreement/graduate registration form of every California resident enrolling at DeVry University.

The Bureau for Private Postsecondary Education (BPPE) requires a full refund will be made to any student who cancels the enrollment agreement and obtains a refund of charges paid through attendance at the first class session, or the seventh day after enrollment, whichever is later.

DeVry's California Buyer's Right to Cancel policy allows students to cancel their enrollment agreement at any time prior to midnight of the tenth business day after signing an enrollment agreement, or through attendance at the first class session, whichever is later, for a return of all monies paid. The application fee will be refunded within 10 business days. To cancel enrollment, submit a signed and dated notice stating the applicant no longer wishes to enroll with the applicant's name and address (required to process the cancellation) to:

By mail:

DeVry University 1200 East Diehl Road Naperville, IL 60563 Attn: Customer Service

By fax: 630-574-1968

By email: DVUApplicationCancellations@devry.edu

My signature below certifies that I have read and understand the information contained in the California Student's Right to Cancel and that I have received an exact copy.

Student's Name (print)	Student's Signature	Date	
Advisor's Signature	Date		

Page 9 of 9 Published: 12/1/2022



Master of Project Management

3.5 years with full-time enrollment 2970 E. Inland Empire Blvd., Ste. 100 Ontario, CA 91764 909-622-8866

www.devry.edu

SCHOOL PERFORMANCE FACT SHEET: Calendar years 2020 & 2021

On-Time Completion Rates (Graduation Rates) (includes data for the two calendar years prior to reporting)

Calendar Year	Number of Students Who Began The Program	Students Available for Graduation	Number of On- Time Graduates	On-Time Completion Rate
2020	9	9	3	33.3%
2021	1	1	1	100%

			Student's Initial	s:	Date:	
Initial only	after	you have had	sufficient time t	o read and und	derstand	the information.



Job Placement Rates (includes data for the two calendar years prior to reporting)

Calendar Year	Number of Students Who Began Program	Number of Graduates	Graduates Available for Employment	Graduates Employed in the Field	Placement Rate % Employed in the Field
2020	9	3	3	0	0%
2021	1	1	1	0	0%

You may obtain from the institution a list of the employment positions determined to be in the field for which a student received education and training. For undergraduate programs, this information is found within the academic catalog accessible at https://www.devry.edu/d/US. For graduate programs, this information is found within the academic catalog accessible at https://www.devry.edu/d/Keller_Catalog.pdf.

Gainfully Employed Categories (includes data for the two calendar years prior to reporting)

Part-Time vs. Full-Time Employment

Calendar Year	Graduates Employed in the Field 20-29 Hours per Week	Graduates Employed in the Field at Least 30 Hours Per Week	Total Graduates Employed in the Field
2020	0	0	0
2021	0	0	0

Single Position vs. Concurrent Aggregated Position

Calendar Year	Graduates Employed in the Field in a Single Position	Graduates Employed in the Field in Concurrent Aggregated Positions	Total Graduates Employed in the Field
2020	0	0	0
2021	0	0	0



Self-Employed / Freelance Positions

Calendar Year	Graduates Employed who are Self-Employed or Working Freelance	Total Graduates Employed in the Field
2020	0	0
2021	0	0

Institutional Employment

Calendar Year	Graduates Employed in the Field who are Employed by the Institution, an Employer owned by the Institution, or an employer who Shares Ownership with the Institution.	Total Graduates Employed in the Field
2020	0	0
2021	0	0

	Student's Initials:	Date:	
--	---------------------	-------	--

Initial only after you have had sufficient time to read and understand the information.

License Examination Passage Rates (includes data for the two calendar years prior to reporting)

This program does not prepare students for a state licensure examination or this information is not available.

Calendar Year	Number of Graduates	Number of Students Taking Exam	Number Who Passed Exam	Number Who Failed Exam	Passage Rate
2020	n/a	n/a	n/a	n/a	n/a
2021	n/a	n/a	n/a	n/a	n/a

				Student	t's Initia	ls:			Date	:		
 _	_	_	_		_		_	_	_			_

Initial only after you have had sufficient time to read and understand the information.



Salary and Wage Information (includes data for the two calendar years prior to reporting)

Annual Salary and Wages Reported for Graduates Employed in the Field

Calendar Year	Graduates Available for Employment	Graduates Employed in Field
2020	3	0
2021	1	0

Calendar Year	\$20,001 - \$25,000	\$25,001 - \$30,000	\$30,001 - \$35,000	\$35,001 - \$40,000	\$40,001 - \$45,000	\$45,001 - \$50,000	No Salary Information Reported
2020	0	0	0	0	0	0	3
2021	0	0	0	0	0	0	1

A list of sources used to substantiate salary disclosures is available from the school. To obtain this information, please contact a local student support advisor.

Stu	dent's Initials:	Date:
Initial only after you have had suff	ficient time to read and u	nderstand the information.

Cost of Educational Program

Total charges for the program for students completing on time in 2020: \$31,994 Total charges may be higher for students that do not complete on time.

Total charges for the program for students completing on time in 2021: \$31,994 Total charges may be higher for students that do not complete on time.

		Student's Initials:		Date:	
Initial only at	fter you have had	sufficient time to	read and un	derstand t	he information.

Page 4 of 9 Published: 12/1/2022



Federal Student Loan Debt

Calendar Year(s)	Most recent three year cohort default rate, as reported by the United States Department of Education.1	The percentage of enrolled students in 2020/21 receiving federal student loans to pay for this program.	The percentage of graduates in 2020/21 who took out federal student loans to pay for this program.	The average amount of federal student loan debt of 2020/21 graduates who took out federal student loans at this institution.
2020	8.6%	0%	0%	\$0
2021	2.3%	0%	0%	\$0

¹The percentage of students who defaulted on their federal student loans is called the Cohort Default Rate (CDR). It shows the percentage of this school's students who were more than 270 days (9 months) behind on their federal student loans within three years of when the first payment was due. This is the most recent CDR reported by the U.S. Department of Education.

Student's Initials:	 Date:
Student's Initials:	 Date:

Initial only after you have had sufficient time to read and understand the information.

Page 5 of 9 Published: 12/1/2022





This fact sheet is filed with the Bureau for Private Postsecondary Education. Regardless of any information you may have relating to completion rates, placement rates, starting salaries, or license exam passage rates, this fact sheet contains the information as calculated pursuant to state law.

Any questions a student may have regarding this fact sheet that have not been satisfactorily answered by the institution may be directed to the Bureau for Private Postsecondary Education at 1747 North Market, Suite 225, Sacramento, CA 95834, www.bppe.ca.gov, toll-free telephone number (888) 370-7589 or by fax (916) 263-1897.

School Performance Fact Sheet was reviewed and discussed with a school official prior to signing an enrollment agreement.					
Student's Name (print)					
Student's Signature					
Advisor's Signature	 				

My signature below certifies that I have read and understand this School Performance Fact Sheet. The



Definitions

- "Number of Students Who Began the Program" means the number of students who began a program who were scheduled to complete the program within 100% of the published program length within the reporting calendar year and excludes all students who cancelled during the cancellation period.
- "Students Available for Graduation" is the number of students who began the program minus the number of students who have died, been incarcerated, or been called to active military duty.
- "Number of On-time Graduates" is the number of students who completed the program within 100% of the published program length within the reporting calendar year.
- "On-time Completion Rate" is the number of on-time graduates divided by the number of students available for graduation.
- "150% Graduates" is the number of students who completed the program within 150% of the program length (includes on-time graduates).
- "150% Completion Rate" is the number of students who completed the program in the reported calendar year within 150% of the published program length, including on-time graduates, divided by the number of students available for graduation.
- "Graduates Available for Employment" means the number of graduates minus the number of graduates unavailable for employment.
- "Graduates Unavailable for Employment" means the graduates who, after graduation, die, become incarcerated, are called to active military duty, are international students that leave the United States or do not have a visa allowing employment in the United States, or are continuing their education in an accredited or bureau-approved postsecondary institution.
- "Graduates Employed in the Field" means graduates who beginning within six months after a student completes the applicable educational program are gainfully employed, whose employment has been reported, and for whom the institution has documented verification of employment. For occupations for which the state requires passing an examination, the six month period begins after the announcement of the examination results for the first examination available after a student completes an applicable educational program.



- "Placement Rate Employed in the Field" is calculated by dividing the number of graduates gainfully employed in the field by the number of graduates available for employment.
- "Number of Graduates Taking Exam" is the number of graduates who took the first available exam in the reported calendar year.
- "First Available Exam Date" is the date for the first available exam after a student completed a program.
- "Passage Rate" is calculated by dividing the number of graduates who passed the exam by the number of graduates who took the reported licensing exam.
- "Number Who Passed First Available Exam" is the number of graduates who took and passed the first available licensing exam after completing the program.
- "Salary" is as reported by graduate or graduate's employer.
- "No Salary Information Reported" is the number of graduates for whom, after making reasonable attempts, the school was not able to obtain salary information.
- "n/a" indicates that information is not available because either the program is too new or the information is not applicable to the program.

Page 8 of 9 Published: 12/1/2022



STATE OF CALIFORNIA STUDENT'S RIGHT TO CANCEL

A signed and dated copy of right to cancel must be attached to the enrollment agreement/graduate registration form of every California resident enrolling at DeVry University.

The Bureau for Private Postsecondary Education (BPPE) requires a full refund will be made to any student who cancels the enrollment agreement and obtains a refund of charges paid through attendance at the first class session, or the seventh day after enrollment, whichever is later.

DeVry's California Buyer's Right to Cancel policy allows students to cancel their enrollment agreement at any time prior to midnight of the tenth business day after signing an enrollment agreement, or through attendance at the first class session, whichever is later, for a return of all monies paid. The application fee will be refunded within 10 business days. To cancel enrollment, submit a signed and dated notice stating the applicant no longer wishes to enroll with the applicant's name and address (required to process the cancellation) to:

By mail:

DeVry University 1200 East Diehl Road Naperville, IL 60563 Attn: Customer Service

By fax: 630-574-1968

By email: DVUApplicationCancellations@devry.edu

My signature below certifies that I have read and understand the information contained in the California Student's Right to Cancel and that I have received an exact copy.

Student's Name (print)	Student's Signature	Date	
Advisor's Signature	Date		

Page 9 of 9 Published: 12/1/2022



Master of Science in Accounting

2.5 years with full-time enrollment 2970 E. Inland Empire Blvd., Ste. 100 Ontario, CA 91764 909-622-8866

www.devry.edu

SCHOOL PERFORMANCE FACT SHEET: Calendar years 2020 & 2021

On-Time Completion Rates (Graduation Rates) (includes data for the two calendar years prior to reporting)

Calendar Year	Number of Students Who Began The Program	Students Available for Graduation	Number of On- Time Graduates	On-Time Completion Rate
2020	9	8	6	75%
2021	6	6	6	100%

		Student's Initials		Date:	
Initial only af	fter you have had	sufficient time to	read and	understand	I the information.



Job Placement Rates (includes data for the two calendar years prior to reporting)

Calendar Year	Number of Students Who Began Program	Number of Graduates	Graduates Available for Employment	Graduates Employed in the Field	Placement Rate % Employed in the Field
2020	9	6	5	0	0%
2021	6	6	6	0	0%

You may obtain from the institution a list of the employment positions determined to be in the field for which a student received education and training. For undergraduate programs, this information is found within the academic catalog accessible at https://www.devry.edu/d/US Catalog.pdf. For graduate programs, this information is found within the academic catalog accessible at https://www.devry.edu/d/Keller_Catalog.pdf.

Gainfully Employed Categories (includes data for the two calendar years prior to reporting)

Part-Time vs. Full-Time Employment

Calendar Year	Graduates Employed in the Field 20-29 Hours per Week	Graduates Employed in the Field at Least 30 Hours Per Week	Total Graduates Employed in the Field
2020	0	0	0
2021	0	0	0

Single Position vs. Concurrent Aggregated Position

Calendar Year	Graduates Employed in the Field in a Single Position	Graduates Employed in the Field in Concurrent Aggregated Positions	Total Graduates Employed in the Field
2020	0	0	0
2021	0	0	0



Self-Employed / Freelance Positions

Calendar Year	Graduates Employed who are Self-Employed or Working Freelance	Total Graduates Employed in the Field
2020	0	0
2021	0	0

Institutional Employment

Calendar Year	Graduates Employed in the Field who are Employed by the Institution, an Employer owned by the Institution, or an employer who Shares Ownership with the Institution.	Total Graduates Employed in the Field
2020	0	0
2021	0	0

Student's Initials: Date:

Initial only after you have had sufficient time to read and understand the information.

License Examination Passage Rates (includes data for the two calendar years prior to reporting)

This program does not prepare students for a state licensure examination or this information is not available.

Calendar Year	Number of Graduates	Number of Students Taking Exam	Number Who Passed Exam	Number Who Failed Exam	Passage Rate
2020	n/a	n/a	n/a	n/a	n/a
2021	n/a	n/a	n/a	n/a	n/a

		Student's Initials:	Date: _	
Initial only a	after you have	had sufficient time to re	ead and understand	the information.

Page 3 of 9 Published: 12/1/2022



Salary and Wage Information (includes data for the two calendar years prior to reporting)

Annual Salary and Wages Reported for Graduates Employed in the Field

Calendar Year	Graduates Available for Employment	Graduates Employed in Field
2020	5	0
2021	6	0

Calendar Year	\$20,001 - \$25,000	\$25,001 - \$30,000	\$30,001 - \$35,000	\$35,001 - \$40,000	\$40,001 - \$45,000	\$45,001 - \$50,000	No Salary Information Reported
2020	0	0	0	0	0	0	5
2021	0	0	0	0	0	0	6

A list of sources used to substantiate salary disclosures is available from the school. To obtain this information, please contact a local student support advisor.

	Student's Initials:	Date:	
Initial only after you h	ave had sufficient time to read a	nd understand the info	ormation.
Cost of Educational Program			
Total charges for the program for studen	ts completing on time in 2020; \$2	4.210	

Total charges for the program for students completing on time in 2020: \$24,210 Total charges may be higher for students that do not complete on time.

Total charges for the program for students completing on time in 2021: \$24,410 Total charges may be higher for students that do not complete on time.

Stu	dent's Initials:	Date:

Initial only after you have had sufficient time to read and understand the information.

Page 4 of 9 Published: 12/1/2022



Federal Student Loan Debt

Calendar Year(s)	Most recent three year cohort default rate, as reported by the United States Department of Education.1	The percentage of enrolled students in 2020/21 receiving federal student loans to pay for this program.	The percentage of graduates in 2020/21 who took out federal student loans to pay for this program.	The average amount of federal student loan debt of 2020/21 graduates who took out federal student loans at this institution.
2020	8.6%	33.3%	50%	\$24,058.67
2021	2.3%	100%	100%	\$47,455.33

¹The percentage of students who defaulted on their federal student loans is called the Cohort Default Rate (CDR). It shows the percentage of this school's students who were more than 270 days (9 months) behind on their federal student loans within three years of when the first payment was due. This is the most recent CDR reported by the U.S. Department of Education.

Student's Initials:	Date:

Initial only after you have had sufficient time to read and understand the information.

Page 5 of 9 Published: 12/1/2022





This fact sheet is filed with the Bureau for Private Postsecondary Education. Regardless of any information you may have relating to completion rates, placement rates, starting salaries, or license exam passage rates, this fact sheet contains the information as calculated pursuant to state law.

Any questions a student may have regarding this fact sheet that have not been satisfactorily answered by the institution may be directed to the Bureau for Private Postsecondary Education at 1747 North Market, Suite 225, Sacramento, CA 95834, www.bppe.ca.gov, toll-free telephone number (888) 370-7589 or by fax (916) 263-1897.

School Performance Fact Sheet was reviewed and discussed with a school official prior to signing a enrollment agreement.				
Student's Name (print)				
Student's Signature				
Advisor's Signature	 			

My signature below certifies that I have read and understand this School Performance Fact Sheet. The



Definitions

- "Number of Students Who Began the Program" means the number of students who began a program who were scheduled to complete the program within 100% of the published program length within the reporting calendar year and excludes all students who cancelled during the cancellation period.
- "Students Available for Graduation" is the number of students who began the program minus the number of students who have died, been incarcerated, or been called to active military duty.
- "Number of On-time Graduates" is the number of students who completed the program within 100% of the published program length within the reporting calendar year.
- "On-time Completion Rate" is the number of on-time graduates divided by the number of students available for graduation.
- "150% Graduates" is the number of students who completed the program within 150% of the program length (includes on-time graduates).
- "150% Completion Rate" is the number of students who completed the program in the reported calendar year within 150% of the published program length, including on-time graduates, divided by the number of students available for graduation.
- "Graduates Available for Employment" means the number of graduates minus the number of graduates unavailable for employment.
- "Graduates Unavailable for Employment" means the graduates who, after graduation, die, become incarcerated, are called to active military duty, are international students that leave the United States or do not have a visa allowing employment in the United States, or are continuing their education in an accredited or bureau-approved postsecondary institution.
- "Graduates Employed in the Field" means graduates who beginning within six months after a student completes the applicable educational program are gainfully employed, whose employment has been reported, and for whom the institution has documented verification of employment. For occupations for which the state requires passing an examination, the six month period begins after the announcement of the examination results for the first examination available after a student completes an applicable educational program.



- "Placement Rate Employed in the Field" is calculated by dividing the number of graduates gainfully employed in the field by the number of graduates available for employment.
- "Number of Graduates Taking Exam" is the number of graduates who took the first available exam in the reported calendar year.
- "First Available Exam Date" is the date for the first available exam after a student completed a program.
- "Passage Rate" is calculated by dividing the number of graduates who passed the exam by the number of graduates who took the reported licensing exam.
- "Number Who Passed First Available Exam" is the number of graduates who took and passed the first available licensing exam after completing the program.
- "Salary" is as reported by graduate or graduate's employer.
- "No Salary Information Reported" is the number of graduates for whom, after making reasonable attempts, the school was not able to obtain salary information.
- "n/a" indicates that information is not available because either the program is too new or the information is not applicable to the program.

Page 8 of 9 Published: 12/1/2022



STATE OF CALIFORNIA STUDENT'S RIGHT TO CANCEL

A signed and dated copy of right to cancel must be attached to the enrollment agreement/graduate registration form of every California resident enrolling at DeVry University.

The Bureau for Private Postsecondary Education (BPPE) requires a full refund will be made to any student who cancels the enrollment agreement and obtains a refund of charges paid through attendance at the first class session, or the seventh day after enrollment, whichever is later.

DeVry's California Buyer's Right to Cancel policy allows students to cancel their enrollment agreement at any time prior to midnight of the tenth business day after signing an enrollment agreement, or through attendance at the first class session, whichever is later, for a return of all monies paid. The application fee will be refunded within 10 business days. To cancel enrollment, submit a signed and dated notice stating the applicant no longer wishes to enroll with the applicant's name and address (required to process the cancellation) to:

By mail:

DeVry University 1200 East Diehl Road Naperville, IL 60563 Attn: Customer Service

By fax: 630-574-1968

By email: DVUApplicationCancellations@devry.edu

My signature below certifies that I have read and understand the information contained in the California Student's Right to Cancel and that I have received an exact copy.

Student's Name (print)	Student's Signature	Date	
Advisor's Signature	Date		

Page 9 of 9 Published: 12/1/2022



Bachelor of Science in Network and Communications Management

4 years with full-time enrollment 2970 E. Inland Empire Blvd., Ste. 100 Ontario, CA 91764 909-622-8866

www.devry.edu

SCHOOL PERFORMANCE FACT SHEET: Calendar years 2020 & 2021

On-Time Completion Rates (Graduation Rates) (includes data for the two calendar years prior to reporting)

Calendar Year	Number of Students Who Began The Program	Students Available for Graduation	Number of On- Time Graduates	On-Time Completion Rate
2020	60	58	13	22.4%
2021	8	8	6	75%

		Student's Initial	s:	Date:	
Initial only aft	ter you have had	sufficient time	o read and un	derstand	the information.



Job Placement Rates (includes data for the two calendar years prior to reporting)

Calendar Year	Number of Students Who Began Program	Number of Graduates	Graduates Available for Employment	Graduates Employed in the Field	Placement Rate % Employed in the Field
2020	60	13	12	0	0%
2021	8	6	6	0	0%

You may obtain from the institution a list of the employment positions determined to be in the field for which a student received education and training. For undergraduate programs, this information is found within the academic catalog accessible at https://www.devry.edu/d/US. For graduate programs, this information is found within the academic catalog accessible at https://www.devry.edu/d/Keller_Catalog.pdf.

Gainfully Employed Categories (includes data for the two calendar years prior to reporting)

Part-Time vs. Full-Time Employment

Calendar Year	Graduates Employed in the Field 20-29 Hours per Week	Graduates Employed in the Field at Least 30 Hours Per Week	Total Graduates Employed in the Field
2020	0	0	0
2021	0	0	0

Single Position vs. Concurrent Aggregated Position

Calendar Year	Graduates Employed in the Field in a Single Position	Graduates Employed in the Field in Concurrent Aggregated Positions	Total Graduates Employed in the Field
2020	0	0	0
2021	0	0	0



Self-Employed / Freelance Positions

Calendar Year	Graduates Employed who are Self-Employed or Working Freelance	Total Graduates Employed in the Field
2020	0	0
2021	0	0

Institutional Employment

Calendar Year	Graduates Employed in the Field who are Employed by the Institution, an Employer owned by the Institution, or an employer who Shares Ownership with the Institution.	Total Graduates Employed in the Field
2020	0	0
2021	0	0

	Student's Initials:	Date:	
--	---------------------	-------	--

Initial only after you have had sufficient time to read and understand the information.

License Examination Passage Rates (includes data for the two calendar years prior to reporting)

This program does not prepare students for a state licensure examination or this information is not available.

Calendar Year	Number of Graduates	Number of Students Taking Exam	Number Who Passed Exam	Number Who Failed Exam	Passage Rate
2020	n/a	n/a	n/a	n/a	n/a
2021	n/a	n/a	n/a	n/a	n/a

				Student	t's Initia	ls:			Date	:		
 _	_	_	_		_		_	_	_			_

Initial only after you have had sufficient time to read and understand the information.



Salary and Wage Information (includes data for the two calendar years prior to reporting)

Annual Salary and Wages Reported for Graduates Employed in the Field

Calendar Year	Graduates Available for Employment	Graduates Employed in Field
2020	12	0
2021	6	0

Calendar Year	\$20,001 - \$25,000	\$25,001 - \$30,000	\$30,001 - \$35,000	\$35,001 - \$40,000	\$40,001 - \$45,000	\$45,001 - \$50,000	No Salary Information Reported
2020	0	0	0	0	0	0	12
2021	0	0	0	0	0	0	6

A list of sources used to substantiate salary disclosures is available from the school. To obtain this information, please contact a local student support advisor.

	Student's Initials:	Date:					
Initial only after you have had sufficient time to read and understand the information.							
Cost of Educational Program							
Total charges for the program for student	s completing on time in 2020: \$7	0 006					

Total charges for the program for students completing on time in 2020: \$70,006 Total charges may be higher for students that do not complete on time.

Total charges for the program for students completing on time in 2021: \$70,006 Total charges may be higher for students that do not complete on time.

Student's Initials:	Date:
	<u> </u>

Initial only after you have had sufficient time to read and understand the information.

Page 4 of 9 Published: 12/1/2022



Federal Student Loan Debt

Calendar Year(s)	Most recent three year cohort default rate, as reported by the United States Department of Education.1	The percentage of enrolled students in 2020/21 receiving federal student loans to pay for this program.	The percentage of graduates in 2020/21 who took out federal student loans to pay for this program.	The average amount of federal student loan debt of 2020/21 graduates who took out federal student loans at this institution.
2020	8.6%	6.7%	15.4%	\$29,360
2021	2.3%	25%	33.3%	\$307,808

¹The percentage of students who defaulted on their federal student loans is called the Cohort Default Rate (CDR). It shows the percentage of this school's students who were more than 270 days (9 months) behind on their federal student loans within three years of when the first payment was due. This is the most recent CDR reported by the U.S. Department of Education.

Student's Initi	als: Date: _	
	-	

Initial only after you have had sufficient time to read and understand the information.

Page 5 of 9 Published: 12/1/2022





This fact sheet is filed with the Bureau for Private Postsecondary Education. Regardless of any information you may have relating to completion rates, placement rates, starting salaries, or license exam passage rates, this fact sheet contains the information as calculated pursuant to state law.

Any questions a student may have regarding this fact sheet that have not been satisfactorily answered by the institution may be directed to the Bureau for Private Postsecondary Education at 1747 North Market, Suite 225, Sacramento, CA 95834, www.bppe.ca.gov, toll-free telephone number (888) 370-7589 or by fax (916) 263-1897.

School Performance Fact Sheet was reviewe enrollment agreement.	d and discussed with a school official prior to signing an
Student's Name (print)	
Student's Signature	
Advisor's Signature	

My signature below certifies that I have read and understand this School Performance Fact Sheet. The



Definitions

- "Number of Students Who Began the Program" means the number of students who began a program who were scheduled to complete the program within 100% of the published program length within the reporting calendar year and excludes all students who cancelled during the cancellation period.
- "Students Available for Graduation" is the number of students who began the program minus the number of students who have died, been incarcerated, or been called to active military duty.
- "Number of On-time Graduates" is the number of students who completed the program within 100% of the published program length within the reporting calendar year.
- "On-time Completion Rate" is the number of on-time graduates divided by the number of students available for graduation.
- "150% Graduates" is the number of students who completed the program within 150% of the program length (includes on-time graduates).
- "150% Completion Rate" is the number of students who completed the program in the reported calendar year within 150% of the published program length, including on-time graduates, divided by the number of students available for graduation.
- "Graduates Available for Employment" means the number of graduates minus the number of graduates unavailable for employment.
- "Graduates Unavailable for Employment" means the graduates who, after graduation, die, become incarcerated, are called to active military duty, are international students that leave the United States or do not have a visa allowing employment in the United States, or are continuing their education in an accredited or bureau-approved postsecondary institution.
- "Graduates Employed in the Field" means graduates who beginning within six months after a student completes the applicable educational program are gainfully employed, whose employment has been reported, and for whom the institution has documented verification of employment. For occupations for which the state requires passing an examination, the six month period begins after the announcement of the examination results for the first examination available after a student completes an applicable educational program.



- "Placement Rate Employed in the Field" is calculated by dividing the number of graduates gainfully employed in the field by the number of graduates available for employment.
- "Number of Graduates Taking Exam" is the number of graduates who took the first available exam in the reported calendar year.
- "First Available Exam Date" is the date for the first available exam after a student completed a program.
- "Passage Rate" is calculated by dividing the number of graduates who passed the exam by the number of graduates who took the reported licensing exam.
- "Number Who Passed First Available Exam" is the number of graduates who took and passed the first available licensing exam after completing the program.
- "Salary" is as reported by graduate or graduate's employer.
- "No Salary Information Reported" is the number of graduates for whom, after making reasonable attempts, the school was not able to obtain salary information.
- "n/a" indicates that information is not available because either the program is too new or the information is not applicable to the program.

Page 8 of 9 Published: 12/1/2022



STATE OF CALIFORNIA STUDENT'S RIGHT TO CANCEL

A signed and dated copy of right to cancel must be attached to the enrollment agreement/graduate registration form of every California resident enrolling at DeVry University.

The Bureau for Private Postsecondary Education (BPPE) requires a full refund will be made to any student who cancels the enrollment agreement and obtains a refund of charges paid through attendance at the first class session, or the seventh day after enrollment, whichever is later.

DeVry's California Buyer's Right to Cancel policy allows students to cancel their enrollment agreement at any time prior to midnight of the tenth business day after signing an enrollment agreement, or through attendance at the first class session, whichever is later, for a return of all monies paid. The application fee will be refunded within 10 business days. To cancel enrollment, submit a signed and dated notice stating the applicant no longer wishes to enroll with the applicant's name and address (required to process the cancellation) to:

By mail:

DeVry University 1200 East Diehl Road Naperville, IL 60563 Attn: Customer Service

By fax: 630-574-1968

By email: DVUApplicationCancellations@devry.edu

My signature below certifies that I have read and understand the information contained in the California Student's Right to Cancel and that I have received an exact copy.

Student's Name (print)	Student's Signature	Date	
Advisor's Signature	Date		

Page 9 of 9 Published: 12/1/2022



Associate of Applied Science in Network Systems Administration

2.5 years with full-time enrollment 2970 E. Inland Empire Blvd., Ste. 100 Ontario, CA 91764 909-622-8866

www.devry.edu

SCHOOL PERFORMANCE FACT SHEET: Calendar years 2020 & 2021

On-Time Completion Rates (Graduation Rates) (includes data for the two calendar years prior to reporting)

Calendar Year	Number of Students Who Began The Program	Students Available for Graduation	Number of On- Time Graduates	On-Time Completion Rate
2020	31	31	7	22.6%
2021	4	4	4	100%

			Student's	Initials:		Date:		
Initial only	after yo	ou have had	sufficient	time to	read and	understan	d the information.	



Job Placement Rates (includes data for the two calendar years prior to reporting)

Calendar Year	Number of Students Who Began Program	Number of Graduates	Graduates Available for Employment	Graduates Employed in the Field	Placement Rate % Employed in the Field
2020	31	7	7	0	0%
2021	4	4	4	0	0%

You may obtain from the institution a list of the employment positions determined to be in the field for which a student received education and training. For undergraduate programs, this information is found within the academic catalog accessible at https://www.devry.edu/d/US. For graduate programs, this information is found within the academic catalog accessible at https://www.devry.edu/d/Keller_Catalog.pdf.

Gainfully Employed Categories (includes data for the two calendar years prior to reporting)

Part-Time vs. Full-Time Employment

Calendar Year	Graduates Employed in the Field 20-29 Hours per Week	Graduates Employed in the Field at Least 30 Hours Per Week	Total Graduates Employed in the Field
2020	0	0	0
2021	0	0	0

Single Position vs. Concurrent Aggregated Position

Calendar Year	Graduates Employed in the Field in a Single Position	Graduates Employed in the Field in Concurrent Aggregated Positions	Total Graduates Employed in the Field
2020	0	0	0
2021	0	0	0



Self-Employed / Freelance Positions

Calendar Year	Graduates Employed who are Self-Employed or Working Freelance	Total Graduates Employed in the Field		
2020	0	0		
2021	0	0		

Institutional Employment

Calendar Year	Graduates Employed in the Field who are Employed by the Institution, an Employer owned by the Institution, or an employer who Shares Ownership with the Institution.	Total Graduates Employed in the Field
2020	0	0
2021	0	0

	Student's Initials:	Date:	
--	---------------------	-------	--

Initial only after you have had sufficient time to read and understand the information.

License Examination Passage Rates (includes data for the two calendar years prior to reporting)

This program does not prepare students for a state licensure examination or this information is not available.

Calendar Year	Number of Graduates	Number of Students Taking Exam	Number Who Passed Exam	Number Who Failed Exam	Passage Rate
2020	n/a	n/a	n/a	n/a	n/a
2021	n/a	n/a	n/a	n/a	n/a

				Student	t's Initia	ls:			Date	:		
 _	_	_	_		_		_	_	_			_

Initial only after you have had sufficient time to read and understand the information.



Salary and Wage Information (includes data for the two calendar years prior to reporting)

Annual Salary and Wages Reported for Graduates Employed in the Field

Calendar Year	Graduates Available for Employment	Graduates Employed in Field
2020	7	0
2021	4	0

Calendar Year	\$20,001 - \$25,000	\$25,001 - \$30,000	\$30,001 - \$35,000	\$35,001 - \$40,000	\$40,001 - \$45,000	\$45,001 - \$50,000	No Salary Information Reported
2020	0	0	0	0	0	0	7
2021	0	0	0	0	0	0	4

A list of sources used to substantiate salary disclosures is available from the school. To obtain this information, please contact a local student support advisor.

Student's Initials:	Dat	e:
	<u> </u>	-

Initial only after you have had sufficient time to read and understand the information.

Cost of Educational Program

Total charges for the program for students completing on time in 2020: \$38,518 Total charges may be higher for students that do not complete on time.

Total charges for the program for students completing on time in 2021: \$38,518 Total charges may be higher for students that do not complete on time.

Initial only after you have had sufficient time to read and understand the information.

Page 4 of 9 Published: 12/1/2022



Federal Student Loan Debt

Calendar Year(s)	Most recent three year cohort default rate, as reported by the United States Department of Education.1	The percentage of enrolled students in 2020/21 receiving federal student loans to pay for this program.	The percentage of graduates in 2020/21 who took out federal student loans to pay for this program.	The average amount of federal student loan debt of 2020/21 graduates who took out federal student loans at this institution.
2020	8.6%	25.8%	85.7%	\$27,876
2021	2.3%	75%	75%	\$64,393.67

¹The percentage of students who defaulted on their federal student loans is called the Cohort Default Rate (CDR). It shows the percentage of this school's students who were more than 270 days (9 months) behind on their federal student loans within three years of when the first payment was due. This is the most recent CDR reported by the U.S. Department of Education.

Student's Initials:	Date:
---------------------	-------

Initial only after you have had sufficient time to read and understand the information.

Page 5 of 9 Published: 12/1/2022





This fact sheet is filed with the Bureau for Private Postsecondary Education. Regardless of any information you may have relating to completion rates, placement rates, starting salaries, or license exam passage rates, this fact sheet contains the information as calculated pursuant to state law.

Any questions a student may have regarding this fact sheet that have not been satisfactorily answered by the institution may be directed to the Bureau for Private Postsecondary Education at 1747 North Market, Suite 225, Sacramento, CA 95834, www.bppe.ca.gov, toll-free telephone number (888) 370-7589 or by fax (916) 263-1897.

School Performance Fact Sheet was reviewe enrollment agreement.	d and discussed with a school official prior to signing an
Student's Name (print)	
Student's Signature	
Advisor's Signature	

My signature below certifies that I have read and understand this School Performance Fact Sheet. The



Definitions

- "Number of Students Who Began the Program" means the number of students who began a program who were scheduled to complete the program within 100% of the published program length within the reporting calendar year and excludes all students who cancelled during the cancellation period.
- "Students Available for Graduation" is the number of students who began the program minus the number of students who have died, been incarcerated, or been called to active military duty.
- "Number of On-time Graduates" is the number of students who completed the program within 100% of the published program length within the reporting calendar year.
- "On-time Completion Rate" is the number of on-time graduates divided by the number of students available for graduation.
- "150% Graduates" is the number of students who completed the program within 150% of the program length (includes on-time graduates).
- "150% Completion Rate" is the number of students who completed the program in the reported calendar year within 150% of the published program length, including on-time graduates, divided by the number of students available for graduation.
- "Graduates Available for Employment" means the number of graduates minus the number of graduates unavailable for employment.
- "Graduates Unavailable for Employment" means the graduates who, after graduation, die, become incarcerated, are called to active military duty, are international students that leave the United States or do not have a visa allowing employment in the United States, or are continuing their education in an accredited or bureau-approved postsecondary institution.
- "Graduates Employed in the Field" means graduates who beginning within six months after a student completes the applicable educational program are gainfully employed, whose employment has been reported, and for whom the institution has documented verification of employment. For occupations for which the state requires passing an examination, the six month period begins after the announcement of the examination results for the first examination available after a student completes an applicable educational program.



- "Placement Rate Employed in the Field" is calculated by dividing the number of graduates gainfully employed in the field by the number of graduates available for employment.
- "Number of Graduates Taking Exam" is the number of graduates who took the first available exam in the reported calendar year.
- "First Available Exam Date" is the date for the first available exam after a student completed a program.
- "Passage Rate" is calculated by dividing the number of graduates who passed the exam by the number of graduates who took the reported licensing exam.
- "Number Who Passed First Available Exam" is the number of graduates who took and passed the first available licensing exam after completing the program.
- "Salary" is as reported by graduate or graduate's employer.
- "No Salary Information Reported" is the number of graduates for whom, after making reasonable attempts, the school was not able to obtain salary information.
- "n/a" indicates that information is not available because either the program is too new or the information is not applicable to the program.

Page 8 of 9 Published: 12/1/2022



STATE OF CALIFORNIA STUDENT'S RIGHT TO CANCEL

A signed and dated copy of right to cancel must be attached to the enrollment agreement/graduate registration form of every California resident enrolling at DeVry University.

The Bureau for Private Postsecondary Education (BPPE) requires a full refund will be made to any student who cancels the enrollment agreement and obtains a refund of charges paid through attendance at the first class session, or the seventh day after enrollment, whichever is later.

DeVry's California Buyer's Right to Cancel policy allows students to cancel their enrollment agreement at any time prior to midnight of the tenth business day after signing an enrollment agreement, or through attendance at the first class session, whichever is later, for a return of all monies paid. The application fee will be refunded within 10 business days. To cancel enrollment, submit a signed and dated notice stating the applicant no longer wishes to enroll with the applicant's name and address (required to process the cancellation) to:

By mail:

DeVry University 1200 East Diehl Road Naperville, IL 60563 Attn: Customer Service

By fax: 630-574-1968

By email: DVUApplicationCancellations@devry.edu

My signature below certifies that I have read and understand the information contained in the California Student's Right to Cancel and that I have received an exact copy.

Student's Name (print)	Student's Signature	Date	
Advisor's Signature	Date		

Page 9 of 9 Published: 12/1/2022



Undergraduate Certificate in Business Essentials

8 months with full-time enrollment 2970 E. Inland Empire Blvd., Ste. 100 Ontario, CA 91764 909-622-8866

www.devry.edu

SCHOOL PERFORMANCE FACT SHEET: Calendar years 2020 & 2021

On-Time Completion Rates (Graduation Rates) (includes data for the two calendar years prior to reporting)

Calendar Year	Number of Students Who Began The Program	Students Available for Graduation	Number of On- Time Graduates	On-Time Completion Rate
2020	n/a	n/a	n/a	n/a
2021	n/a	n/a	n/a	n/a

Stu	dent's Initials:	Date:
Initial only after you have had suff	icient time to read and u	inderstand the information.

This program is new.

Therefore, the number of students who graduate, the number of students who are placed, or the starting salary you can earn after finishing the educational program are unknown at this time. Information regarding general salary and placement statistics may be available from government sources or from the institution, but is not equivalent to actual performance data.

This program began on 05/10/2021

As of 12/1/2023, two full years of data for this program will be available.



Job Placement Rates (includes data for the two calendar years prior to reporting)

Calendar Year	Number of Students Who Began Program	Number of Graduates	Graduates Available for Employment	Graduates Employed in the Field	Placement Rate % Employed in the Field
2020	n/a	n/a	n/a	n/a	n/a
2021	n/a	n/a	n/a	n/a	n/a

You may obtain from the institution a list of the employment positions determined to be in the field for which a student received education and training. For undergraduate programs, this information is found within the academic catalog accessible at https://www.devry.edu/d/US Catalog.pdf. For graduate programs, this information is found within the academic catalog accessible at https://www.devry.edu/d/Keller_Catalog.pdf.

Gainfully Employed Categories (includes data for the two calendar years prior to reporting)

Part-Time vs. Full-Time Employment

Calendar Year	Graduates Employed in the Field 20-29 Hours per Week	Graduates Employed in the Field at Least 30 Hours Per Week	Total Graduates Employed in the Field
2020	n/a	n/a	n/a
2021	n/a	n/a	n/a

Single Position vs. Concurrent Aggregated Position

Calendar Year	Graduates Employed in the Field in a Single Position	Graduates Employed in the Field in Concurrent Aggregated Positions	Total Graduates Employed in the Field
2020	n/a	n/a	n/a
2021	n/a	n/a	n/a



Self-Employed / Freelance Positions

Calendar Year	Graduates Employed who are Self-Employed or Working Freelance	Total Graduates Employed in the Field
2020	n/a	n/a
2021	n/a	n/a

Institutional Employment

Calendar Year	Graduates Employed in the Field who are Employed by the Institution, an Employer owned by the Institution, or an employer who Shares Ownership with the Institution.	Total Graduates Employed in the Field
2020	n/a	n/a
2021	n/a	n/a

	Student's Initials:	Date:	
--	---------------------	-------	--

Initial only after you have had sufficient time to read and understand the information.

License Examination Passage Rates (includes data for the two calendar years prior to reporting)

This program does not prepare students for a state licensure examination or this information is not available.

Calendar Year	Number of Graduates	Number of Students Taking Exam	Number Who Passed Exam	Number Who Failed Exam	Passage Rate
2020	n/a	n/a	n/a	n/a	n/a
2021	n/a	n/a	n/a	n/a	n/a

			Student's Initia	als:	Date:	
Initial only	after	you have had	sufficient time	to read and	understand	the information.

Page 3 of 9 Published: 12/1/2022



Salary and Wage Information (includes data for the two calendar years prior to reporting)

Annual Salary and Wages Reported for Graduates Employed in the Field

Calendar Year	Graduates Available for Employment	Graduates Employed in Field
2020	n/a	n/a
2021	n/a	n/a

Calendar Year	\$20,001 - \$25,000	\$25,001 - \$30,000	\$30,001 - \$35,000	\$35,001 - \$40,000	\$40,001 - \$45,000	\$45,001 - \$50,000	No Salary Information Reported
2020	n/a						
2021	n/a						

A list of sources used to substantiate salary disclosures is available from the school. To obtain this information, please contact a local student support advisor.

	Student's Initials:	Date:
Initial only after	you have had sufficient time to read a	and understand the information.
Cost of Educational Program		
Total charges for the program for s	tudents completing on time in 2020: \$1	L4,440
Total charges may be higher for stu	idents that do not complete on time.	

Total charges for the program for students completing on time in 2021: \$14,440 Total charges may be higher for students that do not complete on time.

Student's Initials:	Date:
	<u> </u>

Initial only after you have had sufficient time to read and understand the information.

Page 4 of 9 Published: 12/1/2022



Federal Student Loan Debt

Calendar Year(s)	Most recent three year cohort default rate, as reported by the United States Department of Education.1	The percentage of enrolled students in 2020/21 receiving federal student loans to pay for this program.	The percentage of graduates in 2020/21 who took out federal student loans to pay for this program.	The average amount of federal student loan debt of 2020/21 graduates who took out federal student loans at this institution.
2020	8.6%	n/a	n/a	n/a
2021	2.3%	n/a	n/a	n/a

¹The percentage of students who defaulted on their federal student loans is called the Cohort Default Rate (CDR). It shows the percentage of this school's students who were more than 270 days (9 months) behind on their federal student loans within three years of when the first payment was due. This is the most recent CDR reported by the U.S. Department of Education.

Student's Initials:	Date:

Initial only after you have had sufficient time to read and understand the information.

Page 5 of 9 Published: 12/1/2022





This fact sheet is filed with the Bureau for Private Postsecondary Education. Regardless of any information you may have relating to completion rates, placement rates, starting salaries, or license exam passage rates, this fact sheet contains the information as calculated pursuant to state law.

Any questions a student may have regarding this fact sheet that have not been satisfactorily answered by the institution may be directed to the Bureau for Private Postsecondary Education at 1747 North Market, Suite 225, Sacramento, CA 95834, www.bppe.ca.gov, toll-free telephone number (888) 370-7589 or by fax (916) 263-1897.

School Performance Fact Sheet was reviewe enrollment agreement.	d and discussed with a school official prior to signing an
Student's Name (print)	
Student's Signature	
Advisor's Signature	 Date

My signature below certifies that I have read and understand this School Performance Fact Sheet. The



Definitions

- "Number of Students Who Began the Program" means the number of students who began a program who
 were scheduled to complete the program within 100% of the published program length within the
 reporting calendar year and excludes all students who cancelled during the cancellation period.
- "Students Available for Graduation" is the number of students who began the program minus the number of students who have died, been incarcerated, or been called to active military duty.
- "Number of On-time Graduates" is the number of students who completed the program within 100% of the published program length within the reporting calendar year.
- "On-time Completion Rate" is the number of on-time graduates divided by the number of students available for graduation.
- "150% Graduates" is the number of students who completed the program within 150% of the program length (includes on-time graduates).
- "150% Completion Rate" is the number of students who completed the program in the reported calendar year within 150% of the published program length, including on-time graduates, divided by the number of students available for graduation.
- "Graduates Available for Employment" means the number of graduates minus the number of graduates unavailable for employment.
- "Graduates Unavailable for Employment" means the graduates who, after graduation, die, become
 incarcerated, are called to active military duty, are international students that leave the United States or
 do not have a visa allowing employment in the United States, or are continuing their education in an
 accredited or bureau-approved postsecondary institution.
- "Graduates Employed in the Field" means graduates who beginning within six months after a student completes the applicable educational program are gainfully employed, whose employment has been reported, and for whom the institution has documented verification of employment. For occupations for which the state requires passing an examination, the six month period begins after the announcement of the examination results for the first examination available after a student completes an applicable educational program.



- "Placement Rate Employed in the Field" is calculated by dividing the number of graduates gainfully employed in the field by the number of graduates available for employment.
- "Number of Graduates Taking Exam" is the number of graduates who took the first available exam in the reported calendar year.
- "First Available Exam Date" is the date for the first available exam after a student completed a program.
- "Passage Rate" is calculated by dividing the number of graduates who passed the exam by the number of graduates who took the reported licensing exam.
- "Number Who Passed First Available Exam" is the number of graduates who took and passed the first available licensing exam after completing the program.
- "Salary" is as reported by graduate or graduate's employer.
- "No Salary Information Reported" is the number of graduates for whom, after making reasonable attempts, the school was not able to obtain salary information.
- "n/a" indicates that information is not available because either the program is too new or the information is not applicable to the program.

Page 8 of 9 Published: 12/1/2022



STATE OF CALIFORNIA STUDENT'S RIGHT TO CANCEL

A signed and dated copy of right to cancel must be attached to the enrollment agreement/graduate registration form of every California resident enrolling at DeVry University.

The Bureau for Private Postsecondary Education (BPPE) requires a full refund will be made to any student who cancels the enrollment agreement and obtains a refund of charges paid through attendance at the first class session, or the seventh day after enrollment, whichever is later.

DeVry's California Buyer's Right to Cancel policy allows students to cancel their enrollment agreement at any time prior to midnight of the tenth business day after signing an enrollment agreement, or through attendance at the first class session, whichever is later, for a return of all monies paid. The application fee will be refunded within 10 business days. To cancel enrollment, submit a signed and dated notice stating the applicant no longer wishes to enroll with the applicant's name and address (required to process the cancellation) to:

By mail:

DeVry University 1200 East Diehl Road Naperville, IL 60563 Attn: Customer Service

By fax: 630-574-1968

By email: DVUApplicationCancellations@devry.edu

My signature below certifies that I have read and understand the information contained in the California Student's Right to Cancel and that I have received an exact copy.

Student's Name (print)	Student's Signature	Date	
Advisor's Signature	Date		

Page 9 of 9 Published: 12/1/2022



Undergraduate Certificate in Internet of Things

1.5 years with full-time enrollment 2970 E. Inland Empire Blvd., Ste. 100 Ontario, CA 91764 909-622-8866

www.devry.edu

SCHOOL PERFORMANCE FACT SHEET: Calendar years 2020 & 2021

On-Time Completion Rates (Graduation Rates) (includes data for the two calendar years prior to reporting)

Calendar Year	Number of Students Who Began The Program	Students Available for Graduation	Number of On- Time Graduates	On-Time Completion Rate
2020	n/a	n/a	n/a	n/a
2021	n/a	n/a	n/a	n/a

Stu	dent's Initials:	Date:	
Initial only after you have had suf	ficient time to read and	understand the information	on.

This program is new.

Therefore, the number of students who graduate, the number of students who are placed, or the starting salary you can earn after finishing the educational program are unknown at this time. Information regarding general salary and placement statistics may be available from government sources or from the institution, but is not equivalent to actual performance data.

This program began on 3/8/2021

As of 12/1/2023, two full years of data for this program will be available.



Job Placement Rates (includes data for the two calendar years prior to reporting)

Calendar Year	Number of Students Who Began Program	Number of Graduates	Graduates Available for Employment	Graduates Employed in the Field	Placement Rate % Employed in the Field
2020	n/a	n/a	n/a	n/a	n/a
2021	n/a	n/a	n/a	n/a	n/a

You may obtain from the institution a list of the employment positions determined to be in the field for which a student received education and training. For undergraduate programs, this information is found within the academic catalog accessible at https://www.devry.edu/d/US Catalog.pdf. For graduate programs, this information is found within the academic catalog accessible at https://www.devry.edu/d/Keller_Catalog.pdf.

Gainfully Employed Categories (includes data for the two calendar years prior to reporting)

Part-Time vs. Full-Time Employment

Calendar Year	Graduates Employed in the Field 20-29 Hours per Week	Graduates Employed in the Field at Least 30 Hours Per Week	Total Graduates Employed in the Field
2020	n/a	n/a	n/a
2021	n/a	n/a	n/a

Single Position vs. Concurrent Aggregated Position

Calendar Year	Graduates Employed in the Field in a Single Position	Graduates Employed in the Field in Concurrent Aggregated Positions	Total Graduates Employed in the Field
2020	n/a	n/a	n/a
2021	n/a	n/a	n/a



Self-Employed / Freelance Positions

Calendar Year	Graduates Employed who are Self-Employed or Working Freelance	Total Graduates Employed in the Field
2020	n/a	n/a
2021	n/a	n/a

Institutional Employment

Calendar Year	Graduates Employed in the Field who are Employed by the Institution, an Employer owned by the Institution, or an employer who Shares Ownership with the Institution.	Total Graduates Employed in the Field
2020	n/a	n/a
2021	n/a	n/a

Stadent's mitials.	Student's Initials:	Date:	
--------------------	---------------------	-------	--

Initial only after you have had sufficient time to read and understand the information.

License Examination Passage Rates (includes data for the two calendar years prior to reporting)

This program does not prepare students for a state licensure examination or this information is not available.

Calendar Year	Number of Graduates	Number of Students Taking Exam	Number Who Passed Exam	Number Who Failed Exam	Passage Rate
2020	n/a	n/a	n/a	n/a	n/a
2021	n/a	n/a	n/a	n/a	n/a

			Student's Initia	s:	Date:	
Initial only	, after	you have had	sufficient time	to read and un	nderstand	the information.



Salary and Wage Information (includes data for the two calendar years prior to reporting)

Annual Salary and Wages Reported for Graduates Employed in the Field

Calendar Year	Graduates Available for Employment	Graduates Employed in Field
2020	n/a	n/a
2021	n/a	n/a

Calendar Year	\$20,001 - \$25,000	\$25,001 - \$30,000	\$30,001 - \$35,000	\$35,001 - \$40,000	\$40,001 - \$45,000	\$45,001 - \$50,000	No Salary Information Reported
2020	n/a						
2021	n/a						

A list of sources used to substantiate salary disclosures is available from the school. To obtain this information, please contact a local student support advisor.

	Student's Initials:	Date:
Initial only after you have h	nad sufficient time to read	and understand the information.
Cost of Educational Program		
Total charges for the program for students cor	mpleting on time in 2020: \$	\$23,180
Total charges may be higher for students that	do not complete on time.	

Total charges for the program for students completing on time in 2021: \$23,180 Total charges may be higher for students that do not complete on time.

Stu	dent's Initials:	Date:

Initial only after you have had sufficient time to read and understand the information.

Page 4 of 9 Published: 12/1/2022



Federal Student Loan Debt

Calendar Year(s)	Most recent three year cohort default rate, as reported by the United States Department of Education.1	The percentage of enrolled students in 2020/21 receiving federal student loans to pay for this program.	The percentage of graduates in 2020/21 who took out federal student loans to pay for this program.	The average amount of federal student loan debt of 2020/21 graduates who took out federal student loans at this institution.
2020	8.6%	n/a	n/a	n/a
2021	2.3%	n/a	n/a	n/a

¹The percentage of students who defaulted on their federal student loans is called the Cohort Default Rate (CDR). It shows the percentage of this school's students who were more than 270 days (9 months) behind on their federal student loans within three years of when the first payment was due. This is the most recent CDR reported by the U.S. Department of Education.

Student's Initials:	Date:

Initial only after you have had sufficient time to read and understand the information.

Page 5 of 9 Published: 12/1/2022





This fact sheet is filed with the Bureau for Private Postsecondary Education. Regardless of any information you may have relating to completion rates, placement rates, starting salaries, or license exam passage rates, this fact sheet contains the information as calculated pursuant to state law.

Any questions a student may have regarding this fact sheet that have not been satisfactorily answered by the institution may be directed to the Bureau for Private Postsecondary Education at 1747 North Market, Suite 225, Sacramento, CA 95834, www.bppe.ca.gov, toll-free telephone number (888) 370-7589 or by fax (916) 263-1897.

School Performance Fact Sheet was reviewed and discussed with a school official prior to signing enrollment agreement.				
Student's Name (print)				
Student's Signature				
Advisor's Signature	 			

My signature below certifies that I have read and understand this School Performance Fact Sheet. The



Definitions

- "Number of Students Who Began the Program" means the number of students who began a program who
 were scheduled to complete the program within 100% of the published program length within the
 reporting calendar year and excludes all students who cancelled during the cancellation period.
- "Students Available for Graduation" is the number of students who began the program minus the number of students who have died, been incarcerated, or been called to active military duty.
- "Number of On-time Graduates" is the number of students who completed the program within 100% of the published program length within the reporting calendar year.
- "On-time Completion Rate" is the number of on-time graduates divided by the number of students available for graduation.
- "150% Graduates" is the number of students who completed the program within 150% of the program length (includes on-time graduates).
- "150% Completion Rate" is the number of students who completed the program in the reported calendar year within 150% of the published program length, including on-time graduates, divided by the number of students available for graduation.
- "Graduates Available for Employment" means the number of graduates minus the number of graduates unavailable for employment.
- "Graduates Unavailable for Employment" means the graduates who, after graduation, die, become
 incarcerated, are called to active military duty, are international students that leave the United States or
 do not have a visa allowing employment in the United States, or are continuing their education in an
 accredited or bureau-approved postsecondary institution.
- "Graduates Employed in the Field" means graduates who beginning within six months after a student completes the applicable educational program are gainfully employed, whose employment has been reported, and for whom the institution has documented verification of employment. For occupations for which the state requires passing an examination, the six month period begins after the announcement of the examination results for the first examination available after a student completes an applicable educational program.



- "Placement Rate Employed in the Field" is calculated by dividing the number of graduates gainfully employed in the field by the number of graduates available for employment.
- "Number of Graduates Taking Exam" is the number of graduates who took the first available exam in the reported calendar year.
- "First Available Exam Date" is the date for the first available exam after a student completed a program.
- "Passage Rate" is calculated by dividing the number of graduates who passed the exam by the number of graduates who took the reported licensing exam.
- "Number Who Passed First Available Exam" is the number of graduates who took and passed the first available licensing exam after completing the program.
- "Salary" is as reported by graduate or graduate's employer.
- "No Salary Information Reported" is the number of graduates for whom, after making reasonable attempts, the school was not able to obtain salary information.
- "n/a" indicates that information is not available because either the program is too new or the information is not applicable to the program.

Page 8 of 9 Published: 12/1/2022



STATE OF CALIFORNIA STUDENT'S RIGHT TO CANCEL

A signed and dated copy of right to cancel must be attached to the enrollment agreement/graduate registration form of every California resident enrolling at DeVry University.

The Bureau for Private Postsecondary Education (BPPE) requires a full refund will be made to any student who cancels the enrollment agreement and obtains a refund of charges paid through attendance at the first class session, or the seventh day after enrollment, whichever is later.

DeVry's California Buyer's Right to Cancel policy allows students to cancel their enrollment agreement at any time prior to midnight of the tenth business day after signing an enrollment agreement, or through attendance at the first class session, whichever is later, for a return of all monies paid. The application fee will be refunded within 10 business days. To cancel enrollment, submit a signed and dated notice stating the applicant no longer wishes to enroll with the applicant's name and address (required to process the cancellation) to:

By mail:

DeVry University 1200 East Diehl Road Naperville, IL 60563 Attn: Customer Service

By fax: 630-574-1968

By email: DVUApplicationCancellations@devry.edu

My signature below certifies that I have read and understand the information contained in the California Student's Right to Cancel and that I have received an exact copy.

Student's Name (print)	Student's Signature	Date	
Advisor's Signature	Date		

Page 9 of 9 Published: 12/1/2022



Undergraduate Certificate in Information Technology Essentials

1.5 years with full-time enrollment 2970 E. Inland Empire Blvd., Ste. 100 Ontario, CA 91764 909-622-8866

www.devry.edu

SCHOOL PERFORMANCE FACT SHEET: Calendar years 2020 & 2021

On-Time Completion Rates (Graduation Rates) (includes data for the two calendar years prior to reporting)

Calendar Year	Number of Students Who Began The Program	Students Available for Graduation	Number of On- Time Graduates	On-Time Completion Rate
2020	0	0	0	0%
2021	0	0	0	0%

			Student's Initia	ıls:	_Date:	
Initial only	after y	you have had	sufficient time	to read and un	derstand	the information.



Job Placement Rates (includes data for the two calendar years prior to reporting)

Calendar Year	Number of Students Who Began Program	Number of Graduates	Graduates Available for Employment	Graduates Employed in the Field	Placement Rate % Employed in the Field
2020	0	0	0	0	0%
2021	0	0	0	0	0%

You may obtain from the institution a list of the employment positions determined to be in the field for which a student received education and training. For undergraduate programs, this information is found within the academic catalog accessible at https://www.devry.edu/d/US. For graduate programs, this information is found within the academic catalog accessible at https://www.devry.edu/d/Keller_Catalog.pdf.

Gainfully Employed Categories (includes data for the two calendar years prior to reporting)

Part-Time vs. Full-Time Employment

Calendar Year	Graduates Employed in the Field 20-29 Hours per Week	Graduates Employed in the Field at Least 30 Hours Per Week	Total Graduates Employed in the Field
2020	0	0	0
2021	0	0	0

Single Position vs. Concurrent Aggregated Position

Calendar Year	Graduates Employed in the Field in a Single Position	Graduates Employed in the Field in Concurrent Aggregated Positions	Total Graduates Employed in the Field
2020	0	0	0
2021	0	0	0



Self-Employed / Freelance Positions

Calendar Year	Graduates Employed who are Self-Employed or Working Freelance	Total Graduates Employed in the Field
2020	0	0
2021	0	0

Institutional Employment

Calendar Year	Graduates Employed in the Field who are Employed by the Institution, an Employer owned by the Institution, or an employer who Shares Ownership with the Institution.	Total Graduates Employed in the Field
2020	0	0
2021	0	0

Student's Initials:	Date:	

Initial only after you have had sufficient time to read and understand the information.

License Examination Passage Rates (includes data for the two calendar years prior to reporting)

This program does not prepare students for a state licensure examination or this information is not available.

Calendar Year	Number of Graduates	Number of Students Taking Exam	Number Who Passed Exam	Number Who Failed Exam	Passage Rate
2020	n/a	n/a	n/a	n/a	n/a
2021	n/a	n/a	n/a	n/a	n/a

				9	Stuc	dent	t's	Initi	als:			_Da	te:						
 _	_	_	_	_				_		_	_	_		_	_	_	_	_	

Initial only after you have had sufficient time to read and understand the information.



Salary and Wage Information (includes data for the two calendar years prior to reporting)

Annual Salary and Wages Reported for Graduates Employed in the Field

Calendar Year	Graduates Available for Employment	Graduates Employed in Field
2020	0	0
2021	0	0

Calendar Year	\$20,001 - \$25,000	\$25,001 - \$30,000	\$30,001 - \$35,000	\$35,001 - \$40,000	\$40,001 - \$45,000	\$45,001 - \$50,000	No Salary Information Reported
2020	0	0	0	0	0	0	0
2021	0	0	0	0	0	0	0

A list of sources used to substantiate salary disclosures is available from the school. To obtain this information, please contact a local student support advisor.

Student's Initials:	Date:

Initial only after you have had sufficient time to read and understand the information.

Cost of Educational Program

Total charges for the program for students completing on time in 2020: \$14,077 Total charges may be higher for students that do not complete on time.

Total charges for the program for students completing on time in 2021: \$14,077 Total charges may be higher for students that do not complete on time.

Student's Initials:	Date:	
---------------------	-------	--

Initial only after you have had sufficient time to read and understand the information.

Page 4 of 9 Published: 12/1/2022



Federal Student Loan Debt

Calendar Year(s)	Most recent three year cohort default rate, as reported by the United States Department of Education.1	The percentage of enrolled students in 2020/21 receiving federal student loans to pay for this program.	The percentage of graduates in 2020/21 who took out federal student loans to pay for this program.	The average amount of federal student loan debt of 2020/21 graduates who took out federal student loans at this institution.
2020	8.6%	0%	0%	\$0
2021	2.3%	0%	0%	\$0

¹The percentage of students who defaulted on their federal student loans is called the Cohort Default Rate (CDR). It shows the percentage of this school's students who were more than 270 days (9 months) behind on their federal student loans within three years of when the first payment was due. This is the most recent CDR reported by the U.S. Department of Education.

Student's Initials:	 Date:
Student's Initials:	 Date:

Initial only after you have had sufficient time to read and understand the information.

Page 5 of 9 Published: 12/1/2022





This fact sheet is filed with the Bureau for Private Postsecondary Education. Regardless of any information you may have relating to completion rates, placement rates, starting salaries, or license exam passage rates, this fact sheet contains the information as calculated pursuant to state law.

Any questions a student may have regarding this fact sheet that have not been satisfactorily answered by the institution may be directed to the Bureau for Private Postsecondary Education at 1747 North Market, Suite 225, Sacramento, CA 95834, www.bppe.ca.gov, toll-free telephone number (888) 370-7589 or by fax (916) 263-1897.

School Performance Fact Sheet was reviewe enrollment agreement.	d and discussed with a school official prior to signing an
Student's Name (print)	
Student's Signature	
Advisor's Signature	

My signature below certifies that I have read and understand this School Performance Fact Sheet. The



Definitions

- "Number of Students Who Began the Program" means the number of students who began a program who were scheduled to complete the program within 100% of the published program length within the reporting calendar year and excludes all students who cancelled during the cancellation period.
- "Students Available for Graduation" is the number of students who began the program minus the number of students who have died, been incarcerated, or been called to active military duty.
- "Number of On-time Graduates" is the number of students who completed the program within 100% of the published program length within the reporting calendar year.
- "On-time Completion Rate" is the number of on-time graduates divided by the number of students available for graduation.
- "150% Graduates" is the number of students who completed the program within 150% of the program length (includes on-time graduates).
- "150% Completion Rate" is the number of students who completed the program in the reported calendar year within 150% of the published program length, including on-time graduates, divided by the number of students available for graduation.
- "Graduates Available for Employment" means the number of graduates minus the number of graduates unavailable for employment.
- "Graduates Unavailable for Employment" means the graduates who, after graduation, die, become incarcerated, are called to active military duty, are international students that leave the United States or do not have a visa allowing employment in the United States, or are continuing their education in an accredited or bureau-approved postsecondary institution.
- "Graduates Employed in the Field" means graduates who beginning within six months after a student completes the applicable educational program are gainfully employed, whose employment has been reported, and for whom the institution has documented verification of employment. For occupations for which the state requires passing an examination, the six month period begins after the announcement of the examination results for the first examination available after a student completes an applicable educational program.



- "Placement Rate Employed in the Field" is calculated by dividing the number of graduates gainfully employed in the field by the number of graduates available for employment.
- "Number of Graduates Taking Exam" is the number of graduates who took the first available exam in the reported calendar year.
- "First Available Exam Date" is the date for the first available exam after a student completed a program.
- "Passage Rate" is calculated by dividing the number of graduates who passed the exam by the number of graduates who took the reported licensing exam.
- "Number Who Passed First Available Exam" is the number of graduates who took and passed the first available licensing exam after completing the program.
- "Salary" is as reported by graduate or graduate's employer.
- "No Salary Information Reported" is the number of graduates for whom, after making reasonable attempts, the school was not able to obtain salary information.
- "n/a" indicates that information is not available because either the program is too new or the information is not applicable to the program.

Page 8 of 9 Published: 12/1/2022



STATE OF CALIFORNIA STUDENT'S RIGHT TO CANCEL

A signed and dated copy of right to cancel must be attached to the enrollment agreement/graduate registration form of every California resident enrolling at DeVry University.

The Bureau for Private Postsecondary Education (BPPE) requires a full refund will be made to any student who cancels the enrollment agreement and obtains a refund of charges paid through attendance at the first class session, or the seventh day after enrollment, whichever is later.

DeVry's California Buyer's Right to Cancel policy allows students to cancel their enrollment agreement at any time prior to midnight of the tenth business day after signing an enrollment agreement, or through attendance at the first class session, whichever is later, for a return of all monies paid. The application fee will be refunded within 10 business days. To cancel enrollment, submit a signed and dated notice stating the applicant no longer wishes to enroll with the applicant's name and address (required to process the cancellation) to:

By mail:

DeVry University 1200 East Diehl Road Naperville, IL 60563 Attn: Customer Service

By fax: 630-574-1968

By email: DVUApplicationCancellations@devry.edu

My signature below certifies that I have read and understand the information contained in the California Student's Right to Cancel and that I have received an exact copy.

Student's Name (print)	Student's Signature	Date	
Advisor's Signature	Date		

Page 9 of 9 Published: 12/1/2022



Undergraduate Certificate in Cloud Computing

1.5 years with full-time enrollment 2970 E. Inland Empire Blvd., Ste. 100 Ontario, CA 91764 909-622-8866

www.devry.edu

SCHOOL PERFORMANCE FACT SHEET: Calendar years 2020 & 2021

On-Time Completion Rates (Graduation Rates) (includes data for the two calendar years prior to reporting)

Calendar Year	Number of Students Who Began The Program	Students Available for Graduation	Number of On- Time Graduates	On-Time Completion Rate
2020	n/a	n/a	n/a	n/a
2021	n/a	n/a	n/a	n/a

	Student's Initials:	Date:	
Initial only afte	r you have had sufficient time to	read and understar	d the information.

This program is new.

Therefore, the number of students who graduate, the number of students who are placed, or the starting salary you can earn after finishing the educational program are unknown at this time. Information regarding general salary and placement statistics may be available from government sources or from the institution, but is not equivalent to actual performance data.

This program began on 07/08/2021

As of 12/1/2023, two full years of data for this program will be available.



Job Placement Rates (includes data for the two calendar years prior to reporting)

Calendar Year	Number of Students Who Began Program	Number of Graduates	Graduates Available for Employment	Graduates Employed in the Field	Placement Rate % Employed in the Field
2020	n/a	n/a	n/a	n/a	n/a
2021	n/a	n/a	n/a	n/a	n/a

You may obtain from the institution a list of the employment positions determined to be in the field for which a student received education and training. For undergraduate programs, this information is found within the academic catalog accessible at https://www.devry.edu/d/US Catalog.pdf. For graduate programs, this information is found within the academic catalog accessible at https://www.devry.edu/d/Keller_Catalog.pdf.

Gainfully Employed Categories (includes data for the two calendar years prior to reporting)

Part-Time vs. Full-Time Employment

Calendar Year	Graduates Employed in the Field 20-29 Hours per Week	Graduates Employed in the Field at Least 30 Hours Per Week	Total Graduates Employed in the Field
2020	n/a	n/a	n/a
2021	n/a	n/a	n/a

Single Position vs. Concurrent Aggregated Position

Calendar Year	Graduates Employed in the Field in a Single Position	Graduates Employed in the Field in Concurrent Aggregated Positions	Total Graduates Employed in the Field
2020	n/a	n/a	n/a
2021	n/a	n/a	n/a



Self-Employed / Freelance Positions

Calendar Year	Graduates Employed who are Self-Employed or Working Freelance	Total Graduates Employed in the Field
2020	n/a	n/a
2021	n/a	n/a

Institutional Employment

Calendar Year	Graduates Employed in the Field who are Employed by the Institution, an Employer owned by the Institution, or an employer who Shares Ownership with the Institution.	Total Graduates Employed in the Field
2020	n/a	n/a
2021	n/a	n/a

	Student's Initials:	Date:	
--	---------------------	-------	--

Initial only after you have had sufficient time to read and understand the information.

License Examination Passage Rates (includes data for the two calendar years prior to reporting)

This program does not prepare students for a state licensure examination or this information is not available.

Calendar Year	Number of Graduates	Number of Students Taking Exam	Number Who Passed Exam	Number Who Failed Exam	Passage Rate
2020	n/a	n/a	n/a	n/a	n/a
2021	n/a	n/a	n/a	n/a	n/a

			Student's Initia	als:	Date:	
Initial only	after	you have had	sufficient time	to read and	understand	the information.

Page 3 of 9 Published: 12/1/2022



Salary and Wage Information (includes data for the two calendar years prior to reporting)

Annual Salary and Wages Reported for Graduates Employed in the Field

Calendar Year	Graduates Available for Employment	Graduates Employed in Field
2020	n/a	n/a
2021	n/a	n/a

Calendar Year	\$20,001 - \$25,000	\$25,001 - \$30,000	\$30,001 - \$35,000	\$35,001 - \$40,000	\$40,001 - \$45,000	\$45,001 - \$50,000	No Salary Information Reported
2020	n/a						
2021	n/a						

A list of sources used to substantiate salary disclosures is available from the school. To obtain this information, please contact a local student support advisor.

	Student's Initials:	Date:
Initial only afte	er you have had sufficient time to read a	and understand the information.
Cost of Educational Program	L	
Total charges for the program for	students completing on time in 2020: \$2	23,180
Total charges may be higher for st	tudents that do not complete on time.	

Total charges for the program for students completing on time in 2021: \$23,180 Total charges may be higher for students that do not complete on time.

Stu	dent's Initials:	Date:

Initial only after you have had sufficient time to read and understand the information.

Page 4 of 9 Published: 12/1/2022



Federal Student Loan Debt

Calendar Year(s)	Most recent three year cohort default rate, as reported by the United States Department of Education.1	The percentage of enrolled students in 2020/21 receiving federal student loans to pay for this program.	The percentage of graduates in 2020/21 who took out federal student loans to pay for this program.	The average amount of federal student loan debt of 2020/21 graduates who took out federal student loans at this institution.
2020	8.6%	n/a	n/a	n/a
2021	2.3%	n/a	n/a	n/a

¹The percentage of students who defaulted on their federal student loans is called the Cohort Default Rate (CDR). It shows the percentage of this school's students who were more than 270 days (9 months) behind on their federal student loans within three years of when the first payment was due. This is the most recent CDR reported by the U.S. Department of Education.

Student's Initials:	Date:

Initial only after you have had sufficient time to read and understand the information.

Page 5 of 9 Published: 12/1/2022





This fact sheet is filed with the Bureau for Private Postsecondary Education. Regardless of any information you may have relating to completion rates, placement rates, starting salaries, or license exam passage rates, this fact sheet contains the information as calculated pursuant to state law.

Any questions a student may have regarding this fact sheet that have not been satisfactorily answered by the institution may be directed to the Bureau for Private Postsecondary Education at 1747 North Market, Suite 225, Sacramento, CA 95834, www.bppe.ca.gov, toll-free telephone number (888) 370-7589 or by fax (916) 263-1897.

School Performance Fact Sheet was reviewed and discussed with a school official prior to signing ar enrollment agreement.				
Student's Name (print)				
Student's Signature				
Advisor's Signature	 			

My signature below certifies that I have read and understand this School Performance Fact Sheet. The



Definitions

- "Number of Students Who Began the Program" means the number of students who began a program who were scheduled to complete the program within 100% of the published program length within the reporting calendar year and excludes all students who cancelled during the cancellation period.
- "Students Available for Graduation" is the number of students who began the program minus the number of students who have died, been incarcerated, or been called to active military duty.
- "Number of On-time Graduates" is the number of students who completed the program within 100% of the published program length within the reporting calendar year.
- "On-time Completion Rate" is the number of on-time graduates divided by the number of students available for graduation.
- "150% Graduates" is the number of students who completed the program within 150% of the program length (includes on-time graduates).
- "150% Completion Rate" is the number of students who completed the program in the reported calendar year within 150% of the published program length, including on-time graduates, divided by the number of students available for graduation.
- "Graduates Available for Employment" means the number of graduates minus the number of graduates unavailable for employment.
- "Graduates Unavailable for Employment" means the graduates who, after graduation, die, become incarcerated, are called to active military duty, are international students that leave the United States or do not have a visa allowing employment in the United States, or are continuing their education in an accredited or bureau-approved postsecondary institution.
- "Graduates Employed in the Field" means graduates who beginning within six months after a student completes the applicable educational program are gainfully employed, whose employment has been reported, and for whom the institution has documented verification of employment. For occupations for which the state requires passing an examination, the six month period begins after the announcement of the examination results for the first examination available after a student completes an applicable educational program.



- "Placement Rate Employed in the Field" is calculated by dividing the number of graduates gainfully employed in the field by the number of graduates available for employment.
- "Number of Graduates Taking Exam" is the number of graduates who took the first available exam in the reported calendar year.
- "First Available Exam Date" is the date for the first available exam after a student completed a program.
- "Passage Rate" is calculated by dividing the number of graduates who passed the exam by the number of graduates who took the reported licensing exam.
- "Number Who Passed First Available Exam" is the number of graduates who took and passed the first available licensing exam after completing the program.
- "Salary" is as reported by graduate or graduate's employer.
- "No Salary Information Reported" is the number of graduates for whom, after making reasonable attempts, the school was not able to obtain salary information.
- "n/a" indicates that information is not available because either the program is too new or the information is not applicable to the program.

Page 8 of 9 Published: 12/1/2022



STATE OF CALIFORNIA STUDENT'S RIGHT TO CANCEL

A signed and dated copy of right to cancel must be attached to the enrollment agreement/graduate registration form of every California resident enrolling at DeVry University.

The Bureau for Private Postsecondary Education (BPPE) requires a full refund will be made to any student who cancels the enrollment agreement and obtains a refund of charges paid through attendance at the first class session, or the seventh day after enrollment, whichever is later.

DeVry's California Buyer's Right to Cancel policy allows students to cancel their enrollment agreement at any time prior to midnight of the tenth business day after signing an enrollment agreement, or through attendance at the first class session, whichever is later, for a return of all monies paid. The application fee will be refunded within 10 business days. To cancel enrollment, submit a signed and dated notice stating the applicant no longer wishes to enroll with the applicant's name and address (required to process the cancellation) to:

By mail:

DeVry University 1200 East Diehl Road Naperville, IL 60563 Attn: Customer Service

By fax: 630-574-1968

By email: DVUApplicationCancellations@devry.edu

My signature below certifies that I have read and understand the information contained in the California Student's Right to Cancel and that I have received an exact copy.

Student's Name (print)	Student's Signature	Date	
Advisor's Signature	Date		

Page 9 of 9 Published: 12/1/2022



Associate of Applied Science in Business

2 years with full-time enrollment

2655 Camino Del Rio N., Ste. 205 San Diego, CA 92108

619-683-2446

www.devry.edu

SCHOOL PERFORMANCE FACT SHEET: Calendar years 2020 & 2021

On-Time Completion Rates (Graduation Rates) (includes data for the two calendar years prior to reporting)

Calendar Year	Number of Students Who Began The Program	Students Available for Graduation	Number of On- Time Graduates	On-Time Completion Rate
2020	9	8	2	25%
2021	0	0	0	0%

			Student's Initial	s:	Date:	
Initial only	after	you have had	sufficient time t	o read and und	derstand	the information.



Job Placement Rates (includes data for the two calendar years prior to reporting)

Calendar Year	Number of Students Who Began Program	Number of Graduates	Graduates Available for Employment	Graduates Employed in the Field	Placement Rate % Employed in the Field
2020	9	2	2	0	0%
2021	0	0	0	0	0%

You may obtain from the institution a list of the employment positions determined to be in the field for which a student received education and training. For undergraduate programs, this information is found within the academic catalog accessible at https://www.devry.edu/d/US Catalog.pdf. For graduate programs, this information is found within the academic catalog accessible at https://www.devry.edu/d/Keller_Catalog.pdf.

Gainfully Employed Categories (includes data for the two calendar years prior to reporting)

Part-Time vs. Full-Time Employment

Calendar Year	Graduates Employed in the Field 20-29 Hours per Week	Graduates Employed in the Field at Least 30 Hours Per Week	Total Graduates Employed in the Field
2020	0	0	0
2021	0	0	0

Single Position vs. Concurrent Aggregated Position

Calendar Year	Graduates Employed in the Field in a Single Position	Graduates Employed in the Field in Concurrent Aggregated Positions	Total Graduates Employed in the Field
2020	0	0	0
2021	0	0	0



Self-Employed / Freelance Positions

Calendar Year	Graduates Employed who are Self-Employed or Working Freelance	Total Graduates Employed in the Field
2020	0	0
2021	0	0

Institutional Employment

Calendar Year	Graduates Employed in the Field who are Employed by the Institution, an Employer owned by the Institution, or an employer who Shares Ownership with the Institution.	Total Graduates Employed in the Field
2020	0	0
2021	0	0

	Student's Initials:	Date:	
--	---------------------	-------	--

Initial only after you have had sufficient time to read and understand the information.

License Examination Passage Rates (includes data for the two calendar years prior to reporting)

This program does not prepare students for a state licensure examination or this information is not available.

Calendar Year	Number of Graduates	Number of Students Taking Exam	Number Who Passed Exam	Number Who Failed Exam	Passage Rate
2020	n/a	n/a	n/a	n/a	n/a
2021	n/a	n/a	n/a	n/a	n/a

				Student	t's Initia	ls:			Date	:		
 _	_	_	_		_		_	_	_			_

Initial only after you have had sufficient time to read and understand the information.



Salary and Wage Information (includes data for the two calendar years prior to reporting)

Annual Salary and Wages Reported for Graduates Employed in the Field

Calendar Year	Graduates Available for Employment	Graduates Employed in Field
2020	2	0
2021	0	0

Calendar Year	\$20,001 - \$25,000	\$25,001 - \$30,000	\$30,001 - \$35,000	\$35,001 - \$40,000	\$40,001 - \$45,000	\$45,001 - \$50,000	No Salary Information Reported
2020	0	0	0	0	0	0	2
2021	0	0	0	0	0	0	0

A list of sources used to substantiate salary disclosures is available from the school. To obtain this information, please contact a local student support advisor.

Student's Initials:	 ate:	

Initial only after you have had sufficient time to read and understand the information.

Cost of Educational Program

Total charges for the program for students completing on time in 2020: \$34,104 Total charges may be higher for students that do not complete on time.

Total charges for the program for students completing on time in 2021: \$34,104 Total charges may be higher for students that do not complete on time.

Student's Initials:Date:	
--------------------------	--

Initial only after you have had sufficient time to read and understand the information.

Page 4 of 9 Published: 12/1/2022



Federal Student Loan Debt

Calendar Year(s)	Most recent three year cohort default rate, as reported by the United States Department of Education.1	The percentage of enrolled students in 2020/21 receiving federal student loans to pay for this program.	The percentage of graduates in 2020/21 who took out federal student loans to pay for this program.	The average amount of federal student loan debt of 2020/21 graduates who took out federal student loans at this institution.
2020	8.6%	0%	0%	\$0
2021	2.3%	0%	0%	\$0

¹The percentage of students who defaulted on their federal student loans is called the Cohort Default Rate (CDR). It shows the percentage of this school's students who were more than 270 days (9 months) behind on their federal student loans within three years of when the first payment was due. This is the most recent CDR reported by the U.S. Department of Education.

Student's Initials:	 Date:
Student's Initials:	 Date:

Initial only after you have had sufficient time to read and understand the information.

Page 5 of 9 Published: 12/1/2022





This fact sheet is filed with the Bureau for Private Postsecondary Education. Regardless of any information you may have relating to completion rates, placement rates, starting salaries, or license exam passage rates, this fact sheet contains the information as calculated pursuant to state law.

Any questions a student may have regarding this fact sheet that have not been satisfactorily answered by the institution may be directed to the Bureau for Private Postsecondary Education at 1747 North Market, Suite 225, Sacramento, CA 95834, www.bppe.ca.gov, toll-free telephone number (888) 370-7589 or by fax (916) 263-1897.

School Performance Fact Sheet was reviewe enrollment agreement.	d and discussed with a school official prior to signing an
Student's Name (print)	
Student's Signature	
Advisor's Signature	

My signature below certifies that I have read and understand this School Performance Fact Sheet. The



Definitions

- "Number of Students Who Began the Program" means the number of students who began a program who were scheduled to complete the program within 100% of the published program length within the reporting calendar year and excludes all students who cancelled during the cancellation period.
- "Students Available for Graduation" is the number of students who began the program minus the number of students who have died, been incarcerated, or been called to active military duty.
- "Number of On-time Graduates" is the number of students who completed the program within 100% of the published program length within the reporting calendar year.
- "On-time Completion Rate" is the number of on-time graduates divided by the number of students available for graduation.
- "150% Graduates" is the number of students who completed the program within 150% of the program length (includes on-time graduates).
- "150% Completion Rate" is the number of students who completed the program in the reported calendar year within 150% of the published program length, including on-time graduates, divided by the number of students available for graduation.
- "Graduates Available for Employment" means the number of graduates minus the number of graduates unavailable for employment.
- "Graduates Unavailable for Employment" means the graduates who, after graduation, die, become incarcerated, are called to active military duty, are international students that leave the United States or do not have a visa allowing employment in the United States, or are continuing their education in an accredited or bureau-approved postsecondary institution.
- "Graduates Employed in the Field" means graduates who beginning within six months after a student completes the applicable educational program are gainfully employed, whose employment has been reported, and for whom the institution has documented verification of employment. For occupations for which the state requires passing an examination, the six month period begins after the announcement of the examination results for the first examination available after a student completes an applicable educational program.



- "Placement Rate Employed in the Field" is calculated by dividing the number of graduates gainfully employed in the field by the number of graduates available for employment.
- "Number of Graduates Taking Exam" is the number of graduates who took the first available exam in the reported calendar year.
- "First Available Exam Date" is the date for the first available exam after a student completed a program.
- "Passage Rate" is calculated by dividing the number of graduates who passed the exam by the number of graduates who took the reported licensing exam.
- "Number Who Passed First Available Exam" is the number of graduates who took and passed the first available licensing exam after completing the program.
- "Salary" is as reported by graduate or graduate's employer.
- "No Salary Information Reported" is the number of graduates for whom, after making reasonable attempts, the school was not able to obtain salary information.
- "n/a" indicates that information is not available because either the program is too new or the information is not applicable to the program.

Page 8 of 9 Published: 12/1/2022



STATE OF CALIFORNIA STUDENT'S RIGHT TO CANCEL

A signed and dated copy of right to cancel must be attached to the enrollment agreement/graduate registration form of every California resident enrolling at DeVry University.

The Bureau for Private Postsecondary Education (BPPE) requires a full refund will be made to any student who cancels the enrollment agreement and obtains a refund of charges paid through attendance at the first class session, or the seventh day after enrollment, whichever is later.

DeVry's California Buyer's Right to Cancel policy allows students to cancel their enrollment agreement at any time prior to midnight of the tenth business day after signing an enrollment agreement, or through attendance at the first class session, whichever is later, for a return of all monies paid. The application fee will be refunded within 10 business days. To cancel enrollment, submit a signed and dated notice stating the applicant no longer wishes to enroll with the applicant's name and address (required to process the cancellation) to:

By mail:

DeVry University 1200 East Diehl Road Naperville, IL 60563 Attn: Customer Service

By fax: 630-574-1968

By email: DVUApplicationCancellations@devry.edu

My signature below certifies that I have read and understand the information contained in the California Student's Right to Cancel and that I have received an exact copy.

Student's Name (print)	Student's Signature	Date	
Advisor's Signature	Date		

Page 9 of 9 Published: 12/1/2022



Associate of Applied Science in Information Technology and Networking

2 years with full-time enrollment 2655 Camino Del Rio N., Ste. 205 San Diego, CA 92108 619-683-2446

www.devry.edu

SCHOOL PERFORMANCE FACT SHEET: Calendar years 2020 & 2021

On-Time Completion Rates (Graduation Rates) (includes data for the two calendar years prior to reporting)

Calendar Year	Number of Students Who Began The Program	Students Available for Graduation	Number of On- Time Graduates	On-Time Completion Rate
2020	0	0	0	0%
2021	2	2	1	50%

	Student's Initials:	Date:	
Initial only after you have had	sufficient time to read	d and understand th	a information



Job Placement Rates (includes data for the two calendar years prior to reporting)

Calendar Year	Number of Students Who Began Program	Number of Graduates	Graduates Available for Employment	Graduates Employed in the Field	Placement Rate % Employed in the Field
2020	0	0	0	0	0%
2021	2	1	1	0	0%

You may obtain from the institution a list of the employment positions determined to be in the field for which a student received education and training. For undergraduate programs, this information is found within the academic catalog accessible at https://www.devry.edu/d/US. For graduate programs, this information is found within the academic catalog accessible at https://www.devry.edu/d/Keller_Catalog.pdf.

Gainfully Employed Categories (includes data for the two calendar years prior to reporting)

Part-Time vs. Full-Time Employment

Calendar Year	Graduates Employed in the Field 20-29 Hours per Week	Graduates Employed in the Field at Least 30 Hours Per Week	Total Graduates Employed in the Field
2020	0	0	0
2021	0	0	0

Single Position vs. Concurrent Aggregated Position

Calendar Year	Graduates Employed in the Field in a Single Position	Graduates Employed in the Field in Concurrent Aggregated Positions	Total Graduates Employed in the Field
2020	0	0	0
2021	0	0	0



Self-Employed / Freelance Positions

Calendar Year	Graduates Employed who are Self-Employed or Working Freelance	Total Graduates Employed in the Field
2020	0	0
2021	0	0

Institutional Employment

Calendar Year	Graduates Employed in the Field who are Employed by the Institution, an Employer owned by the Institution, or an employer who Shares Ownership with the Institution.	Total Graduates Employed in the Field
2020	0	0
2021	0	0

Student's Initials: Date:	Student's Initials: Date:
---------------------------	---------------------------

Initial only after you have had sufficient time to read and understand the information.

License Examination Passage Rates (includes data for the two calendar years prior to reporting)

This program does not prepare students for a state licensure examination or this information is not available.

Calendar Year	Number of Graduates	Number of Students Taking Exam	Number Who Passed Exam	Number Who Failed Exam	Passage Rate
2020	n/a	n/a	n/a	n/a	n/a
2021	n/a	n/a	n/a	n/a	n/a

	Student's Initials:	Date:	
Initial only after	you have had sufficient time to re	ead and understan	d the information.



Salary and Wage Information (includes data for the two calendar years prior to reporting)

Annual Salary and Wages Reported for Graduates Employed in the Field

Calendar Year	Graduates Available for Employment	Graduates Employed in Field
2020	0	0
2021	1	0

Calendar Year	\$20,001 - \$25,000	\$25,001 - \$30,000	\$30,001 - \$35,000	\$35,001 - \$40,000	\$40,001 - \$45,000	\$45,001 - \$50,000	No Salary Information Reported
2020	0	0	0	0	0	0	0
2021	0	0	0	0	0	0	1

A list of sources used to substantiate salary disclosures is available from the school. To obtain this information, please contact a local student support advisor.

Student's Initials:	Date:	

Initial only after you have had sufficient time to read and understand the information.

Cost of Educational Program

Total charges for the program for students completing on time in 2020: \$34,920 Total charges may be higher for students that do not complete on time.

Total charges for the program for students completing on time in 2021: \$34,920 Total charges may be higher for students that do not complete on time.

Student's	s Initials:	Date:

Initial only after you have had sufficient time to read and understand the information.

Page 4 of 9 Published: 12/1/2022



Federal Student Loan Debt

Calendar Year(s)	Most recent three year cohort default rate, as reported by the United States Department of Education.1	The percentage of enrolled students in 2020/21 receiving federal student loans to pay for this program.	The percentage of graduates in 2020/21 who took out federal student loans to pay for this program.	The average amount of federal student loan debt of 2020/21 graduates who took out federal student loans at this institution.
2020	8.6%	0%	0%	\$0
2021	2.3%	50%	0%	\$37,830

¹The percentage of students who defaulted on their federal student loans is called the Cohort Default Rate (CDR). It shows the percentage of this school's students who were more than 270 days (9 months) behind on their federal student loans within three years of when the first payment was due. This is the most recent CDR reported by the U.S. Department of Education.

Student's Initials:	 Date:
Student's Initials:	 Date:

Initial only after you have had sufficient time to read and understand the information.

Page 5 of 9 Published: 12/1/2022





This fact sheet is filed with the Bureau for Private Postsecondary Education. Regardless of any information you may have relating to completion rates, placement rates, starting salaries, or license exam passage rates, this fact sheet contains the information as calculated pursuant to state law.

Any questions a student may have regarding this fact sheet that have not been satisfactorily answered by the institution may be directed to the Bureau for Private Postsecondary Education at 1747 North Market, Suite 225, Sacramento, CA 95834, www.bppe.ca.gov, toll-free telephone number (888) 370-7589 or by fax (916) 263-1897.

School Performance Fact Sheet was reviewed and discussed with a school official prior to signing a enrollment agreement.				
Student's Name (print)				
Student's Signature				
Advisor's Signature	 			

My signature below certifies that I have read and understand this School Performance Fact Sheet. The



Definitions

- "Number of Students Who Began the Program" means the number of students who began a program who were scheduled to complete the program within 100% of the published program length within the reporting calendar year and excludes all students who cancelled during the cancellation period.
- "Students Available for Graduation" is the number of students who began the program minus the number of students who have died, been incarcerated, or been called to active military duty.
- "Number of On-time Graduates" is the number of students who completed the program within 100% of the published program length within the reporting calendar year.
- "On-time Completion Rate" is the number of on-time graduates divided by the number of students available for graduation.
- "150% Graduates" is the number of students who completed the program within 150% of the program length (includes on-time graduates).
- "150% Completion Rate" is the number of students who completed the program in the reported calendar year within 150% of the published program length, including on-time graduates, divided by the number of students available for graduation.
- "Graduates Available for Employment" means the number of graduates minus the number of graduates unavailable for employment.
- "Graduates Unavailable for Employment" means the graduates who, after graduation, die, become incarcerated, are called to active military duty, are international students that leave the United States or do not have a visa allowing employment in the United States, or are continuing their education in an accredited or bureau-approved postsecondary institution.
- "Graduates Employed in the Field" means graduates who beginning within six months after a student completes the applicable educational program are gainfully employed, whose employment has been reported, and for whom the institution has documented verification of employment. For occupations for which the state requires passing an examination, the six month period begins after the announcement of the examination results for the first examination available after a student completes an applicable educational program.



- "Placement Rate Employed in the Field" is calculated by dividing the number of graduates gainfully employed in the field by the number of graduates available for employment.
- "Number of Graduates Taking Exam" is the number of graduates who took the first available exam in the reported calendar year.
- "First Available Exam Date" is the date for the first available exam after a student completed a program.
- "Passage Rate" is calculated by dividing the number of graduates who passed the exam by the number of graduates who took the reported licensing exam.
- "Number Who Passed First Available Exam" is the number of graduates who took and passed the first available licensing exam after completing the program.
- "Salary" is as reported by graduate or graduate's employer.
- "No Salary Information Reported" is the number of graduates for whom, after making reasonable attempts, the school was not able to obtain salary information.
- "n/a" indicates that information is not available because either the program is too new or the information is not applicable to the program.

Page 8 of 9 Published: 12/1/2022



STATE OF CALIFORNIA STUDENT'S RIGHT TO CANCEL

A signed and dated copy of right to cancel must be attached to the enrollment agreement/graduate registration form of every California resident enrolling at DeVry University.

The Bureau for Private Postsecondary Education (BPPE) requires a full refund will be made to any student who cancels the enrollment agreement and obtains a refund of charges paid through attendance at the first class session, or the seventh day after enrollment, whichever is later.

DeVry's California Buyer's Right to Cancel policy allows students to cancel their enrollment agreement at any time prior to midnight of the tenth business day after signing an enrollment agreement, or through attendance at the first class session, whichever is later, for a return of all monies paid. The application fee will be refunded within 10 business days. To cancel enrollment, submit a signed and dated notice stating the applicant no longer wishes to enroll with the applicant's name and address (required to process the cancellation) to:

By mail:

DeVry University 1200 East Diehl Road Naperville, IL 60563 Attn: Customer Service

By fax: 630-574-1968

By email: DVUApplicationCancellations@devry.edu

My signature below certifies that I have read and understand the information contained in the California Student's Right to Cancel and that I have received an exact copy.

Student's Name (print)	Student's Signature	Date	
Advisor's Signature	Date		

Page 9 of 9 Published: 12/1/2022



Bachelor of Science in Business Administration

4 years with full-time enrollment 2655 Camino Del Rio N., Ste. 205 San Diego, CA 92108 619-683-2446

www.devry.edu

SCHOOL PERFORMANCE FACT SHEET: Calendar years 2020 & 2021

On-Time Completion Rates (Graduation Rates) (includes data for the two calendar years prior to reporting)

Calendar Year	Number of Students Who Began The Program	Students Available for Graduation	Number of On- Time Graduates	On-Time Completion Rate
2020	31	31	6	19.4%
2021	2	2	2	100%

		Student's Initials:	Date:	
Initial only a	fter you have h	nad sufficient time to read a	nd understand	the information.



Job Placement Rates (includes data for the two calendar years prior to reporting)

Calendar Year	Number of Students Who Began Program	Number of Graduates	Graduates Available for Employment	Graduates Employed in the Field	Placement Rate % Employed in the Field
2020	31	6	6	0	0%
2021	2	2	1	0	0%

You may obtain from the institution a list of the employment positions determined to be in the field for which a student received education and training. For undergraduate programs, this information is found within the academic catalog accessible at https://www.devry.edu/d/US Catalog.pdf. For graduate programs, this information is found within the academic catalog accessible at https://www.devry.edu/d/Keller_Catalog.pdf.

Gainfully Employed Categories (includes data for the two calendar years prior to reporting)

Part-Time vs. Full-Time Employment

Calendar Year	Graduates Employed in the Field 20-29 Hours per Week	Graduates Employed in the Field at Least 30 Hours Per Week	Total Graduates Employed in the Field
2020	0	0	0
2021	0	0	0

Single Position vs. Concurrent Aggregated Position

Calendar Year	Graduates Employed in the Field in a Single Position	Graduates Employed in the Field in Concurrent Aggregated Positions	Total Graduates Employed in the Field
2020	0	0	0
2021	0	0	0



Self-Employed / Freelance Positions

Calendar Year	Graduates Employed who are Self-Employed or Working Freelance	Total Graduates Employed in the Field
2020	0	0
2021	0	0

Institutional Employment

Calendar Year	Graduates Employed in the Field who are Employed by the Institution, an Employer owned by the Institution, or an employer who Shares Ownership with the Institution.	Total Graduates Employed in the Field
2020	0	0
2021	0	0

	Student's Initials:	Date:	
--	---------------------	-------	--

Initial only after you have had sufficient time to read and understand the information.

License Examination Passage Rates (includes data for the two calendar years prior to reporting)

This program does not prepare students for a state licensure examination or this information is not available.

Calendar Year	Number of Graduates	Number of Students Taking Exam	Number Who Passed Exam	Number Who Failed Exam	Passage Rate
2020	n/a	n/a	n/a	n/a	n/a
2021	n/a	n/a	n/a	n/a	n/a

				Student	t's Initia	ls:			Date	:		
 _	_	_	_		_		_	_	_			_

Initial only after you have had sufficient time to read and understand the information.



Salary and Wage Information (includes data for the two calendar years prior to reporting)

Annual Salary and Wages Reported for Graduates Employed in the Field

Calendar Year	Graduates Available for Employment	Graduates Employed in Field
2020	6	0
2021	1	0

Calendar Year	\$20,001 - \$25,000	\$25,001 - \$30,000	\$30,001 - \$35,000	\$35,001 - \$40,000	\$40,001 - \$45,000	\$45,001 - \$50,000	No Salary Information Reported
2020	0	0	0	0	0	0	6
2021	0	0	0	0	0	0	1

A list of sources used to substantiate salary disclosures is available from the school. To obtain this information, please contact a local student support advisor.

	Student's Initials:	Date:	
Initial only after you have ha	d sufficient time to	read and understan	d the information.

Cost of Educational Program

Total charges for the program for students completing on time in 2020: \$68,806 Total charges may be higher for students that do not complete on time.

Total charges for the program for students completing on time in 2021: \$68,806 Total charges may be higher for students that do not complete on time.

e:
t

Initial only after you have had sufficient time to read and understand the information.

Page 4 of 9 Published: 12/1/2022



Federal Student Loan Debt

Calendar Year(s)	Most recent three year cohort default rate, as reported by the United States Department of Education.1	The percentage of enrolled students in 2020/21 receiving federal student loans to pay for this program.	The percentage of graduates in 2020/21 who took out federal student loans to pay for this program.	The average amount of federal student loan debt of 2020/21 graduates who took out federal student loans at this institution.
2020	8.6%	0%	0%	\$0
2021	2.3%	50%	50%	\$206,292

¹The percentage of students who defaulted on their federal student loans is called the Cohort Default Rate (CDR). It shows the percentage of this school's students who were more than 270 days (9 months) behind on their federal student loans within three years of when the first payment was due. This is the most recent CDR reported by the U.S. Department of Education.

Student's Initials: Date:	
---------------------------	--

Initial only after you have had sufficient time to read and understand the information.

Page 5 of 9 Published: 12/1/2022





This fact sheet is filed with the Bureau for Private Postsecondary Education. Regardless of any information you may have relating to completion rates, placement rates, starting salaries, or license exam passage rates, this fact sheet contains the information as calculated pursuant to state law.

Any questions a student may have regarding this fact sheet that have not been satisfactorily answered by the institution may be directed to the Bureau for Private Postsecondary Education at 1747 North Market, Suite 225, Sacramento, CA 95834, www.bppe.ca.gov, toll-free telephone number (888) 370-7589 or by fax (916) 263-1897.

School Performance Fact Sheet was reviewe enrollment agreement.	d and discussed with a school official prior to signing an
Student's Name (print)	
Student's Signature	
Advisor's Signature	

My signature below certifies that I have read and understand this School Performance Fact Sheet. The



Definitions

- "Number of Students Who Began the Program" means the number of students who began a program who were scheduled to complete the program within 100% of the published program length within the reporting calendar year and excludes all students who cancelled during the cancellation period.
- "Students Available for Graduation" is the number of students who began the program minus the number of students who have died, been incarcerated, or been called to active military duty.
- "Number of On-time Graduates" is the number of students who completed the program within 100% of the published program length within the reporting calendar year.
- "On-time Completion Rate" is the number of on-time graduates divided by the number of students available for graduation.
- "150% Graduates" is the number of students who completed the program within 150% of the program length (includes on-time graduates).
- "150% Completion Rate" is the number of students who completed the program in the reported calendar year within 150% of the published program length, including on-time graduates, divided by the number of students available for graduation.
- "Graduates Available for Employment" means the number of graduates minus the number of graduates unavailable for employment.
- "Graduates Unavailable for Employment" means the graduates who, after graduation, die, become incarcerated, are called to active military duty, are international students that leave the United States or do not have a visa allowing employment in the United States, or are continuing their education in an accredited or bureau-approved postsecondary institution.
- "Graduates Employed in the Field" means graduates who beginning within six months after a student completes the applicable educational program are gainfully employed, whose employment has been reported, and for whom the institution has documented verification of employment. For occupations for which the state requires passing an examination, the six month period begins after the announcement of the examination results for the first examination available after a student completes an applicable educational program.



- "Placement Rate Employed in the Field" is calculated by dividing the number of graduates gainfully employed in the field by the number of graduates available for employment.
- "Number of Graduates Taking Exam" is the number of graduates who took the first available exam in the reported calendar year.
- "First Available Exam Date" is the date for the first available exam after a student completed a program.
- "Passage Rate" is calculated by dividing the number of graduates who passed the exam by the number of graduates who took the reported licensing exam.
- "Number Who Passed First Available Exam" is the number of graduates who took and passed the first available licensing exam after completing the program.
- "Salary" is as reported by graduate or graduate's employer.
- "No Salary Information Reported" is the number of graduates for whom, after making reasonable attempts, the school was not able to obtain salary information.
- "n/a" indicates that information is not available because either the program is too new or the information is not applicable to the program.

Page 8 of 9 Published: 12/1/2022



STATE OF CALIFORNIA STUDENT'S RIGHT TO CANCEL

A signed and dated copy of right to cancel must be attached to the enrollment agreement/graduate registration form of every California resident enrolling at DeVry University.

The Bureau for Private Postsecondary Education (BPPE) requires a full refund will be made to any student who cancels the enrollment agreement and obtains a refund of charges paid through attendance at the first class session, or the seventh day after enrollment, whichever is later.

DeVry's California Buyer's Right to Cancel policy allows students to cancel their enrollment agreement at any time prior to midnight of the tenth business day after signing an enrollment agreement, or through attendance at the first class session, whichever is later, for a return of all monies paid. The application fee will be refunded within 10 business days. To cancel enrollment, submit a signed and dated notice stating the applicant no longer wishes to enroll with the applicant's name and address (required to process the cancellation) to:

By mail:

DeVry University 1200 East Diehl Road Naperville, IL 60563 Attn: Customer Service

By fax: 630-574-1968

By email: DVUApplicationCancellations@devry.edu

My signature below certifies that I have read and understand the information contained in the California Student's Right to Cancel and that I have received an exact copy.

Student's Name (print)	Student's Signature	Date	
Advisor's Signature	Date		

Page 9 of 9 Published: 12/1/2022



Bachelor of Science in Business Administration, Plan II

4 years with full-time enrollment 2655 Camino Del Rio N., Ste. 205 San Diego, CA 92108 619-683-2446

www.devry.edu

SCHOOL PERFORMANCE FACT SHEET: Calendar years 2020 & 2021

On-Time Completion Rates (Graduation Rates) (includes data for the two calendar years prior to reporting)

Calendar Year	Number of Students Who Began The Program	Students Available for Graduation	Number of On- Time Graduates	On-Time Completion Rate
2020	31	31	6	19.4%
2021	2	2	2	100%

Student's Initials	:Date:	
Initial only after you have had sufficient time to	read and understand the inform	nation.



Job Placement Rates (includes data for the two calendar years prior to reporting)

Calendar Year	Number of Students Who Began Program	Number of Graduates	Graduates Available for Employment	Graduates Employed in the Field	Placement Rate % Employed in the Field
2020	31	6	6	0	0%
2021	2	2	1	0	0%

You may obtain from the institution a list of the employment positions determined to be in the field for which a student received education and training. For undergraduate programs, this information is found within the academic catalog accessible at https://www.devry.edu/d/US Catalog.pdf. For graduate programs, this information is found within the academic catalog accessible at https://www.devry.edu/d/Keller_Catalog.pdf.

Gainfully Employed Categories (includes data for the two calendar years prior to reporting)

Part-Time vs. Full-Time Employment

Calendar Year	Graduates Employed in the Field 20-29 Hours per Week	Graduates Employed in the Field at Least 30 Hours Per Week	Total Graduates Employed in the Field
2020	0	0	0
2021	0	0	0

Single Position vs. Concurrent Aggregated Position

Calendar Year	Graduates Employed in the Field in a Single Position	Graduates Employed in the Field in Concurrent Aggregated Positions	Total Graduates Employed in the Field
2020	0	0	0
2021	0	0	0



Self-Employed / Freelance Positions

Calendar Year	Graduates Employed who are Self-Employed or Working Freelance	Total Graduates Employed in the Field		
2020	0	0		
2021	0	0		

Institutional Employment

Calendar Year	Graduates Employed in the Field who are Employed by the Institution, an Employer owned by the Institution, or an employer who Shares Ownership with the Institution.	Total Graduates Employed in the Field
2020	0	0
2021	0	0

	Student's Initials:	Date:	
--	---------------------	-------	--

Initial only after you have had sufficient time to read and understand the information.

License Examination Passage Rates (includes data for the two calendar years prior to reporting)

This program does not prepare students for a state licensure examination or this information is not available.

Calendar Year	Number of Graduates	Number of Students Taking Exam	Number Who Passed Exam	Number Who Failed Exam	Passage Rate
2020	n/a	n/a	n/a	n/a	n/a
2021	n/a	n/a	n/a	n/a	n/a

				Student	t's Initia	ls:			Date	:		
 _	_	_	_		_		_	_	_			_

Initial only after you have had sufficient time to read and understand the information.



Salary and Wage Information (includes data for the two calendar years prior to reporting)

Annual Salary and Wages Reported for Graduates Employed in the Field

Calendar Year	Graduates Available for Employment	Graduates Employed in Field
2020	6	0
2021	1	0

Calendar Year	\$20,001 - \$25,000	\$25,001 - \$30,000	\$30,001 - \$35,000	\$35,001 - \$40,000	\$40,001 - \$45,000	\$45,001 - \$50,000	No Salary Information Reported
2020	0	0	0	0	0	0	6
2021	0	0	0	0	0	0	1

A list of sources used to substantiate salary disclosures is available from the school. To obtain this information, please contact a local student support advisor.

	Student's Initials:	Date:	
Initial only after you have ha	d sufficient time to	read and understan	d the information.

Cost of Educational Program

Total charges for the program for students completing on time in 2020: \$68,806 Total charges may be higher for students that do not complete on time.

Total charges for the program for students completing on time in 2021: \$68,806 Total charges may be higher for students that do not complete on time.

e:
t

Initial only after you have had sufficient time to read and understand the information.

Page 4 of 9 Published: 12/1/2022



Federal Student Loan Debt

Calendar Year(s)	Most recent three year cohort default rate, as reported by the United States Department of Education.1	The percentage of enrolled students in 2020/21 receiving federal student loans to pay for this program.	The percentage of graduates in 2020/21 who took out federal student loans to pay for this program.	The average amount of federal student loan debt of 2020/21 graduates who took out federal student loans at this institution.
2020	8.6%	0%	0%	\$0
2021	2.3%	50%	50%	\$206,292

¹The percentage of students who defaulted on their federal student loans is called the Cohort Default Rate (CDR). It shows the percentage of this school's students who were more than 270 days (9 months) behind on their federal student loans within three years of when the first payment was due. This is the most recent CDR reported by the U.S. Department of Education.

Student's Initials: Date:	
---------------------------	--

Initial only after you have had sufficient time to read and understand the information.

Page 5 of 9 Published: 12/1/2022





This fact sheet is filed with the Bureau for Private Postsecondary Education. Regardless of any information you may have relating to completion rates, placement rates, starting salaries, or license exam passage rates, this fact sheet contains the information as calculated pursuant to state law.

Any questions a student may have regarding this fact sheet that have not been satisfactorily answered by the institution may be directed to the Bureau for Private Postsecondary Education at 1747 North Market, Suite 225, Sacramento, CA 95834, www.bppe.ca.gov, toll-free telephone number (888) 370-7589 or by fax (916) 263-1897.

School Performance Fact Sheet was reviewed and discussed with a school official prior to signing a enrollment agreement.		
Student's Name (print)		
Student's Signature		
Advisor's Signature	 	

My signature below certifies that I have read and understand this School Performance Fact Sheet. The



Definitions

- "Number of Students Who Began the Program" means the number of students who began a program who were scheduled to complete the program within 100% of the published program length within the reporting calendar year and excludes all students who cancelled during the cancellation period.
- "Students Available for Graduation" is the number of students who began the program minus the number of students who have died, been incarcerated, or been called to active military duty.
- "Number of On-time Graduates" is the number of students who completed the program within 100% of the published program length within the reporting calendar year.
- "On-time Completion Rate" is the number of on-time graduates divided by the number of students available for graduation.
- "150% Graduates" is the number of students who completed the program within 150% of the program length (includes on-time graduates).
- "150% Completion Rate" is the number of students who completed the program in the reported calendar year within 150% of the published program length, including on-time graduates, divided by the number of students available for graduation.
- "Graduates Available for Employment" means the number of graduates minus the number of graduates unavailable for employment.
- "Graduates Unavailable for Employment" means the graduates who, after graduation, die, become incarcerated, are called to active military duty, are international students that leave the United States or do not have a visa allowing employment in the United States, or are continuing their education in an accredited or bureau-approved postsecondary institution.
- "Graduates Employed in the Field" means graduates who beginning within six months after a student completes the applicable educational program are gainfully employed, whose employment has been reported, and for whom the institution has documented verification of employment. For occupations for which the state requires passing an examination, the six month period begins after the announcement of the examination results for the first examination available after a student completes an applicable educational program.



- "Placement Rate Employed in the Field" is calculated by dividing the number of graduates gainfully employed in the field by the number of graduates available for employment.
- "Number of Graduates Taking Exam" is the number of graduates who took the first available exam in the reported calendar year.
- "First Available Exam Date" is the date for the first available exam after a student completed a program.
- "Passage Rate" is calculated by dividing the number of graduates who passed the exam by the number of graduates who took the reported licensing exam.
- "Number Who Passed First Available Exam" is the number of graduates who took and passed the first available licensing exam after completing the program.
- "Salary" is as reported by graduate or graduate's employer.
- "No Salary Information Reported" is the number of graduates for whom, after making reasonable attempts, the school was not able to obtain salary information.
- "n/a" indicates that information is not available because either the program is too new or the information is not applicable to the program.

Page 8 of 9 Published: 12/1/2022



STATE OF CALIFORNIA STUDENT'S RIGHT TO CANCEL

A signed and dated copy of right to cancel must be attached to the enrollment agreement/graduate registration form of every California resident enrolling at DeVry University.

The Bureau for Private Postsecondary Education (BPPE) requires a full refund will be made to any student who cancels the enrollment agreement and obtains a refund of charges paid through attendance at the first class session, or the seventh day after enrollment, whichever is later.

DeVry's California Buyer's Right to Cancel policy allows students to cancel their enrollment agreement at any time prior to midnight of the tenth business day after signing an enrollment agreement, or through attendance at the first class session, whichever is later, for a return of all monies paid. The application fee will be refunded within 10 business days. To cancel enrollment, submit a signed and dated notice stating the applicant no longer wishes to enroll with the applicant's name and address (required to process the cancellation) to:

By mail:

DeVry University 1200 East Diehl Road Naperville, IL 60563 Attn: Customer Service

By fax: 630-574-1968

By email: DVUApplicationCancellations@devry.edu

My signature below certifies that I have read and understand the information contained in the California Student's Right to Cancel and that I have received an exact copy.

Student's Name (print)	Student's Signature	Date	
Advisor's Signature	Date		

Page 9 of 9 Published: 12/1/2022



Bachelor of Science in Healthcare Administration

4 years with full-time enrollment 2655 Camino Del Rio N., Ste. 205 San Diego, CA 92108 619-683-2446

www.devry.edu

SCHOOL PERFORMANCE FACT SHEET: Calendar years 2020 & 2021

On-Time Completion Rates (Graduation Rates) (includes data for the two calendar years prior to reporting)

Calendar Year	Number of Students Who Began The Program	Students Available for Graduation	Number of On- Time Graduates	On-Time Completion Rate
2020	7	7	0	0%
2021	0	0	0	0%

	Student's Initials:_	Date:	
Initial only afte	r you have had sufficient time to	read and understan	d the information.



Job Placement Rates (includes data for the two calendar years prior to reporting)

Calendar Year	Number of Students Who Began Program	Number of Graduates	Graduates Available for Employment	Graduates Employed in the Field	Placement Rate % Employed in the Field
2020	7	0	0	0	0%
2021	0	0	0	0	0%

You may obtain from the institution a list of the employment positions determined to be in the field for which a student received education and training. For undergraduate programs, this information is found within the academic catalog accessible at https://www.devry.edu/d/US Catalog.pdf. For graduate programs, this information is found within the academic catalog accessible at https://www.devry.edu/d/Keller Catalog.pdf.

Gainfully Employed Categories (includes data for the two calendar years prior to reporting)

Part-Time vs. Full-Time Employment

Calendar Year	Graduates Employed in the Field 20-29 Hours per Week	Graduates Employed in the Field at Least 30 Hours Per Week	Total Graduates Employed in the Field
2020	0	0	0
2021	0	0	0

Single Position vs. Concurrent Aggregated Position

Calendar Year	Graduates Employed in the Field in a Single Position	Graduates Employed in the Field in Concurrent Aggregated Positions	Total Graduates Employed in the Field
2020	0	0	0
2021	0	0	0



Self-Employed / Freelance Positions

Calendar Year	Graduates Employed who are Self-Employed or Working Freelance	Total Graduates Employed in the Field
2020	0	0
2021	0	0

Institutional Employment

Calendar Year	Graduates Employed in the Field who are Employed by the Institution, an Employer owned by the Institution, or an employer who Shares Ownership with the Institution.	Total Graduates Employed in the Field
2020	0	0
2021	0	0

	Student's Initials:	Date:	
--	---------------------	-------	--

Initial only after you have had sufficient time to read and understand the information.

License Examination Passage Rates (includes data for the two calendar years prior to reporting)

This program does not prepare students for a state licensure examination or this information is not available.

Calendar Year	Number of Graduates	Number of Students Taking Exam	Number Who Passed Exam	Number Who Failed Exam	Passage Rate
2020	n/a	n/a	n/a	n/a	n/a
2021	n/a	n/a	n/a	n/a	n/a

				Student	t's Initia	ls:			Date	:		
 _	_	_	_		_		_	_	_			_

Initial only after you have had sufficient time to read and understand the information.



Salary and Wage Information (includes data for the two calendar years prior to reporting)

Annual Salary and Wages Reported for Graduates Employed in the Field

Calendar Year	Graduates Available for Employment	Graduates Employed in Field
2020	0	0
2021	0	0

Calendar Year	\$20,001 - \$25,000	\$25,001 - \$30,000	\$30,001 - \$35,000	\$35,001 - \$40,000	\$40,001 - \$45,000	\$45,001 - \$50,000	No Salary Information Reported
2020	0	0	0	0	0	0	0
2021	0	0	0	0	0	0	0

A list of sources used to substantiate salary disclosures is available from the school. To obtain this information, please contact a local student support advisor.

Student's Initials:	Date:	

Initial only after you have had sufficient time to read and understand the information.

Cost of Educational Program

Total charges for the program for students completing on time in 2020: \$69,834 Total charges may be higher for students that do not complete on time.

Total charges for the program for students completing on time in 2021: \$69,834 Total charges may be higher for students that do not complete on time.

Student's Initials:Date:	
--------------------------	--

Initial only after you have had sufficient time to read and understand the information.

Page 4 of 9 Published: 12/1/2022



Federal Student Loan Debt

Calendar Year(s)	Most recent three year cohort default rate, as reported by the United States Department of Education.1	The percentage of enrolled students in 2020/21 receiving federal student loans to pay for this program.	The percentage of graduates in 2020/21 who took out federal student loans to pay for this program.	The average amount of federal student loan debt of 2020/21 graduates who took out federal student loans at this institution.
2020	8.6%	0%	0%	\$0
2021	2.3%	0%	0%	\$0

¹The percentage of students who defaulted on their federal student loans is called the Cohort Default Rate (CDR). It shows the percentage of this school's students who were more than 270 days (9 months) behind on their federal student loans within three years of when the first payment was due. This is the most recent CDR reported by the U.S. Department of Education.

Student's Initials:	 Date:
Student's Initials:	 Date:

Initial only after you have had sufficient time to read and understand the information.

Page 5 of 9 Published: 12/1/2022





This fact sheet is filed with the Bureau for Private Postsecondary Education. Regardless of any information you may have relating to completion rates, placement rates, starting salaries, or license exam passage rates, this fact sheet contains the information as calculated pursuant to state law.

Any questions a student may have regarding this fact sheet that have not been satisfactorily answered by the institution may be directed to the Bureau for Private Postsecondary Education at 1747 North Market, Suite 225, Sacramento, CA 95834, www.bppe.ca.gov, toll-free telephone number (888) 370-7589 or by fax (916) 263-1897.

School Performance Fact Sheet was reviewe enrollment agreement.	d and discussed with a school official prior to signing an
Student's Name (print)	
Student's Signature	
Advisor's Signature	

My signature below certifies that I have read and understand this School Performance Fact Sheet. The



Definitions

- "Number of Students Who Began the Program" means the number of students who began a program who
 were scheduled to complete the program within 100% of the published program length within the
 reporting calendar year and excludes all students who cancelled during the cancellation period.
- "Students Available for Graduation" is the number of students who began the program minus the number of students who have died, been incarcerated, or been called to active military duty.
- "Number of On-time Graduates" is the number of students who completed the program within 100% of the published program length within the reporting calendar year.
- "On-time Completion Rate" is the number of on-time graduates divided by the number of students available for graduation.
- "150% Graduates" is the number of students who completed the program within 150% of the program length (includes on-time graduates).
- "150% Completion Rate" is the number of students who completed the program in the reported calendar year within 150% of the published program length, including on-time graduates, divided by the number of students available for graduation.
- "Graduates Available for Employment" means the number of graduates minus the number of graduates unavailable for employment.
- "Graduates Unavailable for Employment" means the graduates who, after graduation, die, become
 incarcerated, are called to active military duty, are international students that leave the United States or
 do not have a visa allowing employment in the United States, or are continuing their education in an
 accredited or bureau-approved postsecondary institution.
- "Graduates Employed in the Field" means graduates who beginning within six months after a student completes the applicable educational program are gainfully employed, whose employment has been reported, and for whom the institution has documented verification of employment. For occupations for which the state requires passing an examination, the six month period begins after the announcement of the examination results for the first examination available after a student completes an applicable educational program.



- "Placement Rate Employed in the Field" is calculated by dividing the number of graduates gainfully employed in the field by the number of graduates available for employment.
- "Number of Graduates Taking Exam" is the number of graduates who took the first available exam in the reported calendar year.
- "First Available Exam Date" is the date for the first available exam after a student completed a program.
- "Passage Rate" is calculated by dividing the number of graduates who passed the exam by the number of graduates who took the reported licensing exam.
- "Number Who Passed First Available Exam" is the number of graduates who took and passed the first available licensing exam after completing the program.
- "Salary" is as reported by graduate or graduate's employer.
- "No Salary Information Reported" is the number of graduates for whom, after making reasonable attempts, the school was not able to obtain salary information.
- "n/a" indicates that information is not available because either the program is too new or the information is not applicable to the program.

Page 8 of 9 Published: 12/1/2022



STATE OF CALIFORNIA STUDENT'S RIGHT TO CANCEL

A signed and dated copy of right to cancel must be attached to the enrollment agreement/graduate registration form of every California resident enrolling at DeVry University.

The Bureau for Private Postsecondary Education (BPPE) requires a full refund will be made to any student who cancels the enrollment agreement and obtains a refund of charges paid through attendance at the first class session, or the seventh day after enrollment, whichever is later.

DeVry's California Buyer's Right to Cancel policy allows students to cancel their enrollment agreement at any time prior to midnight of the tenth business day after signing an enrollment agreement, or through attendance at the first class session, whichever is later, for a return of all monies paid. The application fee will be refunded within 10 business days. To cancel enrollment, submit a signed and dated notice stating the applicant no longer wishes to enroll with the applicant's name and address (required to process the cancellation) to:

By mail:

DeVry University 1200 East Diehl Road Naperville, IL 60563 Attn: Customer Service

By fax: 630-574-1968

By email: DVUApplicationCancellations@devry.edu

My signature below certifies that I have read and understand the information contained in the California Student's Right to Cancel and that I have received an exact copy.

Student's Name (print)	Student's Signature	Date	
Advisor's Signature	Date		



Bachelor of Science in Justice Administration

4 years with full-time enrollment 2655 Camino Del Rio N., Ste. 205 San Diego, CA 92108 619-683-2446

www.devry.edu

SCHOOL PERFORMANCE FACT SHEET: Calendar years 2020 & 2021

On-Time Completion Rates (Graduation Rates) (includes data for the two calendar years prior to reporting)

Calendar Year	Number of Students Who Began The Program	Students Available for Graduation	Number of On- Time Graduates	On-Time Completion Rate
2020	6	6	0	0%
2021	0	0	0	0%

	Student's Initials:_	Date:	
Initial only afte	r you have had sufficient time to	read and understan	d the information.



Job Placement Rates (includes data for the two calendar years prior to reporting)

Calendar Year	Number of Students Who Began Program	Number of Graduates	Graduates Available for Employment	Graduates Employed in the Field	Placement Rate % Employed in the Field
2020	6	0	0	0	0%
2021	0	0	0	0	0%

You may obtain from the institution a list of the employment positions determined to be in the field for which a student received education and training. For undergraduate programs, this information is found within the academic catalog accessible at https://www.devry.edu/d/US Catalog.pdf. For graduate programs, this information is found within the academic catalog accessible at https://www.devry.edu/d/Keller_Catalog.pdf.

Gainfully Employed Categories (includes data for the two calendar years prior to reporting)

Part-Time vs. Full-Time Employment

Calendar Year	Graduates Employed in the Field 20-29 Hours per Week	Graduates Employed in the Field at Least 30 Hours Per Week	Total Graduates Employed in the Field
2020	0	0	0
2021	0	0	0

Single Position vs. Concurrent Aggregated Position

Calendar Year	Graduates Employed in the Field in a Single Position	Graduates Employed in the Field in Concurrent Aggregated Positions	Total Graduates Employed in the Field
2020	0	0	0
2021	0	0	0



Self-Employed / Freelance Positions

Calendar Year	Graduates Employed who are Self-Employed or Working Freelance	Total Graduates Employed in the Field		
2020	0	0		
2021	0	0		

Institutional Employment

Calendar Year	Graduates Employed in the Field who are Employed by the Institution, an Employer owned by the Institution, or an employer who Shares Ownership with the Institution.	Total Graduates Employed in the Field
2020	0	0
2021	0	0

	Student's Initials:	Date:	
--	---------------------	-------	--

Initial only after you have had sufficient time to read and understand the information.

License Examination Passage Rates (includes data for the two calendar years prior to reporting)

This program does not prepare students for a state licensure examination or this information is not available.

Calendar Year	Number of Graduates	Number of Students Taking Exam	Number Who Passed Exam	Number Who Failed Exam	Passage Rate
2020	n/a	n/a	n/a	n/a	n/a
2021	n/a	n/a	n/a	n/a	n/a

				Student	t's Initia	ls:			Date	:		
 _	_	_	_		_		_	_	_			_

Initial only after you have had sufficient time to read and understand the information.



Salary and Wage Information (includes data for the two calendar years prior to reporting)

Annual Salary and Wages Reported for Graduates Employed in the Field

Calendar Year	Graduates Available for Employment	Graduates Employed in Field
2020	0	0
2021	0	0

Calendar Year	\$20,001 - \$25,000	\$25,001 - \$30,000	\$30,001 - \$35,000	\$35,001 - \$40,000	\$40,001 - \$45,000	\$45,001 - \$50,000	No Salary Information Reported
2020	0	0	0	0	0	0	0
2021	0	0	0	0	0	0	0

A list of sources used to substantiate salary disclosures is available from the school. To obtain this information, please contact a local student support advisor.

Student's Initials:	Date:	
	•	

Initial only after you have had sufficient time to read and understand the information.

Cost of Educational Program

Total charges for the program for students completing on time in 2020: \$68,978 Total charges may be higher for students that do not complete on time.

Total charges for the program for students completing on time in 2021: \$68,978 Total charges may be higher for students that do not complete on time.

_Date:

Initial only after you have had sufficient time to read and understand the information.

Page 4 of 9 Published: 12/1/2022



Federal Student Loan Debt

Calendar Year(s)	Most recent three year cohort default rate, as reported by the United States Department of Education.1	The percentage of enrolled students in 2020/21 receiving federal student loans to pay for this program.	The percentage of graduates in 2020/21 who took out federal student loans to pay for this program.	The average amount of federal student loan debt of 2020/21 graduates who took out federal student loans at this institution.
2020	8.6%	0%	0%	\$0
2021	2.3%	0%	0%	\$0

¹The percentage of students who defaulted on their federal student loans is called the Cohort Default Rate (CDR). It shows the percentage of this school's students who were more than 270 days (9 months) behind on their federal student loans within three years of when the first payment was due. This is the most recent CDR reported by the U.S. Department of Education.

Student's Initials:	Date:

Initial only after you have had sufficient time to read and understand the information.

Page 5 of 9 Published: 12/1/2022





This fact sheet is filed with the Bureau for Private Postsecondary Education. Regardless of any information you may have relating to completion rates, placement rates, starting salaries, or license exam passage rates, this fact sheet contains the information as calculated pursuant to state law.

Any questions a student may have regarding this fact sheet that have not been satisfactorily answered by the institution may be directed to the Bureau for Private Postsecondary Education at 1747 North Market, Suite 225, Sacramento, CA 95834, www.bppe.ca.gov, toll-free telephone number (888) 370-7589 or by fax (916) 263-1897.

School Performance Fact Sheet was reviewed and discussed with a school official prior to signing an enrollment agreement.		
Student's Name (print)		
Student's Signature		
Advisor's Signature	 	

My signature below certifies that I have read and understand this School Performance Fact Sheet. The



Definitions

- "Number of Students Who Began the Program" means the number of students who began a program who were scheduled to complete the program within 100% of the published program length within the reporting calendar year and excludes all students who cancelled during the cancellation period.
- "Students Available for Graduation" is the number of students who began the program minus the number of students who have died, been incarcerated, or been called to active military duty.
- "Number of On-time Graduates" is the number of students who completed the program within 100% of the published program length within the reporting calendar year.
- "On-time Completion Rate" is the number of on-time graduates divided by the number of students available for graduation.
- "150% Graduates" is the number of students who completed the program within 150% of the program length (includes on-time graduates).
- "150% Completion Rate" is the number of students who completed the program in the reported calendar year within 150% of the published program length, including on-time graduates, divided by the number of students available for graduation.
- "Graduates Available for Employment" means the number of graduates minus the number of graduates unavailable for employment.
- "Graduates Unavailable for Employment" means the graduates who, after graduation, die, become incarcerated, are called to active military duty, are international students that leave the United States or do not have a visa allowing employment in the United States, or are continuing their education in an accredited or bureau-approved postsecondary institution.
- "Graduates Employed in the Field" means graduates who beginning within six months after a student completes the applicable educational program are gainfully employed, whose employment has been reported, and for whom the institution has documented verification of employment. For occupations for which the state requires passing an examination, the six month period begins after the announcement of the examination results for the first examination available after a student completes an applicable educational program.



- "Placement Rate Employed in the Field" is calculated by dividing the number of graduates gainfully employed in the field by the number of graduates available for employment.
- "Number of Graduates Taking Exam" is the number of graduates who took the first available exam in the reported calendar year.
- "First Available Exam Date" is the date for the first available exam after a student completed a program.
- "Passage Rate" is calculated by dividing the number of graduates who passed the exam by the number of graduates who took the reported licensing exam.
- "Number Who Passed First Available Exam" is the number of graduates who took and passed the first available licensing exam after completing the program.
- "Salary" is as reported by graduate or graduate's employer.
- "No Salary Information Reported" is the number of graduates for whom, after making reasonable attempts, the school was not able to obtain salary information.
- "n/a" indicates that information is not available because either the program is too new or the information is not applicable to the program.

Page 8 of 9 Published: 12/1/2022



STATE OF CALIFORNIA STUDENT'S RIGHT TO CANCEL

A signed and dated copy of right to cancel must be attached to the enrollment agreement/graduate registration form of every California resident enrolling at DeVry University.

The Bureau for Private Postsecondary Education (BPPE) requires a full refund will be made to any student who cancels the enrollment agreement and obtains a refund of charges paid through attendance at the first class session, or the seventh day after enrollment, whichever is later.

DeVry's California Buyer's Right to Cancel policy allows students to cancel their enrollment agreement at any time prior to midnight of the tenth business day after signing an enrollment agreement, or through attendance at the first class session, whichever is later, for a return of all monies paid. The application fee will be refunded within 10 business days. To cancel enrollment, submit a signed and dated notice stating the applicant no longer wishes to enroll with the applicant's name and address (required to process the cancellation) to:

By mail:

DeVry University 1200 East Diehl Road Naperville, IL 60563 Attn: Customer Service

By fax: 630-574-1968

By email: DVUApplicationCancellations@devry.edu

My signature below certifies that I have read and understand the information contained in the California Student's Right to Cancel and that I have received an exact copy.

Student's Name (print)	Student's Signature	Date	
Advisor's Signature	Date		

Page 9 of 9 Published: 12/1/2022



Bachelor of Science in Management 4 years with full-time enrollment 2655 Camino Del Rio N., Ste. 205 San Diego, CA 92108 619-683-2446

www.devry.edu

SCHOOL PERFORMANCE FACT SHEET: Calendar years 2020 & 2021

On-Time Completion Rates (Graduation Rates) (includes data for the two calendar years prior to reporting)

Calendar Year	Number of Students Who Began The Program	Students Available for Graduation	Number of On- Time Graduates	On-Time Completion Rate
2020	19	19	7	36.8%
2021	0	0	0	0%

		Student's Initials:	Date:	
Initial only a	fter you have h	nad sufficient time to read a	nd understand	the information.



Job Placement Rates (includes data for the two calendar years prior to reporting)

Calendar Year	Number of Students Who Began Program	Number of Graduates	Graduates Available for Employment	Graduates Employed in the Field	Placement Rate % Employed in the Field
2020	19	7	7	0	0%
2021	0	0	0	0	0%

You may obtain from the institution a list of the employment positions determined to be in the field for which a student received education and training. For undergraduate programs, this information is found within the academic catalog accessible at https://www.devry.edu/d/US. For graduate programs, this information is found within the academic catalog accessible at https://www.devry.edu/d/Keller_Catalog.pdf.

Gainfully Employed Categories (includes data for the two calendar years prior to reporting)

Part-Time vs. Full-Time Employment

Calendar Year	Graduates Employed in the Field 20-29 Hours per Week	Graduates Employed in the Field at Least 30 Hours Per Week	Total Graduates Employed in the Field
2020	0	0	0
2021	0	0	0

Single Position vs. Concurrent Aggregated Position

Calendar Year	Graduates Employed in the Field in a Single Position	Graduates Employed in the Field in Concurrent Aggregated Positions	Total Graduates Employed in the Field
2020	0	0	0
2021	0	0	0



Self-Employed / Freelance Positions

Calendar Year	Graduates Employed who are Self-Employed or Working Freelance	Total Graduates Employed in the Field
2020	0	0
2021	0	0

Institutional Employment

Calendar Year	Graduates Employed in the Field who are Employed by the Institution, an Employer owned by the Institution, or an employer who Shares Ownership with the Institution.	Total Graduates Employed in the Field
2020	0	0
2021	0	0

	Student's Initials:	Date:	
--	---------------------	-------	--

Initial only after you have had sufficient time to read and understand the information.

License Examination Passage Rates (includes data for the two calendar years prior to reporting)

This program does not prepare students for a state licensure examination or this information is not available.

Calendar Year	Number of Graduates	Number of Students Taking Exam	Number Who Passed Exam	Number Who Failed Exam	Passage Rate
2020	n/a	n/a	n/a	n/a	n/a
2021	n/a	n/a	n/a	n/a	n/a

				Student	t's Initia	ls:			Date	:		
 _	_	_	_		_		_	_	_			_

Initial only after you have had sufficient time to read and understand the information.



Salary and Wage Information (includes data for the two calendar years prior to reporting)

Annual Salary and Wages Reported for Graduates Employed in the Field

Calendar Year	Graduates Available for Employment	Graduates Employed in Field
2020	7	0
2021	0	0

Calendar Year	\$20,001 - \$25,000	\$25,001 - \$30,000	\$30,001 - \$35,000	\$35,001 - \$40,000	\$40,001 - \$45,000	\$45,001 - \$50,000	No Salary Information Reported
2020	0	0	0	0	0	0	7
2021	0	0	0	0	0	0	0

A list of sources used to substantiate salary disclosures is available from the school. To obtain this information, please contact a local student support advisor.

Student's Initials:	Da	te:

Initial only after you have had sufficient time to read and understand the information.

Cost of Educational Program

Total charges for the program for students completing on time in 2020: \$68,978 Total charges may be higher for students that do not complete on time.

Total charges for the program for students completing on time in 2021: \$68,978 Total charges may be higher for students that do not complete on time.

Initial only after you have had sufficient time to read and understand the information.

Page 4 of 9 Published: 12/1/2022



Federal Student Loan Debt

Calendar Year(s)	Most recent three year cohort default rate, as reported by the United States Department of Education.1	The percentage of enrolled students in 2020/21 receiving federal student loans to pay for this program.	The percentage of graduates in 2020/21 who took out federal student loans to pay for this program.	The average amount of federal student loan debt of 2020/21 graduates who took out federal student loans at this institution.
2020	8.6%	5.3%	14.3%	\$56,899
2021	2.3%	0%	0%	\$0

¹The percentage of students who defaulted on their federal student loans is called the Cohort Default Rate (CDR). It shows the percentage of this school's students who were more than 270 days (9 months) behind on their federal student loans within three years of when the first payment was due. This is the most recent CDR reported by the U.S. Department of Education.

Student's Initials: _	Date:
-	

Initial only after you have had sufficient time to read and understand the information.

Page 5 of 9 Published: 12/1/2022





This fact sheet is filed with the Bureau for Private Postsecondary Education. Regardless of any information you may have relating to completion rates, placement rates, starting salaries, or license exam passage rates, this fact sheet contains the information as calculated pursuant to state law.

Any questions a student may have regarding this fact sheet that have not been satisfactorily answered by the institution may be directed to the Bureau for Private Postsecondary Education at 1747 North Market, Suite 225, Sacramento, CA 95834, www.bppe.ca.gov, toll-free telephone number (888) 370-7589 or by fax (916) 263-1897.

School Performance Fact Sheet was reviewe enrollment agreement.	d and discussed with a school official prior to signing an
Student's Name (print)	
Student's Signature	
Advisor's Signature	

My signature below certifies that I have read and understand this School Performance Fact Sheet. The



Definitions

- "Number of Students Who Began the Program" means the number of students who began a program who were scheduled to complete the program within 100% of the published program length within the reporting calendar year and excludes all students who cancelled during the cancellation period.
- "Students Available for Graduation" is the number of students who began the program minus the number of students who have died, been incarcerated, or been called to active military duty.
- "Number of On-time Graduates" is the number of students who completed the program within 100% of the published program length within the reporting calendar year.
- "On-time Completion Rate" is the number of on-time graduates divided by the number of students available for graduation.
- "150% Graduates" is the number of students who completed the program within 150% of the program length (includes on-time graduates).
- "150% Completion Rate" is the number of students who completed the program in the reported calendar year within 150% of the published program length, including on-time graduates, divided by the number of students available for graduation.
- "Graduates Available for Employment" means the number of graduates minus the number of graduates unavailable for employment.
- "Graduates Unavailable for Employment" means the graduates who, after graduation, die, become incarcerated, are called to active military duty, are international students that leave the United States or do not have a visa allowing employment in the United States, or are continuing their education in an accredited or bureau-approved postsecondary institution.
- "Graduates Employed in the Field" means graduates who beginning within six months after a student completes the applicable educational program are gainfully employed, whose employment has been reported, and for whom the institution has documented verification of employment. For occupations for which the state requires passing an examination, the six month period begins after the announcement of the examination results for the first examination available after a student completes an applicable educational program.



- "Placement Rate Employed in the Field" is calculated by dividing the number of graduates gainfully employed in the field by the number of graduates available for employment.
- "Number of Graduates Taking Exam" is the number of graduates who took the first available exam in the reported calendar year.
- "First Available Exam Date" is the date for the first available exam after a student completed a program.
- "Passage Rate" is calculated by dividing the number of graduates who passed the exam by the number of graduates who took the reported licensing exam.
- "Number Who Passed First Available Exam" is the number of graduates who took and passed the first available licensing exam after completing the program.
- "Salary" is as reported by graduate or graduate's employer.
- "No Salary Information Reported" is the number of graduates for whom, after making reasonable attempts, the school was not able to obtain salary information.
- "n/a" indicates that information is not available because either the program is too new or the information is not applicable to the program.

Page 8 of 9 Published: 12/1/2022



STATE OF CALIFORNIA STUDENT'S RIGHT TO CANCEL

A signed and dated copy of right to cancel must be attached to the enrollment agreement/graduate registration form of every California resident enrolling at DeVry University.

The Bureau for Private Postsecondary Education (BPPE) requires a full refund will be made to any student who cancels the enrollment agreement and obtains a refund of charges paid through attendance at the first class session, or the seventh day after enrollment, whichever is later.

DeVry's California Buyer's Right to Cancel policy allows students to cancel their enrollment agreement at any time prior to midnight of the tenth business day after signing an enrollment agreement, or through attendance at the first class session, whichever is later, for a return of all monies paid. The application fee will be refunded within 10 business days. To cancel enrollment, submit a signed and dated notice stating the applicant no longer wishes to enroll with the applicant's name and address (required to process the cancellation) to:

By mail:

DeVry University 1200 East Diehl Road Naperville, IL 60563 Attn: Customer Service

By fax: 630-574-1968

By email: DVUApplicationCancellations@devry.edu

My signature below certifies that I have read and understand the information contained in the California Student's Right to Cancel and that I have received an exact copy.

Student's Name (print)	Student's Signature	Date	
Advisor's Signature	Date		

Page 9 of 9 Published: 12/1/2022



Bachelor of Science in Technical Management

4 years with full-time enrollment 2655 Camino Del Rio N., Ste. 205 San Diego, CA 92108 619-683-2446

www.devry.edu

SCHOOL PERFORMANCE FACT SHEET: Calendar years 2020 & 2021

On-Time Completion Rates (Graduation Rates) (includes data for the two calendar years prior to reporting)

Calendar Year	Number of Students Who Began The Program	Students Available for Graduation	Number of On- Time Graduates	On-Time Completion Rate
2020	98	97	33	34%
2021	5	5	5	100%

		Student's Initials:	Date:	
Initial only a	after you have ha	ad sufficient time to	read and understan	d the information.



Job Placement Rates (includes data for the two calendar years prior to reporting)

Calendar Year	Number of Students Who Began Program	Number of Graduates	Graduates Available for Employment	Graduates Employed in the Field	Placement Rate % Employed in the Field
2020	98	33	32	0	0%
2021	5	5	5	0	0%

You may obtain from the institution a list of the employment positions determined to be in the field for which a student received education and training. For undergraduate programs, this information is found within the academic catalog accessible at https://www.devry.edu/d/US. For graduate programs, this information is found within the academic catalog accessible at https://www.devry.edu/d/Keller_Catalog.pdf.

Gainfully Employed Categories (includes data for the two calendar years prior to reporting)

Part-Time vs. Full-Time Employment

Calendar Year	Graduates Employed in the Field 20-29 Hours per Week	Graduates Employed in the Field at Least 30 Hours Per Week	Total Graduates Employed in the Field
2020	0	0	0
2021	0	0	0

Single Position vs. Concurrent Aggregated Position

Calendar Year	Graduates Employed in the Field in a Single Position	Graduates Employed in the Field in Concurrent Aggregated Positions	Total Graduates Employed in the Field
2020	0	0	0
2021	0	0	0



Self-Employed / Freelance Positions

Calendar Year	Graduates Employed who are Self-Employed or Working Freelance	Total Graduates Employed in the Field		
2020	0	0		
2021	0	0		

Institutional Employment

Calendar Year	Graduates Employed in the Field who are Employed by the Institution, an Employer owned by the Institution, or an employer who Shares Ownership with the Institution.	Total Graduates Employed in the Field
2020	0	0
2021	0	0

	Student's Initials:	Date:	
--	---------------------	-------	--

Initial only after you have had sufficient time to read and understand the information.

License Examination Passage Rates (includes data for the two calendar years prior to reporting)

This program does not prepare students for a state licensure examination or this information is not available.

Calendar Year	Number of Graduates	Number of Students Taking Exam	Number Who Passed Exam Failed Exam		Passage Rate
2020	n/a	n/a	n/a	n/a	n/a
2021	n/a	n/a	n/a	n/a	n/a

				Student	t's Initia	ls:			Date	:		
 _	_	_	_		_		_	_	_			_

Initial only after you have had sufficient time to read and understand the information.



Salary and Wage Information (includes data for the two calendar years prior to reporting)

Annual Salary and Wages Reported for Graduates Employed in the Field

Calendar Year	Graduates Available for Employment	Graduates Employed in Field
2020	32	0
2021	5	0

Calendar Year	\$20,001 - \$25,000	\$25,001 - \$30,000	\$30,001 - \$35,000	\$35,001 - \$40,000	\$40,001 - \$45,000	\$45,001 - \$50,000	No Salary Information Reported
2020	0	0	0	0	0	0	32
2021	0	0	0	0	0	0	5

A list of sources used to substantiate salary disclosures is available from the school. To obtain this information, please contact a local student support advisor.

Student's Initials:	Date:

Initial only after you have had sufficient time to read and understand the information.

Cost of Educational Program

Total charges for the program for students completing on time in 2020: \$67,778 Total charges may be higher for students that do not complete on time.

Total charges for the program for students completing on time in 2021: \$67,778 Total charges may be higher for students that do not complete on time.

Student's Initials:Date:	
--------------------------	--

Initial only after you have had sufficient time to read and understand the information.

Page 4 of 9 Published: 12/1/2022



Federal Student Loan Debt

Calendar Year(s)	Most recent three year cohort default rate, as reported by the United States Department of Education.1	The percentage of enrolled students in 2020/21 receiving federal student loans to pay for this program.	The percentage of graduates in 2020/21 who took out federal student loans to pay for this program.	The average amount of federal student loan debt of 2020/21 graduates who took out federal student loans at this institution.
2020	8.6%	3.1%	6.1%	\$31,005.67
2021	2.3%	20%	20%	\$130,928

¹The percentage of students who defaulted on their federal student loans is called the Cohort Default Rate (CDR). It shows the percentage of this school's students who were more than 270 days (9 months) behind on their federal student loans within three years of when the first payment was due. This is the most recent CDR reported by the U.S. Department of Education.

Student's Initials:	Date:	
---------------------	-------	--

Initial only after you have had sufficient time to read and understand the information.

Page 5 of 9 Published: 12/1/2022





This fact sheet is filed with the Bureau for Private Postsecondary Education. Regardless of any information you may have relating to completion rates, placement rates, starting salaries, or license exam passage rates, this fact sheet contains the information as calculated pursuant to state law.

Any questions a student may have regarding this fact sheet that have not been satisfactorily answered by the institution may be directed to the Bureau for Private Postsecondary Education at 1747 North Market, Suite 225, Sacramento, CA 95834, www.bppe.ca.gov, toll-free telephone number (888) 370-7589 or by fax (916) 263-1897.

School Performance Fact Sheet was reviewed and discussed with a school official prior to signing ar enrollment agreement.		
Student's Name (print)		
Student's Signature		
Advisor's Signature	 	

My signature below certifies that I have read and understand this School Performance Fact Sheet. The



Definitions

- "Number of Students Who Began the Program" means the number of students who began a program who were scheduled to complete the program within 100% of the published program length within the reporting calendar year and excludes all students who cancelled during the cancellation period.
- "Students Available for Graduation" is the number of students who began the program minus the number of students who have died, been incarcerated, or been called to active military duty.
- "Number of On-time Graduates" is the number of students who completed the program within 100% of the published program length within the reporting calendar year.
- "On-time Completion Rate" is the number of on-time graduates divided by the number of students available for graduation.
- "150% Graduates" is the number of students who completed the program within 150% of the program length (includes on-time graduates).
- "150% Completion Rate" is the number of students who completed the program in the reported calendar year within 150% of the published program length, including on-time graduates, divided by the number of students available for graduation.
- "Graduates Available for Employment" means the number of graduates minus the number of graduates unavailable for employment.
- "Graduates Unavailable for Employment" means the graduates who, after graduation, die, become incarcerated, are called to active military duty, are international students that leave the United States or do not have a visa allowing employment in the United States, or are continuing their education in an accredited or bureau-approved postsecondary institution.
- "Graduates Employed in the Field" means graduates who beginning within six months after a student completes the applicable educational program are gainfully employed, whose employment has been reported, and for whom the institution has documented verification of employment. For occupations for which the state requires passing an examination, the six month period begins after the announcement of the examination results for the first examination available after a student completes an applicable educational program.



- "Placement Rate Employed in the Field" is calculated by dividing the number of graduates gainfully employed in the field by the number of graduates available for employment.
- "Number of Graduates Taking Exam" is the number of graduates who took the first available exam in the reported calendar year.
- "First Available Exam Date" is the date for the first available exam after a student completed a program.
- "Passage Rate" is calculated by dividing the number of graduates who passed the exam by the number of graduates who took the reported licensing exam.
- "Number Who Passed First Available Exam" is the number of graduates who took and passed the first available licensing exam after completing the program.
- "Salary" is as reported by graduate or graduate's employer.
- "No Salary Information Reported" is the number of graduates for whom, after making reasonable attempts, the school was not able to obtain salary information.
- "n/a" indicates that information is not available because either the program is too new or the information is not applicable to the program.

Page 8 of 9 Published: 12/1/2022



STATE OF CALIFORNIA STUDENT'S RIGHT TO CANCEL

A signed and dated copy of right to cancel must be attached to the enrollment agreement/graduate registration form of every California resident enrolling at DeVry University.

The Bureau for Private Postsecondary Education (BPPE) requires a full refund will be made to any student who cancels the enrollment agreement and obtains a refund of charges paid through attendance at the first class session, or the seventh day after enrollment, whichever is later.

DeVry's California Buyer's Right to Cancel policy allows students to cancel their enrollment agreement at any time prior to midnight of the tenth business day after signing an enrollment agreement, or through attendance at the first class session, whichever is later, for a return of all monies paid. The application fee will be refunded within 10 business days. To cancel enrollment, submit a signed and dated notice stating the applicant no longer wishes to enroll with the applicant's name and address (required to process the cancellation) to:

By mail:

DeVry University 1200 East Diehl Road Naperville, IL 60563 Attn: Customer Service

By fax: 630-574-1968

By email: DVUApplicationCancellations@devry.edu

My signature below certifies that I have read and understand the information contained in the California Student's Right to Cancel and that I have received an exact copy.

Student's Name (print)	Student's Signature	Date	
Advisor's Signature	Date		

Page 9 of 9 Published: 12/1/2022



Bachelor of Science in Computer Information Systems

4 years with full-time enrollment 2655 Camino Del Rio N., Ste. 205 San Diego, CA 92108 619-683-2446

www.devry.edu

SCHOOL PERFORMANCE FACT SHEET: Calendar years 2020 & 2021

On-Time Completion Rates (Graduation Rates) (includes data for the two calendar years prior to reporting)

Calendar Year	Number of Students Who Began The Program	Students Available for Graduation	Number of On- Time Graduates	On-Time Completion Rate
2020	27	27	1	3.7%
2021	1	1	1	100%

		Student's Initials:	Date:	
Initial only a	after you have ha	ad sufficient time to	read and understan	d the information.



Job Placement Rates (includes data for the two calendar years prior to reporting)

Calendar Year	Number of Students Who Began Program	Number of Graduates	Graduates Available for Employment	Graduates Employed in the Field	Placement Rate % Employed in the Field
2020	37	1	1	0	0%
2021	1	1	1	0	0%

You may obtain from the institution a list of the employment positions determined to be in the field for which a student received education and training. For undergraduate programs, this information is found within the academic catalog accessible at https://www.devry.edu/d/US. For graduate programs, this information is found within the academic catalog accessible at https://www.devry.edu/d/Keller_Catalog.pdf.

Gainfully Employed Categories (includes data for the two calendar years prior to reporting)

Part-Time vs. Full-Time Employment

Calendar Year	Graduates Employed in the Field 20-29 Hours per Week	Graduates Employed in the Field at Least 30 Hours Per Week	Total Graduates Employed in the Field
2020	0	0	0
2021	0	0	0

Single Position vs. Concurrent Aggregated Position

Calendar Year	Graduates Employed in the Field in a Single Position	Graduates Employed in the Field in Concurrent Aggregated Positions	Total Graduates Employed in the Field
2020	0	0	0
2021	0	0	0



Self-Employed / Freelance Positions

Calendar Year	Graduates Employed who are Self-Employed or Working Freelance	Total Graduates Employed in the Field
2020	0	0
2021	0	0

Institutional Employment

Calendar Year	Graduates Employed in the Field who are Employed by the Institution, an Employer owned by the Institution, or an employer who Shares Ownership with the Institution.	Total Graduates Employed in the Field
2020	0	0
2021	0	0

	Student's Initials:	Date:	
--	---------------------	-------	--

Initial only after you have had sufficient time to read and understand the information.

License Examination Passage Rates (includes data for the two calendar years prior to reporting)

This program does not prepare students for a state licensure examination or this information is not available.

Calendar Year	Number of Graduates	Number of Students Taking Exam	Number Who Passed Exam	Number Who Failed Exam	Passage Rate
2020	n/a	n/a	n/a	n/a	n/a
2021	n/a	n/a	n/a	n/a	n/a

				Student	t's Initia	ls:			Date	:		
 _	_	_	_		_		_	_	_			_

Initial only after you have had sufficient time to read and understand the information.



Salary and Wage Information (includes data for the two calendar years prior to reporting)

Annual Salary and Wages Reported for Graduates Employed in the Field

Calendar Year	Graduates Available for Employment	Graduates Employed in Field
2020	1	0
2021	1	0

Calendar Year	\$20,001 - \$25,000	\$25,001 - \$30,000	\$30,001 - \$35,000	\$35,001 - \$40,000	\$40,001 - \$45,000	\$45,001 - \$50,000	No Salary Information Reported
2020	0	0	0	0	0	0	1
2021	0	0	0	0	0	0	0

A list of sources used to substantiate salary disclosures is available from the school. To obtain this information, please contact a local student support advisor.

Student's Initials:	Dat	e:
	<u> </u>	-

Initial only after you have had sufficient time to read and understand the information.

Cost of Educational Program

Total charges for the program for students completing on time in 2020: \$70,006 Total charges may be higher for students that do not complete on time.

Total charges for the program for students completing on time in 2021: \$70,006 Total charges may be higher for students that do not complete on time.

Student's	s Initials:	Date:

Initial only after you have had sufficient time to read and understand the information.

Page 4 of 9 Published: 12/1/2022



Federal Student Loan Debt

Calendar Year(s)	Most recent three year cohort default rate, as reported by the United States Department of Education.1	The percentage of enrolled students in 2020/21 receiving federal student loans to pay for this program.	The percentage of graduates in 2020/21 who took out federal student loans to pay for this program.	The average amount of federal student loan debt of 2020/21 graduates who took out federal student loans at this institution.
2020	8.6%	0%	0%	\$0
2021	2.3%	0%	0%	\$0

¹The percentage of students who defaulted on their federal student loans is called the Cohort Default Rate (CDR). It shows the percentage of this school's students who were more than 270 days (9 months) behind on their federal student loans within three years of when the first payment was due. This is the most recent CDR reported by the U.S. Department of Education.

Student's Initials:	 Date:
Student's Initials:	 Date:

Initial only after you have had sufficient time to read and understand the information.

Page 5 of 9 Published: 12/1/2022





This fact sheet is filed with the Bureau for Private Postsecondary Education. Regardless of any information you may have relating to completion rates, placement rates, starting salaries, or license exam passage rates, this fact sheet contains the information as calculated pursuant to state law.

Any questions a student may have regarding this fact sheet that have not been satisfactorily answered by the institution may be directed to the Bureau for Private Postsecondary Education at 1747 North Market, Suite 225, Sacramento, CA 95834, www.bppe.ca.gov, toll-free telephone number (888) 370-7589 or by fax (916) 263-1897.

School Performance Fact Sheet was reviewe enrollment agreement.	d and discussed with a school official prior to signing an
Student's Name (print)	
Student's Signature	
Advisor's Signature	

My signature below certifies that I have read and understand this School Performance Fact Sheet. The



Definitions

- "Number of Students Who Began the Program" means the number of students who began a program who were scheduled to complete the program within 100% of the published program length within the reporting calendar year and excludes all students who cancelled during the cancellation period.
- "Students Available for Graduation" is the number of students who began the program minus the number of students who have died, been incarcerated, or been called to active military duty.
- "Number of On-time Graduates" is the number of students who completed the program within 100% of the published program length within the reporting calendar year.
- "On-time Completion Rate" is the number of on-time graduates divided by the number of students available for graduation.
- "150% Graduates" is the number of students who completed the program within 150% of the program length (includes on-time graduates).
- "150% Completion Rate" is the number of students who completed the program in the reported calendar year within 150% of the published program length, including on-time graduates, divided by the number of students available for graduation.
- "Graduates Available for Employment" means the number of graduates minus the number of graduates unavailable for employment.
- "Graduates Unavailable for Employment" means the graduates who, after graduation, die, become incarcerated, are called to active military duty, are international students that leave the United States or do not have a visa allowing employment in the United States, or are continuing their education in an accredited or bureau-approved postsecondary institution.
- "Graduates Employed in the Field" means graduates who beginning within six months after a student completes the applicable educational program are gainfully employed, whose employment has been reported, and for whom the institution has documented verification of employment. For occupations for which the state requires passing an examination, the six month period begins after the announcement of the examination results for the first examination available after a student completes an applicable educational program.



- "Placement Rate Employed in the Field" is calculated by dividing the number of graduates gainfully employed in the field by the number of graduates available for employment.
- "Number of Graduates Taking Exam" is the number of graduates who took the first available exam in the reported calendar year.
- "First Available Exam Date" is the date for the first available exam after a student completed a program.
- "Passage Rate" is calculated by dividing the number of graduates who passed the exam by the number of graduates who took the reported licensing exam.
- "Number Who Passed First Available Exam" is the number of graduates who took and passed the first available licensing exam after completing the program.
- "Salary" is as reported by graduate or graduate's employer.
- "No Salary Information Reported" is the number of graduates for whom, after making reasonable attempts, the school was not able to obtain salary information.
- "n/a" indicates that information is not available because either the program is too new or the information is not applicable to the program.

Page 8 of 9 Published: 12/1/2022



STATE OF CALIFORNIA STUDENT'S RIGHT TO CANCEL

A signed and dated copy of right to cancel must be attached to the enrollment agreement/graduate registration form of every California resident enrolling at DeVry University.

The Bureau for Private Postsecondary Education (BPPE) requires a full refund will be made to any student who cancels the enrollment agreement and obtains a refund of charges paid through attendance at the first class session, or the seventh day after enrollment, whichever is later.

DeVry's California Buyer's Right to Cancel policy allows students to cancel their enrollment agreement at any time prior to midnight of the tenth business day after signing an enrollment agreement, or through attendance at the first class session, whichever is later, for a return of all monies paid. The application fee will be refunded within 10 business days. To cancel enrollment, submit a signed and dated notice stating the applicant no longer wishes to enroll with the applicant's name and address (required to process the cancellation) to:

By mail:

DeVry University 1200 East Diehl Road Naperville, IL 60563 Attn: Customer Service

By fax: 630-574-1968

By email: DVUApplicationCancellations@devry.edu

My signature below certifies that I have read and understand the information contained in the California Student's Right to Cancel and that I have received an exact copy.

Student's Name (print)	Student's Signature	Date	
Advisor's Signature	Date		

Page 9 of 9 Published: 12/1/2022



Graduate Certificate in CPA Preparation

2.5 years with full-time enrollment2655 Camino Del Rio N., Ste. 205San Diego, CA 92108619-683-2446

www.devry.edu

SCHOOL PERFORMANCE FACT SHEET: Calendar years 2020 & 2021

On-Time Completion Rates (Graduation Rates) (includes data for the two calendar years prior to reporting)

Calendar Year	Number of Students Who Began The Program	Students Available for Graduation	Number of On- Time Graduates	On-Time Completion Rate	
2020	0	0	0	0%	
2021	0	0	0	0%	

	Student's Initials:	_Date:
Initial only after you have had	sufficient time to read and un	darstand the information



Job Placement Rates (includes data for the two calendar years prior to reporting)

Calendar Year	Number of Students Who Began Program	Number of Graduates	Graduates Available for Employment	Graduates Employed in the Field	Placement Rate % Employed in the Field	
2020	0	0	0	0	0%	
2021	0	0	0	0	0%	

You may obtain from the institution a list of the employment positions determined to be in the field for which a student received education and training. For undergraduate programs, this information is found within the academic catalog accessible at https://www.devry.edu/d/US Catalog.pdf. For graduate programs, this information is found within the academic catalog accessible at https://www.devry.edu/d/Keller_Catalog.pdf.

Gainfully Employed Categories (includes data for the two calendar years prior to reporting)

Part-Time vs. Full-Time Employment

Calendar Year	Graduates Employed in the Field 20-29 Hours per Week	Graduates Employed in the Field at Least 30 Hours Per Week	Total Graduates Employed in the Field
2020	0	0	0
2021	0	0	0

Single Position vs. Concurrent Aggregated Position

Calendar Year	Graduates Employed in the Field in a Single Position	Graduates Employed in the Field in Concurrent Aggregated Positions	Total Graduates Employed in the Field
2020	0	0	0
2021	0	0	0



Self-Employed / Freelance Positions

Calendar Year	Graduates Employed who are Self-Employed or Working Freelance	Total Graduates Employed in the Field		
2020	0	0		
2021	0	0		

Institutional Employment

Calendar Year	Graduates Employed in the Field who are Employed by the Institution, an Employer owned by the Institution, or an employer who Shares Ownership with the Institution.	Total Graduates Employed in the Field
2020	0	0
2021	0	0

	Student's Initials:	Date:	
--	---------------------	-------	--

Initial only after you have had sufficient time to read and understand the information.

License Examination Passage Rates (includes data for the two calendar years prior to reporting)

This program does not prepare students for a state licensure examination or this information is not available.

Calendar Year	Number of Graduates	Number of Students Taking Exam	Number Who Passed Exam	Number Who Failed Exam	Passage Rate
2020	n/a	n/a	n/a	n/a	n/a
2021	n/a	n/a	n/a	n/a	n/a

				Student	t's Initia	ls:			Date	:		
 _	_	_	_		_		_	_	_			_

Initial only after you have had sufficient time to read and understand the information.



Salary and Wage Information (includes data for the two calendar years prior to reporting)

Annual Salary and Wages Reported for Graduates Employed in the Field

Calendar Year	Graduates Available for Employment	Graduates Employed in Field
2020	0	0
2021	0	0

Calendar Year	\$20,001 - \$25,000	\$25,001 - \$30,000	\$30,001 - \$35,000	\$35,001 - \$40,000	\$40,001 - \$45,000	\$45,001 - \$50,000	No Salary Information Reported
2020	0	0	0	0	0	0	0
2021	0	0	0	0	0	0	0

A list of sources used to substantiate salary disclosures is available from the school. To obtain this information, please contact a local student support advisor.

	Student's Initials:	Date:
Initial only after you have	had sufficient time to read a	nd understand the information.
Cost of Educational Program		

Total charges for the program for students completing on time in 2020: \$24,410 Total charges may be higher for students that do not complete on time.

Total charges for the program for students completing on time in 2021: \$24,410 Total charges may be higher for students that do not complete on time.

Student's Initials:	_Date:

Initial only after you have had sufficient time to read and understand the information.

Page 4 of 9 Published: 12/1/2022



Federal Student Loan Debt

Calendar Year(s)	Most recent three year cohort default rate, as reported by the United States Department of Education.1	The percentage of enrolled students in 2020/21 receiving federal student loans to pay for this program.	The percentage of graduates in 2020/21 who took out federal student loans to pay for this program.	The average amount of federal student loan debt of 2020/21 graduates who took out federal student loans at this institution.
2020	8.6%	0%	0%	\$0
2021	2.3%	0%	0%	\$0

¹The percentage of students who defaulted on their federal student loans is called the Cohort Default Rate (CDR). It shows the percentage of this school's students who were more than 270 days (9 months) behind on their federal student loans within three years of when the first payment was due. This is the most recent CDR reported by the U.S. Department of Education.

Student's Initials:	Date:

Initial only after you have had sufficient time to read and understand the information.

Page 5 of 9 Published: 12/1/2022





This fact sheet is filed with the Bureau for Private Postsecondary Education. Regardless of any information you may have relating to completion rates, placement rates, starting salaries, or license exam passage rates, this fact sheet contains the information as calculated pursuant to state law.

Any questions a student may have regarding this fact sheet that have not been satisfactorily answered by the institution may be directed to the Bureau for Private Postsecondary Education at 1747 North Market, Suite 225, Sacramento, CA 95834, www.bppe.ca.gov, toll-free telephone number (888) 370-7589 or by fax (916) 263-1897.

School Performance Fact Sheet was reviewed and discussed with a school official prior to signing a enrollment agreement.				
Student's Name (print)				
Student's Signature				
Advisor's Signature	 			

My signature below certifies that I have read and understand this School Performance Fact Sheet. The



Definitions

- "Number of Students Who Began the Program" means the number of students who began a program who were scheduled to complete the program within 100% of the published program length within the reporting calendar year and excludes all students who cancelled during the cancellation period.
- "Students Available for Graduation" is the number of students who began the program minus the number of students who have died, been incarcerated, or been called to active military duty.
- "Number of On-time Graduates" is the number of students who completed the program within 100% of the published program length within the reporting calendar year.
- "On-time Completion Rate" is the number of on-time graduates divided by the number of students available for graduation.
- "150% Graduates" is the number of students who completed the program within 150% of the program length (includes on-time graduates).
- "150% Completion Rate" is the number of students who completed the program in the reported calendar year within 150% of the published program length, including on-time graduates, divided by the number of students available for graduation.
- "Graduates Available for Employment" means the number of graduates minus the number of graduates unavailable for employment.
- "Graduates Unavailable for Employment" means the graduates who, after graduation, die, become incarcerated, are called to active military duty, are international students that leave the United States or do not have a visa allowing employment in the United States, or are continuing their education in an accredited or bureau-approved postsecondary institution.
- "Graduates Employed in the Field" means graduates who beginning within six months after a student completes the applicable educational program are gainfully employed, whose employment has been reported, and for whom the institution has documented verification of employment. For occupations for which the state requires passing an examination, the six month period begins after the announcement of the examination results for the first examination available after a student completes an applicable educational program.



- "Placement Rate Employed in the Field" is calculated by dividing the number of graduates gainfully employed in the field by the number of graduates available for employment.
- "Number of Graduates Taking Exam" is the number of graduates who took the first available exam in the reported calendar year.
- "First Available Exam Date" is the date for the first available exam after a student completed a program.
- "Passage Rate" is calculated by dividing the number of graduates who passed the exam by the number of graduates who took the reported licensing exam.
- "Number Who Passed First Available Exam" is the number of graduates who took and passed the first available licensing exam after completing the program.
- "Salary" is as reported by graduate or graduate's employer.
- "No Salary Information Reported" is the number of graduates for whom, after making reasonable attempts, the school was not able to obtain salary information.
- "n/a" indicates that information is not available because either the program is too new or the information is not applicable to the program.

Page 8 of 9 Published: 12/1/2022



STATE OF CALIFORNIA STUDENT'S RIGHT TO CANCEL

A signed and dated copy of right to cancel must be attached to the enrollment agreement/graduate registration form of every California resident enrolling at DeVry University.

The Bureau for Private Postsecondary Education (BPPE) requires a full refund will be made to any student who cancels the enrollment agreement and obtains a refund of charges paid through attendance at the first class session, or the seventh day after enrollment, whichever is later.

DeVry's California Buyer's Right to Cancel policy allows students to cancel their enrollment agreement at any time prior to midnight of the tenth business day after signing an enrollment agreement, or through attendance at the first class session, whichever is later, for a return of all monies paid. The application fee will be refunded within 10 business days. To cancel enrollment, submit a signed and dated notice stating the applicant no longer wishes to enroll with the applicant's name and address (required to process the cancellation) to:

By mail:

DeVry University 1200 East Diehl Road Naperville, IL 60563 Attn: Customer Service

By fax: 630-574-1968

By email: DVUApplicationCancellations@devry.edu

My signature below certifies that I have read and understand the information contained in the California Student's Right to Cancel and that I have received an exact copy.

Student's Name (print)	Student's Signature	Date	
Advisor's Signature	Date		

Page 9 of 9 Published: 12/1/2022



Master of Accounting and Financial Management

3.5 years and 4 years with full-time enrollment 2655 Camino Del Rio N., Ste. 205 San Diego, CA 92108 619-683-2446

www.devry.edu

SCHOOL PERFORMANCE FACT SHEET: Calendar years 2020 & 2021

On-Time Completion Rates (Graduation Rates) (includes data for the two calendar years prior to reporting)

Calendar Year	Number of Students Who Began The Program	Students Available for Graduation	Number of On- Time Graduates	On-Time Completion Rate
2020	0	0	0	0%
2021	0	0	0	0%

		Student's Initial	s:	Date:	
Initial only aft	ter you have had	sufficient time	o read and un	derstand	the information.



Job Placement Rates (includes data for the two calendar years prior to reporting)

Calendar Year	Number of Students Who Began Program	Number of Graduates	Graduates Available for Employment	Graduates Employed in the Field	Placement Rate % Employed in the Field
2020	0	0	0	0	0%
2021	0	0	0	0	0%

You may obtain from the institution a list of the employment positions determined to be in the field for which a student received education and training. For undergraduate programs, this information is found within the academic catalog accessible at https://www.devry.edu/d/US Catalog.pdf. For graduate programs, this information is found within the academic catalog accessible at https://www.devry.edu/d/Keller_Catalog.pdf.

Gainfully Employed Categories (includes data for the two calendar years prior to reporting)

Part-Time vs. Full-Time Employment

Calendar Year	Graduates Employed in the Field 20-29 Hours per Week	Graduates Employed in the Field at Least 30 Hours Per Week	Total Graduates Employed in the Field
2020	0	0	0
2021	0	0	0

Single Position vs. Concurrent Aggregated Position

Calendar Year	Graduates Employed in the Field in a Single Position	Graduates Employed in the Field in Concurrent Aggregated Positions	Total Graduates Employed in the Field
2020	0	0	0
2021	0	0	0



Self-Employed / Freelance Positions

Calendar Year	Graduates Employed who are Self-Employed or Working Freelance	Total Graduates Employed in the Field
2020	0	0
2021	0	0

Institutional Employment

Calendar Year	Graduates Employed in the Field who are Employed by the Institution, an Employer owned by the Institution, or an employer who Shares Ownership with the Institution.	Total Graduates Employed in the Field
2020	0	0
2021	0	0

	Student's Initials:	Date:	
--	---------------------	-------	--

Initial only after you have had sufficient time to read and understand the information.

License Examination Passage Rates (includes data for the two calendar years prior to reporting)

This program does not prepare students for a state licensure examination or this information is not available.

Calendar Year	Number of Graduates	Number of Students Taking Exam	Number Who Passed Exam	Number Who Failed Exam	Passage Rate
2020	n/a	n/a	n/a	n/a	n/a
2021	n/a	n/a	n/a	n/a	n/a

				Student	t's Initia	ls:			Date	:		
 _	_	_	_		_		_	_	_			_

Initial only after you have had sufficient time to read and understand the information.



Salary and Wage Information (includes data for the two calendar years prior to reporting)

Annual Salary and Wages Reported for Graduates Employed in the Field

Calendar Year	Graduates Available for Employment	Graduates Employed in Field
2020	0	0
2021	0	0

Calendar Year	\$20,001 - \$25,000	\$25,001 - \$30,000	\$30,001 - \$35,000	\$35,001 - \$40,000	\$40,001 - \$45,000	\$45,001 - \$50,000	No Salary Information Reported
2020	0	0	0	0	0	0	0
2021	0	0	0	0	0	0	0

A list of sources used to substantiate salary disclosures is available from the school. To obtain this information, please contact a local student support advisor.

	Student's Initials:	Date:
Initial only after you have h	ad sufficient time to read a	and understand the information.
Cost of Educational Program		
Total charges for the program for students con	npleting on time in 2020: \$	31.694/\$31.994

Total charges for the program for students completing on time in 2020: \$31,694/\$31,994 Total charges may be higher for students that do not complete on time.

Total charges for the program for students completing on time in 2021: \$31,694/\$31,994 Total charges may be higher for students that do not complete on time.

Student's Initials	: Date:	

Initial only after you have had sufficient time to read and understand the information.

Page 4 of 9 Published: 12/1/2022



Federal Student Loan Debt

Calendar Year(s)	Most recent three year cohort default rate, as reported by the United States Department of Education.1	The percentage of enrolled students in 2020/21 receiving federal student loans to pay for this program.	The percentage of graduates in 2020/21 who took out federal student loans to pay for this program.	The average amount of federal student loan debt of 2020/21 graduates who took out federal student loans at this institution.
2020	8.6%	0%	0%	\$0
2021	2.3%	0%	0%	\$0

¹The percentage of students who defaulted on their federal student loans is called the Cohort Default Rate (CDR). It shows the percentage of this school's students who were more than 270 days (9 months) behind on their federal student loans within three years of when the first payment was due. This is the most recent CDR reported by the U.S. Department of Education.

Student's Initials:	 Date:
Student's Initials:	 Date:

Initial only after you have had sufficient time to read and understand the information.

Page 5 of 9 Published: 12/1/2022





This fact sheet is filed with the Bureau for Private Postsecondary Education. Regardless of any information you may have relating to completion rates, placement rates, starting salaries, or license exam passage rates, this fact sheet contains the information as calculated pursuant to state law.

Any questions a student may have regarding this fact sheet that have not been satisfactorily answered by the institution may be directed to the Bureau for Private Postsecondary Education at 1747 North Market, Suite 225, Sacramento, CA 95834, www.bppe.ca.gov, toll-free telephone number (888) 370-7589 or by fax (916) 263-1897.

School Performance Fact Sheet was reviewe enrollment agreement.	d and discussed with a school official prior to signing an
Student's Name (print)	
Student's Signature	
Advisor's Signature	

My signature below certifies that I have read and understand this School Performance Fact Sheet. The



Definitions

- "Number of Students Who Began the Program" means the number of students who began a program who were scheduled to complete the program within 100% of the published program length within the reporting calendar year and excludes all students who cancelled during the cancellation period.
- "Students Available for Graduation" is the number of students who began the program minus the number of students who have died, been incarcerated, or been called to active military duty.
- "Number of On-time Graduates" is the number of students who completed the program within 100% of the published program length within the reporting calendar year.
- "On-time Completion Rate" is the number of on-time graduates divided by the number of students available for graduation.
- "150% Graduates" is the number of students who completed the program within 150% of the program length (includes on-time graduates).
- "150% Completion Rate" is the number of students who completed the program in the reported calendar year within 150% of the published program length, including on-time graduates, divided by the number of students available for graduation.
- "Graduates Available for Employment" means the number of graduates minus the number of graduates unavailable for employment.
- "Graduates Unavailable for Employment" means the graduates who, after graduation, die, become incarcerated, are called to active military duty, are international students that leave the United States or do not have a visa allowing employment in the United States, or are continuing their education in an accredited or bureau-approved postsecondary institution.
- "Graduates Employed in the Field" means graduates who beginning within six months after a student completes the applicable educational program are gainfully employed, whose employment has been reported, and for whom the institution has documented verification of employment. For occupations for which the state requires passing an examination, the six month period begins after the announcement of the examination results for the first examination available after a student completes an applicable educational program.



- "Placement Rate Employed in the Field" is calculated by dividing the number of graduates gainfully employed in the field by the number of graduates available for employment.
- "Number of Graduates Taking Exam" is the number of graduates who took the first available exam in the reported calendar year.
- "First Available Exam Date" is the date for the first available exam after a student completed a program.
- "Passage Rate" is calculated by dividing the number of graduates who passed the exam by the number of graduates who took the reported licensing exam.
- "Number Who Passed First Available Exam" is the number of graduates who took and passed the first available licensing exam after completing the program.
- "Salary" is as reported by graduate or graduate's employer.
- "No Salary Information Reported" is the number of graduates for whom, after making reasonable attempts, the school was not able to obtain salary information.
- "n/a" indicates that information is not available because either the program is too new or the information is not applicable to the program.

Page 8 of 9 Published: 12/1/2022



STATE OF CALIFORNIA STUDENT'S RIGHT TO CANCEL

A signed and dated copy of right to cancel must be attached to the enrollment agreement/graduate registration form of every California resident enrolling at DeVry University.

The Bureau for Private Postsecondary Education (BPPE) requires a full refund will be made to any student who cancels the enrollment agreement and obtains a refund of charges paid through attendance at the first class session, or the seventh day after enrollment, whichever is later.

DeVry's California Buyer's Right to Cancel policy allows students to cancel their enrollment agreement at any time prior to midnight of the tenth business day after signing an enrollment agreement, or through attendance at the first class session, whichever is later, for a return of all monies paid. The application fee will be refunded within 10 business days. To cancel enrollment, submit a signed and dated notice stating the applicant no longer wishes to enroll with the applicant's name and address (required to process the cancellation) to:

By mail:

DeVry University 1200 East Diehl Road Naperville, IL 60563 Attn: Customer Service

By fax: 630-574-1968

By email: DVUApplicationCancellations@devry.edu

My signature below certifies that I have read and understand the information contained in the California Student's Right to Cancel and that I have received an exact copy.

Student's Name (print)	Student's Signature	Date	
Advisor's Signature	Date		

Page 9 of 9 Published: 12/1/2022



Master of Business Administration

4 years with full-time enrollment 2655 Camino Del Rio N., Ste. 205 San Diego, CA 92108 619-683-2446

www.devry.edu

SCHOOL PERFORMANCE FACT SHEET: Calendar years 2020 & 2021

On-Time Completion Rates (Graduation Rates) (includes data for the two calendar years prior to reporting)

Calendar Year	Number of Students Who Began The Program	Students Available for Graduation	Number of On- Time Graduates	On-Time Completion Rate
2020	66	66	34	51.5%
2021	3	3	3	100%

		Student's Initials		Date:	
Initial only af	fter you have had	sufficient time to	read and	understand	I the information.



Job Placement Rates (includes data for the two calendar years prior to reporting)

Calendar Year	Number of Students Who Began Program	Number of Graduates	Graduates Available for Employment	Graduates Employed in the Field	Placement Rate % Employed in the Field
2020	66	34	34	0	0%
2021	3	3	3	0	0%

You may obtain from the institution a list of the employment positions determined to be in the field for which a student received education and training. For undergraduate programs, this information is found within the academic catalog accessible at https://www.devry.edu/d/US Catalog.pdf. For graduate programs, this information is found within the academic catalog accessible at https://www.devry.edu/d/Keller_Catalog.pdf.

Gainfully Employed Categories (includes data for the two calendar years prior to reporting)

Part-Time vs. Full-Time Employment

Calendar Year	Graduates Employed in the Field 20-29 Hours per Week	Graduates Employed in the Field at Least 30 Hours Per Week	Total Graduates Employed in the Field
2020	0	0	0
2021	0	0	0

Single Position vs. Concurrent Aggregated Position

Calendar Year	Graduates Employed in the Field in a Single Position	Graduates Employed in the Field in Concurrent Aggregated Positions	Total Graduates Employed in the Field
2020	0	0	0
2021	0	0	0



Self-Employed / Freelance Positions

Calendar Year	Graduates Employed who are Self-Employed or Working Freelance	Total Graduates Employed in the Field		
2020	0	0		
2021	0	0		

Institutional Employment

Calendar Year	Graduates Employed in the Field who are Employed by the Institution, an Employer owned by the Institution, or an employer who Shares Ownership with the Institution.	Total Graduates Employed in the Field
2020	0	0
2021	0	0

	Student's Initials:	Date:	
--	---------------------	-------	--

Initial only after you have had sufficient time to read and understand the information.

License Examination Passage Rates (includes data for the two calendar years prior to reporting)

This program does not prepare students for a state licensure examination or this information is not available.

Calendar Year	Number of Graduates	Number of Students Taking Exam	Number Who Passed Exam	Number Who Failed Exam	Passage Rate
2020	n/a	n/a	n/a	n/a	n/a
2021	n/a	n/a	n/a	n/a	n/a

				Student	t's Initia	ls:			Date	:		
 _	_	_	_		_		_	_	_			_

Initial only after you have had sufficient time to read and understand the information.



Salary and Wage Information (includes data for the two calendar years prior to reporting)

Annual Salary and Wages Reported for Graduates Employed in the Field

Calendar Year	Graduates Available for Employment	Graduates Employed in Field
2020	34	0
2021	3	0

Calendar Year	\$20,001 - \$25,000	\$25,001 - \$30,000	\$30,001 - \$35,000	\$35,001 - \$40,000	\$40,001 - \$45,000	\$45,001 - \$50,000	No Salary Information Reported
2020	0	0	0	0	0	0	34
2021	0	0	0	0	0	0	3

A list of sources used to substantiate salary disclosures is available from the school. To obtain this information, please contact a local student support advisor.

Student's Initials:	Date:
Initial only after you have had sufficient time to read and under	erstand the information.

Cost of Educational Program

Total charges for the program for students completing on time in 2020: \$31,994/\$39,278/\$46,562 Total charges may be higher for students that do not complete on time.

Total charges for the program for students completing on time in 2021: \$31,994/\$39,278/\$46,562 Total charges may be higher for students that do not complete on time.

	Student's Initials:	Date:	
--	---------------------	-------	--

Initial only after you have had sufficient time to read and understand the information.

Page 4 of 9 Published: 12/1/2022



Federal Student Loan Debt

Calendar Year(s)	Most recent three year cohort default rate, as reported by the United States Department of Education.1	The percentage of enrolled students in 2020/21 receiving federal student loans to pay for this program.	The percentage of graduates in 2020/21 who took out federal student loans to pay for this program.	The average amount of federal student loan debt of 2020/21 graduates who took out federal student loans at this institution.
2020	8.6%	10.6%	20.6%	\$50,579.86
2021	2.3%	0%	0%	\$0

¹The percentage of students who defaulted on their federal student loans is called the Cohort Default Rate (CDR). It shows the percentage of this school's students who were more than 270 days (9 months) behind on their federal student loans within three years of when the first payment was due. This is the most recent CDR reported by the U.S. Department of Education.

Student's Initials	s: [Date:
Student's Initials	s: [Date:

Initial only after you have had sufficient time to read and understand the information.

Page 5 of 9 Published: 12/1/2022





This fact sheet is filed with the Bureau for Private Postsecondary Education. Regardless of any information you may have relating to completion rates, placement rates, starting salaries, or license exam passage rates, this fact sheet contains the information as calculated pursuant to state law.

Any questions a student may have regarding this fact sheet that have not been satisfactorily answered by the institution may be directed to the Bureau for Private Postsecondary Education at 1747 North Market, Suite 225, Sacramento, CA 95834, www.bppe.ca.gov, toll-free telephone number (888) 370-7589 or by fax (916) 263-1897.

School Performance Fact Sheet was reviewed and discussed with a school official prior to signing a enrollment agreement.				
Student's Name (print)				
Student's Signature				
Advisor's Signature	 			

My signature below certifies that I have read and understand this School Performance Fact Sheet. The



Definitions

- "Number of Students Who Began the Program" means the number of students who began a program who were scheduled to complete the program within 100% of the published program length within the reporting calendar year and excludes all students who cancelled during the cancellation period.
- "Students Available for Graduation" is the number of students who began the program minus the number of students who have died, been incarcerated, or been called to active military duty.
- "Number of On-time Graduates" is the number of students who completed the program within 100% of the published program length within the reporting calendar year.
- "On-time Completion Rate" is the number of on-time graduates divided by the number of students available for graduation.
- "150% Graduates" is the number of students who completed the program within 150% of the program length (includes on-time graduates).
- "150% Completion Rate" is the number of students who completed the program in the reported calendar year within 150% of the published program length, including on-time graduates, divided by the number of students available for graduation.
- "Graduates Available for Employment" means the number of graduates minus the number of graduates unavailable for employment.
- "Graduates Unavailable for Employment" means the graduates who, after graduation, die, become incarcerated, are called to active military duty, are international students that leave the United States or do not have a visa allowing employment in the United States, or are continuing their education in an accredited or bureau-approved postsecondary institution.
- "Graduates Employed in the Field" means graduates who beginning within six months after a student completes the applicable educational program are gainfully employed, whose employment has been reported, and for whom the institution has documented verification of employment. For occupations for which the state requires passing an examination, the six month period begins after the announcement of the examination results for the first examination available after a student completes an applicable educational program.



- "Placement Rate Employed in the Field" is calculated by dividing the number of graduates gainfully employed in the field by the number of graduates available for employment.
- "Number of Graduates Taking Exam" is the number of graduates who took the first available exam in the reported calendar year.
- "First Available Exam Date" is the date for the first available exam after a student completed a program.
- "Passage Rate" is calculated by dividing the number of graduates who passed the exam by the number of graduates who took the reported licensing exam.
- "Number Who Passed First Available Exam" is the number of graduates who took and passed the first available licensing exam after completing the program.
- "Salary" is as reported by graduate or graduate's employer.
- "No Salary Information Reported" is the number of graduates for whom, after making reasonable attempts, the school was not able to obtain salary information.
- "n/a" indicates that information is not available because either the program is too new or the information is not applicable to the program.

Page 8 of 9 Published: 12/1/2022



STATE OF CALIFORNIA STUDENT'S RIGHT TO CANCEL

A signed and dated copy of right to cancel must be attached to the enrollment agreement/graduate registration form of every California resident enrolling at DeVry University.

The Bureau for Private Postsecondary Education (BPPE) requires a full refund will be made to any student who cancels the enrollment agreement and obtains a refund of charges paid through attendance at the first class session, or the seventh day after enrollment, whichever is later.

DeVry's California Buyer's Right to Cancel policy allows students to cancel their enrollment agreement at any time prior to midnight of the tenth business day after signing an enrollment agreement, or through attendance at the first class session, whichever is later, for a return of all monies paid. The application fee will be refunded within 10 business days. To cancel enrollment, submit a signed and dated notice stating the applicant no longer wishes to enroll with the applicant's name and address (required to process the cancellation) to:

By mail:

DeVry University 1200 East Diehl Road Naperville, IL 60563 Attn: Customer Service


By fax: 630-574-1968

By email: DVUApplicationCancellations@devry.edu

My signature below certifies that I have read and understand the information contained in the California Student's Right to Cancel and that I have received an exact copy.

Student's Name (print)	Student's Signature	Date	
Advisor's Signature	Date		

Page 9 of 9 Published: 12/1/2022



Master of Human Resource Management

3.5 years with full-time enrollment 2655 Camino Del Rio N., Ste. 205 San Diego, CA 92108 619-683-2446

www.devry.edu

SCHOOL PERFORMANCE FACT SHEET: Calendar years 2020 & 2021

On-Time Completion Rates (Graduation Rates) (includes data for the two calendar years prior to reporting)

Calendar Year	Number of Students Who Began The Program	Students Available for Graduation	Number of On- Time Graduates	On-Time Completion Rate
2020	7	7	4	57.1%
2021	0	0	0	0%

			Student's Initia	ıls:	_Date:	
Initial only	after y	you have had	sufficient time	to read and un	derstand	the information.



Job Placement Rates (includes data for the two calendar years prior to reporting)

Calendar Year	Number of Students Who Began Program	Number of Graduates	Graduates Available for Employment	Graduates Employed in the Field	Placement Rate % Employed in the Field
2020	7	4	4	0	0%
2021	0	0	0	0	0%

You may obtain from the institution a list of the employment positions determined to be in the field for which a student received education and training. For undergraduate programs, this information is found within the academic catalog accessible at https://www.devry.edu/d/US Catalog.pdf. For graduate programs, this information is found within the academic catalog accessible at https://www.devry.edu/d/Keller_Catalog.pdf.

Gainfully Employed Categories (includes data for the two calendar years prior to reporting)

Part-Time vs. Full-Time Employment

Calendar Year	Graduates Employed in the Field 20-29 Hours per Week	Graduates Employed in the Field at Least 30 Hours Per Week	Total Graduates Employed in the Field
2020	0	0	0
2021	0	0	0

Single Position vs. Concurrent Aggregated Position

Calendar Year	Graduates Employed in the Field in a Single Position	Graduates Employed in the Field in Concurrent Aggregated Positions	Total Graduates Employed in the Field
2020	0	0	0
2021	0	0	0



Self-Employed / Freelance Positions

Calendar Year	Graduates Employed who are Self-Employed or Working Freelance	Total Graduates Employed in the Field
2020	0	0
2021	0	0

Institutional Employment

Calendar Year	Graduates Employed in the Field who are Employed by the Institution, an Employer owned by the Institution, or an employer who Shares Ownership with the Institution.	Total Graduates Employed in the Field
2020	0	0
2021	0	0

	Student's Initials:	Date:	
--	---------------------	-------	--

Initial only after you have had sufficient time to read and understand the information.

License Examination Passage Rates (includes data for the two calendar years prior to reporting)

This program does not prepare students for a state licensure examination or this information is not available.

Calendar Year	Number of Graduates	Number of Students Taking Exam	Number Who Passed Exam	Number Who Failed Exam	Passage Rate
2020	n/a	n/a	n/a	n/a	n/a
2021	n/a	n/a	n/a	n/a	n/a

				Student	t's Initia	ls:			Date	:		
 _	_	_	_		_		_	_	_			_

Initial only after you have had sufficient time to read and understand the information.



Salary and Wage Information (includes data for the two calendar years prior to reporting)

Annual Salary and Wages Reported for Graduates Employed in the Field

Calendar Year	Graduates Available for Employment	Graduates Employed in Field
2020	4	0
2021	0	0

Calendar Year	\$20,001 - \$25,000	\$25,001 - \$30,000	\$30,001 - \$35,000	\$35,001 - \$40,000	\$40,001 - \$45,000	\$45,001 - \$50,000	No Salary Information Reported
2020	0	0	0	0	0	0	4
2021	0	0	0	0	0	0	0

A list of sources used to substantiate salary disclosures is available from the school. To obtain this information, please contact a local student support advisor.

Student's Initials:	Date:	
	•	

Initial only after you have had sufficient time to read and understand the information.

Cost of Educational Program

Total charges for the program for students completing on time in 2020: \$31,994 Total charges may be higher for students that do not complete on time.

Total charges for the program for students completing on time in 2021: \$31,994 Total charges may be higher for students that do not complete on time.

Initial only after you have had sufficient time to read and understand the information.

Page 4 of 9 Published: 12/1/2022



Federal Student Loan Debt

Calendar Year(s)	Most recent three year cohort default rate, as reported by the United States Department of Education.1	The percentage of enrolled students in 2020/21 receiving federal student loans to pay for this program.	The percentage of graduates in 2020/21 who took out federal student loans to pay for this program.	The average amount of federal student loan debt of 2020/21 graduates who took out federal student loans at this institution.
2020	8.6%	14.3%	25%	\$36,261
2021	2.3%	0%	0%	\$0

¹The percentage of students who defaulted on their federal student loans is called the Cohort Default Rate (CDR). It shows the percentage of this school's students who were more than 270 days (9 months) behind on their federal student loans within three years of when the first payment was due. This is the most recent CDR reported by the U.S. Department of Education.

S	tudent's Initials:	Date:

Initial only after you have had sufficient time to read and understand the information.

Page 5 of 9 Published: 12/1/2022





This fact sheet is filed with the Bureau for Private Postsecondary Education. Regardless of any information you may have relating to completion rates, placement rates, starting salaries, or license exam passage rates, this fact sheet contains the information as calculated pursuant to state law.

Any questions a student may have regarding this fact sheet that have not been satisfactorily answered by the institution may be directed to the Bureau for Private Postsecondary Education at 1747 North Market, Suite 225, Sacramento, CA 95834, www.bppe.ca.gov, toll-free telephone number (888) 370-7589 or by fax (916) 263-1897.

School Performance Fact Sheet was reviewe enrollment agreement.	d and discussed with a school official prior to signing an
Student's Name (print)	
Student's Signature	
Advisor's Signature	

My signature below certifies that I have read and understand this School Performance Fact Sheet. The



Definitions

- "Number of Students Who Began the Program" means the number of students who began a program who were scheduled to complete the program within 100% of the published program length within the reporting calendar year and excludes all students who cancelled during the cancellation period.
- "Students Available for Graduation" is the number of students who began the program minus the number of students who have died, been incarcerated, or been called to active military duty.
- "Number of On-time Graduates" is the number of students who completed the program within 100% of the published program length within the reporting calendar year.
- "On-time Completion Rate" is the number of on-time graduates divided by the number of students available for graduation.
- "150% Graduates" is the number of students who completed the program within 150% of the program length (includes on-time graduates).
- "150% Completion Rate" is the number of students who completed the program in the reported calendar year within 150% of the published program length, including on-time graduates, divided by the number of students available for graduation.
- "Graduates Available for Employment" means the number of graduates minus the number of graduates unavailable for employment.
- "Graduates Unavailable for Employment" means the graduates who, after graduation, die, become incarcerated, are called to active military duty, are international students that leave the United States or do not have a visa allowing employment in the United States, or are continuing their education in an accredited or bureau-approved postsecondary institution.
- "Graduates Employed in the Field" means graduates who beginning within six months after a student completes the applicable educational program are gainfully employed, whose employment has been reported, and for whom the institution has documented verification of employment. For occupations for which the state requires passing an examination, the six month period begins after the announcement of the examination results for the first examination available after a student completes an applicable educational program.



- "Placement Rate Employed in the Field" is calculated by dividing the number of graduates gainfully employed in the field by the number of graduates available for employment.
- "Number of Graduates Taking Exam" is the number of graduates who took the first available exam in the reported calendar year.
- "First Available Exam Date" is the date for the first available exam after a student completed a program.
- "Passage Rate" is calculated by dividing the number of graduates who passed the exam by the number of graduates who took the reported licensing exam.
- "Number Who Passed First Available Exam" is the number of graduates who took and passed the first available licensing exam after completing the program.
- "Salary" is as reported by graduate or graduate's employer.
- "No Salary Information Reported" is the number of graduates for whom, after making reasonable attempts, the school was not able to obtain salary information.
- "n/a" indicates that information is not available because either the program is too new or the information is not applicable to the program.

Page 8 of 9 Published: 12/1/2022



STATE OF CALIFORNIA STUDENT'S RIGHT TO CANCEL

A signed and dated copy of right to cancel must be attached to the enrollment agreement/graduate registration form of every California resident enrolling at DeVry University.

The Bureau for Private Postsecondary Education (BPPE) requires a full refund will be made to any student who cancels the enrollment agreement and obtains a refund of charges paid through attendance at the first class session, or the seventh day after enrollment, whichever is later.

DeVry's California Buyer's Right to Cancel policy allows students to cancel their enrollment agreement at any time prior to midnight of the tenth business day after signing an enrollment agreement, or through attendance at the first class session, whichever is later, for a return of all monies paid. The application fee will be refunded within 10 business days. To cancel enrollment, submit a signed and dated notice stating the applicant no longer wishes to enroll with the applicant's name and address (required to process the cancellation) to:

By mail:

DeVry University 1200 East Diehl Road Naperville, IL 60563 Attn: Customer Service

By fax: 630-574-1968

By email: DVUApplicationCancellations@devry.edu

My signature below certifies that I have read and understand the information contained in the California Student's Right to Cancel and that I have received an exact copy.

Student's Name (print)	Student's Signature	Date	
Advisor's Signature	Date		

Page 9 of 9 Published: 12/1/2022



Master of Project Management

3.5 years with full-time enrollment 2655 Camino Del Rio N., Ste. 205 San Diego, CA 92108 619-683-2446

www.devry.edu

SCHOOL PERFORMANCE FACT SHEET: Calendar years 2020 & 2021

On-Time Completion Rates (Graduation Rates) (includes data for the two calendar years prior to reporting)

Calendar Year	Number of Students Who Began The Program	Students Available for Graduation	Number of On- Time Graduates	On-Time Completion Rate
2020	8	8	4	50%
2021	1	1	1	100%

			Student's Initi	als:	Date:	
Initial only a	after you	u have had	sufficient time	e to read an	d understand	I the information.



Job Placement Rates (includes data for the two calendar years prior to reporting)

Calendar Year	Number of Students Who Began Program	Number of Graduates	Graduates Available for Employment	Graduates Employed in the Field	Placement Rate % Employed in the Field
2020	8	4	4	0	0%
2021	1	1	1	0	0%

You may obtain from the institution a list of the employment positions determined to be in the field for which a student received education and training. For undergraduate programs, this information is found within the academic catalog accessible at https://www.devry.edu/d/US Catalog.pdf. For graduate programs, this information is found within the academic catalog accessible at https://www.devry.edu/d/Keller_Catalog.pdf.

Gainfully Employed Categories (includes data for the two calendar years prior to reporting)

Part-Time vs. Full-Time Employment

Calendar Year	Graduates Employed in the Field 20-29 Hours per Week	Graduates Employed in the Field at Least 30 Hours Per Week	Total Graduates Employed in the Field
2020	0	0	0
2021	0	0	0

Single Position vs. Concurrent Aggregated Position

Calendar Year	Graduates Employed in the Field in a Single Position	Graduates Employed in the Field in Concurrent Aggregated Positions	Total Graduates Employed in the Field
2020	0	0	0
2021	0	0	0



Self-Employed / Freelance Positions

Calendar Year	Graduates Employed who are Self-Employed or Working Freelance	Total Graduates Employed in the Field		
2020	0	0		
2021	0	0		

Institutional Employment

Calendar Year	Graduates Employed in the Field who are Employed by the Institution, an Employer owned by the Institution, or an employer who Shares Ownership with the Institution.	Total Graduates Employed in the Field
2020	0	0
2021	0	0

	Student's Initials:	Date:	
--	---------------------	-------	--

Initial only after you have had sufficient time to read and understand the information.

License Examination Passage Rates (includes data for the two calendar years prior to reporting)

This program does not prepare students for a state licensure examination or this information is not available.

Calendar Year	Number of Graduates	Number of Students Taking Exam	Number Who Passed Exam	Number Who Failed Exam	Passage Rate
2020	n/a	n/a	n/a	n/a	n/a
2021	n/a	n/a	n/a	n/a	n/a

				Student	t's Initia	ls:			Date	:		
 _	_	_	_		_		_	_	_			_

Initial only after you have had sufficient time to read and understand the information.



Salary and Wage Information (includes data for the two calendar years prior to reporting)

Annual Salary and Wages Reported for Graduates Employed in the Field

Calendar Year	Graduates Available for Employment	Graduates Employed in Field
2020	4	0
2021	1	0

Calendar Year	\$20,001 - \$25,000	\$25,001 - \$30,000	\$30,001 - \$35,000	\$35,001 - \$40,000	\$40,001 - \$45,000	\$45,001 - \$50,000	No Salary Information Reported
2020	0	0	0	0	0	0	4
2021	0	0	0	0	0	0	1

A list of sources used to substantiate salary disclosures is available from the school. To obtain this information, please contact a local student support advisor.

		Student's Initials:	Date:	
Initial on	ly after you have had	sufficient time to read	and understand the informati	on.
Cost of Educational Pro	gram			
Total charges for the progra	nm for students compl	eting on time in 2020: \$	31,994	

To Total charges may be higher for students that do not complete on time.

Total charges for the program for students completing on time in 2021: \$31,994 Total charges may be higher for students that do not complete on time.

Student's Initials	: Date:	

Initial only after you have had sufficient time to read and understand the information.

Page 4 of 9 Published: 12/1/2022



Federal Student Loan Debt

Calendar Year(s)	Most recent three year cohort default rate, as reported by the United States Department of Education.1	The percentage of enrolled students in 2020/21 receiving federal student loans to pay for this program.	The percentage of graduates in 2020/21 who took out federal student loans to pay for this program.	The average amount of federal student loan debt of 2020/21 graduates who took out federal student loans at this institution.
2020	8.6%	0%	0%	\$0
2021	2.3%	100%	100%	\$24,817

¹The percentage of students who defaulted on their federal student loans is called the Cohort Default Rate (CDR). It shows the percentage of this school's students who were more than 270 days (9 months) behind on their federal student loans within three years of when the first payment was due. This is the most recent CDR reported by the U.S. Department of Education.

S	tudent's Initials:	Date:

Initial only after you have had sufficient time to read and understand the information.

Page 5 of 9 Published: 12/1/2022





This fact sheet is filed with the Bureau for Private Postsecondary Education. Regardless of any information you may have relating to completion rates, placement rates, starting salaries, or license exam passage rates, this fact sheet contains the information as calculated pursuant to state law.

Any questions a student may have regarding this fact sheet that have not been satisfactorily answered by the institution may be directed to the Bureau for Private Postsecondary Education at 1747 North Market, Suite 225, Sacramento, CA 95834, www.bppe.ca.gov, toll-free telephone number (888) 370-7589 or by fax (916) 263-1897.

School Performance Fact Sheet was reviewed and discussed with a school official prior to signing an enrollment agreement.		
Student's Name (print)		
Student's Signature		
Advisor's Signature	 	

My signature below certifies that I have read and understand this School Performance Fact Sheet. The



Definitions

- "Number of Students Who Began the Program" means the number of students who began a program who were scheduled to complete the program within 100% of the published program length within the reporting calendar year and excludes all students who cancelled during the cancellation period.
- "Students Available for Graduation" is the number of students who began the program minus the number of students who have died, been incarcerated, or been called to active military duty.
- "Number of On-time Graduates" is the number of students who completed the program within 100% of the published program length within the reporting calendar year.
- "On-time Completion Rate" is the number of on-time graduates divided by the number of students available for graduation.
- "150% Graduates" is the number of students who completed the program within 150% of the program length (includes on-time graduates).
- "150% Completion Rate" is the number of students who completed the program in the reported calendar year within 150% of the published program length, including on-time graduates, divided by the number of students available for graduation.
- "Graduates Available for Employment" means the number of graduates minus the number of graduates unavailable for employment.
- "Graduates Unavailable for Employment" means the graduates who, after graduation, die, become incarcerated, are called to active military duty, are international students that leave the United States or do not have a visa allowing employment in the United States, or are continuing their education in an accredited or bureau-approved postsecondary institution.
- "Graduates Employed in the Field" means graduates who beginning within six months after a student completes the applicable educational program are gainfully employed, whose employment has been reported, and for whom the institution has documented verification of employment. For occupations for which the state requires passing an examination, the six month period begins after the announcement of the examination results for the first examination available after a student completes an applicable educational program.



- "Placement Rate Employed in the Field" is calculated by dividing the number of graduates gainfully employed in the field by the number of graduates available for employment.
- "Number of Graduates Taking Exam" is the number of graduates who took the first available exam in the reported calendar year.
- "First Available Exam Date" is the date for the first available exam after a student completed a program.
- "Passage Rate" is calculated by dividing the number of graduates who passed the exam by the number of graduates who took the reported licensing exam.
- "Number Who Passed First Available Exam" is the number of graduates who took and passed the first available licensing exam after completing the program.
- "Salary" is as reported by graduate or graduate's employer.
- "No Salary Information Reported" is the number of graduates for whom, after making reasonable attempts, the school was not able to obtain salary information.
- "n/a" indicates that information is not available because either the program is too new or the information is not applicable to the program.

Page 8 of 9 Published: 12/1/2022



STATE OF CALIFORNIA STUDENT'S RIGHT TO CANCEL

A signed and dated copy of right to cancel must be attached to the enrollment agreement/graduate registration form of every California resident enrolling at DeVry University.

The Bureau for Private Postsecondary Education (BPPE) requires a full refund will be made to any student who cancels the enrollment agreement and obtains a refund of charges paid through attendance at the first class session, or the seventh day after enrollment, whichever is later.

DeVry's California Buyer's Right to Cancel policy allows students to cancel their enrollment agreement at any time prior to midnight of the tenth business day after signing an enrollment agreement, or through attendance at the first class session, whichever is later, for a return of all monies paid. The application fee will be refunded within 10 business days. To cancel enrollment, submit a signed and dated notice stating the applicant no longer wishes to enroll with the applicant's name and address (required to process the cancellation) to:

By mail:

DeVry University 1200 East Diehl Road Naperville, IL 60563 Attn: Customer Service

By fax: 630-574-1968

By email: DVUApplicationCancellations@devry.edu

My signature below certifies that I have read and understand the information contained in the California Student's Right to Cancel and that I have received an exact copy.

Student's Name (print)	Student's Signature	Date	
Advisor's Signature	Date		

Page 9 of 9 Published: 12/1/2022



Master of Science in Accounting

2.5 years with full-time enrollment2655 Camino Del Rio N., Ste. 205San Diego, CA 92108619-683-2446

www.devry.edu

SCHOOL PERFORMANCE FACT SHEET: Calendar years 2020 & 2021

On-Time Completion Rates (Graduation Rates) (includes data for the two calendar years prior to reporting)

Calendar Year	Number of Students Who Began The Program	Students Available for Graduation	Number of On- Time Graduates	On-Time Completion Rate
2020	2	2	2	100%
2021	0	0	0	0%

Student's Initials:_	Date:
nitial only after you have had sufficient time to	eard and understand the information



Job Placement Rates (includes data for the two calendar years prior to reporting)

Calendar Year	Number of Students Who Began Program	Number of Graduates	Graduates Available for Employment	Graduates Employed in the Field	Placement Rate % Employed in the Field
2020	2	2	2	0	0%
2021	0	0	0	0	0%

You may obtain from the institution a list of the employment positions determined to be in the field for which a student received education and training. For undergraduate programs, this information is found within the academic catalog accessible at https://www.devry.edu/d/US. For graduate programs, this information is found within the academic catalog accessible at https://www.devry.edu/d/Keller Catalog.pdf.

Gainfully Employed Categories (includes data for the two calendar years prior to reporting)

Part-Time vs. Full-Time Employment

Calendar Year	Graduates Employed in the Field 20-29 Hours per Week	Graduates Employed in the Field at Least 30 Hours Per Week	Total Graduates Employed in the Field
2020	0	0	0
2021	0	0	0

Single Position vs. Concurrent Aggregated Position

Calendar Year	Graduates Employed in the Field in a Single Position	Graduates Employed in the Field in Concurrent Aggregated Positions	Total Graduates Employed in the Field
2020	0	0	0
2021	0	0	0



Self-Employed / Freelance Positions

Calendar Year	Graduates Employed who are Self-Employed or Working Freelance	Total Graduates Employed in the Field
2020	0	0
2021	0	0

Institutional Employment

Calendar Year	Graduates Employed in the Field who are Employed by the Institution, an Employer owned by the Institution, or an employer who Shares Ownership with the Institution.	Total Graduates Employed in the Field
2020	0	0
2021	0	0

	Student's Initials:	Date:	
--	---------------------	-------	--

Initial only after you have had sufficient time to read and understand the information.

License Examination Passage Rates (includes data for the two calendar years prior to reporting)

This program does not prepare students for a state licensure examination or this information is not available.

Calendar Year	Number of Graduates	Number of Students Taking Exam	Number Who Passed Exam	Number Who Failed Exam	Passage Rate
2020	n/a	n/a	n/a	n/a	n/a
2021	n/a	n/a	n/a	n/a	n/a

				Student	t's Initia	ls:			Date	:		
 _	_	_	_		_		_	_	_			_

Initial only after you have had sufficient time to read and understand the information.



Salary and Wage Information (includes data for the two calendar years prior to reporting)

Annual Salary and Wages Reported for Graduates Employed in the Field

Calendar Year	Graduates Available for Employment	Graduates Employed in Field
2020	2	0
2021	0	0

Calendar Year	\$20,001 - \$25,000	\$25,001 - \$30,000	\$30,001 - \$35,000	\$35,001 - \$40,000	\$40,001 - \$45,000	\$45,001 - \$50,000	No Salary Information Reported
2020	0	0	0	0	0	0	2
2021	0	0	0	0	0	0	0

A list of sources used to substantiate salary disclosures is available from the school. To obtain this information, please contact a local student support advisor.

	Student's Initials:	Date:	
Initial only after y	ou have had sufficient time to	read and understand	the information.

Cost of Educational Program

Total charges for the program for students completing on time in 2020: \$24,410 Total charges may be higher for students that do not complete on time.

Total charges for the program for students completing on time in 2021: \$24,410 Total charges may be higher for students that do not complete on time.

te:

Initial only after you have had sufficient time to read and understand the information.

Page 4 of 9 Published: 12/1/2022



Federal Student Loan Debt

Calendar Year(s)	Most recent three year cohort default rate, as reported by the United States Department of Education.1	The percentage of enrolled students in 2020/21 receiving federal student loans to pay for this program.	The percentage of graduates in 2020/21 who took out federal student loans to pay for this program.	The average amount of federal student loan debt of 2020/21 graduates who took out federal student loans at this institution.
2020	8.6%	100%	100%	\$38,228
2021	2.3%	0%	0%	\$0

¹The percentage of students who defaulted on their federal student loans is called the Cohort Default Rate (CDR). It shows the percentage of this school's students who were more than 270 days (9 months) behind on their federal student loans within three years of when the first payment was due. This is the most recent CDR reported by the U.S. Department of Education.

Student's Initials:	Date:

Initial only after you have had sufficient time to read and understand the information.

Page 5 of 9 Published: 12/1/2022





This fact sheet is filed with the Bureau for Private Postsecondary Education. Regardless of any information you may have relating to completion rates, placement rates, starting salaries, or license exam passage rates, this fact sheet contains the information as calculated pursuant to state law.

Any questions a student may have regarding this fact sheet that have not been satisfactorily answered by the institution may be directed to the Bureau for Private Postsecondary Education at 1747 North Market, Suite 225, Sacramento, CA 95834, www.bppe.ca.gov, toll-free telephone number (888) 370-7589 or by fax (916) 263-1897.

School Performance Fact Sheet was reviewe enrollment agreement.	d and discussed with a school official prior to signing an
Student's Name (print)	
Student's Signature	
Advisor's Signature	

My signature below certifies that I have read and understand this School Performance Fact Sheet. The



Definitions

- "Number of Students Who Began the Program" means the number of students who began a program who were scheduled to complete the program within 100% of the published program length within the reporting calendar year and excludes all students who cancelled during the cancellation period.
- "Students Available for Graduation" is the number of students who began the program minus the number of students who have died, been incarcerated, or been called to active military duty.
- "Number of On-time Graduates" is the number of students who completed the program within 100% of the published program length within the reporting calendar year.
- "On-time Completion Rate" is the number of on-time graduates divided by the number of students available for graduation.
- "150% Graduates" is the number of students who completed the program within 150% of the program length (includes on-time graduates).
- "150% Completion Rate" is the number of students who completed the program in the reported calendar year within 150% of the published program length, including on-time graduates, divided by the number of students available for graduation.
- "Graduates Available for Employment" means the number of graduates minus the number of graduates unavailable for employment.
- "Graduates Unavailable for Employment" means the graduates who, after graduation, die, become incarcerated, are called to active military duty, are international students that leave the United States or do not have a visa allowing employment in the United States, or are continuing their education in an accredited or bureau-approved postsecondary institution.
- "Graduates Employed in the Field" means graduates who beginning within six months after a student completes the applicable educational program are gainfully employed, whose employment has been reported, and for whom the institution has documented verification of employment. For occupations for which the state requires passing an examination, the six month period begins after the announcement of the examination results for the first examination available after a student completes an applicable educational program.



- "Placement Rate Employed in the Field" is calculated by dividing the number of graduates gainfully employed in the field by the number of graduates available for employment.
- "Number of Graduates Taking Exam" is the number of graduates who took the first available exam in the reported calendar year.
- "First Available Exam Date" is the date for the first available exam after a student completed a program.
- "Passage Rate" is calculated by dividing the number of graduates who passed the exam by the number of graduates who took the reported licensing exam.
- "Number Who Passed First Available Exam" is the number of graduates who took and passed the first available licensing exam after completing the program.
- "Salary" is as reported by graduate or graduate's employer.
- "No Salary Information Reported" is the number of graduates for whom, after making reasonable attempts, the school was not able to obtain salary information.
- "n/a" indicates that information is not available because either the program is too new or the information is not applicable to the program.

Page 8 of 9 Published: 12/1/2022



STATE OF CALIFORNIA STUDENT'S RIGHT TO CANCEL

A signed and dated copy of right to cancel must be attached to the enrollment agreement/graduate registration form of every California resident enrolling at DeVry University.

The Bureau for Private Postsecondary Education (BPPE) requires a full refund will be made to any student who cancels the enrollment agreement and obtains a refund of charges paid through attendance at the first class session, or the seventh day after enrollment, whichever is later.

DeVry's California Buyer's Right to Cancel policy allows students to cancel their enrollment agreement at any time prior to midnight of the tenth business day after signing an enrollment agreement, or through attendance at the first class session, whichever is later, for a return of all monies paid. The application fee will be refunded within 10 business days. To cancel enrollment, submit a signed and dated notice stating the applicant no longer wishes to enroll with the applicant's name and address (required to process the cancellation) to:

By mail:

DeVry University 1200 East Diehl Road Naperville, IL 60563 Attn: Customer Service

By fax: 630-574-1968

By email: DVUApplicationCancellations@devry.edu

My signature below certifies that I have read and understand the information contained in the California Student's Right to Cancel and that I have received an exact copy.

Student's Name (print)	Student's Signature	Date	
Advisor's Signature	Date		

Page 9 of 9 Published: 12/1/2022



Bachelor of Science in Network and Communications Management

4 years with full-time enrollment 2655 Camino Del Rio N., Ste. 205 San Diego, CA 92108 619-683-2446

www.devry.edu

SCHOOL PERFORMANCE FACT SHEET: Calendar years 2020 & 2021

On-Time Completion Rates (Graduation Rates) (includes data for the two calendar years prior to reporting)

Calendar Year	Number of Students Who Began The Program	Students Available for Graduation	Number of On- Time Graduates	On-Time Completion Rate
2020	22	21	7	33.3%
2021	0	0	0	0%

			Student's Initi	als:	Date:	
Initial only a	after you	u have had	sufficient time	e to read an	d understand	I the information.



Job Placement Rates (includes data for the two calendar years prior to reporting)

Calendar Year	Number of Students Who Began Program	Number of Graduates	Graduates Available for Employment	Graduates Employed in the Field	Placement Rate % Employed in the Field
2020	22	7	6	0	0%
2021	0	0	0	0	0%

You may obtain from the institution a list of the employment positions determined to be in the field for which a student received education and training. For undergraduate programs, this information is found within the academic catalog accessible at https://www.devry.edu/d/US Catalog.pdf. For graduate programs, this information is found within the academic catalog accessible at https://www.devry.edu/d/Keller_Catalog.pdf.

Gainfully Employed Categories (includes data for the two calendar years prior to reporting)

Part-Time vs. Full-Time Employment

Calendar Year	Graduates Employed in the Field 20-29 Hours per Week	Graduates Employed in the Field at Least 30 Hours Per Week	Total Graduates Employed in the Field
2020	0	0	0
2021	0	0	0

Single Position vs. Concurrent Aggregated Position

Calendar Year	Graduates Employed in the Field in a Single Position	Graduates Employed in the Field in Concurrent Aggregated Positions	Total Graduates Employed in the Field
2020	0	0	0
2021	0	0	0



Self-Employed / Freelance Positions

Calendar Year	Graduates Employed who are Self-Employed or Working Freelance	Total Graduates Employed in the Field		
2020	0	0		
2021	0	0		

Institutional Employment

Calendar Year	Graduates Employed in the Field who are Employed by the Institution, an Employer owned by the Institution, or an employer who Shares Ownership with the Institution.	Total Graduates Employed in the Field
2020	0	0
2021	0	0

	Student's Initials:	Date:	
--	---------------------	-------	--

Initial only after you have had sufficient time to read and understand the information.

License Examination Passage Rates (includes data for the two calendar years prior to reporting)

This program does not prepare students for a state licensure examination or this information is not available.

Calendar Year	Number of Graduates	Number of Students Taking Exam	Number Who Passed Exam	Number Who Failed Exam	Passage Rate
2020	n/a	n/a	n/a	n/a	n/a
2021	n/a	n/a	n/a	n/a	n/a

				Student	t's Initia	ls:			Date	:		
 _	_	_	_		_		_	_	_			_

Initial only after you have had sufficient time to read and understand the information.



Salary and Wage Information (includes data for the two calendar years prior to reporting)

Annual Salary and Wages Reported for Graduates Employed in the Field

Calendar Year	Graduates Available for Employment	Graduates Employed in Field
2020	6	0
2021	0	0

Calendar Year	\$20,001 - \$25,000	\$25,001 - \$30,000	\$30,001 - \$35,000	\$35,001 - \$40,000	\$40,001 - \$45,000	\$45,001 - \$50,000	No Salary Information Reported
2020	0	0	0	0	0	0	6
2021	0	0	0	0	0	0	0

A list of sources used to substantiate salary disclosures is available from the school. To obtain this information, please contact a local student support advisor.

		Student's Initials:	Date:	
In	nitial only after you hav	e had sufficient time to read a	nd understand the info	rmation.
Cost of Education	nal Program			

Total charges for the program for students completing on time in 2020: \$70,006 Total charges may be higher for students that do not complete on time.

Total charges for the program for students completing on time in 2021: \$70,006 Total charges may be higher for students that do not complete on time.

Student's Initials	: Date:	

Initial only after you have had sufficient time to read and understand the information.

Page 4 of 9 Published: 12/1/2022



Federal Student Loan Debt

Calendar Year(s)	Most recent three year cohort default rate, as reported by the United States Department of Education.1	The percentage of enrolled students in 2020/21 receiving federal student loans to pay for this program.	The percentage of graduates in 2020/21 who took out federal student loans to pay for this program.	The average amount of federal student loan debt of 2020/21 graduates who took out federal student loans at this institution.
2019	10.1%	4.5%	14.3%	\$43,140
2021	2.3%	0%	0%	\$0

¹The percentage of students who defaulted on their federal student loans is called the Cohort Default Rate (CDR). It shows the percentage of this school's students who were more than 270 days (9 months) behind on their federal student loans within three years of when the first payment was due. This is the most recent CDR reported by the U.S. Department of Education.

Student's Initials:	Date:
---------------------	-------

Initial only after you have had sufficient time to read and understand the information.

Page 5 of 9 Published: 12/1/2022





This fact sheet is filed with the Bureau for Private Postsecondary Education. Regardless of any information you may have relating to completion rates, placement rates, starting salaries, or license exam passage rates, this fact sheet contains the information as calculated pursuant to state law.

Any questions a student may have regarding this fact sheet that have not been satisfactorily answered by the institution may be directed to the Bureau for Private Postsecondary Education at 1747 North Market, Suite 225, Sacramento, CA 95834, www.bppe.ca.gov, toll-free telephone number (888) 370-7589 or by fax (916) 263-1897.

School Performance Fact Sheet was reviewed and discussed with a school official prior to signing an enrollment agreement.				
Student's Name (print)				
Student's Signature				
Advisor's Signature	 			

My signature below certifies that I have read and understand this School Performance Fact Sheet. The



Definitions

- "Number of Students Who Began the Program" means the number of students who began a program who were scheduled to complete the program within 100% of the published program length within the reporting calendar year and excludes all students who cancelled during the cancellation period.
- "Students Available for Graduation" is the number of students who began the program minus the number of students who have died, been incarcerated, or been called to active military duty.
- "Number of On-time Graduates" is the number of students who completed the program within 100% of the published program length within the reporting calendar year.
- "On-time Completion Rate" is the number of on-time graduates divided by the number of students available for graduation.
- "150% Graduates" is the number of students who completed the program within 150% of the program length (includes on-time graduates).
- "150% Completion Rate" is the number of students who completed the program in the reported calendar year within 150% of the published program length, including on-time graduates, divided by the number of students available for graduation.
- "Graduates Available for Employment" means the number of graduates minus the number of graduates unavailable for employment.
- "Graduates Unavailable for Employment" means the graduates who, after graduation, die, become incarcerated, are called to active military duty, are international students that leave the United States or do not have a visa allowing employment in the United States, or are continuing their education in an accredited or bureau-approved postsecondary institution.
- "Graduates Employed in the Field" means graduates who beginning within six months after a student completes the applicable educational program are gainfully employed, whose employment has been reported, and for whom the institution has documented verification of employment. For occupations for which the state requires passing an examination, the six month period begins after the announcement of the examination results for the first examination available after a student completes an applicable educational program.



- "Placement Rate Employed in the Field" is calculated by dividing the number of graduates gainfully employed in the field by the number of graduates available for employment.
- "Number of Graduates Taking Exam" is the number of graduates who took the first available exam in the reported calendar year.
- "First Available Exam Date" is the date for the first available exam after a student completed a program.
- "Passage Rate" is calculated by dividing the number of graduates who passed the exam by the number of graduates who took the reported licensing exam.
- "Number Who Passed First Available Exam" is the number of graduates who took and passed the first available licensing exam after completing the program.
- "Salary" is as reported by graduate or graduate's employer.
- "No Salary Information Reported" is the number of graduates for whom, after making reasonable attempts, the school was not able to obtain salary information.
- "n/a" indicates that information is not available because either the program is too new or the information is not applicable to the program.

Page 8 of 9 Published: 12/1/2022



STATE OF CALIFORNIA STUDENT'S RIGHT TO CANCEL

A signed and dated copy of right to cancel must be attached to the enrollment agreement/graduate registration form of every California resident enrolling at DeVry University.

The Bureau for Private Postsecondary Education (BPPE) requires a full refund will be made to any student who cancels the enrollment agreement and obtains a refund of charges paid through attendance at the first class session, or the seventh day after enrollment, whichever is later.

DeVry's California Buyer's Right to Cancel policy allows students to cancel their enrollment agreement at any time prior to midnight of the tenth business day after signing an enrollment agreement, or through attendance at the first class session, whichever is later, for a return of all monies paid. The application fee will be refunded within 10 business days. To cancel enrollment, submit a signed and dated notice stating the applicant no longer wishes to enroll with the applicant's name and address (required to process the cancellation) to:

By mail:

DeVry University 1200 East Diehl Road Naperville, IL 60563 Attn: Customer Service

By fax: 630-574-1968

By email: DVUApplicationCancellations@devry.edu

My signature below certifies that I have read and understand the information contained in the California Student's Right to Cancel and that I have received an exact copy.

Student's Name (print)	Student's Signature	Date	
Advisor's Signature	Date		

Page 9 of 9 Published: 12/1/2022



Associate of Applied Science in Network Systems Administration

2.5 years with full-time enrollment2655 Camino Del Rio N., Ste. 205San Diego, CA 92108619-683-2446

www.devry.edu

SCHOOL PERFORMANCE FACT SHEET: Calendar years 2020 & 2021

On-Time Completion Rates (Graduation Rates) (includes data for the two calendar years prior to reporting)

Calendar Year	Number of Students Who Began The Program	Students Available for Graduation	Number of On- Time Graduates	On-Time Completion Rate
2020	4	4	1	25%
2021	1	1	1	100%

			Student's Initial	s:	Date:	
Initial only	after	you have had	sufficient time t	o read and und	derstand	the information.



Job Placement Rates (includes data for the two calendar years prior to reporting)

Calendar Year	Number of Students Who Began Program	Number of Graduates	Graduates Available for Employment	Graduates Employed in the Field	Placement Rate % Employed in the Field
2020	4	1	1	0	0%
2021	1	1	1	0	0%

You may obtain from the institution a list of the employment positions determined to be in the field for which a student received education and training. For undergraduate programs, this information is found within the academic catalog accessible at https://www.devry.edu/d/US Catalog.pdf. For graduate programs, this information is found within the academic catalog accessible at https://www.devry.edu/d/Keller Catalog.pdf.

Gainfully Employed Categories (includes data for the two calendar years prior to reporting)

Part-Time vs. Full-Time Employment

Calendar Year	Graduates Employed in the Field 20-29 Hours per Week	Graduates Employed in the Field at Least 30 Hours Per Week	Total Graduates Employed in the Field
2020	0	0	0
2021	0	0	0

Single Position vs. Concurrent Aggregated Position

Calendar Year	Graduates Employed in the Field in a Single Position	Graduates Employed in the Field in Concurrent Aggregated Positions	Total Graduates Employed in the Field
2020	0	0	0
2021	0	0	0



Self-Employed / Freelance Positions

Calendar Year	Graduates Employed who are Self-Employed or Working Freelance	Total Graduates Employed in the Field
2020	0	0
2021	0	0

Institutional Employment

Calendar Year	Graduates Employed in the Field who are Employed by the Institution, an Employer owned by the Institution, or an employer who Shares Ownership with the Institution.	Total Graduates Employed in the Field
2020	0	0
2021	0	0

	Student's Initials:	Date:	
--	---------------------	-------	--

Initial only after you have had sufficient time to read and understand the information.

License Examination Passage Rates (includes data for the two calendar years prior to reporting)

This program does not prepare students for a state licensure examination or this information is not available.

Calendar Year	Number of Graduates	Number of Students Taking Exam	Number Who Passed Exam	Number Who Failed Exam	Passage Rate
2020	n/a	n/a	n/a	n/a	n/a
2021	n/a	n/a	n/a	n/a	n/a

				Student	t's Initia	ls:			Date	:		
 _	_	_	_		_		_	_	_			_

Initial only after you have had sufficient time to read and understand the information.



Salary and Wage Information (includes data for the two calendar years prior to reporting)

Annual Salary and Wages Reported for Graduates Employed in the Field

Calendar Year	Graduates Available for Employment	Graduates Employed in Field
2020	1	0
2021	1	0

Calendar Year	\$20,001 - \$25,000	\$25,001 - \$30,000	\$30,001 - \$35,000	\$35,001 - \$40,000	\$40,001 - \$45,000	\$45,001 - \$50,000	No Salary Information Reported
2020	0	0	0	0	0	0	1
2021	0	0	0	0	0	0	1

A list of sources used to substantiate salary disclosures is available from the school. To obtain this information, please contact a local student support advisor.

	Student's Initials:	Date:	
Initial only after you ha	ve had sufficient time to read a	nd understand the infor	mation.
Cost of Educational Program			
Total charges for the program for students	s completing on time in 2020: \$3	8,518	
Total charges may be higher for students t	hat do not complete on time		

Total charges for the program for students completing on time in 2021: \$38,518 Total charges may be higher for students that do not complete on time.

Student's Initials:	_Date:
	-

Initial only after you have had sufficient time to read and understand the information.

Page 4 of 9 Published: 12/1/2022



Federal Student Loan Debt

Calendar Year(s)	Most recent three year cohort default rate, as reported by the United States Department of Education.1	The percentage of enrolled students in 2020/21 receiving federal student loans to pay for this program.	The percentage of graduates in 2020/21 who took out federal student loans to pay for this program.	The average amount of federal student loan debt of 2020/21 graduates who took out federal student loans at this institution.
2020	8.6%	0%	0%	\$0
2021	2.3%	100%	100%	\$25,990

¹The percentage of students who defaulted on their federal student loans is called the Cohort Default Rate (CDR). It shows the percentage of this school's students who were more than 270 days (9 months) behind on their federal student loans within three years of when the first payment was due. This is the most recent CDR reported by the U.S. Department of Education.

S	tudent's Initials:	Date:

Initial only after you have had sufficient time to read and understand the information.

Page 5 of 9 Published: 12/1/2022





This fact sheet is filed with the Bureau for Private Postsecondary Education. Regardless of any information you may have relating to completion rates, placement rates, starting salaries, or license exam passage rates, this fact sheet contains the information as calculated pursuant to state law.

Any questions a student may have regarding this fact sheet that have not been satisfactorily answered by the institution may be directed to the Bureau for Private Postsecondary Education at 1747 North Market, Suite 225, Sacramento, CA 95834, www.bppe.ca.gov, toll-free telephone number (888) 370-7589 or by fax (916) 263-1897.

School Performance Fact Sheet was reviewe enrollment agreement.	d and discussed with a school official prior to signing an
Student's Name (print)	
Student's Signature	
Advisor's Signature	

My signature below certifies that I have read and understand this School Performance Fact Sheet. The



Definitions

- "Number of Students Who Began the Program" means the number of students who began a program who were scheduled to complete the program within 100% of the published program length within the reporting calendar year and excludes all students who cancelled during the cancellation period.
- "Students Available for Graduation" is the number of students who began the program minus the number of students who have died, been incarcerated, or been called to active military duty.
- "Number of On-time Graduates" is the number of students who completed the program within 100% of the published program length within the reporting calendar year.
- "On-time Completion Rate" is the number of on-time graduates divided by the number of students available for graduation.
- "150% Graduates" is the number of students who completed the program within 150% of the program length (includes on-time graduates).
- "150% Completion Rate" is the number of students who completed the program in the reported calendar year within 150% of the published program length, including on-time graduates, divided by the number of students available for graduation.
- "Graduates Available for Employment" means the number of graduates minus the number of graduates unavailable for employment.
- "Graduates Unavailable for Employment" means the graduates who, after graduation, die, become incarcerated, are called to active military duty, are international students that leave the United States or do not have a visa allowing employment in the United States, or are continuing their education in an accredited or bureau-approved postsecondary institution.
- "Graduates Employed in the Field" means graduates who beginning within six months after a student completes the applicable educational program are gainfully employed, whose employment has been reported, and for whom the institution has documented verification of employment. For occupations for which the state requires passing an examination, the six month period begins after the announcement of the examination results for the first examination available after a student completes an applicable educational program.



- "Placement Rate Employed in the Field" is calculated by dividing the number of graduates gainfully employed in the field by the number of graduates available for employment.
- "Number of Graduates Taking Exam" is the number of graduates who took the first available exam in the reported calendar year.
- "First Available Exam Date" is the date for the first available exam after a student completed a program.
- "Passage Rate" is calculated by dividing the number of graduates who passed the exam by the number of graduates who took the reported licensing exam.
- "Number Who Passed First Available Exam" is the number of graduates who took and passed the first available licensing exam after completing the program.
- "Salary" is as reported by graduate or graduate's employer.
- "No Salary Information Reported" is the number of graduates for whom, after making reasonable attempts, the school was not able to obtain salary information.
- "n/a" indicates that information is not available because either the program is too new or the information is not applicable to the program.

Page 8 of 9 Published: 12/1/2022



STATE OF CALIFORNIA STUDENT'S RIGHT TO CANCEL

A signed and dated copy of right to cancel must be attached to the enrollment agreement/graduate registration form of every California resident enrolling at DeVry University.

The Bureau for Private Postsecondary Education (BPPE) requires a full refund will be made to any student who cancels the enrollment agreement and obtains a refund of charges paid through attendance at the first class session, or the seventh day after enrollment, whichever is later.

DeVry's California Buyer's Right to Cancel policy allows students to cancel their enrollment agreement at any time prior to midnight of the tenth business day after signing an enrollment agreement, or through attendance at the first class session, whichever is later, for a return of all monies paid. The application fee will be refunded within 10 business days. To cancel enrollment, submit a signed and dated notice stating the applicant no longer wishes to enroll with the applicant's name and address (required to process the cancellation) to:

By mail:

DeVry University 1200 East Diehl Road Naperville, IL 60563 Attn: Customer Service

By fax: 630-574-1968

By email: DVUApplicationCancellations@devry.edu

My signature below certifies that I have read and understand the information contained in the California Student's Right to Cancel and that I have received an exact copy.

Student's Name (print)	Student's Signature	Date	
Advisor's Signature	Date		

Page 9 of 9 Published: 12/1/2022



Associate of Applied Science in Business

2 years with full-time enrollment 2160 Lundy Ave., Ste. 250 San Jose, CA 95131 408-571-3760

www.devry.edu

SCHOOL PERFORMANCE FACT SHEET: Calendar years 2020 & 2021

On-Time Completion Rates (Graduation Rates) (includes data for the two calendar years prior to reporting)

Calendar Year	Number of Students Who Began The Program	Students Available for Graduation	Number of On- Time Graduates	On-Time Completion Rate
2020	4	4	0	0%
2021	0	0	0	0%

	Student's Initia	ls:Date:	
Initial only af	ter you have had sufficient time	to read and understar	nd the information.



Job Placement Rates (includes data for the two calendar years prior to reporting)

Calendar Year	Number of Students Who Began Program	Number of Graduates	Graduates Available for Employment	Graduates Employed in the Field	Placement Rate % Employed in the Field
2020	4	0	0	0	0%
2021	0	0	0	0	0%

You may obtain from the institution a list of the employment positions determined to be in the field for which a student received education and training. For undergraduate programs, this information is found within the academic catalog accessible at https://www.devry.edu/d/US Catalog.pdf. For graduate programs, this information is found within the academic catalog accessible at https://www.devry.edu/d/Keller Catalog.pdf.

Gainfully Employed Categories (includes data for the two calendar years prior to reporting)

Part-Time vs. Full-Time Employment

Calendar Year	Graduates Employed in the Field 20-29 Hours per Week	Graduates Employed in the Field at Least 30 Hours Per Week	Total Graduates Employed in the Field
2020	0	0	0
2021	0	0	0

Single Position vs. Concurrent Aggregated Position

Calendar Year	Graduates Employed in the Field in a Single Position	Graduates Employed in the Field in Concurrent Aggregated Positions	Total Graduates Employed in the Field
2020	0	0	0
2021	0	0	0



Self-Employed / Freelance Positions

Calendar Year	Graduates Employed who are Self-Employed or Working Freelance	Total Graduates Employed in the Field		
2020	0	0		
2021	0	0		

Institutional Employment

Calendar Year	Graduates Employed in the Field who are Employed by the Institution, an Employer owned by the Institution, or an employer who Shares Ownership with the Institution.	Total Graduates Employed in the Field
2020	0	0
2021	0	0

	Student's Initials:	Date:	
--	---------------------	-------	--

Initial only after you have had sufficient time to read and understand the information.

License Examination Passage Rates (includes data for the two calendar years prior to reporting)

This program does not prepare students for a state licensure examination or this information is not available.

Calendar Year	Number of Graduates	Number of Students Taking Exam	Number Who Passed Exam	Number Who Failed Exam	Passage Rate
2020	n/a	n/a	n/a	n/a	n/a
2021	n/a	n/a	n/a	n/a	n/a

				Student	t's Initia	ls:			Date	:		
 _	_	_	_		_		_	_	_			_

Initial only after you have had sufficient time to read and understand the information.



Salary and Wage Information (includes data for the two calendar years prior to reporting)

Annual Salary and Wages Reported for Graduates Employed in the Field

Calendar Year	Graduates Available for Employment	Graduates Employed in Field
2020	0	0
2021	0	0

Calendar Year	\$20,001 - \$25,000	\$25,001 - \$30,000	\$30,001 - \$35,000	\$35,001 - \$40,000	\$40,001 - \$45,000	\$45,001 - \$50,000	No Salary Information Reported
2020	0	0	0	0	0	0	0
2021	0	0	0	0	0	0	0

A list of sources used to substantiate salary disclosures is available from the school. To obtain this information, please contact a local student support advisor.

	Student's Initials:	Date:	
Initial only after you ha	ve had sufficient time to read a	nd understand the info	ormation.
Cost of Educational Program			
Total charges for the program for students	s completing on time in 2020: \$3	4 104	

Total charges for the program for students completing on time in 2020: \$34,104 Total charges may be higher for students that do not complete on time.

Total charges for the program for students completing on time in 2021: \$34,104 Total charges may be higher for students that do not complete on time.

Student's Initials	: Date:	

Initial only after you have had sufficient time to read and understand the information.

Page 4 of 9 Published: 12/1/2022



Federal Student Loan Debt

Calendar Year(s)	Most recent three year cohort default rate, as reported by the United States Department of Education.1	The percentage of enrolled students in 2020/21 receiving federal student loans to pay for this program.	The percentage of graduates in 2020/21 who took out federal student loans to pay for this program.	The average amount of federal student loan debt of 2020/21 graduates who took out federal student loans at this institution.
2020	8.6%	0%	0%	\$0
2021	2.3%	0%	0%	\$0

¹The percentage of students who defaulted on their federal student loans is called the Cohort Default Rate (CDR). It shows the percentage of this school's students who were more than 270 days (9 months) behind on their federal student loans within three years of when the first payment was due. This is the most recent CDR reported by the U.S. Department of Education.

Student's Initials:	Date:

Initial only after you have had sufficient time to read and understand the information.

Page 5 of 9 Published: 12/1/2022





This fact sheet is filed with the Bureau for Private Postsecondary Education. Regardless of any information you may have relating to completion rates, placement rates, starting salaries, or license exam passage rates, this fact sheet contains the information as calculated pursuant to state law.

Any questions a student may have regarding this fact sheet that have not been satisfactorily answered by the institution may be directed to the Bureau for Private Postsecondary Education at 1747 North Market, Suite 225, Sacramento, CA 95834, www.bppe.ca.gov, toll-free telephone number (888) 370-7589 or by fax (916) 263-1897.

School Performance Fact Sheet was reviewed and discussed with a school official prior to signing an enrollment agreement.				
Student's Name (print)				
Student's Signature				
Advisor's Signature	 			

My signature below certifies that I have read and understand this School Performance Fact Sheet. The



Definitions

- "Number of Students Who Began the Program" means the number of students who began a program who were scheduled to complete the program within 100% of the published program length within the reporting calendar year and excludes all students who cancelled during the cancellation period.
- "Students Available for Graduation" is the number of students who began the program minus the number of students who have died, been incarcerated, or been called to active military duty.
- "Number of On-time Graduates" is the number of students who completed the program within 100% of the published program length within the reporting calendar year.
- "On-time Completion Rate" is the number of on-time graduates divided by the number of students available for graduation.
- "150% Graduates" is the number of students who completed the program within 150% of the program length (includes on-time graduates).
- "150% Completion Rate" is the number of students who completed the program in the reported calendar year within 150% of the published program length, including on-time graduates, divided by the number of students available for graduation.
- "Graduates Available for Employment" means the number of graduates minus the number of graduates unavailable for employment.
- "Graduates Unavailable for Employment" means the graduates who, after graduation, die, become incarcerated, are called to active military duty, are international students that leave the United States or do not have a visa allowing employment in the United States, or are continuing their education in an accredited or bureau-approved postsecondary institution.
- "Graduates Employed in the Field" means graduates who beginning within six months after a student completes the applicable educational program are gainfully employed, whose employment has been reported, and for whom the institution has documented verification of employment. For occupations for which the state requires passing an examination, the six month period begins after the announcement of the examination results for the first examination available after a student completes an applicable educational program.



- "Placement Rate Employed in the Field" is calculated by dividing the number of graduates gainfully employed in the field by the number of graduates available for employment.
- "Number of Graduates Taking Exam" is the number of graduates who took the first available exam in the reported calendar year.
- "First Available Exam Date" is the date for the first available exam after a student completed a program.
- "Passage Rate" is calculated by dividing the number of graduates who passed the exam by the number of graduates who took the reported licensing exam.
- "Number Who Passed First Available Exam" is the number of graduates who took and passed the first available licensing exam after completing the program.
- "Salary" is as reported by graduate or graduate's employer.
- "No Salary Information Reported" is the number of graduates for whom, after making reasonable attempts, the school was not able to obtain salary information.
- "n/a" indicates that information is not available because either the program is too new or the information is not applicable to the program.

Page 8 of 9 Published: 12/1/2022



STATE OF CALIFORNIA STUDENT'S RIGHT TO CANCEL

A signed and dated copy of right to cancel must be attached to the enrollment agreement/graduate registration form of every California resident enrolling at DeVry University.

The Bureau for Private Postsecondary Education (BPPE) requires a full refund will be made to any student who cancels the enrollment agreement and obtains a refund of charges paid through attendance at the first class session, or the seventh day after enrollment, whichever is later.

DeVry's California Buyer's Right to Cancel policy allows students to cancel their enrollment agreement at any time prior to midnight of the tenth business day after signing an enrollment agreement, or through attendance at the first class session, whichever is later, for a return of all monies paid. The application fee will be refunded within 10 business days. To cancel enrollment, submit a signed and dated notice stating the applicant no longer wishes to enroll with the applicant's name and address (required to process the cancellation) to:

By mail:

DeVry University 1200 East Diehl Road Naperville, IL 60563 Attn: Customer Service

By fax: 630-574-1968

By email: DVUApplicationCancellations@devry.edu

My signature below certifies that I have read and understand the information contained in the California Student's Right to Cancel and that I have received an exact copy.

Student's Name (print)	Student's Signature	Date	
Advisor's Signature	Date		

Page 9 of 9 Published: 12/1/2022



Associate of Applied Science in Information Technology and Networking

2 years with full-time enrollment 2160 Lundy Ave., Ste. 250 San Jose, CA 95131 408-571-3760

www.devry.edu

SCHOOL PERFORMANCE FACT SHEET: Calendar years 2020 & 2021

On-Time Completion Rates (Graduation Rates) (includes data for the two calendar years prior to reporting)

Calendar Year	Number of Students Who Began The Program	Students Available for Graduation	Number of On- Time Graduates	On-Time Completion Rate
2020	0	0	0	0%
2021	2	2	1	50%

			Student's Ini	tials:		Date:		
Initial only	after	you have had	sufficient tim	e to read	and und	lerstand	the informa	tion.



Job Placement Rates (includes data for the two calendar years prior to reporting)

Calendar Year	Number of Students Who Began Program	Number of Graduates	Graduates Available for Employment	Graduates Employed in the Field	Placement Rate % Employed in the Field
2020	0	0	0	0	0%
2021	2	1	1	0	0%

You may obtain from the institution a list of the employment positions determined to be in the field for which a student received education and training. For undergraduate programs, this information is found within the academic catalog accessible at https://www.devry.edu/d/US. For graduate programs, this information is found within the academic catalog accessible at https://www.devry.edu/d/Keller_Catalog.pdf.

Gainfully Employed Categories (includes data for the two calendar years prior to reporting)

Part-Time vs. Full-Time Employment

Calendar Year	Graduates Employed in the Field 20-29 Hours per Week	Graduates Employed in the Field at Least 30 Hours Per Week	Total Graduates Employed in the Field
2020	0	0	0
2021	0	0	0

Single Position vs. Concurrent Aggregated Position

Calendar Year	Graduates Employed in the Field in a Single Position	Graduates Employed in the Field in Concurrent Aggregated Positions	Total Graduates Employed in the Field
2020	0	0	0
2021	0	0	0



Self-Employed / Freelance Positions

Calendar Year	Graduates Employed who are Self-Employed or Working Freelance	Total Graduates Employed in the Field
2020	0	0
2021	0	0

Institutional Employment

Calendar Year	Graduates Employed in the Field who are Employed by the Institution, an Employer owned by the Institution, or an employer who Shares Ownership with the Institution.	Total Graduates Employed in the Field
2020	0	0
2021	0	0

Student's Initials:	Date:	
Stadent 5 millians.	Datc.	

Initial only after you have had sufficient time to read and understand the information.

License Examination Passage Rates (includes data for the two calendar years prior to reporting)

This program does not prepare students for a state licensure examination or this information is not available.

Calendar Year	Number of Graduates	Number of Students Taking Exam	Number Who Passed Exam	Number Who Failed Exam	Passage Rate
2020	0	0	0	0	0
2021	0	0	0	0	0

	Student's Initials:	Date:	
Initial only after	you have had sufficient time to re	ead and understan	d the information.

, ,



Salary and Wage Information (includes data for the two calendar years prior to reporting)

Annual Salary and Wages Reported for Graduates Employed in the Field

Calendar Year	Graduates Available for Employment	Graduates Employed in Field
2020	0	0
2021	1	0

Calendar Year	\$20,001 - \$25,000	\$25,001 - \$30,000	\$30,001 - \$35,000	\$35,001 - \$40,000	\$40,001 - \$45,000	\$45,001 - \$50,000	No Salary Information Reported
2020	0	0	0	0	0	0	0
2021	0	0	0	0	0	0	1

A list of sources used to substantiate salary disclosures is available from the school. To obtain this information, please contact a local student support advisor.

Student's Initials:	D	ate:	
-	<u> </u>		

Initial only after you have had sufficient time to read and understand the information.

Cost of Educational Program

Total charges for the program for students completing on time in 2020: \$34,920 Total charges may be higher for students that do not complete on time.

Total charges for the program for students completing on time in 2021: \$34,920 Total charges may be higher for students that do not complete on time.

Initial only after you have had sufficient time to read and understand the information.

Page 4 of 9 Published: 12/1/2022



Federal Student Loan Debt

Calendar Year(s)	Most recent three year cohort default rate, as reported by the United States Department of Education.1	The percentage of enrolled students in 2020/21 receiving federal student loans to pay for this program.	The percentage of graduates in 2020/21 who took out federal student loans to pay for this program.	The average amount of federal student loan debt of 2020/21 graduates who took out federal student loans at this institution.
2020	8.6%	0%	0%	\$0
2021	2.3%	100%	100%	\$25,518

¹The percentage of students who defaulted on their federal student loans is called the Cohort Default Rate (CDR). It shows the percentage of this school's students who were more than 270 days (9 months) behind on their federal student loans within three years of when the first payment was due. This is the most recent CDR reported by the U.S. Department of Education.

Student's Initials:	Date:
Student's initials.	Date.

Initial only after you have had sufficient time to read and understand the information.

Page 5 of 9 Published: 12/1/2022





This fact sheet is filed with the Bureau for Private Postsecondary Education. Regardless of any information you may have relating to completion rates, placement rates, starting salaries, or license exam passage rates, this fact sheet contains the information as calculated pursuant to state law.

Any questions a student may have regarding this fact sheet that have not been satisfactorily answered by the institution may be directed to the Bureau for Private Postsecondary Education at 1747 North Market, Suite 225, Sacramento, CA 95834, www.bppe.ca.gov, toll-free telephone number (888) 370-7589 or by fax (916) 263-1897.

School Performance Fact Sheet was reviewe enrollment agreement.	d and discussed with a school official prior to signing an
Student's Name (print)	
Student's Signature	
Advisor's Signature	

My signature below certifies that I have read and understand this School Performance Fact Sheet. The



Definitions

- "Number of Students Who Began the Program" means the number of students who began a program who
 were scheduled to complete the program within 100% of the published program length within the
 reporting calendar year and excludes all students who cancelled during the cancellation period.
- "Students Available for Graduation" is the number of students who began the program minus the number of students who have died, been incarcerated, or been called to active military duty.
- "Number of On-time Graduates" is the number of students who completed the program within 100% of the published program length within the reporting calendar year.
- "On-time Completion Rate" is the number of on-time graduates divided by the number of students available for graduation.
- "150% Graduates" is the number of students who completed the program within 150% of the program length (includes on-time graduates).
- "150% Completion Rate" is the number of students who completed the program in the reported calendar year within 150% of the published program length, including on-time graduates, divided by the number of students available for graduation.
- "Graduates Available for Employment" means the number of graduates minus the number of graduates unavailable for employment.
- "Graduates Unavailable for Employment" means the graduates who, after graduation, die, become
 incarcerated, are called to active military duty, are international students that leave the United States or
 do not have a visa allowing employment in the United States, or are continuing their education in an
 accredited or bureau-approved postsecondary institution.
- "Graduates Employed in the Field" means graduates who beginning within six months after a student completes the applicable educational program are gainfully employed, whose employment has been reported, and for whom the institution has documented verification of employment. For occupations for which the state requires passing an examination, the six month period begins after the announcement of the examination results for the first examination available after a student completes an applicable educational program.



- "Placement Rate Employed in the Field" is calculated by dividing the number of graduates gainfully employed in the field by the number of graduates available for employment.
- "Number of Graduates Taking Exam" is the number of graduates who took the first available exam in the reported calendar year.
- "First Available Exam Date" is the date for the first available exam after a student completed a program.
- "Passage Rate" is calculated by dividing the number of graduates who passed the exam by the number of graduates who took the reported licensing exam.
- "Number Who Passed First Available Exam" is the number of graduates who took and passed the first available licensing exam after completing the program.
- "Salary" is as reported by graduate or graduate's employer.
- "No Salary Information Reported" is the number of graduates for whom, after making reasonable attempts, the school was not able to obtain salary information.
- "n/a" indicates that information is not available because either the program is too new or the information is not applicable to the program.

Page 8 of 9 Published: 12/1/2022



STATE OF CALIFORNIA STUDENT'S RIGHT TO CANCEL

A signed and dated copy of right to cancel must be attached to the enrollment agreement/graduate registration form of every California resident enrolling at DeVry University.

The Bureau for Private Postsecondary Education (BPPE) requires a full refund will be made to any student who cancels the enrollment agreement and obtains a refund of charges paid through attendance at the first class session, or the seventh day after enrollment, whichever is later.

DeVry's California Buyer's Right to Cancel policy allows students to cancel their enrollment agreement at any time prior to midnight of the tenth business day after signing an enrollment agreement, or through attendance at the first class session, whichever is later, for a return of all monies paid. The application fee will be refunded within 10 business days. To cancel enrollment, submit a signed and dated notice stating the applicant no longer wishes to enroll with the applicant's name and address (required to process the cancellation) to:

By mail:

DeVry University 1200 East Diehl Road Naperville, IL 60563 Attn: Customer Service

By fax: 630-574-1968

By email: DVUApplicationCancellations@devry.edu

My signature below certifies that I have read and understand the information contained in the California Student's Right to Cancel and that I have received an exact copy.

Student's Name (print)	Student's Signature	Date	
Advisor's Signature	Date		

Page 9 of 9 Published: 12/1/2022



Bachelor of Science in Business Administration

4 years with full-time enrollment 2160 Lundy Ave., Ste. 250 San Jose, CA 95131 408-571-3760

www.devry.edu

SCHOOL PERFORMANCE FACT SHEET: Calendar years 2020 & 2021

On-Time Completion Rates (Graduation Rates) (includes data for the two calendar years prior to reporting)

Calendar Year	Number of Students Who Began The Program	Students Available for Graduation	Number of On- Time Graduates	On-Time Completion Rate
2020	21	21	8	38.1%
2021	1	1	1	100%

		Student's Initials:	Date:	
Initial only a	after you have ha	ad sufficient time to	read and understan	d the information.



Job Placement Rates (includes data for the two calendar years prior to reporting)

Calendar Year	Number of Students Who Began Program	Number of Graduates	Graduates Available for Employment	Graduates Employed in the Field	Placement Rate % Employed in the Field
2020	21	21	8	0	0%
2021	1	1	1	0	0%

You may obtain from the institution a list of the employment positions determined to be in the field for which a student received education and training. For undergraduate programs, this information is found within the academic catalog accessible at https://www.devry.edu/d/US Catalog.pdf. For graduate programs, this information is found within the academic catalog accessible at https://www.devry.edu/d/Keller Catalog.pdf.

Gainfully Employed Categories (includes data for the two calendar years prior to reporting)

Part-Time vs. Full-Time Employment

Calendar Year	Graduates Employed in the Field 20-29 Hours per Week	Graduates Employed in the Field at Least 30 Hours Per Week	Total Graduates Employed in the Field
2020	0	0	0
2021	0	0	0

Single Position vs. Concurrent Aggregated Position

Calendar Year	Graduates Employed in the Field in a Single Position	Graduates Employed in the Field in Concurrent Aggregated Positions	Total Graduates Employed in the Field
2020	0	0	0
2021	0	0	0



Self-Employed / Freelance Positions

Calendar Year	Graduates Employed who are Self-Employed or Working Freelance	Total Graduates Employed in the Field		
2020	0	0		
2021	0	0		

Institutional Employment

Calendar Year	Graduates Employed in the Field who are Employed by the Institution, an Employer owned by the Institution, or an employer who Shares Ownership with the Institution.	Total Graduates Employed in the Field
2020	0	0
2021	0	0

	Student's Initials:	Date:	
--	---------------------	-------	--

Initial only after you have had sufficient time to read and understand the information.

License Examination Passage Rates (includes data for the two calendar years prior to reporting)

This program does not prepare students for a state licensure examination or this information is not available.

Calendar Year	Number of Graduates	Number of Students Taking Exam	Number Who Passed Exam		
2020	n/a	n/a	n/a	n/a	n/a
2021	n/a	n/a	n/a	n/a	n/a

				Student	t's Initia	ls:			Date	:		
 _	_	_	_		_		_	_	_			_

Initial only after you have had sufficient time to read and understand the information.



Salary and Wage Information (includes data for the two calendar years prior to reporting)

Annual Salary and Wages Reported for Graduates Employed in the Field

Calendar Year	Graduates Available for Employment	Graduates Employed in Field
2020	8	0
2021	1	0

Calendar Year	\$20,001 - \$25,000	\$25,001 - \$30,000	\$30,001 - \$35,000	\$35,001 - \$40,000	\$40,001 - \$45,000	\$45,001 - \$50,000	No Salary Information Reported
2020	0	0	0	0	0	0	8
2021	0	0	0	0	0	0	1

A list of sources used to substantiate salary disclosures is available from the school. To obtain this information, please contact a local student support advisor.

	Student's Initials:	
Initial only after you have had	sufficient time to read and un	derstand the information.
Cost of Educational Program		
Total charges for the program for students comple	oting on time in 2020, \$68 806	

Total charges for the program for students completing on time in 2020: \$68,806 Total charges may be higher for students that do not complete on time.

Total charges for the program for students completing on time in 2021: \$68,806 Total charges may be higher for students that do not complete on time.

Student's Initials	: Date:	

Initial only after you have had sufficient time to read and understand the information.

Page 4 of 9 Published: 12/1/2022



Federal Student Loan Debt

Calendar Year(s)	Most recent three year cohort default rate, as reported by the United States Department of Education.1	The percentage of enrolled students in 2020/21 receiving federal student loans to pay for this program.	The percentage of graduates in 2020/21 who took out federal student loans to pay for this program.	The average amount of federal student loan debt of 2020/21 graduates who took out federal student loans at this institution.
2020	8.6%	14.3%	37.5%	\$31,060.67
2021	2.3%	100%	100%	\$111,908

¹The percentage of students who defaulted on their federal student loans is called the Cohort Default Rate (CDR). It shows the percentage of this school's students who were more than 270 days (9 months) behind on their federal student loans within three years of when the first payment was due. This is the most recent CDR reported by the U.S. Department of Education.

Initial only after you have had sufficient time to read and understand the information.

Page 5 of 9 Published: 12/1/2022





This fact sheet is filed with the Bureau for Private Postsecondary Education. Regardless of any information you may have relating to completion rates, placement rates, starting salaries, or license exam passage rates, this fact sheet contains the information as calculated pursuant to state law.

Any questions a student may have regarding this fact sheet that have not been satisfactorily answered by the institution may be directed to the Bureau for Private Postsecondary Education at 1747 North Market, Suite 225, Sacramento, CA 95834, www.bppe.ca.gov, toll-free telephone number (888) 370-7589 or by fax (916) 263-1897.

School Performance Fact Sheet was reviewed and discussed with a school official prior to signing an enrollment agreement.		
Student's Name (print)		
Student's Signature		
Advisor's Signature	 	

My signature below certifies that I have read and understand this School Performance Fact Sheet. The



Definitions

- "Number of Students Who Began the Program" means the number of students who began a program who were scheduled to complete the program within 100% of the published program length within the reporting calendar year and excludes all students who cancelled during the cancellation period.
- "Students Available for Graduation" is the number of students who began the program minus the number of students who have died, been incarcerated, or been called to active military duty.
- "Number of On-time Graduates" is the number of students who completed the program within 100% of the published program length within the reporting calendar year.
- "On-time Completion Rate" is the number of on-time graduates divided by the number of students available for graduation.
- "150% Graduates" is the number of students who completed the program within 150% of the program length (includes on-time graduates).
- "150% Completion Rate" is the number of students who completed the program in the reported calendar year within 150% of the published program length, including on-time graduates, divided by the number of students available for graduation.
- "Graduates Available for Employment" means the number of graduates minus the number of graduates unavailable for employment.
- "Graduates Unavailable for Employment" means the graduates who, after graduation, die, become incarcerated, are called to active military duty, are international students that leave the United States or do not have a visa allowing employment in the United States, or are continuing their education in an accredited or bureau-approved postsecondary institution.
- "Graduates Employed in the Field" means graduates who beginning within six months after a student completes the applicable educational program are gainfully employed, whose employment has been reported, and for whom the institution has documented verification of employment. For occupations for which the state requires passing an examination, the six month period begins after the announcement of the examination results for the first examination available after a student completes an applicable educational program.



- "Placement Rate Employed in the Field" is calculated by dividing the number of graduates gainfully employed in the field by the number of graduates available for employment.
- "Number of Graduates Taking Exam" is the number of graduates who took the first available exam in the reported calendar year.
- "First Available Exam Date" is the date for the first available exam after a student completed a program.
- "Passage Rate" is calculated by dividing the number of graduates who passed the exam by the number of graduates who took the reported licensing exam.
- "Number Who Passed First Available Exam" is the number of graduates who took and passed the first available licensing exam after completing the program.
- "Salary" is as reported by graduate or graduate's employer.
- "No Salary Information Reported" is the number of graduates for whom, after making reasonable attempts, the school was not able to obtain salary information.
- "n/a" indicates that information is not available because either the program is too new or the information is not applicable to the program.

Page 8 of 9 Published: 12/1/2022



STATE OF CALIFORNIA STUDENT'S RIGHT TO CANCEL

A signed and dated copy of right to cancel must be attached to the enrollment agreement/graduate registration form of every California resident enrolling at DeVry University.

The Bureau for Private Postsecondary Education (BPPE) requires a full refund will be made to any student who cancels the enrollment agreement and obtains a refund of charges paid through attendance at the first class session, or the seventh day after enrollment, whichever is later.

DeVry's California Buyer's Right to Cancel policy allows students to cancel their enrollment agreement at any time prior to midnight of the tenth business day after signing an enrollment agreement, or through attendance at the first class session, whichever is later, for a return of all monies paid. The application fee will be refunded within 10 business days. To cancel enrollment, submit a signed and dated notice stating the applicant no longer wishes to enroll with the applicant's name and address (required to process the cancellation) to:

By mail:

DeVry University 1200 East Diehl Road Naperville, IL 60563 Attn: Customer Service

By fax: 630-574-1968

By email: DVUApplicationCancellations@devry.edu

My signature below certifies that I have read and understand the information contained in the California Student's Right to Cancel and that I have received an exact copy.

Student's Name (print)	Student's Signature	Date	
Advisor's Signature	Date		

Page 9 of 9 Published: 12/1/2022



Bachelor of Science in Business Administration, Plan II

4 years with full-time enrollment 2160 Lundy Ave., Ste. 250 San Jose, CA 95131 408-571-3760

www.devry.edu

SCHOOL PERFORMANCE FACT SHEET: Calendar years 2020 & 2021

On-Time Completion Rates (Graduation Rates) (includes data for the two calendar years prior to reporting)

Calendar Year	Number of Students Who Began The Program	Students Available for Graduation	Number of On- Time Graduates	On-Time Completion Rate
2020	21	21	8	38.1%
2021	1	1	1	100%

		Student's Initials:	Date:	
Initial only a	after you have ha	ad sufficient time to	read and understan	d the information.



Job Placement Rates (includes data for the two calendar years prior to reporting)

Calendar Year	Number of Students Who Began Program	Number of Graduates	Graduates Available for Employment	Graduates Employed in the Field	Placement Rate % Employed in the Field
2020	21	21	8	0	0%
2021	1	1	1	0	0%

You may obtain from the institution a list of the employment positions determined to be in the field for which a student received education and training. For undergraduate programs, this information is found within the academic catalog accessible at https://www.devry.edu/d/US Catalog.pdf. For graduate programs, this information is found within the academic catalog accessible at https://www.devry.edu/d/Keller Catalog.pdf.

Gainfully Employed Categories (includes data for the two calendar years prior to reporting)

Part-Time vs. Full-Time Employment

Calendar Year	Graduates Employed in the Field 20-29 Hours per Week	Graduates Employed in the Field at Least 30 Hours Per Week	Total Graduates Employed in the Field
2020	0	0	0
2021	0	0	0

Single Position vs. Concurrent Aggregated Position

Calendar Year	Graduates Employed in the Field in a Single Position	Graduates Employed in the Field in Concurrent Aggregated Positions	Total Graduates Employed in the Field
2020	0	0	0
2021	0	0	0



Self-Employed / Freelance Positions

Calendar Year	Graduates Employed who are Self-Employed or Working Freelance	Total Graduates Employed in the Field
2020	0	0
2021	0	0

Institutional Employment

Calendar Year	Graduates Employed in the Field who are Employed by the Institution, an Employer owned by the Institution, or an employer who Shares Ownership with the Institution.	Total Graduates Employed in the Field
2020	0	0
2021	0	0

	Student's Initials:	Date:	
--	---------------------	-------	--

Initial only after you have had sufficient time to read and understand the information.

License Examination Passage Rates (includes data for the two calendar years prior to reporting)

This program does not prepare students for a state licensure examination or this information is not available.

Calendar Year	Number of Graduates	Number of Students Taking Exam	Number Who Passed Exam	Number Who Failed Exam	Passage Rate
2020	n/a	n/a	n/a	n/a	n/a
2021	n/a	n/a	n/a	n/a	n/a

				Student	t's Initia	ls:			Date	:		
 _	_	_	_		_		_	_	_			_

Initial only after you have had sufficient time to read and understand the information.



Salary and Wage Information (includes data for the two calendar years prior to reporting)

Annual Salary and Wages Reported for Graduates Employed in the Field

Calendar Year	Graduates Available for Employment	Graduates Employed in Field
2020	8	0
2021	1	0

Calendar Year	\$20,001 - \$25,000	\$25,001 - \$30,000	\$30,001 - \$35,000	\$35,001 - \$40,000	\$40,001 - \$45,000	\$45,001 - \$50,000	No Salary Information Reported
2020	0	0	0	0	0	0	8
2021	0	0	0	0	0	0	1

A list of sources used to substantiate salary disclosures is available from the school. To obtain this information, please contact a local student support advisor.

	Student's Initials:	
Initial only after you have had	sufficient time to read and un	derstand the information.
Cost of Educational Program		
Total charges for the program for students comple	oting on time in 2020, \$68 806	

Total charges for the program for students completing on time in 2020: \$68,806 Total charges may be higher for students that do not complete on time.

Total charges for the program for students completing on time in 2021: \$68,806 Total charges may be higher for students that do not complete on time.

Student's Initials	: Date:	

Initial only after you have had sufficient time to read and understand the information.

Page 4 of 9 Published: 12/1/2022



Federal Student Loan Debt

Calendar Year(s)	Most recent three year cohort default rate, as reported by the United States Department of Education.1	The percentage of enrolled students in 2020/21 receiving federal student loans to pay for this program.	The percentage of graduates in 2020/21 who took out federal student loans to pay for this program.	The average amount of federal student loan debt of 2020/21 graduates who took out federal student loans at this institution.
2020	8.6%	14.3%	37.5%	\$31,060.67
2021	2.3%	100%	100%	\$111,908

¹The percentage of students who defaulted on their federal student loans is called the Cohort Default Rate (CDR). It shows the percentage of this school's students who were more than 270 days (9 months) behind on their federal student loans within three years of when the first payment was due. This is the most recent CDR reported by the U.S. Department of Education.

Initial only after you have had sufficient time to read and understand the information.

Page 5 of 9 Published: 12/1/2022





This fact sheet is filed with the Bureau for Private Postsecondary Education. Regardless of any information you may have relating to completion rates, placement rates, starting salaries, or license exam passage rates, this fact sheet contains the information as calculated pursuant to state law.

Any questions a student may have regarding this fact sheet that have not been satisfactorily answered by the institution may be directed to the Bureau for Private Postsecondary Education at 1747 North Market, Suite 225, Sacramento, CA 95834, www.bppe.ca.gov, toll-free telephone number (888) 370-7589 or by fax (916) 263-1897.

School Performance Fact Sheet was reviewe enrollment agreement.	d and discussed with a school official prior to signing an
Student's Name (print)	
Student's Signature	
Advisor's Signature	

My signature below certifies that I have read and understand this School Performance Fact Sheet. The



Definitions

- "Number of Students Who Began the Program" means the number of students who began a program who were scheduled to complete the program within 100% of the published program length within the reporting calendar year and excludes all students who cancelled during the cancellation period.
- "Students Available for Graduation" is the number of students who began the program minus the number of students who have died, been incarcerated, or been called to active military duty.
- "Number of On-time Graduates" is the number of students who completed the program within 100% of the published program length within the reporting calendar year.
- "On-time Completion Rate" is the number of on-time graduates divided by the number of students available for graduation.
- "150% Graduates" is the number of students who completed the program within 150% of the program length (includes on-time graduates).
- "150% Completion Rate" is the number of students who completed the program in the reported calendar year within 150% of the published program length, including on-time graduates, divided by the number of students available for graduation.
- "Graduates Available for Employment" means the number of graduates minus the number of graduates unavailable for employment.
- "Graduates Unavailable for Employment" means the graduates who, after graduation, die, become incarcerated, are called to active military duty, are international students that leave the United States or do not have a visa allowing employment in the United States, or are continuing their education in an accredited or bureau-approved postsecondary institution.
- "Graduates Employed in the Field" means graduates who beginning within six months after a student completes the applicable educational program are gainfully employed, whose employment has been reported, and for whom the institution has documented verification of employment. For occupations for which the state requires passing an examination, the six month period begins after the announcement of the examination results for the first examination available after a student completes an applicable educational program.



- "Placement Rate Employed in the Field" is calculated by dividing the number of graduates gainfully employed in the field by the number of graduates available for employment.
- "Number of Graduates Taking Exam" is the number of graduates who took the first available exam in the reported calendar year.
- "First Available Exam Date" is the date for the first available exam after a student completed a program.
- "Passage Rate" is calculated by dividing the number of graduates who passed the exam by the number of graduates who took the reported licensing exam.
- "Number Who Passed First Available Exam" is the number of graduates who took and passed the first available licensing exam after completing the program.
- "Salary" is as reported by graduate or graduate's employer.
- "No Salary Information Reported" is the number of graduates for whom, after making reasonable attempts, the school was not able to obtain salary information.
- "n/a" indicates that information is not available because either the program is too new or the information is not applicable to the program.

Page 8 of 9 Published: 12/1/2022



STATE OF CALIFORNIA STUDENT'S RIGHT TO CANCEL

A signed and dated copy of right to cancel must be attached to the enrollment agreement/graduate registration form of every California resident enrolling at DeVry University.

The Bureau for Private Postsecondary Education (BPPE) requires a full refund will be made to any student who cancels the enrollment agreement and obtains a refund of charges paid through attendance at the first class session, or the seventh day after enrollment, whichever is later.

DeVry's California Buyer's Right to Cancel policy allows students to cancel their enrollment agreement at any time prior to midnight of the tenth business day after signing an enrollment agreement, or through attendance at the first class session, whichever is later, for a return of all monies paid. The application fee will be refunded within 10 business days. To cancel enrollment, submit a signed and dated notice stating the applicant no longer wishes to enroll with the applicant's name and address (required to process the cancellation) to:

By mail:

DeVry University 1200 East Diehl Road Naperville, IL 60563 Attn: Customer Service

By fax: 630-574-1968

By email: DVUApplicationCancellations@devry.edu

My signature below certifies that I have read and understand the information contained in the California Student's Right to Cancel and that I have received an exact copy.

Student's Name (print)	Student's Signature	Date	
Advisor's Signature	Date		

Page 9 of 9 Published: 12/1/2022



Bachelor of Science in Management

4 years with full-time enrollment 2160 Lundy Ave., Ste. 250 San Jose, CA 95131 408-571-3760

www.devry.edu

SCHOOL PERFORMANCE FACT SHEET: Calendar years 2020 & 2021

On-Time Completion Rates (Graduation Rates) (includes data for the two calendar years prior to reporting)

Calendar Year	Number of Students Who Began The Program	Students Available for Graduation	Number of On- Time Graduates	On-Time Completion Rate
2020	2	2	1	50%
2021	0	0	0	0%

			Student's Ir	nitials:		_Date:		
Initial only	after y	ou have had	sufficient ti	me to rea	d and und	derstand	I the informa	tion.



Job Placement Rates (includes data for the two calendar years prior to reporting)

Calendar Year	Number of Students Who Began Program	Number of Graduates	Graduates Available for Employment	Graduates Employed in the Field	Placement Rate % Employed in the Field
2020	2	1	1	0	0%
2021	0	0	0	0	0%

You may obtain from the institution a list of the employment positions determined to be in the field for which a student received education and training. For undergraduate programs, this information is found within the academic catalog accessible at https://www.devry.edu/d/US Catalog.pdf. For graduate programs, this information is found within the academic catalog accessible at https://www.devry.edu/d/Keller_Catalog.pdf.

Gainfully Employed Categories (includes data for the two calendar years prior to reporting)

Part-Time vs. Full-Time Employment

Calendar Year	Graduates Employed in the Field 20-29 Hours per Week	Graduates Employed in the Field at Least 30 Hours Per Week	Total Graduates Employed in the Field
2020	0	0	0
2021	0	0	0

Single Position vs. Concurrent Aggregated Position

Calendar Year	Graduates Employed in the Field in a Single Position	Graduates Employed in the Field in Concurrent Aggregated Positions	Total Graduates Employed in the Field
2020	0	0	0
2021	0	0	0



Self-Employed / Freelance Positions

Calendar Year	Graduates Employed who are Self-Employed or Working Freelance	Total Graduates Employed in the Field		
2020	0	0		
2021	0	0		

Institutional Employment

Calendar Year	Graduates Employed in the Field who are Employed by the Institution, an Employer owned by the Institution, or an employer who Shares Ownership with the Institution.	Total Graduates Employed in the Field
2020	0	0
2021	0	0

	Student's Initials:	Date:	
--	---------------------	-------	--

Initial only after you have had sufficient time to read and understand the information.

License Examination Passage Rates (includes data for the two calendar years prior to reporting)

This program does not prepare students for a state licensure examination or this information is not available.

Calendar Year	Number of Graduates	Number of Students Taking Exam	Number Who Passed Exam	Number Who Failed Exam	Passage Rate
2020	n/a	n/a	n/a	n/a	n/a
2021	n/a	n/a	n/a	n/a	n/a

				Student	t's Initia	ls:			Date	:		
 _	_	_	_		_		_	_	_			_

Initial only after you have had sufficient time to read and understand the information.



Salary and Wage Information (includes data for the two calendar years prior to reporting)

Annual Salary and Wages Reported for Graduates Employed in the Field

Calendar Year	Graduates Available for Employment	Graduates Employed in Field
2020	1	0
2021	0	0

Calendar Year	\$20,001 - \$25,000	\$25,001 - \$30,000	\$30,001 - \$35,000	\$35,001 - \$40,000	\$40,001 - \$45,000	\$45,001 - \$50,000	No Salary Information Reported
2020	0	0	0	0	0	0	1
2021	0	0	0	0	0	0	0

A list of sources used to substantiate salary disclosures is available from the school. To obtain this information, please contact a local student support advisor.

Student's Initials:	Date:
d aufficient times to read	and understand the information

Initial only after you have had sufficient time to read and understand the information.

Cost of Educational Program

Total charges for the program for students completing on time in 2020: \$68,978 Total charges may be higher for students that do not complete on time.

Total charges for the program for students completing on time in 2021: \$68,978 Total charges may be higher for students that do not complete on time.

Student's Initials:Date:	

Initial only after you have had sufficient time to read and understand the information.

Page 4 of 9 Published: 12/1/2022



Federal Student Loan Debt

Calendar Year(s)	Most recent three year cohort default rate, as reported by the United States Department of Education.1	The percentage of enrolled students in 2020/21 receiving federal student loans to pay for this program.	The percentage of graduates in 2020/21 who took out federal student loans to pay for this program.	The average amount of federal student loan debt of 2020/21 graduates who took out federal student loans at this institution.
2020	8.6%	50%	100%	\$34,024
2021	2.3%	0%	0%	\$0

¹The percentage of students who defaulted on their federal student loans is called the Cohort Default Rate (CDR). It shows the percentage of this school's students who were more than 270 days (9 months) behind on their federal student loans within three years of when the first payment was due. This is the most recent CDR reported by the U.S. Department of Education.

Student's Initials:	 Date:
Student's Initials:	 Date:

Initial only after you have had sufficient time to read and understand the information.

Page 5 of 9 Published: 12/1/2022





This fact sheet is filed with the Bureau for Private Postsecondary Education. Regardless of any information you may have relating to completion rates, placement rates, starting salaries, or license exam passage rates, this fact sheet contains the information as calculated pursuant to state law.

Any questions a student may have regarding this fact sheet that have not been satisfactorily answered by the institution may be directed to the Bureau for Private Postsecondary Education at 1747 North Market, Suite 225, Sacramento, CA 95834, www.bppe.ca.gov, toll-free telephone number (888) 370-7589 or by fax (916) 263-1897.

School Performance Fact Sheet was reviewe enrollment agreement.	d and discussed with a school official prior to signing an
Student's Name (print)	
Student's Signature	
Advisor's Signature	

My signature below certifies that I have read and understand this School Performance Fact Sheet. The



Definitions

- "Number of Students Who Began the Program" means the number of students who began a program who were scheduled to complete the program within 100% of the published program length within the reporting calendar year and excludes all students who cancelled during the cancellation period.
- "Students Available for Graduation" is the number of students who began the program minus the number of students who have died, been incarcerated, or been called to active military duty.
- "Number of On-time Graduates" is the number of students who completed the program within 100% of the published program length within the reporting calendar year.
- "On-time Completion Rate" is the number of on-time graduates divided by the number of students available for graduation.
- "150% Graduates" is the number of students who completed the program within 150% of the program length (includes on-time graduates).
- "150% Completion Rate" is the number of students who completed the program in the reported calendar year within 150% of the published program length, including on-time graduates, divided by the number of students available for graduation.
- "Graduates Available for Employment" means the number of graduates minus the number of graduates unavailable for employment.
- "Graduates Unavailable for Employment" means the graduates who, after graduation, die, become incarcerated, are called to active military duty, are international students that leave the United States or do not have a visa allowing employment in the United States, or are continuing their education in an accredited or bureau-approved postsecondary institution.
- "Graduates Employed in the Field" means graduates who beginning within six months after a student completes the applicable educational program are gainfully employed, whose employment has been reported, and for whom the institution has documented verification of employment. For occupations for which the state requires passing an examination, the six month period begins after the announcement of the examination results for the first examination available after a student completes an applicable educational program.



- "Placement Rate Employed in the Field" is calculated by dividing the number of graduates gainfully employed in the field by the number of graduates available for employment.
- "Number of Graduates Taking Exam" is the number of graduates who took the first available exam in the reported calendar year.
- "First Available Exam Date" is the date for the first available exam after a student completed a program.
- "Passage Rate" is calculated by dividing the number of graduates who passed the exam by the number of graduates who took the reported licensing exam.
- "Number Who Passed First Available Exam" is the number of graduates who took and passed the first available licensing exam after completing the program.
- "Salary" is as reported by graduate or graduate's employer.
- "No Salary Information Reported" is the number of graduates for whom, after making reasonable attempts, the school was not able to obtain salary information.
- "n/a" indicates that information is not available because either the program is too new or the information is not applicable to the program.

Page 8 of 9 Published: 12/1/2022



STATE OF CALIFORNIA STUDENT'S RIGHT TO CANCEL

A signed and dated copy of right to cancel must be attached to the enrollment agreement/graduate registration form of every California resident enrolling at DeVry University.

The Bureau for Private Postsecondary Education (BPPE) requires a full refund will be made to any student who cancels the enrollment agreement and obtains a refund of charges paid through attendance at the first class session, or the seventh day after enrollment, whichever is later.

DeVry's California Buyer's Right to Cancel policy allows students to cancel their enrollment agreement at any time prior to midnight of the tenth business day after signing an enrollment agreement, or through attendance at the first class session, whichever is later, for a return of all monies paid. The application fee will be refunded within 10 business days. To cancel enrollment, submit a signed and dated notice stating the applicant no longer wishes to enroll with the applicant's name and address (required to process the cancellation) to:

By mail:

DeVry University 1200 East Diehl Road Naperville, IL 60563 Attn: Customer Service

By fax: 630-574-1968

By email: DVUApplicationCancellations@devry.edu

My signature below certifies that I have read and understand the information contained in the California Student's Right to Cancel and that I have received an exact copy.

Student's Name (print)	Student's Signature	Date	
Advisor's Signature	Date		

Page 9 of 9 Published: 12/1/2022



Bachelor of Science in Technical Management

4 years with full-time enrollment 2160 Lundy Ave., Ste. 250 San Jose, CA 95131 408-571-3760

www.devry.edu

SCHOOL PERFORMANCE FACT SHEET: Calendar years 2020 & 2021

On-Time Completion Rates (Graduation Rates) (includes data for the two calendar years prior to reporting)

Calendar Year	Number of Students Who Began The Program	Students Available for Graduation	Number of On- Time Graduates	On-Time Completion Rate
2020	41	41	17	41.5%
2021	6	6	6	100%

Student's Initials:	Date:
Initial only after you have had sufficient time to	read and understand the information.



Job Placement Rates (includes data for the two calendar years prior to reporting)

Calendar Year	Number of Students Who Began Program	Number of Graduates	Graduates Available for Employment	Graduates Employed in the Field	Placement Rate % Employed in the Field
2020	41	17	17	0	0%
2021	6	6	6	0	0%

You may obtain from the institution a list of the employment positions determined to be in the field for which a student received education and training. For undergraduate programs, this information is found within the academic catalog accessible at https://www.devry.edu/d/US. For graduate programs, this information is found within the academic catalog accessible at https://www.devry.edu/d/Keller_Catalog.pdf.

Gainfully Employed Categories (includes data for the two calendar years prior to reporting)

Part-Time vs. Full-Time Employment

Calendar Year	Graduates Employed in the Field 20-29 Hours per Week	Graduates Employed in the Field at Least 30 Hours Per Week	Total Graduates Employed in the Field
2020	0	0	0
2021	0	0	0

Single Position vs. Concurrent Aggregated Position

Calendar Year	Graduates Employed in the Field in a Single Position	Graduates Employed in the Field in Concurrent Aggregated Positions	Total Graduates Employed in the Field
2020	0	0	0
2021	0	0	0



Self-Employed / Freelance Positions

Calendar Year	Graduates Employed who are Self-Employed or Working Freelance	Total Graduates Employed in the Field
2020	0	0
2021	0	0

Institutional Employment

Calendar Year	Graduates Employed in the Field who are Employed by the Institution, an Employer owned by the Institution, or an employer who Shares Ownership with the Institution.	Total Graduates Employed in the Field
2020	0	0
2021	0	0

	Student's Initials:	Date:	
--	---------------------	-------	--

Initial only after you have had sufficient time to read and understand the information.

License Examination Passage Rates (includes data for the two calendar years prior to reporting)

This program does not prepare students for a state licensure examination or this information is not available.

Calendar Year	Number of Graduates	Number of Students Taking Exam	Number Who Passed Exam	Number Who Failed Exam	Passage Rate
2020	n/a	n/a	n/a	n/a	n/a
2021	n/a	n/a	n/a	n/a	n/a

				Student	t's Initia	ls:			Date	:		
 _	_	_	_		_		_	_	_			_

Initial only after you have had sufficient time to read and understand the information.



Salary and Wage Information (includes data for the two calendar years prior to reporting)

Annual Salary and Wages Reported for Graduates Employed in the Field

Calendar Year	Graduates Available for Employment	Graduates Employed in Field
2020	17	0
2021	6	0

Calendar Year	\$20,001 - \$25,000	\$25,001 - \$30,000	\$30,001 - \$35,000	\$35,001 - \$40,000	\$40,001 - \$45,000	\$45,001 - \$50,000	No Salary Information Reported
2020	0	0	0	0	0	0	17
2021	0	0	0	0	0	0	6

A list of sources used to substantiate salary disclosures is available from the school. To obtain this information, please contact a local student support advisor.

Student's Initials:	Date:	

Initial only after you have had sufficient time to read and understand the information.

Cost of Educational Program

Total charges for the program for students completing on time in 2020: \$67,778 Total charges may be higher for students that do not complete on time.

Total charges for the program for students completing on time in 2021: \$67,778 Total charges may be higher for students that do not complete on time.

Student's Initials:Date:	
--------------------------	--

Initial only after you have had sufficient time to read and understand the information.

Page 4 of 9 Published: 12/1/2022



Federal Student Loan Debt

Calendar Year(s)	Most recent three year cohort default rate, as reported by the United States Department of Education.1	The percentage of enrolled students in 2020/21 receiving federal student loans to pay for this program.	The percentage of graduates in 2020/21 who took out federal student loans to pay for this program.	The average amount of federal student loan debt of 2020/21 graduates who took out federal student loans at this institution.
2020	8.6%	7.3%	11.8%	\$28,023.33
2021	2.3%	16.7%	16.7%	\$237,314.50

¹The percentage of students who defaulted on their federal student loans is called the Cohort Default Rate (CDR). It shows the percentage of this school's students who were more than 270 days (9 months) behind on their federal student loans within three years of when the first payment was due. This is the most recent CDR reported by the U.S. Department of Education.

Student's I	nitials:	Date:

Initial only after you have had sufficient time to read and understand the information.

Page 5 of 9 Published: 12/1/2022





This fact sheet is filed with the Bureau for Private Postsecondary Education. Regardless of any information you may have relating to completion rates, placement rates, starting salaries, or license exam passage rates, this fact sheet contains the information as calculated pursuant to state law.

Any questions a student may have regarding this fact sheet that have not been satisfactorily answered by the institution may be directed to the Bureau for Private Postsecondary Education at 1747 North Market, Suite 225, Sacramento, CA 95834, www.bppe.ca.gov, toll-free telephone number (888) 370-7589 or by fax (916) 263-1897.

School Performance Fact Sheet was reviewe enrollment agreement.	d and discussed with a school official prior to signing an
Student's Name (print)	
Student's Signature	
Advisor's Signature	

My signature below certifies that I have read and understand this School Performance Fact Sheet. The



Definitions

- "Number of Students Who Began the Program" means the number of students who began a program who were scheduled to complete the program within 100% of the published program length within the reporting calendar year and excludes all students who cancelled during the cancellation period.
- "Students Available for Graduation" is the number of students who began the program minus the number of students who have died, been incarcerated, or been called to active military duty.
- "Number of On-time Graduates" is the number of students who completed the program within 100% of the published program length within the reporting calendar year.
- "On-time Completion Rate" is the number of on-time graduates divided by the number of students available for graduation.
- "150% Graduates" is the number of students who completed the program within 150% of the program length (includes on-time graduates).
- "150% Completion Rate" is the number of students who completed the program in the reported calendar year within 150% of the published program length, including on-time graduates, divided by the number of students available for graduation.
- "Graduates Available for Employment" means the number of graduates minus the number of graduates unavailable for employment.
- "Graduates Unavailable for Employment" means the graduates who, after graduation, die, become incarcerated, are called to active military duty, are international students that leave the United States or do not have a visa allowing employment in the United States, or are continuing their education in an accredited or bureau-approved postsecondary institution.
- "Graduates Employed in the Field" means graduates who beginning within six months after a student completes the applicable educational program are gainfully employed, whose employment has been reported, and for whom the institution has documented verification of employment. For occupations for which the state requires passing an examination, the six month period begins after the announcement of the examination results for the first examination available after a student completes an applicable educational program.



- "Placement Rate Employed in the Field" is calculated by dividing the number of graduates gainfully employed in the field by the number of graduates available for employment.
- "Number of Graduates Taking Exam" is the number of graduates who took the first available exam in the reported calendar year.
- "First Available Exam Date" is the date for the first available exam after a student completed a program.
- "Passage Rate" is calculated by dividing the number of graduates who passed the exam by the number of graduates who took the reported licensing exam.
- "Number Who Passed First Available Exam" is the number of graduates who took and passed the first available licensing exam after completing the program.
- "Salary" is as reported by graduate or graduate's employer.
- "No Salary Information Reported" is the number of graduates for whom, after making reasonable attempts, the school was not able to obtain salary information.
- "n/a" indicates that information is not available because either the program is too new or the information is not applicable to the program.

Page 8 of 9 Published: 12/1/2022



STATE OF CALIFORNIA STUDENT'S RIGHT TO CANCEL

A signed and dated copy of right to cancel must be attached to the enrollment agreement/graduate registration form of every California resident enrolling at DeVry University.

The Bureau for Private Postsecondary Education (BPPE) requires a full refund will be made to any student who cancels the enrollment agreement and obtains a refund of charges paid through attendance at the first class session, or the seventh day after enrollment, whichever is later.

DeVry's California Buyer's Right to Cancel policy allows students to cancel their enrollment agreement at any time prior to midnight of the tenth business day after signing an enrollment agreement, or through attendance at the first class session, whichever is later, for a return of all monies paid. The application fee will be refunded within 10 business days. To cancel enrollment, submit a signed and dated notice stating the applicant no longer wishes to enroll with the applicant's name and address (required to process the cancellation) to:

By mail:

DeVry University 1200 East Diehl Road Naperville, IL 60563 Attn: Customer Service

By fax: 630-574-1968

By email: DVUApplicationCancellations@devry.edu

My signature below certifies that I have read and understand the information contained in the California Student's Right to Cancel and that I have received an exact copy.

Student's Name (print)	Student's Signature	Date	
Advisor's Signature	Date		

Page 9 of 9 Published: 12/1/2022



Bachelor of Science in Computer Information Systems

4 years with full-time enrollment 2160 Lundy Ave., Ste. 250 San Jose, CA 95131 408-571-3760

www.devry.edu

SCHOOL PERFORMANCE FACT SHEET: Calendar years 2020 & 2021

On-Time Completion Rates (Graduation Rates) (includes data for the two calendar years prior to reporting)

Calendar Year	Number of Students Who Began The Program	Students Available for Graduation	Number of On- Time Graduates	On-Time Completion Rate			
2020	9	9	3	33.3%			
2021	0	0	0	0%			

		Student's Initial	s:	Date:	
Initial only aft	ter you have had	sufficient time	o read and un	derstand	the information.



Job Placement Rates (includes data for the two calendar years prior to reporting)

Calendar Year	Number of Students Who Began Program	Number of Graduates	Graduates Available for Employment	Graduates Employed in the Field	Placement Rate % Employed in the Field		
2020	9	3	3	0	0%		
2021	0	0	0	0	0%		

You may obtain from the institution a list of the employment positions determined to be in the field for which a student received education and training. For undergraduate programs, this information is found within the academic catalog accessible at https://www.devry.edu/d/US Catalog.pdf. For graduate programs, this information is found within the academic catalog accessible at https://www.devry.edu/d/Keller_Catalog.pdf.

Gainfully Employed Categories (includes data for the two calendar years prior to reporting)

Part-Time vs. Full-Time Employment

Calendar Year	Graduates Employed in the Field 20-29 Hours per Week	Graduates Employed in the Field at Least 30 Hours Per Week	Total Graduates Employed in the Field				
2020	0	0	0				
2021	0	0	0				

Single Position vs. Concurrent Aggregated Position

Calendar Year	Graduates Employed in the Field in a Single Position	Graduates Employed in the Field in Concurrent Aggregated Positions	Total Graduates Employed in the Field
2020	0	0	0
2021	0	0	0



Self-Employed / Freelance Positions

Calendar Year	Graduates Employed who are Self-Employed or Working Freelance	Total Graduates Employed in the Field
2020	0	0
2021	0	0

Institutional Employment

Calendar Year	Graduates Employed in the Field who are Employed by the Institution, an Employer owned by the Institution, or an employer who Shares Ownership with the Institution.	Total Graduates Employed in the Field
2020	0	0
2021	0	0

Student's Initials:	Date:	

Initial only after you have had sufficient time to read and understand the information.

License Examination Passage Rates (includes data for the two calendar years prior to reporting)

This program does not prepare students for a state licensure examination or this information is not available.

Calendar Year	Number of Graduates	Number of Students Taking Exam	Number Who Passed Exam	Number Who Failed Exam	Passage Rate		
2020	n/a	n/a	n/a	n/a	n/a		
2021	n/a	n/a	n/a	n/a	n/a		

				S	ŝtυ	de	nt	's l	ni	tia	ls:_			_D	ate	:: <u>_</u>					
	_				_				_									_	_	_	

Initial only after you have had sufficient time to read and understand the information.



Salary and Wage Information (includes data for the two calendar years prior to reporting)

Annual Salary and Wages Reported for Graduates Employed in the Field

Calendar Year	Graduates Available for Employment	Graduates Employed in Field
2020	3	0
2021	0	0

Calendar Year	\$20,001 - \$25,000	\$25,001 - \$30,000	\$30,001 - \$35,000	\$35,001 - \$40,000	\$40,001 - \$45,000	\$45,001 - \$50,000	No Salary Information Reported	
2020	0	0	0	0	0	0	3	
2021	0	0	0	0	0	0	0	

A list of sources used to substantiate salary disclosures is available from the school. To obtain this information, please contact a local student support advisor.

Student's Initials:	D	ate:	
-	<u> </u>		

Initial only after you have had sufficient time to read and understand the information.

Cost of Educational Program

Total charges for the program for students completing on time in 2020: \$70,006 Total charges may be higher for students that do not complete on time.

Total charges for the program for students completing on time in 2021: \$70,006 Total charges may be higher for students that do not complete on time.

Initial only after you have had sufficient time to read and understand the information.

Page 4 of 9 Published: 12/1/2022



Federal Student Loan Debt

Calendar Year(s)	Most recent three year cohort default rate, as reported by the United States Department of Education.1	The percentage of enrolled students in 2020/21 receiving federal student loans to pay for this program.	The percentage of graduates in 2020/21 who took out federal student loans to pay for this program.	The average amount of federal student loan debt of 2020/21 graduates who took out federal student loans at this institution.
2020	8.6%	22.2%	33.3%	\$38,912.50
2021	2.3%	0%	0%	\$0

¹The percentage of students who defaulted on their federal student loans is called the Cohort Default Rate (CDR). It shows the percentage of this school's students who were more than 270 days (9 months) behind on their federal student loans within three years of when the first payment was due. This is the most recent CDR reported by the U.S. Department of Education.

Student's Initials:	Date:
---------------------	-------

Initial only after you have had sufficient time to read and understand the information.

Page 5 of 9 Published: 12/1/2022





This fact sheet is filed with the Bureau for Private Postsecondary Education. Regardless of any information you may have relating to completion rates, placement rates, starting salaries, or license exam passage rates, this fact sheet contains the information as calculated pursuant to state law.

Any questions a student may have regarding this fact sheet that have not been satisfactorily answered by the institution may be directed to the Bureau for Private Postsecondary Education at 1747 North Market, Suite 225, Sacramento, CA 95834, www.bppe.ca.gov, toll-free telephone number (888) 370-7589 or by fax (916) 263-1897.

School Performance Fact Sheet was reviewed and discussed with a school official prior to signing an enrollment agreement.				
Student's Name (print)				
Student's Signature				
Advisor's Signature	 			

My signature below certifies that I have read and understand this School Performance Fact Sheet. The



Definitions

- "Number of Students Who Began the Program" means the number of students who began a program who were scheduled to complete the program within 100% of the published program length within the reporting calendar year and excludes all students who cancelled during the cancellation period.
- "Students Available for Graduation" is the number of students who began the program minus the number of students who have died, been incarcerated, or been called to active military duty.
- "Number of On-time Graduates" is the number of students who completed the program within 100% of the published program length within the reporting calendar year.
- "On-time Completion Rate" is the number of on-time graduates divided by the number of students available for graduation.
- "150% Graduates" is the number of students who completed the program within 150% of the program length (includes on-time graduates).
- "150% Completion Rate" is the number of students who completed the program in the reported calendar year within 150% of the published program length, including on-time graduates, divided by the number of students available for graduation.
- "Graduates Available for Employment" means the number of graduates minus the number of graduates unavailable for employment.
- "Graduates Unavailable for Employment" means the graduates who, after graduation, die, become incarcerated, are called to active military duty, are international students that leave the United States or do not have a visa allowing employment in the United States, or are continuing their education in an accredited or bureau-approved postsecondary institution.
- "Graduates Employed in the Field" means graduates who beginning within six months after a student completes the applicable educational program are gainfully employed, whose employment has been reported, and for whom the institution has documented verification of employment. For occupations for which the state requires passing an examination, the six month period begins after the announcement of the examination results for the first examination available after a student completes an applicable educational program.



- "Placement Rate Employed in the Field" is calculated by dividing the number of graduates gainfully employed in the field by the number of graduates available for employment.
- "Number of Graduates Taking Exam" is the number of graduates who took the first available exam in the reported calendar year.
- "First Available Exam Date" is the date for the first available exam after a student completed a program.
- "Passage Rate" is calculated by dividing the number of graduates who passed the exam by the number of graduates who took the reported licensing exam.
- "Number Who Passed First Available Exam" is the number of graduates who took and passed the first available licensing exam after completing the program.
- "Salary" is as reported by graduate or graduate's employer.
- "No Salary Information Reported" is the number of graduates for whom, after making reasonable attempts, the school was not able to obtain salary information.
- "n/a" indicates that information is not available because either the program is too new or the information is not applicable to the program.

Page 8 of 9 Published: 12/1/2022



STATE OF CALIFORNIA STUDENT'S RIGHT TO CANCEL

A signed and dated copy of right to cancel must be attached to the enrollment agreement/graduate registration form of every California resident enrolling at DeVry University.

The Bureau for Private Postsecondary Education (BPPE) requires a full refund will be made to any student who cancels the enrollment agreement and obtains a refund of charges paid through attendance at the first class session, or the seventh day after enrollment, whichever is later.

DeVry's California Buyer's Right to Cancel policy allows students to cancel their enrollment agreement at any time prior to midnight of the tenth business day after signing an enrollment agreement, or through attendance at the first class session, whichever is later, for a return of all monies paid. The application fee will be refunded within 10 business days. To cancel enrollment, submit a signed and dated notice stating the applicant no longer wishes to enroll with the applicant's name and address (required to process the cancellation) to:

By mail:

DeVry University 1200 East Diehl Road Naperville, IL 60563 Attn: Customer Service

By fax: 630-574-1968

By email: DVUApplicationCancellations@devry.edu

My signature below certifies that I have read and understand the information contained in the California Student's Right to Cancel and that I have received an exact copy.

Student's Name (print)	Student's Signature	Date	
Advisor's Signature	Date		

Page 9 of 9 Published: 12/1/2022



Master of Business Administration

4 years with full-time enrollment 2160 Lundy Ave., Ste. 250 San Jose, CA 95131 408-571-3760

www.devry.edu

SCHOOL PERFORMANCE FACT SHEET: Calendar years 2020 & 2021

On-Time Completion Rates (Graduation Rates) (includes data for the two calendar years prior to reporting)

Calendar Year	Number of Students Who Began The Program	Students Available for Graduation	Number of On- Time Graduates	On-Time Completion Rate
2020	36	36	21	58.3%
2021	5	5	5	100%

			Student's Initia	ıls:	_Date:	
Initial only	after y	you have had	sufficient time	to read and un	derstand	the information.



Job Placement Rates (includes data for the two calendar years prior to reporting)

Calendar Year	Number of Students Who Began Program	Number of Graduates	Graduates Available for Employment	Graduates Employed in the Field	Placement Rate % Employed in the Field
2020	36	21	21	0	0%
2021	5	5	5	0	0%

You may obtain from the institution a list of the employment positions determined to be in the field for which a student received education and training. For undergraduate programs, this information is found within the academic catalog accessible at https://www.devry.edu/d/US Catalog.pdf. For graduate programs, this information is found within the academic catalog accessible at https://www.devry.edu/d/Keller Catalog.pdf.

Gainfully Employed Categories (includes data for the two calendar years prior to reporting)

Part-Time vs. Full-Time Employment

Calendar Year	Graduates Employed in the Field 20-29 Hours per Week	Graduates Employed in the Field at Least 30 Hours Per Week	Total Graduates Employed in the Field
2020	0	0	0
2021	0	0	0

Single Position vs. Concurrent Aggregated Position

Calendar Year	Graduates Employed in the Field in a Single Position	Graduates Employed in the Field in Concurrent Aggregated Positions	Total Graduates Employed in the Field
2020	0	0	0
2021	0	0	0



Self-Employed / Freelance Positions

Calendar Year	Graduates Employed who are Self-Employed or Working Freelance	Total Graduates Employed in the Field
2020	0	0
2021	0	0

Institutional Employment

Calendar Year	Graduates Employed in the Field who are Employed by the Institution, an Employer owned by the Institution, or an employer who Shares Ownership with the Institution.	Total Graduates Employed in the Field
2020	0	0
2021	0	0

	Student's Initials:	Date:	
--	---------------------	-------	--

Initial only after you have had sufficient time to read and understand the information.

License Examination Passage Rates (includes data for the two calendar years prior to reporting)

This program does not prepare students for a state licensure examination or this information is not available.

Calendar Year	Number of Graduates	Number of Students Taking Exam	Number Who Passed Exam	Number Who Failed Exam	Passage Rate
2020	n/a	n/a	n/a	n/a	n/a
2021	n/a	n/a	n/a	n/a	n/a

				Student	t's Initia	ls:			Date	:		
 _	_	_	_		_		_	_	_			_

Initial only after you have had sufficient time to read and understand the information.



Salary and Wage Information (includes data for the two calendar years prior to reporting)

Annual Salary and Wages Reported for Graduates Employed in the Field

Calendar Year	Graduates Available for Employment	Graduates Employed in Field
2020	21	0
2021	5	0

Calendar Year	\$20,001 - \$25,000	\$25,001 - \$30,000	\$30,001 - \$35,000	\$35,001 - \$40,000	\$40,001 - \$45,000	\$45,001 - \$50,000	No Salary Information Reported
2020	0	0	0	0	0	0	21
2021	0	0	0	0	0	0	5

A list of sources used to substantiate salary disclosures is available from the school. To obtain this information, please contact a local student support advisor.

Student's Initials:	D	ate:	
-	<u> </u>		

Initial only after you have had sufficient time to read and understand the information.

Cost of Educational Program

Total charges for the program for students completing on time in 2020: \$31,994/\$39,278/\$46,562 Total charges may be higher for students that do not complete on time.

Total charges for the program for students completing on time in 2021: \$31,994/\$39,278/\$46,562 Total charges may be higher for students that do not complete on time.

Student's Initials:Date:	

Initial only after you have had sufficient time to read and understand the information.

Page 4 of 9 Published: 12/1/2022



Federal Student Loan Debt

Calendar Year(s)	Most recent three year cohort default rate, as reported by the United States Department of Education.1	The percentage of enrolled students in 2020/21 receiving federal student loans to pay for this program.	The percentage of graduates in 2020/21 who took out federal student loans to pay for this program.	The average amount of federal student loan debt of 2020/21 graduates who took out federal student loans at this institution.
2020	8.6%	13.9%	23.8%	\$39,002
2021	2.3%	60%	60%	\$64,118.67

¹The percentage of students who defaulted on their federal student loans is called the Cohort Default Rate (CDR). It shows the percentage of this school's students who were more than 270 days (9 months) behind on their federal student loans within three years of when the first payment was due. This is the most recent CDR reported by the U.S. Department of Education.

Student's Initials: Date:	
---------------------------	--

Initial only after you have had sufficient time to read and understand the information.

Page 5 of 9 Published: 12/1/2022





This fact sheet is filed with the Bureau for Private Postsecondary Education. Regardless of any information you may have relating to completion rates, placement rates, starting salaries, or license exam passage rates, this fact sheet contains the information as calculated pursuant to state law.

Any questions a student may have regarding this fact sheet that have not been satisfactorily answered by the institution may be directed to the Bureau for Private Postsecondary Education at 1747 North Market, Suite 225, Sacramento, CA 95834, www.bppe.ca.gov, toll-free telephone number (888) 370-7589 or by fax (916) 263-1897.

School Performance Fact Sheet was reviewe enrollment agreement.	d and discussed with a school official prior to signing an
Student's Name (print)	
Student's Signature	
Advisor's Signature	 Date

My signature below certifies that I have read and understand this School Performance Fact Sheet. The



Definitions

- "Number of Students Who Began the Program" means the number of students who began a program who were scheduled to complete the program within 100% of the published program length within the reporting calendar year and excludes all students who cancelled during the cancellation period.
- "Students Available for Graduation" is the number of students who began the program minus the number of students who have died, been incarcerated, or been called to active military duty.
- "Number of On-time Graduates" is the number of students who completed the program within 100% of the published program length within the reporting calendar year.
- "On-time Completion Rate" is the number of on-time graduates divided by the number of students available for graduation.
- "150% Graduates" is the number of students who completed the program within 150% of the program length (includes on-time graduates).
- "150% Completion Rate" is the number of students who completed the program in the reported calendar year within 150% of the published program length, including on-time graduates, divided by the number of students available for graduation.
- "Graduates Available for Employment" means the number of graduates minus the number of graduates unavailable for employment.
- "Graduates Unavailable for Employment" means the graduates who, after graduation, die, become incarcerated, are called to active military duty, are international students that leave the United States or do not have a visa allowing employment in the United States, or are continuing their education in an accredited or bureau-approved postsecondary institution.
- "Graduates Employed in the Field" means graduates who beginning within six months after a student completes the applicable educational program are gainfully employed, whose employment has been reported, and for whom the institution has documented verification of employment. For occupations for which the state requires passing an examination, the six month period begins after the announcement of the examination results for the first examination available after a student completes an applicable educational program.



- "Placement Rate Employed in the Field" is calculated by dividing the number of graduates gainfully employed in the field by the number of graduates available for employment.
- "Number of Graduates Taking Exam" is the number of graduates who took the first available exam in the reported calendar year.
- "First Available Exam Date" is the date for the first available exam after a student completed a program.
- "Passage Rate" is calculated by dividing the number of graduates who passed the exam by the number of graduates who took the reported licensing exam.
- "Number Who Passed First Available Exam" is the number of graduates who took and passed the first available licensing exam after completing the program.
- "Salary" is as reported by graduate or graduate's employer.
- "No Salary Information Reported" is the number of graduates for whom, after making reasonable attempts, the school was not able to obtain salary information.
- "n/a" indicates that information is not available because either the program is too new or the information is not applicable to the program.

Page 8 of 9 Published: 12/1/2022



STATE OF CALIFORNIA STUDENT'S RIGHT TO CANCEL

A signed and dated copy of right to cancel must be attached to the enrollment agreement/graduate registration form of every California resident enrolling at DeVry University.

The Bureau for Private Postsecondary Education (BPPE) requires a full refund will be made to any student who cancels the enrollment agreement and obtains a refund of charges paid through attendance at the first class session, or the seventh day after enrollment, whichever is later.

DeVry's California Buyer's Right to Cancel policy allows students to cancel their enrollment agreement at any time prior to midnight of the tenth business day after signing an enrollment agreement, or through attendance at the first class session, whichever is later, for a return of all monies paid. The application fee will be refunded within 10 business days. To cancel enrollment, submit a signed and dated notice stating the applicant no longer wishes to enroll with the applicant's name and address (required to process the cancellation) to:

By mail:

DeVry University 1200 East Diehl Road Naperville, IL 60563 Attn: Customer Service

By fax: 630-574-1968

By email: DVUApplicationCancellations@devry.edu

My signature below certifies that I have read and understand the information contained in the California Student's Right to Cancel and that I have received an exact copy.

Student's Name (print)	Student's Signature	Date	
Advisor's Signature	Date		

Page 9 of 9 Published: 12/1/2022



Bachelor of Science in Network and Communications Management

4 years with full-time enrollment 2160 Lundy Ave., Ste. 250 San Jose, CA 95131 408-571-3760

www.devry.edu

SCHOOL PERFORMANCE FACT SHEET: Calendar years 2020 & 2021

On-Time Completion Rates (Graduation Rates) (includes data for the two calendar years prior to reporting)

Calendar Year	Number of Students Who Began The Program	Students Available for Graduation	Number of On- Time Graduates	On-Time Completion Rate	
2020	13	12	6	50%	
2021	1	1	1	100%	

Stu	dent's Initials:	Date:	
Initial only after you have had suff	icient time to read and	understand the	e information.



Job Placement Rates (includes data for the two calendar years prior to reporting)

Calendar Year	Number of Students Who Began Program	Number of Graduates	Graduates Available for Employment	Graduates Employed in the Field	Placement Rate % Employed in the Field
2020	13	6	6	0	0%
2021	1	1	1	0	0%

You may obtain from the institution a list of the employment positions determined to be in the field for which a student received education and training. For undergraduate programs, this information is found within the academic catalog accessible at https://www.devry.edu/d/US Catalog.pdf. For graduate programs, this information is found within the academic catalog accessible at https://www.devry.edu/d/Keller_Catalog.pdf.

Gainfully Employed Categories (includes data for the two calendar years prior to reporting)

Part-Time vs. Full-Time Employment

Calendar Year	Graduates Employed in the Field 20-29 Hours per Week	Graduates Employed in the Field at Least 30 Hours Per Week	Total Graduates Employed in the Field
2020	0	0	0
2021	0	0	0

Single Position vs. Concurrent Aggregated Position

Calendar Year	Graduates Employed in the Field in a Single Position	Graduates Employed in the Field in Concurrent Aggregated Positions	Total Graduates Employed in the Field
2020	0	0	0
2021	0	0	0



Self-Employed / Freelance Positions

Calendar Year	Graduates Employed who are Self-Employed or Working Freelance	Total Graduates Employed in the Field		
2020	0	0		
2021	0	0		

Institutional Employment

Calendar Year	Graduates Employed in the Field who are Employed by the Institution, an Employer owned by the Institution, or an employer who Shares Ownership with the Institution.	Total Graduates Employed in the Field
2020	0	0
2021	0	0

	Student's Initials:	Date:	
--	---------------------	-------	--

Initial only after you have had sufficient time to read and understand the information.

License Examination Passage Rates (includes data for the two calendar years prior to reporting)

This program does not prepare students for a state licensure examination or this information is not available.

Calendar Year	Number of Graduates	Number of Students Taking Exam	Number Who Passed Exam	Number Who Failed Exam	Passage Rate
2020	n/a	n/a	n/a	n/a	n/a
2021	n/a	n/a	n/a	n/a	n/a

				Student	t's Initia	ls:			Date	:		
 _	_	_	_		_		_	_	_			_

Initial only after you have had sufficient time to read and understand the information.



Salary and Wage Information (includes data for the two calendar years prior to reporting)

Annual Salary and Wages Reported for Graduates Employed in the Field

Calendar Year	Graduates Available for Employment	Graduates Employed in Field
2020	6	0
2021	1	0

Calendar Year	\$20,001 - \$25,000	\$25,001 - \$30,000	\$30,001 - \$35,000	\$35,001 - \$40,000	\$40,001 - \$45,000	\$45,001 - \$50,000	No Salary Information Reported
2020	0	0	0	0	0	0	6
2021	0	0	0	0	0	0	1

A list of sources used to substantiate salary disclosures is available from the school. To obtain this information, please contact a local student support advisor.

		Student's Initials:	Date:	
	Initial only after you have	had sufficient time to read a	and understand the information	۱.
Cost of Educat	tional Program			
Total charges for	or the program for students co	ompleting on time in 2020: \$7	70,006	
Total charges ma	ay be higher for students that	t do not complete on time.		

Total charges for the program for students completing on time in 2021: \$70,006 Total charges may be higher for students that do not complete on time.

Student's Initials:	Date:
· · · · · · · · · · · · · · · · · · ·	

Initial only after you have had sufficient time to read and understand the information.

Page 4 of 9 Published: 12/1/2022



Federal Student Loan Debt

Calendar Year(s)	Most recent three year cohort default rate, as reported by the United States Department of Education.1	The percentage of enrolled students in 2020/21 receiving federal student loans to pay for this program.	The percentage of graduates in 2020/21 who took out federal student loans to pay for this program.	The average amount of federal student loan debt of 2020/21 graduates who took out federal student loans at this institution.
2020	8.6%	30.8%	66.7%	\$20,169.25
2021	2.3%	100%	100%	\$6,743

¹The percentage of students who defaulted on their federal student loans is called the Cohort Default Rate (CDR). It shows the percentage of this school's students who were more than 270 days (9 months) behind on their federal student loans within three years of when the first payment was due. This is the most recent CDR reported by the U.S. Department of Education.

Student's Initials:	Date:

Initial only after you have had sufficient time to read and understand the information.

Page 5 of 9 Published: 12/1/2022





This fact sheet is filed with the Bureau for Private Postsecondary Education. Regardless of any information you may have relating to completion rates, placement rates, starting salaries, or license exam passage rates, this fact sheet contains the information as calculated pursuant to state law.

Any questions a student may have regarding this fact sheet that have not been satisfactorily answered by the institution may be directed to the Bureau for Private Postsecondary Education at 1747 North Market, Suite 225, Sacramento, CA 95834, www.bppe.ca.gov, toll-free telephone number (888) 370-7589 or by fax (916) 263-1897.

School Performance Fact Sheet was reviewed and discussed with a school official prior to signing ar enrollment agreement.				
Student's Name (print)				
Student's Signature				
Advisor's Signature	 			

My signature below certifies that I have read and understand this School Performance Fact Sheet. The



Definitions

- "Number of Students Who Began the Program" means the number of students who began a program who were scheduled to complete the program within 100% of the published program length within the reporting calendar year and excludes all students who cancelled during the cancellation period.
- "Students Available for Graduation" is the number of students who began the program minus the number of students who have died, been incarcerated, or been called to active military duty.
- "Number of On-time Graduates" is the number of students who completed the program within 100% of the published program length within the reporting calendar year.
- "On-time Completion Rate" is the number of on-time graduates divided by the number of students available for graduation.
- "150% Graduates" is the number of students who completed the program within 150% of the program length (includes on-time graduates).
- "150% Completion Rate" is the number of students who completed the program in the reported calendar year within 150% of the published program length, including on-time graduates, divided by the number of students available for graduation.
- "Graduates Available for Employment" means the number of graduates minus the number of graduates unavailable for employment.
- "Graduates Unavailable for Employment" means the graduates who, after graduation, die, become incarcerated, are called to active military duty, are international students that leave the United States or do not have a visa allowing employment in the United States, or are continuing their education in an accredited or bureau-approved postsecondary institution.
- "Graduates Employed in the Field" means graduates who beginning within six months after a student completes the applicable educational program are gainfully employed, whose employment has been reported, and for whom the institution has documented verification of employment. For occupations for which the state requires passing an examination, the six month period begins after the announcement of the examination results for the first examination available after a student completes an applicable educational program.



- "Placement Rate Employed in the Field" is calculated by dividing the number of graduates gainfully employed in the field by the number of graduates available for employment.
- "Number of Graduates Taking Exam" is the number of graduates who took the first available exam in the reported calendar year.
- "First Available Exam Date" is the date for the first available exam after a student completed a program.
- "Passage Rate" is calculated by dividing the number of graduates who passed the exam by the number of graduates who took the reported licensing exam.
- "Number Who Passed First Available Exam" is the number of graduates who took and passed the first available licensing exam after completing the program.
- "Salary" is as reported by graduate or graduate's employer.
- "No Salary Information Reported" is the number of graduates for whom, after making reasonable attempts, the school was not able to obtain salary information.
- "n/a" indicates that information is not available because either the program is too new or the information is not applicable to the program.

Page 8 of 9 Published: 12/1/2022



STATE OF CALIFORNIA STUDENT'S RIGHT TO CANCEL

A signed and dated copy of right to cancel must be attached to the enrollment agreement/graduate registration form of every California resident enrolling at DeVry University.

The Bureau for Private Postsecondary Education (BPPE) requires a full refund will be made to any student who cancels the enrollment agreement and obtains a refund of charges paid through attendance at the first class session, or the seventh day after enrollment, whichever is later.

DeVry's California Buyer's Right to Cancel policy allows students to cancel their enrollment agreement at any time prior to midnight of the tenth business day after signing an enrollment agreement, or through attendance at the first class session, whichever is later, for a return of all monies paid. The application fee will be refunded within 10 business days. To cancel enrollment, submit a signed and dated notice stating the applicant no longer wishes to enroll with the applicant's name and address (required to process the cancellation) to:

By mail:

DeVry University 1200 East Diehl Road Naperville, IL 60563 Attn: Customer Service

By fax: 630-574-1968

By email: DVUApplicationCancellations@devry.edu

My signature below certifies that I have read and understand the information contained in the California Student's Right to Cancel and that I have received an exact copy.

Student's Name (print)	Student's Signature	Date	
Advisor's Signature	Date		

Page 9 of 9 Published: 12/1/2022



Associate of Applied Science in Network Systems Administration

2.5 years with full-time enrollment2160 Lundy Ave., Ste. 250San Jose, CA 95131408-571-3760

www.devry.edu

SCHOOL PERFORMANCE FACT SHEET: Calendar years 2020 & 2021

On-Time Completion Rates (Graduation Rates) (includes data for the two calendar years prior to reporting)

Calendar Year	Number of Students Who Began The Program	Students Available for Graduation	Number of On- Time Graduates	On-Time Completion Rate
2020	10	10	2	20%
2021	1	1	1	100%

Stu	dent's Initials:	Date:	
Initial only after you have had suff	icient time to read and	understand the	e information.



Job Placement Rates (includes data for the two calendar years prior to reporting)

Calendar Year	Number of Students Who Began Program	Number of Graduates	Graduates Available for Employment	Graduates Employed in the Field	Placement Rate % Employed in the Field
2020	10	2	2	0	0%
2021	1	1	1	0	0%

You may obtain from the institution a list of the employment positions determined to be in the field for which a student received education and training. For undergraduate programs, this information is found within the academic catalog accessible at https://www.devry.edu/d/US Catalog.pdf. For graduate programs, this information is found within the academic catalog accessible at https://www.devry.edu/d/Keller_Catalog.pdf.

Gainfully Employed Categories (includes data for the two calendar years prior to reporting)

Part-Time vs. Full-Time Employment

Calendar Year	Graduates Employed in the Field 20-29 Hours per Week	Graduates Employed in the Field at Least 30 Hours Per Week	Total Graduates Employed in the Field
2020	0	0	0
2021	0	0	0

Single Position vs. Concurrent Aggregated Position

Calendar Year	Graduates Employed in the Field in a Single Position	Graduates Employed in the Field in Concurrent Aggregated Positions	Total Graduates Employed in the Field
2020	0	0	0
2021	0	0	0



Self-Employed / Freelance Positions

Calendar Year	Graduates Employed who are Self-Employed or Working Freelance	Total Graduates Employed in the Field
2020	0	0
2021	0	0

Institutional Employment

Calendar Year	Graduates Employed in the Field who are Employed by the Institution, an Employer owned by the Institution, or an employer who Shares Ownership with the Institution.	Total Graduates Employed in the Field
2020	0	0
2021	0	0

	Student's Initials:	Date:	
--	---------------------	-------	--

Initial only after you have had sufficient time to read and understand the information.

License Examination Passage Rates (includes data for the two calendar years prior to reporting)

This program does not prepare students for a state licensure examination or this information is not available.

Calendar Year	Number of Graduates	Number of Students Taking Exam	Number Who Passed Exam	Number Who Failed Exam	Passage Rate
2020	n/a	n/a	n/a	n/a	n/a
2021	n/a	n/a	n/a	n/a	n/a

				Student	t's Initia	ls:			Date	:		
 _	_	_	_		_		_	_	_			_

Initial only after you have had sufficient time to read and understand the information.



Salary and Wage Information (includes data for the two calendar years prior to reporting)

Annual Salary and Wages Reported for Graduates Employed in the Field

Calendar Year	Graduates Available for Employment	Graduates Employed in Field
2020	2	0
2021	1	0

Calendar Year	\$20,001 - \$25,000	\$25,001 - \$30,000	\$30,001 - \$35,000	\$35,001 - \$40,000	\$40,001 - \$45,000	\$45,001 - \$50,000	No Salary Information Reported
2020	0	0	0	0	0	0	2
2021	0	0	0	0	0	0	1

A list of sources used to substantiate salary disclosures is available from the school. To obtain this information, please contact a local student support advisor.

Student's Initials:	 Date:	

Initial only after you have had sufficient time to read and understand the information.

Cost of Educational Program

Total charges for the program for students completing on time in 2020: \$38,518 Total charges may be higher for students that do not complete on time.

Total charges for the program for students completing on time in 2021: \$38,518 Total charges may be higher for students that do not complete on time.

Student's Initials:	Date:	
---------------------	-------	--

Initial only after you have had sufficient time to read and understand the information.

Page 4 of 9 Published: 12/1/2022



Federal Student Loan Debt

Calendar Year(s)	Most recent three year cohort default rate, as reported by the United States Department of Education.1	The percentage of enrolled students in 2020/21 receiving federal student loans to pay for this program.	The percentage of graduates in 2020/21 who took out federal student loans to pay for this program.	The average amount of federal student loan debt of 2020/21 graduates who took out federal student loans at this institution.
2020	8.6%	20%	100%	\$33,027
2021	2.3%	100%	100%	\$41,004

¹The percentage of students who defaulted on their federal student loans is called the Cohort Default Rate (CDR). It shows the percentage of this school's students who were more than 270 days (9 months) behind on their federal student loans within three years of when the first payment was due. This is the most recent CDR reported by the U.S. Department of Education.

_

Initial only after you have had sufficient time to read and understand the information.

Page 5 of 9 Published: 12/1/2022





This fact sheet is filed with the Bureau for Private Postsecondary Education. Regardless of any information you may have relating to completion rates, placement rates, starting salaries, or license exam passage rates, this fact sheet contains the information as calculated pursuant to state law.

Any questions a student may have regarding this fact sheet that have not been satisfactorily answered by the institution may be directed to the Bureau for Private Postsecondary Education at 1747 North Market, Suite 225, Sacramento, CA 95834, www.bppe.ca.gov, toll-free telephone number (888) 370-7589 or by fax (916) 263-1897.

School Performance Fact Sheet was reviewe enrollment agreement.	d and discussed with a school official prior to signing an
Student's Name (print)	
Student's Signature	
Advisor's Signature	

My signature below certifies that I have read and understand this School Performance Fact Sheet. The



Definitions

- "Number of Students Who Began the Program" means the number of students who began a program who were scheduled to complete the program within 100% of the published program length within the reporting calendar year and excludes all students who cancelled during the cancellation period.
- "Students Available for Graduation" is the number of students who began the program minus the number of students who have died, been incarcerated, or been called to active military duty.
- "Number of On-time Graduates" is the number of students who completed the program within 100% of the published program length within the reporting calendar year.
- "On-time Completion Rate" is the number of on-time graduates divided by the number of students available for graduation.
- "150% Graduates" is the number of students who completed the program within 150% of the program length (includes on-time graduates).
- "150% Completion Rate" is the number of students who completed the program in the reported calendar year within 150% of the published program length, including on-time graduates, divided by the number of students available for graduation.
- "Graduates Available for Employment" means the number of graduates minus the number of graduates unavailable for employment.
- "Graduates Unavailable for Employment" means the graduates who, after graduation, die, become incarcerated, are called to active military duty, are international students that leave the United States or do not have a visa allowing employment in the United States, or are continuing their education in an accredited or bureau-approved postsecondary institution.
- "Graduates Employed in the Field" means graduates who beginning within six months after a student completes the applicable educational program are gainfully employed, whose employment has been reported, and for whom the institution has documented verification of employment. For occupations for which the state requires passing an examination, the six month period begins after the announcement of the examination results for the first examination available after a student completes an applicable educational program.



- "Placement Rate Employed in the Field" is calculated by dividing the number of graduates gainfully employed in the field by the number of graduates available for employment.
- "Number of Graduates Taking Exam" is the number of graduates who took the first available exam in the reported calendar year.
- "First Available Exam Date" is the date for the first available exam after a student completed a program.
- "Passage Rate" is calculated by dividing the number of graduates who passed the exam by the number of graduates who took the reported licensing exam.
- "Number Who Passed First Available Exam" is the number of graduates who took and passed the first available licensing exam after completing the program.
- "Salary" is as reported by graduate or graduate's employer.
- "No Salary Information Reported" is the number of graduates for whom, after making reasonable attempts, the school was not able to obtain salary information.
- "n/a" indicates that information is not available because either the program is too new or the information is not applicable to the program.

Page 8 of 9 Published: 12/1/2022



STATE OF CALIFORNIA STUDENT'S RIGHT TO CANCEL

A signed and dated copy of right to cancel must be attached to the enrollment agreement/graduate registration form of every California resident enrolling at DeVry University.

The Bureau for Private Postsecondary Education (BPPE) requires a full refund will be made to any student who cancels the enrollment agreement and obtains a refund of charges paid through attendance at the first class session, or the seventh day after enrollment, whichever is later.

DeVry's California Buyer's Right to Cancel policy allows students to cancel their enrollment agreement at any time prior to midnight of the tenth business day after signing an enrollment agreement, or through attendance at the first class session, whichever is later, for a return of all monies paid. The application fee will be refunded within 10 business days. To cancel enrollment, submit a signed and dated notice stating the applicant no longer wishes to enroll with the applicant's name and address (required to process the cancellation) to:

By mail:

DeVry University 1200 East Diehl Road Naperville, IL 60563 Attn: Customer Service

By fax: 630-574-1968

By email: DVUApplicationCancellations@devry.edu

My signature below certifies that I have read and understand the information contained in the California Student's Right to Cancel and that I have received an exact copy.

Student's Name (print)	Student's Signature	Date	
Advisor's Signature	Date		

Page 9 of 9 Published: 12/1/2022



Associate of Applied Science in Business

2 years with full-time enrollment

15531 Ventura Blvd., Ste. 100

Encino, CA 91436 818-713-8111

www.devry.edu

SCHOOL PERFORMANCE FACT SHEET: Calendar years 2020 & 2021

On-Time Completion Rates (Graduation Rates) (includes data for the two calendar years prior to reporting)

Calendar Year	Number of Students Who Began The Program	Students Available for Graduation	Number of On- Time Graduates	On-Time Completion Rate	
2020	15	15	1	6.7%	
2021	0	0	0	0%	

	Student's Initials:	Date:	
Initial only after you have had	sufficient time to read and	d understand the ir	nformation.



Job Placement Rates (includes data for the two calendar years prior to reporting)

Calendar Year	Number of Students Who Began Program	Number of Graduates	Graduates Available for Employment	Graduates Employed in the Field	Placement Rate % Employed in the Field
2020	15	1	1	0	0%
2021	0	0	0	0	0%

You may obtain from the institution a list of the employment positions determined to be in the field for which a student received education and training. For undergraduate programs, this information is found within the academic catalog accessible at https://www.devry.edu/d/US Catalog.pdf. For graduate programs, this information is found within the academic catalog accessible at https://www.devry.edu/d/Keller_Catalog.pdf.

Gainfully Employed Categories (includes data for the two calendar years prior to reporting)

Part-Time vs. Full-Time Employment

Calendar Year	Graduates Employed in the Field 20-29 Hours per Week	Graduates Employed in the Field at Least 30 Hours Per Week	Total Graduates Employed in the Field
2020	0	0	0
2021	0	0	0

Single Position vs. Concurrent Aggregated Position

Calendar Year	Graduates Employed in the Field in a Single Position	Graduates Employed in the Field in Concurrent Aggregated Positions	Total Graduates Employed in the Field
2020	0	0	0
2021	0	0	0



Self-Employed / Freelance Positions

Calendar Year	Graduates Employed who are Self-Employed or Working Freelance	Total Graduates Employed in the Field		
2020	0	0		
2021	0	0		

Institutional Employment

Calendar Year	Graduates Employed in the Field who are Employed by the Institution, an Employer owned by the Institution, or an employer who Shares Ownership with the Institution.	Total Graduates Employed in the Field
2020	0	0
2021	0	0

	Student's Initials:	Date:	
--	---------------------	-------	--

Initial only after you have had sufficient time to read and understand the information.

License Examination Passage Rates (includes data for the two calendar years prior to reporting)

This program does not prepare students for a state licensure examination or this information is not available.

Calendar Year	Number of Graduates	Number of Students Taking Exam	Number Who Passed Exam	Number Who Failed Exam	Passage Rate
2020	n/a	n/a	n/a	n/a	n/a
2021	n/a	n/a	n/a	n/a	n/a

				Student	t's Initia	ls:			Date	:		
 _	_	_	_		_		_	_	_			_

Initial only after you have had sufficient time to read and understand the information.



Salary and Wage Information (includes data for the two calendar years prior to reporting)

Annual Salary and Wages Reported for Graduates Employed in the Field

Calendar Year	Graduates Available for Employment	Graduates Employed in Field
2020	1	0
2021	0	0

Calendar Year	\$20,001 - \$25,000	\$25,001 - \$30,000	\$30,001 - \$35,000	\$35,001 - \$40,000	\$40,001 - \$45,000	\$45,001 - \$50,000	No Salary Information Reported
2020	0	0	0	0	0	0	1
2021	0	0	0	0	0	0	0

A list of sources used to substantiate salary disclosures is available from the school. To obtain this information, please contact a local student support advisor.

Student's Initials:	Dat	e:
	<u> </u>	-

Initial only after you have had sufficient time to read and understand the information.

Cost of Educational Program

Total charges for the program for students completing on time in 2020: \$34,104 Total charges may be higher for students that do not complete on time.

Total charges for the program for students completing on time in 2021: \$34,104 Total charges may be higher for students that do not complete on time.

Initial only after you have had sufficient time to read and understand the information.

Page 4 of 9 Published: 12/1/2022



Federal Student Loan Debt

Calendar Year(s)	Most recent three year cohort default rate, as reported by the United States Department of Education.1	The percentage of enrolled students in 2020/21 receiving federal student loans to pay for this program.	The percentage of graduates in 2020/21 who took out federal student loans to pay for this program.	The average amount of federal student loan debt of 2020/21 graduates who took out federal student loans at this institution.
2020	8.6%	0%	0%	\$0
2021	2.3%	0%	0%	\$0

¹The percentage of students who defaulted on their federal student loans is called the Cohort Default Rate (CDR). It shows the percentage of this school's students who were more than 270 days (9 months) behind on their federal student loans within three years of when the first payment was due. This is the most recent CDR reported by the U.S. Department of Education.

Student's Initials:	 Date:
Student's Initials:	 Date:

Initial only after you have had sufficient time to read and understand the information.

Page 5 of 9 Published: 12/1/2022





This fact sheet is filed with the Bureau for Private Postsecondary Education. Regardless of any information you may have relating to completion rates, placement rates, starting salaries, or license exam passage rates, this fact sheet contains the information as calculated pursuant to state law.

Any questions a student may have regarding this fact sheet that have not been satisfactorily answered by the institution may be directed to the Bureau for Private Postsecondary Education at 1747 North Market, Suite 225, Sacramento, CA 95834, www.bppe.ca.gov, toll-free telephone number (888) 370-7589 or by fax (916) 263-1897.

School Performance Fact Sheet was reviewed and discussed with a school official prior to signing an enrollment agreement.				
Student's Name (print)				
Student's Signature				
Advisor's Signature	 			

My signature below certifies that I have read and understand this School Performance Fact Sheet. The



Definitions

- "Number of Students Who Began the Program" means the number of students who began a program who were scheduled to complete the program within 100% of the published program length within the reporting calendar year and excludes all students who cancelled during the cancellation period.
- "Students Available for Graduation" is the number of students who began the program minus the number of students who have died, been incarcerated, or been called to active military duty.
- "Number of On-time Graduates" is the number of students who completed the program within 100% of the published program length within the reporting calendar year.
- "On-time Completion Rate" is the number of on-time graduates divided by the number of students available for graduation.
- "150% Graduates" is the number of students who completed the program within 150% of the program length (includes on-time graduates).
- "150% Completion Rate" is the number of students who completed the program in the reported calendar year within 150% of the published program length, including on-time graduates, divided by the number of students available for graduation.
- "Graduates Available for Employment" means the number of graduates minus the number of graduates unavailable for employment.
- "Graduates Unavailable for Employment" means the graduates who, after graduation, die, become incarcerated, are called to active military duty, are international students that leave the United States or do not have a visa allowing employment in the United States, or are continuing their education in an accredited or bureau-approved postsecondary institution.
- "Graduates Employed in the Field" means graduates who beginning within six months after a student completes the applicable educational program are gainfully employed, whose employment has been reported, and for whom the institution has documented verification of employment. For occupations for which the state requires passing an examination, the six month period begins after the announcement of the examination results for the first examination available after a student completes an applicable educational program.



- "Placement Rate Employed in the Field" is calculated by dividing the number of graduates gainfully employed in the field by the number of graduates available for employment.
- "Number of Graduates Taking Exam" is the number of graduates who took the first available exam in the reported calendar year.
- "First Available Exam Date" is the date for the first available exam after a student completed a program.
- "Passage Rate" is calculated by dividing the number of graduates who passed the exam by the number of graduates who took the reported licensing exam.
- "Number Who Passed First Available Exam" is the number of graduates who took and passed the first available licensing exam after completing the program.
- "Salary" is as reported by graduate or graduate's employer.
- "No Salary Information Reported" is the number of graduates for whom, after making reasonable attempts, the school was not able to obtain salary information.
- "n/a" indicates that information is not available because either the program is too new or the information is not applicable to the program.

Page 8 of 9 Published: 12/1/2022



STATE OF CALIFORNIA STUDENT'S RIGHT TO CANCEL

A signed and dated copy of right to cancel must be attached to the enrollment agreement/graduate registration form of every California resident enrolling at DeVry University.

The Bureau for Private Postsecondary Education (BPPE) requires a full refund will be made to any student who cancels the enrollment agreement and obtains a refund of charges paid through attendance at the first class session, or the seventh day after enrollment, whichever is later.

DeVry's California Buyer's Right to Cancel policy allows students to cancel their enrollment agreement at any time prior to midnight of the tenth business day after signing an enrollment agreement, or through attendance at the first class session, whichever is later, for a return of all monies paid. The application fee will be refunded within 10 business days. To cancel enrollment, submit a signed and dated notice stating the applicant no longer wishes to enroll with the applicant's name and address (required to process the cancellation) to:

By mail:

DeVry University 1200 East Diehl Road Naperville, IL 60563 Attn: Customer Service

By fax: 630-574-1968

By email: DVUApplicationCancellations@devry.edu

My signature below certifies that I have read and understand the information contained in the California Student's Right to Cancel and that I have received an exact copy.

Student's Name (print)	Student's Signature	Date	
Advisor's Signature	Date		

Page 9 of 9 Published: 12/1/2022



Bachelor of Science in Business Administration

4 years with full-time enrollment 15531 Ventura Blvd., Ste. 100 Encino, CA 91436 818-713-8111

www.devry.edu

SCHOOL PERFORMANCE FACT SHEET: Calendar years 2020 & 2021

On-Time Completion Rates (Graduation Rates) (includes data for the two calendar years prior to reporting)

Calendar Year	Number of Students Who Began The Program	Students Available for Graduation	Number of On- Time Graduates	On-Time Completion Rate
2020	58	58	16	27.6%
2021	2	2	2	100%

			Student's Initi	als:	Date:	
Initial only a	after you	u have had	sufficient time	e to read an	d understand	I the information.



Job Placement Rates (includes data for the two calendar years prior to reporting)

Calendar Year	Number of Students Who Began Program	Number of Graduates	Graduates Available for Employment	Graduates Employed in the Field	Placement Rate % Employed in the Field
2020	58	16	16	0	0%
2021	2	2	2	0	0%

You may obtain from the institution a list of the employment positions determined to be in the field for which a student received education and training. For undergraduate programs, this information is found within the academic catalog accessible at https://www.devry.edu/d/US Catalog.pdf. For graduate programs, this information is found within the academic catalog accessible at https://www.devry.edu/d/Keller_Catalog.pdf.

Gainfully Employed Categories (includes data for the two calendar years prior to reporting)

Part-Time vs. Full-Time Employment

Calendar Year	Graduates Employed in the Field 20-29 Hours per Week	Graduates Employed in the Field at Least 30 Hours Per Week	Total Graduates Employed in the Field
2020	0	0	0
2021	0	0	0

Single Position vs. Concurrent Aggregated Position

Calendar Year	Graduates Employed in the Field in a Single Position	Graduates Employed in the Field in Concurrent Aggregated Positions	Total Graduates Employed in the Field
2020	0	0	0
2021	0	0	0



Self-Employed / Freelance Positions

Calendar Year	Graduates Employed who are Self-Employed or Working Freelance	Total Graduates Employed in the Field
2020	0	0
2021	0	0

Institutional Employment

Calendar Year	Graduates Employed in the Field who are Employed by the Institution, an Employer owned by the Institution, or an employer who Shares Ownership with the Institution.	Total Graduates Employed in the Field
2020	0	0
2021	0	0

	Student's Initials:	Date:	
--	---------------------	-------	--

Initial only after you have had sufficient time to read and understand the information.

License Examination Passage Rates (includes data for the two calendar years prior to reporting)

This program does not prepare students for a state licensure examination or this information is not available.

Calendar Year	Number of Graduates	Number of Students Taking Exam	Number Who Passed Exam	Number Who Failed Exam	Passage Rate
2020	n/a	n/a	n/a	n/a	n/a
2021	n/a	n/a	n/a	n/a	n/a

				Student	t's Initia	ls:			Date	:		
 _	_	_	_		_		_	_	_			_

Initial only after you have had sufficient time to read and understand the information.



Salary and Wage Information (includes data for the two calendar years prior to reporting)

Annual Salary and Wages Reported for Graduates Employed in the Field

Calendar Year	Graduates Available for Employment	Graduates Employed in Field
2020	16	0
2021	2	0

Calendar Year	\$20,001 - \$25,000	\$25,001 - \$30,000	\$30,001 - \$35,000	\$35,001 - \$40,000	\$40,001 - \$45,000	\$45,001 - \$50,000	No Salary Information Reported
2020	0	0	0	0	0	0	16
2021	0	0	0	0	0	0	2

A list of sources used to substantiate salary disclosures is available from the school. To obtain this information, please contact a local student support advisor.

Student's Initials:	Date:	

Initial only after you have had sufficient time to read and understand the information.

Cost of Educational Program

Total charges for the program for students completing on time in 2020: \$68,806 Total charges may be higher for students that do not complete on time.

Total charges for the program for students completing on time in 2021: \$68,806 Total charges may be higher for students that do not complete on time.

Initial only after you have had sufficient time to read and understand the information.

Page 4 of 9 Published: 12/1/2022



Federal Student Loan Debt

Calendar Year(s)	Most recent three year cohort default rate, as reported by the United States Department of Education.1	The percentage of enrolled students in 2020/21 receiving federal student loans to pay for this program.	The percentage of graduates in 2020/21 who took out federal student loans to pay for this program.	The average amount of federal student loan debt of 2020/21 graduates who took out federal student loans at this institution.
2020	8.6%	6.9%	18.8%	\$33,048.57
2021	2.3%	50%	50%	\$250,180

¹The percentage of students who defaulted on their federal student loans is called the Cohort Default Rate (CDR). It shows the percentage of this school's students who were more than 270 days (9 months) behind on their federal student loans within three years of when the first payment was due. This is the most recent CDR reported by the U.S. Department of Education.

Student's Initials:	Date:
Student's initials.	Date

Initial only after you have had sufficient time to read and understand the information.

Page 5 of 9 Published: 12/1/2022





This fact sheet is filed with the Bureau for Private Postsecondary Education. Regardless of any information you may have relating to completion rates, placement rates, starting salaries, or license exam passage rates, this fact sheet contains the information as calculated pursuant to state law.

Any questions a student may have regarding this fact sheet that have not been satisfactorily answered by the institution may be directed to the Bureau for Private Postsecondary Education at 1747 North Market, Suite 225, Sacramento, CA 95834, www.bppe.ca.gov, toll-free telephone number (888) 370-7589 or by fax (916) 263-1897.

School Performance Fact Sheet was reviewe enrollment agreement.	d and discussed with a school official prior to signing an
Student's Name (print)	
Student's Signature	
Advisor's Signature	

My signature below certifies that I have read and understand this School Performance Fact Sheet. The



Definitions

- "Number of Students Who Began the Program" means the number of students who began a program who were scheduled to complete the program within 100% of the published program length within the reporting calendar year and excludes all students who cancelled during the cancellation period.
- "Students Available for Graduation" is the number of students who began the program minus the number of students who have died, been incarcerated, or been called to active military duty.
- "Number of On-time Graduates" is the number of students who completed the program within 100% of the published program length within the reporting calendar year.
- "On-time Completion Rate" is the number of on-time graduates divided by the number of students available for graduation.
- "150% Graduates" is the number of students who completed the program within 150% of the program length (includes on-time graduates).
- "150% Completion Rate" is the number of students who completed the program in the reported calendar year within 150% of the published program length, including on-time graduates, divided by the number of students available for graduation.
- "Graduates Available for Employment" means the number of graduates minus the number of graduates unavailable for employment.
- "Graduates Unavailable for Employment" means the graduates who, after graduation, die, become incarcerated, are called to active military duty, are international students that leave the United States or do not have a visa allowing employment in the United States, or are continuing their education in an accredited or bureau-approved postsecondary institution.
- "Graduates Employed in the Field" means graduates who beginning within six months after a student completes the applicable educational program are gainfully employed, whose employment has been reported, and for whom the institution has documented verification of employment. For occupations for which the state requires passing an examination, the six month period begins after the announcement of the examination results for the first examination available after a student completes an applicable educational program.



- "Placement Rate Employed in the Field" is calculated by dividing the number of graduates gainfully employed in the field by the number of graduates available for employment.
- "Number of Graduates Taking Exam" is the number of graduates who took the first available exam in the reported calendar year.
- "First Available Exam Date" is the date for the first available exam after a student completed a program.
- "Passage Rate" is calculated by dividing the number of graduates who passed the exam by the number of graduates who took the reported licensing exam.
- "Number Who Passed First Available Exam" is the number of graduates who took and passed the first available licensing exam after completing the program.
- "Salary" is as reported by graduate or graduate's employer.
- "No Salary Information Reported" is the number of graduates for whom, after making reasonable attempts, the school was not able to obtain salary information.
- "n/a" indicates that information is not available because either the program is too new or the information is not applicable to the program.

Page 8 of 9 Published: 12/1/2022



STATE OF CALIFORNIA STUDENT'S RIGHT TO CANCEL

A signed and dated copy of right to cancel must be attached to the enrollment agreement/graduate registration form of every California resident enrolling at DeVry University.

The Bureau for Private Postsecondary Education (BPPE) requires a full refund will be made to any student who cancels the enrollment agreement and obtains a refund of charges paid through attendance at the first class session, or the seventh day after enrollment, whichever is later.

DeVry's California Buyer's Right to Cancel policy allows students to cancel their enrollment agreement at any time prior to midnight of the tenth business day after signing an enrollment agreement, or through attendance at the first class session, whichever is later, for a return of all monies paid. The application fee will be refunded within 10 business days. To cancel enrollment, submit a signed and dated notice stating the applicant no longer wishes to enroll with the applicant's name and address (required to process the cancellation) to:

By mail:

DeVry University 1200 East Diehl Road Naperville, IL 60563 Attn: Customer Service

By fax: 630-574-1968

By email: DVUApplicationCancellations@devry.edu

My signature below certifies that I have read and understand the information contained in the California Student's Right to Cancel and that I have received an exact copy.

Student's Name (print)	Student's Signature	Date	
Advisor's Signature	Date		

Page 9 of 9 Published: 12/1/2022



Bachelor of Science in Healthcare Administration

4 years with full-time enrollment 15531 Ventura Blvd., Ste. 100 Encino, CA 91436 818-713-8111

www.devry.edu

SCHOOL PERFORMANCE FACT SHEET: Calendar years 2020 & 2021

On-Time Completion Rates (Graduation Rates) (includes data for the two calendar years prior to reporting)

Calendar Year	Number of Students Who Began The Program	Students Available for Graduation	Number of On- Time Graduates	On-Time Completion Rate
2020	7	7	1	14.3%
2021	2	2	2	100%

			Student's Ir	nitials:		_Date:		
Initial only	after y	ou have had	sufficient ti	me to rea	d and und	derstand	I the informa	tion.



Job Placement Rates (includes data for the two calendar years prior to reporting)

Calendar Year	Number of Students Who Began Program	Number of Graduates	Graduates Available for Employment	Graduates Employed in the Field	Placement Rate % Employed in the Field
2020	7	1	1	0	0%
2021	2	2	2	0	0%

You may obtain from the institution a list of the employment positions determined to be in the field for which a student received education and training. For undergraduate programs, this information is found within the academic catalog accessible at https://www.devry.edu/d/US. For graduate programs, this information is found within the academic catalog accessible at https://www.devry.edu/d/Keller_Catalog.pdf.

Gainfully Employed Categories (includes data for the two calendar years prior to reporting)

Part-Time vs. Full-Time Employment

Calendar Year	Graduates Employed in the Field 20-29 Hours per Week	Graduates Employed in the Field at Least 30 Hours Per Week	Total Graduates Employed in the Field
2020	0	0	0
2021	0	0	0

Single Position vs. Concurrent Aggregated Position

Calendar Year	Graduates Employed in the Field in a Single Position	Graduates Employed in the Field in Concurrent Aggregated Positions	Total Graduates Employed in the Field
2020	0	0	0
2021	0	0	0



Self-Employed / Freelance Positions

Calendar Year	Graduates Employed who are Self-Employed or Working Freelance	Total Graduates Employed in the Field		
2020	0	0		
2021	0	0		

Institutional Employment

Calendar Year	Graduates Employed in the Field who are Employed by the Institution, an Employer owned by the Institution, or an employer who Shares Ownership with the Institution.	Total Graduates Employed in the Field
2020	0	0
2021	0	0

	Student's Initials:	Date:	
--	---------------------	-------	--

Initial only after you have had sufficient time to read and understand the information.

License Examination Passage Rates (includes data for the two calendar years prior to reporting)

This program does not prepare students for a state licensure examination or this information is not available.

Calendar Year	Number of Graduates	Number of Students Taking Exam	Number Who Passed Exam	Number Who Failed Exam	Passage Rate
2020	n/a	n/a	n/a	n/a	n/a
2021	n/a	n/a	n/a	n/a	n/a

				Student	t's Initia	ls:			Date	:		
 _	_	_	_		_		_	_	_			_

Initial only after you have had sufficient time to read and understand the information.



Salary and Wage Information (includes data for the two calendar years prior to reporting)

Annual Salary and Wages Reported for Graduates Employed in the Field

Calendar Year	Graduates Available for Employment	Graduates Employed in Field
2020	1	0
2021	2	0

Calendar Year	\$20,001 - \$25,000	\$25,001 - \$30,000	\$30,001 - \$35,000	\$35,001 - \$40,000	\$40,001 - \$45,000	\$45,001 - \$50,000	No Salary Information Reported
2020	0	0	0	0	0	0	1
2021	0	0	0	0	0	0	2

A list of sources used to substantiate salary disclosures is available from the school. To obtain this information, please contact a local student support advisor.

Student's Initials:		Date:		

Initial only after you have had sufficient time to read and understand the information.

Cost of Educational Program

Total charges for the program for students completing on time in 2020: \$69,834 Total charges may be higher for students that do not complete on time.

Total charges for the program for students completing on time in 2021: \$69,834 Total charges may be higher for students that do not complete on time.

Initial only after you have had sufficient time to read and understand the information.

Page 4 of 9 Published: 12/1/2022



Federal Student Loan Debt

Calendar Year(s)	Most recent three year cohort default rate, as reported by the United States Department of Education.1	The percentage of enrolled students in 2020/21 receiving federal student loans to pay for this program.	The percentage of graduates in 2020/21 who took out federal student loans to pay for this program.	The average amount of federal student loan debt of 2020/21 graduates who took out federal student loans at this institution.
2020	8.6%	28.6%	100%	\$50,442
2021	2.3%	50%	50%	\$63,010

¹The percentage of students who defaulted on their federal student loans is called the Cohort Default Rate (CDR). It shows the percentage of this school's students who were more than 270 days (9 months) behind on their federal student loans within three years of when the first payment was due. This is the most recent CDR reported by the U.S. Department of Education.

Student's Initials: _	Date:

Initial only after you have had sufficient time to read and understand the information.

Page 5 of 9 Published: 12/1/2022





This fact sheet is filed with the Bureau for Private Postsecondary Education. Regardless of any information you may have relating to completion rates, placement rates, starting salaries, or license exam passage rates, this fact sheet contains the information as calculated pursuant to state law.

Any questions a student may have regarding this fact sheet that have not been satisfactorily answered by the institution may be directed to the Bureau for Private Postsecondary Education at 1747 North Market, Suite 225, Sacramento, CA 95834, www.bppe.ca.gov, toll-free telephone number (888) 370-7589 or by fax (916) 263-1897.

School Performance Fact Sheet was reviewed and discussed with a school official prior to signing an enrollment agreement.					
Student's Name (print)					
Student's Signature					
Advisor's Signature	 				

My signature below certifies that I have read and understand this School Performance Fact Sheet. The



Definitions

- "Number of Students Who Began the Program" means the number of students who began a program who were scheduled to complete the program within 100% of the published program length within the reporting calendar year and excludes all students who cancelled during the cancellation period.
- "Students Available for Graduation" is the number of students who began the program minus the number of students who have died, been incarcerated, or been called to active military duty.
- "Number of On-time Graduates" is the number of students who completed the program within 100% of the published program length within the reporting calendar year.
- "On-time Completion Rate" is the number of on-time graduates divided by the number of students available for graduation.
- "150% Graduates" is the number of students who completed the program within 150% of the program length (includes on-time graduates).
- "150% Completion Rate" is the number of students who completed the program in the reported calendar year within 150% of the published program length, including on-time graduates, divided by the number of students available for graduation.
- "Graduates Available for Employment" means the number of graduates minus the number of graduates unavailable for employment.
- "Graduates Unavailable for Employment" means the graduates who, after graduation, die, become incarcerated, are called to active military duty, are international students that leave the United States or do not have a visa allowing employment in the United States, or are continuing their education in an accredited or bureau-approved postsecondary institution.
- "Graduates Employed in the Field" means graduates who beginning within six months after a student completes the applicable educational program are gainfully employed, whose employment has been reported, and for whom the institution has documented verification of employment. For occupations for which the state requires passing an examination, the six month period begins after the announcement of the examination results for the first examination available after a student completes an applicable educational program.



- "Placement Rate Employed in the Field" is calculated by dividing the number of graduates gainfully employed in the field by the number of graduates available for employment.
- "Number of Graduates Taking Exam" is the number of graduates who took the first available exam in the reported calendar year.
- "First Available Exam Date" is the date for the first available exam after a student completed a program.
- "Passage Rate" is calculated by dividing the number of graduates who passed the exam by the number of graduates who took the reported licensing exam.
- "Number Who Passed First Available Exam" is the number of graduates who took and passed the first available licensing exam after completing the program.
- "Salary" is as reported by graduate or graduate's employer.
- "No Salary Information Reported" is the number of graduates for whom, after making reasonable attempts, the school was not able to obtain salary information.
- "n/a" indicates that information is not available because either the program is too new or the information is not applicable to the program.

Page 8 of 9 Published: 12/1/2022



STATE OF CALIFORNIA STUDENT'S RIGHT TO CANCEL

A signed and dated copy of right to cancel must be attached to the enrollment agreement/graduate registration form of every California resident enrolling at DeVry University.

The Bureau for Private Postsecondary Education (BPPE) requires a full refund will be made to any student who cancels the enrollment agreement and obtains a refund of charges paid through attendance at the first class session, or the seventh day after enrollment, whichever is later.

DeVry's California Buyer's Right to Cancel policy allows students to cancel their enrollment agreement at any time prior to midnight of the tenth business day after signing an enrollment agreement, or through attendance at the first class session, whichever is later, for a return of all monies paid. The application fee will be refunded within 10 business days. To cancel enrollment, submit a signed and dated notice stating the applicant no longer wishes to enroll with the applicant's name and address (required to process the cancellation) to:

By mail:

DeVry University 1200 East Diehl Road Naperville, IL 60563 Attn: Customer Service

By fax: 630-574-1968

By email: DVUApplicationCancellations@devry.edu

My signature below certifies that I have read and understand the information contained in the California Student's Right to Cancel and that I have received an exact copy.

Student's Name (print)	Student's Signature	Date	
Advisor's Signature	Date		

Page 9 of 9 Published: 12/1/2022



Bachelor of Science in Management 4 years with full-time enrollment 15531 Ventura Blvd., Ste. 100 Encino, CA 91436 818-713-8111

www.devry.edu

SCHOOL PERFORMANCE FACT SHEET: Calendar years 2020 & 2021

On-Time Completion Rates (Graduation Rates) (includes data for the two calendar years prior to reporting)

Calendar Year	Number of Students Who Began The Program	Students Available for Graduation	Number of On- Time Graduates	On-Time Completion Rate
2020	3	3	1	33.3%
2021	0	0	0	0%

		Student's Initials		Date:	
Initial only af	fter you have had	sufficient time to	read and	understand	I the information.



Job Placement Rates (includes data for the two calendar years prior to reporting)

Calendar Year	Number of Students Who Began Program	Number of Graduates	Graduates Available for Employment	Graduates Employed in the Field	Placement Rate % Employed in the Field
2020	3	1	1	0	0%
2021	0	0	0	0	0%

You may obtain from the institution a list of the employment positions determined to be in the field for which a student received education and training. For undergraduate programs, this information is found within the academic catalog accessible at https://www.devry.edu/d/US. For graduate programs, this information is found within the academic catalog accessible at https://www.devry.edu/d/Keller_Catalog.pdf.

Gainfully Employed Categories (includes data for the two calendar years prior to reporting)

Part-Time vs. Full-Time Employment

Calendar Year	Graduates Employed in the Field 20-29 Hours per Week	Graduates Employed in the Field at Least 30 Hours Per Week	Total Graduates Employed in the Field
2020	0	0	0
2021	0	0	0

Single Position vs. Concurrent Aggregated Position

Calendar Year	Graduates Employed in the Field in a Single Position	Graduates Employed in the Field in Concurrent Aggregated Positions	Total Graduates Employed in the Field
2020	0	0	0
2021	0	0	0



Self-Employed / Freelance Positions

Calendar Year	Graduates Employed who are Self-Employed or Working Freelance	Total Graduates Employed in the Field
2020	0	0
2021	0	0

Institutional Employment

Calendar Year	Graduates Employed in the Field who are Employed by the Institution, an Employer owned by the Institution, or an employer who Shares Ownership with the Institution.	Total Graduates Employed in the Field
2020	0	0
2021	0	0

Stadent Similars. Date.	Student's Initials:	Date:	
-------------------------	---------------------	-------	--

Initial only after you have had sufficient time to read and understand the information.

License Examination Passage Rates (includes data for the two calendar years prior to reporting)

This program does not prepare students for a state licensure examination or this information is not available.

Calendar Year	Number of Graduates	Number of Students Taking Exam	Number Who Passed Exam	Number Who Failed Exam	Passage Rate
2020	n/a	n/a	n/a	n/a	n/a
2021	n/a	n/a	n/a	n/a	n/a

			Student's Initia	als:	Date:	
Initial only	after y	you have had	sufficient time	to read and	understand	the information.

, ,



Salary and Wage Information (includes data for the two calendar years prior to reporting)

Annual Salary and Wages Reported for Graduates Employed in the Field

Calendar Year	Graduates Available for Employment	Graduates Employed in Field
2020	1	0
2021	0	0

Calendar Year	\$20,001 - \$25,000	\$25,001 - \$30,000	\$30,001 - \$35,000	\$35,001 - \$40,000	\$40,001 - \$45,000	\$45,001 - \$50,000	No Salary Information Reported
2020	0	0	0	0	0	0	1
2021	0	0	0	0	0	0	0

A list of sources used to substantiate salary disclosures is available from the school. To obtain this information, please contact a local student support advisor.

Student's Initials:	Date:	

Initial only after you have had sufficient time to read and understand the information.

Cost of Educational Program

Total charges for the program for students completing on time in 2020: \$68,978 Total charges may be higher for students that do not complete on time.

Total charges for the program for students completing on time in 2021: \$68,978 Total charges may be higher for students that do not complete on time.

Initial only after you have had sufficient time to read and understand the information.

Page 4 of 9 Published: 12/1/2022



Federal Student Loan Debt

Calendar Year(s)	Most recent three year cohort default rate, as reported by the United States Department of Education.1	The percentage of enrolled students in 2020/21 receiving federal student loans to pay for this program.	The percentage of graduates in 2020/21 who took out federal student loans to pay for this program.	The average amount of federal student loan debt of 2020/21 graduates who took out federal student loans at this institution.
2020	8.6%	33.3%	100%	\$14,620
2021	2.3%	0%	0%	\$0

¹The percentage of students who defaulted on their federal student loans is called the Cohort Default Rate (CDR). It shows the percentage of this school's students who were more than 270 days (9 months) behind on their federal student loans within three years of when the first payment was due. This is the most recent CDR reported by the U.S. Department of Education.

Student's Initials: _	Date:

Initial only after you have had sufficient time to read and understand the information.

Page 5 of 9 Published: 12/1/2022





This fact sheet is filed with the Bureau for Private Postsecondary Education. Regardless of any information you may have relating to completion rates, placement rates, starting salaries, or license exam passage rates, this fact sheet contains the information as calculated pursuant to state law.

Any questions a student may have regarding this fact sheet that have not been satisfactorily answered by the institution may be directed to the Bureau for Private Postsecondary Education at 1747 North Market, Suite 225, Sacramento, CA 95834, www.bppe.ca.gov, toll-free telephone number (888) 370-7589 or by fax (916) 263-1897.

School Performance Fact Sheet was reviewe enrollment agreement.	d and discussed with a school official prior to signing an
Student's Name (print)	
Student's Signature	
Advisor's Signature	

My signature below certifies that I have read and understand this School Performance Fact Sheet. The



Definitions

- "Number of Students Who Began the Program" means the number of students who began a program who were scheduled to complete the program within 100% of the published program length within the reporting calendar year and excludes all students who cancelled during the cancellation period.
- "Students Available for Graduation" is the number of students who began the program minus the number of students who have died, been incarcerated, or been called to active military duty.
- "Number of On-time Graduates" is the number of students who completed the program within 100% of the published program length within the reporting calendar year.
- "On-time Completion Rate" is the number of on-time graduates divided by the number of students available for graduation.
- "150% Graduates" is the number of students who completed the program within 150% of the program length (includes on-time graduates).
- "150% Completion Rate" is the number of students who completed the program in the reported calendar year within 150% of the published program length, including on-time graduates, divided by the number of students available for graduation.
- "Graduates Available for Employment" means the number of graduates minus the number of graduates unavailable for employment.
- "Graduates Unavailable for Employment" means the graduates who, after graduation, die, become incarcerated, are called to active military duty, are international students that leave the United States or do not have a visa allowing employment in the United States, or are continuing their education in an accredited or bureau-approved postsecondary institution.
- "Graduates Employed in the Field" means graduates who beginning within six months after a student completes the applicable educational program are gainfully employed, whose employment has been reported, and for whom the institution has documented verification of employment. For occupations for which the state requires passing an examination, the six month period begins after the announcement of the examination results for the first examination available after a student completes an applicable educational program.



- "Placement Rate Employed in the Field" is calculated by dividing the number of graduates gainfully employed in the field by the number of graduates available for employment.
- "Number of Graduates Taking Exam" is the number of graduates who took the first available exam in the reported calendar year.
- "First Available Exam Date" is the date for the first available exam after a student completed a program.
- "Passage Rate" is calculated by dividing the number of graduates who passed the exam by the number of graduates who took the reported licensing exam.
- "Number Who Passed First Available Exam" is the number of graduates who took and passed the first available licensing exam after completing the program.
- "Salary" is as reported by graduate or graduate's employer.
- "No Salary Information Reported" is the number of graduates for whom, after making reasonable attempts, the school was not able to obtain salary information.
- "n/a" indicates that information is not available because either the program is too new or the information is not applicable to the program.

Page 8 of 9 Published: 12/1/2022



STATE OF CALIFORNIA STUDENT'S RIGHT TO CANCEL

A signed and dated copy of right to cancel must be attached to the enrollment agreement/graduate registration form of every California resident enrolling at DeVry University.

The Bureau for Private Postsecondary Education (BPPE) requires a full refund will be made to any student who cancels the enrollment agreement and obtains a refund of charges paid through attendance at the first class session, or the seventh day after enrollment, whichever is later.

DeVry's California Buyer's Right to Cancel policy allows students to cancel their enrollment agreement at any time prior to midnight of the tenth business day after signing an enrollment agreement, or through attendance at the first class session, whichever is later, for a return of all monies paid. The application fee will be refunded within 10 business days. To cancel enrollment, submit a signed and dated notice stating the applicant no longer wishes to enroll with the applicant's name and address (required to process the cancellation) to:

By mail:

DeVry University 1200 East Diehl Road Naperville, IL 60563 Attn: Customer Service

By fax: 630-574-1968

By email: DVUApplicationCancellations@devry.edu

My signature below certifies that I have read and understand the information contained in the California Student's Right to Cancel and that I have received an exact copy.

Student's Name (print)	Student's Signature	Date	
Advisor's Signature	Date		

Page 9 of 9 Published: 12/1/2022



Bachelor of Science in Technical Management

4 years with full-time enrollment 15531 Ventura Blvd., Ste. 100 Encino, CA 91436 818-713-8111

www.devry.edu

SCHOOL PERFORMANCE FACT SHEET: Calendar years 2020 & 2021

On-Time Completion Rates (Graduation Rates) (includes data for the two calendar years prior to reporting)

Calendar Year	Number of Students Who Began The Program	Students Available for Graduation	Number of On- Time Graduates	On-Time Completion Rate
2020	85	85	30	35.3%
2021	8	8	8	100%

			Student's Initia	ıls:	_Date:	
Initial only	after y	you have had	sufficient time	to read and un	derstand	the information.



Job Placement Rates (includes data for the two calendar years prior to reporting)

Calendar Year	Number of Students Who Began Program	Number of Graduates	Graduates Available for Employment	Graduates Employed in the Field	Placement Rate % Employed in the Field
2020	85	30	30	0	0%
2021	8	8	8	0	0%

You may obtain from the institution a list of the employment positions determined to be in the field for which a student received education and training. For undergraduate programs, this information is found within the academic catalog accessible at https://www.devry.edu/d/US Catalog.pdf. For graduate programs, this information is found within the academic catalog accessible at https://www.devry.edu/d/Keller_Catalog.pdf.

Gainfully Employed Categories (includes data for the two calendar years prior to reporting)

Part-Time vs. Full-Time Employment

Calendar Year	Graduates Employed in the Field 20-29 Hours per Week	Graduates Employed in the Field at Least 30 Hours Per Week	Total Graduates Employed in the Field
2020	0	0	0
2021	0	0	0

Single Position vs. Concurrent Aggregated Position

Calendar Year	Graduates Employed in the Field in a Single Position	Graduates Employed in the Field in Concurrent Aggregated Positions	Total Graduates Employed in the Field
2020	0	0	0
2021	0	0	0



Self-Employed / Freelance Positions

Calendar Year	Graduates Employed who are Self-Employed or Working Freelance	Total Graduates Employed in the Field
2020	0	0
2021	0	0

Institutional Employment

Calendar Year	Graduates Employed in the Field who are Employed by the Institution, an Employer owned by the Institution, or an employer who Shares Ownership with the Institution.	Total Graduates Employed in the Field
2020	0	0
2021	0	0

Stadent Similars. Date.	Student's Initials:	Date:	
-------------------------	---------------------	-------	--

Initial only after you have had sufficient time to read and understand the information.

License Examination Passage Rates (includes data for the two calendar years prior to reporting)

This program does not prepare students for a state licensure examination or this information is not available.

Calendar Year	Number of Graduates	Number of Students Taking Exam	Number Who Passed Exam	Number Who Failed Exam	Passage Rate
2020	n/a	n/a	n/a	n/a	n/a
2021	n/a	n/a	n/a	n/a	n/a

			Student's Initia	als:	Date:	
Initial only	after y	you have had	sufficient time	to read and	understand	the information.

, ,



Salary and Wage Information (includes data for the two calendar years prior to reporting)

Annual Salary and Wages Reported for Graduates Employed in the Field

Calendar Year	Graduates Available for Employment	Graduates Employed in Field
2020	30	0
2021	8	0

Calendar Year	\$20,001 - \$25,000	\$25,001 - \$30,000	\$30,001 - \$35,000	\$35,001 - \$40,000	\$40,001 - \$45,000	\$45,001 - \$50,000	No Salary Information Reported
2020	0	0	0	0	0	0	30
2021	0	0	0	0	0	0	8

A list of sources used to substantiate salary disclosures is available from the school. To obtain this information, please contact a local student support advisor.

Student's Initials:	 ate:	

Initial only after you have had sufficient time to read and understand the information.

Cost of Educational Program

Total charges for the program for students completing on time in 2020: \$67,778 Total charges may be higher for students that do not complete on time.

Total charges for the program for students completing on time in 2021: \$67,778 Total charges may be higher for students that do not complete on time.

Initial only after you have had sufficient time to read and understand the information.

Page 4 of 9 Published: 12/1/2022



Federal Student Loan Debt

Calendar Year(s)	Most recent three year cohort default rate, as reported by the United States Department of Education.1	The percentage of enrolled students in 2020/21 receiving federal student loans to pay for this program.	The percentage of graduates in 2020/21 who took out federal student loans to pay for this program.	The average amount of federal student loan debt of 2020/21 graduates who took out federal student loans at this institution.
2020	8.6%	7.1%	20%	\$31,208.17
2021	2.3%	75%	75%	\$74,825.42

¹The percentage of students who defaulted on their federal student loans is called the Cohort Default Rate (CDR). It shows the percentage of this school's students who were more than 270 days (9 months) behind on their federal student loans within three years of when the first payment was due. This is the most recent CDR reported by the U.S. Department of Education.

Student's Initials:	Date:	
---------------------	-------	--

Initial only after you have had sufficient time to read and understand the information.

Page 5 of 9 Published: 12/1/2022





This fact sheet is filed with the Bureau for Private Postsecondary Education. Regardless of any information you may have relating to completion rates, placement rates, starting salaries, or license exam passage rates, this fact sheet contains the information as calculated pursuant to state law.

Any questions a student may have regarding this fact sheet that have not been satisfactorily answered by the institution may be directed to the Bureau for Private Postsecondary Education at 1747 North Market, Suite 225, Sacramento, CA 95834, www.bppe.ca.gov, toll-free telephone number (888) 370-7589 or by fax (916) 263-1897.

School Performance Fact Sheet was reviewed and discussed with a school official prior to signing a enrollment agreement.				
Student's Name (print)				
Student's Signature				
Advisor's Signature	 			

My signature below certifies that I have read and understand this School Performance Fact Sheet. The



Definitions

- "Number of Students Who Began the Program" means the number of students who began a program who were scheduled to complete the program within 100% of the published program length within the reporting calendar year and excludes all students who cancelled during the cancellation period.
- "Students Available for Graduation" is the number of students who began the program minus the number of students who have died, been incarcerated, or been called to active military duty.
- "Number of On-time Graduates" is the number of students who completed the program within 100% of the published program length within the reporting calendar year.
- "On-time Completion Rate" is the number of on-time graduates divided by the number of students available for graduation.
- "150% Graduates" is the number of students who completed the program within 150% of the program length (includes on-time graduates).
- "150% Completion Rate" is the number of students who completed the program in the reported calendar year within 150% of the published program length, including on-time graduates, divided by the number of students available for graduation.
- "Graduates Available for Employment" means the number of graduates minus the number of graduates unavailable for employment.
- "Graduates Unavailable for Employment" means the graduates who, after graduation, die, become incarcerated, are called to active military duty, are international students that leave the United States or do not have a visa allowing employment in the United States, or are continuing their education in an accredited or bureau-approved postsecondary institution.
- "Graduates Employed in the Field" means graduates who beginning within six months after a student completes the applicable educational program are gainfully employed, whose employment has been reported, and for whom the institution has documented verification of employment. For occupations for which the state requires passing an examination, the six month period begins after the announcement of the examination results for the first examination available after a student completes an applicable educational program.



- "Placement Rate Employed in the Field" is calculated by dividing the number of graduates gainfully employed in the field by the number of graduates available for employment.
- "Number of Graduates Taking Exam" is the number of graduates who took the first available exam in the reported calendar year.
- "First Available Exam Date" is the date for the first available exam after a student completed a program.
- "Passage Rate" is calculated by dividing the number of graduates who passed the exam by the number of graduates who took the reported licensing exam.
- "Number Who Passed First Available Exam" is the number of graduates who took and passed the first available licensing exam after completing the program.
- "Salary" is as reported by graduate or graduate's employer.
- "No Salary Information Reported" is the number of graduates for whom, after making reasonable attempts, the school was not able to obtain salary information.
- "n/a" indicates that information is not available because either the program is too new or the information is not applicable to the program.

Page 8 of 9 Published: 12/1/2022



STATE OF CALIFORNIA STUDENT'S RIGHT TO CANCEL

A signed and dated copy of right to cancel must be attached to the enrollment agreement/graduate registration form of every California resident enrolling at DeVry University.

The Bureau for Private Postsecondary Education (BPPE) requires a full refund will be made to any student who cancels the enrollment agreement and obtains a refund of charges paid through attendance at the first class session, or the seventh day after enrollment, whichever is later.

DeVry's California Buyer's Right to Cancel policy allows students to cancel their enrollment agreement at any time prior to midnight of the tenth business day after signing an enrollment agreement, or through attendance at the first class session, whichever is later, for a return of all monies paid. The application fee will be refunded within 10 business days. To cancel enrollment, submit a signed and dated notice stating the applicant no longer wishes to enroll with the applicant's name and address (required to process the cancellation) to:

By mail:

DeVry University 1200 East Diehl Road Naperville, IL 60563 Attn: Customer Service

By fax: 630-574-1968

By email: DVUApplicationCancellations@devry.edu

My signature below certifies that I have read and understand the information contained in the California Student's Right to Cancel and that I have received an exact copy.

Student's Name (print)	Student's Signature	Date	
Advisor's Signature	Date		

Page 9 of 9 Published: 12/1/2022



Bachelor of Science in Computer Information Systems

4 years with full-time enrollment 15531 Ventura Blvd., Ste. 100 Encino, CA 91436 818-713-8111

www.devry.edu

SCHOOL PERFORMANCE FACT SHEET: Calendar years 2020 & 2021

On-Time Completion Rates (Graduation Rates) (includes data for the two calendar years prior to reporting)

Calendar Year	Number of Students Who Began The Program	Students Available for Graduation	Number of On- Time Graduates	On-Time Completion Rate
2020	19	17	2	11.8%
2021	2	2	2	100%

			Student's Initi	als:	Date:	
Initial only a	after you	u have had	sufficient time	e to read an	d understand	I the information.



Job Placement Rates (includes data for the two calendar years prior to reporting)

Calendar Year	Number of Students Who Began Program	Number of Graduates	Graduates Available for Employment	Graduates Employed in the Field	Placement Rate % Employed in the Field
2020	19	2	2	0	0%
2021	2	2	2	0	0%

You may obtain from the institution a list of the employment positions determined to be in the field for which a student received education and training. For undergraduate programs, this information is found within the academic catalog accessible at https://www.devry.edu/d/US. For graduate programs, this information is found within the academic catalog accessible at https://www.devry.edu/d/Keller_Catalog.pdf.

Gainfully Employed Categories (includes data for the two calendar years prior to reporting)

Part-Time vs. Full-Time Employment

Calendar Year	Graduates Employed in the Field 20-29 Hours per Week	Graduates Employed in the Field at Least 30 Hours Per Week	Total Graduates Employed in the Field
2020	0	0	0
2021	0	0	0

Single Position vs. Concurrent Aggregated Position

Calendar Year	Graduates Employed in the Field in a Single Position	Graduates Employed in the Field in Concurrent Aggregated Positions	Total Graduates Employed in the Field
2020	0	0	0
2021	0	0	0



Self-Employed / Freelance Positions

Calendar Year	Graduates Employed who are Self-Employed or Working Freelance	Total Graduates Employed in the Field
2020	0	0
2021	0	0

Institutional Employment

Calendar Year	Graduates Employed in the Field who are Employed by the Institution, an Employer owned by the Institution, or an employer who Shares Ownership with the Institution.	Total Graduates Employed in the Field
2020	0	0
2021	0	0

	Student's Initials:	Date:	
--	---------------------	-------	--

Initial only after you have had sufficient time to read and understand the information.

License Examination Passage Rates (includes data for the two calendar years prior to reporting)

This program does not prepare students for a state licensure examination or this information is not available.

Calendar Year	Number of Graduates	Number of Students Taking Exam	Number Who Passed Exam	Number Who Failed Exam	Passage Rate
2020	n/a	n/a	n/a	n/a	n/a
2021	n/a	n/a	n/a	n/a	n/a

				Student	t's Initia	ls:			Date	:		
 _	_	_	_		_		_	_	_			_

Initial only after you have had sufficient time to read and understand the information.



Salary and Wage Information (includes data for the two calendar years prior to reporting)

Annual Salary and Wages Reported for Graduates Employed in the Field

Calendar Year	Graduates Available for Employment	Graduates Employed in Field
2020	2	0
2021	2	0

Calendar Year	\$20,001 - \$25,000	\$25,001 - \$30,000	\$30,001 - \$35,000	\$35,001 - \$40,000	\$40,001 - \$45,000	\$45,001 - \$50,000	No Salary Information Reported
2020	0	0	0	0	0	0	2
2021	0	0	0	0	0	0	2

A list of sources used to substantiate salary disclosures is available from the school. To obtain this information, please contact a local student support advisor.

	Student's Initials:	Date:
Initial only after you have had	sufficient time to read and	I understand the information.
Cost of Educational Program		
Total charges for the program for students comp	eting on time in 2020: \$70,0	006

Total charges for the program for students completing on time in 2021: \$70,006 Total charges may be higher for students that do not complete on time.

Total charges may be higher for students that do not complete on time.

				St	tud	enť	's Ir	itial	s:			_Dat	e: _					
 _	_	_	_			_	_			_	_	_			_	_	_	

Initial only after you have had sufficient time to read and understand the information.

Page 4 of 9 Published: 12/1/2022



Federal Student Loan Debt

Calendar Year(s)	Most recent three year cohort default rate, as reported by the United States Department of Education.1	The percentage of enrolled students in 2020/21 receiving federal student loans to pay for this program.	The percentage of graduates in 2020/21 who took out federal student loans to pay for this program.	The average amount of federal student loan debt of 2020/21 graduates who took out federal student loans at this institution.
2020	8.6%	5.3%	50%	\$45,159
2021	2.3%	50%	50%	\$81,639

¹The percentage of students who defaulted on their federal student loans is called the Cohort Default Rate (CDR). It shows the percentage of this school's students who were more than 270 days (9 months) behind on their federal student loans within three years of when the first payment was due. This is the most recent CDR reported by the U.S. Department of Education.

Student's Initials: _	Date:

Initial only after you have had sufficient time to read and understand the information.

Page 5 of 9 Published: 12/1/2022





This fact sheet is filed with the Bureau for Private Postsecondary Education. Regardless of any information you may have relating to completion rates, placement rates, starting salaries, or license exam passage rates, this fact sheet contains the information as calculated pursuant to state law.

Any questions a student may have regarding this fact sheet that have not been satisfactorily answered by the institution may be directed to the Bureau for Private Postsecondary Education at 1747 North Market, Suite 225, Sacramento, CA 95834, www.bppe.ca.gov, toll-free telephone number (888) 370-7589 or by fax (916) 263-1897.

School Performance Fact Sheet was reviewe enrollment agreement.	d and discussed with a school official prior to signing an
Student's Name (print)	
Student's Signature	
Advisor's Signature	

My signature below certifies that I have read and understand this School Performance Fact Sheet. The



Definitions

- "Number of Students Who Began the Program" means the number of students who began a program who were scheduled to complete the program within 100% of the published program length within the reporting calendar year and excludes all students who cancelled during the cancellation period.
- "Students Available for Graduation" is the number of students who began the program minus the number of students who have died, been incarcerated, or been called to active military duty.
- "Number of On-time Graduates" is the number of students who completed the program within 100% of the published program length within the reporting calendar year.
- "On-time Completion Rate" is the number of on-time graduates divided by the number of students available for graduation.
- "150% Graduates" is the number of students who completed the program within 150% of the program length (includes on-time graduates).
- "150% Completion Rate" is the number of students who completed the program in the reported calendar year within 150% of the published program length, including on-time graduates, divided by the number of students available for graduation.
- "Graduates Available for Employment" means the number of graduates minus the number of graduates unavailable for employment.
- "Graduates Unavailable for Employment" means the graduates who, after graduation, die, become incarcerated, are called to active military duty, are international students that leave the United States or do not have a visa allowing employment in the United States, or are continuing their education in an accredited or bureau-approved postsecondary institution.
- "Graduates Employed in the Field" means graduates who beginning within six months after a student completes the applicable educational program are gainfully employed, whose employment has been reported, and for whom the institution has documented verification of employment. For occupations for which the state requires passing an examination, the six month period begins after the announcement of the examination results for the first examination available after a student completes an applicable educational program.



- "Placement Rate Employed in the Field" is calculated by dividing the number of graduates gainfully employed in the field by the number of graduates available for employment.
- "Number of Graduates Taking Exam" is the number of graduates who took the first available exam in the reported calendar year.
- "First Available Exam Date" is the date for the first available exam after a student completed a program.
- "Passage Rate" is calculated by dividing the number of graduates who passed the exam by the number of graduates who took the reported licensing exam.
- "Number Who Passed First Available Exam" is the number of graduates who took and passed the first available licensing exam after completing the program.
- "Salary" is as reported by graduate or graduate's employer.
- "No Salary Information Reported" is the number of graduates for whom, after making reasonable attempts, the school was not able to obtain salary information.
- "n/a" indicates that information is not available because either the program is too new or the information is not applicable to the program.

Page 8 of 9 Published: 12/1/2022



STATE OF CALIFORNIA STUDENT'S RIGHT TO CANCEL

A signed and dated copy of right to cancel must be attached to the enrollment agreement/graduate registration form of every California resident enrolling at DeVry University.

The Bureau for Private Postsecondary Education (BPPE) requires a full refund will be made to any student who cancels the enrollment agreement and obtains a refund of charges paid through attendance at the first class session, or the seventh day after enrollment, whichever is later.

DeVry's California Buyer's Right to Cancel policy allows students to cancel their enrollment agreement at any time prior to midnight of the tenth business day after signing an enrollment agreement, or through attendance at the first class session, whichever is later, for a return of all monies paid. The application fee will be refunded within 10 business days. To cancel enrollment, submit a signed and dated notice stating the applicant no longer wishes to enroll with the applicant's name and address (required to process the cancellation) to:

By mail:

DeVry University 1200 East Diehl Road Naperville, IL 60563 Attn: Customer Service


By fax: 630-574-1968

By email: DVUApplicationCancellations@devry.edu

My signature below certifies that I have read and understand the information contained in the California Student's Right to Cancel and that I have received an exact copy.

Student's Name (print)	Student's Signature	Date	
Advisor's Signature	Date		

Page 9 of 9 Published: 12/1/2022



Graduate Certificate in CPA Preparation

2.5 years with full-time enrollment 15531 Ventura Blvd., Ste. 100 Encino, CA 91436 818-713-8111

www.devry.edu

SCHOOL PERFORMANCE FACT SHEET: Calendar years 2020 & 2021

On-Time Completion Rates (Graduation Rates) (includes data for the two calendar years prior to reporting)

Calendar Year	Number of Students Who Began The Program	Students Available for Graduation	Number of On- Time Graduates	On-Time Completion Rate	
2020	1	1	0	0%	
2021	0	0	0	0%	

	Student's Initials:	_Date:
Initial only after you have had	sufficient time to read and une	derstand the information



Job Placement Rates (includes data for the two calendar years prior to reporting)

Calendar Year	Number of Students Who Began Program	Number of Graduates	Graduates Available for Employment	Graduates Employed in the Field	Placement Rate % Employed in the Field
2020	1	0	0	0	0%
2021	0	0	0	0	0%

You may obtain from the institution a list of the employment positions determined to be in the field for which a student received education and training. For undergraduate programs, this information is found within the academic catalog accessible at https://www.devry.edu/d/US. For graduate programs, this information is found within the academic catalog accessible at https://www.devry.edu/d/Keller_Catalog.pdf.

Gainfully Employed Categories (includes data for the two calendar years prior to reporting)

Part-Time vs. Full-Time Employment

Calendar Year	Graduates Employed in the Field 20-29 Hours per Week	Graduates Employed in the Field at Least 30 Hours Per Week	Total Graduates Employed in the Field
2020	0	0	0
2021	0	0	0

Single Position vs. Concurrent Aggregated Position

Calendar Year	Graduates Employed in the Field in a Single Position	Graduates Employed in the Field in Concurrent Aggregated Positions	Total Graduates Employed in the Field
2020	0	0	0
2021	0	0	0



Self-Employed / Freelance Positions

Calendar Year	Graduates Employed who are Self-Employed or Working Freelance	Total Graduates Employed in the Field		
2020	0	0		
2021	0	0		

Institutional Employment

Calendar Year	Graduates Employed in the Field who are Employed by the Institution, an Employer owned by the Institution, or an employer who Shares Ownership with the Institution.	Total Graduates Employed in the Field
2020	0	0
2021	0	0

	Student's Initials:	Date:	
--	---------------------	-------	--

Initial only after you have had sufficient time to read and understand the information.

License Examination Passage Rates (includes data for the two calendar years prior to reporting)

This program does not prepare students for a state licensure examination or this information is not available.

Calendar Year	Number of Graduates	Number of Students Taking Exam	Number Who Passed Exam	Number Who Failed Exam	Passage Rate
2020	n/a	n/a	n/a	n/a	n/a
2021	n/a	n/a	n/a	n/a	n/a

				Student	t's Initia	ls:			Date	:		
 _	_	_	_		_		_	_	_			_

Initial only after you have had sufficient time to read and understand the information.



Salary and Wage Information (includes data for the two calendar years prior to reporting)

Annual Salary and Wages Reported for Graduates Employed in the Field

Calendar Year	Graduates Available for Employment	Graduates Employed in Field
2020	0	0
2021	0	0

Calendar Year	\$20,001 - \$25,000	\$25,001 - \$30,000	\$30,001 - \$35,000	\$35,001 - \$40,000	\$40,001 - \$45,000	\$45,001 - \$50,000	No Salary Information Reported
2020	0	0	0	0	0	0	0
2021	0	0	0	0	0	0	0

A list of sources used to substantiate salary disclosures is available from the school. To obtain this information, please contact a local student support advisor.

	Student's Initials:	Date:
Initial only after you have	had sufficient time to read a	nd understand the information.
Cost of Educational Program		

Total charges for the program for students completing on time in 2020: \$24,410 Total charges may be higher for students that do not complete on time.

Total charges for the program for students completing on time in 2021: \$24,410 Total charges may be higher for students that do not complete on time.

Student's Initials:	_Date:

Initial only after you have had sufficient time to read and understand the information.

Page 4 of 9 Published: 12/1/2022



Federal Student Loan Debt

Calendar Year(s)	Most recent three year cohort default rate, as reported by the United States Department of Education.1	The percentage of enrolled students in 2020/21 receiving federal student loans to pay for this program.	The percentage of graduates in 2020/21 who took out federal student loans to pay for this program.	The average amount of federal student loan debt of 2020/21 graduates who took out federal student loans at this institution.
2020	8.6%	0%	0%	\$0
2021	2.3%	0%	0%	\$0

¹The percentage of students who defaulted on their federal student loans is called the Cohort Default Rate (CDR). It shows the percentage of this school's students who were more than 270 days (9 months) behind on their federal student loans within three years of when the first payment was due. This is the most recent CDR reported by the U.S. Department of Education.

Student's Initials:	Date:

Initial only after you have had sufficient time to read and understand the information.

Page 5 of 9 Published: 12/1/2022





This fact sheet is filed with the Bureau for Private Postsecondary Education. Regardless of any information you may have relating to completion rates, placement rates, starting salaries, or license exam passage rates, this fact sheet contains the information as calculated pursuant to state law.

Any questions a student may have regarding this fact sheet that have not been satisfactorily answered by the institution may be directed to the Bureau for Private Postsecondary Education at 1747 North Market, Suite 225, Sacramento, CA 95834, www.bppe.ca.gov, toll-free telephone number (888) 370-7589 or by fax (916) 263-1897.

School Performance Fact Sheet was reviewed and discussed with a school official prior to signing an enrollment agreement.				
Student's Name (print)				
Student's Signature				
Advisor's Signature	 			

My signature below certifies that I have read and understand this School Performance Fact Sheet. The



Definitions

- "Number of Students Who Began the Program" means the number of students who began a program who were scheduled to complete the program within 100% of the published program length within the reporting calendar year and excludes all students who cancelled during the cancellation period.
- "Students Available for Graduation" is the number of students who began the program minus the number of students who have died, been incarcerated, or been called to active military duty.
- "Number of On-time Graduates" is the number of students who completed the program within 100% of the published program length within the reporting calendar year.
- "On-time Completion Rate" is the number of on-time graduates divided by the number of students available for graduation.
- "150% Graduates" is the number of students who completed the program within 150% of the program length (includes on-time graduates).
- "150% Completion Rate" is the number of students who completed the program in the reported calendar year within 150% of the published program length, including on-time graduates, divided by the number of students available for graduation.
- "Graduates Available for Employment" means the number of graduates minus the number of graduates unavailable for employment.
- "Graduates Unavailable for Employment" means the graduates who, after graduation, die, become incarcerated, are called to active military duty, are international students that leave the United States or do not have a visa allowing employment in the United States, or are continuing their education in an accredited or bureau-approved postsecondary institution.
- "Graduates Employed in the Field" means graduates who beginning within six months after a student completes the applicable educational program are gainfully employed, whose employment has been reported, and for whom the institution has documented verification of employment. For occupations for which the state requires passing an examination, the six month period begins after the announcement of the examination results for the first examination available after a student completes an applicable educational program.



- "Placement Rate Employed in the Field" is calculated by dividing the number of graduates gainfully employed in the field by the number of graduates available for employment.
- "Number of Graduates Taking Exam" is the number of graduates who took the first available exam in the reported calendar year.
- "First Available Exam Date" is the date for the first available exam after a student completed a program.
- "Passage Rate" is calculated by dividing the number of graduates who passed the exam by the number of graduates who took the reported licensing exam.
- "Number Who Passed First Available Exam" is the number of graduates who took and passed the first available licensing exam after completing the program.
- "Salary" is as reported by graduate or graduate's employer.
- "No Salary Information Reported" is the number of graduates for whom, after making reasonable attempts, the school was not able to obtain salary information.
- "n/a" indicates that information is not available because either the program is too new or the information is not applicable to the program.

Page 8 of 9 Published: 12/1/2022



STATE OF CALIFORNIA STUDENT'S RIGHT TO CANCEL

A signed and dated copy of right to cancel must be attached to the enrollment agreement/graduate registration form of every California resident enrolling at DeVry University.

The Bureau for Private Postsecondary Education (BPPE) requires a full refund will be made to any student who cancels the enrollment agreement and obtains a refund of charges paid through attendance at the first class session, or the seventh day after enrollment, whichever is later.

DeVry's California Buyer's Right to Cancel policy allows students to cancel their enrollment agreement at any time prior to midnight of the tenth business day after signing an enrollment agreement, or through attendance at the first class session, whichever is later, for a return of all monies paid. The application fee will be refunded within 10 business days. To cancel enrollment, submit a signed and dated notice stating the applicant no longer wishes to enroll with the applicant's name and address (required to process the cancellation) to:

By mail:

DeVry University 1200 East Diehl Road Naperville, IL 60563 Attn: Customer Service

By fax: 630-574-1968

By email: DVUApplicationCancellations@devry.edu

My signature below certifies that I have read and understand the information contained in the California Student's Right to Cancel and that I have received an exact copy.

Student's Name (print)	Student's Signature	Date	
Advisor's Signature	Date		

Page 9 of 9 Published: 12/1/2022



Master of Accounting and Financial Management

3.5 years and 4 years with full-time enrollment 15531 Ventura Blvd., Ste. 100 Encino, CA 91436 818-713-8111

www.devry.edu

SCHOOL PERFORMANCE FACT SHEET: Calendar years 2020 & 2021

On-Time Completion Rates (Graduation Rates) (includes data for the two calendar years prior to reporting)

Calendar Year	Number of Students Who Began The Program	Students Available for Graduation	Number of On- Time Graduates	On-Time Completion Rate
2020	15	15	6	40%
2021	2	2	1	50%

			Student's Initial	s:	Date:	
Initial only	after	you have had	sufficient time t	o read and und	derstand	the information.



Job Placement Rates (includes data for the two calendar years prior to reporting)

Calendar Year	Number of Students Who Began Program	Number of Graduates	Graduates Available for Employment	Graduates Employed in the Field	Placement Rate % Employed in the Field
2020	15	6	6	0	0%
2021	2	1	1	0	0%

You may obtain from the institution a list of the employment positions determined to be in the field for which a student received education and training. For undergraduate programs, this information is found within the academic catalog accessible at https://www.devry.edu/d/US Catalog.pdf. For graduate programs, this information is found within the academic catalog accessible at https://www.devry.edu/d/Keller_Catalog.pdf.

Gainfully Employed Categories (includes data for the two calendar years prior to reporting)

Part-Time vs. Full-Time Employment

Calendar Year	Graduates Employed in the Field 20-29 Hours per Week	Graduates Employed in the Field at Least 30 Hours Per Week	Total Graduates Employed in the Field
2020	0	0	0
2021	0	0	0

Single Position vs. Concurrent Aggregated Position

Calendar Year	Graduates Employed in the Field in a Single Position	Graduates Employed in the Field in Concurrent Aggregated Positions	Total Graduates Employed in the Field
2020	0	0	0
2021	0	0	0



Self-Employed / Freelance Positions

Calendar Year	Graduates Employed who are Self-Employed or Working Freelance	Total Graduates Employed in the Field
2020	0	0
2021	0	0

Institutional Employment

Calendar Year	Graduates Employed in the Field who are Employed by the Institution, an Employer owned by the Institution, or an employer who Shares Ownership with the Institution.	Total Graduates Employed in the Field
2020	0	0
2021	0	0

	Student's Initials:	Date:	
--	---------------------	-------	--

Initial only after you have had sufficient time to read and understand the information.

License Examination Passage Rates (includes data for the two calendar years prior to reporting)

This program does not prepare students for a state licensure examination or this information is not available.

Calendar Year	Number of Graduates	Number of Students Taking Exam	Number Who Passed Exam	Number Who Failed Exam	Passage Rate
2020	n/a	n/a	n/a	n/a	n/a
2021	n/a	n/a	n/a	n/a	n/a

				Student	t's Initia	ls:			Date	:		
 _	_	_	_		_		_	_	_			_

Initial only after you have had sufficient time to read and understand the information.



Salary and Wage Information (includes data for the two calendar years prior to reporting)

Annual Salary and Wages Reported for Graduates Employed in the Field

Calendar Year	Graduates Available for Employment	Graduates Employed in Field
2020	6	0
2021	1	0

Calendar Year	\$20,001 - \$25,000	\$25,001 - \$30,000	\$30,001 - \$35,000	\$35,001 - \$40,000	\$40,001 - \$45,000	\$45,001 - \$50,000	No Salary Information Reported
2020	0	0	0	0	0	0	6
2021	0	0	0	0	0	0	1

A list of sources used to substantiate salary disclosures is available from the school. To obtain this information, please contact a local student support advisor.

Initial only after you have had sufficient time to read and understand the information.

Cost of Educational Program

Total charges for the program for students completing on time in 2020: \$31,694/\$31,994 Total charges may be higher for students that do not complete on time.

Total charges for the program for students completing on time in 2021: \$31,694/\$31,994 Total charges may be higher for students that do not complete on time.

Student's Initials:	Date:	

Initial only after you have had sufficient time to read and understand the information.

Page 4 of 9 Published: 12/1/2022



Federal Student Loan Debt

Calendar Year(s)	Most recent three year cohort default rate, as reported by the United States Department of Education.1	The percentage of enrolled students in 2020/21 receiving federal student loans to pay for this program.	The percentage of graduates in 2020/21 who took out federal student loans to pay for this program.	The average amount of federal student loan debt of 2020/21 graduates who took out federal student loans at this institution.
2020	8.6%	6.7%	16.7%	\$57,249
2021	2.3%	100%	100%	\$105,227

¹The percentage of students who defaulted on their federal student loans is called the Cohort Default Rate (CDR). It shows the percentage of this school's students who were more than 270 days (9 months) behind on their federal student loans within three years of when the first payment was due. This is the most recent CDR reported by the U.S. Department of Education.

Initial only after you have had sufficient time to read and understand the information.

Page 5 of 9 Published: 12/1/2022





This fact sheet is filed with the Bureau for Private Postsecondary Education. Regardless of any information you may have relating to completion rates, placement rates, starting salaries, or license exam passage rates, this fact sheet contains the information as calculated pursuant to state law.

Any questions a student may have regarding this fact sheet that have not been satisfactorily answered by the institution may be directed to the Bureau for Private Postsecondary Education at 1747 North Market, Suite 225, Sacramento, CA 95834, www.bppe.ca.gov, toll-free telephone number (888) 370-7589 or by fax (916) 263-1897.

School Performance Fact Sheet was reviewe enrollment agreement.	d and discussed with a school official prior to signing an
Student's Name (print)	
Student's Signature	
Advisor's Signature	

My signature below certifies that I have read and understand this School Performance Fact Sheet. The



Definitions

- "Number of Students Who Began the Program" means the number of students who began a program who were scheduled to complete the program within 100% of the published program length within the reporting calendar year and excludes all students who cancelled during the cancellation period.
- "Students Available for Graduation" is the number of students who began the program minus the number of students who have died, been incarcerated, or been called to active military duty.
- "Number of On-time Graduates" is the number of students who completed the program within 100% of the published program length within the reporting calendar year.
- "On-time Completion Rate" is the number of on-time graduates divided by the number of students available for graduation.
- "150% Graduates" is the number of students who completed the program within 150% of the program length (includes on-time graduates).
- "150% Completion Rate" is the number of students who completed the program in the reported calendar year within 150% of the published program length, including on-time graduates, divided by the number of students available for graduation.
- "Graduates Available for Employment" means the number of graduates minus the number of graduates unavailable for employment.
- "Graduates Unavailable for Employment" means the graduates who, after graduation, die, become incarcerated, are called to active military duty, are international students that leave the United States or do not have a visa allowing employment in the United States, or are continuing their education in an accredited or bureau-approved postsecondary institution.
- "Graduates Employed in the Field" means graduates who beginning within six months after a student completes the applicable educational program are gainfully employed, whose employment has been reported, and for whom the institution has documented verification of employment. For occupations for which the state requires passing an examination, the six month period begins after the announcement of the examination results for the first examination available after a student completes an applicable educational program.



- "Placement Rate Employed in the Field" is calculated by dividing the number of graduates gainfully employed in the field by the number of graduates available for employment.
- "Number of Graduates Taking Exam" is the number of graduates who took the first available exam in the reported calendar year.
- "First Available Exam Date" is the date for the first available exam after a student completed a program.
- "Passage Rate" is calculated by dividing the number of graduates who passed the exam by the number of graduates who took the reported licensing exam.
- "Number Who Passed First Available Exam" is the number of graduates who took and passed the first available licensing exam after completing the program.
- "Salary" is as reported by graduate or graduate's employer.
- "No Salary Information Reported" is the number of graduates for whom, after making reasonable attempts, the school was not able to obtain salary information.
- "n/a" indicates that information is not available because either the program is too new or the information is not applicable to the program.

Page 8 of 9 Published: 12/1/2022



STATE OF CALIFORNIA STUDENT'S RIGHT TO CANCEL

A signed and dated copy of right to cancel must be attached to the enrollment agreement/graduate registration form of every California resident enrolling at DeVry University.

The Bureau for Private Postsecondary Education (BPPE) requires a full refund will be made to any student who cancels the enrollment agreement and obtains a refund of charges paid through attendance at the first class session, or the seventh day after enrollment, whichever is later.

DeVry's California Buyer's Right to Cancel policy allows students to cancel their enrollment agreement at any time prior to midnight of the tenth business day after signing an enrollment agreement, or through attendance at the first class session, whichever is later, for a return of all monies paid. The application fee will be refunded within 10 business days. To cancel enrollment, submit a signed and dated notice stating the applicant no longer wishes to enroll with the applicant's name and address (required to process the cancellation) to:

By mail:

DeVry University 1200 East Diehl Road Naperville, IL 60563 Attn: Customer Service

By fax: 630-574-1968

By email: DVUApplicationCancellations@devry.edu

My signature below certifies that I have read and understand the information contained in the California Student's Right to Cancel and that I have received an exact copy.

Student's Name (print)	Student's Signature	Date	
Advisor's Signature	Date		

Page 9 of 9 Published: 12/1/2022



Master of Business Administration

4 years with full-time enrollment 15531 Ventura Blvd., Ste. 100 Encino, CA 91436 818-713-8111

www.devry.edu

SCHOOL PERFORMANCE FACT SHEET: Calendar years 2020 & 2021

On-Time Completion Rates (Graduation Rates) (includes data for the two calendar years prior to reporting)

Calendar Year	Number of Students Who Began The Program	Students Available for Graduation	Number of On- Time Graduates	On-Time Completion Rate
2020	83	83	45	54.2%
2021	5	5	5	100%

		Student's Initials:	Date:	
Initial only a	after you have ha	ad sufficient time to	read and understan	d the information.



Job Placement Rates (includes data for the two calendar years prior to reporting)

Calendar Year	Number of Students Who Began Program	Number of Graduates	Graduates Available for Employment	Graduates Employed in the Field	Placement Rate % Employed in the Field
2020	83	45	45	0	0%
2021	5	5	5	0	0%

You may obtain from the institution a list of the employment positions determined to be in the field for which a student received education and training. For undergraduate programs, this information is found within the academic catalog accessible at https://www.devry.edu/d/US. For graduate programs, this information is found within the academic catalog accessible at https://www.devry.edu/d/Keller_Catalog.pdf.

Gainfully Employed Categories (includes data for the two calendar years prior to reporting)

Part-Time vs. Full-Time Employment

Calendar Year	Graduates Employed in the Field 20-29 Hours per Week	Graduates Employed in the Field at Least 30 Hours Per Week	Total Graduates Employed in the Field
2020	0	0	0
2021	0	0	0

Single Position vs. Concurrent Aggregated Position

Calendar Year	Graduates Employed in the Field in a Single Position	Graduates Employed in the Field in Concurrent Aggregated Positions	Total Graduates Employed in the Field
2020	0	0	0
2021	0	0	0



Self-Employed / Freelance Positions

Calendar Year	Graduates Employed who are Self-Employed or Working Freelance	Total Graduates Employed in the Field
2020	0	0
2021	0	0

Institutional Employment

Calendar Year	Graduates Employed in the Field who are Employed by the Institution, an Employer owned by the Institution, or an employer who Shares Ownership with the Institution.	Total Graduates Employed in the Field
2020	0	0
2021	0	0

Stadent Similars. Date.	Student's Initials:	Date:	
-------------------------	---------------------	-------	--

Initial only after you have had sufficient time to read and understand the information.

License Examination Passage Rates (includes data for the two calendar years prior to reporting)

This program does not prepare students for a state licensure examination or this information is not available.

Calendar Year	Number of Graduates	Number of Students Taking Exam	Number Who Passed Exam	Number Who Failed Exam	Passage Rate
2020	n/a	n/a	n/a	n/a	n/a
2021	n/a	n/a	n/a	n/a	n/a

			Student's Initia	als:	Date:	
Initial only	after y	you have had	sufficient time	to read and	understand	the information.

, ,



Salary and Wage Information (includes data for the two calendar years prior to reporting)

Annual Salary and Wages Reported for Graduates Employed in the Field

Calendar Year	Graduates Available for Employment	Graduates Employed in Field
2020	45	0
2021	5	0

Calendar Year	\$20,001 - \$25,000	\$25,001 - \$30,000	\$30,001 - \$35,000	\$35,001 - \$40,000	\$40,001 - \$45,000	\$45,001 - \$50,000	No Salary Information Reported
2020	0	0	0	0	0	0	45
2021	0	0	0	0	0	0	5

A list of sources used to substantiate salary disclosures is available from the school. To obtain this information, please contact a local student support advisor.

Student's Initials:	Date:	
_	<u> </u>	

Initial only after you have had sufficient time to read and understand the information.

Cost of Educational Program

Total charges for the program for students completing on time in 2020: \$31,994/\$39,278/\$46,562 Total charges may be higher for students that do not complete on time.

Total charges for the program for students completing on time in 2021: \$31,994/\$39,278/\$46,562 Total charges may be higher for students that do not complete on time.

Student's Initials:	Date:	
---------------------	-------	--

Initial only after you have had sufficient time to read and understand the information.

Page 4 of 9 Published: 12/1/2022



Federal Student Loan Debt

Calendar Year(s)	Most recent three year cohort default rate, as reported by the United States Department of Education.1	The percentage of enrolled students in 2020/21 receiving federal student loans to pay for this program.	The percentage of graduates in 2020/21 who took out federal student loans to pay for this program.	The average amount of federal student loan debt of 2020/21 graduates who took out federal student loans at this institution.
2020	8.6%	8.4%	13.3%	\$44,669.80
2021	2.3%	0%	0%	\$0

¹The percentage of students who defaulted on their federal student loans is called the Cohort Default Rate (CDR). It shows the percentage of this school's students who were more than 270 days (9 months) behind on their federal student loans within three years of when the first payment was due. This is the most recent CDR reported by the U.S. Department of Education.

Student's Initials:	Date:

Initial only after you have had sufficient time to read and understand the information.

Page 5 of 9 Published: 12/1/2022





This fact sheet is filed with the Bureau for Private Postsecondary Education. Regardless of any information you may have relating to completion rates, placement rates, starting salaries, or license exam passage rates, this fact sheet contains the information as calculated pursuant to state law.

Any questions a student may have regarding this fact sheet that have not been satisfactorily answered by the institution may be directed to the Bureau for Private Postsecondary Education at 1747 North Market, Suite 225, Sacramento, CA 95834, www.bppe.ca.gov, toll-free telephone number (888) 370-7589 or by fax (916) 263-1897.

School Performance Fact Sheet was reviewed and discussed with a school official prior to signing an enrollment agreement.				
Student's Name (print)				
Student's Signature				
Advisor's Signature	 			

My signature below certifies that I have read and understand this School Performance Fact Sheet. The



Definitions

- "Number of Students Who Began the Program" means the number of students who began a program who were scheduled to complete the program within 100% of the published program length within the reporting calendar year and excludes all students who cancelled during the cancellation period.
- "Students Available for Graduation" is the number of students who began the program minus the number of students who have died, been incarcerated, or been called to active military duty.
- "Number of On-time Graduates" is the number of students who completed the program within 100% of the published program length within the reporting calendar year.
- "On-time Completion Rate" is the number of on-time graduates divided by the number of students available for graduation.
- "150% Graduates" is the number of students who completed the program within 150% of the program length (includes on-time graduates).
- "150% Completion Rate" is the number of students who completed the program in the reported calendar year within 150% of the published program length, including on-time graduates, divided by the number of students available for graduation.
- "Graduates Available for Employment" means the number of graduates minus the number of graduates unavailable for employment.
- "Graduates Unavailable for Employment" means the graduates who, after graduation, die, become incarcerated, are called to active military duty, are international students that leave the United States or do not have a visa allowing employment in the United States, or are continuing their education in an accredited or bureau-approved postsecondary institution.
- "Graduates Employed in the Field" means graduates who beginning within six months after a student completes the applicable educational program are gainfully employed, whose employment has been reported, and for whom the institution has documented verification of employment. For occupations for which the state requires passing an examination, the six month period begins after the announcement of the examination results for the first examination available after a student completes an applicable educational program.



- "Placement Rate Employed in the Field" is calculated by dividing the number of graduates gainfully employed in the field by the number of graduates available for employment.
- "Number of Graduates Taking Exam" is the number of graduates who took the first available exam in the reported calendar year.
- "First Available Exam Date" is the date for the first available exam after a student completed a program.
- "Passage Rate" is calculated by dividing the number of graduates who passed the exam by the number of graduates who took the reported licensing exam.
- "Number Who Passed First Available Exam" is the number of graduates who took and passed the first available licensing exam after completing the program.
- "Salary" is as reported by graduate or graduate's employer.
- "No Salary Information Reported" is the number of graduates for whom, after making reasonable attempts, the school was not able to obtain salary information.
- "n/a" indicates that information is not available because either the program is too new or the information is not applicable to the program.

Page 8 of 9 Published: 12/1/2022



STATE OF CALIFORNIA STUDENT'S RIGHT TO CANCEL

A signed and dated copy of right to cancel must be attached to the enrollment agreement/graduate registration form of every California resident enrolling at DeVry University.

The Bureau for Private Postsecondary Education (BPPE) requires a full refund will be made to any student who cancels the enrollment agreement and obtains a refund of charges paid through attendance at the first class session, or the seventh day after enrollment, whichever is later.

DeVry's California Buyer's Right to Cancel policy allows students to cancel their enrollment agreement at any time prior to midnight of the tenth business day after signing an enrollment agreement, or through attendance at the first class session, whichever is later, for a return of all monies paid. The application fee will be refunded within 10 business days. To cancel enrollment, submit a signed and dated notice stating the applicant no longer wishes to enroll with the applicant's name and address (required to process the cancellation) to:

By mail:

DeVry University 1200 East Diehl Road Naperville, IL 60563 Attn: Customer Service

By fax: 630-574-1968

By email: DVUApplicationCancellations@devry.edu

My signature below certifies that I have read and understand the information contained in the California Student's Right to Cancel and that I have received an exact copy.

Student's Name (print)	Student's Signature	Date	
Advisor's Signature	Date		

Page 9 of 9 Published: 12/1/2022



Master of Human Resource Management

3.5 years with full-time enrollment 15531 Ventura Blvd., Ste. 100 Encino, CA 91436 818-713-8111

www.devry.edu

SCHOOL PERFORMANCE FACT SHEET: Calendar years 2020 & 2021

On-Time Completion Rates (Graduation Rates) (includes data for the two calendar years prior to reporting)

Calendar Year	Number of Students Who Began The Program	Students Available for Graduation	Number of On- Time Graduates	On-Time Completion Rate
2020	6	6	5	83.3%
2021	1	1	1	100%

			Student's Ir	nitials:		_Date:		
Initial only	after y	ou have had	sufficient ti	me to rea	d and und	derstand	I the informa	tion.



Job Placement Rates (includes data for the two calendar years prior to reporting)

Calendar Year	Number of Students Who Began Program	Number of Graduates	Graduates Available for Employment	Graduates Employed in the Field	Placement Rate % Employed in the Field
2020	6	5	5	0	0%
2021	1	1	1	0	0%

You may obtain from the institution a list of the employment positions determined to be in the field for which a student received education and training. For undergraduate programs, this information is found within the academic catalog accessible at https://www.devry.edu/d/US Catalog.pdf. For graduate programs, this information is found within the academic catalog accessible at https://www.devry.edu/d/Keller_Catalog.pdf.

Gainfully Employed Categories (includes data for the two calendar years prior to reporting)

Part-Time vs. Full-Time Employment

Calendar Year	Graduates Employed in the Field 20-29 Hours per Week	Graduates Employed in the Field at Least 30 Hours Per Week	Total Graduates Employed in the Field
2020	0	0	0
2021	0	0	0

Single Position vs. Concurrent Aggregated Position

Calendar Year	Graduates Employed in the Field in a Single Position	Graduates Employed in the Field in Concurrent Aggregated Positions	Total Graduates Employed in the Field
2020	0	0	0
2021	0	0	0



Self-Employed / Freelance Positions

Calendar Year	Graduates Employed who are Self-Employed or Working Freelance	Total Graduates Employed in the Field
2020	0	0
2021	0	0

Institutional Employment

Calendar Year	Graduates Employed in the Field who are Employed by the Institution, an Employer owned by the Institution, or an employer who Shares Ownership with the Institution.	Total Graduates Employed in the Field
2020	0	0
2021	0	0

	Student's Initials:	Date:	
--	---------------------	-------	--

Initial only after you have had sufficient time to read and understand the information.

License Examination Passage Rates (includes data for the two calendar years prior to reporting)

This program does not prepare students for a state licensure examination or this information is not available.

Calendar Year	Number of Graduates	Number of Students Taking Exam	Number Who Passed Exam	Number Who Failed Exam	Passage Rate
2020	n/a	n/a	n/a	n/a	n/a
2021	n/a	n/a	n/a	n/a	n/a

				Student	t's Initia	ls:			Date	:		
 _	_	_	_		_		_	_	_			_

Initial only after you have had sufficient time to read and understand the information.



Salary and Wage Information (includes data for the two calendar years prior to reporting)

Annual Salary and Wages Reported for Graduates Employed in the Field

Calendar Year	Graduates Available for Employment	Graduates Employed in Field
2020	5	0
2021	1	0

Calendar Year	\$20,001 - \$25,000	\$25,001 - \$30,000	\$30,001 - \$35,000	\$35,001 - \$40,000	\$40,001 - \$45,000	\$45,001 - \$50,000	No Salary Information Reported
2020	0	0	0	0	0	0	5
2021	0	0	0	0	0	0	1

A list of sources used to substantiate salary disclosures is available from the school. To obtain this information, please contact a local student support advisor.

Student's Initials:	Date:	

Initial only after you have had sufficient time to read and understand the information.

Cost of Educational Program

Total charges for the program for students completing on time in 2020: \$31,994 Total charges may be higher for students that do not complete on time.

Total charges for the program for students completing on time in 2021: \$31,994 Total charges may be higher for students that do not complete on time.

Initial only after you have had sufficient time to read and understand the information.

Page 4 of 9 Published: 12/1/2022



Federal Student Loan Debt

Calendar Year(s)	Most recent three year cohort default rate, as reported by the United States Department of Education.1	The percentage of enrolled students in 2020/21 receiving federal student loans to pay for this program.	The percentage of graduates in 2020/21 who took out federal student loans to pay for this program.	The average amount of federal student loan debt of 2020/21 graduates who took out federal student loans at this institution.
2020	8.6%	33.3%	40%	\$60,692.50
2021	2.3%	100%	100%	\$29,565

¹The percentage of students who defaulted on their federal student loans is called the Cohort Default Rate (CDR). It shows the percentage of this school's students who were more than 270 days (9 months) behind on their federal student loans within three years of when the first payment was due. This is the most recent CDR reported by the U.S. Department of Education.

Student's Initials: _	Date:
-----------------------	-------

Initial only after you have had sufficient time to read and understand the information.

Page 5 of 9 Published: 12/1/2022





This fact sheet is filed with the Bureau for Private Postsecondary Education. Regardless of any information you may have relating to completion rates, placement rates, starting salaries, or license exam passage rates, this fact sheet contains the information as calculated pursuant to state law.

Any questions a student may have regarding this fact sheet that have not been satisfactorily answered by the institution may be directed to the Bureau for Private Postsecondary Education at 1747 North Market, Suite 225, Sacramento, CA 95834, www.bppe.ca.gov, toll-free telephone number (888) 370-7589 or by fax (916) 263-1897.

School Performance Fact Sheet was reviewe enrollment agreement.	d and discussed with a school official prior to signing an
Student's Name (print)	
Student's Signature	
Advisor's Signature	

My signature below certifies that I have read and understand this School Performance Fact Sheet. The



Definitions

- "Number of Students Who Began the Program" means the number of students who began a program who were scheduled to complete the program within 100% of the published program length within the reporting calendar year and excludes all students who cancelled during the cancellation period.
- "Students Available for Graduation" is the number of students who began the program minus the number of students who have died, been incarcerated, or been called to active military duty.
- "Number of On-time Graduates" is the number of students who completed the program within 100% of the published program length within the reporting calendar year.
- "On-time Completion Rate" is the number of on-time graduates divided by the number of students available for graduation.
- "150% Graduates" is the number of students who completed the program within 150% of the program length (includes on-time graduates).
- "150% Completion Rate" is the number of students who completed the program in the reported calendar year within 150% of the published program length, including on-time graduates, divided by the number of students available for graduation.
- "Graduates Available for Employment" means the number of graduates minus the number of graduates unavailable for employment.
- "Graduates Unavailable for Employment" means the graduates who, after graduation, die, become incarcerated, are called to active military duty, are international students that leave the United States or do not have a visa allowing employment in the United States, or are continuing their education in an accredited or bureau-approved postsecondary institution.
- "Graduates Employed in the Field" means graduates who beginning within six months after a student completes the applicable educational program are gainfully employed, whose employment has been reported, and for whom the institution has documented verification of employment. For occupations for which the state requires passing an examination, the six month period begins after the announcement of the examination results for the first examination available after a student completes an applicable educational program.



- "Placement Rate Employed in the Field" is calculated by dividing the number of graduates gainfully employed in the field by the number of graduates available for employment.
- "Number of Graduates Taking Exam" is the number of graduates who took the first available exam in the reported calendar year.
- "First Available Exam Date" is the date for the first available exam after a student completed a program.
- "Passage Rate" is calculated by dividing the number of graduates who passed the exam by the number of graduates who took the reported licensing exam.
- "Number Who Passed First Available Exam" is the number of graduates who took and passed the first available licensing exam after completing the program.
- "Salary" is as reported by graduate or graduate's employer.
- "No Salary Information Reported" is the number of graduates for whom, after making reasonable attempts, the school was not able to obtain salary information.
- "n/a" indicates that information is not available because either the program is too new or the information is not applicable to the program.

Page 8 of 9 Published: 12/1/2022



STATE OF CALIFORNIA STUDENT'S RIGHT TO CANCEL

A signed and dated copy of right to cancel must be attached to the enrollment agreement/graduate registration form of every California resident enrolling at DeVry University.

The Bureau for Private Postsecondary Education (BPPE) requires a full refund will be made to any student who cancels the enrollment agreement and obtains a refund of charges paid through attendance at the first class session, or the seventh day after enrollment, whichever is later.

DeVry's California Buyer's Right to Cancel policy allows students to cancel their enrollment agreement at any time prior to midnight of the tenth business day after signing an enrollment agreement, or through attendance at the first class session, whichever is later, for a return of all monies paid. The application fee will be refunded within 10 business days. To cancel enrollment, submit a signed and dated notice stating the applicant no longer wishes to enroll with the applicant's name and address (required to process the cancellation) to:

By mail:

DeVry University 1200 East Diehl Road Naperville, IL 60563 Attn: Customer Service

By fax: 630-574-1968

By email: DVUApplicationCancellations@devry.edu

My signature below certifies that I have read and understand the information contained in the California Student's Right to Cancel and that I have received an exact copy.

Student's Name (print)	Student's Signature	Date	
Advisor's Signature	Date		

Page 9 of 9 Published: 12/1/2022



Master of Information Systems Management

4 years with full-time enrollment 15531 Ventura Blvd., Ste. 100 Encino, CA 91436 818-713-8111

www.devry.edu

SCHOOL PERFORMANCE FACT SHEET: Calendar years 2020 & 2021

On-Time Completion Rates (Graduation Rates) (includes data for the two calendar years prior to reporting)

Calendar Year	Number of Students Who Began The Program	Students Available for Graduation	Number of On- Time Graduates	On-Time Completion Rate	
2020	5	5	3	60%	
2021	1	1	1	100%	

	Student's Initials:_	Date:	
Initial only afte	r you have had sufficient time to	read and understan	d the information.



Job Placement Rates (includes data for the two calendar years prior to reporting)

Calendar Year	Number of Students Who Began Program	Number of Graduates	Graduates Available for Employment	Graduates Employed in the Field	Placement Rate % Employed in the Field
2020	5	3	3	0	0%
2021	1	1	1	0	0%

You may obtain from the institution a list of the employment positions determined to be in the field for which a student received education and training. For undergraduate programs, this information is found within the academic catalog accessible at https://www.devry.edu/d/US. For graduate programs, this information is found within the academic catalog accessible at https://www.devry.edu/d/Keller_Catalog.pdf.

Gainfully Employed Categories (includes data for the two calendar years prior to reporting)

Part-Time vs. Full-Time Employment

Calendar Year	Graduates Employed in the Field 20-29 Hours per Week	Graduates Employed in the Field at Least 30 Hours Per Week	Total Graduates Employed in the Field
2020	0	0	0
2021	0	0	0

Single Position vs. Concurrent Aggregated Position

Calendar Year	Graduates Employed in the Field in a Single Position	Graduates Employed in the Field in Concurrent Aggregated Positions	Total Graduates Employed in the Field
2020	0	0	0
2021	0	0	0



Self-Employed / Freelance Positions

Calendar Year	Graduates Employed who are Self-Employed or Working Freelance	Total Graduates Employed in the Field		
2020	0	0		
2021	0	0		

Institutional Employment

Calendar Year	Graduates Employed in the Field who are Employed by the Institution, an Employer owned by the Institution, or an employer who Shares Ownership with the Institution.	Total Graduates Employed in the Field
2020	0	0
2021	0	0

	Student's Initials:	Date:	
--	---------------------	-------	--

Initial only after you have had sufficient time to read and understand the information.

License Examination Passage Rates (includes data for the two calendar years prior to reporting)

This program does not prepare students for a state licensure examination or this information is not available.

Calendar Year	Number of Graduates	Number of Students Taking Exam	Number Who Passed Exam	Number Who Failed Exam	Passage Rate
2020	n/a	n/a	n/a	n/a	n/a
2021	n/a	n/a	n/a	n/a	n/a

				Student	t's Initia	ls:			Date	:		
 _	_	_	_		_		_	_	_			_

Initial only after you have had sufficient time to read and understand the information.



Salary and Wage Information (includes data for the two calendar years prior to reporting)

Annual Salary and Wages Reported for Graduates Employed in the Field

Calendar Year	Graduates Available for Employment	Graduates Employed in Field
2020	3	0
2021	1	0

Calendar Year	\$20,001 - \$25,000	\$25,001 - \$30,000	\$30,001 - \$35,000	\$35,001 - \$40,000	\$40,001 - \$45,000	\$45,001 - \$50,000	No Salary Information Reported
2020	0	0	0	0	0	0	3
2021	0	0	0	0	0	0	1

A list of sources used to substantiate salary disclosures is available from the school. To obtain this information, please contact a local student support advisor.

Student's Initials:	 Date:	

Initial only after you have had sufficient time to read and understand the information.

Cost of Educational Program

Total charges for the program for students completing on time in 2020: \$36,850 Total charges may be higher for students that do not complete on time.

Total charges for the program for students completing on time in 2021: \$36,850 Total charges may be higher for students that do not complete on time.

Student's Initials:Date:	
--------------------------	--

Initial only after you have had sufficient time to read and understand the information.

Page 4 of 9 Published: 12/1/2022



Federal Student Loan Debt

Calendar Year(s)	Most recent three year cohort default rate, as reported by the United States Department of Education.1	The percentage of enrolled students in 2020/21 receiving federal student loans to pay for this program.	The percentage of graduates in 2020/21 who took out federal student loans to pay for this program.	The average amount of federal student loan debt of 2020/21 graduates who took out federal student loans at this institution.
2020	8.6%	20%	33.3%	\$52,541
2021	2.3%	0%	0%	\$0

¹The percentage of students who defaulted on their federal student loans is called the Cohort Default Rate (CDR). It shows the percentage of this school's students who were more than 270 days (9 months) behind on their federal student loans within three years of when the first payment was due. This is the most recent CDR reported by the U.S. Department of Education.

Student's Initials:	Date:
---------------------	-------

Initial only after you have had sufficient time to read and understand the information.

Page 5 of 9 Published: 12/1/2022





This fact sheet is filed with the Bureau for Private Postsecondary Education. Regardless of any information you may have relating to completion rates, placement rates, starting salaries, or license exam passage rates, this fact sheet contains the information as calculated pursuant to state law.

Any questions a student may have regarding this fact sheet that have not been satisfactorily answered by the institution may be directed to the Bureau for Private Postsecondary Education at 1747 North Market, Suite 225, Sacramento, CA 95834, www.bppe.ca.gov, toll-free telephone number (888) 370-7589 or by fax (916) 263-1897.

School Performance Fact Sheet was reviewed and discussed with a school official prior to signing an enrollment agreement.		
Student's Name (print)		
Student's Signature		
Advisor's Signature	 	

My signature below certifies that I have read and understand this School Performance Fact Sheet. The



Definitions

- "Number of Students Who Began the Program" means the number of students who began a program who were scheduled to complete the program within 100% of the published program length within the reporting calendar year and excludes all students who cancelled during the cancellation period.
- "Students Available for Graduation" is the number of students who began the program minus the number of students who have died, been incarcerated, or been called to active military duty.
- "Number of On-time Graduates" is the number of students who completed the program within 100% of the published program length within the reporting calendar year.
- "On-time Completion Rate" is the number of on-time graduates divided by the number of students available for graduation.
- "150% Graduates" is the number of students who completed the program within 150% of the program length (includes on-time graduates).
- "150% Completion Rate" is the number of students who completed the program in the reported calendar year within 150% of the published program length, including on-time graduates, divided by the number of students available for graduation.
- "Graduates Available for Employment" means the number of graduates minus the number of graduates unavailable for employment.
- "Graduates Unavailable for Employment" means the graduates who, after graduation, die, become incarcerated, are called to active military duty, are international students that leave the United States or do not have a visa allowing employment in the United States, or are continuing their education in an accredited or bureau-approved postsecondary institution.
- "Graduates Employed in the Field" means graduates who beginning within six months after a student completes the applicable educational program are gainfully employed, whose employment has been reported, and for whom the institution has documented verification of employment. For occupations for which the state requires passing an examination, the six month period begins after the announcement of the examination results for the first examination available after a student completes an applicable educational program.



- "Placement Rate Employed in the Field" is calculated by dividing the number of graduates gainfully employed in the field by the number of graduates available for employment.
- "Number of Graduates Taking Exam" is the number of graduates who took the first available exam in the reported calendar year.
- "First Available Exam Date" is the date for the first available exam after a student completed a program.
- "Passage Rate" is calculated by dividing the number of graduates who passed the exam by the number of graduates who took the reported licensing exam.
- "Number Who Passed First Available Exam" is the number of graduates who took and passed the first available licensing exam after completing the program.
- "Salary" is as reported by graduate or graduate's employer.
- "No Salary Information Reported" is the number of graduates for whom, after making reasonable attempts, the school was not able to obtain salary information.
- "n/a" indicates that information is not available because either the program is too new or the information is not applicable to the program.

Page 8 of 9 Published: 12/1/2022



STATE OF CALIFORNIA STUDENT'S RIGHT TO CANCEL

A signed and dated copy of right to cancel must be attached to the enrollment agreement/graduate registration form of every California resident enrolling at DeVry University.

The Bureau for Private Postsecondary Education (BPPE) requires a full refund will be made to any student who cancels the enrollment agreement and obtains a refund of charges paid through attendance at the first class session, or the seventh day after enrollment, whichever is later.

DeVry's California Buyer's Right to Cancel policy allows students to cancel their enrollment agreement at any time prior to midnight of the tenth business day after signing an enrollment agreement, or through attendance at the first class session, whichever is later, for a return of all monies paid. The application fee will be refunded within 10 business days. To cancel enrollment, submit a signed and dated notice stating the applicant no longer wishes to enroll with the applicant's name and address (required to process the cancellation) to:

By mail:

DeVry University 1200 East Diehl Road Naperville, IL 60563 Attn: Customer Service

By fax: 630-574-1968

By email: DVUApplicationCancellations@devry.edu

My signature below certifies that I have read and understand the information contained in the California Student's Right to Cancel and that I have received an exact copy.

Student's Name (print)	Student's Signature	Date	
Advisor's Signature	Date		

Page 9 of 9 Published: 12/1/2022



Master of Project Management

3.5 years with full-time enrollment 15531 Ventura Blvd., Ste. 100 Encino, CA 91436 818-713-8111

www.devry.edu

SCHOOL PERFORMANCE FACT SHEET: Calendar years 2020 & 2021

On-Time Completion Rates (Graduation Rates) (includes data for the two calendar years prior to reporting)

Calendar Year	Number of Students Who Began The Program	Students Available for Graduation	Number of On- Time Graduates	On-Time Completion Rate
2020	9	9	4	44.4%
2021	0	0	0	0%

	Student's Initials:	_Date:
Initial only after you have had	sufficient time to read and un	darstand the information



Job Placement Rates (includes data for the two calendar years prior to reporting)

Calendar Year	Number of Students Who Began Program	Number of Graduates	Graduates Available for Employment	Graduates Employed in the Field	Placement Rate % Employed in the Field
2020	9	4	4	0	0%
2021	0	0	0	0	0%

You may obtain from the institution a list of the employment positions determined to be in the field for which a student received education and training. For undergraduate programs, this information is found within the academic catalog accessible at https://www.devry.edu/d/US Catalog.pdf. For graduate programs, this information is found within the academic catalog accessible at https://www.devry.edu/d/Keller_Catalog.pdf.

Gainfully Employed Categories (includes data for the two calendar years prior to reporting)

Part-Time vs. Full-Time Employment

Calendar Year	Graduates Employed in the Field 20-29 Hours per Week	Graduates Employed in the Field at Least 30 Hours Per Week	Total Graduates Employed in the Field
2020	0	0	0
2021	0	0	0

Single Position vs. Concurrent Aggregated Position

Calendar Year	Graduates Employed in the Field in a Single Position	Graduates Employed in the Field in Concurrent Aggregated Positions	Total Graduates Employed in the Field
2020	0	0	0
2021	0	0	0



Self-Employed / Freelance Positions

Calendar Year	Graduates Employed who are Self-Employed or Working Freelance	Total Graduates Employed in the Field
2020	0	0
2021	0	0

Institutional Employment

Calendar Year	Graduates Employed in the Field who are Employed by the Institution, an Employer owned by the Institution, or an employer who Shares Ownership with the Institution.	Total Graduates Employed in the Field
2020	0	0
2021	0	0

	Student's Initials:	Date:	
--	---------------------	-------	--

Initial only after you have had sufficient time to read and understand the information.

License Examination Passage Rates (includes data for the two calendar years prior to reporting)

This program does not prepare students for a state licensure examination or this information is not available.

Calendar Year	Number of Graduates	Number of Students Taking Exam	Number Who Passed Exam	Number Who Failed Exam	Passage Rate
2020	n/a	n/a	n/a	n/a	n/a
2021	n/a	n/a	n/a	n/a	n/a

				Student	t's Initia	ls:			Date	:		
 _	_	_	_		_		_	_	_			_

Initial only after you have had sufficient time to read and understand the information.



Salary and Wage Information (includes data for the two calendar years prior to reporting)

Annual Salary and Wages Reported for Graduates Employed in the Field

Calendar Year	Graduates Available for Employment	Graduates Employed in Field
2020	4	0
2021	0	0

Calendar Year	\$20,001 - \$25,000	\$25,001 - \$30,000	\$30,001 - \$35,000	\$35,001 - \$40,000	\$40,001 - \$45,000	\$45,001 - \$50,000	No Salary Information Reported
2020	0	0	0	0	0	0	4
2021	0	0	0	0	0	0	0

A list of sources used to substantiate salary disclosures is available from the school. To obtain this information, please contact a local student support advisor.

Student's Initials:	Date:	
	•	

Initial only after you have had sufficient time to read and understand the information.

Cost of Educational Program

Total charges for the program for students completing on time in 2020: \$31,994 Total charges may be higher for students that do not complete on time.

Total charges for the program for students completing on time in 2021: \$31,994 Total charges may be higher for students that do not complete on time.

Initial only after you have had sufficient time to read and understand the information.

Page 4 of 9 Published: 12/1/2022



Federal Student Loan Debt

Calendar Year(s)	Most recent three year cohort default rate, as reported by the United States Department of Education.1	The percentage of enrolled students in 2020/21 receiving federal student loans to pay for this program.	The percentage of graduates in 2020/21 who took out federal student loans to pay for this program.	The average amount of federal student loan debt of 2020/21 graduates who took out federal student loans at this institution.
2020	8.6%	33.3%	75%	\$41,797.33
2021	2.3%	0%	0%	\$0

¹The percentage of students who defaulted on their federal student loans is called the Cohort Default Rate (CDR). It shows the percentage of this school's students who were more than 270 days (9 months) behind on their federal student loans within three years of when the first payment was due. This is the most recent CDR reported by the U.S. Department of Education.

Student's Initials:	 Date:
Student's Initials:	 Date:

Initial only after you have had sufficient time to read and understand the information.

Page 5 of 9 Published: 12/1/2022





This fact sheet is filed with the Bureau for Private Postsecondary Education. Regardless of any information you may have relating to completion rates, placement rates, starting salaries, or license exam passage rates, this fact sheet contains the information as calculated pursuant to state law.

Any questions a student may have regarding this fact sheet that have not been satisfactorily answered by the institution may be directed to the Bureau for Private Postsecondary Education at 1747 North Market, Suite 225, Sacramento, CA 95834, www.bppe.ca.gov, toll-free telephone number (888) 370-7589 or by fax (916) 263-1897.

School Performance Fact Sheet was reviewe enrollment agreement.	d and discussed with a school official prior to signing an
Student's Name (print)	
Student's Signature	
Advisor's Signature	

My signature below certifies that I have read and understand this School Performance Fact Sheet. The



Definitions

- "Number of Students Who Began the Program" means the number of students who began a program who were scheduled to complete the program within 100% of the published program length within the reporting calendar year and excludes all students who cancelled during the cancellation period.
- "Students Available for Graduation" is the number of students who began the program minus the number of students who have died, been incarcerated, or been called to active military duty.
- "Number of On-time Graduates" is the number of students who completed the program within 100% of the published program length within the reporting calendar year.
- "On-time Completion Rate" is the number of on-time graduates divided by the number of students available for graduation.
- "150% Graduates" is the number of students who completed the program within 150% of the program length (includes on-time graduates).
- "150% Completion Rate" is the number of students who completed the program in the reported calendar year within 150% of the published program length, including on-time graduates, divided by the number of students available for graduation.
- "Graduates Available for Employment" means the number of graduates minus the number of graduates unavailable for employment.
- "Graduates Unavailable for Employment" means the graduates who, after graduation, die, become incarcerated, are called to active military duty, are international students that leave the United States or do not have a visa allowing employment in the United States, or are continuing their education in an accredited or bureau-approved postsecondary institution.
- "Graduates Employed in the Field" means graduates who beginning within six months after a student completes the applicable educational program are gainfully employed, whose employment has been reported, and for whom the institution has documented verification of employment. For occupations for which the state requires passing an examination, the six month period begins after the announcement of the examination results for the first examination available after a student completes an applicable educational program.



- "Placement Rate Employed in the Field" is calculated by dividing the number of graduates gainfully employed in the field by the number of graduates available for employment.
- "Number of Graduates Taking Exam" is the number of graduates who took the first available exam in the reported calendar year.
- "First Available Exam Date" is the date for the first available exam after a student completed a program.
- "Passage Rate" is calculated by dividing the number of graduates who passed the exam by the number of graduates who took the reported licensing exam.
- "Number Who Passed First Available Exam" is the number of graduates who took and passed the first available licensing exam after completing the program.
- "Salary" is as reported by graduate or graduate's employer.
- "No Salary Information Reported" is the number of graduates for whom, after making reasonable attempts, the school was not able to obtain salary information.
- "n/a" indicates that information is not available because either the program is too new or the information is not applicable to the program.

Page 8 of 9 Published: 12/1/2022



STATE OF CALIFORNIA STUDENT'S RIGHT TO CANCEL

A signed and dated copy of right to cancel must be attached to the enrollment agreement/graduate registration form of every California resident enrolling at DeVry University.

The Bureau for Private Postsecondary Education (BPPE) requires a full refund will be made to any student who cancels the enrollment agreement and obtains a refund of charges paid through attendance at the first class session, or the seventh day after enrollment, whichever is later.

DeVry's California Buyer's Right to Cancel policy allows students to cancel their enrollment agreement at any time prior to midnight of the tenth business day after signing an enrollment agreement, or through attendance at the first class session, whichever is later, for a return of all monies paid. The application fee will be refunded within 10 business days. To cancel enrollment, submit a signed and dated notice stating the applicant no longer wishes to enroll with the applicant's name and address (required to process the cancellation) to:

By mail:

DeVry University 1200 East Diehl Road Naperville, IL 60563 Attn: Customer Service

By fax: 630-574-1968

By email: DVUApplicationCancellations@devry.edu

My signature below certifies that I have read and understand the information contained in the California Student's Right to Cancel and that I have received an exact copy.

Student's Name (print)	Student's Signature	Date	
Advisor's Signature	Date		

Page 9 of 9 Published: 12/1/2022



Aster of Science in Accounting
2.5 years with full-time enrollment
15531 Ventura Blvd., Ste. 100
Encino, CA 91436

818-713-8111

www.devry.edu

SCHOOL PERFORMANCE FACT SHEET: Calendar years 2020 & 2021

On-Time Completion Rates (Graduation Rates) (includes data for the two calendar years prior to reporting)

Calendar Year	Number of Students Who Began The Program	Students Available for Graduation	Number of On- Time Graduates	On-Time Completion Rate	
2020	2	2	2	100%	
2021	0	0	0	0%	

			Student's Initial	s:	Date:	
Initial only	after	you have had	sufficient time t	o read and und	derstand	the information.



Job Placement Rates (includes data for the two calendar years prior to reporting)

Calendar Year	Number of Students Who Began Program	Number of Graduates	Graduates Available for Employment	Graduates Employed in the Field	Placement Rate % Employed in the Field
2020	2	2	2	0	0%
2021	0	0	0	0	0%

You may obtain from the institution a list of the employment positions determined to be in the field for which a student received education and training. For undergraduate programs, this information is found within the academic catalog accessible at https://www.devry.edu/d/US. For graduate programs, this information is found within the academic catalog accessible at https://www.devry.edu/d/Keller Catalog.pdf.

Gainfully Employed Categories (includes data for the two calendar years prior to reporting)

Part-Time vs. Full-Time Employment

Calendar Year	Graduates Employed in the Field 20-29 Hours per Week	Graduates Employed in the Field at Least 30 Hours Per Week	Total Graduates Employed in the Field
2020	0	0	0
2021	0	0	0

Single Position vs. Concurrent Aggregated Position

Calendar Year	Graduates Employed in the Field in a Single Position	Graduates Employed in the Field in Concurrent Aggregated Positions	Total Graduates Employed in th Field	
2020	0	0	0	
2021	0	0	0	



Self-Employed / Freelance Positions

Calendar Year	Graduates Employed who are Self-Employed or Working Freelance	Total Graduates Employed in the Field		
2020	0	0		
2021	0	0		

Institutional Employment

Calendar Year	Graduates Employed in the Field who are Employed by the Institution, an Employer owned by the Institution, or an employer who Shares Ownership with the Institution.	Total Graduates Employed in the Field
2020	0	0
2021	0	0

	Student's Initials:	Date:	
--	---------------------	-------	--

Initial only after you have had sufficient time to read and understand the information.

License Examination Passage Rates (includes data for the two calendar years prior to reporting)

This program does not prepare students for a state licensure examination or this information is not available.

Calendar Year	Number of Graduates	Number of Students Taking Exam	Number Who Passed Exam	Number Who Failed Exam	Passage Rate
2020	n/a	n/a	n/a	n/a	n/a
2021	n/a	n/a	n/a	n/a	n/a

				Student	t's Initia	ls:			Date	:		
 _	_	_	_		_		_	_	_			_

Initial only after you have had sufficient time to read and understand the information.



Salary and Wage Information (includes data for the two calendar years prior to reporting)

Annual Salary and Wages Reported for Graduates Employed in the Field

Calendar Year	Graduates Available for Employment	Graduates Employed in Field
2020	2	0
2021	0	0

Calendar Year	\$20,001 - \$25,000	\$25,001 - \$30,000	\$30,001 - \$35,000	\$35,001 - \$40,000	\$40,001 - \$45,000	\$45,001 - \$50,000	No Salary Information Reported
2020	0	0	0	0	0	0	2
2021	0	0	0	0	0	0	0

A list of sources used to substantiate salary disclosures is available from the school. To obtain this information, please contact a local student support advisor.

Student's Initials:	Date:	

Initial only after you have had sufficient time to read and understand the information.

Cost of Educational Program

Total charges for the program for students completing on time in 2020: \$24,210 Total charges may be higher for students that do not complete on time.

Total charges for the program for students completing on time in 2021: \$24,410 Total charges may be higher for students that do not complete on time.

Initial only after you have had sufficient time to read and understand the information.

Page 4 of 9 Published: 12/1/2022



Federal Student Loan Debt

Calendar Year(s)	Most recent three year cohort default rate, as reported by the United States Department of Education.1	The percentage of enrolled students in 2020/21 receiving federal student loans to pay for this program.	The percentage of graduates in 2020/21 who took out federal student loans to pay for this program.	The average amount of federal student loan debt of 2020/21 graduates who took out federal student loans at this institution.
2020	8.6%	50%	50%	\$32,351
2021	2.3%	0%	0%	\$0

¹The percentage of students who defaulted on their federal student loans is called the Cohort Default Rate (CDR). It shows the percentage of this school's students who were more than 270 days (9 months) behind on their federal student loans within three years of when the first payment was due. This is the most recent CDR reported by the U.S. Department of Education.

Student's Initials: Date:	
---------------------------	--

Initial only after you have had sufficient time to read and understand the information.

Page 5 of 9 Published: 12/1/2022





This fact sheet is filed with the Bureau for Private Postsecondary Education. Regardless of any information you may have relating to completion rates, placement rates, starting salaries, or license exam passage rates, this fact sheet contains the information as calculated pursuant to state law.

Any questions a student may have regarding this fact sheet that have not been satisfactorily answered by the institution may be directed to the Bureau for Private Postsecondary Education at 1747 North Market, Suite 225, Sacramento, CA 95834, www.bppe.ca.gov, toll-free telephone number (888) 370-7589 or by fax (916) 263-1897.

School Performance Fact Sheet was reviewe enrollment agreement.	d and discussed with a school official prior to signing an
Student's Name (print)	
Student's Signature	 Date
Advisor's Signature	

My signature below certifies that I have read and understand this School Performance Fact Sheet. The



Definitions

- "Number of Students Who Began the Program" means the number of students who began a program who were scheduled to complete the program within 100% of the published program length within the reporting calendar year and excludes all students who cancelled during the cancellation period.
- "Students Available for Graduation" is the number of students who began the program minus the number of students who have died, been incarcerated, or been called to active military duty.
- "Number of On-time Graduates" is the number of students who completed the program within 100% of the published program length within the reporting calendar year.
- "On-time Completion Rate" is the number of on-time graduates divided by the number of students available for graduation.
- "150% Graduates" is the number of students who completed the program within 150% of the program length (includes on-time graduates).
- "150% Completion Rate" is the number of students who completed the program in the reported calendar year within 150% of the published program length, including on-time graduates, divided by the number of students available for graduation.
- "Graduates Available for Employment" means the number of graduates minus the number of graduates unavailable for employment.
- "Graduates Unavailable for Employment" means the graduates who, after graduation, die, become incarcerated, are called to active military duty, are international students that leave the United States or do not have a visa allowing employment in the United States, or are continuing their education in an accredited or bureau-approved postsecondary institution.
- "Graduates Employed in the Field" means graduates who beginning within six months after a student completes the applicable educational program are gainfully employed, whose employment has been reported, and for whom the institution has documented verification of employment. For occupations for which the state requires passing an examination, the six month period begins after the announcement of the examination results for the first examination available after a student completes an applicable educational program.



- "Placement Rate Employed in the Field" is calculated by dividing the number of graduates gainfully employed in the field by the number of graduates available for employment.
- "Number of Graduates Taking Exam" is the number of graduates who took the first available exam in the reported calendar year.
- "First Available Exam Date" is the date for the first available exam after a student completed a program.
- "Passage Rate" is calculated by dividing the number of graduates who passed the exam by the number of graduates who took the reported licensing exam.
- "Number Who Passed First Available Exam" is the number of graduates who took and passed the first available licensing exam after completing the program.
- "Salary" is as reported by graduate or graduate's employer.
- "No Salary Information Reported" is the number of graduates for whom, after making reasonable attempts, the school was not able to obtain salary information.
- "n/a" indicates that information is not available because either the program is too new or the information is not applicable to the program.

Page 8 of 9 Published: 12/1/2022



STATE OF CALIFORNIA STUDENT'S RIGHT TO CANCEL

A signed and dated copy of right to cancel must be attached to the enrollment agreement/graduate registration form of every California resident enrolling at DeVry University.

The Bureau for Private Postsecondary Education (BPPE) requires a full refund will be made to any student who cancels the enrollment agreement and obtains a refund of charges paid through attendance at the first class session, or the seventh day after enrollment, whichever is later.

DeVry's California Buyer's Right to Cancel policy allows students to cancel their enrollment agreement at any time prior to midnight of the tenth business day after signing an enrollment agreement, or through attendance at the first class session, whichever is later, for a return of all monies paid. The application fee will be refunded within 10 business days. To cancel enrollment, submit a signed and dated notice stating the applicant no longer wishes to enroll with the applicant's name and address (required to process the cancellation) to:

By mail:

DeVry University 1200 East Diehl Road Naperville, IL 60563 Attn: Customer Service

By fax: 630-574-1968

0

By email: DVUApplicationCancellations@devry.edu

My signature below certifies that I have read and understand the information contained in the California Student's Right to Cancel and that I have received an exact copy.

Student's Name (print)	Student's Signature	Date	
Advisor's Signature	Date		

Page 9 of 9 Published: 12/1/2022