SCHOOL PERFORMANCE FACT SHEET CALENDAR YEARS 2019 & 2020

Bachelor of Arts, International Policy 6 semesters

On-Time Completion Rates (Graduation Rates)

Includes data for the two calendar years prior to reporting.

Calendar	Number of Students	Students	Number of On-	On-Time
Year	Who Began the	Available for	Time	Completion Rate
	Program	Graduation	Graduates	
2019	11	11	4	36%
2020	3	3	3	100%

Student's Initials	:Date: _	
Initial only after y	ou have had suffi	icient time to read and understand the information.

Job Placement Rates (includes data for the two calendar years prior to reporting)

Calendar	Number of	Number of	Graduates	Graduates	Placement Rate %
Year	Students	Graduates	Available for	Employed in the	•
	Who		Employment	Field	Field
	Began				
	Program				
2019	11	5	5	0	0
2020	3	3	3	0	0

You may obtain from the institution a list of the employment positions determined to be in the field for which a student received education and training by contacting your academic advisor or a campus staff member.

Gainfully Employed Categories (includes data for the two calendar years prior to reporting)

Part-Time vs. Full-Time Employment

Calendar Year	Graduate Employed in the Field 20-29 Hours Per Week	Graduates Employed in the Field at Least 30 Hours Per Week	Total Graduates Employed in the Field
2019	0	0	0
2020	0	0	0

Single Position vs. Concurrent Aggregated Position

Calendar Ye	Graduates Employed in the Field in a Single Position	Graduates Employed in the Field in Concurrent Aggregated Positions	Total Graduates Employed in the Field
2019	0	0	0
2020	0	0	0

b
u Self-Employed / Freelance Position

Calendar Year	Graduates Employed who are Self-	Total Graduates
	Employed or Working Freelance	Employed in the Field
2019	0	0
2020	0	0

Institutional Employment

Calendar Year	Graduates Employed in the Field who are Employed by the Institution, an Employer Owned by the Institution, or an Employer who Shares Ownership with the Institution.	Total Graduates Employed in the Field
2019	0	0
2020	0	0

Student's Initials:	Date:	
Initial only after ve	ou have had sufficient time to re	ead and understand the information.

License Examination Passage Rates (includes data for the two calendar years prior to reporting)

Calendar	Number of	Number of	Number Who	Number Who	Passage
Year	Graduates in Calendar Year	Graduates Taking Exam	Passed First Available Exam	Failed First Available Exam	Rate
2019	0	0	0	0	N/A
2020	0	0	0	0	N/A

Licensure examination passage data is not available from the state agency administering the examination. We are unable to collect date from # graduates.

Student's Initials:	Date:	
Initial only after y	ou have had sufficier	nt time to read and understand the information

Salary and Wage Information (includes data for the two calendar years prior to reporting)

Annual salary and wages reported for graduates employed in the field.

	, , ,						
Calendar	Graduates	Graduates	\$20,001	\$35,001	\$40,001	\$45,001	No Salary
Year	Available for	Employed in	-	-	-	-	Information
	Employment	Field	\$25,000	\$40,000	\$45,000	\$50,000	Reported
2019	0	0	0	0	0	0	0
2020	0	0	0	0	0	0	0

A list of sources used to substantiate salary disclosures is available from the school by contacting your academic advisor or a campus staff member.

Student's Initials:Date:					
	Cost of Educational Program				
Total charges for the program program is not completed on-	n for students completing on-time in 2020: \$127,902. Additional charges may be incurred if the -time.				
Student's Initials: Initial only after you have h	_Date:ad sufficient time to read and understand the information.				



Federal Student Loan Debt

Most recent three	The percentage of	The average amount of	The percentage of
year cohort default	enrolled students in	federal student loan debt	graduates in 2020
rate, as reported by	2020-21 receiving	of 2020 graduates who	who took out
the United State	federal student loans	took out federal student	federal student
Department of	to pay for this	loans at this institution.	loans to pay for this
Education. ¹	program.		program.
1.0%	45%	\$68,377	46%
the percentage of this school's	s students who were more than 2	rudent loans is called the Cohort l 270 days (9 months) behind on the st recent CDR reported by the U.S	ir federal student loans within
Student's Initials:	Date:		
	nad sufficient time to read and	understand the information.	
e directed to the Bureau for Pr	• •	at have not been satisfactorily and at 2535 Capitol Oaks Drive, Suite or by fax (916) 263-1897.	•
Student Name - Fint			
Student Signature		Date	
Seams Durrier		11/19/2021	
	School Official	Date	



Definitions

- "Number of Students Who Began the Program" means the number of students who began a program who were scheduled to complete the program within 100% of the published program length within the reporting calendar year and excludes all students who cancelled during the cancellation period.
- "Students Available for Graduation" is the number of students who began the program minus the number of students who have died, been incarcerated, or been called to active military duty.
- "Number of On-time Graduates" is the number of students who completed the program within 100% of the published program length within the reporting calendar year.
- "On-time Completion Rate" is the number of on-time graduates divided by the number of students available for graduation.
- "150% Graduates" is the number of students who completed the program within 150% of the program length (includes on-time graduates).
- "150% Completion Rate" is the number of students who completed the program in the reported calendar year within 150% of the published program length, including on-time graduates, divided by the number of students available for graduation.
- "Graduates Available for Employment" means the number of graduates minus the number of graduates unavailable for employment.
- "Graduates Unavailable for Employment" means the graduates who, after graduation, die, become incarcerated, are
 called to active military duty, are international students that leave the United States or do not have a visa allowing
 employment in the United States, or are continuing their education in an accredited or bureau-approved
 postsecondary institution.
- "Graduates Employed in the Field" means graduates who beginning within six months after a student completes the
 applicable educational program are gainfully employed, whose employment has been reported, and for whom the
 institution has documented verification of employment. For occupations for which the state requires passing an
 examination, the six months period begins after the announcement of the examination results for the first examination
 available after a student completes an applicable educational program.
- "Placement Rate Employed in the Field" is calculated by dividing the number of graduates gainfully employed in the field by the number of graduates available for employment.
- "Number of Graduates Taking Exam" is the number of graduates who took the first available exam in the reported calendar year.



- student completed a program.
- "Passage Rate" is calculated by dividing the number of graduates who passed the exam by the number of graduates who took the reported licensing exam.
- "Number Who Passed First Available Exam" is the number of graduates who took and passed the first available licensing exam after completing the program.
- "Salary" is as reported by graduate or graduate's employer.
- "No Salary Information Reported" is the number of graduates for whom, after making reasonable attempts, the school was not able to obtain salary information.

e b

STUDENT'S RIGHT TO CANCEL

STUDENT'S RIGHT TO CANCEL

Students have the right to cancel their enrollment without any penalty or obligations and receive a full refund of charges paid through attendance at the first class session, or the seventh day after enrollment, whichever is later. After the end of the cancellation period, you also have the right to stop school at any time; and you have the right to receive a pro rata refund if you have completed 60 per cent or less of the scheduled days in the current payment period in your program through the last day of attendance.

A student who wishes to withdraw from the Middlebury Institute for academic or personal reasons may petition to do so at any time before the end of any semester. The petition may be obtained from the Records Office. Any refund of tuition will be based on the date of withdrawal. If you are using federal student financial aid funds to pay any portion of your tuition, you are only entitled to a refund of moneys not paid from federal student financial aid program funds. Cancellation shall occur when the student gives a dated, written notice of cancellation to MIIS. The written notice of cancellation, if sent by mail, is effective when deposited in the mail, properly addressed with postage prepaid, and does not require any particular form, so long as it is signed and dated. The student should keep proof of delivery from the post office until any tuition refund is received. If you are using federal student financial aid funds to pay any portion of your tuition, you are only entitled to a refund of moneys not paid from federal student financial aid program funds.

For the purpose of determining a refund under this section, a student shall be deemed to have withdrawn from a program of instruction when any of the following occurs:

- The student notifies the institution of the student's withdrawal or as of the date of the student's withdrawal, whichever is later.
- The institution terminates the student's enrollment for failure to maintain satisfactory progress; failure to abide
 by the rules and regulations of the institution; absences in excess of maximum set forth by the institution;
 and/or failure to meet financial obligations to the School.

NOTICE: YOU MAY ASSERT AGAINST THE HOLDER OF THE PROMISSORY NOTE YOU SIGNED IN ORDER TO FINANCE THE COST OF THE EDUCATIONAL PROGRAM ALL OF THE CLAIMS AND DEFENSES THAT YOU COULD ASSERT AGAINST THIS INSTITUTION, UP TO THE AMOUNT YOU HAVE ALREADY PAID UNDER THE PROMISSORY NOTE.

SCHOOL PERFORMANCE FACT SHEET CALENDAR YEARS 2019 & 2020

Master of Arts, Conference Interpretation 4 semesters

On-Time Completion Rates (Graduation Rates)

Includes data for the two calendar years prior to reporting.

Calendar Year	Number of Students Who Began the Program	Students Available for Graduation	Number of On- Time Graduates	On-Time Completion Rate
2019	21	21	13	62%
2020	18	18	12	67%

Student's Initials	:Date:	
Initial only after y	ou have had suffic	ent time to read and understand the information.

Job Placement Rates (includes data for the two calendar years prior to reporting)

Calendar Year	Number of Students Who Began Program	Number of Graduates	Graduates Available for Employment	Graduates Employed in the Field	Placement Rate % Employed in the Field
2019	21	19	19	0	0
2020	18	17	17	0	0

You may obtain from the institution a list of the employment positions determined to be in the field for which a student received education and training by contacting your academic advisor or a campus staff member.

Gainfully Employed Categories (includes data for the two calendar years prior to reporting)

Part-Time vs. Full-Time Employment

	Calendar Year	Graduate Employed in the Field 20-29 Hours Per Week	Graduates Employed in the Field at Least 30 Hours Per Week	Total Graduates Employed in the Field
Г	2019	0	0	0
	2020	0	0	0

Single Position vs. Concurrent Aggregated Position

	Calendar Year	Graduates Employed in the Field in a Single Position	Graduates Employed in the Field in Concurrent Aggregated Positions	Total Graduates Employed in the Field
	2019	0	0	0
ſ	2020	0	0	0

b
u Self-Employed / Freelance Position

Calendar Year	Graduates Employed who are Self-	Total Graduates
	Employed or Working Freelance	Employed in the Field
2019	0	0
2020	0	0

Institutional Employment

Calendar Year	Graduates Employed in the Field who are Employed by the Institution, an Employer Owned by the Institution, or an Employer who Shares Ownership with the Institution.	Total Graduates Employed in the Field
2019	0	0
2020	0	0

Student's Initials:	Date:	
Initial only after ve	ou have had sufficient time to re	ad and understand the information.

License Examination Passage Rates (includes data for the two calendar years prior to reporting)

Calendar	Number of	Number of	Number Who	Number Who	Passage
Year	Graduates in Calendar Year	Graduates Taking Exam	Passed First Available Exam	Failed First Available Exam	Rate
2019	0	0	0	0	N/A
2020	0	0	0	0	N/A

Licensure examination passage data is not available from the state agency administering the examination. We are unable to collect date from # graduates.

Student's Initials:	Date:	<u>-</u>
Initial only after y	ou have had sufficient time to read	and understand the information.

Salary and Wage Information (includes data for the two calendar years prior to reporting)

Annual salary and wages reported for graduates employed in the field.

	, ,						
Calendar	Graduates	Graduates	\$20,001	\$35,001	\$40,001	\$45,001	No Salary
Year	Available for	Employed in	-	-	-	-	Information
	Employment	Field	\$25,000	\$40,000	\$45,000	\$50,000	Reported
2019	0	0	0	0	0	0	0
2020	0	0	0	0	0	0	0


A list of sources used to substantiate salary disclosures is available from the school by contacting your academic advisor or a campus staff member.

Student's Initials: Initial only after you have		nt time to read and understand the information.
		Cost of Educational Program
Total charges for the proprogram is not completed	•	its completing on-time in 2020: \$85,268. Additional charges may be incurred if the
Student's Initials:		nt time to read and understand the information.



Federal Student Loan Debt

	Most recent three	The percentage of	The average amount of	The percentage of
	year cohort default	enrolled students in	federal student loan debt	graduates in 2020
	rate, as reported by	2020-21 receiving	of 2020 graduates who	who took out
	the United State	federal student loans	took out federal student	federal student
	Department of	to pay for this	loans at this institution.	loans to pay for this
	Education. ¹	program.		program.
	1.0%	45%	\$68, 377	46%
t	he percentage of this school's	s students who were more than 2	rudent loans is called the Cohort l 270 days (9 months) behind on the st recent CDR reported by the U.S	ir federal student loans within
	Student's Initials:	Date:		
		nad sufficient time to read and	understand the information.	
Aı be	directed to the Bureau for Pr	ave regarding this fact sheet tha	at have not been satisfactorily and at 2535 Capitol Oaks Drive, Suite or by fax (916) 263-1897.	·
	Student Name - Print			
	Student Signature		Date	
	Seamus Durrier		11/19/2021	
		School Official	Date	



Definitions

- "Number of Students Who Began the Program" means the number of students who began a program who were scheduled to complete the program within 100% of the published program length within the reporting calendar year and excludes all students who cancelled during the cancellation period.
- "Students Available for Graduation" is the number of students who began the program minus the number of students who have died, been incarcerated, or been called to active military duty.
- "Number of On-time Graduates" is the number of students who completed the program within 100% of the published program length within the reporting calendar year.
- "On-time Completion Rate" is the number of on-time graduates divided by the number of students available for graduation.
- "150% Graduates" is the number of students who completed the program within 150% of the program length (includes on-time graduates).
- "150% Completion Rate" is the number of students who completed the program in the reported calendar year within 150% of the published program length, including on-time graduates, divided by the number of students available for graduation.
- "Graduates Available for Employment" means the number of graduates minus the number of graduates unavailable for employment.
- "Graduates Unavailable for Employment" means the graduates who, after graduation, die, become incarcerated, are
 called to active military duty, are international students that leave the United States or do not have a visa allowing
 employment in the United States, or are continuing their education in an accredited or bureau-approved
 postsecondary institution.
- "Graduates Employed in the Field" means graduates who beginning within six months after a student completes the
 applicable educational program are gainfully employed, whose employment has been reported, and for whom the
 institution has documented verification of employment. For occupations for which the state requires passing an
 examination, the six months period begins after the announcement of the examination results for the first examination
 available after a student completes an applicable educational program.
- "Placement Rate Employed in the Field" is calculated by dividing the number of graduates gainfully employed in the field by the number of graduates available for employment.
- "Number of Graduates Taking Exam" is the number of graduates who took the first available exam in the reported calendar year.



- student completed a program.
- "Passage Rate" is calculated by dividing the number of graduates who passed the exam by the number of graduates who took the reported licensing exam.
- "Number Who Passed First Available Exam" is the number of graduates who took and passed the first available licensing exam after completing the program.
- "Salary" is as reported by graduate or graduate's employer.
- "No Salary Information Reported" is the number of graduates for whom, after making reasonable attempts, the school was not able to obtain salary information.

e b

STUDENT'S RIGHT TO CANCEL

STUDENT'S RIGHT TO CANCEL

Students have the right to cancel their enrollment without any penalty or obligations and receive a full refund of charges paid through attendance at the first class session, or the seventh day after enrollment, whichever is later. After the end of the cancellation period, you also have the right to stop school at any time; and you have the right to receive a pro rata refund if you have completed 60 per cent or less of the scheduled days in the current payment period in your program through the last day of attendance.

A student who wishes to withdraw from the Middlebury Institute for academic or personal reasons may petition to do so at any time before the end of any semester. The petition may be obtained from the Records Office. Any refund of tuition will be based on the date of withdrawal. If you are using federal student financial aid funds to pay any portion of your tuition, you are only entitled to a refund of moneys not paid from federal student financial aid program funds. Cancellation shall occur when the student gives a dated, written notice of cancellation to MIIS. The written notice of cancellation, if sent by mail, is effective when deposited in the mail, properly addressed with postage prepaid, and does not require any particular form, so long as it is signed and dated. The student should keep proof of delivery from the post office until any tuition refund is received. If you are using federal student financial aid funds to pay any portion of your tuition, you are only entitled to a refund of moneys not paid from federal student financial aid program funds.

For the purpose of determining a refund under this section, a student shall be deemed to have withdrawn from a program of instruction when any of the following occurs:

- The student notifies the institution of the student's withdrawal or as of the date of the student's withdrawal, whichever is later.
- The institution terminates the student's enrollment for failure to maintain satisfactory progress; failure to abide
 by the rules and regulations of the institution; absences in excess of maximum set forth by the institution;
 and/or failure to meet financial obligations to the School.

NOTICE: YOU MAY ASSERT AGAINST THE HOLDER OF THE PROMISSORY NOTE YOU SIGNED IN ORDER TO FINANCE THE COST OF THE EDUCATIONAL PROGRAM ALL OF THE CLAIMS AND DEFENSES THAT YOU COULD ASSERT AGAINST THIS INSTITUTION, UP TO THE AMOUNT YOU HAVE ALREADY PAID UNDER THE PROMISSORY NOTE.

SCHOOL PERFORMANCE FACT SHEET CALENDAR YEARS 2019 & 2020

Master of Arts, International Education
Management
3 semesters

On-Time Completion Rates (Graduation Rates)

Includes data for the two calendar years prior to reporting.

Calendar	Number of Students	Students	Number of On-	On-Time
Year	Who Began the	Available for	Time	Completion Rate
	Program	Graduation	Graduates	
2019	40	40	33	83%
2020	36	36	28	78%

Student's Initials:	Date:			
Initial only after ve	ou have had sufficient	time to read and u	nderstand the information	١.

Job Placement Rates (includes data for the two calendar years prior to reporting)

Calendar Year	Number of Students Who Began Program	Number of Graduates	Graduates Available for Employment	Graduates Employed in the Field	Placement Rate % Employed in the Field
2019	40	36	36	0	0
2020	36	32	32	0	0

You may obtain from the institution a list of the employment positions determined to be in the field for which a student received education and training by contacting your academic advisor or a campus staff member.

Gainfully Employed Categories (includes data for the two calendar years prior to reporting)

Part-Time vs. Full-Time Employment

Calendar Year	Graduate Employed in the Field 20-29 Hours Per Week	Graduates Employed in the Field at Least 30 Hours Per Week	Total Graduates Employed in the Field
2019	0	0	0
2020	0	0	0

Single Position vs. Concurrent Aggregated Position

Calendar Year	Graduates Employed in the Field in a Single Position	Graduates Employed in the Field in Concurrent Aggregated Positions	Total Graduates Employed in the Field
2019	0	0	0
2020	0	0	0

b
u Self-Employed / Freelance Position

Calendar Year	Graduates Employed who are Self-	Total Graduates
	Employed or Working Freelance	Employed in the Field
2019	0	0
2020	0	0

Institutional Employment

Calendar Year	Graduates Employed in the Field who are Employed by the Institution, an Employer Owned by the Institution, or an Employer who Shares Ownership with the Institution.	Total Graduates Employed in the Field
2019	0	0
2020	0	0

Student's Initials:	Date:		
Initial only after ve	ou have had sufficient	time to read and unders	stand the information.

License Examination Passage Rates (includes data for the two calendar years prior to reporting)

Calendar	Number of	Number of	Number Who	Number Who	Passage
Year	Graduates in Calendar Year	Graduates Taking Exam	Passed First Available Exam	Failed First Available Exam	Rate
2019	0	0	0	0	N/A
2020	0	0	0	0	N/A

Licensure examination passage data is not available from the state agency administering the examination. We are unable to collect date from # graduates.

Student's Initials:	Date:	<u>-</u>
Initial only after y	ou have had sufficient time to read	and understand the information.

Salary and Wage Information (includes data for the two calendar years prior to reporting)

Annual salary and wages reported for graduates employed in the field.

	, ,						
Calendar	Graduates	Graduates	\$20,001	\$35,001	\$40,001	\$45,001	No Salary
Year	Available for	Employed in	-	-	-	-	Information
	Employment	Field	\$25,000	\$40,000	\$45,000	\$50,000	Reported
2019	0	0	0	0	0	0	0
2020	0	0	0	0	0	0	0

A list of sources used to substantiate salary disclosures is available from the school by contacting your academic advisor or a campus staff member.

	_Date:nad sufficient time to read and understand the information.	
	Cost of Educational Program	
Total charges for the prog program is not completed	m for students completing on-time in 2020: \$63,951. Additional charges may be incurrentime.	d if the
	_Date: nad sufficient time to read and understand the information.	



Federal Student Loan Debt

Most recent three	The percentage of	The average amount of	The percentage of		
year cohort default	enrolled students in	federal student loan debt	graduates in 2020		
rate, as reported by	2020-21 receiving	of 2020 graduates who	who took out		
the United State	federal student loans	took out federal student	federal student		
Department of	to pay for this	loans at this institution.	loans to pay for this		
Education. ¹	program.		program.		
1.0%	45%	\$68,377	46%		
the percentage of this school's	s students who were more than 2	tudent loans is called the Cohort l 270 days (9 months) behind on the st recent CDR reported by the U.S	ir federal student loans within		
Student's Initials:	Date:				
	nad sufficient time to read and	understand the information.			
e directed to the Bureau for Pr	• •	at have not been satisfactorily and at 2535 Capitol Oaks Drive, Suite or by fax (916) 263-1897.	•		
Student Signature		Date			
Seams Durrier					
	School Official	Date			



Definitions

- "Number of Students Who Began the Program" means the number of students who began a program who were scheduled to complete the program within 100% of the published program length within the reporting calendar year and excludes all students who cancelled during the cancellation period.
- "Students Available for Graduation" is the number of students who began the program minus the number of students who have died, been incarcerated, or been called to active military duty.
- "Number of On-time Graduates" is the number of students who completed the program within 100% of the published program length within the reporting calendar year.
- "On-time Completion Rate" is the number of on-time graduates divided by the number of students available for graduation.
- "150% Graduates" is the number of students who completed the program within 150% of the program length (includes on-time graduates).
- "150% Completion Rate" is the number of students who completed the program in the reported calendar year within 150% of the published program length, including on-time graduates, divided by the number of students available for graduation.
- "Graduates Available for Employment" means the number of graduates minus the number of graduates unavailable for employment.
- "Graduates Unavailable for Employment" means the graduates who, after graduation, die, become incarcerated, are
 called to active military duty, are international students that leave the United States or do not have a visa allowing
 employment in the United States, or are continuing their education in an accredited or bureau-approved
 postsecondary institution.
- "Graduates Employed in the Field" means graduates who beginning within six months after a student completes the applicable educational program are gainfully employed, whose employment has been reported, and for whom the institution has documented verification of employment. For occupations for which the state requires passing an examination, the six months period begins after the announcement of the examination results for the first examination available after a student completes an applicable educational program.
- "Placement Rate Employed in the Field" is calculated by dividing the number of graduates gainfully employed in the field by the number of graduates available for employment.
- "Number of Graduates Taking Exam" is the number of graduates who took the first available exam in the reported calendar year.



- student completed a program.
- "Passage Rate" is calculated by dividing the number of graduates who passed the exam by the number of graduates who took the reported licensing exam.
- "Number Who Passed First Available Exam" is the number of graduates who took and passed the first available licensing exam after completing the program.
- "Salary" is as reported by graduate or graduate's employer.
- "No Salary Information Reported" is the number of graduates for whom, after making reasonable attempts, the school was not able to obtain salary information.

e b

STUDENT'S RIGHT TO CANCEL

STUDENT'S RIGHT TO CANCEL

Students have the right to cancel their enrollment without any penalty or obligations and receive a full refund of charges paid through attendance at the first class session, or the seventh day after enrollment, whichever is later. After the end of the cancellation period, you also have the right to stop school at any time; and you have the right to receive a pro rata refund if you have completed 60 per cent or less of the scheduled days in the current payment period in your program through the last day of attendance.

A student who wishes to withdraw from the Middlebury Institute for academic or personal reasons may petition to do so at any time before the end of any semester. The petition may be obtained from the Records Office. Any refund of tuition will be based on the date of withdrawal. If you are using federal student financial aid funds to pay any portion of your tuition, you are only entitled to a refund of moneys not paid from federal student financial aid program funds. Cancellation shall occur when the student gives a dated, written notice of cancellation to MIIS. The written notice of cancellation, if sent by mail, is effective when deposited in the mail, properly addressed with postage prepaid, and does not require any particular form, so long as it is signed and dated. The student should keep proof of delivery from the post office until any tuition refund is received. If you are using federal student financial aid funds to pay any portion of your tuition, you are only entitled to a refund of moneys not paid from federal student financial aid program funds.

For the purpose of determining a refund under this section, a student shall be deemed to have withdrawn from a program of instruction when any of the following occurs:

- The student notifies the institution of the student's withdrawal or as of the date of the student's withdrawal, whichever is later.
- The institution terminates the student's enrollment for failure to maintain satisfactory progress; failure to abide
 by the rules and regulations of the institution; absences in excess of maximum set forth by the institution;
 and/or failure to meet financial obligations to the School.

NOTICE: YOU MAY ASSERT AGAINST THE HOLDER OF THE PROMISSORY NOTE YOU SIGNED IN ORDER TO FINANCE THE COST OF THE EDUCATIONAL PROGRAM ALL OF THE CLAIMS AND DEFENSES THAT YOU COULD ASSERT AGAINST THIS INSTITUTION, UP TO THE AMOUNT YOU HAVE ALREADY PAID UNDER THE PROMISSORY NOTE.

SCHOOL PERFORMANCE FACT SHEET CALENDAR YEARS 2019 & 2020

Master of Arts, International Environmental Policy 4 semesters

On-Time Completion Rates (Graduation Rates)

Includes data for the two calendar years prior to reporting.

Calendar Year	Number of Students Who Began the Program	Students Available for Graduation	Number of On- Time Graduates	On-Time Completion Rate
2019	36	36	22	61%
2020	22	22	16	73%

Student's Initials	:Date:	
Initial only after y	ou have had suffic	ent time to read and understand the information.

Job Placement Rates (includes data for the two calendar years prior to reporting)

Calendar Year	Number of Students Who Began	Number of Graduates	Graduates Available for Employment	Graduates Employed in the Field	Placement Rate % Employed in the Field
	Program				
2019	36	33	33	0	0
2020	22	19	19	0	0

You may obtain from the institution a list of the employment positions determined to be in the field for which a student received education and training by contacting your academic advisor or a campus staff member.

Gainfully Employed Categories (includes data for the two calendar years prior to reporting)

Part-Time vs. Full-Time Employment

Calendar Year	Graduate Employed in the Field 20-29 Hours Per Week	Graduates Employed in the Field at Least 30 Hours Per Week	Total Graduates Employed in the Field
2019	0	0	0
2020	0	0	0

Single Position vs. Concurrent Aggregated Position

Calendar Year	Graduates Employed in the Field in a Single Position	Graduates Employed in the Field in Concurrent Aggregated Positions	Total Graduates Employed in the Field
2019	0	0	0
2020	0	0	0

b
u Self-Employed / Freelance Position

Calendar Year	Graduates Employed who are Self-	Total Graduates
	Employed or Working Freelance	Employed in the Field
2019	0	0
2020	0	0

Institutional Employment

Calendar Year	Graduates Employed in the Field who are Employed by the Institution, an Employer Owned by the Institution, or an Employer who Shares Ownership with the Institution.	Total Graduates Employed in the Field
2019	0	0
2020	0	0

Student's Initials:	Date:		
Initial only after ve	ou have had sufficient	time to read and understa	and the information.

License Examination Passage Rates (includes data for the two calendar years prior to reporting)

Calendar	Number of	Number of	Number Who	Number Who	Passage
Year	Graduates in Calendar Year	Graduates Taking Exam	Passed First Available Exam	Failed First Available Exam	Rate
2019	0	0	0	0	N/A
2020	0	0	0	0	N/A

Licensure examination passage data is not available from the state agency administering the examination. We are unable to collect date from # graduates.

Student's Initials:	Date:	
Initial only after y	ou have had sufficier	nt time to read and understand the information

Salary and Wage Information (includes data for the two calendar years prior to reporting)

Annual salary and wages reported for graduates employed in the field.

	, , ,						
Calendar	Graduates	Graduates	\$20,001	\$35,001	\$40,001	\$45,001	No Salary
Year	Available for	Employed in	-	-	-	-	Information
	Employment	Field	\$25,000	\$40,000	\$45,000	\$50,000	Reported
2019	0	0	0	0	0	0	0
2020	0	0	0	0	0	0	0

A list of sources used to substantiate salary disclosures is available from the school by contacting your academic advisor or a campus staff member.

Student's Initials: Initial only after you have		nt time to read and understand the information.
		Cost of Educational Program
Total charges for the proprogram is not completed	•	ts completing on-time in 2020: \$85,268. Additional charges may be incurred if the
Student's Initials: Initial only after you hav		nt time to read and understand the information.



Federal Student Loan Debt

1 4 1 6 14	The percentage of	The average amount of	The percentage of	
year cohort default	enrolled students in	federal student loan debt	graduates in 2020	
rate, as reported by	2020-21 receiving	of 2020 graduates who	who took out	
the United State	federal student loans	took out federal student	federal student	
Department of	to pay for this	loans at this institution.	loans to pay for this	
Education. ¹	program.		program.	
1.0%	45%	\$68,377	46%	
the percentage of this school's	students who were more than 2	tudent loans is called the Cohort l 270 days (9 months) behind on the st recent CDR reported by the U.	ir federal student loans within	
Student's Initials:	_Date:			
Initial only after you have h	ad sufficient time to read and	understand the information.		
elating to completion rates, placement rates, starting salaries, or license exam passage rates, this fact sheet contains the information as calculated pursuant to state law. In questions a student may have regarding this fact sheet that have not been satisfactorily answered by the institution may be directed to the Bureau for Private Postsecondary Education at 2535 Capitol Oaks Drive, Suite 400, Sacramento, CA 95833 rww.bppe.ca.gov, toll-free telephone number (888) 370-7589 or by fax (916) 263-1897.				
Any questions a student may hole directed to the Bureau for Provww.bppe.ca.gov, toll-free telep	ave regarding this fact sheet the	at 2535 Capitol Oaks Drive, Suite	•	
Any questions a student may hole directed to the Bureau for Pr	ave regarding this fact sheet the	at 2535 Capitol Oaks Drive, Suite	•	
Any questions a student may hole directed to the Bureau for Provww.bppe.ca.gov, toll-free telep	ave regarding this fact sheet the	at 2535 Capitol Oaks Drive, Suite	•	
Any questions a student may hole directed to the Bureau for Prwww.bppe.ca.gov, toll-free telep	ave regarding this fact sheet that evate Postsecondary Education a phone number (888) 370-7589 o	at 2535 Capitol Oaks Drive, Suite or by fax (916) 263-1897.	•	



Definitions

- "Number of Students Who Began the Program" means the number of students who began a program who were scheduled to complete the program within 100% of the published program length within the reporting calendar year and excludes all students who cancelled during the cancellation period.
- "Students Available for Graduation" is the number of students who began the program minus the number of students who have died, been incarcerated, or been called to active military duty.
- "Number of On-time Graduates" is the number of students who completed the program within 100% of the published program length within the reporting calendar year.
- "On-time Completion Rate" is the number of on-time graduates divided by the number of students available for graduation.
- "150% Graduates" is the number of students who completed the program within 150% of the program length (includes on-time graduates).
- "150% Completion Rate" is the number of students who completed the program in the reported calendar year within 150% of the published program length, including on-time graduates, divided by the number of students available for graduation.
- "Graduates Available for Employment" means the number of graduates minus the number of graduates unavailable for employment.
- "Graduates Unavailable for Employment" means the graduates who, after graduation, die, become incarcerated, are
 called to active military duty, are international students that leave the United States or do not have a visa allowing
 employment in the United States, or are continuing their education in an accredited or bureau-approved
 postsecondary institution.
- "Graduates Employed in the Field" means graduates who beginning within six months after a student completes the applicable educational program are gainfully employed, whose employment has been reported, and for whom the institution has documented verification of employment. For occupations for which the state requires passing an examination, the six months period begins after the announcement of the examination results for the first examination available after a student completes an applicable educational program.
- "Placement Rate Employed in the Field" is calculated by dividing the number of graduates gainfully employed in the field by the number of graduates available for employment.
- "Number of Graduates Taking Exam" is the number of graduates who took the first available exam in the reported calendar year.



- student completed a program.
- "Passage Rate" is calculated by dividing the number of graduates who passed the exam by the number of graduates who took the reported licensing exam.
- "Number Who Passed First Available Exam" is the number of graduates who took and passed the first available licensing exam after completing the program.
- "Salary" is as reported by graduate or graduate's employer.
- "No Salary Information Reported" is the number of graduates for whom, after making reasonable attempts, the school was not able to obtain salary information.

e b

STUDENT'S RIGHT TO CANCEL

STUDENT'S RIGHT TO CANCEL

Students have the right to cancel their enrollment without any penalty or obligations and receive a full refund of charges paid through attendance at the first class session, or the seventh day after enrollment, whichever is later. After the end of the cancellation period, you also have the right to stop school at any time; and you have the right to receive a pro rata refund if you have completed 60 per cent or less of the scheduled days in the current payment period in your program through the last day of attendance.

A student who wishes to withdraw from the Middlebury Institute for academic or personal reasons may petition to do so at any time before the end of any semester. The petition may be obtained from the Records Office. Any refund of tuition will be based on the date of withdrawal. If you are using federal student financial aid funds to pay any portion of your tuition, you are only entitled to a refund of moneys not paid from federal student financial aid program funds. Cancellation shall occur when the student gives a dated, written notice of cancellation to MIIS. The written notice of cancellation, if sent by mail, is effective when deposited in the mail, properly addressed with postage prepaid, and does not require any particular form, so long as it is signed and dated. The student should keep proof of delivery from the post office until any tuition refund is received. If you are using federal student financial aid funds to pay any portion of your tuition, you are only entitled to a refund of moneys not paid from federal student financial aid program funds.

For the purpose of determining a refund under this section, a student shall be deemed to have withdrawn from a program of instruction when any of the following occurs:

- The student notifies the institution of the student's withdrawal or as of the date of the student's withdrawal, whichever is later.
- The institution terminates the student's enrollment for failure to maintain satisfactory progress; failure to abide
 by the rules and regulations of the institution; absences in excess of maximum set forth by the institution;
 and/or failure to meet financial obligations to the School.

NOTICE: YOU MAY ASSERT AGAINST THE HOLDER OF THE PROMISSORY NOTE YOU SIGNED IN ORDER TO FINANCE THE COST OF THE EDUCATIONAL PROGRAM ALL OF THE CLAIMS AND DEFENSES THAT YOU COULD ASSERT AGAINST THIS INSTITUTION, UP TO THE AMOUNT YOU HAVE ALREADY PAID UNDER THE PROMISSORY NOTE.

SCHOOL PERFORMANCE FACT SHEET CALENDAR YEARS 2019 & 2020

Master of Arts, International Policy and Development
4 semesters

On-Time Completion Rates (Graduation Rates)

Includes data for the two calendar years prior to reporting.

Calendar	Number of Students	Students	Number of On-	On-Time
Year	Who Began the	Available for	Time	Completion Rate
	Program	Graduation	Graduates	
2019	44	44	34	77%
2020	37	37	25	68%

Student's Initials:	Date:			
Initial only after ve	ou have had sufficient	time to read and u	nderstand the information	١.

Job Placement Rates (includes data for the two calendar years prior to reporting)

Calendar	Number of	Number of	Graduates	Graduates	Placement Rate %
Year	Students Who Began Program	Graduates	Available for Employment	Employed in the Field	Employed in the Field
2242		10	10		
2019	44	40	40	0	0
2020	37	34	34	0	0

You may obtain from the institution a list of the employment positions determined to be in the field for which a student received education and training by contacting your academic advisor or a campus staff member.

Gainfully Employed Categories (includes data for the two calendar years prior to reporting)

Part-Time vs. Full-Time Employment

	Calendar Year	Graduate Employed in the Field 20-29 Hours Per Week	Graduates Employed in the Field at Least 30 Hours Per Week	Total Graduates Employed in the Field
ſ	2019	0	0	0
Ī	2020	0	0	0

Single Position vs. Concurrent Aggregated Position

Calendar Year	Graduates Employed in the Field in a Single Position	Graduates Employed in the Field in Concurrent Aggregated Positions	Total Graduates Employed in the Field
2019	0	0	0
2020	0	0	0

b

u

Middlebury Institute of International Studies at Monterey 460 Pierce Street Monterey, CA 93940 831-647-4000 | www.middlebury.edu/institute

Self-Employed / Freelance Position

Calendar Year	Graduates Employed who are Self-	Total Graduates
	Employed or Working Freelance	Employed in the Field
2019	0	0
2020	0	0

Institutional Employment

Calendar Year	Graduates Employed in the Field who are Employed by the Institution, an Employer Owned by the Institution, or an Employer who Shares Ownership with the Institution.	Total Graduates Employed in the Field
2019	0	0
2020	0	0

Student's Initials:	Date:	
Initial only after vo	ou have had sufficient time to read and understand the	ne information.

License Examination Passage Rates (includes data for the two calendar years prior to reporting)

Calendar	Number of	Number of	Number Who	Number Who	Passage
Year	Graduates in Calendar Year	Graduates Taking Exam	Passed First Available Exam	Failed First Available Exam	Rate
2019	0	0	0	0	N/A
2020	0	0	0	0	N/A

Licensure examination passage data is not available from the state agency administering the examination. We are unable to collect date from # graduates.

Student's Initials:	Date:	
Initial only after y	ou have had sufficier	nt time to read and understand the information

Salary and Wage Information (includes data for the two calendar years prior to reporting)

Annual salary and wages reported for graduates employed in the field.

	, , ,						
Calendar	Graduates	Graduates	\$20,001	\$35,001	\$40,001	\$45,001	No Salary
Year	Available for	Employed in	-	-	-	-	Information
	Employment	Field	\$25,000	\$40,000	\$45,000	\$50,000	Reported
2019	0	0	0	0	0	0	0
2020	0	0	0	0	0	0	0


A list of sources used to substantiate salary disclosures is available from the school by contacting your academic advisor or a campus staff member.

Student's Initials: Initial only after you hav		time to read and understand the information.		
	<u>9</u>	Cost of Educational Program		
Total charges for the program for students completing on-time in 2020: \$85,268. Additional charges may be incurred if the program is not completed on-time.				
Student's Initials: Initial only after you hav		time to read and understand the information.		



Federal Student Loan Debt

Most recent three	The percentage of	The average amount of	The percentage of
year cohort default	enrolled students in	federal student loan debt	graduates in 2020
rate, as reported by	2020-21 receiving	of 2020 graduates who	who took out
the United State	federal student loans	took out federal student	federal student
Department of	to pay for this	loans at this institution.	loans to pay for this
Education. ¹	program.		program.
1.0%	45%	\$68,377	46%
the percentage of this school's	s students who were more than 2	tudent loans is called the Cohort l 270 days (9 months) behind on the st recent CDR reported by the U.S	ir federal student loans within
Student's Initials:	Date:		
	ad sufficient time to read and	understand the information.	
pe directed to the Bureau for Pri	• •	at have not been satisfactorily and at 2535 Capitol Oaks Drive, Suite or by fax (916) 263-1897.	•
Student Signature		Date	·
Seams Durrier		11/19/2021	
	School Official	Date	



Definitions

- "Number of Students Who Began the Program" means the number of students who began a program who were scheduled to complete the program within 100% of the published program length within the reporting calendar year and excludes all students who cancelled during the cancellation period.
- "Students Available for Graduation" is the number of students who began the program minus the number of students who have died, been incarcerated, or been called to active military duty.
- "Number of On-time Graduates" is the number of students who completed the program within 100% of the published program length within the reporting calendar year.
- "On-time Completion Rate" is the number of on-time graduates divided by the number of students available for graduation.
- "150% Graduates" is the number of students who completed the program within 150% of the program length (includes on-time graduates).
- "150% Completion Rate" is the number of students who completed the program in the reported calendar year within 150% of the published program length, including on-time graduates, divided by the number of students available for graduation.
- "Graduates Available for Employment" means the number of graduates minus the number of graduates unavailable for employment.
- "Graduates Unavailable for Employment" means the graduates who, after graduation, die, become incarcerated, are
 called to active military duty, are international students that leave the United States or do not have a visa allowing
 employment in the United States, or are continuing their education in an accredited or bureau-approved
 postsecondary institution.
- "Graduates Employed in the Field" means graduates who beginning within six months after a student completes the applicable educational program are gainfully employed, whose employment has been reported, and for whom the institution has documented verification of employment. For occupations for which the state requires passing an examination, the six months period begins after the announcement of the examination results for the first examination available after a student completes an applicable educational program.
- "Placement Rate Employed in the Field" is calculated by dividing the number of graduates gainfully employed in the field by the number of graduates available for employment.
- "Number of Graduates Taking Exam" is the number of graduates who took the first available exam in the reported calendar year.



- student completed a program.
- "Passage Rate" is calculated by dividing the number of graduates who passed the exam by the number of graduates who took the reported licensing exam.
- "Number Who Passed First Available Exam" is the number of graduates who took and passed the first available licensing exam after completing the program.
- "Salary" is as reported by graduate or graduate's employer.
- "No Salary Information Reported" is the number of graduates for whom, after making reasonable attempts, the school was not able to obtain salary information.

e b

STUDENT'S RIGHT TO CANCEL

STUDENT'S RIGHT TO CANCEL

Students have the right to cancel their enrollment without any penalty or obligations and receive a full refund of charges paid through attendance at the first class session, or the seventh day after enrollment, whichever is later. After the end of the cancellation period, you also have the right to stop school at any time; and you have the right to receive a pro rata refund if you have completed 60 per cent or less of the scheduled days in the current payment period in your program through the last day of attendance.

A student who wishes to withdraw from the Middlebury Institute for academic or personal reasons may petition to do so at any time before the end of any semester. The petition may be obtained from the Records Office. Any refund of tuition will be based on the date of withdrawal. If you are using federal student financial aid funds to pay any portion of your tuition, you are only entitled to a refund of moneys not paid from federal student financial aid program funds. Cancellation shall occur when the student gives a dated, written notice of cancellation to MIIS. The written notice of cancellation, if sent by mail, is effective when deposited in the mail, properly addressed with postage prepaid, and does not require any particular form, so long as it is signed and dated. The student should keep proof of delivery from the post office until any tuition refund is received. If you are using federal student financial aid funds to pay any portion of your tuition, you are only entitled to a refund of moneys not paid from federal student financial aid program funds.

For the purpose of determining a refund under this section, a student shall be deemed to have withdrawn from a program of instruction when any of the following occurs:

- The student notifies the institution of the student's withdrawal or as of the date of the student's withdrawal, whichever is later.
- The institution terminates the student's enrollment for failure to maintain satisfactory progress; failure to abide
 by the rules and regulations of the institution; absences in excess of maximum set forth by the institution;
 and/or failure to meet financial obligations to the School.

NOTICE: YOU MAY ASSERT AGAINST THE HOLDER OF THE PROMISSORY NOTE YOU SIGNED IN ORDER TO FINANCE THE COST OF THE EDUCATIONAL PROGRAM ALL OF THE CLAIMS AND DEFENSES THAT YOU COULD ASSERT AGAINST THIS INSTITUTION, UP TO THE AMOUNT YOU HAVE ALREADY PAID UNDER THE PROMISSORY NOTE.

SCHOOL PERFORMANCE FACT SHEET CALENDAR YEARS 2019 & 2020

Master of Arts, International Trade and Economic
Diplomacy
3 semesters

On-Time Completion Rates (Graduation Rates)

Includes data for the two calendar years prior to reporting.

Calendar Year	Number of Students Who Began the			On-Time Completion Rate
i oui	Program	Graduation	Time Graduates	Completion Rate
2019	14	14	13	93%
2020	16	16	15	94%

Student's Initials:	Date:			
Initial only after ve	ou have had sufficient	time to read and u	nderstand the information	١.

Job Placement Rates (includes data for the two calendar years prior to reporting)

Calendar	Number of	Number of	Graduates	Graduates	Placement Rate %
Year	Students Who Began Program	Graduates	Available for Employment	Employed in the Field	Employed in the Field
2019	14	13	13	0	0
2020	16	15	15	0	0

You may obtain from the institution a list of the employment positions determined to be in the field for which a student received education and training by contacting your academic advisor or a campus staff member.

Gainfully Employed Categories (includes data for the two calendar years prior to reporting)

Part-Time vs. Full-Time Employment

Calendar Year	Graduate Employed	Graduates Employed in the	Total Graduates
	in the Field	Field at Least 30 Hours Per	Employed in the
	20-29 Hours Per	Week	Field
	Week		
2019	0	0	0
2020	0	0	0

Single Position vs. Concurrent Aggregated Position

Calendar Year	Graduates Employed in the Field in a Single Position	Graduates Employed in the Field in Concurrent Aggregated Positions	Total Graduates Employed in the Field
2019	0	0	0
2020	0	0	0

b
u Self-Employed / Freelance Position

Calendar Year	Graduates Employed who are Self-	Total Graduates
	Employed or Working Freelance	Employed in the Field
2019	0	0
2020	0	0

Institutional Employment

Calendar Year	Graduates Employed in the Field who are Employed by the Institution, an Employer Owned by the Institution, or an Employer who Shares Ownership with the Institution.	Total Graduates Employed in the Field
2019	0	0
2020	0	0

Student's Initials:	Date:			
Initial only after vo	ou have had sufficient t	time to read and ι	understand the	information.

License Examination Passage Rates (includes data for the two calendar years prior to reporting)

Calendar	Number of	Number of	Number Who	Number Who	Passage
Year	Graduates in Calendar Year	Graduates Taking Exam	Passed First Available Exam	Failed First Available Exam	Rate
2019	0	0	0	0	N/A
2020	0	0	0	0	N/A

Licensure examination passage data is not available from the state agency administering the examination. We are unable to collect date from # graduates.

Student's Initials:	Date:	
Initial only after y	ou have had sufficient time	to read and understand the information.

Salary and Wage Information (includes data for the two calendar years prior to reporting)

Annual salary and wages reported for graduates employed in the field.

	, ,						
Calendar	Graduates	Graduates	\$20,001	\$35,001	\$40,001	\$45,001	No Salary
Year	Available for	Employed in	-	-	-	-	Information
	Employment	Field	\$25,000	\$40,000	\$45,000	\$50,000	Reported
2019	0	0	0	0	0	0	0
2020	0	0	0	0	0	0	0

A list of sources used to substantiate salary disclosures is available from the school by contacting your academic advisor or a campus staff member.

Student's Initials:Date: Initial only after you have had sufficient time to read and understand the information.	
Cost of Educational Program	
Total charges for the program for students completing on-time in 2020: \$63,951. Additional charges may be incurred if the program is not completed on-time.	е
Student's Initials:Date: Initial only after you have had sufficient time to read and understand the information.	



Federal Student Loan Debt

	Most recent three	The percentage of	The average amount of	The percentage of		
	year cohort default	enrolled students in	federal student loan debt	graduates in 2020		
	rate, as reported by	2020-21 receiving	of 2020 graduates who	who took out		
	the United State	federal student loans	took out federal student	federal student		
	Department of	to pay for this	loans at this institution.	loans to pay for this		
	Education. ¹	program.		program.		
	1.0%	45%	\$68,377	46%		
	•		tudent loans is called the Cohort I	, ,		
	. •		70 days (9 months) behind on the			
	three years of when the first p	ayment was due. This is the mo	st recent CDR reported by the U.S	S. Department of Education.		
	Student's Initials:					
	Initial only after you have h	nad sufficient time to read and	understand the information.			
re in A	elating to completion rates, ploormation as calculated pursurency questions a student may he directed to the Bureau for Pr	acement rates, starting salaries ant to state law. ave regarding this fact sheet that ivate Postsecondary Education a	dary Education. Regardless of an or license exam passage rates at have not been satisfactorily and at 2535 Capitol Oaks Drive, Suite	, this fact sheet contains the swered by the institution may		
•••	Student Name - Print	phone number (888) 370-7589 o	1 by tax (010) 200 1001.			
	Student Signature Date					
	Seamus Durrica	School Official	11/19/2021 Date			



Definitions

- "Number of Students Who Began the Program" means the number of students who began a program who were scheduled to complete the program within 100% of the published program length within the reporting calendar year and excludes all students who cancelled during the cancellation period.
- "Students Available for Graduation" is the number of students who began the program minus the number of students who have died, been incarcerated, or been called to active military duty.
- "Number of On-time Graduates" is the number of students who completed the program within 100% of the published program length within the reporting calendar year.
- "On-time Completion Rate" is the number of on-time graduates divided by the number of students available for graduation.
- "150% Graduates" is the number of students who completed the program within 150% of the program length (includes on-time graduates).
- "150% Completion Rate" is the number of students who completed the program in the reported calendar year within 150% of the published program length, including on-time graduates, divided by the number of students available for graduation.
- "Graduates Available for Employment" means the number of graduates minus the number of graduates unavailable for employment.
- "Graduates Unavailable for Employment" means the graduates who, after graduation, die, become incarcerated, are
 called to active military duty, are international students that leave the United States or do not have a visa allowing
 employment in the United States, or are continuing their education in an accredited or bureau-approved
 postsecondary institution.
- "Graduates Employed in the Field" means graduates who beginning within six months after a student completes the
 applicable educational program are gainfully employed, whose employment has been reported, and for whom the
 institution has documented verification of employment. For occupations for which the state requires passing an
 examination, the six months period begins after the announcement of the examination results for the first examination
 available after a student completes an applicable educational program.
- "Placement Rate Employed in the Field" is calculated by dividing the number of graduates gainfully employed in the field by the number of graduates available foremployment.
- "Number of Graduates Taking Exam" is the number of graduates who took the first available exam in the reported calendar year.



- student completed a program.
- "Passage Rate" is calculated by dividing the number of graduates who passed the exam by the number of graduates who took the reported licensing exam.
- "Number Who Passed First Available Exam" is the number of graduates who took and passed the first available licensing exam after completing the program.
- "Salary" is as reported by graduate or graduate's employer.
- "No Salary Information Reported" is the number of graduates for whom, after making reasonable attempts, the school was not able to obtain salary information.

e b

STUDENT'S RIGHT TO CANCEL

STUDENT'S RIGHT TO CANCEL

Students have the right to cancel their enrollment without any penalty or obligations and receive a full refund of charges paid through attendance at the first class session, or the seventh day after enrollment, whichever is later. After the end of the cancellation period, you also have the right to stop school at any time; and you have the right to receive a pro rata refund if you have completed 60 per cent or less of the scheduled days in the current payment period in your program through the last day of attendance.

A student who wishes to withdraw from the Middlebury Institute for academic or personal reasons may petition to do so at any time before the end of any semester. The petition may be obtained from the Records Office. Any refund of tuition will be based on the date of withdrawal. If you are using federal student financial aid funds to pay any portion of your tuition, you are only entitled to a refund of moneys not paid from federal student financial aid program funds. Cancellation shall occur when the student gives a dated, written notice of cancellation to MIIS. The written notice of cancellation, if sent by mail, is effective when deposited in the mail, properly addressed with postage prepaid, and does not require any particular form, so long as it is signed and dated. The student should keep proof of delivery from the post office until any tuition refund is received. If you are using federal student financial aid funds to pay any portion of your tuition, you are only entitled to a refund of moneys not paid from federal student financial aid program funds.

For the purpose of determining a refund under this section, a student shall be deemed to have withdrawn from a program of instruction when any of the following occurs:

- The student notifies the institution of the student's withdrawal or as of the date of the student's withdrawal, whichever is later.
- The institution terminates the student's enrollment for failure to maintain satisfactory progress; failure to abide by the rules and regulations of the institution; absences in excess of maximum set forth by the institution; and/or failure to meet financial obligations to the School.

NOTICE: YOU MAY ASSERT AGAINST THE HOLDER OF THE PROMISSORY NOTE YOU SIGNED IN ORDER TO FINANCE THE COST OF THE EDUCATIONAL PROGRAM ALL OF THE CLAIMS AND DEFENSES THAT YOU COULD ASSERT AGAINST THIS INSTITUTION, UP TO THE AMOUNT YOU HAVE ALREADY PAID UNDER THE PROMISSORY NOTE.

SCHOOL PERFORMANCE FACT SHEET CALENDAR YEARS 2019 & 2020

Master of Public Administration- 2 years

On-Time Completion Rates (Graduation Rates)

Includes data for the two calendar years prior to reporting.

Calendar Year	Number of Students Who Began the Program	Students Available for Graduation	Number of On- Time Graduates	On-Time Completion Rate
2019	40	40	29	73%
2020	21	21	14	67%

Student's initials:	Date:			
Initial only after you h	ave had sufficier	t time to read an	d understand	the information.

Job Placement Rates (includes data for the two calendar years prior to reporting)

Calendar	Number of	Number of	Graduates	Graduates	Placement Rate %
Year	Students	Graduates	Available for	Employed in the	Employed in the
	Who		Employment	Field	Field
	Began				
	Program				
2019	40	35	35	0	0
2020	21	19	19	0	0

You may obtain from the institution a list of the employment positions determined to be in the field for which a student received education and training by contacting your academic advisor or a campus staff member.



Gainfully Employed Categories (includes data for the two calendar years prior to reporting)

Part-Time vs. Full-Time Employment

Calendar Year	Graduate Employed in the Field 20-29 Hours Per Week	Graduates Employed in the Field at Least 30 Hours Per Week	Total Graduates Employed in the Field
2019	0	0	0
2020	0	0	0

Single Position vs. Concurrent Aggregated Position

Calendar Year	Graduates Employed in the Field in a Single Position	Graduates Employed in the Field in Concurrent Aggregated Positions	Total Graduates Employed in the Field
2019	0	0	0
2020	0	0	0

b
u Self-Employed / Freelance Position

Calendar Year	Graduates Employed who are Self-	Total Graduates
	Employed or Working Freelance	Employed in the Field
2019	0	0
2020	0	0

Institutional Employment

Calendar Year	Graduates Employed in the Field who are Employed by the Institution, an Employer Owned by the Institution, or an Employer who Shares Ownership with the Institution.	Total Graduates Employed in the Field
2019	0	0
2020	0	0

Student's Initials:	Date:		
Initial only after ve	ou have had sufficient	time to read and unders	stand the information.

License Examination Passage Rates (includes data for the two calendar years prior to reporting)

Calendar	Number of	Number of	Number Who	Number Who	Passage
Year	Graduates in Calendar Year	Graduates Taking Exam	Passed First Available Exam	Failed First Available Exam	Rate
2019	0	0	0	0	N/A
2020	0	0	0	0	N/A

Licensure examination passage data is not available from the state agency administering the examination. We are unable to collect date from # graduates.

Student's Initials:	Date:	<u>-</u>
Initial only after y	ou have had sufficient time to read	and understand the information.

Salary and Wage Information (includes data for the two calendar years prior to reporting)

Annual salary and wages reported for graduates employed in the field.

	, ,						
Calendar	Graduates	Graduates	\$20,001	\$35,001	\$40,001	\$45,001	No Salary
Year	Available for	Employed in	-	-	-	-	Information
	Employment	Field	\$25,000	\$40,000	\$45,000	\$50,000	Reported
2019	0	0	0	0	0	0	0
2020	0	0	0	0	0	0	0


A list of sources used to substantiate salary disclosures is available from the school by contacting your academic advisor or a campus staff member.

Student's Initials: Initial only after you have		nt time to read and understand the information.
		Cost of Educational Program
Total charges for the proprogram is not completed	•	ts completing on-time in 2020: \$85,268. Additional charges may be incurred if the
Student's Initials: Initial only after you hav		nt time to read and understand the information.



Federal Student Loan Debt

	wost recent three	The percentage of	The average amount of	The percentage of
	year cohort default	enrolled students in	federal student loan debt	graduates in 2020
	rate, as reported by	2020-21 receiving	of 2020 graduates who	who took out
	the United State	federal student loans	took out federal student	federal student
	Department of	to pay for this	loans at this institution.	loans to pay for this
	Education. ¹	program.		program.
	1.0%	45%	\$68, 377	46%
	¹ The percentage of students v	who defaulted on their federal st	udent loans is called the Cohort	Default Rate (CDR). It shows
	the percentage of this school's	s students who were more than 2	70 days (9 months) behind on the	ir federal student loans within
	three years of when the first p	ayment was due. This is the mor	st recent CDR reported by the U.S	S. Department of Education.
	Student's Initials:			
	Initial only after you have h	nad sufficient time to read and	understand the information.	
T	his fact sheet is filed with the	Bureau for Private Postsecond	lary Education. Regardless of ar	y information you may have
re	elating to completion rates, pl	acement rates, starting salaries	, or license exam passage rates	, this fact sheet contains the
in	formation as calculated pursu	ant to state law.		
	• •		at have not been satisfactorily and	•
		-	at 2535 Capitol Oaks Drive, Suite	400, Sacramento, CA 95833,
W	ww.bppe.ca.gov, toll-free tele	phone number (888) 370-7589 o	or by fax (916) 263-1897.	
	Student Name - Print			
	Student Signature		 Date	
	Stadont Signataro		54.0	
	Seamus Durrica		11/19/2021	
		School Official	Date	



Definitions

- "Number of Students Who Began the Program" means the number of students who began a program who were scheduled to complete the program within 100% of the published program length within the reporting calendar year and excludes all students who cancelled during the cancellation period.
- "Students Available for Graduation" is the number of students who began the program minus the number of students who have died, been incarcerated, or been called to active military duty.
- "Number of On-time Graduates" is the number of students who completed the program within 100% of the published program length within the reporting calendar year.
- "On-time Completion Rate" is the number of on-time graduates divided by the number of students available for graduation.
- "150% Graduates" is the number of students who completed the program within 150% of the program length (includes on-time graduates).
- "150% Completion Rate" is the number of students who completed the program in the reported calendar year within 150% of the published program length, including on-time graduates, divided by the number of students available for graduation.
- "Graduates Available for Employment" means the number of graduates minus the number of graduates unavailable for employment.
- "Graduates Unavailable for Employment" means the graduates who, after graduation, die, become incarcerated, are
 called to active military duty, are international students that leave the United States or do not have a visa allowing
 employment in the United States, or are continuing their education in an accredited or bureau-approved
 postsecondary institution.
- "Graduates Employed in the Field" means graduates who beginning within six months after a student completes the
 applicable educational program are gainfully employed, whose employment has been reported, and for whom the
 institution has documented verification of employment. For occupations for which the state requires passing an
 examination, the six months period begins after the announcement of the examination results for the first examination
 available after a student completes an applicable educational program.
- "Placement Rate Employed in the Field" is calculated by dividing the number of graduates gainfully employed in the field by the number of graduates available for employment.
- "Number of Graduates Taking Exam" is the number of graduates who took the first available exam in the reported calendar year.



- student completed a program.
- "Passage Rate" is calculated by dividing the number of graduates who passed the exam by the number of graduates who took the reported licensing exam.
- "Number Who Passed First Available Exam" is the number of graduates who took and passed the first available licensing exam after completing the program.
- "Salary" is as reported by graduate or graduate's employer.
- "No Salary Information Reported" is the number of graduates for whom, after making reasonable attempts, the school was not able to obtain salary information.

e b

STUDENT'S RIGHT TO CANCEL

STUDENT'S RIGHT TO CANCEL

Students have the right to cancel their enrollment without any penalty or obligations and receive a full refund of charges paid through attendance at the first class session, or the seventh day after enrollment, whichever is later. After the end of the cancellation period, you also have the right to stop school at any time; and you have the right to receive a pro rata refund if you have completed 60 per cent or less of the scheduled days in the current payment period in your program through the last day of attendance.

A student who wishes to withdraw from the Middlebury Institute for academic or personal reasons may petition to do so at any time before the end of any semester. The petition may be obtained from the Records Office. Any refund of tuition will be based on the date of withdrawal. If you are using federal student financial aid funds to pay any portion of your tuition, you are only entitled to a refund of moneys not paid from federal student financial aid program funds. Cancellation shall occur when the student gives a dated, written notice of cancellation to MIIS. The written notice of cancellation, if sent by mail, is effective when deposited in the mail, properly addressed with postage prepaid, and does not require any particular form, so long as it is signed and dated. The student should keep proof of delivery from the post office until any tuition refund is received. If you are using federal student financial aid funds to pay any portion of your tuition, you are only entitled to a refund of moneys not paid from federal student financial aid program funds.

For the purpose of determining a refund under this section, a student shall be deemed to have withdrawn from a program of instruction when any of the following occurs:

- The student notifies the institution of the student's withdrawal or as of the date of the student's withdrawal, whichever is later.
- The institution terminates the student's enrollment for failure to maintain satisfactory progress; failure to abide
 by the rules and regulations of the institution; absences in excess of maximum set forth by the institution;
 and/or failure to meet financial obligations to the School.

NOTICE: YOU MAY ASSERT AGAINST THE HOLDER OF THE PROMISSORY NOTE YOU SIGNED IN ORDER TO FINANCE THE COST OF THE EDUCATIONAL PROGRAM ALL OF THE CLAIMS AND DEFENSES THAT YOU COULD ASSERT AGAINST THIS INSTITUTION, UP TO THE AMOUNT YOU HAVE ALREADY PAID UNDER THE PROMISSORY NOTE.

SCHOOL PERFORMANCE FACT SHEET CALENDAR YEARS 2019 & 2020

Certificate, Nonproliferation Studies 2 semesters

On-Time Completion Rates (Graduation Rates)

Includes data for the two calendar years prior to reporting.

Calendar Year	Number of Students Who Began the Program	Students Available for Graduation	Number of On- Time Graduates	On-Time Completion Rate
2019	1	1	1	100%
2020	1	1	1	100%

Student's	Initials	:Date:	
Initial only	after	ou have had sufficient time to r	ead and understand the information.

Job Placement Rates (includes data for the two calendar years prior to reporting)

Calendar Year	Number of Students Who Began Program	Number of Graduates	Graduates Available for Employment	Graduates Employed in the Field	Placement Rate % Employed in the Field
2019	1	1	1	0	0
2020	1	1	1	0	0

You may obtain from the institution a list of the employment positions determined to be in the field for which a student received education and training by contacting your academic advisor or a campus staff member.

Gainfully Employed Categories (includes data for the two calendar years prior to reporting)

Part-Time vs. Full-Time Employment

Calendar Year	Graduate Employed in the Field 20-29 Hours Per Week	Graduates Employed in the Field at Least 30 Hours Per Week	Total Graduates Employed in the Field
2019	0	0	0
2020	0	0	0

Single Position vs. Concurrent Aggregated Position

Calendar Year	Graduates Employed in the Field in a Single Position	Graduates Employed in the Field in Concurrent Aggregated Positions	Total Graduates Employed in the Field
2019	0	0	0
2020	0	0	0

b
u Self-Employed / Freelance Position

Calendar Year	Graduates Employed who are Self-	Total Graduates
	Employed or Working Freelance	Employed in the Field
2019	0	0
2020	0	0

Institutional Employment

Calendar Year	Graduates Employed in the Field who are Employed by the Institution, an Employer Owned by the Institution, or an Employer who Shares Ownership with the Institution.	Total Graduates Employed in the Field
2019	0	0
2020	0	0

Student's Initials:	Date:		
Initial only after vo	ou have had sufficient tir	me to read and understa	and the information.

License Examination Passage Rates (includes data for the two calendar years prior to reporting)

ı	Calendar	Number of	Number of	Number Who	Number Who	Passage
	Year	Graduates in	Graduates	Passed First	Failed First	Rate
		Calendar Year	Taking Exam	Available Exam	Available	
ı					Exam	
					LAGIII	
	2019	0	0	0	0	N/A

Licensure examination passage data is not available from the state agency administering the examination. We are unable to collect date from # graduates.

Student's Initials:	Date:			
Initial only after y	ou have had sufficier	it time to read and ເ	understand the i	information.

Salary and Wage Information (includes data for the two calendar years prior to reporting)

Annual salary and wages reported for graduates employed in the field.

	, , ,						
Calendar	Graduates	Graduates	\$20,001	\$35,001	\$40,001	\$45,001	No Salary
Year	Available for	Employed in	-	-	-	-	Information
	Employment	Field	\$25,000	\$40,000	\$45,000	\$50,000	Reported
2019	0	0	0	0	0	0	0
2020	0	0	0	0	0	0	0


A list of sources used to substantiate salary disclosures is available from the school by contacting your academic advisor or a campus staff member.

Student's Initials: Initial only after you have		nt time to read and understand the information.
		Cost of Educational Program
Total charges for the proprogram is not completed	•	ts completing on-time in 2020: \$35,540. Additional charges may be incurred if the
Student's Initials: Initial only after you hav		nt time to read and understand the information.



Federal Student Loan Debt

year cohort default rate, as reported by	11		The percentage of
rate, as reported by	enrolled students in	federal student loan debt	graduates in 2020
iato, ao iopoitoa by	2020-21 receiving	of 2020 graduates who	who took out
the United State	federal student loans	took out federal student	federal student
Department of	to pay for this	loans at this institution.	loans to pay for this
Education. ¹	program.		program.
1.0%	n/a	n/a	n/a
¹ The percentage of students v	who defaulted on their federal s	tudent loans is called the Cohort	Default Rate (CDR). It shows
-		270 days (9 months) behind on the	
three years of when the first p	ayment was due. This is the mo	ost recent CDR reported by the U.	S. Department of Education.
Student's Initials:	_Date:		
Initial only after you have h	ad sufficient time to read and	I understand the information.	
nformation as calculated pursu ony questions a student may h e directed to the Bureau for Pr	ave regarding this fact sheet th	at have not been satisfactorily and	swarad by the inetitution may
/ww.bppe.ca.gov, toll-free tele	phone number (888) 370-7589 (•	•
ww.bppe.ca.gov, toll-free tele	-	•	•
	-	•	•
Student Name - Print Student Signature	ohone number (888) 370-7589 (or by fax (916) 263-1897.	•
Student Name - Print	ohone number (888) 370-7589 (or by fax (916) 263-1897.	•
Student Name - Print Student Signature	ohone number (888) 370-7589 o	Date	•
Student Name - Print Student Signature	ohone number (888) 370-7589 o	Date	•
Student Name - Print Student Signature	ohone number (888) 370-7589 o	Date	•



Definitions

- "Number of Students Who Began the Program" means the number of students who began a program who were scheduled to complete the program within 100% of the published program length within the reporting calendar year and excludes all students who cancelled during the cancellation period.
- "Students Available for Graduation" is the number of students who began the program minus the number of students who have died, been incarcerated, or been called to active military duty.
- "Number of On-time Graduates" is the number of students who completed the program within 100% of the published program length within the reporting calendar year.
- "On-time Completion Rate" is the number of on-time graduates divided by the number of students available for graduation.
- "150% Graduates" is the number of students who completed the program within 150% of the program length (includes on-time graduates).
- "150% Completion Rate" is the number of students who completed the program in the reported calendar year within 150% of the published program length, including on-time graduates, divided by the number of students available for graduation.
- "Graduates Available for Employment" means the number of graduates minus the number of graduates unavailable for employment.
- "Graduates Unavailable for Employment" means the graduates who, after graduation, die, become incarcerated, are
 called to active military duty, are international students that leave the United States or do not have a visa allowing
 employment in the United States, or are continuing their education in an accredited or bureau-approved
 postsecondary institution.
- "Graduates Employed in the Field" means graduates who beginning within six months after a student completes the
 applicable educational program are gainfully employed, whose employment has been reported, and for whom the
 institution has documented verification of employment. For occupations for which the state requires passing an
 examination, the six months period begins after the announcement of the examination results for the first examination
 available after a student completes an applicable educational program.
- "Placement Rate Employed in the Field" is calculated by dividing the number of graduates gainfully employed in the field by the number of graduates available for employment.
- "Number of Graduates Taking Exam" is the number of graduates who took the first available exam in the reported calendar year.



- student completed a program.
- "Passage Rate" is calculated by dividing the number of graduates who passed the exam by the number of graduates who took the reported licensing exam.
- "Number Who Passed First Available Exam" is the number of graduates who took and passed the first available licensing exam after completing the program.
- "Salary" is as reported by graduate or graduate's employer.
- "No Salary Information Reported" is the number of graduates for whom, after making reasonable attempts, the school was not able to obtain salary information.

e b

STUDENT'S RIGHT TO CANCEL

STUDENT'S RIGHT TO CANCEL

Students have the right to cancel their enrollment without any penalty or obligations and receive a full refund of charges paid through attendance at the first class session, or the seventh day after enrollment, whichever is later. After the end of the cancellation period, you also have the right to stop school at any time; and you have the right to receive a pro rata refund if you have completed 60 per cent or less of the scheduled days in the current payment period in your program through the last day of attendance.

A student who wishes to withdraw from the Middlebury Institute for academic or personal reasons may petition to do so at any time before the end of any semester. The petition may be obtained from the Records Office. Any refund of tuition will be based on the date of withdrawal. If you are using federal student financial aid funds to pay any portion of your tuition, you are only entitled to a refund of moneys not paid from federal student financial aid program funds. Cancellation shall occur when the student gives a dated, written notice of cancellation to MIIS. The written notice of cancellation, if sent by mail, is effective when deposited in the mail, properly addressed with postage prepaid, and does not require any particular form, so long as it is signed and dated. The student should keep proof of delivery from the post office until any tuition refund is received. If you are using federal student financial aid funds to pay any portion of your tuition, you are only entitled to a refund of moneys not paid from federal student financial aid program funds.

For the purpose of determining a refund under this section, a student shall be deemed to have withdrawn from a program of instruction when any of the following occurs:

- The student notifies the institution of the student's withdrawal or as of the date of the student's withdrawal, whichever is later.
- The institution terminates the student's enrollment for failure to maintain satisfactory progress; failure to abide
 by the rules and regulations of the institution; absences in excess of maximum set forth by the institution;
 and/or failure to meet financial obligations to the School.

NOTICE: YOU MAY ASSERT AGAINST THE HOLDER OF THE PROMISSORY NOTE YOU SIGNED IN ORDER TO FINANCE THE COST OF THE EDUCATIONAL PROGRAM ALL OF THE CLAIMS AND DEFENSES THAT YOU COULD ASSERT AGAINST THIS INSTITUTION, UP TO THE AMOUNT YOU HAVE ALREADY PAID UNDER THE PROMISSORY NOTE.

SCHOOL PERFORMANCE FACT SHEET CALENDAR YEARS 2019 & 2020

Master of Arts, Nonproliferation and Terrorism Studies 4 semesters

On-Time Completion Rates (Graduation Rates)

Includes data for the two calendar years prior to reporting.

Calendar	Number of Students	Students	Number of On-	On-Time
Year	Who Began the	Available for	Time	Completion Rate
	Program	Graduation	Graduates	
2019	75	75	48	64%
2020	86	86	57	66%

Student's Initials:	_Date:
Initial only after you have h	ad sufficient time to read and understand the information.

Job Placement Rates (includes data for the two calendar years prior to reporting)

Calendar	Number of	Number of	Graduates	Graduates	Placement Rate %
Year	Students Who Began Program	Graduates	Available for Employment	Employed in the Field	Employed in the Field
2019	75	63	63	0	0
2020	86	76	76	0	0

You may obtain from the institution a list of the employment positions determined to be in the field for which a student received education and training by contacting your academic advisor or a campus staff member.

Gainfully Employed Categories (includes data for the two calendar years prior to reporting)

Part-Time vs. Full-Time Employment

	Calendar Year	Graduate Employed in the Field 20-29 Hours Per Week	Graduates Employed in the Field at Least 30 Hours Per Week	Total Graduates Employed in the Field
Ī	2019	0	0	0
	2020	0	0	0

Single Position vs. Concurrent Aggregated Position

Calendar Year	Graduates Employed in the Field in a Single Position	Graduates Employed in the Field in Concurrent Aggregated Positions	Total Graduates Employed in the Field
2019	0	0	0
2020	0	0	0

b
u Self-Employed / Freelance Position
M

Calendar Year	Graduates Employed who are Self-	Total Graduates
	Employed or Working Freelance	Employed in the Field
2019	0	0
2020	0	0

Institutional Employment

Calendar Year	Graduates Employed in the Field who are Employed by the Institution, an Employer Owned by the Institution, or an Employer who Shares Ownership with the Institution.	Total Graduates Employed in the Field
2019	0	0
2020	0	0

Student's Initials:	Date:		
Initial only after vo	ou have had sufficient tii	ne to read and unders	stand the information.

License Examination Passage Rates (includes data for the two calendar years prior to reporting)

Calendar	Number of	Number of	Number Who	Number Who	Passage
Year	Graduates in Calendar Year	Graduates Taking Exam	Passed First Available Exam	Failed First Available Exam	Rate
2019	0	0	0	0	N/A
2020	0	0	0	0	N/A

Licensure examination passage data is not available from the state agency administering the examination. We are unable to collect date from # graduates.

Student's Initials:	Date:	_
Initial only after y	ou have had sufficient time to read	and understand the information.

Salary and Wage Information (includes data for the two calendar years prior to reporting)

Annual salary and wages reported for graduates employed in the field.

	, , ,						
Calendar	Graduates	Graduates	\$20,001	\$35,001	\$40,001	\$45,001	No Salary
Year	Available for	Employed in	-	-	-	-	Information
	Employment	Field	\$25,000	\$40,000	\$45,000	\$50,000	Reported
2019	0	0	0	0	0	0	0
2020	0	0	0	0	0	0	0

A list of sources used to substantiate salary disclosures is available from the school by contacting your academic advisor or a campus staff member.

Student's Initials: Initial only after you ha		nt time to read and understand the information.
		Cost of Educational Program
Total charges for the pro	•	ts completing on-time in 2020: \$85,268. Additional charges may be incurred if the
Student's Initials: Initial only after you have		nt time to read and understand the information.



Federal Student Loan Debt

year cohort default		The average amount of	The percentage of
-	enrolled students in	federal student loan debt	graduates in 2020
rate, as reported by	2020-21 receiving	of 2020 graduates who	who took out
the United State	federal student loans	took out federal student	federal student
Department of	to pay for this	loans at this institution.	loans to pay for this
Education. ¹	program.		program.
1.0%	45%	\$68, 377	46%
the percentage of this school's	students who were more than 2	tudent loans is called the Cohort 270 days (9 months) behind on the est recent CDR reported by the U.	eir federal student loans within
Student's Initials:	Date:		
Initial only after you have h	ad sufficient time to read and	I understand the information.	
nformation as calculated pursua	ani io siale iaw.		
ny questions a student may ha	ave regarding this fact sheet th vate Postsecondary Education	at have not been satisfactorily and at 2535 Capitol Oaks Drive, Suite or by fax (916) 263-1897.	•
Any questions a student may have directed to the Bureau for Privoww.bppe.ca.gov, toll-free telep	ave regarding this fact sheet th vate Postsecondary Education	at 2535 Capitol Oaks Drive, Suite	•



Definitions

- "Number of Students Who Began the Program" means the number of students who began a program who were scheduled to complete the program within 100% of the published program length within the reporting calendar year and excludes all students who cancelled during the cancellation period.
- "Students Available for Graduation" is the number of students who began the program minus the number of students who have died, been incarcerated, or been called to active military duty.
- "Number of On-time Graduates" is the number of students who completed the program within 100% of the published program length within the reporting calendar year.
- "On-time Completion Rate" is the number of on-time graduates divided by the number of students available for graduation.
- "150% Graduates" is the number of students who completed the program within 150% of the program length (includes on-time graduates).
- "150% Completion Rate" is the number of students who completed the program in the reported calendar year within 150% of the published program length, including on-time graduates, divided by the number of students available for graduation.
- "Graduates Available for Employment" means the number of graduates minus the number of graduates unavailable for employment.
- "Graduates Unavailable for Employment" means the graduates who, after graduation, die, become incarcerated, are
 called to active military duty, are international students that leave the United States or do not have a visa allowing
 employment in the United States, or are continuing their education in an accredited or bureau-approved
 postsecondary institution.
- "Graduates Employed in the Field" means graduates who beginning within six months after a student completes the
 applicable educational program are gainfully employed, whose employment has been reported, and for whom the
 institution has documented verification of employment. For occupations for which the state requires passing an
 examination, the six months period begins after the announcement of the examination results for the first examination
 available after a student completes an applicable educational program.
- "Placement Rate Employed in the Field" is calculated by dividing the number of graduates gainfully employed in the field by the number of graduates available for employment.
- "Number of Graduates Taking Exam" is the number of graduates who took the first available exam in the reported calendar year.



- student completed a program.
- "Passage Rate" is calculated by dividing the number of graduates who passed the exam by the number of graduates who took the reported licensing exam.
- "Number Who Passed First Available Exam" is the number of graduates who took and passed the first available licensing exam after completing the program.
- "Salary" is as reported by graduate or graduate's employer.
- "No Salary Information Reported" is the number of graduates for whom, after making reasonable attempts, the school was not able to obtain salary information.

e b

STUDENT'S RIGHT TO CANCEL

STUDENT'S RIGHT TO CANCEL

Students have the right to cancel their enrollment without any penalty or obligations and receive a full refund of charges paid through attendance at the first class session, or the seventh day after enrollment, whichever is later. After the end of the cancellation period, you also have the right to stop school at any time; and you have the right to receive a pro rata refund if you have completed 60 per cent or less of the scheduled days in the current payment period in your program through the last day of attendance.

A student who wishes to withdraw from the Middlebury Institute for academic or personal reasons may petition to do so at any time before the end of any semester. The petition may be obtained from the Records Office. Any refund of tuition will be based on the date of withdrawal. If you are using federal student financial aid funds to pay any portion of your tuition, you are only entitled to a refund of moneys not paid from federal student financial aid program funds. Cancellation shall occur when the student gives a dated, written notice of cancellation to MIIS. The written notice of cancellation, if sent by mail, is effective when deposited in the mail, properly addressed with postage prepaid, and does not require any particular form, so long as it is signed and dated. The student should keep proof of delivery from the post office until any tuition refund is received. If you are using federal student financial aid funds to pay any portion of your tuition, you are only entitled to a refund of moneys not paid from federal student financial aid program funds.

For the purpose of determining a refund under this section, a student shall be deemed to have withdrawn from a program of instruction when any of the following occurs:

- The student notifies the institution of the student's withdrawal or as of the date of the student's withdrawal, whichever is later.
- The institution terminates the student's enrollment for failure to maintain satisfactory progress; failure to abide
 by the rules and regulations of the institution; absences in excess of maximum set forth by the institution;
 and/or failure to meet financial obligations to the School.

NOTICE: YOU MAY ASSERT AGAINST THE HOLDER OF THE PROMISSORY NOTE YOU SIGNED IN ORDER TO FINANCE THE COST OF THE EDUCATIONAL PROGRAM ALL OF THE CLAIMS AND DEFENSES THAT YOU COULD ASSERT AGAINST THIS INSTITUTION, UP TO THE AMOUNT YOU HAVE ALREADY PAID UNDER THE PROMISSORY NOTE.

SCHOOL PERFORMANCE FACT SHEET CALENDAR YEARS 2019 & 2020

Master of Arts, Teaching English to Speakers of Other Languages
3 semesters

On-Time Completion Rates (Graduation Rates)

Includes data for the two calendar years prior to reporting.

Calendar	Number of Students	Students	Number of On-	On-Time
Year	Who Began the	Available for	Time	Completion Rate
	Program	Graduation	Graduates	
2019	9	9	4	44%
2020	20	20	9	45%

Student's Initials:	Date:			
Initial only after ve	ou have had sufficien	t time to read a	and understand tl	he information.

Job Placement Rates (includes data for the two calendar years prior to reporting)

Calendar	Number of	Number of	Graduates	Graduates	Placement Rate %
Year	Students Who Began Program	Graduates	Available for Employment	Employed in the Field	Employed in the Field
2019	9	6	6	0	0
2020	20	13	13	0	0

You may obtain from the institution a list of the employment positions determined to be in the field for which a student received education and training by contacting your academic advisor or a campus staff member.

Gainfully Employed Categories (includes data for the two calendar years prior to reporting)

Part-Time vs. Full-Time Employment

Calendar Year	Graduate Employed in the Field 20-29 Hours Per Week	Graduates Employed in the Field at Least 30 Hours Per Week	Total Graduates Employed in the Field
2019	0	0	0
2020	0	0	0

Single Position vs. Concurrent Aggregated Position

Calendar Year	Graduates Employed in the Field in a Single Position	Graduates Employed in the Field in Concurrent Aggregated Positions	Total Graduates Employed in the Field
2019	0	0	0
2020	0	0	0

b
u Self-Employed / Freelance Position
M

Calendar Year	Graduates Employed who are Self-	Total Graduates
	Employed or Working Freelance	Employed in the Field
2019	0	0
2020	0	0

Institutional Employment

Calendar Year	Graduates Employed in the Field who are Employed by the Institution, an Employer Owned by the Institution, or an Employer who Shares Ownership with the Institution.	Total Graduates Employed in the Field
2019	0	0
2020	0	0

Student's Initials:	Date:			
Initial only after ve	ou have had sufficient	time to read and	understand t	he information.

License Examination Passage Rates (includes data for the two calendar years prior to reporting)

Calendar	Number of	Number of	Number Who	Number Who	Passage
Year	Graduates in Calendar Year	Graduates Taking Exam	Passed First Available Exam	Failed First Available Exam	Rate
2019	0	0	0	0	N/A
2020	0	0	0	0	N/A

Licensure examination passage data is not available from the state agency administering the examination. We are unable to collect date from # graduates.

Student's Initials:	Date:	<u>_</u>
Initial only after y	ou have had sufficient time to reac	I and understand the information.

Salary and Wage Information (includes data for the two calendar years prior to reporting)

Annual salary and wages reported for graduates employed in the field.

	, , ,		. ,				
Calendar	Graduates	Graduates	\$20,001	\$35,001	\$40,001	\$45,001	No Salary
Year	Available for	Employed in	-	-	-	-	Information
	Employment	Field	\$25,000	\$40,000	\$45,000	\$50,000	Reported
2019	0	0	0	0	0	0	0
2020	0	0	0	0	0	0	0

A list of sources used to substantiate salary disclosures is available from the school by contacting your academic advisor or a campus staff member.

Student's Initials: Initial only after you hav		me to read and understand the information.
	<u>C</u>	ost of Educational Program
Total charges for the prog program is not completed		ompleting on-time in 2020: \$56,850. Additional charges may be incurred if the
Student's Initials: Initial only after you hav		me to read and understand the information.



Federal Student Loan Debt

	wost recent three	The percentage of	The average amount of	The percentage of			
	year cohort default	enrolled students in	federal student loan debt	graduates in 2020			
	rate, as reported by	2020-21 receiving	of 2020 graduates who	who took out			
	the United State	federal student loans	took out federal student	federal student			
	Department of	to pay for this	loans at this institution.	loans to pay for this			
	Education. ¹	program.		program.			
	1.0%	45%	\$68,377	46%			
	,		tudent loans is called the Cohort	` '			
			70 days (9 months) behind on the				
	three years of when the first p	ayment was due. This is the mo	st recent CDR reported by the U.	S. Department of Education.			
	Student's Initials:						
	Initial only after you have had sufficient time to read and understand the information.						
re ir A	elating to completion rates, platormation as calculated pursuany questions a student may he directed to the Bureau for Pr	acement rates, starting salaries ant to state law. ave regarding this fact sheet that	dary Education. Regardless of ar , or license exam passage rates at have not been satisfactorily and at 2535 Capitol Oaks Drive, Suite or by fax (916) 263-1897.	, this fact sheet contains the swered by the institution may			
	Student Name - Print						
	Student Signature		Date				
	Seams Durrier		11/19/2021				
		School Official	Date				



Definitions

- "Number of Students Who Began the Program" means the number of students who began a program who were scheduled to complete the program within 100% of the published program length within the reporting calendar year and excludes all students who cancelled during the cancellation period.
- "Students Available for Graduation" is the number of students who began the program minus the number of students who have died, been incarcerated, or been called to active military duty.
- "Number of On-time Graduates" is the number of students who completed the program within 100% of the published program length within the reporting calendar year.
- "On-time Completion Rate" is the number of on-time graduates divided by the number of students available for graduation.
- "150% Graduates" is the number of students who completed the program within 150% of the program length (includes on-time graduates).
- "150% Completion Rate" is the number of students who completed the program in the reported calendar year within 150% of the published program length, including on-time graduates, divided by the number of students available for graduation.
- "Graduates Available for Employment" means the number of graduates minus the number of graduates unavailable for employment.
- "Graduates Unavailable for Employment" means the graduates who, after graduation, die, become incarcerated, are
 called to active military duty, are international students that leave the United States or do not have a visa allowing
 employment in the United States, or are continuing their education in an accredited or bureau-approved
 postsecondary institution.
- "Graduates Employed in the Field" means graduates who beginning within six months after a student completes the
 applicable educational program are gainfully employed, whose employment has been reported, and for whom the
 institution has documented verification of employment. For occupations for which the state requires passing an
 examination, the six months period begins after the announcement of the examination results for the first examination
 available after a student completes an applicable educational program.
- "Placement Rate Employed in the Field" is calculated by dividing the number of graduates gainfully employed in the field by the number of graduates available for employment.
- "Number of Graduates Taking Exam" is the number of graduates who took the first available exam in the reported calendar year.



- student completed a program.
- "Passage Rate" is calculated by dividing the number of graduates who passed the exam by the number of graduates who took the reported licensing exam.
- "Number Who Passed First Available Exam" is the number of graduates who took and passed the first available licensing exam after completing the program.
- "Salary" is as reported by graduate or graduate's employer.
- "No Salary Information Reported" is the number of graduates for whom, after making reasonable attempts, the school was not able to obtain salary information.

e b

STUDENT'S RIGHT TO CANCEL

STUDENT'S RIGHT TO CANCEL

Students have the right to cancel their enrollment without any penalty or obligations and receive a full refund of charges paid through attendance at the first class session, or the seventh day after enrollment, whichever is later. After the end of the cancellation period, you also have the right to stop school at any time; and you have the right to receive a pro rata refund if you have completed 60 per cent or less of the scheduled days in the current payment period in your program through the last day of attendance.

A student who wishes to withdraw from the Middlebury Institute for academic or personal reasons may petition to do so at any time before the end of any semester. The petition may be obtained from the Records Office. Any refund of tuition will be based on the date of withdrawal. If you are using federal student financial aid funds to pay any portion of your tuition, you are only entitled to a refund of moneys not paid from federal student financial aid program funds. Cancellation shall occur when the student gives a dated, written notice of cancellation to MIIS. The written notice of cancellation, if sent by mail, is effective when deposited in the mail, properly addressed with postage prepaid, and does not require any particular form, so long as it is signed and dated. The student should keep proof of delivery from the post office until any tuition refund is received. If you are using federal student financial aid funds to pay any portion of your tuition, you are only entitled to a refund of moneys not paid from federal student financial aid program funds.

For the purpose of determining a refund under this section, a student shall be deemed to have withdrawn from a program of instruction when any of the following occurs:

- The student notifies the institution of the student's withdrawal or as of the date of the student's withdrawal, whichever is later.
- The institution terminates the student's enrollment for failure to maintain satisfactory progress; failure to abide by the rules and regulations of the institution; absences in excess of maximum set forth by the institution; and/or failure to meet financial obligations to the School.

NOTICE: YOU MAY ASSERT AGAINST THE HOLDER OF THE PROMISSORY NOTE YOU SIGNED IN ORDER TO FINANCE THE COST OF THE EDUCATIONAL PROGRAM ALL OF THE CLAIMS AND DEFENSES THAT YOU COULD ASSERT AGAINST THIS INSTITUTION, UP TO THE AMOUNT YOU HAVE ALREADY PAID UNDER THE PROMISSORY NOTE.

SCHOOL PERFORMANCE FACT SHEET CALENDAR YEARS 2019 & 2020

Master of Arts, Teaching Foreign Language 3 semesters

On-Time Completion Rates (Graduation Rates)

Includes data for the two calendar years prior to reporting.

Calendar Year	Number of Students Who Began the Program	an the Available for		On-Time Completion Rate	
2019			Graduates 3	38%	
2020	7	7	3	43%	

Student's Initials	:Date:		
Initial only after y	ou have had sufficient tim	ne to read and understand	d the information.

Job Placement Rates (includes data for the two calendar years prior to reporting)

Calendar Year	Number of Students Gradu Who Began Program 8		Graduates Available for Employment	Graduates Employed in the Field	Placement Rate % Employed in the Field
2019	8	4	4	0	0
2020	7	6	6	0	0

You may obtain from the institution a list of the employment positions determined to be in the field for which a student received education and training by contacting your academic advisor or a campus staff member.

Gainfully Employed Categories (includes data for the two calendar years prior to reporting)

Part-Time vs. Full-Time Employment

Calendar Year	Graduate Employed in the Field 20-29 Hours Per Week	Graduates Employed in the Field at Least 30 Hours Per Week	Total Graduates Employed in the Field	
2019	0	0	0	
2020	0	0	0	

Single Position vs. Concurrent Aggregated Position

Calendar Year	Graduates Employed in the Field in a Single Position	Graduates Employed in the Field in Concurrent Aggregated Positions	Total Graduates Employed in the Field	
2019	0	0	0	
2020	0	0	0	

b
u Self-Employed / Freelance Position

Calendar Year	Graduates Employed who are Self-	Total Graduates
	Employed or Working Freelance	Employed in the Field
2019	0	0
2020	0	0

Institutional Employment

Calendar Year	Graduates Employed in the Field who are Employed by the Institution, an Employer Owned by the Institution, or an Employer who Shares Ownership with the Institution.	Total Graduates Employed in the Field
2019	0	0
2020	0	0

Student's Initials:	Date:			
Initial only after ve	ou have had sufficient	time to read and	understand t	he information.

License Examination Passage Rates (includes data for the two calendar years prior to reporting)

Calendar	Number of	Number of	Number Who	Number Who	Passage
Year	Graduates in Calendar Year	Graduates Taking Exam	Passed First Available Exam	Failed First Available Exam	Rate
2019	0	0	0	0	N/A
2020	0	0	0	0	N/A

Licensure examination passage data is not available from the state agency administering the examination. We are unable to collect date from # graduates.

Student's Initials:	Date:	<u>_</u>
Initial only after y	ou have had sufficient time to reac	I and understand the information.

Salary and Wage Information (includes data for the two calendar years prior to reporting)

Annual salary and wages reported for graduates employed in the field.

		•					
Calendar	Graduates	Graduates	\$20,001	\$35,001	\$40,001	\$45,001	No Salary
Year	Available for	Employed in	-	-	-	-	Information
	Employment	Field	\$25,000	\$40,000	\$45,000	\$50,000	Reported
2019	0	0	0	0	0	0	0
2020	0	0	0	0	0	0	0

A list of sources used to substantiate salary disclosures is available from the school by contacting your academic advisor or a campus staff member.

Student's Initials: Initial only after you have		nt time to read and understand the information.
		Cost of Educational Program
Total charges for the program is not completed	•	ts completing on-time in 2020: \$63,951. Additional charges may be incurred if the
Student's Initials: Initial only after you hav		nt time to read and understand the information.



Federal Student Loan Debt

	wost recent three	The percentage of	The average amount of	The percentage of
	year cohort default	enrolled students in	federal student loan debt	graduates in 2020
	rate, as reported by	2020-21 receiving	of 2020 graduates who	who took out
	the United State	federal student loans	took out federal student	federal student
	Department of	to pay for this	loans at this institution.	loans to pay for this
	Education. ¹	program.		program.
	1.0%	45%	\$68,377	46%
	,		tudent loans is called the Cohort	` '
			70 days (9 months) behind on the	
	three years of when the first p	ayment was due. This is the mo	st recent CDR reported by the U.	S. Department of Education.
	Student's Initials:			
	Initial only after you have h	ad sufficient time to read and	understand the information.	
re ir A	elating to completion rates, platormation as calculated pursuany questions a student may he directed to the Bureau for Pr	acement rates, starting salaries ant to state law. ave regarding this fact sheet that	dary Education. Regardless of ar , or license exam passage rates at have not been satisfactorily and at 2535 Capitol Oaks Drive, Suite or by fax (916) 263-1897.	, this fact sheet contains the swered by the institution may
	Student Name - Print			
	Student Signature		Date	
	Seams Durrier		11/19/2021	
		School Official	Date	



Definitions

- "Number of Students Who Began the Program" means the number of students who began a program who were scheduled to complete the program within 100% of the published program length within the reporting calendar year and excludes all students who cancelled during the cancellation period.
- "Students Available for Graduation" is the number of students who began the program minus the number of students who have died, been incarcerated, or been called to active military duty.
- "Number of On-time Graduates" is the number of students who completed the program within 100% of the published program length within the reporting calendar year.
- "On-time Completion Rate" is the number of on-time graduates divided by the number of students available for graduation.
- "150% Graduates" is the number of students who completed the program within 150% of the program length (includes on-time graduates).
- "150% Completion Rate" is the number of students who completed the program in the reported calendar year within 150% of the published program length, including on-time graduates, divided by the number of students available for graduation.
- "Graduates Available for Employment" means the number of graduates minus the number of graduates unavailable for employment.
- "Graduates Unavailable for Employment" means the graduates who, after graduation, die, become incarcerated, are
 called to active military duty, are international students that leave the United States or do not have a visa allowing
 employment in the United States, or are continuing their education in an accredited or bureau-approved
 postsecondary institution.
- "Graduates Employed in the Field" means graduates who beginning within six months after a student completes the
 applicable educational program are gainfully employed, whose employment has been reported, and for whom the
 institution has documented verification of employment. For occupations for which the state requires passing an
 examination, the six months period begins after the announcement of the examination results for the first examination
 available after a student completes an applicable educational program.
- "Placement Rate Employed in the Field" is calculated by dividing the number of graduates gainfully employed in the field by the number of graduates available for employment.
- "Number of Graduates Taking Exam" is the number of graduates who took the first available exam in the reported calendar year.



- student completed a program.
- "Passage Rate" is calculated by dividing the number of graduates who passed the exam by the number of graduates who took the reported licensing exam.
- "Number Who Passed First Available Exam" is the number of graduates who took and passed the first available licensing exam after completing the program.
- "Salary" is as reported by graduate or graduate's employer.
- "No Salary Information Reported" is the number of graduates for whom, after making reasonable attempts, the school was not able to obtain salary information.

e b

STUDENT'S RIGHT TO CANCEL

STUDENT'S RIGHT TO CANCEL

Students have the right to cancel their enrollment without any penalty or obligations and receive a full refund of charges paid through attendance at the first class session, or the seventh day after enrollment, whichever is later. After the end of the cancellation period, you also have the right to stop school at any time; and you have the right to receive a pro rata refund if you have completed 60 per cent or less of the scheduled days in the current payment period in your program through the last day of attendance.

A student who wishes to withdraw from the Middlebury Institute for academic or personal reasons may petition to do so at any time before the end of any semester. The petition may be obtained from the Records Office. Any refund of tuition will be based on the date of withdrawal. If you are using federal student financial aid funds to pay any portion of your tuition, you are only entitled to a refund of moneys not paid from federal student financial aid program funds. Cancellation shall occur when the student gives a dated, written notice of cancellation to MIIS. The written notice of cancellation, if sent by mail, is effective when deposited in the mail, properly addressed with postage prepaid, and does not require any particular form, so long as it is signed and dated. The student should keep proof of delivery from the post office until any tuition refund is received. If you are using federal student financial aid funds to pay any portion of your tuition, you are only entitled to a refund of moneys not paid from federal student financial aid program funds.

For the purpose of determining a refund under this section, a student shall be deemed to have withdrawn from a program of instruction when any of the following occurs:

- The student notifies the institution of the student's withdrawal or as of the date of the student's withdrawal, whichever is later.
- The institution terminates the student's enrollment for failure to maintain satisfactory progress; failure to abide by the rules and regulations of the institution; absences in excess of maximum set forth by the institution; and/or failure to meet financial obligations to the School.

NOTICE: YOU MAY ASSERT AGAINST THE HOLDER OF THE PROMISSORY NOTE YOU SIGNED IN ORDER TO FINANCE THE COST OF THE EDUCATIONAL PROGRAM ALL OF THE CLAIMS AND DEFENSES THAT YOU COULD ASSERT AGAINST THIS INSTITUTION, UP TO THE AMOUNT YOU HAVE ALREADY PAID UNDER THE PROMISSORY NOTE.

SCHOOL PERFORMANCE FACT SHEET CALENDAR YEARS 2019 & 2020

Master of Arts, Translation and Interpretation 4 semesters

On-Time Completion Rates (Graduation Rates)

Includes data for the two calendar years prior to reporting.

Calendar Year	Number of Students Who Began the Program	Students Available for Graduation	Number of On- Time Graduates	On-Time Completion Rate
2019	26	26	16	62%
2020	30	30	17	57%

Student's Initials	:Date:	
Initial only after y	ou have had suffic	ient time to read and understand the information.

Job Placement Rates (includes data for the two calendar years prior to reporting)

Calendar Year	Number of Students Who Began Program	Number of Graduates	Graduates Available for Employment	Graduates Employed in the Field	Placement Rate % Employed in the Field
2019	26	20	20	0	0
2020	30	21	21	0	0

You may obtain from the institution a list of the employment positions determined to be in the field for which a student received education and training by contacting your academic advisor or a campus staff member.

Gainfully Employed Categories (includes data for the two calendar years prior to reporting)

Part-Time vs. Full-Time Employment

Calendar Year	Graduate Employed in the Field 20-29 Hours Per Week	Graduates Employed in the Field at Least 30 Hours Per Week	Total Graduates Employed in the Field
2019	0	0	0
2020	0	0	0

Single Position vs. Concurrent Aggregated Position

Calendar Year	Graduates Employed in the Field in a Single Position	Graduates Employed in the Field in Concurrent Aggregated Positions	Total Graduates Employed in the Field
2019	0	0	0
2020	0	0	0

b
u Self-Employed / Freelance Position

Calendar Year	Graduates Employed who are Self-	Total Graduates
	Employed or Working Freelance	Employed in the Field
2019	0	0
2020	0	0

Institutional Employment

Calendar Year	Graduates Employed in the Field who are Employed by the Institution, an Employer Owned by the Institution, or an Employer who Shares Ownership with the Institution.	Total Graduates Employed in the Field
2019	0	0
2020	0	0

Student's Initials:	Date:			
Initial only after ve	ou have had sufficient	time to read and	understand t	he information.

License Examination Passage Rates (includes data for the two calendar years prior to reporting)

Calendar	Number of	Number of	Number Who	Number Who	Passage
Year	Graduates in Calendar Year	Graduates Taking Exam	Passed First Available Exam	Failed First Available Exam	Rate
2019	0	0	0	0	N/A
2020	0	0	0	0	N/A

Licensure examination passage data is not available from the state agency administering the examination. We are unable to collect date from # graduates.

Student's Initials:	Date:	<u>_</u>
Initial only after y	ou have had sufficient time to reac	I and understand the information.

Salary and Wage Information (includes data for the two calendar years prior to reporting)

Annual salary and wages reported for graduates employed in the field.

	, , ,		. ,				
Calendar	Graduates	Graduates	\$20,001	\$35,001	\$40,001	\$45,001	No Salary
Year	Available for	Employed in	-	-	-	-	Information
	Employment	Field	\$25,000	\$40,000	\$45,000	\$50,000	Reported
2019	0	0	0	0	0	0	0
2020	0	0	0	0	0	0	0

A list of sources used to substantiate salary disclosures is available from the school by contacting your academic advisor or a campus staff member.

Student's Initials:Date: Initial only after you have had sufficient time to read and understand the information.						
		Cost of Educational Program				
Total charges for the proprogram is not complete	•	its completing on-time in 2020: \$85,268. Additional charges may be incurred if the				
Student's Initials: Initial only after you ha		nt time to read and understand the information.				



Federal Student Loan Debt

	wost recent three	The percentage of	The average amount of	The percentage of			
	year cohort default	enrolled students in	federal student loan debt	graduates in 2020			
	rate, as reported by	2020-21 receiving	of 2020 graduates who	who took out			
	the United State	federal student loans	took out federal student	federal student			
	Department of	to pay for this	loans at this institution.	loans to pay for this			
	Education. ¹	program.		program.			
	1.0%	45%	\$68,377	46%			
	¹ The percentage of students who defaulted on their federal student loans is called the Cohort Default Rate (CDR). It shows						
	the percentage of this school's students who were more than 270 days (9 months) behind on their federal student loans within three years of when the first payment was due. This is the most recent CDR reported by the U.S. Department of Education.						
	three years of when the first p	ayment was due. This is the mo	st recent CDR reported by the U.S	S. Department of Education.			
	Student's Initials:						
	Initial only after you have h	ad sufficient time to read and	understand the information.				
in A b	nformation as calculated pursu any questions a student may h e directed to the Bureau for Pr	This fact sheet is filed with the Bureau for Private Postsecondary Education. Regardless of any information you may have relating to completion rates, placement rates, starting salaries, or license exam passage rates, this fact sheet contains the information as calculated pursuant to state law. Any questions a student may have regarding this fact sheet that have not been satisfactorily answered by the institution may be directed to the Bureau for Private Postsecondary Education at 2535 Capitol Oaks Drive, Suite 400, Sacramento, CA 95833, www.bppe.ca.gov, toll-free telephone number (888) 370-7589 or by fax (916) 263-1897.					
	Student Name - Print						
	Student Name - Print						
	Student Name - Print Student Signature		Date				



Definitions

- "Number of Students Who Began the Program" means the number of students who began a program who were scheduled to complete the program within 100% of the published program length within the reporting calendar year and excludes all students who cancelled during the cancellation period.
- "Students Available for Graduation" is the number of students who began the program minus the number of students who have died, been incarcerated, or been called to active military duty.
- "Number of On-time Graduates" is the number of students who completed the program within 100% of the published program length within the reporting calendar year.
- "On-time Completion Rate" is the number of on-time graduates divided by the number of students available for graduation.
- "150% Graduates" is the number of students who completed the program within 150% of the program length (includes on-time graduates).
- "150% Completion Rate" is the number of students who completed the program in the reported calendar year within 150% of the published program length, including on-time graduates, divided by the number of students available for graduation.
- "Graduates Available for Employment" means the number of graduates minus the number of graduates unavailable for employment.
- "Graduates Unavailable for Employment" means the graduates who, after graduation, die, become incarcerated, are
 called to active military duty, are international students that leave the United States or do not have a visa allowing
 employment in the United States, or are continuing their education in an accredited or bureau-approved
 postsecondary institution.
- "Graduates Employed in the Field" means graduates who beginning within six months after a student completes the
 applicable educational program are gainfully employed, whose employment has been reported, and for whom the
 institution has documented verification of employment. For occupations for which the state requires passing an
 examination, the six months period begins after the announcement of the examination results for the first examination
 available after a student completes an applicable educational program.
- "Placement Rate Employed in the Field" is calculated by dividing the number of graduates gainfully employed in the field by the number of graduates available for employment.
- "Number of Graduates Taking Exam" is the number of graduates who took the first available exam in the reported calendar year.



- student completed a program.
- "Passage Rate" is calculated by dividing the number of graduates who passed the exam by the number of graduates who took the reported licensing exam.
- "Number Who Passed First Available Exam" is the number of graduates who took and passed the first available licensing exam after completing the program.
- "Salary" is as reported by graduate or graduate's employer.
- "No Salary Information Reported" is the number of graduates for whom, after making reasonable attempts, the school was not able to obtain salary information.

e b

STUDENT'S RIGHT TO CANCEL

STUDENT'S RIGHT TO CANCEL

Students have the right to cancel their enrollment without any penalty or obligations and receive a full refund of charges paid through attendance at the first class session, or the seventh day after enrollment, whichever is later. After the end of the cancellation period, you also have the right to stop school at any time; and you have the right to receive a pro rata refund if you have completed 60 per cent or less of the scheduled days in the current payment period in your program through the last day of attendance.

A student who wishes to withdraw from the Middlebury Institute for academic or personal reasons may petition to do so at any time before the end of any semester. The petition may be obtained from the Records Office. Any refund of tuition will be based on the date of withdrawal. If you are using federal student financial aid funds to pay any portion of your tuition, you are only entitled to a refund of moneys not paid from federal student financial aid program funds. Cancellation shall occur when the student gives a dated, written notice of cancellation to MIIS. The written notice of cancellation, if sent by mail, is effective when deposited in the mail, properly addressed with postage prepaid, and does not require any particular form, so long as it is signed and dated. The student should keep proof of delivery from the post office until any tuition refund is received. If you are using federal student financial aid funds to pay any portion of your tuition, you are only entitled to a refund of moneys not paid from federal student financial aid program funds.

For the purpose of determining a refund under this section, a student shall be deemed to have withdrawn from a program of instruction when any of the following occurs:

- The student notifies the institution of the student's withdrawal or as of the date of the student's withdrawal, whichever is later.
- The institution terminates the student's enrollment for failure to maintain satisfactory progress; failure to abide
 by the rules and regulations of the institution; absences in excess of maximum set forth by the institution;
 and/or failure to meet financial obligations to the School.

NOTICE: YOU MAY ASSERT AGAINST THE HOLDER OF THE PROMISSORY NOTE YOU SIGNED IN ORDER TO FINANCE THE COST OF THE EDUCATIONAL PROGRAM ALL OF THE CLAIMS AND DEFENSES THAT YOU COULD ASSERT AGAINST THIS INSTITUTION, UP TO THE AMOUNT YOU HAVE ALREADY PAID UNDER THE PROMISSORY NOTE.

SCHOOL PERFORMANCE FACT SHEET CALENDAR YEARS 2019 & 2020

Master of Arts, Translation and Localization
Management
4 semesters

On-Time Completion Rates (Graduation Rates)

Includes data for the two calendar years prior to reporting.

Calendar	Number of Students	Students	Number of On-	On-Time
Year	Who Began the	Available for	Time	Completion Rate
	Program	Graduation	Graduates	
2019	54	54	48	89%
2020	76	76	63	83%

Student's Initials:	Date:			
Initial only after ve	ou have had sufficient	time to read and u	nderstand the information	١.

Job Placement Rates (includes data for the two calendar years prior to reporting)

Calendar	Number of	Number of	Graduates	Graduates	Placement Rate %
Year	Students Who Began	Graduates	Available for Employment	Employed in the Field	Employed in the Field
	Program				
2019	54	52	52	0	0
2020	76	67	67	0	0

You may obtain from the institution a list of the employment positions determined to be in the field for which a student received education and training by contacting your academic advisor or a campus staff member.

Gainfully Employed Categories (includes data for the two calendar years prior to reporting)

Part-Time vs. Full-Time Employment

Calendar Year	Graduate Employed in the Field 20-29 Hours Per Week	Graduates Employed in the Field at Least 30 Hours Per Week	Total Graduates Employed in the Field
2019	0	0	0
2020	0	0	0

Single Position vs. Concurrent Aggregated Position

Calendar Year	Graduates Employed in the Field in a Single Position	Graduates Employed in the Field in Concurrent Aggregated Positions	Total Graduates Employed in the Field	
2019	0	0	0	
2020	0	0	0	

b
u Self-Employed / Freelance Position

Calendar Year	Graduates Employed who are Self-	Total Graduates	
	Employed or Working Freelance	Employed in the Field	
2019	0	0	
2020	0	0	

Institutional Employment

Calendar Year	Graduates Employed in the Field who are Employed by the Institution, an Employer Owned by the Institution, or an Employer who Shares Ownership with the Institution.	Total Graduates Employed in the Field
2019	0	0
2020	0	0

Student's Initials:	Date:			
Initial only after ve	ou have had sufficient	time to read and	understand t	he information.

License Examination Passage Rates (includes data for the two calendar years prior to reporting)

Calendar	Number of	Number of	Number Who	Number Who	Passage
Year	Graduates in Calendar Year	Graduates Taking Exam	Passed First Available Exam	Failed First Available Exam	Rate
2019	0	0	0	0	N/A
2020	0	0	0	0	N/A

Licensure examination passage data is not available from the state agency administering the examination. We are unable to collect date from # graduates.

Student's Initials:	Date:	<u>_</u>
Initial only after y	ou have had sufficient time to reac	I and understand the information.

Salary and Wage Information (includes data for the two calendar years prior to reporting)

Annual salary and wages reported for graduates employed in the field.

	, , ,						
Calendar	Graduates	Graduates	\$20,001	\$35,001	\$40,001	\$45,001	No Salary
Year	Available for	Employed in	-	-	-	-	Information
	Employment	Field	\$25,000	\$40,000	\$45,000	\$50,000	Reported
2019	0	0	0	0	0	0	0
2020	0	0	0	0	0	0	0

A list of sources used to substantiate salary disclosures is available from the school by contacting your academic advisor or a campus staff member.

Student's Initials: Initial only after you ha		nt time to read and understand the information.
		Cost of Educational Program
Total charges for the proprogram is not complete	•	its completing on-time in 2020: \$85,268. Additional charges may be incurred if the
Student's Initials: Initial only after you ha		nt time to read and understand the information.



Federal Student Loan Debt

	wost recent three	The percentage of	The average amount of	The percentage of
	year cohort default	enrolled students in	federal student loan debt	graduates in 2020
	rate, as reported by	2020-21 receiving	of 2020 graduates who	who took out
	the United State	federal student loans	took out federal student	federal student
	Department of	to pay for this	loans at this institution.	loans to pay for this
	Education. ¹	program.		program.
	1.0%	45%	\$68,377	46%
	,		tudent loans is called the Cohort	` '
			70 days (9 months) behind on the	
	three years of when the first p	ayment was due. This is the mo	st recent CDR reported by the U.	S. Department of Education.
	Student's Initials:			
	Initial only after you have h	ad sufficient time to read and	understand the information.	
re ir A	elating to completion rates, platormation as calculated pursuany questions a student may he directed to the Bureau for Pr	acement rates, starting salaries ant to state law. ave regarding this fact sheet that	dary Education. Regardless of ar , or license exam passage rates at have not been satisfactorily and at 2535 Capitol Oaks Drive, Suite or by fax (916) 263-1897.	, this fact sheet contains the swered by the institution may
	Student Name - Print			
	Student Signature		Date	
	Seams Durrier		11/19/2021	
		School Official	Date	



Definitions

- "Number of Students Who Began the Program" means the number of students who began a program who were scheduled to complete the program within 100% of the published program length within the reporting calendar year and excludes all students who cancelled during the cancellation period.
- "Students Available for Graduation" is the number of students who began the program minus the number of students who have died, been incarcerated, or been called to active military duty.
- "Number of On-time Graduates" is the number of students who completed the program within 100% of the published program length within the reporting calendar year.
- "On-time Completion Rate" is the number of on-time graduates divided by the number of students available for graduation.
- "150% Graduates" is the number of students who completed the program within 150% of the program length (includes on-time graduates).
- "150% Completion Rate" is the number of students who completed the program in the reported calendar year within 150% of the published program length, including on-time graduates, divided by the number of students available for graduation.
- "Graduates Available for Employment" means the number of graduates minus the number of graduates unavailable for employment.
- "Graduates Unavailable for Employment" means the graduates who, after graduation, die, become incarcerated, are
 called to active military duty, are international students that leave the United States or do not have a visa allowing
 employment in the United States, or are continuing their education in an accredited or bureau-approved
 postsecondary institution.
- "Graduates Employed in the Field" means graduates who beginning within six months after a student completes the
 applicable educational program are gainfully employed, whose employment has been reported, and for whom the
 institution has documented verification of employment. For occupations for which the state requires passing an
 examination, the six months period begins after the announcement of the examination results for the first examination
 available after a student completes an applicable educational program.
- "Placement Rate Employed in the Field" is calculated by dividing the number of graduates gainfully employed in the field by the number of graduates available for employment.
- "Number of Graduates Taking Exam" is the number of graduates who took the first available exam in the reported calendar year.



- student completed a program.
- "Passage Rate" is calculated by dividing the number of graduates who passed the exam by the number of graduates who took the reported licensing exam.
- "Number Who Passed First Available Exam" is the number of graduates who took and passed the first available licensing exam after completing the program.
- "Salary" is as reported by graduate or graduate's employer.
- "No Salary Information Reported" is the number of graduates for whom, after making reasonable attempts, the school was not able to obtain salary information.

e b

STUDENT'S RIGHT TO CANCEL

STUDENT'S RIGHT TO CANCEL

Students have the right to cancel their enrollment without any penalty or obligations and receive a full refund of charges paid through attendance at the first class session, or the seventh day after enrollment, whichever is later. After the end of the cancellation period, you also have the right to stop school at any time; and you have the right to receive a pro rata refund if you have completed 60 per cent or less of the scheduled days in the current payment period in your program through the last day of attendance.

A student who wishes to withdraw from the Middlebury Institute for academic or personal reasons may petition to do so at any time before the end of any semester. The petition may be obtained from the Records Office. Any refund of tuition will be based on the date of withdrawal. If you are using federal student financial aid funds to pay any portion of your tuition, you are only entitled to a refund of moneys not paid from federal student financial aid program funds. Cancellation shall occur when the student gives a dated, written notice of cancellation to MIIS. The written notice of cancellation, if sent by mail, is effective when deposited in the mail, properly addressed with postage prepaid, and does not require any particular form, so long as it is signed and dated. The student should keep proof of delivery from the post office until any tuition refund is received. If you are using federal student financial aid funds to pay any portion of your tuition, you are only entitled to a refund of moneys not paid from federal student financial aid program funds.

For the purpose of determining a refund under this section, a student shall be deemed to have withdrawn from a program of instruction when any of the following occurs:

- The student notifies the institution of the student's withdrawal or as of the date of the student's withdrawal, whichever is later.
- The institution terminates the student's enrollment for failure to maintain satisfactory progress; failure to abide by the rules and regulations of the institution; absences in excess of maximum set forth by the institution; and/or failure to meet financial obligations to the School.

NOTICE: YOU MAY ASSERT AGAINST THE HOLDER OF THE PROMISSORY NOTE YOU SIGNED IN ORDER TO FINANCE THE COST OF THE EDUCATIONAL PROGRAM ALL OF THE CLAIMS AND DEFENSES THAT YOU COULD ASSERT AGAINST THIS INSTITUTION, UP TO THE AMOUNT YOU HAVE ALREADY PAID UNDER THE PROMISSORY NOTE.

SCHOOL PERFORMANCE FACT SHEET CALENDAR YEARS 2019 & 2020

Master of Arts, Translation 4 semesters

On-Time Completion Rates (Graduation Rates)

Includes data for the two calendar years prior to reporting.

Calendar Year	Number of Students Who Began the Program	Students Available for Graduation	Number of On- Time Graduates	On-Time Completion Rate
2019	25	25	18	72%
2020	15	15	14	93%

Student's Initials	:Date:	
Initial only after y	ou have had suffic	ient time to read and understand the information.

Job Placement Rates (includes data for the two calendar years prior to reporting)

Calendar Year	Number of Students Who Began Program	Number of Graduates	Graduates Available for Employment	Graduates Employed in the Field	Placement Rate % Employed in the Field
2019	25	23	23	0	0
2020	15	15	15	0	0

You may obtain from the institution a list of the employment positions determined to be in the field for which a student received education and training by contacting your academic advisor or a campus staff member.

Gainfully Employed Categories (includes data for the two calendar years prior to reporting)

Part-Time vs. Full-Time Employment

Calendar Year	Graduate Employed in the Field 20-29 Hours Per Week	Graduates Employed in the Field at Least 30 Hours Per Week	Total Graduates Employed in the Field
2019	0	0	0
2020	0	0	0

Single Position vs. Concurrent Aggregated Position

Calendar Year	Graduates Employed in the Field in a Single Position	Graduates Employed in the Field in Concurrent Aggregated Positions	Total Graduates Employed in the Field
2019	0	0	0
2020	0	0	0

b
u Self-Employed / Freelance Position

Calendar Year	Graduates Employed who are Self-	Total Graduates
	Employed or Working Freelance	Employed in the Field
2019	0	0
2020	0	0

Institutional Employment

Calendar Year	Graduates Employed in the Field who are Employed by the Institution, an Employer Owned by the Institution, or an Employer who Shares Ownership with the Institution.	Total Graduates Employed in the Field
2019	0	0
2020	0	0

Student's Initials:	Date:			
Initial only after ve	ou have had sufficient	time to read and	understand t	he information.

License Examination Passage Rates (includes data for the two calendar years prior to reporting)

Calendar	Number of	Number of	Number Who	Number Who	Passage
Year	Graduates in Calendar Year	Graduates Taking Exam	Passed First Available Exam	Failed First Available Exam	Rate
2019	0	0	0	0	N/A
2020	0	0	0	0	N/A

Licensure examination passage data is not available from the state agency administering the examination. We are unable to collect date from # graduates.

Student's Initials:	Date:	<u>_</u>
Initial only after y	ou have had sufficient time to reac	I and understand the information.

Salary and Wage Information (includes data for the two calendar years prior to reporting)

Annual salary and wages reported for graduates employed in the field.

	, ,						
Calendar	Graduates	Graduates	\$20,001	\$35,001	\$40,001	\$45,001	No Salary
Year	Available for	Employed in	-	-	-	-	Information
	Employment	Field	\$25,000	\$40,000	\$45,000	\$50,000	Reported
2019	0	0	0	0	0	0	0
2020	0	0	0	0	0	0	0

A list of sources used to substantiate salary disclosures is available from the school by contacting your academic advisor or a campus staff member.

Student's Initials:Date: Initial only after you have had sufficient time to read and understand the information.						
		Cost of Educational Program				
Total charges for the program for students completing on-time in 2020: \$85,268. Additional charges may be incurred if the program is not completed on-time.						
Student's Initials: Initial only after you ha		nt time to read and understand the information.				



Federal Student Loan Debt

	wost recent three	The percentage of	The average amount of	The percentage of				
	year cohort default	enrolled students in	federal student loan debt	graduates in 2020				
	rate, as reported by	2020-21 receiving	of 2020 graduates who	who took out				
	the United State	federal student loans	took out federal student	federal student				
	Department of	to pay for this	loans at this institution.	loans to pay for this				
	Education. ¹	program.		program.				
	1.0%	45%	\$68,377	46%				
	¹ The percentage of students v	who defaulted on their federal st	udent loans is called the Cohort	Default Rate (CDR). It shows				
	the percentage of this school's	s students who were more than 2	70 days (9 months) behind on the	ir federal student loans within				
	three years of when the first p	ayment was due. This is the mo	st recent CDR reported by the U.	S. Department of Education.				
	Student's Initials:							
	Initial only after you have h	ad sufficient time to read and	understand the information.					
T	his fact sheet is filed with the	Bureau for Private Postsecond	lary Education. Regardless of ar	ny information you may have				
re	elating to completion rates, pl	acement rates, starting salaries	, or license exam passage rates	, this fact sheet contains the				
in	formation as calculated pursu	ant to state law.						
			at have not been satisfactorily and					
		-	at 2535 Capitol Oaks Drive, Suite	400, Sacramento, CA 95833,				
W	ww.bppe.ca.gov, toll-free tele	ohone number (888) 370-7589 o	or by fax (916) 263-1897.					
	Student Name - Print							
	 Student Signature		 Date					
	Stadont Signaturo		54.0					
	Seams Durrier	_	11/19/2021					
		School Official	Date					



Definitions

- "Number of Students Who Began the Program" means the number of students who began a program who were scheduled to complete the program within 100% of the published program length within the reporting calendar year and excludes all students who cancelled during the cancellation period.
- "Students Available for Graduation" is the number of students who began the program minus the number of students who have died, been incarcerated, or been called to active military duty.
- "Number of On-time Graduates" is the number of students who completed the program within 100% of the published program length within the reporting calendar year.
- "On-time Completion Rate" is the number of on-time graduates divided by the number of students available for graduation.
- "150% Graduates" is the number of students who completed the program within 150% of the program length (includes on-time graduates).
- "150% Completion Rate" is the number of students who completed the program in the reported calendar year within 150% of the published program length, including on-time graduates, divided by the number of students available for graduation.
- "Graduates Available for Employment" means the number of graduates minus the number of graduates unavailable for employment.
- "Graduates Unavailable for Employment" means the graduates who, after graduation, die, become incarcerated, are
 called to active military duty, are international students that leave the United States or do not have a visa allowing
 employment in the United States, or are continuing their education in an accredited or bureau-approved
 postsecondary institution.
- "Graduates Employed in the Field" means graduates who beginning within six months after a student completes the
 applicable educational program are gainfully employed, whose employment has been reported, and for whom the
 institution has documented verification of employment. For occupations for which the state requires passing an
 examination, the six months period begins after the announcement of the examination results for the first examination
 available after a student completes an applicable educational program.
- "Placement Rate Employed in the Field" is calculated by dividing the number of graduates gainfully employed in the field by the number of graduates available for employment.
- "Number of Graduates Taking Exam" is the number of graduates who took the first available exam in the reported calendar year.



- student completed a program.
- "Passage Rate" is calculated by dividing the number of graduates who passed the exam by the number of graduates who took the reported licensing exam.
- "Number Who Passed First Available Exam" is the number of graduates who took and passed the first available licensing exam after completing the program.
- "Salary" is as reported by graduate or graduate's employer.
- "No Salary Information Reported" is the number of graduates for whom, after making reasonable attempts, the school was not able to obtain salary information.

e b

STUDENT'S RIGHT TO CANCEL

STUDENT'S RIGHT TO CANCEL

Students have the right to cancel their enrollment without any penalty or obligations and receive a full refund of charges paid through attendance at the first class session, or the seventh day after enrollment, whichever is later. After the end of the cancellation period, you also have the right to stop school at any time; and you have the right to receive a pro rata refund if you have completed 60 per cent or less of the scheduled days in the current payment period in your program through the last day of attendance.

A student who wishes to withdraw from the Middlebury Institute for academic or personal reasons may petition to do so at any time before the end of any semester. The petition may be obtained from the Records Office. Any refund of tuition will be based on the date of withdrawal. If you are using federal student financial aid funds to pay any portion of your tuition, you are only entitled to a refund of moneys not paid from federal student financial aid program funds. Cancellation shall occur when the student gives a dated, written notice of cancellation to MIIS. The written notice of cancellation, if sent by mail, is effective when deposited in the mail, properly addressed with postage prepaid, and does not require any particular form, so long as it is signed and dated. The student should keep proof of delivery from the post office until any tuition refund is received. If you are using federal student financial aid funds to pay any portion of your tuition, you are only entitled to a refund of moneys not paid from federal student financial aid program funds.

For the purpose of determining a refund under this section, a student shall be deemed to have withdrawn from a program of instruction when any of the following occurs:

- The student notifies the institution of the student's withdrawal or as of the date of the student's withdrawal, whichever is later.
- The institution terminates the student's enrollment for failure to maintain satisfactory progress; failure to abide by the rules and regulations of the institution; absences in excess of maximum set forth by the institution; and/or failure to meet financial obligations to the School.

NOTICE: YOU MAY ASSERT AGAINST THE HOLDER OF THE PROMISSORY NOTE YOU SIGNED IN ORDER TO FINANCE THE COST OF THE EDUCATIONAL PROGRAM ALL OF THE CLAIMS AND DEFENSES THAT YOU COULD ASSERT AGAINST THIS INSTITUTION, UP TO THE AMOUNT YOU HAVE ALREADY PAID UNDER THE PROMISSORY NOTE.