

SCHOOL PERFORMANCE FACT SHEET CALENDAR YEARS 2017 & 2018

Business Office Administration - 36 Weeks

On-Time Completion Rates (Graduation Rates)

Includes data for the two calendar years prior to reporting.

Calendar Year	Number of Students Who Began the Program	Students Available for Graduation	Number of On- Time Graduates	On-Time Completion Rate
2017	72	72	15	20%
2018	64	64	31	48%

Student's Initials	::Date:	
Initial only after y	you have had sufficient time to read a	nd understand the information.

Students Completing Within 150% of the Published Program Length

Calendar Year	Number of Students Who Began the Program	Students Available for Graduation	150% Graduates	150% Completion Rate
2017	72	72	46	63%
2018	64	64	40	62%

Student's	Initials	:Date: _	_		
Initial only	after y	ou have had suff	cient time to read and	d understand t	he information.

Published: December 1, 2019 Page 1 of 7



Job Placement Rates (includes data for the two calendar years prior to reporting)

Calendar Year	Number of Students Who Began Program	Number of Graduates	Graduates Available for Employment	Graduates Employed in the Field	Placement Rate % Employed in the Field
2017	72	49	48	29	60%
2018	64	40	39	20	51%

You may obtain from the institution a list of the employment positions determined to be in the field for which a student received education and training. A copy of such listing is available in the school catalog posted at http://www.uei.edu/

Gainfully Employed Categories (includes data for the two calendar years prior to reporting)

Part-Time vs. Full-Time Employment

	Graduates Employed in the Field 20-29 Hours Per Week		Total Graduates Employed in the Field
2017	7	22	29
2018	4	16	20

Single Position vs. Concurrent Aggregated Position

	the Field in a Single	l /	Total Graduates Employed in the Field
2017	29	0	29
2018	20	0	20

Published: December 1, 2019 Page 2 of 7



(714) 941-5800 www.uei.edu

Self-Employed / Freelance Positions

Calendar Year	Graduates Employed who are Self-Employed or Working Freelance	Total Graduates Employed in the Field
2017	0	29
2018	0	20

Institutional Employment

Calendar Year	Graduates Employed in the Field who are Employed by the Institution, an Employer Owned by the Institution, or an Employer who Shares Ownership with the Institution.	Total Graduates Employed in the Field
2017	2	29
2018	1	20

Student's Initials:	Date:			
Initial only after yo	ou have had sufficient ti	me to read and u	inderstand the	information.

Self-Employed / Freelance Positions

This program may result in freelance or self-employment.

- The work available to graduates of this program is usually for freelance or self-employment.
- This type of work may not be consistent.
- The period of employment can range from one day to weeks to several months.
- Hours worked in a day or week may be more or less than the traditional 8 hour work day or 40 hour work week.
- You can expect to spend unpaid time expanding your networks, advertising, promoting your services, or honing your skills.
- Once graduates begin to work freelance or are self-employed, they will be asked to provide documentation that they are employed as such so that they may be counted as placed for our job placement records.
- Students initialing this disclosure understand that either a majority or all of this school's graduates are employed in this manner and understand what comprises this work style.

Student's Initials:	:Date:			
Only initial after y	ou have had sufficient t	ime to read and ι	understand the	information

Published: December 1, 2019 Page 3 of 7



COLLEGE 401 W Carl Karcher Way, Anaheim, CA 92801

(714) 941-5800 <u>www.uei.edu</u>

License Examination Passage Rates (includes data for the two calendar years prior to reporting)

Calendar Year	Number of Graduates in Calendar Year	Number of Graduates Taking Exam	Number Who Passed First Available Exam	Number Who Failed First Available Exam	Passage Rate
2017	49	0	0	0	0
2018	40	0	0	0	0

No state agency licensure examination is required for the employment of graduates of this program.

Salary and Wage Information (includes data for the two calendar years prior to reporting)

Annual salary and wages reported for graduates employed in the field.

Calendar Year		Graduates Employed in Field	\$10,001- \$15,000	\$15,001- \$20,000	\$20,001- \$25,000	\$25,001- \$30,000	\$30,001- \$35,000	\$35,001- \$40,000	\$40,001- \$45,000		\$50,001- \$55,000	No Salary Information Reported
2017	48	29	2	2	6	5	4	2	0	0	1	7
2018	39	20	1	1	6	1	2	0	0	0	0	9

A list of sources used to substantiate salary disclosures is available from the school. The institution verifies graduate

employment and salary information through employer verifications or student attestations. Additionally, a student may obtain salary information by visiting the Bureau of Labor Statistics website at: https://www.bls.gov/
Student's Initials:Date: Initial only after you have had sufficient time to read and understand the information.
Cost of Educational Program
Total charges for the program for students completing on-time in 2017: \$19,900. Total charges may be higher for students that do not complete on-time.
Total charges for the program for students completing on-time in 2018: \$19,900. Total charges may be higher for students that do not complete on-time.
Student's Initials:Date: Initial only after you have had sufficient time to read and understand the information.

Published: December 1, 2019

Page 4 of 7



(714) 941-5800 www.uei.edu

Federal Student Loan Debt

Calendar Year(s)	Most recent three year cohort default rate, as reported by the United State Department of Education. ¹	The percentage of enrolled students in 2017/2018 receiving federal student loans to pay for this program.	The percentage of graduates in 2017/2018 who took out federal student loans to pay for this program.	The average amount of federal student loan debt of 2017/2018 graduates who took out federal student loans at this institution.
2017	14.3%	83%	80%	\$8,335
2018	11.6%	75%	68%	\$8,426

the percentage of this school's students who were m	ore than 270 days (9 months) behind on their federal student loans within is the most recent CDR reported by the U.S. Department of Education.
Student's Initials:Date: Initial only after you have had sufficient time to	read and understand the information.
	Postsecondary Education. Regardless of any information you may have ing salaries, or license exam passage rates, this fact sheet contains the
	act sheet that have not been satisfactorily answered by the institution may ary Education at 2535 Capitol Oaks Drive, Suite 400, Sacramento, CA eer (888) 370-7589 or by fax (916) 263-1897.
Student Name - Print	_
Student Signature	Date
School Official	Date



COLLEGE 401 W Carl Karcher Way, Anaheim, CA 92801

(714) 941-5800 www.uei.edu

Definitions

- "Number of Students Who Began the Program" means the number of students who began a program who were scheduled to complete the program within 100% of the published program length within the reporting calendar year and excludes all students who cancelled during the cancellation period.
- "Students Available for Graduation" is the number of students who began the program minus the number of students who have died, been incarcerated, or been called to active military duty.
- "Number of On-time Graduates" is the number of students who completed the program within 100% of the published program length within the reporting calendar year.
- "On-time Completion Rate" is the number of on-time graduates divided by the number of students available for graduation.
- "150% Graduates" is the number of students who completed the program within 150% of the program length (includes on-time graduates).
- "150% Completion Rate" is the number of students who completed the program in the reported calendar year within 150% of the published program length, including on-time graduates, divided by the number of students available for graduation.
- "Graduates Available for Employment" means the number of graduates minus the number of graduates unavailable for employment.
- "Graduates Unavailable for Employment" means the graduates who, after graduation, die, become incarcerated, are
 called to active military duty, are international students that leave the United States or do not have a visa allowing
 employment in the United States, or are continuing their education in an accredited or bureau-approved
 postsecondary institution.
- "Graduates Employed in the Field" means graduates who beginning within six months after a student completes the
 applicable educational program are gainfully employed, whose employment has been reported, and for whom the
 institution has documented verification of employment. For occupations for which the state requires passing an
 examination, the six months period begins after the announcement of the examination results for the first examination
 available after a student completes an applicable educational program.
- "Placement Rate Employed in the Field" is calculated by dividing the number of graduates gainfully employed in the field by the number of graduates available for employment.
- "Number of Graduates Taking Exam" is the number of graduates who took the first available exam in the reported calendar year.
- "First Available Exam Date" is the date for the first available exam after a student completed a program.
- "Passage Rate" is calculated by dividing the number of graduates who passed the exam by the number of graduates who took the reported licensing exam.
- "Number Who Passed First Available Exam" is the number of graduates who took and passed the first available licensing exam after completing the program.
- "Salary" is as reported by graduate or graduate's employer.
- "No Salary Information Reported" is the number of graduates for whom, after making reasonable attempts, the school was not able to obtain salary information.

Published: December 1, 2019 Page 6 of 7



COLLEGE 401 W Carl Karcher Way, Anaheim, CA 92801

(714) 941-5800 www.uei.edu

STUDENT'S RIGHT TO CANCEL

California Education Code Section 94919 (d), provides that the student has the right to cancel and obtain a refund of charges paid (excluding the registration fee) through attendance at the first class session, or the seventh day after enrollment, whichever is later. In accordance with California Education Code Section 94919(d), the institution's policy is that all new and re-entry students have the right to cancel the enrollment agreement until midnight of the seventh (7) day from the scheduled start date of the first module not including holidays (but does include weekends and in-service days).

In accordance with California Education Code Section 94919(b), Students shall notify the school in writing of the cancellation of their enrollment agreement ("Notice of Cancellation"). If the Notice of Cancellation is received by mail, it is effective when deposited in the mail properly addressed with postage prepaid. A student may cancel the enrollment agreement in the event the school cancels the program. All monies paid (with the exception of the registration Fee), will be returned to the student within thirty (30) days after either the school receives the applicant's Notice of Cancellation; or if the school cancels this agreement as described below.

A cancellation determination will be made by the institution for new and re-entry students on or before midnight of the fourteenth (14) consecutive calendar day from the scheduled start date of the first module (for re-entry students, it is the first module in which the student is enrolled upon returning to school), not including school-scheduled holidays and school-scheduled breaks (winter, spring, and summer breaks only) based on the following criteria:

- 1. Violation of the Student Code of Conduct.
- 2. Unable to obtain proof of high school graduation or equivalent.
- 3. Incomplete arrangements to fulfill financial obligations.

All new students whose Last Day of Attendance (LDA) falls on or before midnight of the fourteenth (14) consecutive calendar day from the scheduled start date of the first module, not including school-scheduled breaks (winter, spring, and summer breaks only) and any holidays published in the academic calendar in the catalog, will be assigned the status "Early Withdrawal" (EW). The determination date for "EW" will fall on the 14th absence consecutive calendar day from the student's LDA not including school-scheduled breaks (winter, spring, and summer breaks only) and any school-scheduled holidays, when the "EW" status will be automatically assigned by Electronic Student Database.

Note: Cancellations and Early Withdrawals will result in all charges being reversed with the exception of the registration fee which is non-refundable. The registration fee will be returned to all students who cancel their enrollment within three (3) business days from the date the enrollment agreement was signed at the following locations: Bakersfield, Fresno, Gardena, Riverside and Sacramento. In the event where the school cancels the program, any registration fees paid by the student will be refunded.

Published: December 1, 2019



SCHOOL PERFORMANCE FACT SHEET CALENDAR YEARS 2017 & 2018

Computer Systems Technician - 34 Weeks

On-Time Completion Rates (Graduation Rates)

Includes data for the two calendar years prior to reporting.

Calendar Year	Number of Students Who Began the Program	Students Available for Graduation	Number of On- Time Graduates	On-Time Completion Rate
2017	50	48	5	10%
2018	22	22	7	31%

Student's Initials	s:Date:	
Initial only after y	you have had sufficient time to read and	understand the information.

Students Completing Within 150% of the Published Program Length

Calendar Year	Number of Students Who Began the Program	Students Available for Graduation	150% Graduates	150% Completion Rate
2017	50	48	22	45%
2018	22	22	15	68%

Student's	Initials	:Date: _	_		
Initial only	after y	ou have had suff	cient time to read and	d understand t	he information.

Published: December 1, 2019 Page 1 of 7



Job Placement Rates (includes data for the two calendar years prior to reporting)

Calendar Year	Number of Students Who Began Program	Number of Graduates	Graduates Available for Employment	Graduates Employed in the Field	Placement Rate % Employed in the Field
2017	50	25	24	15	63%
2018	22	15	13	9	69%

You may obtain from the institution a list of the employment positions determined to be in the field for which a student received education and training. A copy of such listing is available in the school catalog posted at http://www.uei.edu/

Gainfully Employed Categories (includes data for the two calendar years prior to reporting)

Part-Time vs. Full-Time Employment

	Graduates Employed in the Field 20-29 Hours Per Week	• •	Total Graduates Employed in the Field
2017	7	8	15
2018	4	5	9

Single Position vs. Concurrent Aggregated Position

	the Field in a Single	1 9	Total Graduates Employed in the Field
2017	15	0	15
2018	9	0	9

Published: December 1, 2019 Page 2 of 7



(714) 941-5800 www.uei.edu

Self-Employed / Freelance Positions

Calendar Year	Graduates Employed who are Self-Employed or Working Freelance	Total Graduates Employed in the Field
2017	0	15
2018	0	9

Institutional Employment

Calendar Year	Graduates Employed in the Field who are Employed by the Institution, an Employer Owned by the Institution, or an Employer who Shares Ownership with the Institution.	Total Graduates Employed in the Field
2017	0	15
2018	0	9

Student's Initials:	:Date:			
Initial only after v	ou have had sufficie	nt time to read and	understand	the information.

Self-Employed / Freelance Positions

This program may result in freelance or self-employment.

- The work available to graduates of this program is usually for freelance or self-employment.
- This type of work may not be consistent.
- The period of employment can range from one day to weeks to several months.
- Hours worked in a day or week may be more or less than the traditional 8 hour work day or 40 hour work week.
- You can expect to spend unpaid time expanding your networks, advertising, promoting your services, or honing your skills.
- Once graduates begin to work freelance or are self-employed, they will be asked to provide documentation that they are employed as such so that they may be counted as placed for our job placement records.
- Students initialing this disclosure understand that either a majority or all of this school's graduates are employed in this manner and understand what comprises this work style.

Student's Initials:	Date:			
Only initial after v	ou have had sufficient	time to read and	understand the	information

Published: December 1, 2019 Page 3 of 7



COLLEGE 401 W Carl Karcher Way, Anaheim, CA 92801

(714) 941-5800 <u>www.uei.edu</u>

License Examination Passage Rates (includes data for the two calendar years prior to reporting)

Calendar Year	Number of Graduates in Calendar Year	Number of Graduates Taking Exam	Number Who Passed First Available Exam	Number Who Failed First Available Exam	Passage Rate
2017	25	0	0	0	0
2018	15	0	0	0	0

No state agency licensure examination is required for the employment of graduates of this program.

Salary and Wage Information (includes data for the two calendar years prior to reporting)

Annual salary and wages reported for graduates employed in the field.

Calendar Year		Graduates Employed in Field	\$10,001- \$15,000	\$15,001- \$20,000	\$20,001- \$25,000	\$25,001- \$30,000	\$30,001- \$35,000	,	\$40,001- \$45,000	,	\$50,001- \$55,000	No Salary Information Reported
2017	24	15	3	1	4	2	2	0	0	0	0	3
2018	13	9	1	1	0	0	1	0	0	0	0	6

A list of sources used to substantiate salary disclosures is available from the school. The institution verifies graduate

employment and salary information through employer verifications or student attestations. Additionally, a student may obtain salary information by visiting the Bureau of Labor Statistics website at: https://www.bls.gov/
Student's Initials:Date: Initial only after you have had sufficient time to read and understand the information.
Cost of Educational Program
Total charges for the program for students completing on-time in 2017: \$19,900. Total charges may be higher for students that do not complete on-time.
Total charges for the program for students completing on-time in 2018: \$19,900. Total charges may be higher for students that do not complete on-time.
Student's Initials:Date: Initial only after you have had sufficient time to read and understand the information.

Published: December 1, 2019 Page 4 of 7



(714) 941-5800 www.uei.edu

Federal Student Loan Debt

Calendar Year(s)	Most recent three year cohort default rate, as reported by the United State Department of Education. ¹	The percentage of enrolled students in 2017/2018 receiving federal student loans to pay for this program.	The percentage of graduates in 2017/2018 who took out federal student loans to pay for this program.	The average amount of federal student loan debt of 2017/2018 graduates who took out federal student loans at this institution.
2017	14.3%	92%	92%	\$8,335
2018	11.6%	91%	93%	\$8,426

the percentage of this school's students who were m	rederal student loans is called the Cohort Default Rate (CDR). It shows nore than 270 days (9 months) behind on their federal student loans within is the most recent CDR reported by the U.S. Department of Education.
Student's Initials:Date:Date:Date:	read and understand the information.
	Postsecondary Education. Regardless of any information you may have ing salaries, or license exam passage rates, this fact sheet contains the
	act sheet that have not been satisfactorily answered by the institution may ary Education at 2535 Capitol Oaks Drive, Suite 400, Sacramento, CA per (888) 370-7589 or by fax (916) 263-1897.
Student Name - Print	_
Student Signature	 Date
School Official	 Date



COLLEGE 401 W Carl Karcher Way, Anaheim, CA 92801

(714) 941-5800 www.uei.edu

Definitions

- "Number of Students Who Began the Program" means the number of students who began a program who were scheduled to complete the program within 100% of the published program length within the reporting calendar year and excludes all students who cancelled during the cancellation period.
- "Students Available for Graduation" is the number of students who began the program minus the number of students who have died, been incarcerated, or been called to active military duty.
- "Number of On-time Graduates" is the number of students who completed the program within 100% of the published program length within the reporting calendar year.
- "On-time Completion Rate" is the number of on-time graduates divided by the number of students available for graduation.
- "150% Graduates" is the number of students who completed the program within 150% of the program length (includes on-time graduates).
- "150% Completion Rate" is the number of students who completed the program in the reported calendar year within 150% of the published program length, including on-time graduates, divided by the number of students available for graduation.
- "Graduates Available for Employment" means the number of graduates minus the number of graduates unavailable for employment.
- "Graduates Unavailable for Employment" means the graduates who, after graduation, die, become incarcerated, are
 called to active military duty, are international students that leave the United States or do not have a visa allowing
 employment in the United States, or are continuing their education in an accredited or bureau-approved
 postsecondary institution.
- "Graduates Employed in the Field" means graduates who beginning within six months after a student completes the applicable educational program are gainfully employed, whose employment has been reported, and for whom the institution has documented verification of employment. For occupations for which the state requires passing an examination, the six months period begins after the announcement of the examination results for the first examination available after a student completes an applicable educational program.
- "Placement Rate Employed in the Field" is calculated by dividing the number of graduates gainfully employed in the field by the number of graduates available for employment.
- "Number of Graduates Taking Exam" is the number of graduates who took the first available exam in the reported calendar year.
- "First Available Exam Date" is the date for the first available exam after a student completed a program.
- "Passage Rate" is calculated by dividing the number of graduates who passed the exam by the number of graduates who took the reported licensing exam.
- "Number Who Passed First Available Exam" is the number of graduates who took and passed the first available licensing exam after completing the program.
- "Salary" is as reported by graduate or graduate's employer.
- "No Salary Information Reported" is the number of graduates for whom, after making reasonable attempts, the school was not able to obtain salary information.

Published: December 1, 2019 Page 6 of 7



COLLEGE 401 W Carl Karcher Way, Anaheim, CA 92801

(714) 941-5800 www.uei.edu

STUDENT'S RIGHT TO CANCEL

California Education Code Section 94919 (d), provides that the student has the right to cancel and obtain a refund of charges paid (excluding the registration fee) through attendance at the first class session, or the seventh day after enrollment, whichever is later. In accordance with California Education Code Section 94919(d), the institution's policy is that all new and re-entry students have the right to cancel the enrollment agreement until midnight of the seventh (7) day from the scheduled start date of the first module not including holidays (but does include weekends and in-service days).

In accordance with California Education Code Section 94919(b), Students shall notify the school in writing of the cancellation of their enrollment agreement ("Notice of Cancellation"). If the Notice of Cancellation is received by mail, it is effective when deposited in the mail properly addressed with postage prepaid. A student may cancel the enrollment agreement in the event the school cancels the program. All monies paid (with the exception of the registration Fee), will be returned to the student within thirty (30) days after either the school receives the applicant's Notice of Cancellation; or if the school cancels this agreement as described below.

A cancellation determination will be made by the institution for new and re-entry students on or before midnight of the fourteenth (14) consecutive calendar day from the scheduled start date of the first module (for re-entry students, it is the first module in which the student is enrolled upon returning to school), not including school-scheduled holidays and school-scheduled breaks (winter, spring, and summer breaks only) based on the following criteria:

- 1. Violation of the Student Code of Conduct.
- 2. Unable to obtain proof of high school graduation or equivalent.
- 3. Incomplete arrangements to fulfill financial obligations.

All new students whose Last Day of Attendance (LDA) falls on or before midnight of the fourteenth (14) consecutive calendar day from the scheduled start date of the first module, not including school-scheduled breaks (winter, spring, and summer breaks only) and any holidays published in the academic calendar in the catalog, will be assigned the status "Early Withdrawal" (EW). The determination date for "EW" will fall on the 14th absence consecutive calendar day from the student's LDA not including school-scheduled breaks (winter, spring, and summer breaks only) and any school-scheduled holidays, when the "EW" status will be automatically assigned by Electronic Student Database.

Note: Cancellations and Early Withdrawals will result in all charges being reversed with the exception of the registration fee which is non-refundable. The registration fee will be returned to all students who cancel their enrollment within three (3) business days from the date the enrollment agreement was signed at the following locations: Bakersfield, Fresno, Gardena, Riverside and Sacramento. In the event where the school cancels the program, any registration fees paid by the student will be refunded.

Published: December 1, 2019



SCHOOL PERFORMANCE FACT SHEET CALENDAR YEARS 2017 & 2018

Criminal Justice - 36 Weeks

On-Time Completion Rates (Graduation Rates)

Includes data for the two calendar years prior to reporting.

Calendar Year	Number of Students Who Began the Program	Students Available for Graduation	Number of On- Time Graduates	On-Time Completion Rate
2017	53	53	3	5.%
2018	39	39	3	7.%

Student's Initials	:Date:	
Initial only after y	ou have had sufficient time	o read and understand the information.

Students Completing Within 150% of the Published Program Length

Calendar Year	Number of Students Who Began the Program	Students Available for Graduation	150% Graduates	150% Completion Rate
2017	53	53	22	41%
2018	39	39	17	43%

Student's Initials:	Date:
Initial only after you have ha	ad sufficient time to read and understand the information.

Published: December 1, 2019 Page 1 of 7



Job Placement Rates (includes data for the two calendar years prior to reporting)

Calendar Year	Number of Students Who Began Program	Number of Graduates	Graduates Available for Employment	Graduates Employed in the Field	Placement Rate % Employed in the Field
2017	53	26	25	16	64%
2018	39	22	22	9	40%

You may obtain from the institution a list of the employment positions determined to be in the field for which a student received education and training. A copy of such listing is available in the school catalog posted at http://www.uei.edu/

Gainfully Employed Categories (includes data for the two calendar years prior to reporting)

Part-Time vs. Full-Time Employment

	Graduates Employed in the Field 20-29 Hours Per Week	• •	Total Graduates Employed in the Field
2017	8	8	16
2018	7	2	9

Single Position vs. Concurrent Aggregated Position

	the Field in a Single	•	Total Graduates Employed in the Field
2017	16	0	16
2018	9	0	9

Published: December 1, 2019 Page 2 of 7



(714) 941-5800 www.uei.edu

Self-Employed / Freelance Positions

Calendar Year	Graduates Employed who are Self-Employed or Working Freelance	Total Graduates Employed in the Field
2017	0	16
2018	0	9

Institutional Employment

Calendar Year	Graduates Employed in the Field who are Employed by the Institution, an Employer Owned by the Institution, or an Employer who Shares Ownership with the Institution.	Total Graduates Employed in the Field
2017	3	16
2018	0	9

Student's Initials:	Date:		
Initial only after yo	u have had sufficient ti	me to read and underst	tand the information.

Self-Employed / Freelance Positions

This program may result in freelance or self-employment.

- The work available to graduates of this program is usually for freelance or self-employment.
- This type of work may not be consistent.
- The period of employment can range from one day to weeks to several months.
- Hours worked in a day or week may be more or less than the traditional 8 hour work day or 40 hour work week.
- You can expect to spend unpaid time expanding your networks, advertising, promoting your services, or honing your skills.
- Once graduates begin to work freelance or are self-employed, they will be asked to provide documentation that they
 are employed as such so that they may be counted as placed for our job placement records.
- Students initialing this disclosure understand that either a majority or all of this school's graduates are employed in this manner and understand what comprises this work style.

Student's Initials:	:Date:			
Only initial after y	ou have had sufficient t	ime to read and ι	understand the	information



COLLEGE 401 W Carl Karcher Way, Anaheim, CA 92801

(714) 941-5800 <u>www.uei.edu</u>

License Examination Passage Rates (includes data for the two calendar years prior to reporting)

Calendar Year	Number of Graduates in Calendar Year	Number of Graduates Taking Exam	Number Who Passed First Available Exam	Number Who Failed First Available Exam	Passage Rate
2017	26	0	0	0	0
2018	22	0	0	0	0

No state agency licensure examination is required for the employment of graduates of this program.

Salary and Wage Information (includes data for the two calendar years prior to reporting)

Annual salary and wages reported for graduates employed in the field.

Calendar Year		Graduates Employed in Field	\$10,001- \$15,000	\$15,001- \$20,000	\$20,001- \$25,000	, -,	\$30,001- \$35,000	, ,	\$40,001- \$45,000	\$45,001- \$50,000	\$55,000	No Salary Information Reported
2017	25	16	2	5	4	3	1	0	0	0	0	1
2018	22	9	0	7	0	0	0	0	0	0	0	2

A list of sources used to substantiate salary disclosures is available from the school. The institution verifies graduate

employment and salary information through employer verifications or student attestations. Additionally, a student may obtain salary information by visiting the Bureau of Labor Statistics website at: https://www.bls.gov/
Student's Initials:Date: Initial only after you have had sufficient time to read and understand the information.
Cost of Educational Program
Total charges for the program for students completing on-time in 2017: \$19,900. Total charges may be higher for students that do not complete on-time.
Total charges for the program for students completing on-time in 2018: \$19,900. Total charges may be higher for students that do not complete on-time.
Student's Initials:Date: Initial only after you have had sufficient time to read and understand the information.

Published: December 1, 2019

Page 4 of 7



(714) 941-5800 www.uei.edu

Federal Student Loan Debt

Calendar Year(s)	Most recent three year cohort default rate, as reported by the United State Department of Education. ¹	The percentage of enrolled students in 2017/2018 receiving federal student loans to pay for this program.	The percentage of graduates in 2017/2018 who took out federal student loans to pay for this program.	The average amount of federal student loan debt of 2017/2018 graduates who took out federal student loans at this institution.
2017	14.3%	89%	92%	\$8,335
2018	11.6%	92%	91%	\$8,426

the percentage of this school's students who were mo	federal student loans is called the Cohort Default Rate (CDR). It shows ore than 270 days (9 months) behind on their federal student loans within is the most recent CDR reported by the U.S. Department of Education.
Student's Initials:Date: Initial only after you have had sufficient time to	read and understand the information.
	Postsecondary Education. Regardless of any information you may have ng salaries, or license exam passage rates, this fact sheet contains the
	ct sheet that have not been satisfactorily answered by the institution may rry Education at 2535 Capitol Oaks Drive, Suite 400, Sacramento, CA er (888) 370-7589 or by fax (916) 263-1897.
Student Name - Print	_
Student Signature	Date
School Official	Date



COLLEGE 401 W Carl Karcher Way, Anaheim, CA 92801

(714) 941-5800 www.uei.edu

Definitions

- "Number of Students Who Began the Program" means the number of students who began a program who were scheduled to complete the program within 100% of the published program length within the reporting calendar year and excludes all students who cancelled during the cancellation period.
- "Students Available for Graduation" is the number of students who began the program minus the number of students who have died, been incarcerated, or been called to active military duty.
- "Number of On-time Graduates" is the number of students who completed the program within 100% of the published program length within the reporting calendar year.
- "On-time Completion Rate" is the number of on-time graduates divided by the number of students available for graduation.
- "150% Graduates" is the number of students who completed the program within 150% of the program length (includes on-time graduates).
- "150% Completion Rate" is the number of students who completed the program in the reported calendar year within 150% of the published program length, including on-time graduates, divided by the number of students available for graduation.
- "Graduates Available for Employment" means the number of graduates minus the number of graduates unavailable for employment.
- "Graduates Unavailable for Employment" means the graduates who, after graduation, die, become incarcerated, are
 called to active military duty, are international students that leave the United States or do not have a visa allowing
 employment in the United States, or are continuing their education in an accredited or bureau-approved
 postsecondary institution.
- "Graduates Employed in the Field" means graduates who beginning within six months after a student completes the applicable educational program are gainfully employed, whose employment has been reported, and for whom the institution has documented verification of employment. For occupations for which the state requires passing an examination, the six months period begins after the announcement of the examination results for the first examination available after a student completes an applicable educational program.
- "Placement Rate Employed in the Field" is calculated by dividing the number of graduates gainfully employed in the field by the number of graduates available for employment.
- "Number of Graduates Taking Exam" is the number of graduates who took the first available exam in the reported calendar year.
- "First Available Exam Date" is the date for the first available exam after a student completed a program.
- "Passage Rate" is calculated by dividing the number of graduates who passed the exam by the number of graduates who took the reported licensing exam.
- "Number Who Passed First Available Exam" is the number of graduates who took and passed the first available licensing exam after completing the program.
- "Salary" is as reported by graduate or graduate's employer.
- "No Salary Information Reported" is the number of graduates for whom, after making reasonable attempts, the school was not able to obtain salary information.

Published: December 1, 2019 Page 6 of 7



COLLEGE 401 W Carl Karcher Way, Anaheim, CA 92801

(714) 941-5800 www.uei.edu

STUDENT'S RIGHT TO CANCEL

California Education Code Section 94919 (d), provides that the student has the right to cancel and obtain a refund of charges paid (excluding the registration fee) through attendance at the first class session, or the seventh day after enrollment, whichever is later. In accordance with California Education Code Section 94919(d), the institution's policy is that all new and re-entry students have the right to cancel the enrollment agreement until midnight of the seventh (7) day from the scheduled start date of the first module not including holidays (but does include weekends and in-service days).

In accordance with California Education Code Section 94919(b), Students shall notify the school in writing of the cancellation of their enrollment agreement ("Notice of Cancellation"). If the Notice of Cancellation is received by mail, it is effective when deposited in the mail properly addressed with postage prepaid. A student may cancel the enrollment agreement in the event the school cancels the program. All monies paid (with the exception of the registration Fee), will be returned to the student within thirty (30) days after either the school receives the applicant's Notice of Cancellation; or if the school cancels this agreement as described below.

A cancellation determination will be made by the institution for new and re-entry students on or before midnight of the fourteenth (14) consecutive calendar day from the scheduled start date of the first module (for re-entry students, it is the first module in which the student is enrolled upon returning to school), not including school-scheduled holidays and school-scheduled breaks (winter, spring, and summer breaks only) based on the following criteria:

- 1. Violation of the Student Code of Conduct.
- 2. Unable to obtain proof of high school graduation or equivalent.
- 3. Incomplete arrangements to fulfill financial obligations.

All new students whose Last Day of Attendance (LDA) falls on or before midnight of the fourteenth (14) consecutive calendar day from the scheduled start date of the first module, not including school-scheduled breaks (winter, spring, and summer breaks only) and any holidays published in the academic calendar in the catalog, will be assigned the status "Early Withdrawal" (EW). The determination date for "EW" will fall on the 14th absence consecutive calendar day from the student's LDA not including school-scheduled breaks (winter, spring, and summer breaks only) and any school-scheduled holidays, when the "EW" status will be automatically assigned by Electronic Student Database.

Note: Cancellations and Early Withdrawals will result in all charges being reversed with the exception of the registration fee which is non-refundable. The registration fee will be returned to all students who cancel their enrollment within three (3) business days from the date the enrollment agreement was signed at the following locations: Bakersfield, Fresno, Gardena, Riverside and Sacramento. In the event where the school cancels the program, any registration fees paid by the student will be refunded.

Published: December 1, 2019



SCHOOL PERFORMANCE FACT SHEET CALENDAR YEARS 2017 & 2018

Dental Assistant - 34 Weeks

On-Time Completion Rates (Graduation Rates)

Includes data for the two calendar years prior to reporting.

Calendar Year	Number of Students Who Began the Program	Students Available for Graduation	Number of On- Time Graduates	On-Time Completion Rate
2017	77	75	19	25%
2018	62	62	27	43%

Student's Initia	ls:Date:	
Initial only after	you have had suffic	ent time to read and understand the information.

Students Completing Within 150% of the Published Program Length

Calendar Year	Number of Students Who Began the Program	Students Available for Graduation	150% Graduates	150% Completion Rate
2017	77	75	49	65%
2018	62	62	48	77%

Student's Initia	als:	Date:		
Initial only afte	r you have ha	nd sufficient time to read a	nd understand the	information.

Published: December 1, 2019 Page 1 of 7



Job Placement Rates (includes data for the two calendar years prior to reporting)

Calendar Year	Number of Students Who Began Program	Number of Graduates	Graduates Available for Employment	Graduates Employed in the Field	Placement Rate % Employed in the Field
2017	77	51	51	40	78%
2018	62	49	49	36	73%

You may obtain from the institution a list of the employment positions determined to be in the field for which a student received education and training. A copy of such listing is available in the school catalog posted at http://www.uei.edu/

Gainfully Employed Categories (includes data for the two calendar years prior to reporting)

Part-Time vs. Full-Time Employment

	Graduates Employed in the Field 20-29 Hours Per Week		Total Graduates Employed in the Field
2017	15	25	40
2018	8	28	36

Single Position vs. Concurrent Aggregated Position

	the Field in a Single		Total Graduates Employed in the Field
2017	40	0	40
2018	36	0	36

Published: December 1, 2019 Page 2 of 7



(714) 941-5800 <u>www.uei.edu</u>

Self-Employed / Freelance Positions

Calendar Year	Graduates Employed who are Self-Employed or Working Freelance	Total Graduates Employed in the Field
2017	0	40
2018	0	36

Institutional Employment

Calendar Year	Graduates Employed in the Field who are Employed by the Institution, an Employer Owned by the Institution, or an Employer who Shares Ownership with the Institution.	Total Graduates Employed in the Field
2017	0	40
2018	0	36

Student's Initials:	Date:			
Initial only after yo	ou have had sufficient	time to read and	l understand	the information.

Self-Employed / Freelance Positions

This program may result in freelance or self-employment.

- The work available to graduates of this program is usually for freelance or self-employment.
- This type of work may not be consistent.
- The period of employment can range from one day to weeks to several months.
- Hours worked in a day or week may be more or less than the traditional 8 hour work day or 40 hour work week.
- You can expect to spend unpaid time expanding your networks, advertising, promoting your services, or honing your skills.
- Once graduates begin to work freelance or are self-employed, they will be asked to provide documentation that they are employed as such so that they may be counted as placed for our job placement records.
- Students initialing this disclosure understand that either a majority or all of this school's graduates are employed in this manner and understand what comprises this work style.

Student's Initials:	:Date:		
Only initial after y	ou have had sufficient t	ime to read and understan	d the information

Published: December 1, 2019 Page 3 of 7



COLLEGE 401 W Carl Karcher Way, Anaheim, CA 92801

(714) 941-5800 <u>www.uei.edu</u>

License Examination Passage Rates (includes data for the two calendar years prior to reporting)

Calendar Year	Number of Graduates in Calendar Year	Number of Graduates Taking Exam	Number Who Passed First Available Exam	Number Who Failed First Available Exam	Passage Rate
2017	51	0	0	0	0
2018	49	0	0	0	0

No state agency licensure examination is required for the employment of graduates of this program.

Salary and Wage Information (includes data for the two calendar years prior to reporting)

Annual salary and wages reported for graduates employed in the field.

Calendar Year	Graduates Available for Employment	Graduates Employed in Field	\$10,001- \$15,000	\$15,001- \$20,000	\$20,001- \$25,000	\$25,001- \$30,000	\$30,001- \$35,000	,		\$45,001- \$50,000	\$55,000	No Salary Information Reported
2017	51	40	5	8	13	6	0	1	0	0	0	7
2018	49	36	3	3	8	8	2	0	0	0	0	12

A list of sources used to substantiate salary disclosures is available from the school. The institution verifies graduate

employment and salary information through employer verifications or student attestations. Additionally, a student may obtain salary information by visiting the Bureau of Labor Statistics website at: https://www.bls.gov/
Student's Initials: Date: Initial only after you have had sufficient time to read and understand the information.
Cost of Educational Program
Total charges for the program for students completing on-time in 2017: \$19,900. Total charges may be higher for students that do not complete on-time.
Total charges for the program for students completing on-time in 2018: \$19,900. Total charges may be higher for students that do not complete on-time.
Student's Initials:Date: Initial only after you have had sufficient time to read and understand the information.

Published: December 1, 2019 Page 4 of 7



(714) 941-5800 www.uei.edu

Federal Student Loan Debt

Calendar Year(s)	Most recent three year cohort default rate, as reported by the United State Department of Education. ¹	The percentage of enrolled students in 2017/2018 receiving federal student loans to pay for this program.	The percentage of graduates in 2017/2018 who took out federal student loans to pay for this program.	The average amount of federal student loan debt of 2017/2018 graduates who took out federal student loans at this institution.
2017	14.3%	95%	100%	\$8,335
2018	11.6%	84%	84%	\$8,426

the percentage of this school's students who were m	ore than 270 days (9 months) behind on their federal student loans within is the most recent CDR reported by the U.S. Department of Education.
Student's Initials:Date: Initial only after you have had sufficient time to	read and understand the information.
	Postsecondary Education. Regardless of any information you may have ing salaries, or license exam passage rates, this fact sheet contains the
, ,	act sheet that have not been satisfactorily answered by the institution may ary Education at 2535 Capitol Oaks Drive, Suite 400, Sacramento, CAper (888) 370-7589 or by fax (916) 263-1897.
Student Name - Print	_
Student Signature	Date
School Official	Date

Published: December 1, 2019 Page 5 of 7



COLLEGE 401 W Carl Karcher Way, Anaheim, CA 92801

(714) 941-5800 www.uei.edu

Definitions

- "Number of Students Who Began the Program" means the number of students who began a program who were scheduled to complete the program within 100% of the published program length within the reporting calendar year and excludes all students who cancelled during the cancellation period.
- "Students Available for Graduation" is the number of students who began the program minus the number of students who have died, been incarcerated, or been called to active military duty.
- "Number of On-time Graduates" is the number of students who completed the program within 100% of the published program length within the reporting calendar year.
- "On-time Completion Rate" is the number of on-time graduates divided by the number of students available for graduation.
- "150% Graduates" is the number of students who completed the program within 150% of the program length (includes on-time graduates).
- "150% Completion Rate" is the number of students who completed the program in the reported calendar year within 150% of the published program length, including on-time graduates, divided by the number of students available for graduation.
- "Graduates Available for Employment" means the number of graduates minus the number of graduates unavailable for employment.
- "Graduates Unavailable for Employment" means the graduates who, after graduation, die, become incarcerated, are
 called to active military duty, are international students that leave the United States or do not have a visa allowing
 employment in the United States, or are continuing their education in an accredited or bureau-approved
 postsecondary institution.
- "Graduates Employed in the Field" means graduates who beginning within six months after a student completes the
 applicable educational program are gainfully employed, whose employment has been reported, and for whom the
 institution has documented verification of employment. For occupations for which the state requires passing an
 examination, the six months period begins after the announcement of the examination results for the first examination
 available after a student completes an applicable educational program.
- "Placement Rate Employed in the Field" is calculated by dividing the number of graduates gainfully employed in the field by the number of graduates available for employment.
- "Number of Graduates Taking Exam" is the number of graduates who took the first available exam in the reported calendar year.
- "First Available Exam Date" is the date for the first available exam after a student completed a program.
- "Passage Rate" is calculated by dividing the number of graduates who passed the exam by the number of graduates who took the reported licensing exam.
- "Number Who Passed First Available Exam" is the number of graduates who took and passed the first available licensing exam after completing the program.
- "Salary" is as reported by graduate or graduate's employer.
- "No Salary Information Reported" is the number of graduates for whom, after making reasonable attempts, the school was not able to obtain salary information.

Published: December 1, 2019



COLLEGE 401 W Carl Karcher Way, Anaheim, CA 92801

(714) 941-5800 www.uei.edu

STUDENT'S RIGHT TO CANCEL

California Education Code Section 94919 (d), provides that the student has the right to cancel and obtain a refund of charges paid (excluding the registration fee) through attendance at the first class session, or the seventh day after enrollment, whichever is later. In accordance with California Education Code Section 94919(d), the institution's policy is that all new and re-entry students have the right to cancel the enrollment agreement until midnight of the seventh (7) day from the scheduled start date of the first module not including holidays (but does include weekends and in-service days).

In accordance with California Education Code Section 94919(b), Students shall notify the school in writing of the cancellation of their enrollment agreement ("Notice of Cancellation"). If the Notice of Cancellation is received by mail, it is effective when deposited in the mail properly addressed with postage prepaid. A student may cancel the enrollment agreement in the event the school cancels the program. All monies paid (with the exception of the registration Fee), will be returned to the student within thirty (30) days after either the school receives the applicant's Notice of Cancellation; or if the school cancels this agreement as described below.

A cancellation determination will be made by the institution for new and re-entry students on or before midnight of the fourteenth (14) consecutive calendar day from the scheduled start date of the first module (for re-entry students, it is the first module in which the student is enrolled upon returning to school), not including school-scheduled holidays and school-scheduled breaks (winter, spring, and summer breaks only) based on the following criteria:

- 1. Violation of the Student Code of Conduct.
- 2. Unable to obtain proof of high school graduation or equivalent.
- 3. Incomplete arrangements to fulfill financial obligations.

All new students whose Last Day of Attendance (LDA) falls on or before midnight of the fourteenth (14) consecutive calendar day from the scheduled start date of the first module, not including school-scheduled breaks (winter, spring, and summer breaks only) and any holidays published in the academic calendar in the catalog, will be assigned the status "Early Withdrawal" (EW). The determination date for "EW" will fall on the 14th absence consecutive calendar day from the student's LDA not including school-scheduled breaks (winter, spring, and summer breaks only) and any school-scheduled holidays, when the "EW" status will be automatically assigned by Electronic Student Database.

Note: Cancellations and Early Withdrawals will result in all charges being reversed with the exception of the registration fee which is non-refundable. The registration fee will be returned to all students who cancel their enrollment within three (3) business days from the date the enrollment agreement was signed at the following locations: Bakersfield, Fresno, Gardena, Riverside and Sacramento. In the event where the school cancels the program, any registration fees paid by the student will be refunded.

Published: December 1, 2019



SCHOOL PERFORMANCE FACT SHEET CALENDAR YEARS 2017 & 2018

Heating Ventilation and Air Conditioning - 36 Weeks

On-Time Completion Rates (Graduation Rates)

Includes data for the two calendar years prior to reporting.

Calendar Year	Number of Students Who Began the Program	Students Available for Graduation	Number of On- Time Graduates	On-Time Completion Rate
2017	58	55	0	0%
2018	52	52	19	36%

Student's Initials	::Date:	
Initial only after y	you have had sufficient ti	ime to read and understand the information.

Students Completing Within 150% of the Published Program Length

Calendar Year	Number of Students Who Began the Program	Students Available for Graduation	150% Graduates	150% Completion Rate
2017	58	55	32	58%
2018	52	52	41	78%

Student's Initials:	Date:
Initial only after you have ha	ad sufficient time to read and understand the information.

Published: December 1, 2019 Page 1 of 7



Job Placement Rates (includes data for the two calendar years prior to reporting)

Calendar Year	Number of Students Who Began Program	Number of Graduates	Graduates Available for Employment	Graduates Employed in the Field	Placement Rate % Employed in the Field
2017	58	32	32	13	41%
2018	52	41	41	22	53%

You may obtain from the institution a list of the employment positions determined to be in the field for which a student received education and training. A copy of such listing is available in the school catalog posted at http://www.uei.edu/

Gainfully Employed Categories (includes data for the two calendar years prior to reporting)

Part-Time vs. Full-Time Employment

	Graduates Employed in the Field 20-29 Hours Per Week		Total Graduates Employed in the Field
2017	1	12	13
2018	3	19	22

Single Position vs. Concurrent Aggregated Position

	the Field in a Single	, , , , , , , , , , , , , , , , , , ,	Total Graduates Employed in the Field
2017	13	0	13
2018	22	0	22

Published: December 1, 2019 Page 2 of 7



(714) 941-5800 <u>www.uei.edu</u>

Self-Employed / Freelance Positions

Calendar Year	Graduates Employed who are Self-Employed or Working Freelance	Total Graduates Employed in the Field
2017	0	13
2018	0	22

Institutional Employment

Calendar Year	Graduates Employed in the Field who are Employed by the Institution, an Employer Owned by the Institution, or an Employer who Shares Ownership with the Institution.	Total Graduates Employed in the Field
2017	0	13
2018	1	22

Student's Initials:	Date:			
Initial only after yo	ou have had sufficient	time to read and	l understand	the information.

Self-Employed / Freelance Positions

This program may result in freelance or self-employment.

- The work available to graduates of this program is usually for freelance or self-employment.
- This type of work may not be consistent.
- The period of employment can range from one day to weeks to several months.
- Hours worked in a day or week may be more or less than the traditional 8 hour work day or 40 hour work week.
- You can expect to spend unpaid time expanding your networks, advertising, promoting your services, or honing your skills.
- Once graduates begin to work freelance or are self-employed, they will be asked to provide documentation that they are employed as such so that they may be counted as placed for our job placement records.
- Students initialing this disclosure understand that either a majority or all of this school's graduates are employed in this manner and understand what comprises this work style.

Student's Initials:	:Date:		
Only initial after y	ou have had sufficient tin	ne to read and understand the	e information

Published: December 1, 2019 Page 3 of 7



COLLEGE 401 W Carl Karcher Way, Anaheim, CA 92801

(714) 941-5800 <u>www.uei.edu</u>

License Examination Passage Rates (includes data for the two calendar years prior to reporting)

Calendar Year	Number of Graduates in Calendar Year	Number of Graduates Taking Exam	Number Who Passed First Available Exam	Number Who Failed First Available Exam	Passage Rate
2017	32	0	0	0	0
2018	41	0	0	0	0

No state agency licensure examination is required for the employment of graduates of this program.

Salary and Wage Information (includes data for the two calendar years prior to reporting)

Annual salary and wages reported for graduates employed in the field.

Calendar Year	Graduates Available for Employment		\$10,001- \$15,000	\$15,001- \$20,000	\$20,001- \$25,000	\$25,001- \$30,000	,	,		\$45,001- \$50,000	\$55,000	No Salary Information Reported
2017	32	13	0	0	0	2	7	2	0	0	1	1
2018	41	22	0	1	1	1	4	1	1	1	1	11

A list of sources used to substantiate salary disclosures is available from the school. The institution verifies graduate

employment and salary information through employer verifications or student attestations. Additionally, a student may obtain salary information by visiting the Bureau of Labor Statistics website at: https://www.bls.gov/

Student's Initials: ______ Date: ______
Initial only after you have had sufficient time to read and understand the information.

Cost of Educational Program

Total charges for the program for students completing on-time in 2017: \$19,900. Total charges may be higher for students that do not complete on-time.

Total charges for the program for students completing on-time in 2018: \$19,900. Total charges may be higher for students that do not complete on-time.

Student's Initials: ______ Date: ______
Initial only after you have had sufficient time to read and understand the information.

Published: December 1, 2019

Page 4 of 7



(714) 941-5800 www.uei.edu

Federal Student Loan Debt

Calendar Year(s)	Most recent three year cohort default rate, as reported by the United State Department of Education. ¹	The percentage of enrolled students in 2017/2018 receiving federal student loans to pay for this program.	The percentage of graduates in 2017/2018 who took out federal student loans to pay for this program.	The average amount of federal student loan debt of 2017/2018 graduates who took out federal student loans at this institution.
2017	14.3%	93%	93%	\$8,335
2018	11.6%	83%	78%	\$8,426

the percentage of this school's students who were m	ore than 270 days (9 months) behind on their federal student loans within is the most recent CDR reported by the U.S. Department of Education.
Student's Initials:Date: Initial only after you have had sufficient time to	read and understand the information.
	Postsecondary Education. Regardless of any information you may have ing salaries, or license exam passage rates, this fact sheet contains the
, ,	act sheet that have not been satisfactorily answered by the institution may ary Education at 2535 Capitol Oaks Drive, Suite 400, Sacramento, CAper (888) 370-7589 or by fax (916) 263-1897.
Student Name - Print	_
Student Signature	Date
School Official	Date

Published: December 1, 2019 Page 5 of 7



COLLEGE 401 W Carl Karcher Way, Anaheim, CA 92801

(714) 941-5800 www.uei.edu

Definitions

- "Number of Students Who Began the Program" means the number of students who began a program who were scheduled to complete the program within 100% of the published program length within the reporting calendar year and excludes all students who cancelled during the cancellation period.
- "Students Available for Graduation" is the number of students who began the program minus the number of students who have died, been incarcerated, or been called to active military duty.
- "Number of On-time Graduates" is the number of students who completed the program within 100% of the published program length within the reporting calendar year.
- "On-time Completion Rate" is the number of on-time graduates divided by the number of students available for graduation.
- "150% Graduates" is the number of students who completed the program within 150% of the program length (includes on-time graduates).
- "150% Completion Rate" is the number of students who completed the program in the reported calendar year within 150% of the published program length, including on-time graduates, divided by the number of students available for graduation.
- "Graduates Available for Employment" means the number of graduates minus the number of graduates unavailable for employment.
- "Graduates Unavailable for Employment" means the graduates who, after graduation, die, become incarcerated, are
 called to active military duty, are international students that leave the United States or do not have a visa allowing
 employment in the United States, or are continuing their education in an accredited or bureau-approved
 postsecondary institution.
- "Graduates Employed in the Field" means graduates who beginning within six months after a student completes the
 applicable educational program are gainfully employed, whose employment has been reported, and for whom the
 institution has documented verification of employment. For occupations for which the state requires passing an
 examination, the six months period begins after the announcement of the examination results for the first examination
 available after a student completes an applicable educational program.
- "Placement Rate Employed in the Field" is calculated by dividing the number of graduates gainfully employed in the field by the number of graduates available for employment.
- "Number of Graduates Taking Exam" is the number of graduates who took the first available exam in the reported calendar year.
- "First Available Exam Date" is the date for the first available exam after a student completed a program.
- "Passage Rate" is calculated by dividing the number of graduates who passed the exam by the number of graduates who took the reported licensing exam.
- "Number Who Passed First Available Exam" is the number of graduates who took and passed the first available licensing exam after completing the program.
- "Salary" is as reported by graduate or graduate's employer.
- "No Salary Information Reported" is the number of graduates for whom, after making reasonable attempts, the school was not able to obtain salary information.

Published: December 1, 2019



COLLEGE 401 W Carl Karcher Way, Anaheim, CA 92801

(714) 941-5800 www.uei.edu

STUDENT'S RIGHT TO CANCEL

California Education Code Section 94919 (d), provides that the student has the right to cancel and obtain a refund of charges paid (excluding the registration fee) through attendance at the first class session, or the seventh day after enrollment, whichever is later. In accordance with California Education Code Section 94919(d), the institution's policy is that all new and re-entry students have the right to cancel the enrollment agreement until midnight of the seventh (7) day from the scheduled start date of the first module not including holidays (but does include weekends and in-service days).

In accordance with California Education Code Section 94919(b), Students shall notify the school in writing of the cancellation of their enrollment agreement ("Notice of Cancellation"). If the Notice of Cancellation is received by mail, it is effective when deposited in the mail properly addressed with postage prepaid. A student may cancel the enrollment agreement in the event the school cancels the program. All monies paid (with the exception of the registration Fee), will be returned to the student within thirty (30) days after either the school receives the applicant's Notice of Cancellation; or if the school cancels this agreement as described below.

A cancellation determination will be made by the institution for new and re-entry students on or before midnight of the fourteenth (14) consecutive calendar day from the scheduled start date of the first module (for re-entry students, it is the first module in which the student is enrolled upon returning to school), not including school-scheduled holidays and school-scheduled breaks (winter, spring, and summer breaks only) based on the following criteria:

- 1. Violation of the Student Code of Conduct.
- 2. Unable to obtain proof of high school graduation or equivalent.
- 3. Incomplete arrangements to fulfill financial obligations.

All new students whose Last Day of Attendance (LDA) falls on or before midnight of the fourteenth (14) consecutive calendar day from the scheduled start date of the first module, not including school-scheduled breaks (winter, spring, and summer breaks only) and any holidays published in the academic calendar in the catalog, will be assigned the status "Early Withdrawal" (EW). The determination date for "EW" will fall on the 14th absence consecutive calendar day from the student's LDA not including school-scheduled breaks (winter, spring, and summer breaks only) and any school-scheduled holidays, when the "EW" status will be automatically assigned by Electronic Student Database.

Note: Cancellations and Early Withdrawals will result in all charges being reversed with the exception of the registration fee which is non-refundable. The registration fee will be returned to all students who cancel their enrollment within three (3) business days from the date the enrollment agreement was signed at the following locations: Bakersfield, Fresno, Gardena, Riverside and Sacramento. In the event where the school cancels the program, any registration fees paid by the student will be refunded.

Published: December 1, 2019



SCHOOL PERFORMANCE FACT SHEET CALENDAR YEARS 2017 & 2018

Medical Assistant - 36 Weeks

On-Time Completion Rates (Graduation Rates)

Includes data for the two calendar years prior to reporting.

Calendar Year	Number of Students Who Began the Program	Students Available for Graduation	Number of On- Time Graduates	On-Time Completion Rate
2017	164	162	22	13%
2018	230	227	78	34%

Student's Initials:	Date:		
Initial only after yo	u have had sufficient time	e to read and understand	d the information.

Students Completing Within 150% of the Published Program Length

Calendar Year	Number of Students Who Began the Program	Students Available for Graduation	150% Graduates	150% Completion Rate
2017	164	162	99	61%
2018	230	227	134	59%

Student's Initials:	Date:
Initial only after you have ha	ad sufficient time to read and understand the information.

Published: December 1, 2019 Page 1 of 7



Job Placement Rates (includes data for the two calendar years prior to reporting)

Calendar Year	Number of Students Who Began Program	Number of Graduates	Graduates Available for Employment	Graduates Employed in the Field	Placement Rate % Employed in the Field
2017	164	107	107	69	64%
2018	230	140	139	65	46%

You may obtain from the institution a list of the employment positions determined to be in the field for which a student received education and training. A copy of such listing is available in the school catalog posted at http://www.uei.edu/

Gainfully Employed Categories (includes data for the two calendar years prior to reporting)

Part-Time vs. Full-Time Employment

	Graduates Employed in the Field 20-29 Hours Per Week		Total Graduates Employed in the Field
2017	14	55	69
2018	16	49	65

Single Position vs. Concurrent Aggregated Position

	the Field in a Single	· •	Total Graduates Employed in the Field
2017	69	0	69
2018	65	0	65

Published: December 1, 2019 Page 2 of 7



UEI Anaheim COLLEGE 401 W Carl Karcher Way, Anaheim, CA 92801

(714) 941-5800 www.uei.edu

Self-Employed / Freelance Positions

Calendar Year	Graduates Employed who are Self-Employed or Working Freelance	Total Graduates Employed in the Field
2017	0	69
2018	0	65

Institutional Employment

Calendar Year	Graduates Employed in the Field who are Employed by the Institution, an Employer Owned by the Institution, or an Employer who Shares Ownership with the Institution.	Total Graduates Employed in the Field
2017	0	69
2018	0	65

Student's Initia	ls:Date: _			
Initial only after	you have had suff	cient time to read and	l understand	the information.

Self-Employed / Freelance Positions

This program may result in freelance or self-employment.

- The work available to graduates of this program is usually for freelance or self-employment.
- This type of work may not be consistent.
- The period of employment can range from one day to weeks to several months.
- Hours worked in a day or week may be more or less than the traditional 8 hour work day or 40 hour work week.
- You can expect to spend unpaid time expanding your networks, advertising, promoting your services, or honing your skills.
- Once graduates begin to work freelance or are self-employed, they will be asked to provide documentation that they
 are employed as such so that they may be counted as placed for our job placement records.
- Students initialing this disclosure understand that either a majority or all of this school's graduates are employed in this manner and understand what comprises this work style.

Student's Initials:	:Date:		
Only initial after y	ou have had sufficient tin	ne to read and understand the	e information

Published: December 1, 2019 Page 3 of 7



COLLEGE 401 W Carl Karcher Way, Anaheim, CA 92801

(714) 941-5800 <u>www.uei.edu</u>

License Examination Passage Rates (includes data for the two calendar years prior to reporting)

Calendar Year	Number of Graduates in Calendar Year	Number of Graduates Taking Exam	Number Who Passed First Available Exam	Number Who Failed First Available Exam	Passage Rate
2017	107	0	0	0	0
2018	140	0	0	0	0

No state agency licensure examination is required for the employment of graduates of this program.

Salary and Wage Information (includes data for the two calendar years prior to reporting)

Annual salary and wages reported for graduates employed in the field.

Year		Graduates Employed in Field		, .,	\$20,001- \$25,000		,	\$35,001- \$40,000		\$45,001- \$50,000	\$50,001- \$55,000	No Salary Information Reported
2017	107	69	9	4	42	5	5	1	0	0	0	3
2018	139	65	6	6	17	13	6	1	0	0	0	16

A list of sources used to substantiate salary disclosures is available from the school. The institution verifies graduate

employment and salary information through employer verifications or student attestations. Additionally, a student may obtain salary information by visiting the Bureau of Labor Statistics website at: https://www.bls.gov/

Student's Initials: ______ Date: ______
Initial only after you have had sufficient time to read and understand the information.

Cost of Educational Program

Total charges for the program for students completing on-time in 2017: \$19,900. Total charges may be higher for students that do not complete on-time.

Total charges for the program for students completing on-time in 2018: \$19,900. Total charges may be higher for students that do not complete on-time.

Student's Initials: ______ Date: ______
Initial only after you have had sufficient time to read and understand the information.

Published: December 1, 2019

Page 4 of 7



UEI Anaheim COLLEGE 401 W Carl Karcher Way, Anaheim, CA 92801

(714) 941-5800 www.uei.edu

Federal Student Loan Debt

Calendar Year(s)	Most recent three year cohort default rate, as reported by the United State Department of Education. ¹	The percentage of enrolled students in 2017/2018 receiving federal student loans to pay for this program.	The percentage of graduates in 2017/2018 who took out federal student loans to pay for this program.	The average amount of federal student loan debt of 2017/2018 graduates who took out federal student loans at this institution.
2017	14.3%	99%	100%	\$8,335
2018	11.6%	89%	88%	\$8,426

the percentage of this school's students who were m	ore than 270 days (9 months) behind on their federal student loans within is the most recent CDR reported by the U.S. Department of Education.
Student's Initials:Date: Initial only after you have had sufficient time to	read and understand the information.
	Postsecondary Education. Regardless of any information you may have ing salaries, or license exam passage rates, this fact sheet contains the
, ,	act sheet that have not been satisfactorily answered by the institution may ary Education at 2535 Capitol Oaks Drive, Suite 400, Sacramento, CAper (888) 370-7589 or by fax (916) 263-1897.
Student Name - Print	_
Student Signature	Date
School Official	Date

Published: December 1, 2019 Page 5 of 7



COLLEGE 401 W Carl Karcher Way, Anaheim, CA 92801

(714) 941-5800 www.uei.edu

Definitions

- "Number of Students Who Began the Program" means the number of students who began a program who were scheduled to complete the program within 100% of the published program length within the reporting calendar year and excludes all students who cancelled during the cancellation period.
- "Students Available for Graduation" is the number of students who began the program minus the number of students who have died, been incarcerated, or been called to active military duty.
- "Number of On-time Graduates" is the number of students who completed the program within 100% of the published program length within the reporting calendar year.
- "On-time Completion Rate" is the number of on-time graduates divided by the number of students available for graduation.
- "150% Graduates" is the number of students who completed the program within 150% of the program length (includes on-time graduates).
- "150% Completion Rate" is the number of students who completed the program in the reported calendar year within 150% of the published program length, including on-time graduates, divided by the number of students available for graduation.
- "Graduates Available for Employment" means the number of graduates minus the number of graduates unavailable for employment.
- "Graduates Unavailable for Employment" means the graduates who, after graduation, die, become incarcerated, are
 called to active military duty, are international students that leave the United States or do not have a visa allowing
 employment in the United States, or are continuing their education in an accredited or bureau-approved
 postsecondary institution.
- "Graduates Employed in the Field" means graduates who beginning within six months after a student completes the
 applicable educational program are gainfully employed, whose employment has been reported, and for whom the
 institution has documented verification of employment. For occupations for which the state requires passing an
 examination, the six months period begins after the announcement of the examination results for the first examination
 available after a student completes an applicable educational program.
- "Placement Rate Employed in the Field" is calculated by dividing the number of graduates gainfully employed in the field by the number of graduates available for employment.
- "Number of Graduates Taking Exam" is the number of graduates who took the first available exam in the reported calendar year.
- "First Available Exam Date" is the date for the first available exam after a student completed a program.
- "Passage Rate" is calculated by dividing the number of graduates who passed the exam by the number of graduates who took the reported licensing exam.
- "Number Who Passed First Available Exam" is the number of graduates who took and passed the first available licensing exam after completing the program.
- "Salary" is as reported by graduate or graduate's employer.
- "No Salary Information Reported" is the number of graduates for whom, after making reasonable attempts, the school was not able to obtain salary information.

Published: December 1, 2019



COLLEGE 401 W Carl Karcher Way, Anaheim, CA 92801

(714) 941-5800 www.uei.edu

STUDENT'S RIGHT TO CANCEL

California Education Code Section 94919 (d), provides that the student has the right to cancel and obtain a refund of charges paid (excluding the registration fee) through attendance at the first class session, or the seventh day after enrollment, whichever is later. In accordance with California Education Code Section 94919(d), the institution's policy is that all new and re-entry students have the right to cancel the enrollment agreement until midnight of the seventh (7) day from the scheduled start date of the first module not including holidays (but does include weekends and in-service days).

In accordance with California Education Code Section 94919(b), Students shall notify the school in writing of the cancellation of their enrollment agreement ("Notice of Cancellation"). If the Notice of Cancellation is received by mail, it is effective when deposited in the mail properly addressed with postage prepaid. A student may cancel the enrollment agreement in the event the school cancels the program. All monies paid (with the exception of the registration Fee), will be returned to the student within thirty (30) days after either the school receives the applicant's Notice of Cancellation; or if the school cancels this agreement as described below.

A cancellation determination will be made by the institution for new and re-entry students on or before midnight of the fourteenth (14) consecutive calendar day from the scheduled start date of the first module (for re-entry students, it is the first module in which the student is enrolled upon returning to school), not including school-scheduled holidays and school-scheduled breaks (winter, spring, and summer breaks only) based on the following criteria:

- 1. Violation of the Student Code of Conduct.
- 2. Unable to obtain proof of high school graduation or equivalent.
- 3. Incomplete arrangements to fulfill financial obligations.

All new students whose Last Day of Attendance (LDA) falls on or before midnight of the fourteenth (14) consecutive calendar day from the scheduled start date of the first module, not including school-scheduled breaks (winter, spring, and summer breaks only) and any holidays published in the academic calendar in the catalog, will be assigned the status "Early Withdrawal" (EW). The determination date for "EW" will fall on the 14th absence consecutive calendar day from the student's LDA not including school-scheduled breaks (winter, spring, and summer breaks only) and any school-scheduled holidays, when the "EW" status will be automatically assigned by Electronic Student Database.

Note: Cancellations and Early Withdrawals will result in all charges being reversed with the exception of the registration fee which is non-refundable. The registration fee will be returned to all students who cancel their enrollment within three (3) business days from the date the enrollment agreement was signed at the following locations: Bakersfield, Fresno, Gardena, Riverside and Sacramento. In the event where the school cancels the program, any registration fees paid by the student will be refunded.

Published: December 1, 2019



SCHOOL PERFORMANCE FACT SHEET CALENDAR YEARS 2017 & 2018

Medical Billing and Insurance Coding - 36 Weeks

On-Time Completion Rates (Graduation Rates)

Includes data for the two calendar years prior to reporting.

Calendar Year	Number of Students Who Began the Program	Students Available for Graduation	Number of On- Time Graduates	On-Time Completion Rate
2017	70	70	20	28%
2018	77	76	37	48%

Student's Initials	:Date:	
Initial only after y	ou have had suffic	eient time to read and understand the information

Students Completing Within 150% of the Published Program Length

Calendar Year	Number of Students Who Began the Program	Students Available for Graduation	150% Graduates	150% Completion Rate
2017	70	70	50	71%
2018	77	76	52	68%

Student's Initials:	Date:
Initial only after you have ha	ad sufficient time to read and understand the information.

Published: December 1, 2019 Page 1 of 7



Job Placement Rates (includes data for the two calendar years prior to reporting)

Calendar Year	Number of Students Who Began Program	Number of Graduates	Graduates Available for Employment	Graduates Employed in the Field	Placement Rate % Employed in the Field
2017	70	53	52	30	58%
2018	77	54	54	27	50%

You may obtain from the institution a list of the employment positions determined to be in the field for which a student received education and training. A copy of such listing is available in the school catalog posted at http://www.uei.edu/

Gainfully Employed Categories (includes data for the two calendar years prior to reporting)

Part-Time vs. Full-Time Employment

	Graduates Employed in the Field 20-29 Hours Per Week		Total Graduates Employed in the Field
2017	5	25	30
2018	8	19	27

Single Position vs. Concurrent Aggregated Position

	the Field in a Single	•	Total Graduates Employed in the Field		
2017	30	0	30		
2018	27	0	27		

Published: December 1, 2019 Page 2 of 7



UEI Anaheim COLLEGE 401 W Carl Karcher Way, Anaheim, CA 92801

(714) 941-5800 <u>www.uei.edu</u>

Self-Employed / Freelance Positions

Calendar Year	Graduates Employed who are Self-Employed or Working Freelance	Total Graduates Employed in the Field 30			
2017	0	30			
2018	1	27			

Institutional Employment

Calendar Year	Graduates Employed in the Field who are Employed by the Institution, an Employer Owned by the Institution, or an Employer who Shares Ownership with the Institution.	Total Graduates Employed in the Field
2017	0	30
2018	0	27

Student's Initials:	Date:			
Initial only after yo	ou have had sufficient	time to read and	l understand	the information.

Self-Employed / Freelance Positions

This program may result in freelance or self-employment.

- The work available to graduates of this program is usually for freelance or self-employment.
- This type of work may not be consistent.
- The period of employment can range from one day to weeks to several months.
- Hours worked in a day or week may be more or less than the traditional 8 hour work day or 40 hour work week.
- You can expect to spend unpaid time expanding your networks, advertising, promoting your services, or honing your skills.
- Once graduates begin to work freelance or are self-employed, they will be asked to provide documentation that they are employed as such so that they may be counted as placed for our job placement records.
- Students initialing this disclosure understand that either a majority or all of this school's graduates are employed in this manner and understand what comprises this work style.

Student's Initials:	Date:			
Only initial after y	ou have had suffic	ient time to read and	d understand th	e information

Published: December 1, 2019 Page 3 of 7



COLLEGE 401 W Carl Karcher Way, Anaheim, CA 92801

(714) 941-5800 <u>www.uei.edu</u>

License Examination Passage Rates (includes data for the two calendar years prior to reporting)

Calendar Year	Number of Graduates in Calendar Year	Number of Graduates Taking Exam	Number Who Passed First Available Exam	Number Who Failed First Available Exam	Passage Rate
2017	53	0	0	0	0
2018	54	0	0	0	0

No state agency licensure examination is required for the employment of graduates of this program.

Salary and Wage Information (includes data for the two calendar years prior to reporting)

Annual salary and wages reported for graduates employed in the field.

Year	Graduates Available for Employment	Graduates Employed in Field		\$15,001- \$20,000	\$20,001- \$25,000		,	\$35,001- \$40,000		\$45,001- \$50,000	\$50,001- \$55,000	No Salary Information Reported
2017	52	30	3	1	3	11	7	1	0	0	0	4
2018	54	27	0	4	2	8	4	1	0	0	0	8

A list of sources used to substantiate salary disclosures is available from the school. The institution verifies graduate

employment and salary information through employer verifications or student attestations. Additionally, a student may obtain salary information by visiting the Bureau of Labor Statistics website at: https://www.bls.gov/

Student's Initials: ______ Date: ______
Initial only after you have had sufficient time to read and understand the information.

Cost of Educational Program

Total charges for the program for students completing on-time in 2017: \$19,900. Total charges may be higher for students that do not complete on-time.

Total charges for the program for students completing on-time in 2018: \$19,900. Total charges may be higher for students that do not complete on-time.

Student's Initials: ______ Date: ______
Initial only after you have had sufficient time to read and understand the information.

Published: December 1, 2019

Page 4 of 7



(714) 941-5800 www.uei.edu

Federal Student Loan Debt

Calendar Year(s)	Most recent three year cohort default rate, as reported by the United State Department of Education. ¹	The percentage of enrolled students in 2017/2018 receiving federal student loans to pay for this program.	The percentage of graduates in 2017/2018 who took out federal student loans to pay for this program.	The average amount of federal student loan debt of 2017/2018 graduates who took out federal student loans at this institution.
2017	14.3%	91%	89%	\$8,335
2018	11.6%	88%	85%	\$8,426

the percentage of this school's students who were mo	ore than 270 days (9 months) behind on their federal student loans within is the most recent CDR reported by the U.S. Department of Education.
Student's Initials:Date: Initial only after you have had sufficient time to	read and understand the information.
	Postsecondary Education. Regardless of any information you may have ng salaries, or license exam passage rates, this fact sheet contains the
	ct sheet that have not been satisfactorily answered by the institution may ary Education at 2535 Capitol Oaks Drive, Suite 400, Sacramento, CA er (888) 370-7589 or by fax (916) 263-1897.
Student Name - Print	_
Student Signature	Date
School Official	Date

Published: December 1, 2019 Page 5 of 7



COLLEGE 401 W Carl Karcher Way, Anaheim, CA 92801

(714) 941-5800 www.uei.edu

Definitions

- "Number of Students Who Began the Program" means the number of students who began a program who were scheduled to complete the program within 100% of the published program length within the reporting calendar year and excludes all students who cancelled during the cancellation period.
- "Students Available for Graduation" is the number of students who began the program minus the number of students who have died, been incarcerated, or been called to active military duty.
- "Number of On-time Graduates" is the number of students who completed the program within 100% of the published program length within the reporting calendar year.
- "On-time Completion Rate" is the number of on-time graduates divided by the number of students available for graduation.
- "150% Graduates" is the number of students who completed the program within 150% of the program length (includes on-time graduates).
- "150% Completion Rate" is the number of students who completed the program in the reported calendar year within 150% of the published program length, including on-time graduates, divided by the number of students available for graduation.
- "Graduates Available for Employment" means the number of graduates minus the number of graduates unavailable for employment.
- "Graduates Unavailable for Employment" means the graduates who, after graduation, die, become incarcerated, are
 called to active military duty, are international students that leave the United States or do not have a visa allowing
 employment in the United States, or are continuing their education in an accredited or bureau-approved
 postsecondary institution.
- "Graduates Employed in the Field" means graduates who beginning within six months after a student completes the
 applicable educational program are gainfully employed, whose employment has been reported, and for whom the
 institution has documented verification of employment. For occupations for which the state requires passing an
 examination, the six months period begins after the announcement of the examination results for the first examination
 available after a student completes an applicable educational program.
- "Placement Rate Employed in the Field" is calculated by dividing the number of graduates gainfully employed in the field by the number of graduates available for employment.
- "Number of Graduates Taking Exam" is the number of graduates who took the first available exam in the reported calendar year.
- "First Available Exam Date" is the date for the first available exam after a student completed a program.
- "Passage Rate" is calculated by dividing the number of graduates who passed the exam by the number of graduates who took the reported licensing exam.
- "Number Who Passed First Available Exam" is the number of graduates who took and passed the first available licensing exam after completing the program.
- "Salary" is as reported by graduate or graduate's employer.
- "No Salary Information Reported" is the number of graduates for whom, after making reasonable attempts, the school was not able to obtain salary information.

Published: December 1, 2019



COLLEGE 401 W Carl Karcher Way, Anaheim, CA 92801

(714) 941-5800 www.uei.edu

STUDENT'S RIGHT TO CANCEL

California Education Code Section 94919 (d), provides that the student has the right to cancel and obtain a refund of charges paid (excluding the registration fee) through attendance at the first class session, or the seventh day after enrollment, whichever is later. In accordance with California Education Code Section 94919(d), the institution's policy is that all new and re-entry students have the right to cancel the enrollment agreement until midnight of the seventh (7) day from the scheduled start date of the first module not including holidays (but does include weekends and in-service days).

In accordance with California Education Code Section 94919(b), Students shall notify the school in writing of the cancellation of their enrollment agreement ("Notice of Cancellation"). If the Notice of Cancellation is received by mail, it is effective when deposited in the mail properly addressed with postage prepaid. A student may cancel the enrollment agreement in the event the school cancels the program. All monies paid (with the exception of the registration Fee), will be returned to the student within thirty (30) days after either the school receives the applicant's Notice of Cancellation; or if the school cancels this agreement as described below.

A cancellation determination will be made by the institution for new and re-entry students on or before midnight of the fourteenth (14) consecutive calendar day from the scheduled start date of the first module (for re-entry students, it is the first module in which the student is enrolled upon returning to school), not including school-scheduled holidays and school-scheduled breaks (winter, spring, and summer breaks only) based on the following criteria:

- 1. Violation of the Student Code of Conduct.
- 2. Unable to obtain proof of high school graduation or equivalent.
- 3. Incomplete arrangements to fulfill financial obligations.

All new students whose Last Day of Attendance (LDA) falls on or before midnight of the fourteenth (14) consecutive calendar day from the scheduled start date of the first module, not including school-scheduled breaks (winter, spring, and summer breaks only) and any holidays published in the academic calendar in the catalog, will be assigned the status "Early Withdrawal" (EW). The determination date for "EW" will fall on the 14th absence consecutive calendar day from the student's LDA not including school-scheduled breaks (winter, spring, and summer breaks only) and any school-scheduled holidays, when the "EW" status will be automatically assigned by Electronic Student Database.

Note: Cancellations and Early Withdrawals will result in all charges being reversed with the exception of the registration fee which is non-refundable. The registration fee will be returned to all students who cancel their enrollment within three (3) business days from the date the enrollment agreement was signed at the following locations: Bakersfield, Fresno, Gardena, Riverside and Sacramento. In the event where the school cancels the program, any registration fees paid by the student will be refunded.

Published: December 1, 2019



Chula Vista UEI COLLEGE 1261 Third Avenue, Suite A, Chula Vista, CA 91911 Phone: (619) 409-4111 www.uei.edu

SCHOOL PERFORMANCE FACT SHEET **CALENDAR YEARS 2017 & 2018**

Automotive Technician - 36 Weeks

On-Time Completion Rates (Graduation Rates)

Includes data for the two calendar years prior to reporting.

Calendar Year	Number of Students Who Began the Program	Students Available for Graduation	Number of On- Time Graduates	On-Time Completion Rate
2017	0*	0*	0*	0*
2018	0*	0*	0*	0*

Student's Initials	:Date:	
Initial only after y	ou have had sufficient t	me to read and understand the information.

Students Completing Within 150% of the Published Program Length

Calendar Year	Number of Students Who Began the Program	Students Available for Graduation	150% Graduates	150% Completion Rate
2017	0*	0*	0*	0*
2018	0*	0*	0*	0*

Student's Init	ials:	Date:
Initial only af	ter you have ha	d sufficient time to read and understand the information.

Published: December 1, 2019 Page 1 of 8



Job Placement Rates (includes data for the two calendar years prior to reporting)

Calendar Year	Number of Students Who Began Program	Number of Graduates	Graduates Available for Employment	Graduates Employed in the Field	Placement Rate % Employed in the Field
2017	0*	0*	0*	0*	0*
2018	0*	0*	0*	0*	0*

You may obtain from the institution a list of the employment positions determined to be in the field for which a student received education and training. A copy of such listing is available in the school catalog posted at http://www.uei.edu/

Gainfully Employed Categories (includes data for the two calendar years prior to reporting)

Part-Time vs. Full-Time Employment

	Graduates Employed in the Field 20-29 Hours Per Week		Total Graduates Employed in the Field
2017	0*	0*	0*
2018	0*	0*	0*

Single Position vs. Concurrent Aggregated Position

	the Field in a Single	1 7	Total Graduates Employed in the Field
2017	0*	0*	0*
2018	0*	0*	0*

Published: December 1, 2019 Page 2 of 8



Chula Vista UEI COLLEGE 1261 Third Avenue, Suite A, Chula Vista, CA 91911 Phone: (619) 409-4111 www.uei.edu

Self-Employed / Freelance Positions

Calendar Year	Graduates Employed who are Self-Employed or Working Freelance	Total Graduates Employed in the Field
2017	0*	0*
2018	0*	0*

Institutional Employment

Calendar Year	Graduates Employed in the Field who are Employed by the Institution, an Employer Owned by the Institution, or an Employer who Shares Ownership with the Institution.	Total Graduates Employed in the Field
2017	0*	0*
2018	0*	0*

Student's Initial	s:Date:			
Initial only after	you have had suffici	ent time to read and	l understand	the information.

Self-Employed / Freelance Positions

This program may result in freelance or self-employment.

- The work available to graduates of this program is usually for freelance or self-employment.
- This type of work may not be consistent.
- The period of employment can range from one day to weeks to several months.
- Hours worked in a day or week may be more or less than the traditional 8 hour work day or 40 hour work week.
- You can expect to spend unpaid time expanding your networks, advertising, promoting your services, or honing your skills.
- Once graduates begin to work freelance or are self-employed, they will be asked to provide documentation that they are employed as such so that they may be counted as placed for our job placement records.
- Students initialing this disclosure understand that either a majority or all of this school's graduates are employed in this manner and understand what comprises this work style.

Student's Initials:	Date:	
Only initial after yo	ou have had sufficient time	to read and understand the information.



Chula Vista 1261 Third Avenue, Suite A, Chula Vista, CA 91911

Phone: (619) 409-4111 www.uei.edu

License Examination Passage Rates

Calendar Year	Number of Graduates in Calendar Year	Number of Graduates Taking Exam	Number Who Passed First Available Exam	Number Who Failed First Available Exam	Passage Rate
2017	0*	0	0	0	0
2018	0*	0	0	0	0

No state agency licensure examination is required for the employment of graduates of this program.

Salary and Wage Information (includes data for the two calendar years prior to reporting)

Annual salary and wages reported for graduates employed in the field.

Calendar Year	Graduates Available for Employment	Graduates Employed in Field			\$20,001- \$25,000	\$25,001- \$30,000	\$30,001- \$35,000	\$35,001- \$40,000	, .,	\$45,001- \$50,000	\$55,000	No Salary Information Reported
2017	0*	0*	0*	0*	0*	0*	0*	0*	0*	0*	0*	0*
2018	0*	0*	0*	0*	0*	0*	0*	0*	0*	0*	0*	0*

A list of sources used to substantiate salary disclosures is available from the school. The institution verifies graduate

employment and salary information through employer verifications or student attestations. Additionally, a student may obtain salary information by visiting the Bureau of Labor Statistics website at: https://www.bls.gov/
Student's Initials:Date: Initial only after you have had sufficient time to read and understand the information.
Cost of Educational Program
Total charges for the program for students completing on-time in 2017: \$19,900. Total charges may be higher for students that do not complete on-time.
Total charges for the program for students completing on-time in 2018: \$19,900. Total charges may be higher for students that do not complete on-time.
Student's Initials:Date: Initial only after you have had sufficient time to read and understand the information.

Published: December 1, 2019 Page 4 of 8



Chula Vista UEI COLLEGE 1261 Third Avenue, Suite A, Chula Vista, CA 91911 Phone: (619) 409-4111 www.uei.edu

Federal Student Loan Debt

Calendar Year(s)	Most recent three year cohort default rate, as reported by the United State Department of Education. ¹	The percentage of enrolled students in 2017/2018 receiving federal student loans to pay for this program.	The percentage of graduates in 2017/2018 who took out federal student loans to pay for this program.	The average amount of federal student loan debt of 2017/2018 graduates who took out federal student loans at this institution.
2017	14.3%	0%	0%	\$8,283
2018	11.6%	0%	0%	\$8,441

the percentage of this school's students who were mo	federal student loans is called the Cohort Default Rate (CDR). It shows one than 270 days (9 months) behind on their federal student loans withing the most recent CDR reported by the U.S. Department of Education.
Student's Initials:Date: Initial only after you have had sufficient time to	read and understand the information.
	Postsecondary Education. Regardless of any information you may have ng salaries, or license exam passage rates, this fact sheet contains the
	et sheet that have not been satisfactorily answered by the institution may ry Education at 2535 Capitol Oaks Drive, Suite 400, Sacramento, CA er (888) 370-7589 or by fax (916) 263-1897.
Student Name - Print	_
Student Signature	Date
School Official	Date



Chula Vista COLLEGE Phone: (610) 400 4111 www.uoi odu

Phone: (619) 409-4111 www.uei.edu

* = This program is new. Therefore, the number of students who graduate, the number of students who are placed, or the starting salary you can earn after finishing the educational program are unknown at this time. Information regarding general salary and placement statistics may be available from government sources or from the institution, but is not equivalent to actual performance data. This program was approved by the Bureau on 01/04/2018. As of 12/01/2021, two full years of data for this program will be available.

Definitions

- "Number of Students Who Began the Program" means the number of students who began a program who were scheduled to complete the program within 100% of the published program length within the reporting calendar year and excludes all students who cancelled during the cancellation period.
- "Students Available for Graduation" is the number of students who began the program minus the number of students who have died, been incarcerated, or been called to active military duty.
- "Number of On-time Graduates" is the number of students who completed the program within 100% of the published program length within the reporting calendar year.
- "On-time Completion Rate" is the number of on-time graduates divided by the number of students available for graduation.
- "150% Graduates" is the number of students who completed the program within 150% of the program length (includes on-time graduates).
- "150% Completion Rate" is the number of students who completed the program in the reported calendar year within 150% of the published program length, including on-time graduates, divided by the number of students available for graduation.
- "Graduates Available for Employment" means the number of graduates minus the number of graduates unavailable for employment.
- "Graduates Unavailable for Employment" means the graduates who, after graduation, die, become incarcerated, are called to active military duty, are international students that leave the United States or do not have a visa allowing employment in the United States, or are continuing their education in an accredited or bureau-approved postsecondary institution.
- "Graduates Employed in the Field" means graduates who beginning within six months after a student completes the applicable educational program are gainfully employed, whose employment has been reported, and for whom the institution has documented verification of employment. For occupations for which the state requires passing an examination, the six months period begins after the announcement of the examination results for the first examination available after a student completes an applicable educational program.
- "Placement Rate Employed in the Field" is calculated by dividing the number of graduates gainfully employed in the field by the number of graduates available for employment.
- "Number of Graduates Taking Exam" is the number of graduates who took the first available exam in the reported calendar year.
- "First Available Exam Date" is the date for the first available exam after a student completed a program.
- "Passage Rate" is calculated by dividing the number of graduates who passed the exam by the number of graduates who took the reported licensing exam.
- "Number Who Passed First Available Exam" is the number of graduates who took and passed the first available

Published: December 1, 2019



Chula Vista COLLEGE 1261 Third Avenue, Suite A, Chula Vista, CA 91911 Phone: (619) 409-4111 www.uei.edu

licensing exam after	completing the program.
----------------------	-------------------------

- "Salary" is as reported by graduate or graduate's employer.
- "No Salary Information Reported" is the number of graduates for whom, after making reasonable attempts, the school was not able to obtain salary information.

Published: December 1, 2019

Page 7 of 8



Phone: (619) 409-4111 www.uei.edu

STUDENT'S RIGHT TO CANCEL

California Education Code Section 94919 (d), provides that the student has the right to cancel and obtain a refund of charges paid (excluding the registration fee) through attendance at the first class session, or the seventh day after enrollment, whichever is later. In accordance with California Education Code Section 94919(d), the institution's policy is that all new and re-entry students have the right to cancel the enrollment agreement until midnight of the seventh (7) day from the scheduled start date of the first module not including holidays (but does include weekends and in-service days).

In accordance with California Education Code Section 94919(b). Students shall notify the school in writing of the cancellation of their enrollment agreement ("Notice of Cancellation"). If the Notice of Cancellation is received by mail, it is effective when deposited in the mail properly addressed with postage prepaid. A student may cancel the enrollment agreement in the event the school cancels the program. All monies paid (with the exception of the registration Fee), will be returned to the student within thirty (30) days after either the school receives the applicant's Notice of Cancellation; or if the school cancels this agreement as described below.

A cancellation determination will be made by the institution for new and re-entry students on or before midnight of the fourteenth (14) consecutive calendar day from the scheduled start date of the first module (for re-entry students, it is the first module in which the student is enrolled upon returning to school), not including school-scheduled holidays and schoolscheduled breaks (winter, spring, and summer breaks only) based on the following criteria:

- Violation of the Student Code of Conduct.
- 2. Unable to obtain proof of high school graduation or equivalent.
- 3. Incomplete arrangements to fulfill financial obligations.

All new students whose Last Day of Attendance (LDA) falls on or before midnight of the fourteenth (14) consecutive calendar day from the scheduled start date of the first module, not including school-scheduled breaks (winter, spring, and summer breaks only) and any holidays published in the academic calendar in the catalog, will be assigned the status "Early Withdrawal" (EW). The determination date for "EW" will fall on the 14th absence consecutive calendar day from the student's LDA not including school-scheduled breaks (winter, spring, and summer breaks only) and any school-scheduled holidays, when the "EW" status will be automatically assigned by Electronic Student Database.

Note: Cancellations and Early Withdrawals will result in all charges being reversed with the exception of the registration fee which is non-refundable. The registration fee will be returned to all students who cancel their enrollment within three (3) business days from the date the enrollment agreement was signed at the following locations: Bakersfield, Fresno, Gardena, Riverside and Sacramento. In the event where the school cancels the program, any registration fees paid by the student will be refunded.

Published: December 1, 2019

Page 8 of 8



SCHOOL PERFORMANCE FACT SHEET CALENDAR YEARS 2017 & 2018

Business Office Administration - 36 Weeks

On-Time Completion Rates (Graduation Rates)

Includes data for the two calendar years prior to reporting.

Calendar Year	Number of Students Who Began the Program	Students Available for Graduation	Number of On- Time Graduates	On-Time Completion Rate
2017	43	43	5	11%
2018	54	54	26	48%

Student's Initials	s:Date:			
Initial only after v	you have had suffici	ent time to read and	understand t	he information.

Students Completing Within 150% of the Published Program Length

Calendar Year	Number of Students Who Began the Program	Students Available for Graduation	150% Graduates	150% Completion Rate
2017	43	43	23	53%
2018	54	54	34	62%

Student's Initials:	Date:
Initial only after you have ha	ad sufficient time to read and understand the information.

Published: December 1, 2019 Page 1 of 7



Job Placement Rates (includes data for the two calendar years prior to reporting)

Calendar Year	Number of Students Who Began Program	Number of Graduates	Graduates Available for Employment	Graduates Employed in the Field	Placement Rate % Employed in the Field
2017	43	24	23	14	61%
2018	54	35	35	22	62%

You may obtain from the institution a list of the employment positions determined to be in the field for which a student received education and training. A copy of such listing is available in the school catalog posted at http://www.uei.edu/

Gainfully Employed Categories (includes data for the two calendar years prior to reporting)

Part-Time vs. Full-Time Employment

	Graduates Employed in the Field 20-29 Hours Per Week		Total Graduates Employed in the Field
2017	4	10	14
2018	6	16	22

Single Position vs. Concurrent Aggregated Position

	the Field in a Single	•	Total Graduates Employed in the Field	
2017	14	0	14	
2018	22	0	22	

Published: December 1, 2019 Page 2 of 7



(619) 409-4111 www.uei.edu

Self-Employed / Freelance Positions

Calendar Year	Graduates Employed who are Self-Employed or Working Freelance	Total Graduates Employed in the Field
2017	1	14
2018	0	22

Institutional Employment

Calendar Year	Graduates Employed in the Field who are Employed by the Institution, an Employer Owned by the Institution, or an Employer who Shares Ownership with the Institution.	Total Graduates Employed in the Field
2017	0	14
2018	0	22

Student's Initials:	Date:		_	
Initial only after yo	ou have had sufficier	nt time to read	and understand	the information.

Self-Employed / Freelance Positions

This program may result in freelance or self-employment.

- The work available to graduates of this program is usually for freelance or self-employment.
- This type of work may not be consistent.
- The period of employment can range from one day to weeks to several months.
- Hours worked in a day or week may be more or less than the traditional 8 hour work day or 40 hour work week.
- You can expect to spend unpaid time expanding your networks, advertising, promoting your services, or honing your skills.
- Once graduates begin to work freelance or are self-employed, they will be asked to provide documentation that they are employed as such so that they may be counted as placed for our job placement records.
- Students initialing this disclosure understand that either a majority or all of this school's graduates are employed in this manner and understand what comprises this work style.

Student's Initials:	:Date:		
Only initial after y	ou have had sufficient t	ime to read and understan	d the information

Published: December 1, 2019 Page 3 of 7



(619) 409-4111 www.uei.edu

License Examination Passage Rates (includes data for the two calendar years prior to reporting)

Calendar Year	Number of Graduates in Calendar Year	Number of Graduates Taking Exam	Number Who Passed First Available Exam	Number Who Failed First Available Exam	Passage Rate
2017	24	0	0	0	0
2018	35	0	0	0	0

No state agency licensure examination is required for the employment of graduates of this program.

Salary and Wage Information (includes data for the two calendar years prior to reporting)

Annual salary and wages reported for graduates employed in the field.

Calendar Year	Graduates Available for Employment	Graduates Employed in Field	\$10,001- \$15,000	\$15,001- \$20,000	\$20,001- \$25,000	\$25,001- \$30,000	\$30,001- \$35,000	\$35,001- \$40,000	\$40,001- \$45,000	\$45,001- \$50,000	\$50,001- \$55,000	No Salary Information Reported
2017	23	14	1	2	5	3	2	1	0	0	0	0
2018	35	22	2	4	3	6	5	1	1	0	0	0

A list of sources used to substantiate salary disclosures is available from the school. The institution verifies graduate

employment and salary information through employer verifications or student attestations. Additionally, a student may obtain salary information by visiting the Bureau of Labor Statistics website at: https://www.bls.gov/

Student's Initials: ______ Date: ______
Initial only after you have had sufficient time to read and understand the information.

Cost of Educational Program

Total charges for the program for students completing on-time in 2017: \$19,900. Total charges may be higher for students that do not complete on-time.

Total charges for the program for students completing on-time in 2018: \$19,900. Total charges may be higher for students that do not complete on-time.

Student's Initials: ______ Date: ______
Initial only after you have had sufficient time to read and understand the information.

Published: December 1, 2019 Page 4 of 7



(619) 409-4111 www.uei.edu

Federal Student Loan Debt

Calendar Year(s)	Most recent three year cohort default rate, as reported by the United State Department of Education. ¹	The percentage of enrolled students in 2017/2018 receiving federal student loans to pay for this program.	The percentage of graduates in 2017/2018 who took out federal student loans to pay for this program.	The average amount of federal student loan debt of 2017/2018 graduates who took out federal student loans at this institution.
2017	14.3%	91%	88%	\$8,283
2018	11.6%	80%	69%	\$8,441

the percentage of this school's students who were m	r federal student loans is called the Cohort Default Rate (CDR). It shows nore than 270 days (9 months) behind on their federal student loans within is is the most recent CDR reported by the U.S. Department of Education.
Student's Initials:Date:	o read and understand the information.
	Postsecondary Education. Regardless of any information you may have ting salaries, or license exam passage rates, this fact sheet contains the
	act sheet that have not been satisfactorily answered by the institution may ary Education at 2535 Capitol Oaks Drive, Suite 400, Sacramento, CA per (888) 370-7589 or by fax (916) 263-1897.
Student Name - Print	<u> </u>
Student Signature	 Date
School Official	 Date

Published: December 1, 2019 Page 5 of 7



(619) 409-4111 www.uei.edu

Definitions

- "Number of Students Who Began the Program" means the number of students who began a program who were scheduled to complete the program within 100% of the published program length within the reporting calendar year and excludes all students who cancelled during the cancellation period.
- "Students Available for Graduation" is the number of students who began the program minus the number of students who have died, been incarcerated, or been called to active military duty.
- "Number of On-time Graduates" is the number of students who completed the program within 100% of the published program length within the reporting calendar year.
- "On-time Completion Rate" is the number of on-time graduates divided by the number of students available for graduation.
- "150% Graduates" is the number of students who completed the program within 150% of the program length (includes on-time graduates).
- "150% Completion Rate" is the number of students who completed the program in the reported calendar year within 150% of the published program length, including on-time graduates, divided by the number of students available for graduation.
- "Graduates Available for Employment" means the number of graduates minus the number of graduates unavailable for employment.
- "Graduates Unavailable for Employment" means the graduates who, after graduation, die, become incarcerated, are
 called to active military duty, are international students that leave the United States or do not have a visa allowing
 employment in the United States, or are continuing their education in an accredited or bureau-approved
 postsecondary institution.
- "Graduates Employed in the Field" means graduates who beginning within six months after a student completes the
 applicable educational program are gainfully employed, whose employment has been reported, and for whom the
 institution has documented verification of employment. For occupations for which the state requires passing an
 examination, the six months period begins after the announcement of the examination results for the first examination
 available after a student completes an applicable educational program.
- "Placement Rate Employed in the Field" is calculated by dividing the number of graduates gainfully employed in the field by the number of graduates available for employment.
- "Number of Graduates Taking Exam" is the number of graduates who took the first available exam in the reported calendar year.
- "First Available Exam Date" is the date for the first available exam after a student completed a program.
- "Passage Rate" is calculated by dividing the number of graduates who passed the exam by the number of graduates who took the reported licensing exam.
- "Number Who Passed First Available Exam" is the number of graduates who took and passed the first available licensing exam after completing the program.
- "Salary" is as reported by graduate or graduate's employer.
- "No Salary Information Reported" is the number of graduates for whom, after making reasonable attempts, the school was not able to obtain salary information.

Published: December 1, 2019 Page 6 of 7



UEI Chula Vista COLLEGE 1261 3rd Avenue Ste A,Chula Vista, CA 91911 (619) 409-4111 www.uei.edu

STUDENT'S RIGHT TO CANCEL

California Education Code Section 94919 (d), provides that the student has the right to cancel and obtain a refund of charges paid (excluding the registration fee) through attendance at the first class session, or the seventh day after enrollment, whichever is later. In accordance with California Education Code Section 94919(d), the institution's policy is that all new and re-entry students have the right to cancel the enrollment agreement until midnight of the seventh (7) day from the scheduled start date of the first module not including holidays (but does include weekends and in-service days).

In accordance with California Education Code Section 94919(b), Students shall notify the school in writing of the cancellation of their enrollment agreement ("Notice of Cancellation"). If the Notice of Cancellation is received by mail, it is effective when deposited in the mail properly addressed with postage prepaid. A student may cancel the enrollment agreement in the event the school cancels the program. All monies paid (with the exception of the registration Fee), will be returned to the student within thirty (30) days after either the school receives the applicant's Notice of Cancellation; or if the school cancels this agreement as described below.

A cancellation determination will be made by the institution for new and re-entry students on or before midnight of the fourteenth (14) consecutive calendar day from the scheduled start date of the first module (for re-entry students, it is the first module in which the student is enrolled upon returning to school), not including school-scheduled holidays and school-scheduled breaks (winter, spring, and summer breaks only) based on the following criteria:

- 1. Violation of the Student Code of Conduct.
- 2. Unable to obtain proof of high school graduation or equivalent.
- 3. Incomplete arrangements to fulfill financial obligations.

All new students whose Last Day of Attendance (LDA) falls on or before midnight of the fourteenth (14) consecutive calendar day from the scheduled start date of the first module, not including school-scheduled breaks (winter, spring, and summer breaks only) and any holidays published in the academic calendar in the catalog, will be assigned the status "Early Withdrawal" (EW). The determination date for "EW" will fall on the 14th absence consecutive calendar day from the student's LDA not including school-scheduled breaks (winter, spring, and summer breaks only) and any school-scheduled holidays, when the "EW" status will be automatically assigned by Electronic Student Database.

Note: Cancellations and Early Withdrawals will result in all charges being reversed with the exception of the registration fee which is non-refundable. The registration fee will be returned to all students who cancel their enrollment within three (3) business days from the date the enrollment agreement was signed at the following locations: Bakersfield, Fresno, Gardena, Riverside and Sacramento. In the event where the school cancels the program, any registration fees paid by the student will be refunded.

Published: December 1, 2019



SCHOOL PERFORMANCE FACT SHEET CALENDAR YEARS 2017 & 2018

Computer Systems Technician - 34 Weeks

On-Time Completion Rates (Graduation Rates)

Includes data for the two calendar years prior to reporting.

Calendar Year	Number of Students Who Began the Program	Students Available for Graduation	Number of On- Time Graduates	On-Time Completion Rate
2017	32	31	9	29%
2018	22	22	5	22%

Student's Initials:	Date:			
Initial only after ve	ou have had sufficier	nt time to read and	understand	the information.

Students Completing Within 150% of the Published Program Length

Calendar Year	Number of Students Who Began the Program	Students Available for Graduation	150% Graduates	150% Completion Rate
2017	32	31	16	51%
2018	22	22	12	54%

Student's Initials:	Date:
Initial only after you have ha	ad sufficient time to read and understand the information.

Published: December 1, 2019 Page 1 of 7



Job Placement Rates (includes data for the two calendar years prior to reporting)

Calendar Year	Number of Students Who Began Program	Number of Graduates	Graduates Available for Employment	Graduates Employed in the Field	Placement Rate % Employed in the Field
2017	32	16	16	14	88%
2018	22	12	12	7	58%

You may obtain from the institution a list of the employment positions determined to be in the field for which a student received education and training. A copy of such listing is available in the school catalog posted at http://www.uei.edu/

Gainfully Employed Categories (includes data for the two calendar years prior to reporting)

Part-Time vs. Full-Time Employment

	Graduates Employed in the Field 20-29 Hours Per Week		Total Graduates Employed in the Field
2017	6	8	14
2018	2	5	7

Single Position vs. Concurrent Aggregated Position

	the Field in a Single		Total Graduates Employed in the Field
2017	14	0	14
2018	7	0	7

Published: December 1, 2019 Page 2 of 7



(619) 409-4111 www.uei.edu

Self-Employed / Freelance Positions

Calendar Year	Graduates Employed who are Self-Employed or Working Freelance	Total Graduates Employed in the Field
2017	1	14
2018	0	7

Institutional Employment

Calendar Year	Graduates Employed in the Field who are Employed by the Institution, an Employer Owned by the Institution, or an Employer who Shares Ownership with the Institution.	Total Graduates Employed in the Field
2017	0	14
2018	0	7

Student's Initials:	Date:			
Initial only after yo	ou have had sufficient	time to read and	l understand	the information.

Self-Employed / Freelance Positions

This program may result in freelance or self-employment.

- The work available to graduates of this program is usually for freelance or self-employment.
- This type of work may not be consistent.
- The period of employment can range from one day to weeks to several months.
- Hours worked in a day or week may be more or less than the traditional 8 hour work day or 40 hour work week.
- You can expect to spend unpaid time expanding your networks, advertising, promoting your services, or honing your skills.
- Once graduates begin to work freelance or are self-employed, they will be asked to provide documentation that they are employed as such so that they may be counted as placed for our job placement records.
- Students initialing this disclosure understand that either a majority or all of this school's graduates are employed in this manner and understand what comprises this work style.

Student's Initials:	:Date:		
Only initial after y	ou have had sufficient t	ime to read and understan	d the information

Published: December 1, 2019

Page 3 of 7



(619) 409-4111 www.uei.edu

License Examination Passage Rates (includes data for the two calendar years prior to reporting)

Calendar Year	Number of Graduates in Calendar Year	Number of Graduates Taking Exam	Number Who Passed First Available Exam	Number Who Failed First Available Exam	Passage Rate
2017	16	0	0	0	0
2018	12	0	0	0	0

No state agency licensure examination is required for the employment of graduates of this program.

Salary and Wage Information (includes data for the two calendar years prior to reporting)

Annual salary and wages reported for graduates employed in the field.

Calendar Year	Graduates Available for Employment	Graduates Employed in Field	\$10,001- \$15,000	\$15,001- \$20,000	\$20,001- \$25,000	\$25,001- \$30,000	\$30,001- \$35,000	\$35,001- \$40,000		\$45,001- \$50,000	, ,	No Salary Information Reported
2017	16	14	3	2	4	2	2	1	0	0	0	0
2018	12	7	0	2	2	2	1	0	0	0	0	0

A list of sources used to substantiate salary disclosures is available from the school. The institution verifies graduate

employment and salary information through employer verifications or student attestations. Additionally, a student may obtain salary information by visiting the Bureau of Labor Statistics website at: https://www.bls.gov/

Student's Initials: ______ Date: ______
Initial only after you have had sufficient time to read and understand the information.

Cost of Educational Program

Total charges for the program for students completing on-time in 2017: \$19,900. Total charges may be higher for students that do not complete on-time.

Total charges for the program for students completing on-time in 2018: \$19,900. Total charges may be higher for students that do not complete on-time.

Student's Initials: ______ Date: ______
Initial only after you have had sufficient time to read and understand the information.

Published: December 1, 2019 Page 4 of 7



(619) 409-4111 <u>www.uei.edu</u>

Federal Student Loan Debt

Calendar Year(s)	Most recent three year cohort default rate, as reported by the United State Department of Education. ¹	The percentage of enrolled students in 2017/2018 receiving federal student loans to pay for this program.	The percentage of graduates in 2017/2018 who took out federal student loans to pay for this program.	The average amount of federal student loan debt of 2017/2018 graduates who took out federal student loans at this institution.
2017	14.3%	91%	88%	\$8,283
2018	11.6%	91%	92%	\$8,441

the percentage of this school's students who were mo	federal student loans is called the Cohort Default Rate (CDR). It shows ore than 270 days (9 months) behind on their federal student loans within is the most recent CDR reported by the U.S. Department of Education.
Student's Initials:Date: Initial only after you have had sufficient time to	read and understand the information.
	Postsecondary Education. Regardless of any information you may have ng salaries, or license exam passage rates, this fact sheet contains the
, ,	ct sheet that have not been satisfactorily answered by the institution may ry Education at 2535 Capitol Oaks Drive, Suite 400, Sacramento, CA er (888) 370-7589 or by fax (916) 263-1897.
Student Name - Print	_
Student Signature	Date
School Official	Date



(619) 409-4111 www.uei.edu

Definitions

- "Number of Students Who Began the Program" means the number of students who began a program who were scheduled to complete the program within 100% of the published program length within the reporting calendar year and excludes all students who cancelled during the cancellation period.
- "Students Available for Graduation" is the number of students who began the program minus the number of students who have died, been incarcerated, or been called to active military duty.
- "Number of On-time Graduates" is the number of students who completed the program within 100% of the published program length within the reporting calendar year.
- "On-time Completion Rate" is the number of on-time graduates divided by the number of students available for graduation.
- "150% Graduates" is the number of students who completed the program within 150% of the program length (includes on-time graduates).
- "150% Completion Rate" is the number of students who completed the program in the reported calendar year within 150% of the published program length, including on-time graduates, divided by the number of students available for graduation.
- "Graduates Available for Employment" means the number of graduates minus the number of graduates unavailable for employment.
- "Graduates Unavailable for Employment" means the graduates who, after graduation, die, become incarcerated, are
 called to active military duty, are international students that leave the United States or do not have a visa allowing
 employment in the United States, or are continuing their education in an accredited or bureau-approved
 postsecondary institution.
- "Graduates Employed in the Field" means graduates who beginning within six months after a student completes the applicable educational program are gainfully employed, whose employment has been reported, and for whom the institution has documented verification of employment. For occupations for which the state requires passing an examination, the six months period begins after the announcement of the examination results for the first examination available after a student completes an applicable educational program.
- "Placement Rate Employed in the Field" is calculated by dividing the number of graduates gainfully employed in the field by the number of graduates available for employment.
- "Number of Graduates Taking Exam" is the number of graduates who took the first available exam in the reported calendar year.
- "First Available Exam Date" is the date for the first available exam after a student completed a program.
- "Passage Rate" is calculated by dividing the number of graduates who passed the exam by the number of graduates who took the reported licensing exam.
- "Number Who Passed First Available Exam" is the number of graduates who took and passed the first available licensing exam after completing the program.
- "Salary" is as reported by graduate or graduate's employer.
- "No Salary Information Reported" is the number of graduates for whom, after making reasonable attempts, the school was not able to obtain salary information.

Published: December 1, 2019 Page 6 of 7



UEI Chula Vista COLLEGE 1261 3rd Avenue Ste A,Chula Vista, CA 91911 (619) 409-4111 www.uei.edu

STUDENT'S RIGHT TO CANCEL

California Education Code Section 94919 (d), provides that the student has the right to cancel and obtain a refund of charges paid (excluding the registration fee) through attendance at the first class session, or the seventh day after enrollment, whichever is later. In accordance with California Education Code Section 94919(d), the institution's policy is that all new and re-entry students have the right to cancel the enrollment agreement until midnight of the seventh (7) day from the scheduled start date of the first module not including holidays (but does include weekends and in-service days).

In accordance with California Education Code Section 94919(b), Students shall notify the school in writing of the cancellation of their enrollment agreement ("Notice of Cancellation"). If the Notice of Cancellation is received by mail, it is effective when deposited in the mail properly addressed with postage prepaid. A student may cancel the enrollment agreement in the event the school cancels the program. All monies paid (with the exception of the registration Fee), will be returned to the student within thirty (30) days after either the school receives the applicant's Notice of Cancellation; or if the school cancels this agreement as described below.

A cancellation determination will be made by the institution for new and re-entry students on or before midnight of the fourteenth (14) consecutive calendar day from the scheduled start date of the first module (for re-entry students, it is the first module in which the student is enrolled upon returning to school), not including school-scheduled holidays and school-scheduled breaks (winter, spring, and summer breaks only) based on the following criteria:

- 1. Violation of the Student Code of Conduct.
- 2. Unable to obtain proof of high school graduation or equivalent.
- 3. Incomplete arrangements to fulfill financial obligations.

All new students whose Last Day of Attendance (LDA) falls on or before midnight of the fourteenth (14) consecutive calendar day from the scheduled start date of the first module, not including school-scheduled breaks (winter, spring, and summer breaks only) and any holidays published in the academic calendar in the catalog, will be assigned the status "Early Withdrawal" (EW). The determination date for "EW" will fall on the 14th absence consecutive calendar day from the student's LDA not including school-scheduled breaks (winter, spring, and summer breaks only) and any school-scheduled holidays, when the "EW" status will be automatically assigned by Electronic Student Database.

Note: Cancellations and Early Withdrawals will result in all charges being reversed with the exception of the registration fee which is non-refundable. The registration fee will be returned to all students who cancel their enrollment within three (3) business days from the date the enrollment agreement was signed at the following locations: Bakersfield, Fresno, Gardena, Riverside and Sacramento. In the event where the school cancels the program, any registration fees paid by the student will be refunded.

Published: December 1, 2019



SCHOOL PERFORMANCE FACT SHEET CALENDAR YEARS 2017 & 2018

Criminal Justice - 36 Weeks

On-Time Completion Rates (Graduation Rates)

Includes data for the two calendar years prior to reporting.

Calendar Year	Number of Students Who Began the Program	Students Available for Graduation	Number of On- Time Graduates	On-Time Completion Rate
2017	50	50	7	14%
2018	73	73	10	13%

Student's Initia	ls:Date:	
Initial only after	you have had suffic	ent time to read and understand the information.

Students Completing Within 150% of the Published Program Length

Calendar Year	Number of Students Who Began the Program	Students Available for Graduation	150% Graduates	150% Completion Rate
2017	50	50	30	60%
2018	73	73	57	78%

Student's Initials:	Date:
Initial only after you have ha	ad sufficient time to read and understand the information.

Published: December 1, 2019 Page 1 of 7



Job Placement Rates (includes data for the two calendar years prior to reporting)

Calendar Year	Number of Students Who Began Program	Number of Graduates	Graduates Available for Employment	Graduates Employed in the Field	Placement Rate % Employed in the Field
2017	50	31	29	22	76%
2018	73	58	53	34	64%

You may obtain from the institution a list of the employment positions determined to be in the field for which a student received education and training. A copy of such listing is available in the school catalog posted at http://www.uei.edu/

Gainfully Employed Categories (includes data for the two calendar years prior to reporting)

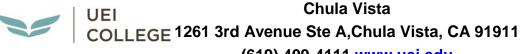
Part-Time vs. Full-Time Employment

	Graduates Employed in the Field 20-29 Hours Per Week	•	Total Graduates Employed in the Field
2017	15	7	22
2018	20	14	34

Single Position vs. Concurrent Aggregated Position

	the Field in a Single		Total Graduates Employed in the Field
2017	22	0	22
2018	34	0	34

Published: December 1, 2019 Page 2 of 7



(619) 409-4111 www.uei.edu

Self-Employed / Freelance Positions

Calendar Year	Graduates Employed who are Self-Employed or Working Freelance	Total Graduates Employed in the Field
2017	0	22
2018	0	34

Institutional Employment

Calendar Year	Graduates Employed in the Field who are Employed by the Institution, an Employer Owned by the Institution, or an Employer who Shares Ownership with the Institution.	Total Graduates Employed in the Field
2017	3	22
2018	2	34

Student's Initials:	Date:			
Initial only after v	ou have had suffici	ent time to read and	d understand	the information.

Self-Employed / Freelance Positions

This program may result in freelance or self-employment.

- The work available to graduates of this program is usually for freelance or self-employment.
- This type of work may not be consistent.
- The period of employment can range from one day to weeks to several months.
- Hours worked in a day or week may be more or less than the traditional 8 hour work day or 40 hour work week.
- You can expect to spend unpaid time expanding your networks, advertising, promoting your services, or honing your skills.
- Once graduates begin to work freelance or are self-employed, they will be asked to provide documentation that they
 are employed as such so that they may be counted as placed for our job placement records.
- Students initialing this disclosure understand that either a majority or all of this school's graduates are employed in this manner and understand what comprises this work style.

Student's Initials:	Date:	
Only initial after y	ou have had sufficient time	to read and understand the information.



(619) 409-4111 www.uei.edu

License Examination Passage Rates (includes data for the two calendar years prior to reporting)

Calendar Year	Number of Graduates in Calendar Year	Number of Graduates Taking Exam	Number Who Passed First Available Exam	Number Who Failed First Available Exam	Passage Rate
2017	31	0	0	0	0
2018	58	0	0	0	0

No state agency licensure examination is required for the employment of graduates of this program.

Salary and Wage Information (includes data for the two calendar years prior to reporting)

Annual salary and wages reported for graduates employed in the field.

Calendar Year	Graduates Available for Employment	Graduates Employed in Field	\$10,001- \$15,000	\$15,001- \$20,000	\$20,001- \$25,000	\$25,001- \$30,000	\$30,001- \$35,000	\$35,001- \$40,000		\$45,001- \$50,000	, ,	No Salary Information Reported
2017	29	22	6	8	6	2	0	0	0	0	0	0
2018	53	34	5	11	11	4	0	1	1	1	0	0

A list of sources used to substantiate salary disclosures is available from the school. The institution verifies graduate

> Published: December 1, 2019 Page 4 of 7



(619) 409-4111 <u>www.uei.edu</u>

Federal Student Loan Debt

Calendar Year(s)	Most recent three year cohort default rate, as reported by the United State Department of Education. ¹	The percentage of enrolled students in 2017/2018 receiving federal student loans to pay for this program.	The percentage of graduates in 2017/2018 who took out federal student loans to pay for this program.	The average amount of federal student loan debt of 2017/2018 graduates who took out federal student loans at this institution.
2017	14.3%	72%	68%	\$8,283
2018	11.6%	64%	59%	\$8,441

the percentage of this school's students who were mo	tederal student loans is called the Cohort Default Rate (CDR). It shows ore than 270 days (9 months) behind on their federal student loans within is the most recent CDR reported by the U.S. Department of Education.
Student's Initials:Date: Initial only after you have had sufficient time to	read and understand the information.
	Postsecondary Education. Regardless of any information you may have ng salaries, or license exam passage rates, this fact sheet contains the
, ,	ct sheet that have not been satisfactorily answered by the institution may ry Education at 2535 Capitol Oaks Drive, Suite 400, Sacramento, CA er (888) 370-7589 or by fax (916) 263-1897.
Student Name - Print	_
Student Signature	Date
School Official	Date



(619) 409-4111 www.uei.edu

Definitions

- "Number of Students Who Began the Program" means the number of students who began a program who were scheduled to complete the program within 100% of the published program length within the reporting calendar year and excludes all students who cancelled during the cancellation period.
- "Students Available for Graduation" is the number of students who began the program minus the number of students who have died, been incarcerated, or been called to active military duty.
- "Number of On-time Graduates" is the number of students who completed the program within 100% of the published program length within the reporting calendar year.
- "On-time Completion Rate" is the number of on-time graduates divided by the number of students available for graduation.
- "150% Graduates" is the number of students who completed the program within 150% of the program length (includes on-time graduates).
- "150% Completion Rate" is the number of students who completed the program in the reported calendar year within 150% of the published program length, including on-time graduates, divided by the number of students available for graduation.
- "Graduates Available for Employment" means the number of graduates minus the number of graduates unavailable for employment.
- "Graduates Unavailable for Employment" means the graduates who, after graduation, die, become incarcerated, are
 called to active military duty, are international students that leave the United States or do not have a visa allowing
 employment in the United States, or are continuing their education in an accredited or bureau-approved
 postsecondary institution.
- "Graduates Employed in the Field" means graduates who beginning within six months after a student completes the
 applicable educational program are gainfully employed, whose employment has been reported, and for whom the
 institution has documented verification of employment. For occupations for which the state requires passing an
 examination, the six months period begins after the announcement of the examination results for the first examination
 available after a student completes an applicable educational program.
- "Placement Rate Employed in the Field" is calculated by dividing the number of graduates gainfully employed in the field by the number of graduates available for employment.
- "Number of Graduates Taking Exam" is the number of graduates who took the first available exam in the reported calendar year.
- "First Available Exam Date" is the date for the first available exam after a student completed a program.
- "Passage Rate" is calculated by dividing the number of graduates who passed the exam by the number of graduates who took the reported licensing exam.
- "Number Who Passed First Available Exam" is the number of graduates who took and passed the first available licensing exam after completing the program.
- "Salary" is as reported by graduate or graduate's employer.
- "No Salary Information Reported" is the number of graduates for whom, after making reasonable attempts, the school was not able to obtain salary information.

Published: December 1, 2019 Page 6 of 7



UEI Chula Vista COLLEGE 1261 3rd Avenue Ste A,Chula Vista, CA 91911 (619) 409-4111 www.uei.edu

STUDENT'S RIGHT TO CANCEL

California Education Code Section 94919 (d), provides that the student has the right to cancel and obtain a refund of charges paid (excluding the registration fee) through attendance at the first class session, or the seventh day after enrollment, whichever is later. In accordance with California Education Code Section 94919(d), the institution's policy is that all new and re-entry students have the right to cancel the enrollment agreement until midnight of the seventh (7) day from the scheduled start date of the first module not including holidays (but does include weekends and in-service days).

In accordance with California Education Code Section 94919(b), Students shall notify the school in writing of the cancellation of their enrollment agreement ("Notice of Cancellation"). If the Notice of Cancellation is received by mail, it is effective when deposited in the mail properly addressed with postage prepaid. A student may cancel the enrollment agreement in the event the school cancels the program. All monies paid (with the exception of the registration Fee), will be returned to the student within thirty (30) days after either the school receives the applicant's Notice of Cancellation; or if the school cancels this agreement as described below.

A cancellation determination will be made by the institution for new and re-entry students on or before midnight of the fourteenth (14) consecutive calendar day from the scheduled start date of the first module (for re-entry students, it is the first module in which the student is enrolled upon returning to school), not including school-scheduled holidays and school-scheduled breaks (winter, spring, and summer breaks only) based on the following criteria:

- 1. Violation of the Student Code of Conduct.
- 2. Unable to obtain proof of high school graduation or equivalent.
- 3. Incomplete arrangements to fulfill financial obligations.

All new students whose Last Day of Attendance (LDA) falls on or before midnight of the fourteenth (14) consecutive calendar day from the scheduled start date of the first module, not including school-scheduled breaks (winter, spring, and summer breaks only) and any holidays published in the academic calendar in the catalog, will be assigned the status "Early Withdrawal" (EW). The determination date for "EW" will fall on the 14th absence consecutive calendar day from the student's LDA not including school-scheduled breaks (winter, spring, and summer breaks only) and any school-scheduled holidays, when the "EW" status will be automatically assigned by Electronic Student Database.

Note: Cancellations and Early Withdrawals will result in all charges being reversed with the exception of the registration fee which is non-refundable. The registration fee will be returned to all students who cancel their enrollment within three (3) business days from the date the enrollment agreement was signed at the following locations: Bakersfield, Fresno, Gardena, Riverside and Sacramento. In the event where the school cancels the program, any registration fees paid by the student will be refunded.

Published: December 1, 2019



SCHOOL PERFORMANCE FACT SHEET CALENDAR YEARS 2017 & 2018

Dental Assistant - 34 Weeks

On-Time Completion Rates (Graduation Rates)

Includes data for the two calendar years prior to reporting.

Calendar Year	Number of Students Who Began the Program	Students Available for Graduation	Number of On- Time Graduates	On-Time Completion Rate
2017	87	86	29	33%
2018	99	97	39	40%

Student's Initials:	:Date:	
Initial only after v	ou have had suffic	ent time to read and understand the information.

Students Completing Within 150% of the Published Program Length

Calendar Year	Number of Students Who Began the Program	Students Available for Graduation	150% Graduates	150% Completion Rate
2017	87	86	70	81%
2018	99	97	72	74%

Student's Initials:	Date:
Initial only after you have ha	ad sufficient time to read and understand the information.

Published: December 1, 2019 Page 1 of 7



Job Placement Rates (includes data for the two calendar years prior to reporting)

Calendar Year	Number of Students Who Began Program	Number of Graduates	Graduates Available for Employment	Graduates Employed in the Field	Placement Rate % Employed in the Field	
2017	87	72	72	57	79%	
2018	99	75	74	46	62%	

You may obtain from the institution a list of the employment positions determined to be in the field for which a student received education and training. A copy of such listing is available in the school catalog posted at http://www.uei.edu/

Gainfully Employed Categories (includes data for the two calendar years prior to reporting)

Part-Time vs. Full-Time Employment

	Graduates Employed in the Field 20-29 Hours Per Week	•	Total Graduates Employed in the Field
2017	13	44	57
2018	10	36	46

Single Position vs. Concurrent Aggregated Position

	the Field in a Single	•	Total Graduates Employed in the Field	
2017	57	0	57	
2018	46	0	46	

Published: December 1, 2019 Page 2 of 7



(619) 409-4111 www.uei.edu

Self-Employed / Freelance Positions

Calendar Year	Graduates Employed who are Self-Employed or Working Freelance	Total Graduates Employed in the Field
2017	0	57
2018	0	46

Institutional Employment

Calendar Year	Graduates Employed in the Field who are Employed by the Institution, an Employer Owned by the Institution, or an Employer who Shares Ownership with the Institution.	Total Graduates Employed in the Field
2017	0	57
2018	0	46

Student's Initials:	Date:			
Initial only after yo	ou have had sufficient	time to read and	l understand	the information.

Self-Employed / Freelance Positions

This program may result in freelance or self-employment.

- The work available to graduates of this program is usually for freelance or self-employment.
- This type of work may not be consistent.
- The period of employment can range from one day to weeks to several months.
- Hours worked in a day or week may be more or less than the traditional 8 hour work day or 40 hour work week.
- You can expect to spend unpaid time expanding your networks, advertising, promoting your services, or honing your skills.
- Once graduates begin to work freelance or are self-employed, they will be asked to provide documentation that they are employed as such so that they may be counted as placed for our job placement records.
- Students initialing this disclosure understand that either a majority or all of this school's graduates are employed in this manner and understand what comprises this work style.

Student's Initials:	:Date:		
Only initial after y	ou have had sufficient t	ime to read and understan	d the information

Published: December 1, 2019 Page 3 of 7



(619) 409-4111 www.uei.edu

License Examination Passage Rates (includes data for the two calendar years prior to reporting)

Calendar Year	Number of Graduates in Calendar Year	Number of Graduates Taking Exam	Number Who Passed First Available Exam	Number Who Failed First Available Exam	Passage Rate
2017	72	0	0	0	0
2018	75	0	0	0	0

No state agency licensure examination is required for the employment of graduates of this program.

Salary and Wage Information (includes data for the two calendar years prior to reporting)

Annual salary and wages reported for graduates employed in the field.

Calendar Year	Graduates Available for Employment	Graduates Employed in Field	\$10,001- \$15,000	\$15,001- \$20,000	\$20,001- \$25,000	, -,	,	\$35,001- \$40,000		\$45,001- \$50,000	\$55,000	No Salary Information Reported
2017	72	57	5	8	20	20	4	0	0	0	0	0
2018	74	46	2	8	13	19	3	1	0	0	0	0

A list of sources used to substantiate salary disclosures is available from the school. The institution verifies graduate

employment and salary information through employer verifications or student attestations. Additionally, a student may obtain salary information by visiting the Bureau of Labor Statistics website at: https://www.bls.gov/

Student's Initials: ______ Date: ______
Initial only after you have had sufficient time to read and understand the information.

Cost of Educational Program

Total charges for the program for students completing on-time in 2017: \$19,900. Total charges may be higher for students that do not complete on-time.

Total charges for the program for students completing on-time in 2018: \$19,900. Total charges may be higher for students that do not complete on-time.

Student's Initials: ______ Date: ______
Initial only after you have had sufficient time to read and understand the information.

Published: December 1, 2019 Page 4 of 7



(619) 409-4111 www.uei.edu

Federal Student Loan Debt

Calendar Year(s)	Most recent three year cohort default rate, as reported by the United State Department of Education. ¹	The percentage of enrolled students in 2017/2018 receiving federal student loans to pay for this program.	The percentage of graduates in 2017/2018 who took out federal student loans to pay for this program.	The average amount of federal student loan debt of 2017/2018 graduates who took out federal student loans at this institution.
2017	14.3%	93%	95%	\$8,283
2018	11.6%	90%	89%	\$8,441

the percentage of this school's students who were mo	federal student loans is called the Cohort Default Rate (CDR). It shows ore than 270 days (9 months) behind on their federal student loans within is the most recent CDR reported by the U.S. Department of Education.
Student's Initials:Date: Initial only after you have had sufficient time to	read and understand the information.
	Postsecondary Education. Regardless of any information you may have ng salaries, or license exam passage rates, this fact sheet contains the
, ,	ct sheet that have not been satisfactorily answered by the institution may ry Education at 2535 Capitol Oaks Drive, Suite 400, Sacramento, CA er (888) 370-7589 or by fax (916) 263-1897.
Student Name - Print	_
Student Signature	Date
School Official	Date



(619) 409-4111 www.uei.edu

Definitions

- "Number of Students Who Began the Program" means the number of students who began a program who were scheduled to complete the program within 100% of the published program length within the reporting calendar year and excludes all students who cancelled during the cancellation period.
- "Students Available for Graduation" is the number of students who began the program minus the number of students who have died, been incarcerated, or been called to active military duty.
- "Number of On-time Graduates" is the number of students who completed the program within 100% of the published program length within the reporting calendar year.
- "On-time Completion Rate" is the number of on-time graduates divided by the number of students available for graduation.
- "150% Graduates" is the number of students who completed the program within 150% of the program length (includes on-time graduates).
- "150% Completion Rate" is the number of students who completed the program in the reported calendar year within 150% of the published program length, including on-time graduates, divided by the number of students available for graduation.
- "Graduates Available for Employment" means the number of graduates minus the number of graduates unavailable for employment.
- "Graduates Unavailable for Employment" means the graduates who, after graduation, die, become incarcerated, are
 called to active military duty, are international students that leave the United States or do not have a visa allowing
 employment in the United States, or are continuing their education in an accredited or bureau-approved
 postsecondary institution.
- "Graduates Employed in the Field" means graduates who beginning within six months after a student completes the
 applicable educational program are gainfully employed, whose employment has been reported, and for whom the
 institution has documented verification of employment. For occupations for which the state requires passing an
 examination, the six months period begins after the announcement of the examination results for the first examination
 available after a student completes an applicable educational program.
- "Placement Rate Employed in the Field" is calculated by dividing the number of graduates gainfully employed in the field by the number of graduates available for employment.
- "Number of Graduates Taking Exam" is the number of graduates who took the first available exam in the reported calendar year.
- "First Available Exam Date" is the date for the first available exam after a student completed a program.
- "Passage Rate" is calculated by dividing the number of graduates who passed the exam by the number of graduates who took the reported licensing exam.
- "Number Who Passed First Available Exam" is the number of graduates who took and passed the first available licensing exam after completing the program.
- "Salary" is as reported by graduate or graduate's employer.
- "No Salary Information Reported" is the number of graduates for whom, after making reasonable attempts, the school was not able to obtain salary information.

Published: December 1, 2019 Page 6 of 7



UEI Chula Vista COLLEGE 1261 3rd Avenue Ste A,Chula Vista, CA 91911 (619) 409-4111 www.uei.edu

STUDENT'S RIGHT TO CANCEL

California Education Code Section 94919 (d), provides that the student has the right to cancel and obtain a refund of charges paid (excluding the registration fee) through attendance at the first class session, or the seventh day after enrollment, whichever is later. In accordance with California Education Code Section 94919(d), the institution's policy is that all new and re-entry students have the right to cancel the enrollment agreement until midnight of the seventh (7) day from the scheduled start date of the first module not including holidays (but does include weekends and in-service days).

In accordance with California Education Code Section 94919(b), Students shall notify the school in writing of the cancellation of their enrollment agreement ("Notice of Cancellation"). If the Notice of Cancellation is received by mail, it is effective when deposited in the mail properly addressed with postage prepaid. A student may cancel the enrollment agreement in the event the school cancels the program. All monies paid (with the exception of the registration Fee), will be returned to the student within thirty (30) days after either the school receives the applicant's Notice of Cancellation; or if the school cancels this agreement as described below.

A cancellation determination will be made by the institution for new and re-entry students on or before midnight of the fourteenth (14) consecutive calendar day from the scheduled start date of the first module (for re-entry students, it is the first module in which the student is enrolled upon returning to school), not including school-scheduled holidays and school-scheduled breaks (winter, spring, and summer breaks only) based on the following criteria:

- 1. Violation of the Student Code of Conduct.
- 2. Unable to obtain proof of high school graduation or equivalent.
- 3. Incomplete arrangements to fulfill financial obligations.

All new students whose Last Day of Attendance (LDA) falls on or before midnight of the fourteenth (14) consecutive calendar day from the scheduled start date of the first module, not including school-scheduled breaks (winter, spring, and summer breaks only) and any holidays published in the academic calendar in the catalog, will be assigned the status "Early Withdrawal" (EW). The determination date for "EW" will fall on the 14th absence consecutive calendar day from the student's LDA not including school-scheduled breaks (winter, spring, and summer breaks only) and any school-scheduled holidays, when the "EW" status will be automatically assigned by Electronic Student Database.

Note: Cancellations and Early Withdrawals will result in all charges being reversed with the exception of the registration fee which is non-refundable. The registration fee will be returned to all students who cancel their enrollment within three (3) business days from the date the enrollment agreement was signed at the following locations: Bakersfield, Fresno, Gardena, Riverside and Sacramento. In the event where the school cancels the program, any registration fees paid by the student will be refunded.

Published: December 1, 2019



SCHOOL PERFORMANCE FACT SHEET CALENDAR YEARS 2017 & 2018

Heating Ventilation and Air Conditioning - 36 Weeks

On-Time Completion Rates (Graduation Rates)

Includes data for the two calendar years prior to reporting.

Calendar Year	Number of Students Who Began the Program	Students Available for Graduation	Number of On- Time Graduates	On-Time Completion Rate
2017	0	0	0	0%
2018	96	96	31	32%

Student's Initials	:Date:	
Initial only after y	ou have had suffici	ent time to read and understand the information.

Students Completing Within 150% of the Published Program Length

Calendar Year	Number of Students Who Began the Program	Students Available for Graduation	150% Graduates	150% Completion Rate
2017	0	0	0	0%
2018	96	96	57	59%

Student's Initials:	
Initial only after you have ha	ad sufficient time to read and understand the information.

Published: December 1, 2019 Page 1 of 7



Job Placement Rates (includes data for the two calendar years prior to reporting)

Calendar Year	Number of Students Who Began Program	Number of Graduates	Graduates Available for Employment	Graduates Employed in the Field	Placement Rate % Employed in the Field
2017	0	0	0	0	0%
2018	96	60	59	36	61%

You may obtain from the institution a list of the employment positions determined to be in the field for which a student received education and training. A copy of such listing is available in the school catalog posted at http://www.uei.edu/

Gainfully Employed Categories (includes data for the two calendar years prior to reporting)

Part-Time vs. Full-Time Employment

	Graduates Employed in the Field 20-29 Hours Per Week		Total Graduates Employed in the Field
2017	0	0	0
2018	8	28	36

Single Position vs. Concurrent Aggregated Position

	the Field in a Single	· •	Total Graduates Employed in the Field
2017	0	0	0
2018	36	0	36

Published: December 1, 2019 Page 2 of 7



(619) 409-4111 <u>www.uei.edu</u>

Self-Employed / Freelance Positions

Calendar Year	Graduates Employed who are Self-Employed or Working Freelance	Total Graduates Employed in the Field
2017	0	0
2018	0	36

Institutional Employment

Calendar Year	Graduates Employed in the Field who are Employed by the Institution, an Employer Owned by the Institution, or an Employer who Shares Ownership with the Institution.	Total Graduates Employed in the Field
	institution.	
2017	0	0
2018	0	36

Student's Initials:	Date:			
Initial only after yo	ou have had sufficient	time to read and	l understand	the information.

Self-Employed / Freelance Positions

This program may result in freelance or self-employment.

- The work available to graduates of this program is usually for freelance or self-employment.
- This type of work may not be consistent.
- The period of employment can range from one day to weeks to several months.
- Hours worked in a day or week may be more or less than the traditional 8 hour work day or 40 hour work week.
- You can expect to spend unpaid time expanding your networks, advertising, promoting your services, or honing your skills.
- Once graduates begin to work freelance or are self-employed, they will be asked to provide documentation that they are employed as such so that they may be counted as placed for our job placement records.
- Students initialing this disclosure understand that either a majority or all of this school's graduates are employed in this manner and understand what comprises this work style.

Student's Initials:	Date:	
Only initial after you ha	ve had suffici	ent time to read and understand the information

Published: December 1, 2019 Page 3 of 7



(619) 409-4111 www.uei.edu

License Examination Passage Rates (includes data for the two calendar years prior to reporting)

Calendar Year	Number of Graduates in Calendar Year	Number of Graduates Taking Exam	Number Who Passed First Available Exam	Number Who Failed First Available Exam	Passage Rate
2017	0	0	0	0	0
2018	60	0	0	0	0

No state agency licensure examination is required for the employment of graduates of this program.

Salary and Wage Information (includes data for the two calendar years prior to reporting)

Annual salary and wages reported for graduates employed in the field.

Calendar Year	Graduates Available for Employment	Graduates Employed in Field	\$10,001- \$15,000	\$15,001- \$20,000	\$20,001- \$25,000	, .,	,	\$35,001- \$40,000	\$40,001- \$45,000	\$45,001- \$50,000	\$50,001- \$55,000	No Salary Information Reported
2017	0	0	0	0	0	0	0	0	0	0	0	0
2018	59	36	0	8	0	1	10	11	3	0	3	0

A list of sources used to substantiate salary disclosures is available from the school. The institution verifies graduate

employment and salary information through employer verifications or student attestations. Additionally, a student may obtain salary information by visiting the Bureau of Labor Statistics website at: https://www.bls.gov/

Student's Initials: ______ Date: ______
Initial only after you have had sufficient time to read and understand the information.

Cost of Educational Program

Total charges for the program for students completing on-time in 2017: \$19,900. Total charges may be higher for students that do not complete on-time.

Total charges for the program for students completing on-time in 2018: \$19,900. Total charges may be higher for students that do not complete on-time.

Student's Initials: _____ Date: ______
Initial only after you have had sufficient time to read and understand the information.

Published: December 1, 2019

Page 4 of 7



(619) 409-4111 www.uei.edu

Federal Student Loan Debt

Calendar Year(s)	Most recent three year cohort default rate, as reported by the United State Department of Education. ¹	The percentage of enrolled students in 2017/2018 receiving federal student loans to pay for this program.	The percentage of graduates in 2017/2018 who took out federal student loans to pay for this program.	The average amount of federal student loan debt of 2017/2018 graduates who took out federal student loans at this institution.
2017	14.3%	0	0	\$8,283
2018	11.6%	73%	62%	\$8,441

the percentage of this school's students who were mo	ore than 270 days (9 months) behind on their federal student loans within is the most recent CDR reported by the U.S. Department of Education.
Student's Initials:Date: Initial only after you have had sufficient time to	read and understand the information.
	Postsecondary Education. Regardless of any information you may have ng salaries, or license exam passage rates, this fact sheet contains the
	ct sheet that have not been satisfactorily answered by the institution may ry Education at 2535 Capitol Oaks Drive, Suite 400, Sacramento, CA er (888) 370-7589 or by fax (916) 263-1897.
Student Name - Print	_
Student Signature	Date
School Official	Date

Published: December 1, 2019 Page 5 of 7



(619) 409-4111 www.uei.edu

Definitions

- "Number of Students Who Began the Program" means the number of students who began a program who were scheduled to complete the program within 100% of the published program length within the reporting calendar year and excludes all students who cancelled during the cancellation period.
- "Students Available for Graduation" is the number of students who began the program minus the number of students who have died, been incarcerated, or been called to active military duty.
- "Number of On-time Graduates" is the number of students who completed the program within 100% of the published program length within the reporting calendar year.
- "On-time Completion Rate" is the number of on-time graduates divided by the number of students available for graduation.
- "150% Graduates" is the number of students who completed the program within 150% of the program length (includes on-time graduates).
- "150% Completion Rate" is the number of students who completed the program in the reported calendar year within 150% of the published program length, including on-time graduates, divided by the number of students available for graduation.
- "Graduates Available for Employment" means the number of graduates minus the number of graduates unavailable for employment.
- "Graduates Unavailable for Employment" means the graduates who, after graduation, die, become incarcerated, are
 called to active military duty, are international students that leave the United States or do not have a visa allowing
 employment in the United States, or are continuing their education in an accredited or bureau-approved
 postsecondary institution.
- "Graduates Employed in the Field" means graduates who beginning within six months after a student completes the
 applicable educational program are gainfully employed, whose employment has been reported, and for whom the
 institution has documented verification of employment. For occupations for which the state requires passing an
 examination, the six months period begins after the announcement of the examination results for the first examination
 available after a student completes an applicable educational program.
- "Placement Rate Employed in the Field" is calculated by dividing the number of graduates gainfully employed in the field by the number of graduates available for employment.
- "Number of Graduates Taking Exam" is the number of graduates who took the first available exam in the reported calendar year.
- "First Available Exam Date" is the date for the first available exam after a student completed a program.
- "Passage Rate" is calculated by dividing the number of graduates who passed the exam by the number of graduates who took the reported licensing exam.
- "Number Who Passed First Available Exam" is the number of graduates who took and passed the first available licensing exam after completing the program.
- "Salary" is as reported by graduate or graduate's employer.
- "No Salary Information Reported" is the number of graduates for whom, after making reasonable attempts, the school was not able to obtain salary information.

Published: December 1, 2019



UEI Chula Vista COLLEGE 1261 3rd Avenue Ste A,Chula Vista, CA 91911 (619) 409-4111 www.uei.edu

STUDENT'S RIGHT TO CANCEL

California Education Code Section 94919 (d), provides that the student has the right to cancel and obtain a refund of charges paid (excluding the registration fee) through attendance at the first class session, or the seventh day after enrollment, whichever is later. In accordance with California Education Code Section 94919(d), the institution's policy is that all new and re-entry students have the right to cancel the enrollment agreement until midnight of the seventh (7) day from the scheduled start date of the first module not including holidays (but does include weekends and in-service days).

In accordance with California Education Code Section 94919(b), Students shall notify the school in writing of the cancellation of their enrollment agreement ("Notice of Cancellation"). If the Notice of Cancellation is received by mail, it is effective when deposited in the mail properly addressed with postage prepaid. A student may cancel the enrollment agreement in the event the school cancels the program. All monies paid (with the exception of the registration Fee), will be returned to the student within thirty (30) days after either the school receives the applicant's Notice of Cancellation; or if the school cancels this agreement as described below.

A cancellation determination will be made by the institution for new and re-entry students on or before midnight of the fourteenth (14) consecutive calendar day from the scheduled start date of the first module (for re-entry students, it is the first module in which the student is enrolled upon returning to school), not including school-scheduled holidays and school-scheduled breaks (winter, spring, and summer breaks only) based on the following criteria:

- 1. Violation of the Student Code of Conduct.
- 2. Unable to obtain proof of high school graduation or equivalent.
- 3. Incomplete arrangements to fulfill financial obligations.

All new students whose Last Day of Attendance (LDA) falls on or before midnight of the fourteenth (14) consecutive calendar day from the scheduled start date of the first module, not including school-scheduled breaks (winter, spring, and summer breaks only) and any holidays published in the academic calendar in the catalog, will be assigned the status "Early Withdrawal" (EW). The determination date for "EW" will fall on the 14th absence consecutive calendar day from the student's LDA not including school-scheduled breaks (winter, spring, and summer breaks only) and any school-scheduled holidays, when the "EW" status will be automatically assigned by Electronic Student Database.

Note: Cancellations and Early Withdrawals will result in all charges being reversed with the exception of the registration fee which is non-refundable. The registration fee will be returned to all students who cancel their enrollment within three (3) business days from the date the enrollment agreement was signed at the following locations: Bakersfield, Fresno, Gardena, Riverside and Sacramento. In the event where the school cancels the program, any registration fees paid by the student will be refunded.

Published: December 1, 2019



SCHOOL PERFORMANCE FACT SHEET CALENDAR YEARS 2017 & 2018

Medical Assistant - 36 Weeks

On-Time Completion Rates (Graduation Rates)

Includes data for the two calendar years prior to reporting.

Calendar Year	Number of Students Who Began the Program	Students Available for Graduation	Number of On- Time Graduates	On-Time Completion Rate
2017	201	200	43	21%
2018	183	183	93	50%

Student's Initials	:Date:		
Initial only after y	ou have had suffici	ent time to read and understand the in	formation.

Students Completing Within 150% of the Published Program Length

Calendar Year	Number of Students Who Began the Program	Students Available for Graduation	150% Graduates	150% Completion Rate
2017	201	200	144	72%
2018	183	183	122	66%

Student's Initials:	Date:
Initial only after you have ha	ad sufficient time to read and understand the information.

Published: December 1, 2019 Page 1 of 7



Job Placement Rates (includes data for the two calendar years prior to reporting)

Calendar Year	Number of Students Who Began Program	Number of Graduates	Graduates Available for Employment	Graduates Employed in the Field	Placement Rate % Employed in the Field
2017	201	154	147	93	63%
2018	183	131	128	74	57%

You may obtain from the institution a list of the employment positions determined to be in the field for which a student received education and training. A copy of such listing is available in the school catalog posted at http://www.uei.edu/

Gainfully Employed Categories (includes data for the two calendar years prior to reporting)

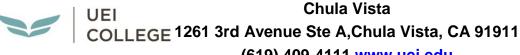
Part-Time vs. Full-Time Employment

	Graduates Employed in the Field 20-29 Hours Per Week	•	Total Graduates Employed in the Field
2017	19	74	93
2018	18	56	74

Single Position vs. Concurrent Aggregated Position

	the Field in a Single	· •	Total Graduates Employed in the Field
2017	93	0	93
2018	74	0	74

Published: December 1, 2019 Page 2 of 7



(619) 409-4111 <u>www.uei.edu</u>

Self-Employed / Freelance Positions

Calendar Year	Graduates Employed who are Self-Employed or Working Freelance	Total Graduates Employed in the Field
2017	0	93
2018	0	74

Institutional Employment

Calendar Year	Graduates Employed in the Field who are Employed by the Institution, an Employer Owned by the Institution, or an Employer who Shares Ownership with the Institution.	Total Graduates Employed in the Field
2017	1	93
2018	0	74

Student's Initials:	Date:			
Initial only after yo	ou have had sufficient	time to read and	l understand	the information.

Self-Employed / Freelance Positions

This program may result in freelance or self-employment.

- The work available to graduates of this program is usually for freelance or self-employment.
- This type of work may not be consistent.
- The period of employment can range from one day to weeks to several months.
- Hours worked in a day or week may be more or less than the traditional 8 hour work day or 40 hour work week.
- You can expect to spend unpaid time expanding your networks, advertising, promoting your services, or honing your skills.
- Once graduates begin to work freelance or are self-employed, they will be asked to provide documentation that they are employed as such so that they may be counted as placed for our job placement records.
- Students initialing this disclosure understand that either a majority or all of this school's graduates are employed in this manner and understand what comprises this work style.

Student's Initials:	Date:	
Only initial after ve	nu have had suff	icient time to read and understand the information

Published: December 1, 2019 Page 3 of 7



(619) 409-4111 www.uei.edu

License Examination Passage Rates (includes data for the two calendar years prior to reporting)

Calendar Year	Number of Graduates in Calendar Year	Number of Graduates Taking Exam	Number Who Passed First Available Exam	Number Who Failed First Available Exam	Passage Rate
2017	154	0	0	0	0
2018	131	0	0	0	0

No state agency licensure examination is required for the employment of graduates of this program.

Salary and Wage Information (includes data for the two calendar years prior to reporting)

Annual salary and wages reported for graduates employed in the field.

Calendar Year	Graduates Available for Employment	Graduates Employed in Field	\$10,001- \$15,000	\$15,001- \$20,000	\$20,001- \$25,000	\$25,001- \$30,000	\$30,001- \$35,000	\$35,001- \$40,000		\$45,001- \$50,000	\$55,000	No Salary Information Reported
2017	147	93	8	9	34	32	10	0	0	0	0	0
2018	128	74	4	12	21	20	16	1	0	0	0	0

A list of sources used to substantiate salary disclosures is available from the school. The institution verifies graduate

employment and salary information through employer verifications or student attestations. Additionally, a student may obtain salary information by visiting the Bureau of Labor Statistics website at: https://www.bls.gov/

Student's Initials: ______ Date: ______
Initial only after you have had sufficient time to read and understand the information.

Cost of Educational Program

Total charges for the program for students completing on-time in 2017: \$19,900. Total charges may be higher for students that do not complete on-time.

Total charges for the program for students completing on-time in 2018: \$19,900. Total charges may be higher for students that do not complete on-time.

Student's Initials: ______ Date: ______
Initial only after you have had sufficient time to read and understand the information.

Published: December 1, 2019

Page 4 of 7



(619) 409-4111 <u>www.uei.edu</u>

Federal Student Loan Debt

Calendar Year(s)	Most recent three year cohort default rate, as reported by the United State Department of Education. ¹	The percentage of enrolled students in 2017/2018 receiving federal student loans to pay for this program.	The percentage of graduates in 2017/2018 who took out federal student loans to pay for this program.	The average amount of federal student loan debt of 2017/2018 graduates who took out federal student loans at this institution.
2017	14.3%	94%	93%	\$8,283
2018	11.6%	93%	94%	\$8,441

the percentage of this school's students who were mo	rederal student loans is called the Cohort Default Rate (CDR). It shows the return that the rederal student loans within a the most recent CDR reported by the U.S. Department of Education.
Student's Initials:Date: Initial only after you have had sufficient time to	read and understand the information.
	ostsecondary Education. Regardless of any information you may have ng salaries, or license exam passage rates, this fact sheet contains the
	et sheet that have not been satisfactorily answered by the institution may ry Education at 2535 Capitol Oaks Drive, Suite 400, Sacramento, CA er (888) 370-7589 or by fax (916) 263-1897.
Student Name - Print	_
Student Signature	Date
School Official	Date



(619) 409-4111 www.uei.edu

Definitions

- "Number of Students Who Began the Program" means the number of students who began a program who were scheduled to complete the program within 100% of the published program length within the reporting calendar year and excludes all students who cancelled during the cancellation period.
- "Students Available for Graduation" is the number of students who began the program minus the number of students who have died, been incarcerated, or been called to active military duty.
- "Number of On-time Graduates" is the number of students who completed the program within 100% of the published program length within the reporting calendar year.
- "On-time Completion Rate" is the number of on-time graduates divided by the number of students available for graduation.
- "150% Graduates" is the number of students who completed the program within 150% of the program length (includes on-time graduates).
- "150% Completion Rate" is the number of students who completed the program in the reported calendar year within 150% of the published program length, including on-time graduates, divided by the number of students available for graduation.
- "Graduates Available for Employment" means the number of graduates minus the number of graduates unavailable for employment.
- "Graduates Unavailable for Employment" means the graduates who, after graduation, die, become incarcerated, are
 called to active military duty, are international students that leave the United States or do not have a visa allowing
 employment in the United States, or are continuing their education in an accredited or bureau-approved
 postsecondary institution.
- "Graduates Employed in the Field" means graduates who beginning within six months after a student completes the
 applicable educational program are gainfully employed, whose employment has been reported, and for whom the
 institution has documented verification of employment. For occupations for which the state requires passing an
 examination, the six months period begins after the announcement of the examination results for the first examination
 available after a student completes an applicable educational program.
- "Placement Rate Employed in the Field" is calculated by dividing the number of graduates gainfully employed in the field by the number of graduates available for employment.
- "Number of Graduates Taking Exam" is the number of graduates who took the first available exam in the reported calendar year.
- "First Available Exam Date" is the date for the first available exam after a student completed a program.
- "Passage Rate" is calculated by dividing the number of graduates who passed the exam by the number of graduates who took the reported licensing exam.
- "Number Who Passed First Available Exam" is the number of graduates who took and passed the first available licensing exam after completing the program.
- "Salary" is as reported by graduate or graduate's employer.
- "No Salary Information Reported" is the number of graduates for whom, after making reasonable attempts, the school was not able to obtain salary information.

Published: December 1, 2019 Page 6 of 7



UEI Chula Vista COLLEGE 1261 3rd Avenue Ste A,Chula Vista, CA 91911 (619) 409-4111 www.uei.edu

STUDENT'S RIGHT TO CANCEL

California Education Code Section 94919 (d), provides that the student has the right to cancel and obtain a refund of charges paid (excluding the registration fee) through attendance at the first class session, or the seventh day after enrollment, whichever is later. In accordance with California Education Code Section 94919(d), the institution's policy is that all new and re-entry students have the right to cancel the enrollment agreement until midnight of the seventh (7) day from the scheduled start date of the first module not including holidays (but does include weekends and in-service days).

In accordance with California Education Code Section 94919(b), Students shall notify the school in writing of the cancellation of their enrollment agreement ("Notice of Cancellation"). If the Notice of Cancellation is received by mail, it is effective when deposited in the mail properly addressed with postage prepaid. A student may cancel the enrollment agreement in the event the school cancels the program. All monies paid (with the exception of the registration Fee), will be returned to the student within thirty (30) days after either the school receives the applicant's Notice of Cancellation; or if the school cancels this agreement as described below.

A cancellation determination will be made by the institution for new and re-entry students on or before midnight of the fourteenth (14) consecutive calendar day from the scheduled start date of the first module (for re-entry students, it is the first module in which the student is enrolled upon returning to school), not including school-scheduled holidays and school-scheduled breaks (winter, spring, and summer breaks only) based on the following criteria:

- 1. Violation of the Student Code of Conduct.
- 2. Unable to obtain proof of high school graduation or equivalent.
- 3. Incomplete arrangements to fulfill financial obligations.

All new students whose Last Day of Attendance (LDA) falls on or before midnight of the fourteenth (14) consecutive calendar day from the scheduled start date of the first module, not including school-scheduled breaks (winter, spring, and summer breaks only) and any holidays published in the academic calendar in the catalog, will be assigned the status "Early Withdrawal" (EW). The determination date for "EW" will fall on the 14th absence consecutive calendar day from the student's LDA not including school-scheduled breaks (winter, spring, and summer breaks only) and any school-scheduled holidays, when the "EW" status will be automatically assigned by Electronic Student Database.

Note: Cancellations and Early Withdrawals will result in all charges being reversed with the exception of the registration fee which is non-refundable. The registration fee will be returned to all students who cancel their enrollment within three (3) business days from the date the enrollment agreement was signed at the following locations: Bakersfield, Fresno, Gardena, Riverside and Sacramento. In the event where the school cancels the program, any registration fees paid by the student will be refunded.

Published: December 1, 2019



SCHOOL PERFORMANCE FACT SHEET CALENDAR YEARS 2017 & 2018

Medical Office Specialist - 36 Weeks

On-Time Completion Rates (Graduation Rates)

Includes data for the two calendar years prior to reporting.

Calendar Year	Number of Students Who Began the Program	Students Available for Graduation	Number of On- Time Graduates	On-Time Completion Rate
2017	27	27	0	0%
2018	67	67	35	52%

Student's Initials	:Date: _	
Initial only after y	ou have had suffic	eient time to read and understand the information.

Students Completing Within 150% of the Published Program Length

Calendar Year	Number of Students Who Began the Program	Students Available for Graduation	150% Graduates	150% Completion Rate
2017	27	27	9	33%
2018	67	67	45	67%

Student's Initia	als:	Date:		
Initial only afte	r you have ha	nd sufficient time to read a	nd understand the	information.

Published: December 1, 2019 Page 1 of 7



Job Placement Rates (includes data for the two calendar years prior to reporting)

Calendar Year	Number of Students Who Began Program	Number of Graduates	Graduates Available for Employment	Graduates Employed in the Field	Placement Rate % Employed in the Field
2017	27	11	11	6	55%
2018	67	47	46	31	67%

You may obtain from the institution a list of the employment positions determined to be in the field for which a student received education and training. A copy of such listing is available in the school catalog posted at http://www.uei.edu/

Gainfully Employed Categories (includes data for the two calendar years prior to reporting)

Part-Time vs. Full-Time Employment

	Graduates Employed in the Field 20-29 Hours Per Week	•	Total Graduates Employed in the Field
2017	0	6	6
2018	6	25	31

Single Position vs. Concurrent Aggregated Position

	the Field in a Single		Total Graduates Employed in the Field
2017	6	0	6
2018	31	0	31

Published: December 1, 2019 Page 2 of 7



(619) 409-4111 www.uei.edu

Self-Employed / Freelance Positions

Calendar Year	Graduates Employed who are Self-Employed or Working Freelance	Total Graduates Employed in the Field
2017	0	6
2018	0	31

Institutional Employment

Calendar Year	Graduates Employed in the Field who are Employed by the Institution, an Employer Owned by the Institution, or an Employer who Shares Ownership with the Institution.	Total Graduates Employed in the Field
2017	0	6
2018	0	31

Student's Initials:	Date:			
Initial only after yo	ou have had sufficient	time to read and	l understand	the information.

Self-Employed / Freelance Positions

This program may result in freelance or self-employment.

- The work available to graduates of this program is usually for freelance or self-employment.
- This type of work may not be consistent.
- The period of employment can range from one day to weeks to several months.
- Hours worked in a day or week may be more or less than the traditional 8 hour work day or 40 hour work week.
- You can expect to spend unpaid time expanding your networks, advertising, promoting your services, or honing your skills.
- Once graduates begin to work freelance or are self-employed, they will be asked to provide documentation that they are employed as such so that they may be counted as placed for our job placement records.
- Students initialing this disclosure understand that either a majority or all of this school's graduates are employed in this manner and understand what comprises this work style.

Student's Initials:	Date:	
Only initial after you h	ave had suffici	ent time to read and understand the information

Published: December 1, 2019 Page 3 of 7



(619) 409-4111 <u>www.uei.edu</u>

License Examination Passage Rates (includes data for the two calendar years prior to reporting)

Calendar Year	Number of Graduates in Calendar Year	Number of Graduates Taking Exam	Number Who Passed First Available Exam	Number Who Failed First Available Exam	Passage Rate
2017	11	0	0	0	0
2018	47	0	0	0	0

No state agency licensure examination is required for the employment of graduates of this program.

Salary and Wage Information (includes data for the two calendar years prior to reporting)

Annual salary and wages reported for graduates employed in the field.

Calendar Year	Graduates Available for Employment	Graduates Employed in Field		\$15,001- \$20,000	\$20,001- \$25,000	, .,	,	,		\$45,001- \$50,000	\$55,000	No Salary Information Reported
2017	11	6	0	0	5	1	0	0	0	0	0	0
2018	46	31	0	5	6	13	6	1	0	0	0	0

A list of sources used to substantiate salary disclosures is available from the school. The institution verifies graduate

. ,	ng the Bureau of Labor Statistics website at: https://www.bls.gov/
Student's Initials: Initial only after you hav	Date:e had sufficient time to read and understand the information.
	Cost of Educational Program
Total charges for the prog	ram for students completing on-time in 2017: \$19,900. Total charges may be higher for students me.
Total charges for the prog that do not complete on-ti	ram for students completing on-time in 2018: \$19,900. Total charges may be higher for students me.
	Date:e had sufficient time to read and understand the information.

Published: December 1, 2019

Page 4 of 7



(619) 409-4111 <u>www.uei.edu</u>

Federal Student Loan Debt

Calendar Year(s)	Most recent three year cohort default rate, as reported by the United State Department of Education. ¹	The percentage of enrolled students in 2017/2018 receiving federal student loans to pay for this program.	The percentage of graduates in 2017/2018 who took out federal student loans to pay for this program.	The average amount of federal student loan debt of 2017/2018 graduates who took out federal student loans at this institution.
2017	14.3%	74%	82%	\$8,283
2018	11.6%	85%	85%	\$8,441

the percentage of this school's students who were mo	tederal student loans is called the Cohort Default Rate (CDR). It shows ore than 270 days (9 months) behind on their federal student loans within is the most recent CDR reported by the U.S. Department of Education.
Student's Initials:Date: Initial only after you have had sufficient time to	read and understand the information.
	Postsecondary Education. Regardless of any information you may have ng salaries, or license exam passage rates, this fact sheet contains the
, ,	ct sheet that have not been satisfactorily answered by the institution may ry Education at 2535 Capitol Oaks Drive, Suite 400, Sacramento, CA er (888) 370-7589 or by fax (916) 263-1897.
Student Name - Print	_
Student Signature	Date
School Official	Date



(619) 409-4111 www.uei.edu

Definitions

- "Number of Students Who Began the Program" means the number of students who began a program who were scheduled to complete the program within 100% of the published program length within the reporting calendar year and excludes all students who cancelled during the cancellation period.
- "Students Available for Graduation" is the number of students who began the program minus the number of students who have died, been incarcerated, or been called to active military duty.
- "Number of On-time Graduates" is the number of students who completed the program within 100% of the published program length within the reporting calendar year.
- "On-time Completion Rate" is the number of on-time graduates divided by the number of students available for graduation.
- "150% Graduates" is the number of students who completed the program within 150% of the program length (includes on-time graduates).
- "150% Completion Rate" is the number of students who completed the program in the reported calendar year within 150% of the published program length, including on-time graduates, divided by the number of students available for graduation.
- "Graduates Available for Employment" means the number of graduates minus the number of graduates unavailable for employment.
- "Graduates Unavailable for Employment" means the graduates who, after graduation, die, become incarcerated, are
 called to active military duty, are international students that leave the United States or do not have a visa allowing
 employment in the United States, or are continuing their education in an accredited or bureau-approved
 postsecondary institution.
- "Graduates Employed in the Field" means graduates who beginning within six months after a student completes the applicable educational program are gainfully employed, whose employment has been reported, and for whom the institution has documented verification of employment. For occupations for which the state requires passing an examination, the six months period begins after the announcement of the examination results for the first examination available after a student completes an applicable educational program.
- "Placement Rate Employed in the Field" is calculated by dividing the number of graduates gainfully employed in the field by the number of graduates available for employment.
- "Number of Graduates Taking Exam" is the number of graduates who took the first available exam in the reported calendar year.
- "First Available Exam Date" is the date for the first available exam after a student completed a program.
- "Passage Rate" is calculated by dividing the number of graduates who passed the exam by the number of graduates who took the reported licensing exam.
- "Number Who Passed First Available Exam" is the number of graduates who took and passed the first available licensing exam after completing the program.
- "Salary" is as reported by graduate or graduate's employer.
- "No Salary Information Reported" is the number of graduates for whom, after making reasonable attempts, the school was not able to obtain salary information.

Published: December 1, 2019 Page 6 of 7



UEI Chula Vista COLLEGE 1261 3rd Avenue Ste A,Chula Vista, CA 91911 (619) 409-4111 www.uei.edu

STUDENT'S RIGHT TO CANCEL

California Education Code Section 94919 (d), provides that the student has the right to cancel and obtain a refund of charges paid (excluding the registration fee) through attendance at the first class session, or the seventh day after enrollment, whichever is later. In accordance with California Education Code Section 94919(d), the institution's policy is that all new and re-entry students have the right to cancel the enrollment agreement until midnight of the seventh (7) day from the scheduled start date of the first module not including holidays (but does include weekends and in-service days).

In accordance with California Education Code Section 94919(b), Students shall notify the school in writing of the cancellation of their enrollment agreement ("Notice of Cancellation"). If the Notice of Cancellation is received by mail, it is effective when deposited in the mail properly addressed with postage prepaid. A student may cancel the enrollment agreement in the event the school cancels the program. All monies paid (with the exception of the registration Fee), will be returned to the student within thirty (30) days after either the school receives the applicant's Notice of Cancellation; or if the school cancels this agreement as described below.

A cancellation determination will be made by the institution for new and re-entry students on or before midnight of the fourteenth (14) consecutive calendar day from the scheduled start date of the first module (for re-entry students, it is the first module in which the student is enrolled upon returning to school), not including school-scheduled holidays and school-scheduled breaks (winter, spring, and summer breaks only) based on the following criteria:

- 1. Violation of the Student Code of Conduct.
- 2. Unable to obtain proof of high school graduation or equivalent.
- 3. Incomplete arrangements to fulfill financial obligations.

All new students whose Last Day of Attendance (LDA) falls on or before midnight of the fourteenth (14) consecutive calendar day from the scheduled start date of the first module, not including school-scheduled breaks (winter, spring, and summer breaks only) and any holidays published in the academic calendar in the catalog, will be assigned the status "Early Withdrawal" (EW). The determination date for "EW" will fall on the 14th absence consecutive calendar day from the student's LDA not including school-scheduled breaks (winter, spring, and summer breaks only) and any school-scheduled holidays, when the "EW" status will be automatically assigned by Electronic Student Database.

Note: Cancellations and Early Withdrawals will result in all charges being reversed with the exception of the registration fee which is non-refundable. The registration fee will be returned to all students who cancel their enrollment within three (3) business days from the date the enrollment agreement was signed at the following locations: Bakersfield, Fresno, Gardena, Riverside and Sacramento. In the event where the school cancels the program, any registration fees paid by the student will be refunded.

Published: December 1, 2019



Encino 5445 Balboa Blvd,Encino, CA 91316

(818) 756-1200 <u>www.uei.edu</u>

SCHOOL PERFORMANCE FACT SHEET CALENDAR YEARS 2017 & 2018

Business Office Administration - 36 Weeks

On-Time Completion Rates (Graduation Rates)

Includes data for the two calendar years prior to reporting.

Calendar Year	Number of Students Who Began the Program	Students Available for Graduation	Number of On- Time Graduates	On-Time Completion Rate
2017	58	58	18	31%
2018	49	49	26	53%

Student's Initials	:Date:	
Initial only after y	ou have had suffic	ient time to read and understand the information.

Students Completing Within 150% of the Published Program Length

Calendar Year	Number of Students Who Began the Program	Students Available for Graduation	150% Graduates	150% Completion Rate
2017	58	58	36	62%
2018	49	49	31	63%

Student's Initials:	Date:
Initial only after you have ha	ad sufficient time to read and understand the information.

Published: December 1, 2019

Page 1 of 7



Encino 5445 Balboa Blvd,Encino, CA 91316

(818) 756-1200 <u>www.uei.edu</u>

Job Placement Rates (includes data for the two calendar years prior to reporting)

Calendar Year	Number of Students Who Began Program	Number of Graduates	Graduates Available for Employment	Graduates Employed in the Field	Placement Rate % Employed in the Field
2017	58	40	39	19	49%
2018	49	32	32	25	78%

You may obtain from the institution a list of the employment positions determined to be in the field for which a student received education and training. A copy of such listing is available in the school catalog posted at http://www.uei.edu/

Gainfully Employed Categories (includes data for the two calendar years prior to reporting)

Part-Time vs. Full-Time Employment

	Graduates Employed in the Field 20-29 Hours Per Week		Total Graduates Employed in the Field
2017	4	15	19
2018	5	20	25

Single Position vs. Concurrent Aggregated Position

	the Field in a Single		Total Graduates Employed in the Field
2017	19	0	19
2018	25	0	25

Published: December 1, 2019 Page 2 of 7



(818) 756-1200 www.uei.edu

Self-Employed / Freelance Positions

Calendar Year	Graduates Employed who are Self-Employed or Working Freelance	Total Graduates Employed in the Field
2017	0	19
2018	0	25

Institutional Employment

Calendar Year	Graduates Employed in the Field who are Employed by the Institution, an Employer Owned by the Institution, or an Employer who Shares Ownership with the Institution.	Total Graduates Employed in the Field
2017	0	19
2018	0	25

Student's Initials:	Date:			
Initial only after vo	ou have had suffic	ient time to read ar	d understand	the information.

Self-Employed / Freelance Positions

This program may result in freelance or self-employment.

- The work available to graduates of this program is usually for freelance or self-employment.
- This type of work may not be consistent.
- The period of employment can range from one day to weeks to several months.
- Hours worked in a day or week may be more or less than the traditional 8 hour work day or 40 hour work week.
- You can expect to spend unpaid time expanding your networks, advertising, promoting your services, or honing your skills.
- Once graduates begin to work freelance or are self-employed, they will be asked to provide documentation that they are employed as such so that they may be counted as placed for our job placement records.
- Students initialing this disclosure understand that either a majority or all of this school's graduates are employed in this manner and understand what comprises this work style.

Student's Initials:	Date:	
Only initial after y	ou have had sufficient time	to read and understand the information.

Published: December 1, 2019 Page 3 of 7



(818) 756-1200 <u>www.uei.edu</u>

License Examination Passage Rates (includes data for the two calendar years prior to reporting)

Calendar Year	Number of Graduates in Calendar Year	Number of Graduates Taking Exam	Number Who Passed First Available Exam	Number Who Failed First Available Exam	Passage Rate
2017	40	0	0	0	0
2018	32	0	0	0	0

No state agency licensure examination is required for the employment of graduates of this program.

Salary and Wage Information (includes data for the two calendar years prior to reporting)

Annual salary and wages reported for graduates employed in the field.

Calendar Year	Graduates Available for Employment	Graduates Employed in Field	\$10,001- \$15,000	\$15,001- \$20,000	\$20,001- \$25,000	\$25,001- \$30,000	\$30,001- \$35,000	\$35,001- \$40,000	\$40,001- \$45,000	\$45,001- \$50,000	\$50,001- \$55,000	No Salary Information Reported
2017	39	19	0	3	5	8	2	1	0	0	0	0
2018	32	25	1	4	5	8	3	4	0	0	0	0

A list of sources used to substantiate salary disclosures is available from the school. The institution verifies graduate

employment and salary information through employer verifications or student attestations. Additionally, a student may obtain salary information by visiting the Bureau of Labor Statistics website at: https://www.bls.gov/

Student's Initials: ______ Date: ______
Initial only after you have had sufficient time to read and understand the information.

Cost of Educational Program

Total charges for the program for students completing on-time in 2017: \$19,900. Total charges may be higher for students that do not complete on-time.

Total charges for the program for students completing on-time in 2018: \$19,900. Total charges may be higher for students that do not complete on-time.

Student's Initials: ______ Date: ______
Initial only after you have had sufficient time to read and understand the information.

Published: December 1, 2019

Page 4 of 7



(818) 756-1200 www.uei.edu

Federal Student Loan Debt

Calendar Year(s)	Most recent three year cohort default rate, as reported by the United State Department of Education. ¹	The percentage of enrolled students in 2017/2018 receiving federal student loans to pay for this program.	The percentage of graduates in 2017/2018 who took out federal student loans to pay for this program.	The average amount of federal student loan debt of 2017/2018 graduates who took out federal student loans at this institution.
2017	14.3%	88%	88%	\$8,363
2018	11.6%	90%	88%	\$8,724

the percentage of this school's students who were me	federal student loans is called the Cohort Default Rate (CDR). It shows ore than 270 days (9 months) behind on their federal student loans within is the most recent CDR reported by the U.S. Department of Education.
Student's Initials:Date: Initial only after you have had sufficient time to	read and understand the information.
	Postsecondary Education. Regardless of any information you may have ing salaries, or license exam passage rates, this fact sheet contains the
	ct sheet that have not been satisfactorily answered by the institution may ary Education at 2535 Capitol Oaks Drive, Suite 400, Sacramento, CA er (888) 370-7589 or by fax (916) 263-1897.
Student Name - Print	_
Student Signature	Date
School Official	Date

Published: December 1, 2019 Page 5 of 7



(818) 756-1200 www.uei.edu

Definitions

- "Number of Students Who Began the Program" means the number of students who began a program who were scheduled to complete the program within 100% of the published program length within the reporting calendar year and excludes all students who cancelled during the cancellation period.
- "Students Available for Graduation" is the number of students who began the program minus the number of students who have died, been incarcerated, or been called to active military duty.
- "Number of On-time Graduates" is the number of students who completed the program within 100% of the published program length within the reporting calendar year.
- "On-time Completion Rate" is the number of on-time graduates divided by the number of students available for graduation.
- "150% Graduates" is the number of students who completed the program within 150% of the program length (includes on-time graduates).
- "150% Completion Rate" is the number of students who completed the program in the reported calendar year within 150% of the published program length, including on-time graduates, divided by the number of students available for graduation.
- "Graduates Available for Employment" means the number of graduates minus the number of graduates unavailable for employment.
- "Graduates Unavailable for Employment" means the graduates who, after graduation, die, become incarcerated, are
 called to active military duty, are international students that leave the United States or do not have a visa allowing
 employment in the United States, or are continuing their education in an accredited or bureau-approved
 postsecondary institution.
- "Graduates Employed in the Field" means graduates who beginning within six months after a student completes the
 applicable educational program are gainfully employed, whose employment has been reported, and for whom the
 institution has documented verification of employment. For occupations for which the state requires passing an
 examination, the six months period begins after the announcement of the examination results for the first examination
 available after a student completes an applicable educational program.
- "Placement Rate Employed in the Field" is calculated by dividing the number of graduates gainfully employed in the field by the number of graduates available for employment.
- "Number of Graduates Taking Exam" is the number of graduates who took the first available exam in the reported calendar year.
- "First Available Exam Date" is the date for the first available exam after a student completed a program.
- "Passage Rate" is calculated by dividing the number of graduates who passed the exam by the number of graduates who took the reported licensing exam.
- "Number Who Passed First Available Exam" is the number of graduates who took and passed the first available licensing exam after completing the program.
- "Salary" is as reported by graduate or graduate's employer.
- "No Salary Information Reported" is the number of graduates for whom, after making reasonable attempts, the school was not able to obtain salary information.

Published: December 1, 2019 Page 6 of 7



(818) 756-1200 www.uei.edu

STUDENT'S RIGHT TO CANCEL

California Education Code Section 94919 (d), provides that the student has the right to cancel and obtain a refund of charges paid (excluding the registration fee) through attendance at the first class session, or the seventh day after enrollment, whichever is later. In accordance with California Education Code Section 94919(d), the institution's policy is that all new and re-entry students have the right to cancel the enrollment agreement until midnight of the seventh (7) day from the scheduled start date of the first module not including holidays (but does include weekends and in-service days).

In accordance with California Education Code Section 94919(b), Students shall notify the school in writing of the cancellation of their enrollment agreement ("Notice of Cancellation"). If the Notice of Cancellation is received by mail, it is effective when deposited in the mail properly addressed with postage prepaid. A student may cancel the enrollment agreement in the event the school cancels the program. All monies paid (with the exception of the registration Fee), will be returned to the student within thirty (30) days after either the school receives the applicant's Notice of Cancellation; or if the school cancels this agreement as described below.

A cancellation determination will be made by the institution for new and re-entry students on or before midnight of the fourteenth (14) consecutive calendar day from the scheduled start date of the first module (for re-entry students, it is the first module in which the student is enrolled upon returning to school), not including school-scheduled holidays and schoolscheduled breaks (winter, spring, and summer breaks only) based on the following criteria:

- 1. Violation of the Student Code of Conduct.
- 2. Unable to obtain proof of high school graduation or equivalent.
- 3. Incomplete arrangements to fulfill financial obligations.

All new students whose Last Day of Attendance (LDA) falls on or before midnight of the fourteenth (14) consecutive calendar day from the scheduled start date of the first module, not including school-scheduled breaks (winter, spring, and summer breaks only) and any holidays published in the academic calendar in the catalog, will be assigned the status "Early Withdrawal" (EW). The determination date for "EW" will fall on the 14th absence consecutive calendar day from the student's LDA not including school-scheduled breaks (winter, spring, and summer breaks only) and any school-scheduled holidays, when the "EW" status will be automatically assigned by Electronic Student Database.

Note: Cancellations and Early Withdrawals will result in all charges being reversed with the exception of the registration fee which is non-refundable. The registration fee will be returned to all students who cancel their enrollment within three (3) business days from the date the enrollment agreement was signed at the following locations: Bakersfield, Fresno, Gardena, Riverside and Sacramento. In the event where the school cancels the program, any registration fees paid by the student will be refunded.

Published: December 1, 2019



(818) 756-1200 <u>www.uei.edu</u>

SCHOOL PERFORMANCE FACT SHEET CALENDAR YEARS 2017 & 2018

Computer Systems Technician - 34 Weeks

On-Time Completion Rates (Graduation Rates)

Includes data for the two calendar years prior to reporting.

Calendar Year	Number of Students Who Began the Program	Students Available for Graduation	Number of On- Time Graduates	On-Time Completion Rate
2017	54	54	25	46%
2018	46	45	29	64%

Student's Initials:	Date:	
Initial only after y	ou have had suffici	ent time to read and understand the information.

Students Completing Within 150% of the Published Program Length

Calendar Year	Number of Students Who Began the Program	Students Available for Graduation	150% Graduates	150% Completion Rate
2017	54	54	41	75%
2018	46	45	32	71%

Student's Initials:	Date:
Initial only after you have ha	ad sufficient time to read and understand the information.

Published: December 1, 2019 Page 1 of 7



(818) 756-1200 <u>www.uei.edu</u>

Job Placement Rates (includes data for the two calendar years prior to reporting)

Calendar Year	Number of Students Who Began Program	Number of Graduates	Graduates Available for Employment	Graduates Employed in the Field	Placement Rate % Employed in the Field
2017	54	43	42	30	71%
2018	46	32	32	20	62%

You may obtain from the institution a list of the employment positions determined to be in the field for which a student received education and training. A copy of such listing is available in the school catalog posted at http://www.uei.edu/

Gainfully Employed Categories (includes data for the two calendar years prior to reporting)

Part-Time vs. Full-Time Employment

	Graduates Employed in the Field 20-29 Hours Per Week		Total Graduates Employed in the Field
2017	11	19	30
2018	3	17	20

Single Position vs. Concurrent Aggregated Position

	the Field in a Single		Total Graduates Employed in the Field
2017	30	0	30
2018	20	0	20

Published: December 1, 2019 Page 2 of 7



(818) 756-1200 www.uei.edu

Self-Employed / Freelance Positions

Calendar Year	Graduates Employed who are Self-Employed or Working Freelance	Total Graduates Employed in the Field
2017	0	30
2018	0	20

Institutional Employment

Calendar Year	Graduates Employed in the Field who are Employed by the Institution, an Employer Owned by the Institution, or an Employer who Shares Ownership with the Institution.	Total Graduates Employed in the Field
2017	0	30
2018	0	20

Student's Initials:	Date:		
Initial only after yo	ou have had sufficient tir	ne to read and un	nderstand the information.

Self-Employed / Freelance Positions

This program may result in freelance or self-employment.

- The work available to graduates of this program is usually for freelance or self-employment.
- This type of work may not be consistent.
- The period of employment can range from one day to weeks to several months.
- Hours worked in a day or week may be more or less than the traditional 8 hour work day or 40 hour work week.
- You can expect to spend unpaid time expanding your networks, advertising, promoting your services, or honing your skills.
- Once graduates begin to work freelance or are self-employed, they will be asked to provide documentation that they are employed as such so that they may be counted as placed for our job placement records.
- Students initialing this disclosure understand that either a majority or all of this school's graduates are employed in this manner and understand what comprises this work style.

Student's Initials:	Date:	
Only initial after ve	nu have had suff	icient time to read and understand the information

Published: December 1, 2019 Page 3 of 7



(818) 756-1200 <u>www.uei.edu</u>

License Examination Passage Rates (includes data for the two calendar years prior to reporting)

Calendar Year	Number of Graduates in Calendar Year	Number of Graduates Taking Exam	Number Who Passed First Available Exam	Number Who Failed First Available Exam	Passage Rate
2017	43	0	0	0	0
2018	32	0	0	0	0

No state agency licensure examination is required for the employment of graduates of this program.

Salary and Wage Information (includes data for the two calendar years prior to reporting)

Annual salary and wages reported for graduates employed in the field.

Calendar Year	Graduates Available for Employment	Graduates Employed in Field	\$10,001- \$15,000	\$15,001- \$20,000	\$20,001- \$25,000	\$25,001- \$30,000	\$30,001- \$35,000	,			\$55,000	No Salary Information Reported
2017	42	30	6	5	4	11	0	2	2	0	0	0
2018	32	20	0	1	5	10	4	0	0	0	0	0

A list of sources used to substantiate salary disclosures is available from the school. The institution verifies graduate

employment and salary information through employer verifications or student attestations. Additionally, a student may obta salary information by visiting the Bureau of Labor Statistics website at: https://www.bls.gov/
Student's Initials:Date:
Cost of Educational Program
Total charges for the program for students completing on-time in 2017: \$19,900. Total charges may be higher for students that do not complete on-time.
Total charges for the program for students completing on-time in 2018: \$19,900. Total charges may be higher for students that do not complete on-time.
Student's Initials:Date: Initial only after you have had sufficient time to read and understand the information.

Published: December 1, 2019

Page 4 of 7



(818) 756-1200 <u>www.uei.edu</u>

Federal Student Loan Debt

Calendar Year(s)	Most recent three year cohort default rate, as reported by the United State Department of Education. ¹	The percentage of enrolled students in 2017/2018 receiving federal student loans to pay for this program.	The percentage of graduates in 2017/2018 who took out federal student loans to pay for this program.	The average amount of federal student loan debt of 2017/2018 graduates who took out federal student loans at this institution.
2017	14.3%	93%	93%	\$8,363
2018	11.6%	89%	94%	\$8,724

the percentage of this school's students who were mo	tederal student loans is called the Cohort Default Rate (CDR). It shows ore than 270 days (9 months) behind on their federal student loans within is the most recent CDR reported by the U.S. Department of Education.
Student's Initials:Date: Initial only after you have had sufficient time to	read and understand the information.
	Postsecondary Education. Regardless of any information you may have ng salaries, or license exam passage rates, this fact sheet contains the
, ,	ct sheet that have not been satisfactorily answered by the institution may ry Education at 2535 Capitol Oaks Drive, Suite 400, Sacramento, CA er (888) 370-7589 or by fax (916) 263-1897.
Student Name - Print	_
Student Signature	Date
School Official	Date



(818) 756-1200 www.uei.edu

Definitions

- "Number of Students Who Began the Program" means the number of students who began a program who were scheduled to complete the program within 100% of the published program length within the reporting calendar year and excludes all students who cancelled during the cancellation period.
- "Students Available for Graduation" is the number of students who began the program minus the number of students who have died, been incarcerated, or been called to active military duty.
- "Number of On-time Graduates" is the number of students who completed the program within 100% of the published program length within the reporting calendar year.
- "On-time Completion Rate" is the number of on-time graduates divided by the number of students available for graduation.
- "150% Graduates" is the number of students who completed the program within 150% of the program length (includes on-time graduates).
- "150% Completion Rate" is the number of students who completed the program in the reported calendar year within 150% of the published program length, including on-time graduates, divided by the number of students available for graduation.
- "Graduates Available for Employment" means the number of graduates minus the number of graduates unavailable for employment.
- "Graduates Unavailable for Employment" means the graduates who, after graduation, die, become incarcerated, are
 called to active military duty, are international students that leave the United States or do not have a visa allowing
 employment in the United States, or are continuing their education in an accredited or bureau-approved
 postsecondary institution.
- "Graduates Employed in the Field" means graduates who beginning within six months after a student completes the
 applicable educational program are gainfully employed, whose employment has been reported, and for whom the
 institution has documented verification of employment. For occupations for which the state requires passing an
 examination, the six months period begins after the announcement of the examination results for the first examination
 available after a student completes an applicable educational program.
- "Placement Rate Employed in the Field" is calculated by dividing the number of graduates gainfully employed in the field by the number of graduates available for employment.
- "Number of Graduates Taking Exam" is the number of graduates who took the first available exam in the reported calendar year.
- "First Available Exam Date" is the date for the first available exam after a student completed a program.
- "Passage Rate" is calculated by dividing the number of graduates who passed the exam by the number of graduates who took the reported licensing exam.
- "Number Who Passed First Available Exam" is the number of graduates who took and passed the first available licensing exam after completing the program.
- "Salary" is as reported by graduate or graduate's employer.
- "No Salary Information Reported" is the number of graduates for whom, after making reasonable attempts, the school was not able to obtain salary information.

Published: December 1, 2019 Page 6 of 7



(818) 756-1200 www.uei.edu

STUDENT'S RIGHT TO CANCEL

California Education Code Section 94919 (d), provides that the student has the right to cancel and obtain a refund of charges paid (excluding the registration fee) through attendance at the first class session, or the seventh day after enrollment, whichever is later. In accordance with California Education Code Section 94919(d), the institution's policy is that all new and re-entry students have the right to cancel the enrollment agreement until midnight of the seventh (7) day from the scheduled start date of the first module not including holidays (but does include weekends and in-service days).

In accordance with California Education Code Section 94919(b), Students shall notify the school in writing of the cancellation of their enrollment agreement ("Notice of Cancellation"). If the Notice of Cancellation is received by mail, it is effective when deposited in the mail properly addressed with postage prepaid. A student may cancel the enrollment agreement in the event the school cancels the program. All monies paid (with the exception of the registration Fee), will be returned to the student within thirty (30) days after either the school receives the applicant's Notice of Cancellation; or if the school cancels this agreement as described below.

A cancellation determination will be made by the institution for new and re-entry students on or before midnight of the fourteenth (14) consecutive calendar day from the scheduled start date of the first module (for re-entry students, it is the first module in which the student is enrolled upon returning to school), not including school-scheduled holidays and schoolscheduled breaks (winter, spring, and summer breaks only) based on the following criteria:

- 1. Violation of the Student Code of Conduct.
- 2. Unable to obtain proof of high school graduation or equivalent.
- 3. Incomplete arrangements to fulfill financial obligations.

All new students whose Last Day of Attendance (LDA) falls on or before midnight of the fourteenth (14) consecutive calendar day from the scheduled start date of the first module, not including school-scheduled breaks (winter, spring, and summer breaks only) and any holidays published in the academic calendar in the catalog, will be assigned the status "Early Withdrawal" (EW). The determination date for "EW" will fall on the 14th absence consecutive calendar day from the student's LDA not including school-scheduled breaks (winter, spring, and summer breaks only) and any school-scheduled holidays, when the "EW" status will be automatically assigned by Electronic Student Database.

Note: Cancellations and Early Withdrawals will result in all charges being reversed with the exception of the registration fee which is non-refundable. The registration fee will be returned to all students who cancel their enrollment within three (3) business days from the date the enrollment agreement was signed at the following locations: Bakersfield, Fresno, Gardena, Riverside and Sacramento. In the event where the school cancels the program, any registration fees paid by the student will be refunded.

Published: December 1, 2019



(818) 756-1200 <u>www.uei.edu</u>

SCHOOL PERFORMANCE FACT SHEET CALENDAR YEARS 2017 & 2018

Criminal Justice - 36 Weeks

On-Time Completion Rates (Graduation Rates)

Includes data for the two calendar years prior to reporting.

Calendar Year	Number of Students Who Began the Program	Students Available for Graduation	Number of On- Time Graduates	On-Time Completion Rate
2017	28	28	3	10%
2018	34	34	3	8.%

Student's Initials	:Date:		
Initial only after y	ou have had suffic	ient time to read and understand the info	ormation.

Students Completing Within 150% of the Published Program Length

Calendar Year	Number of Students Who Began the Program	Students Available for Graduation	150% Graduates	150% Completion Rate
2017	28	28	20	71%
2018	34	34	26	76%

Student's Initials:	Date:
Initial only after you have ha	ad sufficient time to read and understand the information.

Published: December 1, 2019 Page 1 of 7



(818) 756-1200 <u>www.uei.edu</u>

Job Placement Rates (includes data for the two calendar years prior to reporting)

Calendar Year	Number of Students Who Began Program	Number of Graduates	Graduates Available for Employment	Graduates Employed in the Field	Placement Rate % Employed in the Field
2017	28	20	20	15	75%
2018	34	26	26	14	53%

You may obtain from the institution a list of the employment positions determined to be in the field for which a student received education and training. A copy of such listing is available in the school catalog posted at http://www.uei.edu/

Gainfully Employed Categories (includes data for the two calendar years prior to reporting)

Part-Time vs. Full-Time Employment

	Graduates Employed in the Field 20-29 Hours Per Week		Total Graduates Employed in the Field
2017	4	11	15
2018	0	14	14

Single Position vs. Concurrent Aggregated Position

	the Field in a Single	· •	Total Graduates Employed in the Field
2017	15	0	15
2018	14	0	14

Published: December 1, 2019 Page 2 of 7



(818) 756-1200 www.uei.edu

<u>Self-Employed / Freelance Positions</u>

Calendar Year	Graduates Employed who are Self-Employed or Working Freelance	Total Graduates Employed in the Field
2017	0	15
2018	0	14

Institutional Employment

Calendar Year	Graduates Employed in the Field who are Employed by the Institution, an Employer Owned by the Institution, or an Employer who Shares Ownership with the Institution.	Total Graduates Employed in the Field
2017	0	15
2018	0	14

Student's Initia	ls:Date: _			
Initial only after	you have had suff	cient time to read and	l understand	the information.

Self-Employed / Freelance Positions

This program may result in freelance or self-employment.

- The work available to graduates of this program is usually for freelance or self-employment.
- This type of work may not be consistent.
- The period of employment can range from one day to weeks to several months.
- Hours worked in a day or week may be more or less than the traditional 8 hour work day or 40 hour work week.
- You can expect to spend unpaid time expanding your networks, advertising, promoting your services, or honing your skills.
- Once graduates begin to work freelance or are self-employed, they will be asked to provide documentation that they
 are employed as such so that they may be counted as placed for our job placement records.
- Students initialing this disclosure understand that either a majority or all of this school's graduates are employed in this manner and understand what comprises this work style.

Student's Initials:	Date:	
Only initial after y	ou have had sufficient time	to read and understand the information.

Published: December 1, 2019 Page 3 of 7



(818) 756-1200 www.uei.edu

License Examination Passage Rates (includes data for the two calendar years prior to reporting)

Calendar Year	Number of Graduates in Calendar Year	Number of Graduates Taking Exam	Number Who Passed First Available Exam	Number Who Failed First Available Exam	Passage Rate
2017	20	0	0	0	0
2018	26	0	0	0	0

No state agency licensure examination is required for the employment of graduates of this program.

Salary and Wage Information (includes data for the two calendar years prior to reporting)

Annual salary and wages reported for graduates employed in the field.

Calendar Year	Graduates Available for Employment	Graduates Employed in Field	1 - 7	\$15,001- \$20,000	\$20,001- \$25,000	, -,	,	\$35,001- \$40,000	\$40,001- \$45,000	\$45,001- \$50,000	\$55,000	No Salary Information Reported
2017	20	15	2	2	3	7	1	0	0	0	0	0
2018	26	14	0	0	3	10	1	0	0	0	0	0

A list of sources used to substantiate salary disclosures is available from the school. The institution verifies graduate

employment and salary information through employer verifications or student attestations. Additionally, a student may obtain salary information by visiting the Bureau of Labor Statistics website at: https://www.bls.gov/

Student's Initials: ______ Date: ______
Initial only after you have had sufficient time to read and understand the information.

Cost of Educational Program

Total charges for the program for students completing on-time in 2017: \$19,900. Total charges may be higher for students that do not complete on-time.

Total charges for the program for students completing on-time in 2018: \$19,900. Total charges may be higher for students that do not complete on-time.

Student's Initials: ______ Date: ______
Initial only after you have had sufficient time to read and understand the information.

Published: December 1, 2019

Page 4 of 7



(818) 756-1200 www.uei.edu

Federal Student Loan Debt

Calendar Year(s)	Most recent three year cohort default rate, as reported by the United State Department of Education. ¹	The percentage of enrolled students in 2017/2018 receiving federal student loans to pay for this program.	The percentage of graduates in 2017/2018 who took out federal student loans to pay for this program.	The average amount of federal student loan debt of 2017/2018 graduates who took out federal student loans at this institution.
2017	14.3%	93%	95%	\$8,363
2018	11.6%	97%	96%	\$8,724

the percentage of this school's students who were mo	ore than 270 days (9 months) behind on their federal student loans within is the most recent CDR reported by the U.S. Department of Education.
Student's Initials:Date: Initial only after you have had sufficient time to	read and understand the information.
	Postsecondary Education. Regardless of any information you may have ng salaries, or license exam passage rates, this fact sheet contains the
	ct sheet that have not been satisfactorily answered by the institution may ary Education at 2535 Capitol Oaks Drive, Suite 400, Sacramento, CA er (888) 370-7589 or by fax (916) 263-1897.
Student Name - Print	_
Student Signature	Date
School Official	Date

Published: December 1, 2019 Page 5 of 7



(818) 756-1200 www.uei.edu

Definitions

- "Number of Students Who Began the Program" means the number of students who began a program who were scheduled to complete the program within 100% of the published program length within the reporting calendar year and excludes all students who cancelled during the cancellation period.
- "Students Available for Graduation" is the number of students who began the program minus the number of students who have died, been incarcerated, or been called to active military duty.
- "Number of On-time Graduates" is the number of students who completed the program within 100% of the published program length within the reporting calendar year.
- "On-time Completion Rate" is the number of on-time graduates divided by the number of students available for graduation.
- "150% Graduates" is the number of students who completed the program within 150% of the program length (includes on-time graduates).
- "150% Completion Rate" is the number of students who completed the program in the reported calendar year within 150% of the published program length, including on-time graduates, divided by the number of students available for graduation.
- "Graduates Available for Employment" means the number of graduates minus the number of graduates unavailable for employment.
- "Graduates Unavailable for Employment" means the graduates who, after graduation, die, become incarcerated, are
 called to active military duty, are international students that leave the United States or do not have a visa allowing
 employment in the United States, or are continuing their education in an accredited or bureau-approved
 postsecondary institution.
- "Graduates Employed in the Field" means graduates who beginning within six months after a student completes the
 applicable educational program are gainfully employed, whose employment has been reported, and for whom the
 institution has documented verification of employment. For occupations for which the state requires passing an
 examination, the six months period begins after the announcement of the examination results for the first examination
 available after a student completes an applicable educational program.
- "Placement Rate Employed in the Field" is calculated by dividing the number of graduates gainfully employed in the field by the number of graduates available for employment.
- "Number of Graduates Taking Exam" is the number of graduates who took the first available exam in the reported calendar year.
- "First Available Exam Date" is the date for the first available exam after a student completed a program.
- "Passage Rate" is calculated by dividing the number of graduates who passed the exam by the number of graduates who took the reported licensing exam.
- "Number Who Passed First Available Exam" is the number of graduates who took and passed the first available licensing exam after completing the program.
- "Salary" is as reported by graduate or graduate's employer.
- "No Salary Information Reported" is the number of graduates for whom, after making reasonable attempts, the school was not able to obtain salary information.

Published: December 1, 2019 Page 6 of 7



(818) 756-1200 www.uei.edu

STUDENT'S RIGHT TO CANCEL

California Education Code Section 94919 (d), provides that the student has the right to cancel and obtain a refund of charges paid (excluding the registration fee) through attendance at the first class session, or the seventh day after enrollment, whichever is later. In accordance with California Education Code Section 94919(d), the institution's policy is that all new and re-entry students have the right to cancel the enrollment agreement until midnight of the seventh (7) day from the scheduled start date of the first module not including holidays (but does include weekends and in-service days).

In accordance with California Education Code Section 94919(b), Students shall notify the school in writing of the cancellation of their enrollment agreement ("Notice of Cancellation"). If the Notice of Cancellation is received by mail, it is effective when deposited in the mail properly addressed with postage prepaid. A student may cancel the enrollment agreement in the event the school cancels the program. All monies paid (with the exception of the registration Fee), will be returned to the student within thirty (30) days after either the school receives the applicant's Notice of Cancellation; or if the school cancels this agreement as described below.

A cancellation determination will be made by the institution for new and re-entry students on or before midnight of the fourteenth (14) consecutive calendar day from the scheduled start date of the first module (for re-entry students, it is the first module in which the student is enrolled upon returning to school), not including school-scheduled holidays and schoolscheduled breaks (winter, spring, and summer breaks only) based on the following criteria:

- 1. Violation of the Student Code of Conduct.
- 2. Unable to obtain proof of high school graduation or equivalent.
- 3. Incomplete arrangements to fulfill financial obligations.

All new students whose Last Day of Attendance (LDA) falls on or before midnight of the fourteenth (14) consecutive calendar day from the scheduled start date of the first module, not including school-scheduled breaks (winter, spring, and summer breaks only) and any holidays published in the academic calendar in the catalog, will be assigned the status "Early Withdrawal" (EW). The determination date for "EW" will fall on the 14th absence consecutive calendar day from the student's LDA not including school-scheduled breaks (winter, spring, and summer breaks only) and any school-scheduled holidays, when the "EW" status will be automatically assigned by Electronic Student Database.

Note: Cancellations and Early Withdrawals will result in all charges being reversed with the exception of the registration fee which is non-refundable. The registration fee will be returned to all students who cancel their enrollment within three (3) business days from the date the enrollment agreement was signed at the following locations: Bakersfield, Fresno, Gardena, Riverside and Sacramento. In the event where the school cancels the program, any registration fees paid by the student will be refunded.

Published: December 1, 2019



(818) 756-1200 www.uei.edu

SCHOOL PERFORMANCE FACT SHEET CALENDAR YEARS 2017 & 2018

Dental Assistant - 34 Weeks

On-Time Completion Rates (Graduation Rates)

Includes data for the two calendar years prior to reporting.

Calendar Year	Number of Students Who Began the Program	Students Available for Graduation	Number of On- Time Graduates	On-Time Completion Rate
2017	104	102	26	25%
2018	79	78	30	38%

Student's Initials	:Date:		
Initial only after y	ou have had suffici	ent time to read and understand the in	formation.

Students Completing Within 150% of the Published Program Length

Calendar Year	Number of Students Who Began the Program	Students Available for Graduation	150% Graduates	150% Completion Rate
2017	104	102	67	65%
2018	79	78	52	66%

Student's Initials:	Date:
Initial only after you have ha	ad sufficient time to read and understand the information.

Published: December 1, 2019

Page 1 of 7



(818) 756-1200 <u>www.uei.edu</u>

Job Placement Rates (includes data for the two calendar years prior to reporting)

Calendar Year	Number of Students Who Began Program	Number of Graduates	Graduates Available for Employment	Graduates Employed in the Field	Placement Rate % Employed in the Field
2017	104	72	72	54	75%
2018	79	54	54	43	79%

You may obtain from the institution a list of the employment positions determined to be in the field for which a student received education and training. A copy of such listing is available in the school catalog posted at http://www.uei.edu/

Gainfully Employed Categories (includes data for the two calendar years prior to reporting)

Part-Time vs. Full-Time Employment

	Graduates Employed in the Field 20-29 Hours Per Week		Total Graduates Employed in the Field
2017	22	32	54
2018	7	36	43

Single Position vs. Concurrent Aggregated Position

	the Field in a Single		Total Graduates Employed in the Field
2017	54	0	54
2018	43	0	43

Published: December 1, 2019 Page 2 of 7



(818) 756-1200 www.uei.edu

<u>Self-Employed / Freelance Positions</u>

Calendar Year	Graduates Employed who are Self-Employed or Working Freelance	Total Graduates Employed in the Field
2017	0	54
2018	0	43

Institutional Employment

Calendar Year	Graduates Employed in the Field who are Employed by the Institution, an Employer Owned by the Institution, or an Employer who Shares Ownership with the Institution.	Total Graduates Employed in the Field
2017	0	54
2018	0	43

Student's Initials:	Date:		_	
Initial only after yo	ou have had sufficier	nt time to read	and understand	the information.

Self-Employed / Freelance Positions

This program may result in freelance or self-employment.

- The work available to graduates of this program is usually for freelance or self-employment.
- This type of work may not be consistent.
- The period of employment can range from one day to weeks to several months.
- Hours worked in a day or week may be more or less than the traditional 8 hour work day or 40 hour work week.
- You can expect to spend unpaid time expanding your networks, advertising, promoting your services, or honing your skills.
- Once graduates begin to work freelance or are self-employed, they will be asked to provide documentation that they are employed as such so that they may be counted as placed for our job placement records.
- Students initialing this disclosure understand that either a majority or all of this school's graduates are employed in this manner and understand what comprises this work style.

Student's Initials:	Date:	
Only initial after ve	nu have had suff	icient time to read and understand the information

Published: December 1, 2019 Page 3 of 7



(818) 756-1200 <u>www.uei.edu</u>

License Examination Passage Rates (includes data for the two calendar years prior to reporting)

Calendar Year	Number of Graduates in Calendar Year	Number of Graduates Taking Exam	Number Who Passed First Available Exam	Number Who Failed First Available Exam	Passage Rate
2017	72	0	0	0	0
2018	54	0	0	0	0

No state agency licensure examination is required for the employment of graduates of this program.

Salary and Wage Information (includes data for the two calendar years prior to reporting)

Annual salary and wages reported for graduates employed in the field.

Calendar Year	Graduates Available for Employment	Graduates Employed in Field	\$10,001- \$15,000	\$15,001- \$20,000	\$20,001- \$25,000	, -,	,	\$35,001- \$40,000		\$45,001- \$50,000	\$55,000	No Salary Information Reported
2017	72	54	5	16	14	18	0	0	0	0	0	1
2018	54	43	0	6	2	30	4	1	0	0	0	0

A list of sources used to substantiate salary disclosures is available from the school. The institution verifies graduate

employment and salary information through employer verifications or student attestations. Additionally, a student may obtain salary information by visiting the Bureau of Labor Statistics website at: https://www.bls.gov/

Student's Initials: ______ Date: ______
Initial only after you have had sufficient time to read and understand the information.

Cost of Educational Program

Total charges for the program for students completing on-time in 2017: \$19,900. Total charges may be higher for students that do not complete on-time.

Total charges for the program for students completing on-time in 2018: \$19,900. Total charges may be higher for students that do not complete on-time.

Student's Initials: ______ Date: ______
Initial only after you have had sufficient time to read and understand the information.

Published: December 1, 2019

Page 4 of 7



(818) 756-1200 <u>www.uei.edu</u>

Federal Student Loan Debt

Calendar Year(s)	Most recent three year cohort default rate, as reported by the United State Department of Education. ¹	The percentage of enrolled students in 2017/2018 receiving federal student loans to pay for this program.	The percentage of graduates in 2017/2018 who took out federal student loans to pay for this program.	The average amount of federal student loan debt of 2017/2018 graduates who took out federal student loans at this institution.
2017	14.3%	93%	100%	\$8,363
2018	11.6%	99%	100%	\$8,724

the percentage of this school's students who were mo	tederal student loans is called the Cohort Default Rate (CDR). It shows ore than 270 days (9 months) behind on their federal student loans within is the most recent CDR reported by the U.S. Department of Education.
Student's Initials:Date: Initial only after you have had sufficient time to	read and understand the information.
	Postsecondary Education. Regardless of any information you may have ng salaries, or license exam passage rates, this fact sheet contains the
, ,	ct sheet that have not been satisfactorily answered by the institution may ry Education at 2535 Capitol Oaks Drive, Suite 400, Sacramento, CA er (888) 370-7589 or by fax (916) 263-1897.
Student Name - Print	_
Student Signature	Date
School Official	Date



(818) 756-1200 www.uei.edu

Definitions

- "Number of Students Who Began the Program" means the number of students who began a program who were scheduled to complete the program within 100% of the published program length within the reporting calendar year and excludes all students who cancelled during the cancellation period.
- "Students Available for Graduation" is the number of students who began the program minus the number of students who have died, been incarcerated, or been called to active military duty.
- "Number of On-time Graduates" is the number of students who completed the program within 100% of the published program length within the reporting calendar year.
- "On-time Completion Rate" is the number of on-time graduates divided by the number of students available for graduation.
- "150% Graduates" is the number of students who completed the program within 150% of the program length (includes on-time graduates).
- "150% Completion Rate" is the number of students who completed the program in the reported calendar year within 150% of the published program length, including on-time graduates, divided by the number of students available for graduation.
- "Graduates Available for Employment" means the number of graduates minus the number of graduates unavailable for employment.
- "Graduates Unavailable for Employment" means the graduates who, after graduation, die, become incarcerated, are
 called to active military duty, are international students that leave the United States or do not have a visa allowing
 employment in the United States, or are continuing their education in an accredited or bureau-approved
 postsecondary institution.
- "Graduates Employed in the Field" means graduates who beginning within six months after a student completes the
 applicable educational program are gainfully employed, whose employment has been reported, and for whom the
 institution has documented verification of employment. For occupations for which the state requires passing an
 examination, the six months period begins after the announcement of the examination results for the first examination
 available after a student completes an applicable educational program.
- "Placement Rate Employed in the Field" is calculated by dividing the number of graduates gainfully employed in the field by the number of graduates available for employment.
- "Number of Graduates Taking Exam" is the number of graduates who took the first available exam in the reported calendar year.
- "First Available Exam Date" is the date for the first available exam after a student completed a program.
- "Passage Rate" is calculated by dividing the number of graduates who passed the exam by the number of graduates who took the reported licensing exam.
- "Number Who Passed First Available Exam" is the number of graduates who took and passed the first available licensing exam after completing the program.
- "Salary" is as reported by graduate or graduate's employer.
- "No Salary Information Reported" is the number of graduates for whom, after making reasonable attempts, the school was not able to obtain salary information.

Published: December 1, 2019 Page 6 of 7



(818) 756-1200 www.uei.edu

STUDENT'S RIGHT TO CANCEL

California Education Code Section 94919 (d), provides that the student has the right to cancel and obtain a refund of charges paid (excluding the registration fee) through attendance at the first class session, or the seventh day after enrollment, whichever is later. In accordance with California Education Code Section 94919(d), the institution's policy is that all new and re-entry students have the right to cancel the enrollment agreement until midnight of the seventh (7) day from the scheduled start date of the first module not including holidays (but does include weekends and in-service days).

In accordance with California Education Code Section 94919(b), Students shall notify the school in writing of the cancellation of their enrollment agreement ("Notice of Cancellation"). If the Notice of Cancellation is received by mail, it is effective when deposited in the mail properly addressed with postage prepaid. A student may cancel the enrollment agreement in the event the school cancels the program. All monies paid (with the exception of the registration Fee), will be returned to the student within thirty (30) days after either the school receives the applicant's Notice of Cancellation; or if the school cancels this agreement as described below.

A cancellation determination will be made by the institution for new and re-entry students on or before midnight of the fourteenth (14) consecutive calendar day from the scheduled start date of the first module (for re-entry students, it is the first module in which the student is enrolled upon returning to school), not including school-scheduled holidays and schoolscheduled breaks (winter, spring, and summer breaks only) based on the following criteria:

- 1. Violation of the Student Code of Conduct.
- 2. Unable to obtain proof of high school graduation or equivalent.
- 3. Incomplete arrangements to fulfill financial obligations.

All new students whose Last Day of Attendance (LDA) falls on or before midnight of the fourteenth (14) consecutive calendar day from the scheduled start date of the first module, not including school-scheduled breaks (winter, spring, and summer breaks only) and any holidays published in the academic calendar in the catalog, will be assigned the status "Early Withdrawal" (EW). The determination date for "EW" will fall on the 14th absence consecutive calendar day from the student's LDA not including school-scheduled breaks (winter, spring, and summer breaks only) and any school-scheduled holidays, when the "EW" status will be automatically assigned by Electronic Student Database.

Note: Cancellations and Early Withdrawals will result in all charges being reversed with the exception of the registration fee which is non-refundable. The registration fee will be returned to all students who cancel their enrollment within three (3) business days from the date the enrollment agreement was signed at the following locations: Bakersfield, Fresno, Gardena, Riverside and Sacramento. In the event where the school cancels the program, any registration fees paid by the student will be refunded.

Published: December 1, 2019



(818) 756-1200 <u>www.uei.edu</u>

SCHOOL PERFORMANCE FACT SHEET CALENDAR YEARS 2017 & 2018

Heating Ventilation and Air Conditioning - 36 Weeks

On-Time Completion Rates (Graduation Rates)

Includes data for the two calendar years prior to reporting.

Calendar Year	Number of Students Who Began the Program	Students Available for Graduation	Number of On- Time Graduates	On-Time Completion Rate
2017	29	28	0	0%
2018	46	46	18	39%

Student's Initials	:Date:	
Initial only after y	ou have had suffic	eient time to read and understand the information

Students Completing Within 150% of the Published Program Length

Calendar Year	Number of Students Who Began the Program	Students Available for Graduation	150% Graduates	150% Completion Rate
2017	29	28	13	46%
2018	46	46	30	65%

Student's Initials:	_Date:
Initial only after you have ha	ad sufficient time to read and understand the information.

Published: December 1, 2019

Page 1 of 7



(818) 756-1200 <u>www.uei.edu</u>

Job Placement Rates (includes data for the two calendar years prior to reporting)

Calendar Year	Number of Students Who Began Program	Number of Graduates	Graduates Available for Employment	Graduates Employed in the Field	Placement Rate % Employed in the Field
2017	29	14	14	8	57%
2018	46	31	31	20	64%

You may obtain from the institution a list of the employment positions determined to be in the field for which a student received education and training. A copy of such listing is available in the school catalog posted at http://www.uei.edu/

Gainfully Employed Categories (includes data for the two calendar years prior to reporting)

Part-Time vs. Full-Time Employment

	Graduates Employed in the Field 20-29 Hours Per Week		Total Graduates Employed in the Field
2017	0	8	8
2018	2	18	20

Single Position vs. Concurrent Aggregated Position

	the Field in a Single		Total Graduates Employed in the Field
2017	8	0	8
2018	20	0	20

Published: December 1, 2019 Page 2 of 7



(818) 756-1200 www.uei.edu

<u>Self-Employed / Freelance Positions</u>

Calendar Year	Graduates Employed who are Self-Employed or Working Freelance	Total Graduates Employed in the Field
2017	0	8
2018	0	20

Institutional Employment

Calendar Year	Graduates Employed in the Field who are Employed by the Institution, an Employer Owned by the Institution, or an Employer who Shares Ownership with the Institution.	Total Graduates Employed in the Field
2017	0	8
2018	0	20

Student's Initia	ls:Date: _			
Initial only after	you have had suff	cient time to read and	l understand	the information.

Self-Employed / Freelance Positions

This program may result in freelance or self-employment.

- The work available to graduates of this program is usually for freelance or self-employment.
- This type of work may not be consistent.
- The period of employment can range from one day to weeks to several months.
- Hours worked in a day or week may be more or less than the traditional 8 hour work day or 40 hour work week.
- You can expect to spend unpaid time expanding your networks, advertising, promoting your services, or honing your skills.
- Once graduates begin to work freelance or are self-employed, they will be asked to provide documentation that they are employed as such so that they may be counted as placed for our job placement records.
- Students initialing this disclosure understand that either a majority or all of this school's graduates are employed in this manner and understand what comprises this work style.

Student's Initials	:Date:	
Only initial after y	ou have had sufficient time	e to read and understand the information.

Published: December 1, 2019 Page 3 of 7



(818) 756-1200 <u>www.uei.edu</u>

License Examination Passage Rates (includes data for the two calendar years prior to reporting)

Calendar Year	Number of Graduates in Calendar Year	Number of Graduates Taking Exam	Number Who Passed First Available Exam	Number Who Failed First Available Exam	Passage Rate
2017	14	0	0	0	0
2018	31	0	0	0	0

No state agency licensure examination is required for the employment of graduates of this program.

Salary and Wage Information (includes data for the two calendar years prior to reporting)

Annual salary and wages reported for graduates employed in the field.

Calendar Year	Graduates Available for Employment	Graduates Employed in Field	\$10,001- \$15,000	\$15,001- \$20,000	\$20,001- \$25,000	\$25,001- \$30,000	,	,	, .,	\$45,001- \$50,000	\$55,000	No Salary Information Reported
2017	14	8	0	0	2	0	2	3	0	1	0	0
2018	31	20	0	1	1	9	6	1	1	1	0	0

A list of sources used to substantiate salary disclosures is available from the school. The institution verifies graduate

employment and salary information through employer verifications or student attestations. Additionally, a student may obtain salary information by visiting the Bureau of Labor Statistics website at: https://www.bls.gov/
Student's Initials: Date: Initial only after you have had sufficient time to read and understand the information.
Cost of Educational Program
Total charges for the program for students completing on-time in 2017: \$19,900. Total charges may be higher for students that do not complete on-time.
Total charges for the program for students completing on-time in 2018: \$19,900. Total charges may be higher for students that do not complete on-time.
Student's Initials:Date: Initial only after you have had sufficient time to read and understand the information.

Published: December 1, 2019 Page 4 of 7



(818) 756-1200 www.uei.edu

Federal Student Loan Debt

Calendar Year(s)	Most recent three year cohort default rate, as reported by the United State Department of Education. ¹	The percentage of enrolled students in 2017/2018 receiving federal student loans to pay for this program.	The percentage of graduates in 2017/2018 who took out federal student loans to pay for this program.	The average amount of federal student loan debt of 2017/2018 graduates who took out federal student loans at this institution.
2017	14.3%	97%	95%	\$8,363
2018	11.6%	80%	84%	\$8,724

the percentage of this school's students who were m	rederal student loans is called the Conort Default Rate (CDR). It snows nore than 270 days (9 months) behind on their federal student loans within is is the most recent CDR reported by the U.S. Department of Education.
Student's Initials:Date: Initial only after you have had sufficient time to	read and understand the information.
	Postsecondary Education. Regardless of any information you may have ting salaries, or license exam passage rates, this fact sheet contains the
, ,	act sheet that have not been satisfactorily answered by the institution may ary Education at 2535 Capitol Oaks Drive, Suite 400, Sacramento, CAper (888) 370-7589 or by fax (916) 263-1897.
Student Name - Print	
Student Signature	Date
School Official	Date

Published: December 1, 2019 Page 5 of 7



(818) 756-1200 www.uei.edu

Definitions

- "Number of Students Who Began the Program" means the number of students who began a program who were scheduled to complete the program within 100% of the published program length within the reporting calendar year and excludes all students who cancelled during the cancellation period.
- "Students Available for Graduation" is the number of students who began the program minus the number of students who have died, been incarcerated, or been called to active military duty.
- "Number of On-time Graduates" is the number of students who completed the program within 100% of the published program length within the reporting calendar year.
- "On-time Completion Rate" is the number of on-time graduates divided by the number of students available for graduation.
- "150% Graduates" is the number of students who completed the program within 150% of the program length (includes on-time graduates).
- "150% Completion Rate" is the number of students who completed the program in the reported calendar year within 150% of the published program length, including on-time graduates, divided by the number of students available for graduation.
- "Graduates Available for Employment" means the number of graduates minus the number of graduates unavailable for employment.
- "Graduates Unavailable for Employment" means the graduates who, after graduation, die, become incarcerated, are
 called to active military duty, are international students that leave the United States or do not have a visa allowing
 employment in the United States, or are continuing their education in an accredited or bureau-approved
 postsecondary institution.
- "Graduates Employed in the Field" means graduates who beginning within six months after a student completes the
 applicable educational program are gainfully employed, whose employment has been reported, and for whom the
 institution has documented verification of employment. For occupations for which the state requires passing an
 examination, the six months period begins after the announcement of the examination results for the first examination
 available after a student completes an applicable educational program.
- "Placement Rate Employed in the Field" is calculated by dividing the number of graduates gainfully employed in the field by the number of graduates available for employment.
- "Number of Graduates Taking Exam" is the number of graduates who took the first available exam in the reported calendar year.
- "First Available Exam Date" is the date for the first available exam after a student completed a program.
- "Passage Rate" is calculated by dividing the number of graduates who passed the exam by the number of graduates who took the reported licensing exam.
- "Number Who Passed First Available Exam" is the number of graduates who took and passed the first available licensing exam after completing the program.
- "Salary" is as reported by graduate or graduate's employer.
- "No Salary Information Reported" is the number of graduates for whom, after making reasonable attempts, the school was not able to obtain salary information.

Published: December 1, 2019 Page 6 of 7



(818) 756-1200 www.uei.edu

STUDENT'S RIGHT TO CANCEL

California Education Code Section 94919 (d), provides that the student has the right to cancel and obtain a refund of charges paid (excluding the registration fee) through attendance at the first class session, or the seventh day after enrollment, whichever is later. In accordance with California Education Code Section 94919(d), the institution's policy is that all new and re-entry students have the right to cancel the enrollment agreement until midnight of the seventh (7) day from the scheduled start date of the first module not including holidays (but does include weekends and in-service days).

In accordance with California Education Code Section 94919(b), Students shall notify the school in writing of the cancellation of their enrollment agreement ("Notice of Cancellation"). If the Notice of Cancellation is received by mail, it is effective when deposited in the mail properly addressed with postage prepaid. A student may cancel the enrollment agreement in the event the school cancels the program. All monies paid (with the exception of the registration Fee), will be returned to the student within thirty (30) days after either the school receives the applicant's Notice of Cancellation; or if the school cancels this agreement as described below.

A cancellation determination will be made by the institution for new and re-entry students on or before midnight of the fourteenth (14) consecutive calendar day from the scheduled start date of the first module (for re-entry students, it is the first module in which the student is enrolled upon returning to school), not including school-scheduled holidays and schoolscheduled breaks (winter, spring, and summer breaks only) based on the following criteria:

- 1. Violation of the Student Code of Conduct.
- 2. Unable to obtain proof of high school graduation or equivalent.
- 3. Incomplete arrangements to fulfill financial obligations.

All new students whose Last Day of Attendance (LDA) falls on or before midnight of the fourteenth (14) consecutive calendar day from the scheduled start date of the first module, not including school-scheduled breaks (winter, spring, and summer breaks only) and any holidays published in the academic calendar in the catalog, will be assigned the status "Early Withdrawal" (EW). The determination date for "EW" will fall on the 14th absence consecutive calendar day from the student's LDA not including school-scheduled breaks (winter, spring, and summer breaks only) and any school-scheduled holidays, when the "EW" status will be automatically assigned by Electronic Student Database.

Note: Cancellations and Early Withdrawals will result in all charges being reversed with the exception of the registration fee which is non-refundable. The registration fee will be returned to all students who cancel their enrollment within three (3) business days from the date the enrollment agreement was signed at the following locations: Bakersfield, Fresno, Gardena, Riverside and Sacramento. In the event where the school cancels the program, any registration fees paid by the student will be refunded.

Published: December 1, 2019



(818) 756-1200 <u>www.uei.edu</u>

SCHOOL PERFORMANCE FACT SHEET CALENDAR YEARS 2017 & 2018

Medical Assistant - 36 Weeks

On-Time Completion Rates (Graduation Rates)

Includes data for the two calendar years prior to reporting.

Calendar Year	Number of Students Who Began the Program	Students Available for Graduation	Number of On- Time Graduates	On-Time Completion Rate
2017	200	200	45	22%
2018	215	214	126	58%

Student's Initials	:Date:		
Initial only after y	ou have had suffici	ent time to read and understand the in	formation.

Students Completing Within 150% of the Published Program Length

Calendar Year	Number of Students Who Began the Program	Students Available for Graduation	150% Graduates	150% Completion Rate
2017	200	200	149	74%
2018	215	214	165	77%

Student's Initials:	Date:
Initial only after you have ha	ad sufficient time to read and understand the information.

Published: December 1, 2019

Page 1 of 7



(818) 756-1200 www.uei.edu

Job Placement Rates (includes data for the two calendar years prior to reporting)

Calendar Year	Number of Students Who Began Program	Number of Graduates	Graduates Available for Employment	Graduates Employed in the Field	Placement Rate % Employed in the Field
2017	200	157	155	106	68%
2018	215	171	170	112	65%

You may obtain from the institution a list of the employment positions determined to be in the field for which a student received education and training. A copy of such listing is available in the school catalog posted at http://www.uei.edu/

Gainfully Employed Categories (includes data for the two calendar years prior to reporting)

Part-Time vs. Full-Time Employment

	Graduates Employed in the Field 20-29 Hours Per Week		Total Graduates Employed in the Field
2017	27	79	106
2018	19	93	112

Single Position vs. Concurrent Aggregated Position

	the Field in a Single	· •	Total Graduates Employed in the Field
2017	106	0	106
2018	112	0	112

Published: December 1, 2019 Page 2 of 7



(818) 756-1200 www.uei.edu

<u>Self-Employed / Freelance Positions</u>

Calendar Year	Graduates Employed who are Self-Employed or Working Freelance	Total Graduates Employed in the Field
2017	0	106
2018	0	112

Institutional Employment

Calendar Year	Graduates Employed in the Field who are Employed by the Institution, an Employer Owned by the Institution, or an Employer who Shares Ownership with the Institution.	Total Graduates Employed in the Field
2017	0	106
2018	0	112

Student's Initials:	Date:			
Initial only after v	ou have had suffici	ent time to read and	d understand	the information.

Self-Employed / Freelance Positions

This program may result in freelance or self-employment.

- The work available to graduates of this program is usually for freelance or self-employment.
- This type of work may not be consistent.
- The period of employment can range from one day to weeks to several months.
- Hours worked in a day or week may be more or less than the traditional 8 hour work day or 40 hour work week.
- You can expect to spend unpaid time expanding your networks, advertising, promoting your services, or honing your skills.
- Once graduates begin to work freelance or are self-employed, they will be asked to provide documentation that they are employed as such so that they may be counted as placed for our job placement records.
- Students initialing this disclosure understand that either a majority or all of this school's graduates are employed in this manner and understand what comprises this work style.

Student's Initials:	Date:	
Only initial after ye	ou have had sufficient time t	to read and understand the information.



(818) 756-1200 <u>www.uei.edu</u>

License Examination Passage Rates (includes data for the two calendar years prior to reporting)

Calendar Year	Number of Graduates in Calendar Year	Number of Graduates Taking Exam	Number Who Passed First Available Exam	Number Who Failed First Available Exam	Passage Rate
2017	157	0	0	0	0
2018	171	0	0	0	0

No state agency licensure examination is required for the employment of graduates of this program.

Salary and Wage Information (includes data for the two calendar years prior to reporting)

Annual salary and wages reported for graduates employed in the field.

Calendar Year	Graduates Available for Employment		\$10,001- \$15,000	\$15,001- \$20,000	\$20,001- \$25,000		,	,		\$45,001- \$50,000	\$55,000	No Salary Information Reported
2017	155	106	11	16	44	28	4	3	0	0	0	0
2018	170	112	2	17	27	60	5	1	0	0	0	0

A list of sources used to substantiate salary disclosures is available from the school. The institution verifies graduate

Published: December 1, 2019

Page 4 of 7



(818) 756-1200 www.uei.edu

Federal Student Loan Debt

Calendar Year(s)	Most recent three year cohort default rate, as reported by the United State Department of Education. ¹	The percentage of enrolled students in 2017/2018 receiving federal student loans to pay for this program.	The percentage of graduates in 2017/2018 who took out federal student loans to pay for this program.	The average amount of federal student loan debt of 2017/2018 graduates who took out federal student loans at this institution.
2017	14.3%	98%	97%	\$8,363
2018	11.6%	98%	98%	\$8,724

the percentage of this school's students who were mo	federal student loans is called the Cohort Default Rate (CDR). It shows ore than 270 days (9 months) behind on their federal student loans within is the most recent CDR reported by the U.S. Department of Education.
Student's Initials:Date: Initial only after you have had sufficient time to	read and understand the information.
	Postsecondary Education. Regardless of any information you may have ng salaries, or license exam passage rates, this fact sheet contains the
, ,	ct sheet that have not been satisfactorily answered by the institution may ry Education at 2535 Capitol Oaks Drive, Suite 400, Sacramento, CA er (888) 370-7589 or by fax (916) 263-1897.
Student Name - Print	_
Student Signature	Date
School Official	Date

Published: December 1, 2019 Page 5 of 7



(818) 756-1200 www.uei.edu

Definitions

- "Number of Students Who Began the Program" means the number of students who began a program who were scheduled to complete the program within 100% of the published program length within the reporting calendar year and excludes all students who cancelled during the cancellation period.
- "Students Available for Graduation" is the number of students who began the program minus the number of students who have died, been incarcerated, or been called to active military duty.
- "Number of On-time Graduates" is the number of students who completed the program within 100% of the published program length within the reporting calendar year.
- "On-time Completion Rate" is the number of on-time graduates divided by the number of students available for graduation.
- "150% Graduates" is the number of students who completed the program within 150% of the program length (includes on-time graduates).
- "150% Completion Rate" is the number of students who completed the program in the reported calendar year within 150% of the published program length, including on-time graduates, divided by the number of students available for graduation.
- "Graduates Available for Employment" means the number of graduates minus the number of graduates unavailable for employment.
- "Graduates Unavailable for Employment" means the graduates who, after graduation, die, become incarcerated, are
 called to active military duty, are international students that leave the United States or do not have a visa allowing
 employment in the United States, or are continuing their education in an accredited or bureau-approved
 postsecondary institution.
- "Graduates Employed in the Field" means graduates who beginning within six months after a student completes the applicable educational program are gainfully employed, whose employment has been reported, and for whom the institution has documented verification of employment. For occupations for which the state requires passing an examination, the six months period begins after the announcement of the examination results for the first examination available after a student completes an applicable educational program.
- "Placement Rate Employed in the Field" is calculated by dividing the number of graduates gainfully employed in the field by the number of graduates available for employment.
- "Number of Graduates Taking Exam" is the number of graduates who took the first available exam in the reported calendar year.
- "First Available Exam Date" is the date for the first available exam after a student completed a program.
- "Passage Rate" is calculated by dividing the number of graduates who passed the exam by the number of graduates who took the reported licensing exam.
- "Number Who Passed First Available Exam" is the number of graduates who took and passed the first available licensing exam after completing the program.
- "Salary" is as reported by graduate or graduate's employer.
- "No Salary Information Reported" is the number of graduates for whom, after making reasonable attempts, the school was not able to obtain salary information.

Published: December 1, 2019 Page 6 of 7



(818) 756-1200 www.uei.edu

STUDENT'S RIGHT TO CANCEL

California Education Code Section 94919 (d), provides that the student has the right to cancel and obtain a refund of charges paid (excluding the registration fee) through attendance at the first class session, or the seventh day after enrollment, whichever is later. In accordance with California Education Code Section 94919(d), the institution's policy is that all new and re-entry students have the right to cancel the enrollment agreement until midnight of the seventh (7) day from the scheduled start date of the first module not including holidays (but does include weekends and in-service days).

In accordance with California Education Code Section 94919(b), Students shall notify the school in writing of the cancellation of their enrollment agreement ("Notice of Cancellation"). If the Notice of Cancellation is received by mail, it is effective when deposited in the mail properly addressed with postage prepaid. A student may cancel the enrollment agreement in the event the school cancels the program. All monies paid (with the exception of the registration Fee), will be returned to the student within thirty (30) days after either the school receives the applicant's Notice of Cancellation; or if the school cancels this agreement as described below.

A cancellation determination will be made by the institution for new and re-entry students on or before midnight of the fourteenth (14) consecutive calendar day from the scheduled start date of the first module (for re-entry students, it is the first module in which the student is enrolled upon returning to school), not including school-scheduled holidays and schoolscheduled breaks (winter, spring, and summer breaks only) based on the following criteria:

- 1. Violation of the Student Code of Conduct.
- 2. Unable to obtain proof of high school graduation or equivalent.
- 3. Incomplete arrangements to fulfill financial obligations.

All new students whose Last Day of Attendance (LDA) falls on or before midnight of the fourteenth (14) consecutive calendar day from the scheduled start date of the first module, not including school-scheduled breaks (winter, spring, and summer breaks only) and any holidays published in the academic calendar in the catalog, will be assigned the status "Early Withdrawal" (EW). The determination date for "EW" will fall on the 14th absence consecutive calendar day from the student's LDA not including school-scheduled breaks (winter, spring, and summer breaks only) and any school-scheduled holidays, when the "EW" status will be automatically assigned by Electronic Student Database.

Note: Cancellations and Early Withdrawals will result in all charges being reversed with the exception of the registration fee which is non-refundable. The registration fee will be returned to all students who cancel their enrollment within three (3) business days from the date the enrollment agreement was signed at the following locations: Bakersfield, Fresno, Gardena, Riverside and Sacramento. In the event where the school cancels the program, any registration fees paid by the student will be refunded.

Published: December 1, 2019



(818) 756-1200 <u>www.uei.edu</u>

SCHOOL PERFORMANCE FACT SHEET CALENDAR YEARS 2017 & 2018

Medical Billing and Insurance Coding - 36 Weeks

On-Time Completion Rates (Graduation Rates)

Includes data for the two calendar years prior to reporting.

Calendar Year	Number of Students Who Began the Program	Students Available for Graduation	Number of On- Time Graduates	On-Time Completion Rate
2017	64	63	17	26%
2018	59	58	30	51%

Student's Initials:	Date:	
Initial only after y	ou have had sufficient t	ime to read and understand the information.

Students Completing Within 150% of the Published Program Length

Calendar Year	Number of Students Who Began the Program	Students Available for Graduation	150% Graduates	150% Completion Rate
2017	64	63	45	71%
2018	59	58	43	74%

Student's Initials:	Date:
Initial only after you have ha	ad sufficient time to read and understand the information.

Published: December 1, 2019

Page 1 of 7



(818) 756-1200 <u>www.uei.edu</u>

Job Placement Rates (includes data for the two calendar years prior to reporting)

Calendar Year	Number of Students Who Began Program	Number of Graduates	Graduates Available for Employment	Graduates Employed in the Field	Placement Rate % Employed in the Field
2017	64	47	47	41	87%
2018	59	43	43	29	67%

You may obtain from the institution a list of the employment positions determined to be in the field for which a student received education and training. A copy of such listing is available in the school catalog posted at http://www.uei.edu/

Gainfully Employed Categories (includes data for the two calendar years prior to reporting)

Part-Time vs. Full-Time Employment

	Graduates Employed in the Field 20-29 Hours Per Week	•	Total Graduates Employed in the Field
2017	5	36	41
2018	3	26	29

Single Position vs. Concurrent Aggregated Position

	the Field in a Single		Total Graduates Employed in the Field
2017	41	0	41
2018	29	0	29

Published: December 1, 2019 Page 2 of 7



(818) 756-1200 www.uei.edu

Self-Employed / Freelance Positions

Calendar Year	Graduates Employed who are Self-Employed or Working Freelance	Total Graduates Employed in the Field
2017	0	41
2018	0	29

Institutional Employment

Calendar Year	Graduates Employed in the Field who are Employed by the Institution, an Employer Owned by the Institution, or an Employer who Shares Ownership with the Institution.	Total Graduates Employed in the Field
2017	0	41
2018	0	29

Student's Initials:	Date:		_	
Initial only after yo	ou have had sufficier	nt time to read	and understand	the information.

Self-Employed / Freelance Positions

This program may result in freelance or self-employment.

- The work available to graduates of this program is usually for freelance or self-employment.
- This type of work may not be consistent.
- The period of employment can range from one day to weeks to several months.
- Hours worked in a day or week may be more or less than the traditional 8 hour work day or 40 hour work week.
- You can expect to spend unpaid time expanding your networks, advertising, promoting your services, or honing your skills.
- Once graduates begin to work freelance or are self-employed, they will be asked to provide documentation that they
 are employed as such so that they may be counted as placed for our job placement records.
- Students initialing this disclosure understand that either a majority or all of this school's graduates are employed in this manner and understand what comprises this work style.

Student's Initials:	Date:	
Only initial after you	have had sufficien	time to read and understand the information

Published: December 1, 2019 Page 3 of 7



(818) 756-1200 www.uei.edu

License Examination Passage Rates (includes data for the two calendar years prior to reporting)

Calendar Year	Number of Graduates in Calendar Year	Number of Graduates Taking Exam	Number Who Passed First Available Exam	Number Who Failed First Available Exam	Passage Rate
2017	47	0	0	0	0
2018	43	0	0	0	0

No state agency licensure examination is required for the employment of graduates of this program.

Salary and Wage Information (includes data for the two calendar years prior to reporting)

Annual salary and wages reported for graduates employed in the field.

Calendar Year	Graduates Available for Employment	Graduates Employed in Field	\$10,001- \$15,000	\$15,001- \$20,000	\$20,001- \$25,000	, -,	\$30,001- \$35,000	\$35,001- \$40,000	\$40,001- \$45,000	\$45,001- \$50,000	\$50,001- \$55,000	No Salary Information Reported
2017	47	41	1	4	17	9	9	0	0	0	1	0
2018	43	29	0	3	3	17	4	1	1	0	0	0

A list of sources used to substantiate salary disclosures is available from the school. The institution verifies graduate

employment and salary information through employer verifications or student attestations. Additionally, a student may obtain salary information by visiting the Bureau of Labor Statistics website at: https://www.bls.gov/

Student's Initials: ______ Date: ______
Initial only after you have had sufficient time to read and understand the information.

Cost of Educational Program

Total charges for the program for students completing on-time in 2017: \$19,900. Total charges may be higher for students that do not complete on-time.

Total charges for the program for students completing on-time in 2018: \$19,900. Total charges may be higher for students that do not complete on-time.

Student's Initials: ______ Date: ______
Initial only after you have had sufficient time to read and understand the information.

Published: December 1, 2019



(818) 756-1200 <u>www.uei.edu</u>

Federal Student Loan Debt

Calendar Year(s)	Most recent three year cohort default rate, as reported by the United State Department of Education. ¹	The percentage of enrolled students in 2017/2018 receiving federal student loans to pay for this program.	The percentage of graduates in 2017/2018 who took out federal student loans to pay for this program.	The average amount of federal student loan debt of 2017/2018 graduates who took out federal student loans at this institution.
2017	14.3%	95%	98%	\$8,363
2018	11.6%	97%	95%	\$8,724

the percentage of this school's students who were mo	tederal student loans is called the Cohort Default Rate (CDR). It shows ore than 270 days (9 months) behind on their federal student loans within is the most recent CDR reported by the U.S. Department of Education.
Student's Initials:Date: Initial only after you have had sufficient time to	read and understand the information.
	Postsecondary Education. Regardless of any information you may have ng salaries, or license exam passage rates, this fact sheet contains the
, ,	ct sheet that have not been satisfactorily answered by the institution may ry Education at 2535 Capitol Oaks Drive, Suite 400, Sacramento, CA er (888) 370-7589 or by fax (916) 263-1897.
Student Name - Print	_
Student Signature	Date
School Official	Date



(818) 756-1200 www.uei.edu

Definitions

- "Number of Students Who Began the Program" means the number of students who began a program who were scheduled to complete the program within 100% of the published program length within the reporting calendar year and excludes all students who cancelled during the cancellation period.
- "Students Available for Graduation" is the number of students who began the program minus the number of students who have died, been incarcerated, or been called to active military duty.
- "Number of On-time Graduates" is the number of students who completed the program within 100% of the published program length within the reporting calendar year.
- "On-time Completion Rate" is the number of on-time graduates divided by the number of students available for graduation.
- "150% Graduates" is the number of students who completed the program within 150% of the program length (includes on-time graduates).
- "150% Completion Rate" is the number of students who completed the program in the reported calendar year within 150% of the published program length, including on-time graduates, divided by the number of students available for graduation.
- "Graduates Available for Employment" means the number of graduates minus the number of graduates unavailable for employment.
- "Graduates Unavailable for Employment" means the graduates who, after graduation, die, become incarcerated, are
 called to active military duty, are international students that leave the United States or do not have a visa allowing
 employment in the United States, or are continuing their education in an accredited or bureau-approved
 postsecondary institution.
- "Graduates Employed in the Field" means graduates who beginning within six months after a student completes the
 applicable educational program are gainfully employed, whose employment has been reported, and for whom the
 institution has documented verification of employment. For occupations for which the state requires passing an
 examination, the six months period begins after the announcement of the examination results for the first examination
 available after a student completes an applicable educational program.
- "Placement Rate Employed in the Field" is calculated by dividing the number of graduates gainfully employed in the field by the number of graduates available for employment.
- "Number of Graduates Taking Exam" is the number of graduates who took the first available exam in the reported calendar year.
- "First Available Exam Date" is the date for the first available exam after a student completed a program.
- "Passage Rate" is calculated by dividing the number of graduates who passed the exam by the number of graduates who took the reported licensing exam.
- "Number Who Passed First Available Exam" is the number of graduates who took and passed the first available licensing exam after completing the program.
- "Salary" is as reported by graduate or graduate's employer.
- "No Salary Information Reported" is the number of graduates for whom, after making reasonable attempts, the school was not able to obtain salary information.

Published: December 1, 2019 Page 6 of 7



(818) 756-1200 www.uei.edu

STUDENT'S RIGHT TO CANCEL

California Education Code Section 94919 (d), provides that the student has the right to cancel and obtain a refund of charges paid (excluding the registration fee) through attendance at the first class session, or the seventh day after enrollment, whichever is later. In accordance with California Education Code Section 94919(d), the institution's policy is that all new and re-entry students have the right to cancel the enrollment agreement until midnight of the seventh (7) day from the scheduled start date of the first module not including holidays (but does include weekends and in-service days).

In accordance with California Education Code Section 94919(b), Students shall notify the school in writing of the cancellation of their enrollment agreement ("Notice of Cancellation"). If the Notice of Cancellation is received by mail, it is effective when deposited in the mail properly addressed with postage prepaid. A student may cancel the enrollment agreement in the event the school cancels the program. All monies paid (with the exception of the registration Fee), will be returned to the student within thirty (30) days after either the school receives the applicant's Notice of Cancellation; or if the school cancels this agreement as described below.

A cancellation determination will be made by the institution for new and re-entry students on or before midnight of the fourteenth (14) consecutive calendar day from the scheduled start date of the first module (for re-entry students, it is the first module in which the student is enrolled upon returning to school), not including school-scheduled holidays and schoolscheduled breaks (winter, spring, and summer breaks only) based on the following criteria:

- 1. Violation of the Student Code of Conduct.
- 2. Unable to obtain proof of high school graduation or equivalent.
- 3. Incomplete arrangements to fulfill financial obligations.

All new students whose Last Day of Attendance (LDA) falls on or before midnight of the fourteenth (14) consecutive calendar day from the scheduled start date of the first module, not including school-scheduled breaks (winter, spring, and summer breaks only) and any holidays published in the academic calendar in the catalog, will be assigned the status "Early Withdrawal" (EW). The determination date for "EW" will fall on the 14th absence consecutive calendar day from the student's LDA not including school-scheduled breaks (winter, spring, and summer breaks only) and any school-scheduled holidays, when the "EW" status will be automatically assigned by Electronic Student Database.

Note: Cancellations and Early Withdrawals will result in all charges being reversed with the exception of the registration fee which is non-refundable. The registration fee will be returned to all students who cancel their enrollment within three (3) business days from the date the enrollment agreement was signed at the following locations: Bakersfield, Fresno, Gardena, Riverside and Sacramento. In the event where the school cancels the program, any registration fees paid by the student will be refunded.

Published: December 1, 2019



(818) 756-1200 <u>www.uei.edu</u>

SCHOOL PERFORMANCE FACT SHEET CALENDAR YEARS 2017 & 2018

Pharmacy Technician - 36 Weeks

On-Time Completion Rates (Graduation Rates)

Includes data for the two calendar years prior to reporting.

Calendar Year	Number of Students Who Began the Program	Students Available for Graduation	Number of On- Time Graduates	On-Time Completion Rate
2017	59	59	11	18%
2018	53	53	23	43%

Student's Initials	:Date:	
Initial only after y	ou have had sufficient tin	ne to read and understand the information.

Students Completing Within 150% of the Published Program Length

Calendar Year	Number of Students Who Began the Program	Students Available for Graduation	150% Graduates	150% Completion Rate
2017	59	59	46	77%
2018	53	53	45	84%

Student's Initials:	Date:
Initial only after you have ha	ad sufficient time to read and understand the information.

Published: December 1, 2019 Page 1 of 7



(818) 756-1200 <u>www.uei.edu</u>

Job Placement Rates (includes data for the two calendar years prior to reporting)

Calendar Year	Number of Students Who Began Program	Number of Graduates	Graduates Available for Employment	Graduates Employed in the Field	Placement Rate % Employed in the Field
2017	59	48	48	35	73%
2018	53	47	46	34	73%

You may obtain from the institution a list of the employment positions determined to be in the field for which a student received education and training. A copy of such listing is available in the school catalog posted at http://www.uei.edu/

Gainfully Employed Categories (includes data for the two calendar years prior to reporting)

Part-Time vs. Full-Time Employment

	Graduates Employed in the Field 20-29 Hours Per Week	•	Total Graduates Employed in the Field
2017	10	25	35
2018	7	27	34

Single Position vs. Concurrent Aggregated Position

	the Field in a Single		Total Graduates Employed in the Field
2017	35	0	35
2018	34	0	34

Published: December 1, 2019 Page 2 of 7



(818) 756-1200 www.uei.edu

Self-Employed / Freelance Positions

Calendar Year	Graduates Employed who are Self-Employed or Working Freelance	Total Graduates Employed in the Field
2017	0	35
2018	0	34

Institutional Employment

Calendar Year	Graduates Employed in the Field who are Employed by the Institution, an Employer Owned by the Institution, or an Employer who Shares Ownership with the Institution.	Total Graduates Employed in the Field
2017	0	35
2018	0	34

Student's Initials:	Date:		_	
Initial only after yo	ou have had sufficier	nt time to read	and understand	the information.

Self-Employed / Freelance Positions

This program may result in freelance or self-employment.

- The work available to graduates of this program is usually for freelance or self-employment.
- This type of work may not be consistent.
- The period of employment can range from one day to weeks to several months.
- Hours worked in a day or week may be more or less than the traditional 8 hour work day or 40 hour work week.
- You can expect to spend unpaid time expanding your networks, advertising, promoting your services, or honing your skills.
- Once graduates begin to work freelance or are self-employed, they will be asked to provide documentation that they are employed as such so that they may be counted as placed for our job placement records.
- Students initialing this disclosure understand that either a majority or all of this school's graduates are employed in this manner and understand what comprises this work style.

Student's Initials:	Date:	
Only initial after y	ou have had sufficient time	to read and understand the information.

Published: December 1, 2019



(818) 756-1200 <u>www.uei.edu</u>

License Examination Passage Rates (includes data for the two calendar years prior to reporting)

Calendar Year	Number of Graduates in Calendar Year	Number of Graduates Taking Exam	Number Who Passed First Available Exam	Number Who Failed First Available Exam	Passage Rate
2017	48	0	0	0	0
2018	47	0	0	0	0

No state agency licensure examination is required for the employment of graduates of this program.

Salary and Wage Information (includes data for the two calendar years prior to reporting)

Annual salary and wages reported for graduates employed in the field.

Calendar Year	Graduates Available for Employment	Graduates Employed in Field	\$10,001- \$15,000	\$15,001- \$20,000	\$20,001- \$25,000	, -,	,	\$35,001- \$40,000	\$40,001- \$45,000	\$45,001- \$50,000	\$50,001- \$55,000	No Salary Information Reported
2017	48	35	1	8	19	5	2	0	0	0	0	0
2018	46	34	0	7	6	20	1	0	0	0	0	0

A list of sources used to substantiate salary disclosures is available from the school. The institution verifies graduate

employment and salary information through employer verifications or student attestations. Additionally, a student may obtain salary information by visiting the Bureau of Labor Statistics website at: https://www.bls.gov/

Student's Initials: ______ Date: ______
Initial only after you have had sufficient time to read and understand the information.

Cost of Educational Program

Total charges for the program for students completing on-time in 2017: \$19,900. Total charges may be higher for students that do not complete on-time.

Total charges for the program for students completing on-time in 2018: \$19,900. Total charges may be higher for students that do not complete on-time.

Student's Initials: ______ Date: ______
Initial only after you have had sufficient time to read and understand the information.

Published: December 1, 2019

Page 4 of 7



(818) 756-1200 <u>www.uei.edu</u>

Federal Student Loan Debt

Calendar Year(s)	Most recent three year cohort default rate, as reported by the United State Department of Education. ¹	The percentage of enrolled students in 2017/2018 receiving federal student loans to pay for this program.	The percentage of graduates in 2017/2018 who took out federal student loans to pay for this program.	The average amount of federal student loan debt of 2017/2018 graduates who took out federal student loans at this institution.
2017	14.3%	95%	94%	\$8,363
2018	11.6%	94%	94%	\$8,724

the percentage of this school's students who were mo	tederal student loans is called the Cohort Default Rate (CDR). It shows ore than 270 days (9 months) behind on their federal student loans within is the most recent CDR reported by the U.S. Department of Education.
Student's Initials:Date: Initial only after you have had sufficient time to	read and understand the information.
	Postsecondary Education. Regardless of any information you may have ng salaries, or license exam passage rates, this fact sheet contains the
, ,	ct sheet that have not been satisfactorily answered by the institution may ry Education at 2535 Capitol Oaks Drive, Suite 400, Sacramento, CA er (888) 370-7589 or by fax (916) 263-1897.
Student Name - Print	_
Student Signature	Date
School Official	Date



(818) 756-1200 www.uei.edu

Definitions

- "Number of Students Who Began the Program" means the number of students who began a program who were scheduled to complete the program within 100% of the published program length within the reporting calendar year and excludes all students who cancelled during the cancellation period.
- "Students Available for Graduation" is the number of students who began the program minus the number of students who have died, been incarcerated, or been called to active military duty.
- "Number of On-time Graduates" is the number of students who completed the program within 100% of the published program length within the reporting calendar year.
- "On-time Completion Rate" is the number of on-time graduates divided by the number of students available for graduation.
- "150% Graduates" is the number of students who completed the program within 150% of the program length (includes on-time graduates).
- "150% Completion Rate" is the number of students who completed the program in the reported calendar year within 150% of the published program length, including on-time graduates, divided by the number of students available for graduation.
- "Graduates Available for Employment" means the number of graduates minus the number of graduates unavailable for employment.
- "Graduates Unavailable for Employment" means the graduates who, after graduation, die, become incarcerated, are
 called to active military duty, are international students that leave the United States or do not have a visa allowing
 employment in the United States, or are continuing their education in an accredited or bureau-approved
 postsecondary institution.
- "Graduates Employed in the Field" means graduates who beginning within six months after a student completes the
 applicable educational program are gainfully employed, whose employment has been reported, and for whom the
 institution has documented verification of employment. For occupations for which the state requires passing an
 examination, the six months period begins after the announcement of the examination results for the first examination
 available after a student completes an applicable educational program.
- "Placement Rate Employed in the Field" is calculated by dividing the number of graduates gainfully employed in the field by the number of graduates available for employment.
- "Number of Graduates Taking Exam" is the number of graduates who took the first available exam in the reported calendar year.
- "First Available Exam Date" is the date for the first available exam after a student completed a program.
- "Passage Rate" is calculated by dividing the number of graduates who passed the exam by the number of graduates who took the reported licensing exam.
- "Number Who Passed First Available Exam" is the number of graduates who took and passed the first available licensing exam after completing the program.
- "Salary" is as reported by graduate or graduate's employer.
- "No Salary Information Reported" is the number of graduates for whom, after making reasonable attempts, the school was not able to obtain salary information.

Published: December 1, 2019 Page 6 of 7



(818) 756-1200 www.uei.edu

STUDENT'S RIGHT TO CANCEL

California Education Code Section 94919 (d), provides that the student has the right to cancel and obtain a refund of charges paid (excluding the registration fee) through attendance at the first class session, or the seventh day after enrollment, whichever is later. In accordance with California Education Code Section 94919(d), the institution's policy is that all new and re-entry students have the right to cancel the enrollment agreement until midnight of the seventh (7) day from the scheduled start date of the first module not including holidays (but does include weekends and in-service days).

In accordance with California Education Code Section 94919(b), Students shall notify the school in writing of the cancellation of their enrollment agreement ("Notice of Cancellation"). If the Notice of Cancellation is received by mail, it is effective when deposited in the mail properly addressed with postage prepaid. A student may cancel the enrollment agreement in the event the school cancels the program. All monies paid (with the exception of the registration Fee), will be returned to the student within thirty (30) days after either the school receives the applicant's Notice of Cancellation; or if the school cancels this agreement as described below.

A cancellation determination will be made by the institution for new and re-entry students on or before midnight of the fourteenth (14) consecutive calendar day from the scheduled start date of the first module (for re-entry students, it is the first module in which the student is enrolled upon returning to school), not including school-scheduled holidays and schoolscheduled breaks (winter, spring, and summer breaks only) based on the following criteria:

- 1. Violation of the Student Code of Conduct.
- 2. Unable to obtain proof of high school graduation or equivalent.
- 3. Incomplete arrangements to fulfill financial obligations.

All new students whose Last Day of Attendance (LDA) falls on or before midnight of the fourteenth (14) consecutive calendar day from the scheduled start date of the first module, not including school-scheduled breaks (winter, spring, and summer breaks only) and any holidays published in the academic calendar in the catalog, will be assigned the status "Early Withdrawal" (EW). The determination date for "EW" will fall on the 14th absence consecutive calendar day from the student's LDA not including school-scheduled breaks (winter, spring, and summer breaks only) and any school-scheduled holidays, when the "EW" status will be automatically assigned by Electronic Student Database.

Note: Cancellations and Early Withdrawals will result in all charges being reversed with the exception of the registration fee which is non-refundable. The registration fee will be returned to all students who cancel their enrollment within three (3) business days from the date the enrollment agreement was signed at the following locations: Bakersfield, Fresno, Gardena, Riverside and Sacramento. In the event where the school cancels the program, any registration fees paid by the student will be refunded.

Published: December 1, 2019



(323) 277-8000 www.uei.edu

SCHOOL PERFORMANCE FACT SHEET CALENDAR YEARS 2017 & 2018

Business Office Administration - 36 Weeks

On-Time Completion Rates (Graduation Rates)

Includes data for the two calendar years prior to reporting.

Calendar Year	Number of Students Who Began the Program	Students Available for Graduation	Number of On- Time Graduates	On-Time Completion Rate
2017	73	72	9	12%
2018	69	69	24	34%

Student's Initials	s:Date:			
Initial only after v	you have had suffici	ent time to read and	understand t	he information.

Students Completing Within 150% of the Published Program Length

Calendar Year	Number of Students Who Began the Program	Students Available for Graduation	150% Graduates	150% Completion Rate
2017	73	72	31	43%
2018	69	69	38	55%

Student's Initials:	Date:
Initial only after you have ha	ad sufficient time to read and understand the information.

Published: December 1, 2019 Page 1 of 7



(323) 277-8000 www.uei.edu

Job Placement Rates (includes data for the two calendar years prior to reporting)

Calendar Year	Number of Students Who Began Program	Number of Graduates	Graduates Available for Employment	Graduates Employed in the Field	Placement Rate % Employed in the Field
2017	73	35	34	21	62%
2018	69	40	40	24	60%

You may obtain from the institution a list of the employment positions determined to be in the field for which a student received education and training. A copy of such listing is available in the school catalog posted at http://www.uei.edu/

Gainfully Employed Categories (includes data for the two calendar years prior to reporting)

Part-Time vs. Full-Time Employment

	Graduates Employed in the Field 20-29 Hours Per Week		Total Graduates Employed in the Field
2017	3	18	21
2018	3	21	24

Single Position vs. Concurrent Aggregated Position

	the Field in a Single		Total Graduates Employed in the Field
2017	21	0	21
2018	24	0	24

Published: December 1, 2019 Page 2 of 7



(323) 277-8000 www.uei.edu

<u>Self-Employed / Freelance Positions</u>

Calendar Year	Graduates Employed who are Self-Employed or Working Freelance	Total Graduates Employed in the Field
2017	0	21
2018	0	24

Institutional Employment

Calendar Year	Graduates Employed in the Field who are Employed by the Institution, an Employer Owned by the Institution, or an Employer who Shares Ownership with the Institution.	Total Graduates Employed in the Field
2017	0	21
2018	0	24

Student's Initia	ls:Date: _			
Initial only after	you have had suff	cient time to read and	l understand	the information.

Self-Employed / Freelance Positions

This program may result in freelance or self-employment.

- The work available to graduates of this program is usually for freelance or self-employment.
- This type of work may not be consistent.
- The period of employment can range from one day to weeks to several months.
- Hours worked in a day or week may be more or less than the traditional 8 hour work day or 40 hour work week.
- You can expect to spend unpaid time expanding your networks, advertising, promoting your services, or honing your skills.
- Once graduates begin to work freelance or are self-employed, they will be asked to provide documentation that they are employed as such so that they may be counted as placed for our job placement records.
- Students initialing this disclosure understand that either a majority or all of this school's graduates are employed in this manner and understand what comprises this work style.

Student's Initials:	Date:	
Only initial after ye	ou have had sufficient time t	to read and understand the information.



(323) 277-8000 <u>www.uei.edu</u>

License Examination Passage Rates (includes data for the two calendar years prior to reporting)

Calendar Year	Number of Graduates in Calendar Year	Number of Graduates Taking Exam	Number Who Passed First Available Exam	Number Who Failed First Available Exam	Passage Rate
2017	35	0	0	0	0
2018	40	0	0	0	0

No state agency licensure examination is required for the employment of graduates of this program.

Salary and Wage Information (includes data for the two calendar years prior to reporting)

Annual salary and wages reported for graduates employed in the field.

Calendar Year	Graduates Available for Employment	Graduates Employed in Field	\$10,001- \$15,000	\$15,001- \$20,000	\$20,001- \$25,000	\$25,001- \$30,000	\$30,001- \$35,000	\$35,001- \$40,000		\$45,001- \$50,000	,	No Salary Information Reported
2017	34	21	1	2	11	4	2	0	0	0	1	0
2018	40	24	1	2	9	8	1	1	1	0	0	1

A list of sources used to substantiate salary disclosures is available from the school. The institution verifies graduate

employment and salary information through employer verifications or student attestations. Additionally, a student may obtain salary information by visiting the Bureau of Labor Statistics website at: https://www.bls.gov/

Student's Initials: ______ Date: ______
Initial only after you have had sufficient time to read and understand the information.

Cost of Educational Program

Total charges for the program for students completing on-time in 2017: \$19,900. Total charges may be higher for students that do not complete on-time.

Total charges for the program for students completing on-time in 2018: \$19,900. Total charges may be higher for students that do not complete on-time.

Student's Initials: ______ Date: ______
Initial only after you have had sufficient time to read and understand the information.

Published: December 1, 2019 Page 4 of 7



(323) 277-8000 www.uei.edu

Federal Student Loan Debt

Calendar Year(s)	Most recent three year cohort default rate, as reported by the United State Department of Education. ¹	The percentage of enrolled students in 2017/2018 receiving federal student loans to pay for this program.	The percentage of graduates in 2017/2018 who took out federal student loans to pay for this program.	The average amount of federal student loan debt of 2017/2018 graduates who took out federal student loans at this institution.
2017	14.3%	96%	94%	\$8,551
2018	11.6%	97%	100%	\$8,856

the percentage of this school's students who were mo	tederal student loans is called the Cohort Default Rate (CDR). It shows ore than 270 days (9 months) behind on their federal student loans within is the most recent CDR reported by the U.S. Department of Education.
Student's Initials:Date: Initial only after you have had sufficient time to	read and understand the information.
	Postsecondary Education. Regardless of any information you may have ng salaries, or license exam passage rates, this fact sheet contains the
, ,	ct sheet that have not been satisfactorily answered by the institution may ry Education at 2535 Capitol Oaks Drive, Suite 400, Sacramento, CA er (888) 370-7589 or by fax (916) 263-1897.
Student Name - Print	_
Student Signature	Date
School Official	Date



(323) 277-8000 www.uei.edu

Definitions

- "Number of Students Who Began the Program" means the number of students who began a program who were scheduled to complete the program within 100% of the published program length within the reporting calendar year and excludes all students who cancelled during the cancellation period.
- "Students Available for Graduation" is the number of students who began the program minus the number of students who have died, been incarcerated, or been called to active military duty.
- "Number of On-time Graduates" is the number of students who completed the program within 100% of the published program length within the reporting calendar year.
- "On-time Completion Rate" is the number of on-time graduates divided by the number of students available for graduation.
- "150% Graduates" is the number of students who completed the program within 150% of the program length (includes on-time graduates).
- "150% Completion Rate" is the number of students who completed the program in the reported calendar year within 150% of the published program length, including on-time graduates, divided by the number of students available for graduation.
- "Graduates Available for Employment" means the number of graduates minus the number of graduates unavailable for employment.
- "Graduates Unavailable for Employment" means the graduates who, after graduation, die, become incarcerated, are
 called to active military duty, are international students that leave the United States or do not have a visa allowing
 employment in the United States, or are continuing their education in an accredited or bureau-approved
 postsecondary institution.
- "Graduates Employed in the Field" means graduates who beginning within six months after a student completes the
 applicable educational program are gainfully employed, whose employment has been reported, and for whom the
 institution has documented verification of employment. For occupations for which the state requires passing an
 examination, the six months period begins after the announcement of the examination results for the first examination
 available after a student completes an applicable educational program.
- "Placement Rate Employed in the Field" is calculated by dividing the number of graduates gainfully employed in the field by the number of graduates available for employment.
- "Number of Graduates Taking Exam" is the number of graduates who took the first available exam in the reported calendar year.
- "First Available Exam Date" is the date for the first available exam after a student completed a program.
- "Passage Rate" is calculated by dividing the number of graduates who passed the exam by the number of graduates who took the reported licensing exam.
- "Number Who Passed First Available Exam" is the number of graduates who took and passed the first available licensing exam after completing the program.
- "Salary" is as reported by graduate or graduate's employer.
- "No Salary Information Reported" is the number of graduates for whom, after making reasonable attempts, the school was not able to obtain salary information.

Published: December 1, 2019 Page 6 of 7



(323) 277-8000 <u>www.uei.edu</u>

STUDENT'S RIGHT TO CANCEL

California Education Code Section 94919 (d), provides that the student has the right to cancel and obtain a refund of charges paid (excluding the registration fee) through attendance at the first class session, or the seventh day after enrollment, whichever is later. In accordance with California Education Code Section 94919(d), the institution's policy is that all new and re-entry students have the right to cancel the enrollment agreement until midnight of the seventh (7) day from the scheduled start date of the first module not including holidays (but does include weekends and in-service days).

In accordance with California Education Code Section 94919(b), Students shall notify the school in writing of the cancellation of their enrollment agreement ("Notice of Cancellation"). If the Notice of Cancellation is received by mail, it is effective when deposited in the mail properly addressed with postage prepaid. A student may cancel the enrollment agreement in the event the school cancels the program. All monies paid (with the exception of the registration Fee), will be returned to the student within thirty (30) days after either the school receives the applicant's Notice of Cancellation; or if the school cancels this agreement as described below.

A cancellation determination will be made by the institution for new and re-entry students on or before midnight of the fourteenth (14) consecutive calendar day from the scheduled start date of the first module (for re-entry students, it is the first module in which the student is enrolled upon returning to school), not including school-scheduled holidays and school-scheduled breaks (winter, spring, and summer breaks only) based on the following criteria:

- 1. Violation of the Student Code of Conduct.
- 2. Unable to obtain proof of high school graduation or equivalent.
- 3. Incomplete arrangements to fulfill financial obligations.

All new students whose Last Day of Attendance (LDA) falls on or before midnight of the fourteenth (14) consecutive calendar day from the scheduled start date of the first module, not including school-scheduled breaks (winter, spring, and summer breaks only) and any holidays published in the academic calendar in the catalog, will be assigned the status "Early Withdrawal" (EW). The determination date for "EW" will fall on the 14th absence consecutive calendar day from the student's LDA not including school-scheduled breaks (winter, spring, and summer breaks only) and any school-scheduled holidays, when the "EW" status will be automatically assigned by Electronic Student Database.

Note: Cancellations and Early Withdrawals will result in all charges being reversed with the exception of the registration fee which is non-refundable. The registration fee will be returned to all students who cancel their enrollment within three (3) business days from the date the enrollment agreement was signed at the following locations: Bakersfield, Fresno, Gardena, Riverside and Sacramento. In the event where the school cancels the program, any registration fees paid by the student will be refunded.

Published: December 1, 2019



(323) 277-8000 www.uei.edu

SCHOOL PERFORMANCE FACT SHEET CALENDAR YEARS 2017 & 2018

Criminal Justice - 36 Weeks

On-Time Completion Rates (Graduation Rates)

Includes data for the two calendar years prior to reporting.

Calendar Year	Number of Students Who Began the Program	Students Available for Graduation	Number of On- Time Graduates	On-Time Completion Rate
2017	37	36	8	22%
2018	34	34	2	5.%

Student's Initials	:Date:		
Initial only after y	ou have had suffic	ient time to read and understand the info	ormation.

Students Completing Within 150% of the Published Program Length

Calendar Year	Number of Students Who Began the Program	Students Available for Graduation	150% Graduates	150% Completion Rate
2017	37	36	21	58%
2018	34	34	19	55%

Student's Initials:	Date:
Initial only after you have ha	ad sufficient time to read and understand the information.

Published: December 1, 2019 Page 1 of 7



(323) 277-8000 <u>www.uei.edu</u>

Job Placement Rates (includes data for the two calendar years prior to reporting)

Calendar Year	Number of Students Who Began Program	Number of Graduates	Graduates Available for Employment	Graduates Employed in the Field	Placement Rate % Employed in the Field
2017	37	22	22	14	64%
2018	34	20	20	11	55%

You may obtain from the institution a list of the employment positions determined to be in the field for which a student received education and training. A copy of such listing is available in the school catalog posted at http://www.uei.edu/

Gainfully Employed Categories (includes data for the two calendar years prior to reporting)

Part-Time vs. Full-Time Employment

	Graduates Employed in the Field 20-29 Hours Per Week		Total Graduates Employed in the Field
2017	1	13	14
2018	0	11	11

Single Position vs. Concurrent Aggregated Position

	the Field in a Single	· •	Total Graduates Employed in the Field
2017	14	0	14
2018	11	0	11

Published: December 1, 2019 Page 2 of 7



(323) 277-8000 <u>www.uei.edu</u>

<u>Self-Employed / Freelance Positions</u>

Calendar Year	Graduates Employed who are Self-Employed or Working Freelance	Total Graduates Employed in the Field
2017	0	14
2018	0	11

Institutional Employment

Calendar Year	Graduates Employed in the Field who are Employed by the Institution, an Employer Owned by the Institution, or an Employer who Shares Ownership with the Institution.	Total Graduates Employed in the Field
2017	0	14
2018	0	11

Student's Initials:	Date:			
Initial only after yo	ou have had sufficient	time to read and	l understand	the information.

Self-Employed / Freelance Positions

This program may result in freelance or self-employment.

- The work available to graduates of this program is usually for freelance or self-employment.
- This type of work may not be consistent.
- The period of employment can range from one day to weeks to several months.
- Hours worked in a day or week may be more or less than the traditional 8 hour work day or 40 hour work week.
- You can expect to spend unpaid time expanding your networks, advertising, promoting your services, or honing your skills.
- Once graduates begin to work freelance or are self-employed, they will be asked to provide documentation that they are employed as such so that they may be counted as placed for our job placement records.
- Students initialing this disclosure understand that either a majority or all of this school's graduates are employed in this manner and understand what comprises this work style.

Student's Initials:	Date:	
Only initial after you h	ave had suffici	ent time to read and understand the information

Published: December 1, 2019 Page 3 of 7



(323) 277-8000 www.uei.edu

License Examination Passage Rates (includes data for the two calendar years prior to reporting)

Calendar Year	Number of Graduates in Calendar Year	Number of Graduates Taking Exam	Number Who Passed First Available Exam	Number Who Failed First Available Exam	Passage Rate
2017	22	0	0	0	0
2018	20	0	0	0	0

No state agency licensure examination is required for the employment of graduates of this program.

Salary and Wage Information (includes data for the two calendar years prior to reporting)

Annual salary and wages reported for graduates employed in the field.

Calendar Year	Graduates Available for Employment		\$10,001- \$15,000	\$15,001- \$20,000	\$20,001- \$25,000		,	,	, .,		\$55,000	No Salary Information Reported
2017	22	14	1	0	1	9	1	0	0	0	0	2
2018	20	11	0	0	0	5	4	1	1	0	0	0

A list of sources used to substantiate salary disclosures is available from the school. The institution verifies graduate

employment and salary information through employer verifications or student attestations. Additionally, a student may obtain salary information by visiting the Bureau of Labor Statistics website at: https://www.bls.gov/

Student's Initials: ______ Date: ______
Initial only after you have had sufficient time to read and understand the information.

Cost of Educational Program

Total charges for the program for students completing on-time in 2017: \$19,900. Total charges may be higher for students that do not complete on-time.

Total charges for the program for students completing on-time in 2018: \$19,900. Total charges may be higher for students that do not complete on-time.

Student's Initials: _____ Date: ______
Initial only after you have had sufficient time to read and understand the information.

Published: December 1, 2019

Page 4 of 7



(323) 277-8000 www.uei.edu

Federal Student Loan Debt

Calendar Year(s)	Most recent three year cohort default rate, as reported by the United State Department of Education. ¹	The percentage of enrolled students in 2017/2018 receiving federal student loans to pay for this program.	The percentage of graduates in 2017/2018 who took out federal student loans to pay for this program.	The average amount of federal student loan debt of 2017/2018 graduates who took out federal student loans at this institution.
2017	14.3%	95%	95%	\$8,551
2018	11.6%	97%	95%	\$8,856

the percentage of this school's students who were m	r federal student loans is called the Cohort Default Rate (CDR). It shows nore than 270 days (9 months) behind on their federal student loans within is is the most recent CDR reported by the U.S. Department of Education.
Student's Initials:Date:Date:Date:Date:	o read and understand the information.
	Postsecondary Education. Regardless of any information you may have ting salaries, or license exam passage rates, this fact sheet contains the
	act sheet that have not been satisfactorily answered by the institution may ary Education at 2535 Capitol Oaks Drive, Suite 400, Sacramento, CAper (888) 370-7589 or by fax (916) 263-1897.
Student Name - Print	<u> </u>
Student Signature	 Date
School Official	 Date

Published: December 1, 2019 Page 5 of 7



(323) 277-8000 www.uei.edu

Definitions

- "Number of Students Who Began the Program" means the number of students who began a program who were scheduled to complete the program within 100% of the published program length within the reporting calendar year and excludes all students who cancelled during the cancellation period.
- "Students Available for Graduation" is the number of students who began the program minus the number of students who have died, been incarcerated, or been called to active military duty.
- "Number of On-time Graduates" is the number of students who completed the program within 100% of the published program length within the reporting calendar year.
- "On-time Completion Rate" is the number of on-time graduates divided by the number of students available for graduation.
- "150% Graduates" is the number of students who completed the program within 150% of the program length (includes on-time graduates).
- "150% Completion Rate" is the number of students who completed the program in the reported calendar year within 150% of the published program length, including on-time graduates, divided by the number of students available for graduation.
- "Graduates Available for Employment" means the number of graduates minus the number of graduates unavailable for employment.
- "Graduates Unavailable for Employment" means the graduates who, after graduation, die, become incarcerated, are
 called to active military duty, are international students that leave the United States or do not have a visa allowing
 employment in the United States, or are continuing their education in an accredited or bureau-approved
 postsecondary institution.
- "Graduates Employed in the Field" means graduates who beginning within six months after a student completes the
 applicable educational program are gainfully employed, whose employment has been reported, and for whom the
 institution has documented verification of employment. For occupations for which the state requires passing an
 examination, the six months period begins after the announcement of the examination results for the first examination
 available after a student completes an applicable educational program.
- "Placement Rate Employed in the Field" is calculated by dividing the number of graduates gainfully employed in the field by the number of graduates available for employment.
- "Number of Graduates Taking Exam" is the number of graduates who took the first available exam in the reported calendar year.
- "First Available Exam Date" is the date for the first available exam after a student completed a program.
- "Passage Rate" is calculated by dividing the number of graduates who passed the exam by the number of graduates who took the reported licensing exam.
- "Number Who Passed First Available Exam" is the number of graduates who took and passed the first available licensing exam after completing the program.
- "Salary" is as reported by graduate or graduate's employer.
- "No Salary Information Reported" is the number of graduates for whom, after making reasonable attempts, the school was not able to obtain salary information.

Published: December 1, 2019 Page 6 of 7



(323) 277-8000 <u>www.uei.edu</u>

STUDENT'S RIGHT TO CANCEL

California Education Code Section 94919 (d), provides that the student has the right to cancel and obtain a refund of charges paid (excluding the registration fee) through attendance at the first class session, or the seventh day after enrollment, whichever is later. In accordance with California Education Code Section 94919(d), the institution's policy is that all new and re-entry students have the right to cancel the enrollment agreement until midnight of the seventh (7) day from the scheduled start date of the first module not including holidays (but does include weekends and in-service days).

In accordance with California Education Code Section 94919(b), Students shall notify the school in writing of the cancellation of their enrollment agreement ("Notice of Cancellation"). If the Notice of Cancellation is received by mail, it is effective when deposited in the mail properly addressed with postage prepaid. A student may cancel the enrollment agreement in the event the school cancels the program. All monies paid (with the exception of the registration Fee), will be returned to the student within thirty (30) days after either the school receives the applicant's Notice of Cancellation; or if the school cancels this agreement as described below.

A cancellation determination will be made by the institution for new and re-entry students on or before midnight of the fourteenth (14) consecutive calendar day from the scheduled start date of the first module (for re-entry students, it is the first module in which the student is enrolled upon returning to school), not including school-scheduled holidays and school-scheduled breaks (winter, spring, and summer breaks only) based on the following criteria:

- 1. Violation of the Student Code of Conduct.
- 2. Unable to obtain proof of high school graduation or equivalent.
- 3. Incomplete arrangements to fulfill financial obligations.

All new students whose Last Day of Attendance (LDA) falls on or before midnight of the fourteenth (14) consecutive calendar day from the scheduled start date of the first module, not including school-scheduled breaks (winter, spring, and summer breaks only) and any holidays published in the academic calendar in the catalog, will be assigned the status "Early Withdrawal" (EW). The determination date for "EW" will fall on the 14th absence consecutive calendar day from the student's LDA not including school-scheduled breaks (winter, spring, and summer breaks only) and any school-scheduled holidays, when the "EW" status will be automatically assigned by Electronic Student Database.

Note: Cancellations and Early Withdrawals will result in all charges being reversed with the exception of the registration fee which is non-refundable. The registration fee will be returned to all students who cancel their enrollment within three (3) business days from the date the enrollment agreement was signed at the following locations: Bakersfield, Fresno, Gardena, Riverside and Sacramento. In the event where the school cancels the program, any registration fees paid by the student will be refunded.

Published: December 1, 2019



(323) 277-8000 www.uei.edu

SCHOOL PERFORMANCE FACT SHEET CALENDAR YEARS 2017 & 2018

Dental Assistant - 34 Weeks

On-Time Completion Rates (Graduation Rates)

Includes data for the two calendar years prior to reporting.

Calendar Year	Number of Students Who Began the Program	Students Available for Graduation	Number of On- Time Graduates	On-Time Completion Rate
2017	145	145	25	17%
2018	104	104	48	46%


Student's Initials	:Date:		
Initial only after y	ou have had suffici	ent time to read and understand the in	formation.

Students Completing Within 150% of the Published Program Length

Calendar Year	Number of Students Who Began the Program	Students Available for Graduation	150% Graduates	150% Completion Rate
2017	145	145	87	60%
2018	104	104	71	68%

Student's Initials:	Date:
Initial only after you have ha	ad sufficient time to read and understand the information.

Published: December 1, 2019 Page 1 of 7



(323) 277-8000 www.uei.edu

Job Placement Rates (includes data for the two calendar years prior to reporting)

Calendar Year	Number of Students Who Began Program	Number of Graduates	Graduates Available for Employment	Graduates Employed in the Field	Placement Rate % Employed in the Field
2017	145	101	101	72	71%
2018	104	75	75	48	64%

You may obtain from the institution a list of the employment positions determined to be in the field for which a student received education and training. A copy of such listing is available in the school catalog posted at http://www.uei.edu/

Gainfully Employed Categories (includes data for the two calendar years prior to reporting)

Part-Time vs. Full-Time Employment

	Graduates Employed in the Field 20-29 Hours Per Week		Total Graduates Employed in the Field
2017	12	60	72
2018	2	46	48

Single Position vs. Concurrent Aggregated Position

	the Field in a Single	· •	Total Graduates Employed in the Field
2017	72	0	72
2018	48	0	48

Published: December 1, 2019 Page 2 of 7



(323) 277-8000 www.uei.edu

<u>Self-Employed / Freelance Positions</u>

Calendar Year	Graduates Employed who are Self-Employed or Working Freelance	Total Graduates Employed in the Field
2017	0	72
2018	0	48

Institutional Employment

Calendar Year	Graduates Employed in the Field who are Employed by the Institution, an Employer Owned by the Institution, or an Employer who Shares Ownership with the Institution.	Total Graduates Employed in the Field
2017	0	72
2018	0	48

Student's Initials:	Date:		_	
Initial only after yo	ou have had sufficier	nt time to read	and understand	the information.

Self-Employed / Freelance Positions

This program may result in freelance or self-employment.

- The work available to graduates of this program is usually for freelance or self-employment.
- This type of work may not be consistent.
- The period of employment can range from one day to weeks to several months.
- Hours worked in a day or week may be more or less than the traditional 8 hour work day or 40 hour work week.
- You can expect to spend unpaid time expanding your networks, advertising, promoting your services, or honing your skills.
- Once graduates begin to work freelance or are self-employed, they will be asked to provide documentation that they are employed as such so that they may be counted as placed for our job placement records.
- Students initialing this disclosure understand that either a majority or all of this school's graduates are employed in this manner and understand what comprises this work style.

Student's Initials:	:Date:		
Only initial after y	ou have had sufficient t	ime to read and understa	and the information

Published: December 1, 2019 Page 3 of 7



(323) 277-8000 <u>www.uei.edu</u>

License Examination Passage Rates (includes data for the two calendar years prior to reporting)

Calendar Year	Number of Graduates in Calendar Year	Number of Graduates Taking Exam	Number Who Passed First Available Exam	Number Who Failed First Available Exam	Passage Rate
2017	101	0	0	0	0
2018	75	0	0	0	0

No state agency licensure examination is required for the employment of graduates of this program.

Salary and Wage Information (includes data for the two calendar years prior to reporting)

Annual salary and wages reported for graduates employed in the field.

Calendar Year	Graduates Available for Employment	Graduates Employed in Field	\$10,001- \$15,000	\$15,001- \$20,000	\$20,001- \$25,000	, -,	\$30,001- \$35,000	\$35,001- \$40,000		\$45,001- \$50,000	,	No Salary Information Reported
2017	101	72	6	6	51	5	1	0	0	0	0	3
2018	75	48	1	1	32	14	0	0	0	0	0	0

A list of sources used to substantiate salary disclosures is available from the school. The institution verifies graduate

employment and salary information through employer verifications or student attestations. Additionally, a student may obtain salary information by visiting the Bureau of Labor Statistics website at: https://www.bls.gov/

Student's Initials: ______ Date: ______
Initial only after you have had sufficient time to read and understand the information.

Cost of Educational Program

Total charges for the program for students completing on-time in 2017: \$19,900. Total charges may be higher for students that do not complete on-time.

Total charges for the program for students completing on-time in 2018: \$19,900. Total charges may be higher for students that do not complete on-time.

Student's Initials: ______ Date: ______
Initial only after you have had sufficient time to read and understand the information.

Published: December 1, 2019

Page 4 of 7



(323) 277-8000 www.uei.edu

Federal Student Loan Debt

Calendar Year(s)	Most recent three year cohort default rate, as reported by the United State Department of Education. ¹	The percentage of enrolled students in 2017/2018 receiving federal student loans to pay for this program.	The percentage of graduates in 2017/2018 who took out federal student loans to pay for this program.	The average amount of federal student loan debt of 2017/2018 graduates who took out federal student loans at this institution.
2017	14.3%	96%	96%	\$8,551
2018	11.6%	99%	99%	\$8,856

the percentage of this school's students who were me	ore than 270 days (9 months) behind on their federal student loans within is the most recent CDR reported by the U.S. Department of Education.
Student's Initials:Date: Initial only after you have had sufficient time to	read and understand the information.
	Postsecondary Education. Regardless of any information you may have ing salaries, or license exam passage rates, this fact sheet contains the
	ct sheet that have not been satisfactorily answered by the institution may ary Education at 2535 Capitol Oaks Drive, Suite 400, Sacramento, CA er (888) 370-7589 or by fax (916) 263-1897.
Student Name - Print	_
Student Signature	Date
School Official	Date

Published: December 1, 2019 Page 5 of 7



(323) 277-8000 www.uei.edu

Definitions

- "Number of Students Who Began the Program" means the number of students who began a program who were scheduled to complete the program within 100% of the published program length within the reporting calendar year and excludes all students who cancelled during the cancellation period.
- "Students Available for Graduation" is the number of students who began the program minus the number of students who have died, been incarcerated, or been called to active military duty.
- "Number of On-time Graduates" is the number of students who completed the program within 100% of the published program length within the reporting calendar year.
- "On-time Completion Rate" is the number of on-time graduates divided by the number of students available for graduation.
- "150% Graduates" is the number of students who completed the program within 150% of the program length (includes on-time graduates).
- "150% Completion Rate" is the number of students who completed the program in the reported calendar year within 150% of the published program length, including on-time graduates, divided by the number of students available for graduation.
- "Graduates Available for Employment" means the number of graduates minus the number of graduates unavailable for employment.
- "Graduates Unavailable for Employment" means the graduates who, after graduation, die, become incarcerated, are
 called to active military duty, are international students that leave the United States or do not have a visa allowing
 employment in the United States, or are continuing their education in an accredited or bureau-approved
 postsecondary institution.
- "Graduates Employed in the Field" means graduates who beginning within six months after a student completes the
 applicable educational program are gainfully employed, whose employment has been reported, and for whom the
 institution has documented verification of employment. For occupations for which the state requires passing an
 examination, the six months period begins after the announcement of the examination results for the first examination
 available after a student completes an applicable educational program.
- "Placement Rate Employed in the Field" is calculated by dividing the number of graduates gainfully employed in the field by the number of graduates available for employment.
- "Number of Graduates Taking Exam" is the number of graduates who took the first available exam in the reported calendar year.
- "First Available Exam Date" is the date for the first available exam after a student completed a program.
- "Passage Rate" is calculated by dividing the number of graduates who passed the exam by the number of graduates who took the reported licensing exam.
- "Number Who Passed First Available Exam" is the number of graduates who took and passed the first available licensing exam after completing the program.
- "Salary" is as reported by graduate or graduate's employer.
- "No Salary Information Reported" is the number of graduates for whom, after making reasonable attempts, the school was not able to obtain salary information.

Published: December 1, 2019 Page 6 of 7



(323) 277-8000 <u>www.uei.edu</u>

STUDENT'S RIGHT TO CANCEL

California Education Code Section 94919 (d), provides that the student has the right to cancel and obtain a refund of charges paid (excluding the registration fee) through attendance at the first class session, or the seventh day after enrollment, whichever is later. In accordance with California Education Code Section 94919(d), the institution's policy is that all new and re-entry students have the right to cancel the enrollment agreement until midnight of the seventh (7) day from the scheduled start date of the first module not including holidays (but does include weekends and in-service days).

In accordance with California Education Code Section 94919(b), Students shall notify the school in writing of the cancellation of their enrollment agreement ("Notice of Cancellation"). If the Notice of Cancellation is received by mail, it is effective when deposited in the mail properly addressed with postage prepaid. A student may cancel the enrollment agreement in the event the school cancels the program. All monies paid (with the exception of the registration Fee), will be returned to the student within thirty (30) days after either the school receives the applicant's Notice of Cancellation; or if the school cancels this agreement as described below.

A cancellation determination will be made by the institution for new and re-entry students on or before midnight of the fourteenth (14) consecutive calendar day from the scheduled start date of the first module (for re-entry students, it is the first module in which the student is enrolled upon returning to school), not including school-scheduled holidays and school-scheduled breaks (winter, spring, and summer breaks only) based on the following criteria:

- 1. Violation of the Student Code of Conduct.
- 2. Unable to obtain proof of high school graduation or equivalent.
- 3. Incomplete arrangements to fulfill financial obligations.

All new students whose Last Day of Attendance (LDA) falls on or before midnight of the fourteenth (14) consecutive calendar day from the scheduled start date of the first module, not including school-scheduled breaks (winter, spring, and summer breaks only) and any holidays published in the academic calendar in the catalog, will be assigned the status "Early Withdrawal" (EW). The determination date for "EW" will fall on the 14th absence consecutive calendar day from the student's LDA not including school-scheduled breaks (winter, spring, and summer breaks only) and any school-scheduled holidays, when the "EW" status will be automatically assigned by Electronic Student Database.

Note: Cancellations and Early Withdrawals will result in all charges being reversed with the exception of the registration fee which is non-refundable. The registration fee will be returned to all students who cancel their enrollment within three (3) business days from the date the enrollment agreement was signed at the following locations: Bakersfield, Fresno, Gardena, Riverside and Sacramento. In the event where the school cancels the program, any registration fees paid by the student will be refunded.

Published: December 1, 2019



(323) 277-8000 www.uei.edu

SCHOOL PERFORMANCE FACT SHEET CALENDAR YEARS 2017 & 2018

Heating Ventilation and Air Conditioning - 36 Weeks

On-Time Completion Rates (Graduation Rates)

Includes data for the two calendar years prior to reporting.

Calendar Year	Number of Students Who Began the Program	Students Available for Graduation	Number of On- Time Graduates	On-Time Completion Rate
2017	65	65	18	27%
2018	72	71	11	15%

Student's Initials	:Date:	
Initial only after v	ou have had sufficien	t time to read and understand the information.

Students Completing Within 150% of the Published Program Length

Calendar Year	Number of Students Who Began the Program	Students Available for Graduation	150% Graduates	150% Completion Rate
2017	65	65	36	55%
2018	72	71	29	40%

Student's Initials:	Date:
Initial only after you have ha	ad sufficient time to read and understand the information.

Published: December 1, 2019 Page 1 of 7



(323) 277-8000 <u>www.uei.edu</u>

Job Placement Rates (includes data for the two calendar years prior to reporting)

Calendar Year	Number of Students Who Began Program	Number of Graduates	Graduates Available for Employment	Graduates Employed in the Field	Placement Rate % Employed in the Field
2017	65	38	38	17	45%
2018	72	33	33	18	54%

You may obtain from the institution a list of the employment positions determined to be in the field for which a student received education and training. A copy of such listing is available in the school catalog posted at http://www.uei.edu/

Gainfully Employed Categories (includes data for the two calendar years prior to reporting)

Part-Time vs. Full-Time Employment

	Graduates Employed in the Field 20-29 Hours Per Week		Total Graduates Employed in the Field
2017	0	17	17
2018	0	18	18

Single Position vs. Concurrent Aggregated Position

	the Field in a Single	· •	Total Graduates Employed in the Field
2017	17	0	17
2018	18	0	18

Published: December 1, 2019 Page 2 of 7



(323) 277-8000 www.uei.edu

Self-Employed / Freelance Positions

Calendar Year	Graduates Employed who are Self-Employed or Working Freelance	Total Graduates Employed in the Field
2017	0	17
2018	0	18

Institutional Employment

Calendar Year	Graduates Employed in the Field who are Employed by the Institution, an Employer Owned by the Institution, or an Employer who Shares Ownership with the Institution.	Total Graduates Employed in the Field
2017	0	17
2018	1	18

Student's Initials:	Date:		_	
Initial only after yo	ou have had sufficier	nt time to read	and understand	the information.

Self-Employed / Freelance Positions

This program may result in freelance or self-employment.

- The work available to graduates of this program is usually for freelance or self-employment.
- This type of work may not be consistent.
- The period of employment can range from one day to weeks to several months.
- Hours worked in a day or week may be more or less than the traditional 8 hour work day or 40 hour work week.
- You can expect to spend unpaid time expanding your networks, advertising, promoting your services, or honing your skills.
- Once graduates begin to work freelance or are self-employed, they will be asked to provide documentation that they are employed as such so that they may be counted as placed for our job placement records.
- Students initialing this disclosure understand that either a majority or all of this school's graduates are employed in this manner and understand what comprises this work style.

Student's Initials:	:Date:		
Only initial after y	ou have had sufficient t	ime to read and understan	d the information

Published: December 1, 2019 Page 3 of 7



(323) 277-8000 <u>www.uei.edu</u>

License Examination Passage Rates (includes data for the two calendar years prior to reporting)

Calendar Year	Number of Graduates in Calendar Year	Number of Graduates Taking Exam	Number Who Passed First Available Exam	Number Who Failed First Available Exam	Passage Rate
2017	38	0	0	0	0
2018	33	0	0	0	0

No state agency licensure examination is required for the employment of graduates of this program.

Salary and Wage Information (includes data for the two calendar years prior to reporting)

Annual salary and wages reported for graduates employed in the field.

Calendar Year	Graduates Available for Employment	Graduates Employed in Field	\$10,001- \$15,000	\$15,001- \$20,000	\$20,001- \$25,000	, -,	,	\$35,001- \$40,000	\$40,001- \$45,000	\$45,001- \$50,000	\$50,001- \$55,000	No Salary Information Reported
2017	38	17	0	0	0	5	6	5	0	0	1	0
2018	33	18	0	0	1	7	7	0	1	0	2	0

A list of sources used to substantiate salary disclosures is available from the school. The institution verifies graduate

Published: December 1, 2019

Page 4 of 7



(323) 277-8000 www.uei.edu

Federal Student Loan Debt

Calendar Year(s)	Most recent three year cohort default rate, as reported by the United State Department of Education. ¹	The percentage of enrolled students in 2017/2018 receiving federal student loans to pay for this program.	The percentage of graduates in 2017/2018 who took out federal student loans to pay for this program.	The average amount of federal student loan debt of 2017/2018 graduates who took out federal student loans at this institution.
2017	14.3%	100%	100%	\$8,551
2018	11.6%	93%	91%	\$8,856

the percentage of this school's students who were m	r federal student loans is called the Cohort Default Rate (CDR). It shows nore than 270 days (9 months) behind on their federal student loans within is is the most recent CDR reported by the U.S. Department of Education.
Student's Initials:Date:	o read and understand the information.
	Postsecondary Education. Regardless of any information you may have ting salaries, or license exam passage rates, this fact sheet contains the
	act sheet that have not been satisfactorily answered by the institution may ary Education at 2535 Capitol Oaks Drive, Suite 400, Sacramento, CAper (888) 370-7589 or by fax (916) 263-1897.
Student Name - Print	<u> </u>
Student Signature	 Date
School Official	 Date

Published: December 1, 2019 Page 5 of 7



(323) 277-8000 www.uei.edu

Definitions

- "Number of Students Who Began the Program" means the number of students who began a program who were scheduled to complete the program within 100% of the published program length within the reporting calendar year and excludes all students who cancelled during the cancellation period.
- "Students Available for Graduation" is the number of students who began the program minus the number of students who have died, been incarcerated, or been called to active military duty.
- "Number of On-time Graduates" is the number of students who completed the program within 100% of the published program length within the reporting calendar year.
- "On-time Completion Rate" is the number of on-time graduates divided by the number of students available for graduation.
- "150% Graduates" is the number of students who completed the program within 150% of the program length (includes on-time graduates).
- "150% Completion Rate" is the number of students who completed the program in the reported calendar year within 150% of the published program length, including on-time graduates, divided by the number of students available for graduation.
- "Graduates Available for Employment" means the number of graduates minus the number of graduates unavailable for employment.
- "Graduates Unavailable for Employment" means the graduates who, after graduation, die, become incarcerated, are
 called to active military duty, are international students that leave the United States or do not have a visa allowing
 employment in the United States, or are continuing their education in an accredited or bureau-approved
 postsecondary institution.
- "Graduates Employed in the Field" means graduates who beginning within six months after a student completes the
 applicable educational program are gainfully employed, whose employment has been reported, and for whom the
 institution has documented verification of employment. For occupations for which the state requires passing an
 examination, the six months period begins after the announcement of the examination results for the first examination
 available after a student completes an applicable educational program.
- "Placement Rate Employed in the Field" is calculated by dividing the number of graduates gainfully employed in the field by the number of graduates available for employment.
- "Number of Graduates Taking Exam" is the number of graduates who took the first available exam in the reported calendar year.
- "First Available Exam Date" is the date for the first available exam after a student completed a program.
- "Passage Rate" is calculated by dividing the number of graduates who passed the exam by the number of graduates who took the reported licensing exam.
- "Number Who Passed First Available Exam" is the number of graduates who took and passed the first available licensing exam after completing the program.
- "Salary" is as reported by graduate or graduate's employer.
- "No Salary Information Reported" is the number of graduates for whom, after making reasonable attempts, the school was not able to obtain salary information.

Published: December 1, 2019 Page 6 of 7



(323) 277-8000 <u>www.uei.edu</u>

STUDENT'S RIGHT TO CANCEL

California Education Code Section 94919 (d), provides that the student has the right to cancel and obtain a refund of charges paid (excluding the registration fee) through attendance at the first class session, or the seventh day after enrollment, whichever is later. In accordance with California Education Code Section 94919(d), the institution's policy is that all new and re-entry students have the right to cancel the enrollment agreement until midnight of the seventh (7) day from the scheduled start date of the first module not including holidays (but does include weekends and in-service days).

In accordance with California Education Code Section 94919(b), Students shall notify the school in writing of the cancellation of their enrollment agreement ("Notice of Cancellation"). If the Notice of Cancellation is received by mail, it is effective when deposited in the mail properly addressed with postage prepaid. A student may cancel the enrollment agreement in the event the school cancels the program. All monies paid (with the exception of the registration Fee), will be returned to the student within thirty (30) days after either the school receives the applicant's Notice of Cancellation; or if the school cancels this agreement as described below.

A cancellation determination will be made by the institution for new and re-entry students on or before midnight of the fourteenth (14) consecutive calendar day from the scheduled start date of the first module (for re-entry students, it is the first module in which the student is enrolled upon returning to school), not including school-scheduled holidays and school-scheduled breaks (winter, spring, and summer breaks only) based on the following criteria:

- 1. Violation of the Student Code of Conduct.
- 2. Unable to obtain proof of high school graduation or equivalent.
- 3. Incomplete arrangements to fulfill financial obligations.

All new students whose Last Day of Attendance (LDA) falls on or before midnight of the fourteenth (14) consecutive calendar day from the scheduled start date of the first module, not including school-scheduled breaks (winter, spring, and summer breaks only) and any holidays published in the academic calendar in the catalog, will be assigned the status "Early Withdrawal" (EW). The determination date for "EW" will fall on the 14th absence consecutive calendar day from the student's LDA not including school-scheduled breaks (winter, spring, and summer breaks only) and any school-scheduled holidays, when the "EW" status will be automatically assigned by Electronic Student Database.

Note: Cancellations and Early Withdrawals will result in all charges being reversed with the exception of the registration fee which is non-refundable. The registration fee will be returned to all students who cancel their enrollment within three (3) business days from the date the enrollment agreement was signed at the following locations: Bakersfield, Fresno, Gardena, Riverside and Sacramento. In the event where the school cancels the program, any registration fees paid by the student will be refunded.

Published: December 1, 2019



(323) 277-8000 www.uei.edu

SCHOOL PERFORMANCE FACT SHEET CALENDAR YEARS 2017 & 2018

Medical Assistant - 36 Weeks

On-Time Completion Rates (Graduation Rates)

Includes data for the two calendar years prior to reporting.

Calendar Year	Number of Students Who Began the Program	Students Available for Graduation	Number of On- Time Graduates	On-Time Completion Rate
2017	279	279	49	17%
2018	294	294	115	39%

Student's Initials	:Date: _	
Initial only after y	ou have had suffi	cient time to read and understand the information.

Students Completing Within 150% of the Published Program Length

Calendar Year	Number of Students Who Began the Program	Students Available for Graduation	150% Graduates	150% Completion Rate
2017	279	279	178	63%
2018	294	294	182	61%

Student's Initials:	Date:
Initial only after you have ha	ad sufficient time to read and understand the information.

Published: December 1, 2019 Page 1 of 7



(323) 277-8000 www.uei.edu

Job Placement Rates (includes data for the two calendar years prior to reporting)

Calendar Year	Number of Students Who Began Program	Number of Graduates	Graduates Available for Employment	Graduates Employed in the Field	Placement Rate % Employed in the Field
2017	279	189	188	113	60%
2018	294	194	194	99	51%

You may obtain from the institution a list of the employment positions determined to be in the field for which a student received education and training. A copy of such listing is available in the school catalog posted at http://www.uei.edu/

Gainfully Employed Categories (includes data for the two calendar years prior to reporting)

Part-Time vs. Full-Time Employment

	Graduates Employed in the Field 20-29 Hours Per Week		Total Graduates Employed in the Field
2017	26	87	113
2018	11	88	99

Single Position vs. Concurrent Aggregated Position

	the Field in a Single	, , , , , , , , , , , , , , , , , , ,	Total Graduates Employed in the Field
2017	113	0	113
2018	99	0	99

Published: December 1, 2019 Page 2 of 7



(323) 277-8000 www.uei.edu

<u>Self-Employed / Freelance Positions</u>

Calendar Year	Graduates Employed who are Self-Employed or Working Freelance	Total Graduates Employed in the Field
2017	0	113
2018	0	99

Institutional Employment

Calendar Year	Graduates Employed in the Field who are Employed by the Institution, an Employer Owned by the Institution, or an Employer who Shares Ownership with the Institution.	Total Graduates Employed in the Field
2017	0	113
2018	0	99

Student's Initials:	Date:			
Initial only after yo	ou have had sufficient t	ime to read and	understand t	the information.

Self-Employed / Freelance Positions

This program may result in freelance or self-employment.

- The work available to graduates of this program is usually for freelance or self-employment.
- This type of work may not be consistent.
- The period of employment can range from one day to weeks to several months.
- Hours worked in a day or week may be more or less than the traditional 8 hour work day or 40 hour work week.
- You can expect to spend unpaid time expanding your networks, advertising, promoting your services, or honing your skills.
- Once graduates begin to work freelance or are self-employed, they will be asked to provide documentation that they are employed as such so that they may be counted as placed for our job placement records.
- Students initialing this disclosure understand that either a majority or all of this school's graduates are employed in this manner and understand what comprises this work style.

Student's Initials:	Date:			
Only initial after y	ou have had suffic	ient time to read and	d understand th	e information

Published: December 1, 2019 Page 3 of 7



(323) 277-8000 <u>www.uei.edu</u>

License Examination Passage Rates (includes data for the two calendar years prior to reporting)

Calendar Year	Number of Graduates in Calendar Year	Number of Graduates Taking Exam	Number Who Passed First Available Exam	Number Who Failed First Available Exam	Passage Rate
2017	189	0	0	0	0
2018	194	0	0	0	0

No state agency licensure examination is required for the employment of graduates of this program.

Salary and Wage Information (includes data for the two calendar years prior to reporting)

Annual salary and wages reported for graduates employed in the field.

Calendar Year	Graduates Available for Employment	Graduates Employed in Field		\$15,001- \$20,000	\$20,001- \$25,000		\$30,001- \$35,000	\$35,001- \$40,000		\$45,001- \$50,000	\$55,000	No Salary Information Reported
2017	188	113	17	6	67	15	2	0	0	0	0	6
2018	194	99	2	9	69	16	2	1	0	0	0	0

A list of sources used to substantiate salary disclosures is available from the school. The institution verifies graduate

employment and salary information through employer verifications or student attestations. Additionally, a student may obtain salary information by visiting the Bureau of Labor Statistics website at: https://www.bls.gov/

Student's Initials: ______ Date: ______
Initial only after you have had sufficient time to read and understand the information.

Cost of Educational Program

Total charges for the program for students completing on-time in 2017: \$19,900. Total charges may be higher for students that do not complete on-time.

Total charges for the program for students completing on-time in 2018: \$19,900. Total charges may be higher for students that do not complete on-time.

Student's Initials: ______ Date: ______
Initial only after you have had sufficient time to read and understand the information.

Published: December 1, 2019 Page 4 of 7



(323) 277-8000 www.uei.edu

Federal Student Loan Debt

Calendar Year(s)	Most recent three year cohort default rate, as reported by the United State Department of Education. ¹	The percentage of enrolled students in 2017/2018 receiving federal student loans to pay for this program.	The percentage of graduates in 2017/2018 who took out federal student loans to pay for this program.	The average amount of federal student loan debt of 2017/2018 graduates who took out federal student loans at this institution.
2017	14.3%	97%	97%	\$8,551
2018	11.6%	97%	98%	\$8,856

the percentage of this school's students who were m	r federal student loans is called the Cohort Default Rate (CDR). It shows nore than 270 days (9 months) behind on their federal student loans within is is the most recent CDR reported by the U.S. Department of Education.
Student's Initials:Date:	o read and understand the information.
	Postsecondary Education. Regardless of any information you may have ting salaries, or license exam passage rates, this fact sheet contains the
	act sheet that have not been satisfactorily answered by the institution may ary Education at 2535 Capitol Oaks Drive, Suite 400, Sacramento, CAper (888) 370-7589 or by fax (916) 263-1897.
Student Name - Print	<u> </u>
Student Signature	 Date
School Official	 Date

Published: December 1, 2019 Page 5 of 7



(323) 277-8000 www.uei.edu

Definitions

- "Number of Students Who Began the Program" means the number of students who began a program who were scheduled to complete the program within 100% of the published program length within the reporting calendar year and excludes all students who cancelled during the cancellation period.
- "Students Available for Graduation" is the number of students who began the program minus the number of students who have died, been incarcerated, or been called to active military duty.
- "Number of On-time Graduates" is the number of students who completed the program within 100% of the published program length within the reporting calendar year.
- "On-time Completion Rate" is the number of on-time graduates divided by the number of students available for graduation.
- "150% Graduates" is the number of students who completed the program within 150% of the program length (includes on-time graduates).
- "150% Completion Rate" is the number of students who completed the program in the reported calendar year within 150% of the published program length, including on-time graduates, divided by the number of students available for graduation.
- "Graduates Available for Employment" means the number of graduates minus the number of graduates unavailable for employment.
- "Graduates Unavailable for Employment" means the graduates who, after graduation, die, become incarcerated, are
 called to active military duty, are international students that leave the United States or do not have a visa allowing
 employment in the United States, or are continuing their education in an accredited or bureau-approved
 postsecondary institution.
- "Graduates Employed in the Field" means graduates who beginning within six months after a student completes the
 applicable educational program are gainfully employed, whose employment has been reported, and for whom the
 institution has documented verification of employment. For occupations for which the state requires passing an
 examination, the six months period begins after the announcement of the examination results for the first examination
 available after a student completes an applicable educational program.
- "Placement Rate Employed in the Field" is calculated by dividing the number of graduates gainfully employed in the field by the number of graduates available for employment.
- "Number of Graduates Taking Exam" is the number of graduates who took the first available exam in the reported calendar year.
- "First Available Exam Date" is the date for the first available exam after a student completed a program.
- "Passage Rate" is calculated by dividing the number of graduates who passed the exam by the number of graduates who took the reported licensing exam.
- "Number Who Passed First Available Exam" is the number of graduates who took and passed the first available licensing exam after completing the program.
- "Salary" is as reported by graduate or graduate's employer.
- "No Salary Information Reported" is the number of graduates for whom, after making reasonable attempts, the school was not able to obtain salary information.

Published: December 1, 2019 Page 6 of 7



(323) 277-8000 <u>www.uei.edu</u>

STUDENT'S RIGHT TO CANCEL

California Education Code Section 94919 (d), provides that the student has the right to cancel and obtain a refund of charges paid (excluding the registration fee) through attendance at the first class session, or the seventh day after enrollment, whichever is later. In accordance with California Education Code Section 94919(d), the institution's policy is that all new and re-entry students have the right to cancel the enrollment agreement until midnight of the seventh (7) day from the scheduled start date of the first module not including holidays (but does include weekends and in-service days).

In accordance with California Education Code Section 94919(b), Students shall notify the school in writing of the cancellation of their enrollment agreement ("Notice of Cancellation"). If the Notice of Cancellation is received by mail, it is effective when deposited in the mail properly addressed with postage prepaid. A student may cancel the enrollment agreement in the event the school cancels the program. All monies paid (with the exception of the registration Fee), will be returned to the student within thirty (30) days after either the school receives the applicant's Notice of Cancellation; or if the school cancels this agreement as described below.

A cancellation determination will be made by the institution for new and re-entry students on or before midnight of the fourteenth (14) consecutive calendar day from the scheduled start date of the first module (for re-entry students, it is the first module in which the student is enrolled upon returning to school), not including school-scheduled holidays and school-scheduled breaks (winter, spring, and summer breaks only) based on the following criteria:

- 1. Violation of the Student Code of Conduct.
- 2. Unable to obtain proof of high school graduation or equivalent.
- 3. Incomplete arrangements to fulfill financial obligations.

All new students whose Last Day of Attendance (LDA) falls on or before midnight of the fourteenth (14) consecutive calendar day from the scheduled start date of the first module, not including school-scheduled breaks (winter, spring, and summer breaks only) and any holidays published in the academic calendar in the catalog, will be assigned the status "Early Withdrawal" (EW). The determination date for "EW" will fall on the 14th absence consecutive calendar day from the student's LDA not including school-scheduled breaks (winter, spring, and summer breaks only) and any school-scheduled holidays, when the "EW" status will be automatically assigned by Electronic Student Database.

Note: Cancellations and Early Withdrawals will result in all charges being reversed with the exception of the registration fee which is non-refundable. The registration fee will be returned to all students who cancel their enrollment within three (3) business days from the date the enrollment agreement was signed at the following locations: Bakersfield, Fresno, Gardena, Riverside and Sacramento. In the event where the school cancels the program, any registration fees paid by the student will be refunded.

Published: December 1, 2019



(323) 277-8000 www.uei.edu

SCHOOL PERFORMANCE FACT SHEET CALENDAR YEARS 2017 & 2018

Medical Office Specialist - 36 Weeks

On-Time Completion Rates (Graduation Rates)

Includes data for the two calendar years prior to reporting.

Calendar Year	Number of Students Who Began the Program	Students Available for Graduation	Number of On- Time Graduates	On-Time Completion Rate
2017	32	32	5	15%
2018	54	54	19	35%

Student's Initials	:Date: _	
Initial only after y	ou have had suffic	eient time to read and understand the information.

Students Completing Within 150% of the Published Program Length

Calendar Year	Number of Students Who Began the Program	Students Available for Graduation	150% Graduates	150% Completion Rate
2017	32	32	22	68%
2018	54	54	37	68%

Student's Initials:	Date:
Initial only after you have ha	ad sufficient time to read and understand the information.

Published: December 1, 2019 Page 1 of 7



(323) 277-8000 www.uei.edu

Job Placement Rates (includes data for the two calendar years prior to reporting)

Calendar Year	Number of Students Who Began Program	Number of Graduates	Graduates Available for Employment	Graduates Employed in the Field	Placement Rate % Employed in the Field
2017	32	23	23	15	65%
2018	54	40	40	18	45%

You may obtain from the institution a list of the employment positions determined to be in the field for which a student received education and training. A copy of such listing is available in the school catalog posted at http://www.uei.edu/

Gainfully Employed Categories (includes data for the two calendar years prior to reporting)

Part-Time vs. Full-Time Employment

	Graduates Employed in the Field 20-29 Hours Per Week		Total Graduates Employed in the Field
2017	1	14	15
2018	3	15	18

Single Position vs. Concurrent Aggregated Position

	the Field in a Single		Total Graduates Employed in the Field
2017	15	0	15
2018	18	0	18

Published: December 1, 2019 Page 2 of 7



(323) 277-8000 www.uei.edu

<u>Self-Employed / Freelance Positions</u>

Calendar Year	Graduates Employed who are Self-Employed or Working Freelance	Total Graduates Employed in the Field
2017	0	15
2018	0	18

Institutional Employment

Calendar Year	Graduates Employed in the Field who are Employed by the Institution, an Employer Owned by the Institution, or an Employer who Shares Ownership with the Institution.	Total Graduates Employed in the Field
2017	0	15
2018	0	18

Student's Initials:	Date:		_	
Initial only after yo	ou have had sufficier	nt time to read	and understand	the information.

Self-Employed / Freelance Positions

This program may result in freelance or self-employment.

- The work available to graduates of this program is usually for freelance or self-employment.
- This type of work may not be consistent.
- The period of employment can range from one day to weeks to several months.
- Hours worked in a day or week may be more or less than the traditional 8 hour work day or 40 hour work week.
- You can expect to spend unpaid time expanding your networks, advertising, promoting your services, or honing your skills.
- Once graduates begin to work freelance or are self-employed, they will be asked to provide documentation that they are employed as such so that they may be counted as placed for our job placement records.
- Students initialing this disclosure understand that either a majority or all of this school's graduates are employed in this manner and understand what comprises this work style.

Student's Initials:	Date:			
Only initial after y	ou have had suffic	ient time to read and	d understand th	e information

Published: December 1, 2019 Page 3 of 7



(323) 277-8000 www.uei.edu

License Examination Passage Rates (includes data for the two calendar years prior to reporting)

Calendar Year	Number of Graduates in Calendar Year	Number of Graduates Taking Exam	Number Who Passed First Available Exam	Number Who Failed First Available Exam	Passage Rate
2017	23	0	0	0	0
2018	40	0	0	0	0

No state agency licensure examination is required for the employment of graduates of this program.

Salary and Wage Information (includes data for the two calendar years prior to reporting)

Annual salary and wages reported for graduates employed in the field.

Calendar Year	Graduates Available for Employment	Graduates Employed in Field		\$15,001- \$20,000	\$20,001- \$25,000	, -,	,	\$35,001- \$40,000			\$55,000	No Salary Information Reported
2017	23	15	0	0	10	1	2	0	0	0	0	2
2018	40	18	0	3	14	1	0	0	0	0	0	0

A list of sources used to substantiate salary disclosures is available from the school. The institution verifies graduate

employment and salary information through employer verifications or student attestations. Additionally, a student may obtain salary information by visiting the Bureau of Labor Statistics website at: https://www.bls.gov/ Student's Initials: Initial only after you have had sufficient time to read and understand the information. **Cost of Educational Program** Total charges for the program for students completing on-time in 2017: \$19,900. Total charges may be higher for students that do not complete on-time. Total charges for the program for students completing on-time in 2018: \$19,900. Total charges may be higher for students that do not complete on-time. Student's Initials: Date: Initial only after you have had sufficient time to read and understand the information.

Published: December 1, 2019

Page 4 of 7



(323) 277-8000 www.uei.edu

Federal Student Loan Debt

Calendar Year(s)	Most recent three year cohort default rate, as reported by the United State Department of Education. ¹	The percentage of enrolled students in 2017/2018 receiving federal student loans to pay for this program.	The percentage of graduates in 2017/2018 who took out federal student loans to pay for this program.	The average amount of federal student loan debt of 2017/2018 graduates who took out federal student loans at this institution.
2017	14.3%	100%	100%	\$8,551
2018	11.6%	98%	98%	\$8,856

the percentage of this school's students who were mo	ore than 270 days (9 months) behind on their federal student loans within is the most recent CDR reported by the U.S. Department of Education.
Student's Initials:Date: Initial only after you have had sufficient time to	read and understand the information.
	Postsecondary Education. Regardless of any information you may have ng salaries, or license exam passage rates, this fact sheet contains the
	ct sheet that have not been satisfactorily answered by the institution may ary Education at 2535 Capitol Oaks Drive, Suite 400, Sacramento, CA er (888) 370-7589 or by fax (916) 263-1897.
Student Name - Print	_
Student Signature	Date
School Official	Date

Published: December 1, 2019 Page 5 of 7



(323) 277-8000 www.uei.edu

Definitions

- "Number of Students Who Began the Program" means the number of students who began a program who were scheduled to complete the program within 100% of the published program length within the reporting calendar year and excludes all students who cancelled during the cancellation period.
- "Students Available for Graduation" is the number of students who began the program minus the number of students who have died, been incarcerated, or been called to active military duty.
- "Number of On-time Graduates" is the number of students who completed the program within 100% of the published program length within the reporting calendar year.
- "On-time Completion Rate" is the number of on-time graduates divided by the number of students available for graduation.
- "150% Graduates" is the number of students who completed the program within 150% of the program length (includes on-time graduates).
- "150% Completion Rate" is the number of students who completed the program in the reported calendar year within 150% of the published program length, including on-time graduates, divided by the number of students available for graduation.
- "Graduates Available for Employment" means the number of graduates minus the number of graduates unavailable for employment.
- "Graduates Unavailable for Employment" means the graduates who, after graduation, die, become incarcerated, are
 called to active military duty, are international students that leave the United States or do not have a visa allowing
 employment in the United States, or are continuing their education in an accredited or bureau-approved
 postsecondary institution.
- "Graduates Employed in the Field" means graduates who beginning within six months after a student completes the
 applicable educational program are gainfully employed, whose employment has been reported, and for whom the
 institution has documented verification of employment. For occupations for which the state requires passing an
 examination, the six months period begins after the announcement of the examination results for the first examination
 available after a student completes an applicable educational program.
- "Placement Rate Employed in the Field" is calculated by dividing the number of graduates gainfully employed in the field by the number of graduates available for employment.
- "Number of Graduates Taking Exam" is the number of graduates who took the first available exam in the reported calendar year.
- "First Available Exam Date" is the date for the first available exam after a student completed a program.
- "Passage Rate" is calculated by dividing the number of graduates who passed the exam by the number of graduates who took the reported licensing exam.
- "Number Who Passed First Available Exam" is the number of graduates who took and passed the first available licensing exam after completing the program.
- "Salary" is as reported by graduate or graduate's employer.
- "No Salary Information Reported" is the number of graduates for whom, after making reasonable attempts, the school was not able to obtain salary information.

Published: December 1, 2019 Page 6 of 7



(323) 277-8000 <u>www.uei.edu</u>

STUDENT'S RIGHT TO CANCEL

California Education Code Section 94919 (d), provides that the student has the right to cancel and obtain a refund of charges paid (excluding the registration fee) through attendance at the first class session, or the seventh day after enrollment, whichever is later. In accordance with California Education Code Section 94919(d), the institution's policy is that all new and re-entry students have the right to cancel the enrollment agreement until midnight of the seventh (7) day from the scheduled start date of the first module not including holidays (but does include weekends and in-service days).

In accordance with California Education Code Section 94919(b), Students shall notify the school in writing of the cancellation of their enrollment agreement ("Notice of Cancellation"). If the Notice of Cancellation is received by mail, it is effective when deposited in the mail properly addressed with postage prepaid. A student may cancel the enrollment agreement in the event the school cancels the program. All monies paid (with the exception of the registration Fee), will be returned to the student within thirty (30) days after either the school receives the applicant's Notice of Cancellation; or if the school cancels this agreement as described below.

A cancellation determination will be made by the institution for new and re-entry students on or before midnight of the fourteenth (14) consecutive calendar day from the scheduled start date of the first module (for re-entry students, it is the first module in which the student is enrolled upon returning to school), not including school-scheduled holidays and school-scheduled breaks (winter, spring, and summer breaks only) based on the following criteria:

- 1. Violation of the Student Code of Conduct.
- 2. Unable to obtain proof of high school graduation or equivalent.
- 3. Incomplete arrangements to fulfill financial obligations.

All new students whose Last Day of Attendance (LDA) falls on or before midnight of the fourteenth (14) consecutive calendar day from the scheduled start date of the first module, not including school-scheduled breaks (winter, spring, and summer breaks only) and any holidays published in the academic calendar in the catalog, will be assigned the status "Early Withdrawal" (EW). The determination date for "EW" will fall on the 14th absence consecutive calendar day from the student's LDA not including school-scheduled breaks (winter, spring, and summer breaks only) and any school-scheduled holidays, when the "EW" status will be automatically assigned by Electronic Student Database.

Note: Cancellations and Early Withdrawals will result in all charges being reversed with the exception of the registration fee which is non-refundable. The registration fee will be returned to all students who cancel their enrollment within three (3) business days from the date the enrollment agreement was signed at the following locations: Bakersfield, Fresno, Gardena, Riverside and Sacramento. In the event where the school cancels the program, any registration fees paid by the student will be refunded.

Published: December 1, 2019



UEI Ontario COLLEGE 4730 Ontario Mills Pkwy.,Ontario, CA 91764

(909) 476-2424 www.uei.edu

SCHOOL PERFORMANCE FACT SHEET **CALENDAR YEARS 2017 & 2018**

Business Office Administration - 36 Weeks

On-Time Completion Rates (Graduation Rates)

Includes data for the two calendar years prior to reporting.

Calendar Year	Number of Students Who Began the Program	Students Available for Graduation	Number of On- Time Graduates	On-Time Completion Rate
2017	50	49	9	18%
2018	41	40	18	45%

Student's Initials:	_Date:
Initial only after you have ha	ad sufficient time to read and understand the information.

Students Completing Within 150% of the Published Program Length

Calendar Year	Number of Students Who Began the Program	Students Available for Graduation	150% Graduates	150% Completion Rate
2017	50	49	24	48%
2018	41	40	23	57%

Student's Initials:	Date:
Initial only after you have ha	ad sufficient time to read and understand the information.

Published: December 1, 2019 Page 1 of 7



COLLEGE 4730 Ontario Mills Pkwy.,Ontario, CA 91764

(909) 476-2424 www.uei.edu

Job Placement Rates (includes data for the two calendar years prior to reporting)

Calendar Year	Number of Students Who Began Program	Number of Graduates	Graduates Available for Employment	Graduates Employed in the Field	Placement Rate % Employed in the Field
2017	50	24	24	14	58%
2018	41	25	25	12	48%

You may obtain from the institution a list of the employment positions determined to be in the field for which a student received education and training. A copy of such listing is available in the school catalog posted at http://www.uei.edu/

Gainfully Employed Categories (includes data for the two calendar years prior to reporting)

Part-Time vs. Full-Time Employment

	Graduates Employed in the Field 20-29 Hours Per Week		Total Graduates Employed in the Field
2017	1	13	14
2018	4	8	12

Single Position vs. Concurrent Aggregated Position

	the Field in a Single	· •	Total Graduates Employed in the Field	
2017	14	0	14	
2018	12	0	12	

Published: December 1, 2019 Page 2 of 7



COLLEGE 4730 Ontario Mills Pkwy.,Ontario, CA 91764

(909) 476-2424 www.uei.edu

Self-Employed / Freelance Positions

Calendar Year	Graduates Employed who are Self-Employed or Working Freelance	Total Graduates Employed in the Field
2017	0	14
2018	0	12

Institutional Employment

Calendar Year	Graduates Employed in the Field who are Employed by the Institution, an Employer Owned by the Institution, or an Employer who Shares Ownership with the Institution.	Total Graduates Employed in the Field
2017	0	14
2018	1	12

Student's Initials:	Date:			
Initial only after yo	ou have had sufficient	time to read and	l understand	the information.

Self-Employed / Freelance Positions

This program may result in freelance or self-employment.

- The work available to graduates of this program is usually for freelance or self-employment.
- This type of work may not be consistent.
- The period of employment can range from one day to weeks to several months.
- Hours worked in a day or week may be more or less than the traditional 8 hour work day or 40 hour work week.
- You can expect to spend unpaid time expanding your networks, advertising, promoting your services, or honing your skills.
- Once graduates begin to work freelance or are self-employed, they will be asked to provide documentation that they are employed as such so that they may be counted as placed for our job placement records.
- Students initialing this disclosure understand that either a majority or all of this school's graduates are employed in this manner and understand what comprises this work style.

Student's Initials:	:Date:		
Only initial after y	ou have had sufficient t	ime to read and understan	d the information

Published: December 1, 2019 Page 3 of 7



Ontario 4730 Ontario Mills Pkwy.,Ontario, CA 91764

(909) 476-2424 www.uei.edu

License Examination Passage Rates (includes data for the two calendar years prior to reporting)

Calendar Year	Number of Graduates in Calendar Year	Number of Graduates Taking Exam	Number Who Passed First Available Exam	Number Who Failed First Available Exam	Passage Rate
2017	24	0	0	0	0
2018	25	0	0	0	0

No state agency licensure examination is required for the employment of graduates of this program.

Salary and Wage Information (includes data for the two calendar years prior to reporting)

Annual salary and wages reported for graduates employed in the field.

Calendar Year		Graduates Employed in Field		\$15,001- \$20,000	\$20,001- \$25,000		,	\$35,001- \$40,000	\$40,001- \$45,000	\$45,001- \$50,000	\$50,001- \$55,000	No Salary Information Reported
2017	24	14	1	0	3	7	3	0	0	0	0	0
2018	25	12	2	2	2	0	3	1	1	0	1	0

A list of sources used to substantiate salary disclosures is available from the school. The institution verifies graduate

employment and salary information through employer verifications or student attestations. Additionally, a student may obtain salary information by visiting the Bureau of Labor Statistics website at: https://www.bls.gov/

Student's Initials: ______ Date: ______
Initial only after you have had sufficient time to read and understand the information.

Cost of Educational Program

Total charges for the program for students completing on-time in 2017: \$19,900. Total charges may be higher for students that do not complete on-time.

Total charges for the program for students completing on-time in 2018: \$19,900. Total charges may be higher for students that do not complete on-time.

Student's Initials: ______ Date: ______
Initial only after you have had sufficient time to read and understand the information.

Published: December 1, 2019

Page 4 of 7



Ontario 4730 Ontario Mills Pkwy.,Ontario, CA 91764

(909) 476-2424 www.uei.edu

Federal Student Loan Debt

Calendar Year(s)	Most recent three year cohort default rate, as reported by the United State Department of Education. ¹	The percentage of enrolled students in 2017/2018 receiving federal student loans to pay for this program.	The percentage of graduates in 2017/2018 who took out federal student loans to pay for this program.	The average amount of federal student loan debt of 2017/2018 graduates who took out federal student loans at this institution.
2017	14.3%	88%	84%	\$8,456
2018	11.6%	80%	68%	\$8,904

the percentage of this school's students who were mo	tederal student loans is called the Cohort Default Rate (CDR). It shows ore than 270 days (9 months) behind on their federal student loans within is the most recent CDR reported by the U.S. Department of Education.
Student's Initials:Date: Initial only after you have had sufficient time to	read and understand the information.
	Postsecondary Education. Regardless of any information you may have ng salaries, or license exam passage rates, this fact sheet contains the
, ,	ct sheet that have not been satisfactorily answered by the institution may ry Education at 2535 Capitol Oaks Drive, Suite 400, Sacramento, CA er (888) 370-7589 or by fax (916) 263-1897.
Student Name - Print	_
Student Signature	Date
School Official	Date



4730 Ontario Mills Pkwy., Ontario, CA 91764

(909) 476-2424 www.uei.edu

Definitions

- "Number of Students Who Began the Program" means the number of students who began a program who were scheduled to complete the program within 100% of the published program length within the reporting calendar year and excludes all students who cancelled during the cancellation period.
- "Students Available for Graduation" is the number of students who began the program minus the number of students who have died, been incarcerated, or been called to active military duty.
- "Number of On-time Graduates" is the number of students who completed the program within 100% of the published program length within the reporting calendar year.
- "On-time Completion Rate" is the number of on-time graduates divided by the number of students available for graduation.
- "150% Graduates" is the number of students who completed the program within 150% of the program length (includes on-time graduates).
- "150% Completion Rate" is the number of students who completed the program in the reported calendar year within 150% of the published program length, including on-time graduates, divided by the number of students available for graduation.
- "Graduates Available for Employment" means the number of graduates minus the number of graduates unavailable for employment.
- "Graduates Unavailable for Employment" means the graduates who, after graduation, die, become incarcerated, are
 called to active military duty, are international students that leave the United States or do not have a visa allowing
 employment in the United States, or are continuing their education in an accredited or bureau-approved
 postsecondary institution.
- "Graduates Employed in the Field" means graduates who beginning within six months after a student completes the
 applicable educational program are gainfully employed, whose employment has been reported, and for whom the
 institution has documented verification of employment. For occupations for which the state requires passing an
 examination, the six months period begins after the announcement of the examination results for the first examination
 available after a student completes an applicable educational program.
- "Placement Rate Employed in the Field" is calculated by dividing the number of graduates gainfully employed in the field by the number of graduates available for employment.
- "Number of Graduates Taking Exam" is the number of graduates who took the first available exam in the reported calendar year.
- "First Available Exam Date" is the date for the first available exam after a student completed a program.
- "Passage Rate" is calculated by dividing the number of graduates who passed the exam by the number of graduates who took the reported licensing exam.
- "Number Who Passed First Available Exam" is the number of graduates who took and passed the first available licensing exam after completing the program.
- "Salary" is as reported by graduate or graduate's employer.
- "No Salary Information Reported" is the number of graduates for whom, after making reasonable attempts, the school was not able to obtain salary information.

Published: December 1, 2019 Page 6 of 7



4730 Ontario Mills Pkwy.,Ontario, CA 91764 (909) 476-2424 www.uei.edu

STUDENT'S RIGHT TO CANCEL

California Education Code Section 94919 (d), provides that the student has the right to cancel and obtain a refund of charges paid (excluding the registration fee) through attendance at the first class session, or the seventh day after enrollment, whichever is later. In accordance with California Education Code Section 94919(d), the institution's policy is that all new and re-entry students have the right to cancel the enrollment agreement until midnight of the seventh (7) day from the scheduled start date of the first module not including holidays (but does include weekends and in-service days).

In accordance with California Education Code Section 94919(b), Students shall notify the school in writing of the cancellation of their enrollment agreement ("Notice of Cancellation"). If the Notice of Cancellation is received by mail, it is effective when deposited in the mail properly addressed with postage prepaid. A student may cancel the enrollment agreement in the event the school cancels the program. All monies paid (with the exception of the registration Fee), will be returned to the student within thirty (30) days after either the school receives the applicant's Notice of Cancellation; or if the school cancels this agreement as described below.

A cancellation determination will be made by the institution for new and re-entry students on or before midnight of the fourteenth (14) consecutive calendar day from the scheduled start date of the first module (for re-entry students, it is the first module in which the student is enrolled upon returning to school), not including school-scheduled holidays and school-scheduled breaks (winter, spring, and summer breaks only) based on the following criteria:

- 1. Violation of the Student Code of Conduct.
- 2. Unable to obtain proof of high school graduation or equivalent.
- 3. Incomplete arrangements to fulfill financial obligations.

All new students whose Last Day of Attendance (LDA) falls on or before midnight of the fourteenth (14) consecutive calendar day from the scheduled start date of the first module, not including school-scheduled breaks (winter, spring, and summer breaks only) and any holidays published in the academic calendar in the catalog, will be assigned the status "Early Withdrawal" (EW). The determination date for "EW" will fall on the 14th absence consecutive calendar day from the student's LDA not including school-scheduled breaks (winter, spring, and summer breaks only) and any school-scheduled holidays, when the "EW" status will be automatically assigned by Electronic Student Database.

Note: Cancellations and Early Withdrawals will result in all charges being reversed with the exception of the registration fee which is non-refundable. The registration fee will be returned to all students who cancel their enrollment within three (3) business days from the date the enrollment agreement was signed at the following locations: Bakersfield, Fresno, Gardena, Riverside and Sacramento. In the event where the school cancels the program, any registration fees paid by the student will be refunded.

Published: December 1, 2019



UEI Ontario COLLEGE 4730 Ontario Mills Pkwy.,Ontario, CA 91764

(909) 476-2424 www.uei.edu

SCHOOL PERFORMANCE FACT SHEET **CALENDAR YEARS 2017 & 2018**

Computer Systems Technician - 34 Weeks

On-Time Completion Rates (Graduation Rates)

Includes data for the two calendar years prior to reporting.

Calendar Year	Number of Students Who Began the Program	Students Available for Graduation	Number of On- Time Graduates	On-Time Completion Rate
2017	63	62	14	22%
2018	17	17	4	23%

Student's Initials:	Date:		
Initial only after vo	ou have had sufficient tir	me to read and understar	nd the information.

Students Completing Within 150% of the Published Program Length

Calendar Year	Number of Students Who Began the Program	Students Available for Graduation	150% Graduates	150% Completion Rate
2017	63	62	38	61%
2018	17	17	10	58%

Student's Initials:	Date:
Initial only after you have ha	ad sufficient time to read and understand the information.

Published: December 1, 2019 Page 1 of 7



COLLEGE 4730 Ontario Mills Pkwy.,Ontario, CA 91764

(909) 476-2424 www.uei.edu

Job Placement Rates (includes data for the two calendar years prior to reporting)

Calendar Year	Number of Students Who Began Program	Number of Graduates	Graduates Available for Employment	Graduates Employed in the Field	Placement Rate % Employed in the Field
2017	63	40	40	24	60%
2018	17	10	10	3	30%

You may obtain from the institution a list of the employment positions determined to be in the field for which a student received education and training. A copy of such listing is available in the school catalog posted at http://www.uei.edu/

Gainfully Employed Categories (includes data for the two calendar years prior to reporting)

Part-Time vs. Full-Time Employment

	Graduates Employed in the Field 20-29 Hours Per Week		Total Graduates Employed in the Field
2017	4	20	24
2018	1	2	3

Single Position vs. Concurrent Aggregated Position

	the Field in a Single	· •	Total Graduates Employed in the Field
2017	24	0	24
2018	3	0	3

Published: December 1, 2019 Page 2 of 7



COLLEGE 4730 Ontario Mills Pkwy., Ontario, CA 91764

(909) 476-2424 www.uei.edu

Self-Employed / Freelance Positions

Calendar Year	Graduates Employed who are Self-Employed or Working Freelance	Total Graduates Employed in the Field
2017	1	24
2018	0	3

Institutional Employment

Calendar Year	Graduates Employed in the Field who are Employed by the Institution, an Employer Owned by the Institution, or an Employer who Shares Ownership with the Institution.	Total Graduates Employed in the Field
2017	0	24
2018	0	3

Student's Initials:	Date:		_	
Initial only after yo	ou have had sufficier	nt time to read	and understand	the information.

Self-Employed / Freelance Positions

This program may result in freelance or self-employment.

- The work available to graduates of this program is usually for freelance or self-employment.
- This type of work may not be consistent.
- The period of employment can range from one day to weeks to several months.
- Hours worked in a day or week may be more or less than the traditional 8 hour work day or 40 hour work week.
- You can expect to spend unpaid time expanding your networks, advertising, promoting your services, or honing your skills.
- Once graduates begin to work freelance or are self-employed, they will be asked to provide documentation that they
 are employed as such so that they may be counted as placed for our job placement records.
- Students initialing this disclosure understand that either a majority or all of this school's graduates are employed in this manner and understand what comprises this work style.

Student's Initials:	:Date:		
Only initial after y	ou have had sufficient tin	ne to read and understand the	e information

Published: December 1, 2019 Page 3 of 7



Ontario 4730 Ontario Mills Pkwy.,Ontario, CA 91764

(909) 476-2424 www.uei.edu

License Examination Passage Rates (includes data for the two calendar years prior to reporting)

Calendar Year	Number of Graduates in Calendar Year	Number of Graduates Taking Exam	Number Who Passed First Available Exam	Number Who Failed First Available Exam	Passage Rate
2017	40	0	0	0	0
2018	10	0	0	0	0

No state agency licensure examination is required for the employment of graduates of this program.

Salary and Wage Information (includes data for the two calendar years prior to reporting)

Annual salary and wages reported for graduates employed in the field.

Calendar Year	Graduates Available for Employment	Graduates Employed in Field	\$10,001- \$15,000	\$15,001- \$20,000	\$20,001- \$25,000	, .,	,	\$35,001- \$40,000	\$40,001- \$45,000	\$45,001- \$50,000	\$50,001- \$55,000	No Salary Information Reported
2017	40	24	1	1	8	3	8	0	0	0	0	3
2018	10	3	1	0	1	0	0	1	0	0	0	0

A list of sources used to substantiate salary disclosures is available from the school. The institution verifies graduate

Published: December 1, 2019

Page 4 of 7



Ontario 4730 Ontario Mills Pkwy.,Ontario, CA 91764

(909) 476-2424 <u>www.uei.edu</u>

Federal Student Loan Debt

Calendar Year(s)	Most recent three year cohort default rate, as reported by the United State Department of Education. ¹	The percentage of enrolled students in 2017/2018 receiving federal student loans to pay for this program.	The percentage of graduates in 2017/2018 who took out federal student loans to pay for this program.	The average amount of federal student loan debt of 2017/2018 graduates who took out federal student loans at this institution.
2017	14.3%	86%	80%	\$8,456
2018	11.6%	94%	90%	\$8,904

the percentage of this school's students who were m	ore than 270 days (9 months) behind on their federal student loans within is the most recent CDR reported by the U.S. Department of Education.
Student's Initials:Date: Initial only after you have had sufficient time to	read and understand the information.
	Postsecondary Education. Regardless of any information you may have ing salaries, or license exam passage rates, this fact sheet contains the
, ,	act sheet that have not been satisfactorily answered by the institution may ary Education at 2535 Capitol Oaks Drive, Suite 400, Sacramento, CAper (888) 370-7589 or by fax (916) 263-1897.
Student Name - Print	_
Student Signature	Date
School Official	Date

Published: December 1, 2019 Page 5 of 7



4730 Ontario Mills Pkwy., Ontario, CA 91764

(909) 476-2424 www.uei.edu

Definitions

- "Number of Students Who Began the Program" means the number of students who began a program who were scheduled to complete the program within 100% of the published program length within the reporting calendar year and excludes all students who cancelled during the cancellation period.
- "Students Available for Graduation" is the number of students who began the program minus the number of students who have died, been incarcerated, or been called to active military duty.
- "Number of On-time Graduates" is the number of students who completed the program within 100% of the published program length within the reporting calendar year.
- "On-time Completion Rate" is the number of on-time graduates divided by the number of students available for graduation.
- "150% Graduates" is the number of students who completed the program within 150% of the program length (includes on-time graduates).
- "150% Completion Rate" is the number of students who completed the program in the reported calendar year within 150% of the published program length, including on-time graduates, divided by the number of students available for graduation.
- "Graduates Available for Employment" means the number of graduates minus the number of graduates unavailable for employment.
- "Graduates Unavailable for Employment" means the graduates who, after graduation, die, become incarcerated, are
 called to active military duty, are international students that leave the United States or do not have a visa allowing
 employment in the United States, or are continuing their education in an accredited or bureau-approved
 postsecondary institution.
- "Graduates Employed in the Field" means graduates who beginning within six months after a student completes the
 applicable educational program are gainfully employed, whose employment has been reported, and for whom the
 institution has documented verification of employment. For occupations for which the state requires passing an
 examination, the six months period begins after the announcement of the examination results for the first examination
 available after a student completes an applicable educational program.
- "Placement Rate Employed in the Field" is calculated by dividing the number of graduates gainfully employed in the field by the number of graduates available for employment.
- "Number of Graduates Taking Exam" is the number of graduates who took the first available exam in the reported calendar year.
- "First Available Exam Date" is the date for the first available exam after a student completed a program.
- "Passage Rate" is calculated by dividing the number of graduates who passed the exam by the number of graduates who took the reported licensing exam.
- "Number Who Passed First Available Exam" is the number of graduates who took and passed the first available licensing exam after completing the program.
- "Salary" is as reported by graduate or graduate's employer.
- "No Salary Information Reported" is the number of graduates for whom, after making reasonable attempts, the school was not able to obtain salary information.

Published: December 1, 2019



4730 Ontario Mills Pkwy.,Ontario, CA 91764

(909) 476-2424 www.uei.edu

STUDENT'S RIGHT TO CANCEL

California Education Code Section 94919 (d), provides that the student has the right to cancel and obtain a refund of charges paid (excluding the registration fee) through attendance at the first class session, or the seventh day after enrollment, whichever is later. In accordance with California Education Code Section 94919(d), the institution's policy is that all new and re-entry students have the right to cancel the enrollment agreement until midnight of the seventh (7) day from the scheduled start date of the first module not including holidays (but does include weekends and in-service days).

In accordance with California Education Code Section 94919(b), Students shall notify the school in writing of the cancellation of their enrollment agreement ("Notice of Cancellation"). If the Notice of Cancellation is received by mail, it is effective when deposited in the mail properly addressed with postage prepaid. A student may cancel the enrollment agreement in the event the school cancels the program. All monies paid (with the exception of the registration Fee), will be returned to the student within thirty (30) days after either the school receives the applicant's Notice of Cancellation; or if the school cancels this agreement as described below.

A cancellation determination will be made by the institution for new and re-entry students on or before midnight of the fourteenth (14) consecutive calendar day from the scheduled start date of the first module (for re-entry students, it is the first module in which the student is enrolled upon returning to school), not including school-scheduled holidays and school-scheduled breaks (winter, spring, and summer breaks only) based on the following criteria:

- 1. Violation of the Student Code of Conduct.
- 2. Unable to obtain proof of high school graduation or equivalent.
- 3. Incomplete arrangements to fulfill financial obligations.

All new students whose Last Day of Attendance (LDA) falls on or before midnight of the fourteenth (14) consecutive calendar day from the scheduled start date of the first module, not including school-scheduled breaks (winter, spring, and summer breaks only) and any holidays published in the academic calendar in the catalog, will be assigned the status "Early Withdrawal" (EW). The determination date for "EW" will fall on the 14th absence consecutive calendar day from the student's LDA not including school-scheduled breaks (winter, spring, and summer breaks only) and any school-scheduled holidays, when the "EW" status will be automatically assigned by Electronic Student Database.

Note: Cancellations and Early Withdrawals will result in all charges being reversed with the exception of the registration fee which is non-refundable. The registration fee will be returned to all students who cancel their enrollment within three (3) business days from the date the enrollment agreement was signed at the following locations: Bakersfield, Fresno, Gardena, Riverside and Sacramento. In the event where the school cancels the program, any registration fees paid by the student will be refunded.

Published: December 1, 2019



UEI Ontario COLLEGE 4730 Ontario Mills Pkwy.,Ontario, CA 91764

(909) 476-2424 www.uei.edu

SCHOOL PERFORMANCE FACT SHEET **CALENDAR YEARS 2017 & 2018**

Criminal Justice - 36 Weeks

On-Time Completion Rates (Graduation Rates)

Includes data for the two calendar years prior to reporting.

Calendar Year	Number of Students Who Began the Program	Students Available for Graduation	Number of On- Time Graduates	On-Time Completion Rate
2017	35	35	3	8.%
2018	26	26	0	0%

Student's Initials	:Date:		
Initial only after y	ou have had suffic	ient time to read and understand the info	ormation.

Students Completing Within 150% of the Published Program Length

Calendar Year	Number of Students Who Began the Program	Students Available for Graduation	150% Graduates	150% Completion Rate
2017	35	35	19	54%
2018	26	26	15	57%

Student's Initials:	Date:
Initial only after you have ha	ad sufficient time to read and understand the information.

Published: December 1, 2019 Page 1 of 7



COLLEGE 4730 Ontario Mills Pkwy.,Ontario, CA 91764

(909) 476-2424 www.uei.edu

Job Placement Rates (includes data for the two calendar years prior to reporting)

Calendar Year	Number of Students Who Began Program	Number of Graduates	Graduates Available for Employment	Graduates Employed in the Field	Placement Rate % Employed in the Field
2017	35	20	19	11	58%
2018	26	17	17	6	35%

You may obtain from the institution a list of the employment positions determined to be in the field for which a student received education and training. A copy of such listing is available in the school catalog posted at http://www.uei.edu/

Gainfully Employed Categories (includes data for the two calendar years prior to reporting)

Part-Time vs. Full-Time Employment

	Graduates Employed in the Field 20-29 Hours Per Week		Total Graduates Employed in the Field
2017	4	7	11
2018	1	5	6

Single Position vs. Concurrent Aggregated Position

	the Field in a Single	•	Total Graduates Employed in the Field
2017	11	0	11
2018	6	0	6

Published: December 1, 2019

Page 2 of 7



COLLEGE 4730 Ontario Mills Pkwy., Ontario, CA 91764

(909) 476-2424 www.uei.edu

Self-Employed / Freelance Positions

Calendar Year	Graduates Employed who are Self-Employed or Working Freelance	Total Graduates Employed in the Field
2017	0	11
2018	0	6

Institutional Employment

Calendar Year	Graduates Employed in the Field who are Employed by the Institution, an Employer Owned by the Institution, or an Employer who Shares Ownership with the Institution.	Total Graduates Employed in the Field
2017	0	11
2018	0	6

Student's Initia	ls:Date: _			
Initial only after	you have had suff	cient time to read and	l understand	the information.

Self-Employed / Freelance Positions

This program may result in freelance or self-employment.

- The work available to graduates of this program is usually for freelance or self-employment.
- This type of work may not be consistent.
- The period of employment can range from one day to weeks to several months.
- Hours worked in a day or week may be more or less than the traditional 8 hour work day or 40 hour work week.
- You can expect to spend unpaid time expanding your networks, advertising, promoting your services, or honing your skills.
- Once graduates begin to work freelance or are self-employed, they will be asked to provide documentation that they are employed as such so that they may be counted as placed for our job placement records.
- Students initialing this disclosure understand that either a majority or all of this school's graduates are employed in this manner and understand what comprises this work style.

Student's Initials:	:Date:		
Only initial after y	ou have had sufficient tin	ne to read and understand the	e information

Published: December 1, 2019

Page 3 of 7



(909) 476-2424 www.uei.edu

License Examination Passage Rates (includes data for the two calendar years prior to reporting)

Calendar Year	Number of Graduates in Calendar Year	Number of Graduates Taking Exam	Number Who Passed First Available Exam	Number Who Failed First Available Exam	Passage Rate
2017	20	0	0	0	0
2018	17	0	0	0	0

No state agency licensure examination is required for the employment of graduates of this program.

Salary and Wage Information (includes data for the two calendar years prior to reporting)

Annual salary and wages reported for graduates employed in the field.

Calendar Year	Graduates Available for Employment	Graduates Employed in Field	\$10,001- \$15,000	\$15,001- \$20,000	\$20,001- \$25,000	, .,	,	\$35,001- \$40,000	\$40,001- \$45,000	\$45,001- \$50,000	\$55,000	No Salary Information Reported
2017	19	11	2	2	6	1	0	0	0	0	0	0
2018	17	6	0	1	2	1	1	0	0	0	0	1

A list of sources used to substantiate salary disclosures is available from the school. The institution verifies graduate

Published: December 1, 2019

Page 4 of 7



(909) 476-2424 <u>www.uei.edu</u>

Federal Student Loan Debt

Calendar Year(s)	Most recent three year cohort default rate, as reported by the United State Department of Education. ¹	The percentage of enrolled students in 2017/2018 receiving federal student loans to pay for this program.	The percentage of graduates in 2017/2018 who took out federal student loans to pay for this program.	The average amount of federal student loan debt of 2017/2018 graduates who took out federal student loans at this institution.
2017	14.3%	89%	85%	\$8,456
2018	11.6%	100%	100%	\$8,904

the percentage of this school's students who were mo	tederal student loans is called the Cohort Default Rate (CDR). It shows ore than 270 days (9 months) behind on their federal student loans within is the most recent CDR reported by the U.S. Department of Education.
Student's Initials:Date: Initial only after you have had sufficient time to	read and understand the information.
	Postsecondary Education. Regardless of any information you may have ng salaries, or license exam passage rates, this fact sheet contains the
, ,	ct sheet that have not been satisfactorily answered by the institution may ry Education at 2535 Capitol Oaks Drive, Suite 400, Sacramento, CA er (888) 370-7589 or by fax (916) 263-1897.
Student Name - Print	_
Student Signature	Date
School Official	Date



4730 Ontario Mills Pkwy., Ontario, CA 91764

(909) 476-2424 www.uei.edu

Definitions

- "Number of Students Who Began the Program" means the number of students who began a program who were scheduled to complete the program within 100% of the published program length within the reporting calendar year and excludes all students who cancelled during the cancellation period.
- "Students Available for Graduation" is the number of students who began the program minus the number of students who have died, been incarcerated, or been called to active military duty.
- "Number of On-time Graduates" is the number of students who completed the program within 100% of the published program length within the reporting calendar year.
- "On-time Completion Rate" is the number of on-time graduates divided by the number of students available for graduation.
- "150% Graduates" is the number of students who completed the program within 150% of the program length (includes on-time graduates).
- "150% Completion Rate" is the number of students who completed the program in the reported calendar year within 150% of the published program length, including on-time graduates, divided by the number of students available for graduation.
- "Graduates Available for Employment" means the number of graduates minus the number of graduates unavailable for employment.
- "Graduates Unavailable for Employment" means the graduates who, after graduation, die, become incarcerated, are
 called to active military duty, are international students that leave the United States or do not have a visa allowing
 employment in the United States, or are continuing their education in an accredited or bureau-approved
 postsecondary institution.
- "Graduates Employed in the Field" means graduates who beginning within six months after a student completes the
 applicable educational program are gainfully employed, whose employment has been reported, and for whom the
 institution has documented verification of employment. For occupations for which the state requires passing an
 examination, the six months period begins after the announcement of the examination results for the first examination
 available after a student completes an applicable educational program.
- "Placement Rate Employed in the Field" is calculated by dividing the number of graduates gainfully employed in the field by the number of graduates available for employment.
- "Number of Graduates Taking Exam" is the number of graduates who took the first available exam in the reported calendar year.
- "First Available Exam Date" is the date for the first available exam after a student completed a program.
- "Passage Rate" is calculated by dividing the number of graduates who passed the exam by the number of graduates who took the reported licensing exam.
- "Number Who Passed First Available Exam" is the number of graduates who took and passed the first available licensing exam after completing the program.
- "Salary" is as reported by graduate or graduate's employer.
- "No Salary Information Reported" is the number of graduates for whom, after making reasonable attempts, the school was not able to obtain salary information.

Published: December 1, 2019



4730 Ontario Mills Pkwy.,Ontario, CA 91764

(909) 476-2424 www.uei.edu

STUDENT'S RIGHT TO CANCEL

California Education Code Section 94919 (d), provides that the student has the right to cancel and obtain a refund of charges paid (excluding the registration fee) through attendance at the first class session, or the seventh day after enrollment, whichever is later. In accordance with California Education Code Section 94919(d), the institution's policy is that all new and re-entry students have the right to cancel the enrollment agreement until midnight of the seventh (7) day from the scheduled start date of the first module not including holidays (but does include weekends and in-service days).

In accordance with California Education Code Section 94919(b), Students shall notify the school in writing of the cancellation of their enrollment agreement ("Notice of Cancellation"). If the Notice of Cancellation is received by mail, it is effective when deposited in the mail properly addressed with postage prepaid. A student may cancel the enrollment agreement in the event the school cancels the program. All monies paid (with the exception of the registration Fee), will be returned to the student within thirty (30) days after either the school receives the applicant's Notice of Cancellation; or if the school cancels this agreement as described below.

A cancellation determination will be made by the institution for new and re-entry students on or before midnight of the fourteenth (14) consecutive calendar day from the scheduled start date of the first module (for re-entry students, it is the first module in which the student is enrolled upon returning to school), not including school-scheduled holidays and school-scheduled breaks (winter, spring, and summer breaks only) based on the following criteria:

- 1. Violation of the Student Code of Conduct.
- 2. Unable to obtain proof of high school graduation or equivalent.
- 3. Incomplete arrangements to fulfill financial obligations.

All new students whose Last Day of Attendance (LDA) falls on or before midnight of the fourteenth (14) consecutive calendar day from the scheduled start date of the first module, not including school-scheduled breaks (winter, spring, and summer breaks only) and any holidays published in the academic calendar in the catalog, will be assigned the status "Early Withdrawal" (EW). The determination date for "EW" will fall on the 14th absence consecutive calendar day from the student's LDA not including school-scheduled breaks (winter, spring, and summer breaks only) and any school-scheduled holidays, when the "EW" status will be automatically assigned by Electronic Student Database.

Note: Cancellations and Early Withdrawals will result in all charges being reversed with the exception of the registration fee which is non-refundable. The registration fee will be returned to all students who cancel their enrollment within three (3) business days from the date the enrollment agreement was signed at the following locations: Bakersfield, Fresno, Gardena, Riverside and Sacramento. In the event where the school cancels the program, any registration fees paid by the student will be refunded.

Published: December 1, 2019



UEI Ontario COLLEGE 4730 Ontario Mills Pkwy.,Ontario, CA 91764

(909) 476-2424 www.uei.edu

SCHOOL PERFORMANCE FACT SHEET **CALENDAR YEARS 2017 & 2018**

Dental Assistant - 34 Weeks

On-Time Completion Rates (Graduation Rates)

Includes data for the two calendar years prior to reporting.

Calendar Year	Number of Students Who Began the Program	Students Available for Graduation	Number of On- Time Graduates	On-Time Completion Rate
2017	52	52	15	28%
2018	52	52	19	36%

Student's Initials:	Date:	
Initial only after yo	ou have had sufficier	nt time to read and understand the information.

Students Completing Within 150% of the Published Program Length

Calendar Year	Number of Students Who Began the Program	Students Available for Graduation	150% Graduates	150% Completion Rate
2017	52	52	30	57%
2018	52	52	34	65%

Student's Initials:	Date:
Initial only after you have ha	ad sufficient time to read and understand the information.

Published: December 1, 2019 Page 1 of 7



COLLEGE 4730 Ontario Mills Pkwy., Ontario, CA 91764

(909) 476-2424 www.uei.edu

Job Placement Rates (includes data for the two calendar years prior to reporting)

Calendar Year	Number of Students Who Began Program	Number of Graduates	Graduates Available for Employment	Graduates Employed in the Field	Placement Rate % Employed in the Field
2017	52	37	37	23	62%
2018	52	35	35	17	48%

You may obtain from the institution a list of the employment positions determined to be in the field for which a student received education and training. A copy of such listing is available in the school catalog posted at http://www.uei.edu/

Gainfully Employed Categories (includes data for the two calendar years prior to reporting)

Part-Time vs. Full-Time Employment

	Graduates Employed in the Field 20-29 Hours Per Week	•	Total Graduates Employed in the Field
2017	5	18	23
2018	6	11	17

Single Position vs. Concurrent Aggregated Position

	the Field in a Single		Total Graduates Employed in the Field
2017	23	0	23
2018	17	0	17

Published: December 1, 2019 Page 2 of 7



COLLEGE 4730 Ontario Mills Pkwy.,Ontario, CA 91764

(909) 476-2424 www.uei.edu

Self-Employed / Freelance Positions

Calendar Year	Graduates Employed who are Self-Employed or Working Freelance	Total Graduates Employed in the Field
2017	0	23
2018	0	17

Institutional Employment

Calendar Year	Graduates Employed in the Field who are Employed by the Institution, an Employer Owned by the Institution, or an Employer who Shares Ownership with the Institution.	Total Graduates Employed in the Field
2017	0	23
2018	0	17

Student's Initia	ls:Date: _			
Initial only after	you have had suff	cient time to read and	l understand	the information.

Self-Employed / Freelance Positions

This program may result in freelance or self-employment.

- The work available to graduates of this program is usually for freelance or self-employment.
- This type of work may not be consistent.
- The period of employment can range from one day to weeks to several months.
- Hours worked in a day or week may be more or less than the traditional 8 hour work day or 40 hour work week.
- You can expect to spend unpaid time expanding your networks, advertising, promoting your services, or honing your skills.
- Once graduates begin to work freelance or are self-employed, they will be asked to provide documentation that they
 are employed as such so that they may be counted as placed for our job placement records.
- Students initialing this disclosure understand that either a majority or all of this school's graduates are employed in this manner and understand what comprises this work style.

Student's Initials:	:Date:		
Only initial after y	ou have had sufficient t	ime to read and understan	d the information

Published: December 1, 2019 Page 3 of 7



(909) 476-2424 www.uei.edu

License Examination Passage Rates (includes data for the two calendar years prior to reporting)

Calendar Year	Number of Graduates in Calendar Year	Number of Graduates Taking Exam	Number Who Passed First Available Exam	Number Who Failed First Available Exam	Passage Rate
2017	37	0	0	0	0
2018	35	0	0	0	0

No state agency licensure examination is required for the employment of graduates of this program.

Salary and Wage Information (includes data for the two calendar years prior to reporting)

Annual salary and wages reported for graduates employed in the field.

Calendar Year	Graduates Available for Employment	Graduates Employed in Field	\$10,001- \$15,000	\$15,001- \$20,000	\$20,001- \$25,000	, -,	,	\$35,001- \$40,000	\$40,001- \$45,000	\$45,001- \$50,000	\$50,001- \$55,000	No Salary Information Reported
2017	37	23	3	2	13	5	0	0	0	0	0	0
2018	35	17	0	6	6	4	0	0	0	0	0	1

A list of sources used to substantiate salary disclosures is available from the school. The institution verifies graduate

employment and salary information through employer verifications or student attestations. Additionally, a student may obtain salary information by visiting the Bureau of Labor Statistics website at: https://www.bls.gov/

Student's Initials: ______ Date: ______
Initial only after you have had sufficient time to read and understand the information.

Cost of Educational Program

Total charges for the program for students completing on-time in 2017: \$19,900. Total charges may be higher for students that do not complete on-time.

Total charges for the program for students completing on-time in 2018: \$19,900. Total charges may be higher for students that do not complete on-time.

Student's Initials: ______ Date: ______
Initial only after you have had sufficient time to read and understand the information.

Published: December 1, 2019

Page 4 of 7



(909) 476-2424 www.uei.edu

Federal Student Loan Debt

Calendar Year(s)	Most recent three year cohort default rate, as reported by the United State Department of Education. ¹	The percentage of enrolled students in 2017/2018 receiving federal student loans to pay for this program.	The percentage of graduates in 2017/2018 who took out federal student loans to pay for this program.	The average amount of federal student loan debt of 2017/2018 graduates who took out federal student loans at this institution.
2017	14.3%	94%	89%	\$8,456
2018	11.6%	92%	94%	\$8,904

the percentage of this school's students who were m	ore than 270 days (9 months) behind on their federal student loans within is the most recent CDR reported by the U.S. Department of Education.
Student's Initials:Date: Initial only after you have had sufficient time to	read and understand the information.
	Postsecondary Education. Regardless of any information you may have ing salaries, or license exam passage rates, this fact sheet contains the
, ,	act sheet that have not been satisfactorily answered by the institution may ary Education at 2535 Capitol Oaks Drive, Suite 400, Sacramento, CAper (888) 370-7589 or by fax (916) 263-1897.
Student Name - Print	_
Student Signature	Date
School Official	Date

Published: December 1, 2019 Page 5 of 7



4730 Ontario Mills Pkwy., Ontario, CA 91764

(909) 476-2424 www.uei.edu

Definitions

- "Number of Students Who Began the Program" means the number of students who began a program who were scheduled to complete the program within 100% of the published program length within the reporting calendar year and excludes all students who cancelled during the cancellation period.
- "Students Available for Graduation" is the number of students who began the program minus the number of students who have died, been incarcerated, or been called to active military duty.
- "Number of On-time Graduates" is the number of students who completed the program within 100% of the published program length within the reporting calendar year.
- "On-time Completion Rate" is the number of on-time graduates divided by the number of students available for graduation.
- "150% Graduates" is the number of students who completed the program within 150% of the program length (includes on-time graduates).
- "150% Completion Rate" is the number of students who completed the program in the reported calendar year within 150% of the published program length, including on-time graduates, divided by the number of students available for graduation.
- "Graduates Available for Employment" means the number of graduates minus the number of graduates unavailable for employment.
- "Graduates Unavailable for Employment" means the graduates who, after graduation, die, become incarcerated, are
 called to active military duty, are international students that leave the United States or do not have a visa allowing
 employment in the United States, or are continuing their education in an accredited or bureau-approved
 postsecondary institution.
- "Graduates Employed in the Field" means graduates who beginning within six months after a student completes the
 applicable educational program are gainfully employed, whose employment has been reported, and for whom the
 institution has documented verification of employment. For occupations for which the state requires passing an
 examination, the six months period begins after the announcement of the examination results for the first examination
 available after a student completes an applicable educational program.
- "Placement Rate Employed in the Field" is calculated by dividing the number of graduates gainfully employed in the field by the number of graduates available for employment.
- "Number of Graduates Taking Exam" is the number of graduates who took the first available exam in the reported calendar year.
- "First Available Exam Date" is the date for the first available exam after a student completed a program.
- "Passage Rate" is calculated by dividing the number of graduates who passed the exam by the number of graduates who took the reported licensing exam.
- "Number Who Passed First Available Exam" is the number of graduates who took and passed the first available licensing exam after completing the program.
- "Salary" is as reported by graduate or graduate's employer.
- "No Salary Information Reported" is the number of graduates for whom, after making reasonable attempts, the school was not able to obtain salary information.

Published: December 1, 2019 Page 6 of 7



4730 Ontario Mills Pkwy.,Ontario, CA 91764 (909) 476-2424 www.uei.edu

STUDENT'S RIGHT TO CANCEL

California Education Code Section 94919 (d), provides that the student has the right to cancel and obtain a refund of charges paid (excluding the registration fee) through attendance at the first class session, or the seventh day after enrollment, whichever is later. In accordance with California Education Code Section 94919(d), the institution's policy is that all new and re-entry students have the right to cancel the enrollment agreement until midnight of the seventh (7) day from the scheduled start date of the first module not including holidays (but does include weekends and in-service days).

In accordance with California Education Code Section 94919(b), Students shall notify the school in writing of the cancellation of their enrollment agreement ("Notice of Cancellation"). If the Notice of Cancellation is received by mail, it is effective when deposited in the mail properly addressed with postage prepaid. A student may cancel the enrollment agreement in the event the school cancels the program. All monies paid (with the exception of the registration Fee), will be returned to the student within thirty (30) days after either the school receives the applicant's Notice of Cancellation; or if the school cancels this agreement as described below.

A cancellation determination will be made by the institution for new and re-entry students on or before midnight of the fourteenth (14) consecutive calendar day from the scheduled start date of the first module (for re-entry students, it is the first module in which the student is enrolled upon returning to school), not including school-scheduled holidays and school-scheduled breaks (winter, spring, and summer breaks only) based on the following criteria:

- 1. Violation of the Student Code of Conduct.
- 2. Unable to obtain proof of high school graduation or equivalent.
- 3. Incomplete arrangements to fulfill financial obligations.

All new students whose Last Day of Attendance (LDA) falls on or before midnight of the fourteenth (14) consecutive calendar day from the scheduled start date of the first module, not including school-scheduled breaks (winter, spring, and summer breaks only) and any holidays published in the academic calendar in the catalog, will be assigned the status "Early Withdrawal" (EW). The determination date for "EW" will fall on the 14th absence consecutive calendar day from the student's LDA not including school-scheduled breaks (winter, spring, and summer breaks only) and any school-scheduled holidays, when the "EW" status will be automatically assigned by Electronic Student Database.

Note: Cancellations and Early Withdrawals will result in all charges being reversed with the exception of the registration fee which is non-refundable. The registration fee will be returned to all students who cancel their enrollment within three (3) business days from the date the enrollment agreement was signed at the following locations: Bakersfield, Fresno, Gardena, Riverside and Sacramento. In the event where the school cancels the program, any registration fees paid by the student will be refunded.

Published: December 1, 2019



UEI Ontario COLLEGE 4730 Ontario Mills Pkwy.,Ontario, CA 91764

(909) 476-2424 www.uei.edu

SCHOOL PERFORMANCE FACT SHEET **CALENDAR YEARS 2017 & 2018**

Heating Ventilation and Air Conditioning - 36 Weeks

On-Time Completion Rates (Graduation Rates)

Includes data for the two calendar years prior to reporting.

Calendar Year	Number of Students Who Began the Program	Students Available for Graduation	Number of On- Time Graduates	On-Time Completion Rate
2017	30	29	8	27%
2018	94	94	18	19%

Student's Initials	:Date:	
Initial only after v	ou have had sufficien	t time to read and understand the information.

Students Completing Within 150% of the Published Program Length

Calendar Year	Number of Students Who Began the Program	Students Available for Graduation	150% Graduates	150% Completion Rate
2017	30	29	14	48%
2018	94	94	58	61%

Student's Initials:	Date:
Initial only after you have ha	ad sufficient time to read and understand the information.

Published: December 1, 2019 Page 1 of 7



COLLEGE 4730 Ontario Mills Pkwy., Ontario, CA 91764

(909) 476-2424 www.uei.edu

Job Placement Rates (includes data for the two calendar years prior to reporting)

Calendar Year	Number of Students Who Began Program	Number of Graduates	Graduates Available for Employment	Graduates Employed in the Field	Placement Rate % Employed in the Field
2017	30	14	14	8	57%
2018	94	62	62	27	43%

You may obtain from the institution a list of the employment positions determined to be in the field for which a student received education and training. A copy of such listing is available in the school catalog posted at http://www.uei.edu/

Gainfully Employed Categories (includes data for the two calendar years prior to reporting)

Part-Time vs. Full-Time Employment

	Graduates Employed in the Field 20-29 Hours Per Week		Total Graduates Employed in the Field
2017	1	7	8
2018	0	27	27

Single Position vs. Concurrent Aggregated Position

	the Field in a Single		Total Graduates Employed in the Field
2017	8	0	8
2018	27	0	27

Published: December 1, 2019 Page 2 of 7



COLLEGE 4730 Ontario Mills Pkwy.,Ontario, CA 91764

(909) 476-2424 www.uei.edu

Self-Employed / Freelance Positions

Calendar Year	Graduates Employed who are Self-Employed or Working Freelance	Total Graduates Employed in the Field
2017	0	8
2018	0	27

Institutional Employment

Calendar Year	Graduates Employed in the Field who are Employed by the Institution, an Employer Owned by the Institution, or an Employer who Shares Ownership with the Institution.	Total Graduates Employed in the Field
2017	0	8
2018	0	27

Student's Initial	s:Date:		
Initial only after	you have had suff	cient time to read and und	derstand the information.

Self-Employed / Freelance Positions

This program may result in freelance or self-employment.

- The work available to graduates of this program is usually for freelance or self-employment.
- This type of work may not be consistent.
- The period of employment can range from one day to weeks to several months.
- Hours worked in a day or week may be more or less than the traditional 8 hour work day or 40 hour work week.
- You can expect to spend unpaid time expanding your networks, advertising, promoting your services, or honing your skills.
- Once graduates begin to work freelance or are self-employed, they will be asked to provide documentation that they are employed as such so that they may be counted as placed for our job placement records.
- Students initialing this disclosure understand that either a majority or all of this school's graduates are employed in this manner and understand what comprises this work style.

Student's Initials:	:Date:		
Only initial after y	ou have had sufficient t	ime to read and understan	d the information

Published: December 1, 2019 Page 3 of 7



(909) 476-2424 www.uei.edu

License Examination Passage Rates (includes data for the two calendar years prior to reporting)

Calendar Year	Number of Graduates in Calendar Year	Number of Graduates Taking Exam	Number Who Passed First Available Exam	Number Who Failed First Available Exam	Passage Rate
2017	14	0	0	0	0
2018	62	0	0	0	0

No state agency licensure examination is required for the employment of graduates of this program.

Salary and Wage Information (includes data for the two calendar years prior to reporting)

Annual salary and wages reported for graduates employed in the field.

Year		Graduates Employed in Field		\$15,001- \$20,000	\$20,001- \$25,000		,	\$35,001- \$40,000	\$40,001- \$45,000	\$45,001- \$50,000	\$50,001- \$55,000	No Salary Information Reported
2017	14	8	0	1	1	2	3	0	0	0	1	0
2018	62	27	0	0	1	9	7	7	2	0	0	1

A list of sources used to substantiate salary disclosures is available from the school. The institution verifies graduate

employment and salary information through employer verifications or student attestations. Additionally, a student may obtain salary information by visiting the Bureau of Labor Statistics website at: https://www.bls.gov/

Student's Initials: ______ Date: ______
Initial only after you have had sufficient time to read and understand the information.

Cost of Educational Program

Total charges for the program for students completing on-time in 2017: \$19,900. Total charges may be higher for students that do not complete on-time.

Total charges for the program for students completing on-time in 2018: \$19,900. Total charges may be higher for students that do not complete on-time.

Student's Initials: ______ Date: ______
Initial only after you have had sufficient time to read and understand the information.

Published: December 1, 2019

Page 4 of 7



(909) 476-2424 <u>www.uei.edu</u>

Federal Student Loan Debt

Calendar Year(s)	Most recent three year cohort default rate, as reported by the United State Department of Education. ¹	The percentage of enrolled students in 2017/2018 receiving federal student loans to pay for this program.	The percentage of graduates in 2017/2018 who took out federal student loans to pay for this program.	The average amount of federal student loan debt of 2017/2018 graduates who took out federal student loans at this institution.
2017	14.3%	100%	100%	\$8,456
2018	11.6%	87%	81%	\$8,904

the percentage of this school's students who were mo	tederal student loans is called the Cohort Default Rate (CDR). It shows ore than 270 days (9 months) behind on their federal student loans within is the most recent CDR reported by the U.S. Department of Education.
Student's Initials:Date: Initial only after you have had sufficient time to	read and understand the information.
	Postsecondary Education. Regardless of any information you may have ng salaries, or license exam passage rates, this fact sheet contains the
, ,	ct sheet that have not been satisfactorily answered by the institution may ry Education at 2535 Capitol Oaks Drive, Suite 400, Sacramento, CA er (888) 370-7589 or by fax (916) 263-1897.
Student Name - Print	_
Student Signature	Date
School Official	Date



4730 Ontario Mills Pkwy., Ontario, CA 91764

(909) 476-2424 www.uei.edu

Definitions

- "Number of Students Who Began the Program" means the number of students who began a program who were scheduled to complete the program within 100% of the published program length within the reporting calendar year and excludes all students who cancelled during the cancellation period.
- "Students Available for Graduation" is the number of students who began the program minus the number of students who have died, been incarcerated, or been called to active military duty.
- "Number of On-time Graduates" is the number of students who completed the program within 100% of the published program length within the reporting calendar year.
- "On-time Completion Rate" is the number of on-time graduates divided by the number of students available for graduation.
- "150% Graduates" is the number of students who completed the program within 150% of the program length (includes on-time graduates).
- "150% Completion Rate" is the number of students who completed the program in the reported calendar year within 150% of the published program length, including on-time graduates, divided by the number of students available for graduation.
- "Graduates Available for Employment" means the number of graduates minus the number of graduates unavailable for employment.
- "Graduates Unavailable for Employment" means the graduates who, after graduation, die, become incarcerated, are
 called to active military duty, are international students that leave the United States or do not have a visa allowing
 employment in the United States, or are continuing their education in an accredited or bureau-approved
 postsecondary institution.
- "Graduates Employed in the Field" means graduates who beginning within six months after a student completes the
 applicable educational program are gainfully employed, whose employment has been reported, and for whom the
 institution has documented verification of employment. For occupations for which the state requires passing an
 examination, the six months period begins after the announcement of the examination results for the first examination
 available after a student completes an applicable educational program.
- "Placement Rate Employed in the Field" is calculated by dividing the number of graduates gainfully employed in the field by the number of graduates available for employment.
- "Number of Graduates Taking Exam" is the number of graduates who took the first available exam in the reported calendar year.
- "First Available Exam Date" is the date for the first available exam after a student completed a program.
- "Passage Rate" is calculated by dividing the number of graduates who passed the exam by the number of graduates who took the reported licensing exam.
- "Number Who Passed First Available Exam" is the number of graduates who took and passed the first available licensing exam after completing the program.
- "Salary" is as reported by graduate or graduate's employer.
- "No Salary Information Reported" is the number of graduates for whom, after making reasonable attempts, the school was not able to obtain salary information.

Published: December 1, 2019 Page 6 of 7



4730 Ontario Mills Pkwy.,Ontario, CA 91764 (909) 476-2424 www.uei.edu

STUDENT'S RIGHT TO CANCEL

California Education Code Section 94919 (d), provides that the student has the right to cancel and obtain a refund of charges paid (excluding the registration fee) through attendance at the first class session, or the seventh day after enrollment, whichever is later. In accordance with California Education Code Section 94919(d), the institution's policy is that all new and re-entry students have the right to cancel the enrollment agreement until midnight of the seventh (7) day from the scheduled start date of the first module not including holidays (but does include weekends and in-service days).

In accordance with California Education Code Section 94919(b), Students shall notify the school in writing of the cancellation of their enrollment agreement ("Notice of Cancellation"). If the Notice of Cancellation is received by mail, it is effective when deposited in the mail properly addressed with postage prepaid. A student may cancel the enrollment agreement in the event the school cancels the program. All monies paid (with the exception of the registration Fee), will be returned to the student within thirty (30) days after either the school receives the applicant's Notice of Cancellation; or if the school cancels this agreement as described below.

A cancellation determination will be made by the institution for new and re-entry students on or before midnight of the fourteenth (14) consecutive calendar day from the scheduled start date of the first module (for re-entry students, it is the first module in which the student is enrolled upon returning to school), not including school-scheduled holidays and school-scheduled breaks (winter, spring, and summer breaks only) based on the following criteria:

- 1. Violation of the Student Code of Conduct.
- 2. Unable to obtain proof of high school graduation or equivalent.
- 3. Incomplete arrangements to fulfill financial obligations.

All new students whose Last Day of Attendance (LDA) falls on or before midnight of the fourteenth (14) consecutive calendar day from the scheduled start date of the first module, not including school-scheduled breaks (winter, spring, and summer breaks only) and any holidays published in the academic calendar in the catalog, will be assigned the status "Early Withdrawal" (EW). The determination date for "EW" will fall on the 14th absence consecutive calendar day from the student's LDA not including school-scheduled breaks (winter, spring, and summer breaks only) and any school-scheduled holidays, when the "EW" status will be automatically assigned by Electronic Student Database.

Note: Cancellations and Early Withdrawals will result in all charges being reversed with the exception of the registration fee which is non-refundable. The registration fee will be returned to all students who cancel their enrollment within three (3) business days from the date the enrollment agreement was signed at the following locations: Bakersfield, Fresno, Gardena, Riverside and Sacramento. In the event where the school cancels the program, any registration fees paid by the student will be refunded.

Published: December 1, 2019



UEI Ontario COLLEGE 4730 Ontario Mills Pkwy.,Ontario, CA 91764

(909) 476-2424 www.uei.edu

SCHOOL PERFORMANCE FACT SHEET **CALENDAR YEARS 2017 & 2018**

Medical Assistant - 36 Weeks

On-Time Completion Rates (Graduation Rates)

Includes data for the two calendar years prior to reporting.

Calendar Year	Number of Students Who Began the Program	Students Available for Graduation	Number of On- Time Graduates	On-Time Completion Rate
2017	140	140	30	21%
2018	115	115	51	44%

Student's Initials	:Date:		
Initial only after y	ou have had suffici	ent time to read and understand the in	formation.

Students Completing Within 150% of the Published Program Length

Calendar Year	Number of Students Who Began the Program	Students Available for Graduation	150% Graduates	150% Completion Rate
2017	140	140	82	58%
2018	115	115	80	69%

Student's Initials:	Date:
Initial only after you have ha	ad sufficient time to read and understand the information.

Published: December 1, 2019 Page 1 of 7



COLLEGE 4730 Ontario Mills Pkwy.,Ontario, CA 91764

(909) 476-2424 www.uei.edu

Job Placement Rates (includes data for the two calendar years prior to reporting)

Calendar Year	Number of Students Who Began Program	Number of Graduates	Graduates Available for Employment	Graduates Employed in the Field	Placement Rate % Employed in the Field
2017	140	93	93	59	63%
2018	115	83	83	40	48%

You may obtain from the institution a list of the employment positions determined to be in the field for which a student received education and training. A copy of such listing is available in the school catalog posted at http://www.uei.edu/

Gainfully Employed Categories (includes data for the two calendar years prior to reporting)

Part-Time vs. Full-Time Employment

	Graduates Employed in the Field 20-29 Hours Per Week	•	Total Graduates Employed in the Field
2017	11	48	59
2018	4	36	40

Single Position vs. Concurrent Aggregated Position

	the Field in a Single		Total Graduates Employed in the Field
2017	59	0	59
2018	40	0	40

Published: December 1, 2019 Page 2 of 7



(909) 476-2424 www.uei.edu

Self-Employed / Freelance Positions

Calendar Year	Graduates Employed who are Self-Employed or Working Freelance	Total Graduates Employed in the Field
2017	0	59
2018	0	40

Institutional Employment

Calendar Year	Graduates Employed in the Field who are Employed by the Institution, an Employer Owned by the Institution, or an Employer who Shares Ownership with the Institution.	Total Graduates Employed in the Field
2017	0	59
2018	0	40

Student's Initials:	Date:			
Initial only after yo	ou have had sufficient	time to read and	l understand	the information.

Self-Employed / Freelance Positions

This program may result in freelance or self-employment.

- The work available to graduates of this program is usually for freelance or self-employment.
- This type of work may not be consistent.
- The period of employment can range from one day to weeks to several months.
- Hours worked in a day or week may be more or less than the traditional 8 hour work day or 40 hour work week.
- You can expect to spend unpaid time expanding your networks, advertising, promoting your services, or honing your skills.
- Once graduates begin to work freelance or are self-employed, they will be asked to provide documentation that they are employed as such so that they may be counted as placed for our job placement records.
- Students initialing this disclosure understand that either a majority or all of this school's graduates are employed in this manner and understand what comprises this work style.

Student's Initials:	Date:			
Only initial after y	ou have had suffic	ient time to read and	d understand th	e information

Published: December 1, 2019

Page 3 of 7



(909) 476-2424 www.uei.edu

License Examination Passage Rates (includes data for the two calendar years prior to reporting)

Calendar Year	Number of Graduates in Calendar Year	Number of Graduates Taking Exam	Number Who Passed First Available Exam	Number Who Failed First Available Exam	Passage Rate
2017	93	0	0	0	0
2018	83	0	0	0	0

No state agency licensure examination is required for the employment of graduates of this program.

Salary and Wage Information (includes data for the two calendar years prior to reporting)

Annual salary and wages reported for graduates employed in the field.

Calendar Year	Graduates Available for Employment	Graduates Employed in Field	\$10,001- \$15,000	\$15,001- \$20,000	\$20,001- \$25,000	\$25,001- \$30,000	\$30,001- \$35,000	\$35,001- \$40,000	\$40,001- \$45,000	\$45,001- \$50,000	\$50,001- \$55,000	No Salary Information Reported
2017	93	59	9	2	44	2	0	0	0	0	0	2
2018	83	40	2	2	28	4	0	0	0	0	0	4

A list of sources used to substantiate salary disclosures is available from the school. The institution verifies graduate

employment and salary information through employer verifications or student attestations. Additionally, a student may obtain salary information by visiting the Bureau of Labor Statistics website at: https://www.bls.gov/

Student's Initials: ______ Date: ______
Initial only after you have had sufficient time to read and understand the information.

Cost of Educational Program

Total charges for the program for students completing on-time in 2017: \$19,900. Total charges may be higher for students that do not complete on-time.

Total charges for the program for students completing on-time in 2018: \$19,900. Total charges may be higher for students that do not complete on-time.

Student's Initials: ______ Date: ______
Initial only after you have had sufficient time to read and understand the information.

Published: December 1, 2019

Page 4 of 7



(909) 476-2424 <u>www.uei.edu</u>

Federal Student Loan Debt

Calendar Year(s)	Most recent three year cohort default rate, as reported by the United State Department of Education. ¹	The percentage of enrolled students in 2017/2018 receiving federal student loans to pay for this program.	The percentage of graduates in 2017/2018 who took out federal student loans to pay for this program.	The average amount of federal student loan debt of 2017/2018 graduates who took out federal student loans at this institution.
2017	14.3%	94%	92%	\$8,456
2018	11.6%	95%	93%	\$8,904

the percentage of this school's students who were m	ore than 270 days (9 months) behind on their federal student loans within is the most recent CDR reported by the U.S. Department of Education.
Student's Initials:Date: Initial only after you have had sufficient time to	read and understand the information.
	Postsecondary Education. Regardless of any information you may have ing salaries, or license exam passage rates, this fact sheet contains the
, ,	act sheet that have not been satisfactorily answered by the institution may ary Education at 2535 Capitol Oaks Drive, Suite 400, Sacramento, CAper (888) 370-7589 or by fax (916) 263-1897.
Student Name - Print	_
Student Signature	Date
School Official	Date

Published: December 1, 2019 Page 5 of 7



4730 Ontario Mills Pkwy., Ontario, CA 91764

(909) 476-2424 www.uei.edu

Definitions

- "Number of Students Who Began the Program" means the number of students who began a program who were scheduled to complete the program within 100% of the published program length within the reporting calendar year and excludes all students who cancelled during the cancellation period.
- "Students Available for Graduation" is the number of students who began the program minus the number of students who have died, been incarcerated, or been called to active military duty.
- "Number of On-time Graduates" is the number of students who completed the program within 100% of the published program length within the reporting calendar year.
- "On-time Completion Rate" is the number of on-time graduates divided by the number of students available for graduation.
- "150% Graduates" is the number of students who completed the program within 150% of the program length (includes on-time graduates).
- "150% Completion Rate" is the number of students who completed the program in the reported calendar year within 150% of the published program length, including on-time graduates, divided by the number of students available for graduation.
- "Graduates Available for Employment" means the number of graduates minus the number of graduates unavailable for employment.
- "Graduates Unavailable for Employment" means the graduates who, after graduation, die, become incarcerated, are
 called to active military duty, are international students that leave the United States or do not have a visa allowing
 employment in the United States, or are continuing their education in an accredited or bureau-approved
 postsecondary institution.
- "Graduates Employed in the Field" means graduates who beginning within six months after a student completes the
 applicable educational program are gainfully employed, whose employment has been reported, and for whom the
 institution has documented verification of employment. For occupations for which the state requires passing an
 examination, the six months period begins after the announcement of the examination results for the first examination
 available after a student completes an applicable educational program.
- "Placement Rate Employed in the Field" is calculated by dividing the number of graduates gainfully employed in the field by the number of graduates available for employment.
- "Number of Graduates Taking Exam" is the number of graduates who took the first available exam in the reported calendar year.
- "First Available Exam Date" is the date for the first available exam after a student completed a program.
- "Passage Rate" is calculated by dividing the number of graduates who passed the exam by the number of graduates who took the reported licensing exam.
- "Number Who Passed First Available Exam" is the number of graduates who took and passed the first available licensing exam after completing the program.
- "Salary" is as reported by graduate or graduate's employer.
- "No Salary Information Reported" is the number of graduates for whom, after making reasonable attempts, the school was not able to obtain salary information.

Published: December 1, 2019 Page 6 of 7



4730 Ontario Mills Pkwy.,Ontario, CA 91764 (909) 476-2424 www.uei.edu

STUDENT'S RIGHT TO CANCEL

California Education Code Section 94919 (d), provides that the student has the right to cancel and obtain a refund of charges paid (excluding the registration fee) through attendance at the first class session, or the seventh day after enrollment, whichever is later. In accordance with California Education Code Section 94919(d), the institution's policy is that all new and re-entry students have the right to cancel the enrollment agreement until midnight of the seventh (7) day from the scheduled start date of the first module not including holidays (but does include weekends and in-service days).

In accordance with California Education Code Section 94919(b), Students shall notify the school in writing of the cancellation of their enrollment agreement ("Notice of Cancellation"). If the Notice of Cancellation is received by mail, it is effective when deposited in the mail properly addressed with postage prepaid. A student may cancel the enrollment agreement in the event the school cancels the program. All monies paid (with the exception of the registration Fee), will be returned to the student within thirty (30) days after either the school receives the applicant's Notice of Cancellation; or if the school cancels this agreement as described below.

A cancellation determination will be made by the institution for new and re-entry students on or before midnight of the fourteenth (14) consecutive calendar day from the scheduled start date of the first module (for re-entry students, it is the first module in which the student is enrolled upon returning to school), not including school-scheduled holidays and school-scheduled breaks (winter, spring, and summer breaks only) based on the following criteria:

- 1. Violation of the Student Code of Conduct.
- 2. Unable to obtain proof of high school graduation or equivalent.
- 3. Incomplete arrangements to fulfill financial obligations.

All new students whose Last Day of Attendance (LDA) falls on or before midnight of the fourteenth (14) consecutive calendar day from the scheduled start date of the first module, not including school-scheduled breaks (winter, spring, and summer breaks only) and any holidays published in the academic calendar in the catalog, will be assigned the status "Early Withdrawal" (EW). The determination date for "EW" will fall on the 14th absence consecutive calendar day from the student's LDA not including school-scheduled breaks (winter, spring, and summer breaks only) and any school-scheduled holidays, when the "EW" status will be automatically assigned by Electronic Student Database.

Note: Cancellations and Early Withdrawals will result in all charges being reversed with the exception of the registration fee which is non-refundable. The registration fee will be returned to all students who cancel their enrollment within three (3) business days from the date the enrollment agreement was signed at the following locations: Bakersfield, Fresno, Gardena, Riverside and Sacramento. In the event where the school cancels the program, any registration fees paid by the student will be refunded.

Published: December 1, 2019



UEI Ontario COLLEGE 4730 Ontario Mills Pkwy.,Ontario, CA 91764

(909) 476-2424 www.uei.edu

SCHOOL PERFORMANCE FACT SHEET **CALENDAR YEARS 2017 & 2018**

Medical Office Specialist - 36 Weeks

On-Time Completion Rates (Graduation Rates)

Includes data for the two calendar years prior to reporting.

Calendar Year	Number of Students Who Began the Program	Students Available for Graduation	Number of On- Time Graduates	On-Time Completion Rate
2017	24	24	4	16%
2018	23	23	10	43%

Student's Initials	:Date: _	
Initial only after y	ou have had suffic	eient time to read and understand the information.

Students Completing Within 150% of the Published Program Length

Calendar Year	Number of Students Who Began the Program	Students Available for Graduation	150% Graduates	150% Completion Rate
2017	24	24	17	70%
2018	23	23	13	56%

Student's Initials:	Date:
Initial only after you have ha	ad sufficient time to read and understand the information.

Published: December 1, 2019

Page 1 of 7



COLLEGE 4730 Ontario Mills Pkwy., Ontario, CA 91764

(909) 476-2424 www.uei.edu

Job Placement Rates (includes data for the two calendar years prior to reporting)

Calendar Year	Number of Students Who Began Program	Number of Graduates	Graduates Available for Employment	Graduates Employed in the Field	Placement Rate % Employed in the Field
2017	24	19	18	12	67%
2018	23	14	14	10	71%

You may obtain from the institution a list of the employment positions determined to be in the field for which a student received education and training. A copy of such listing is available in the school catalog posted at http://www.uei.edu/

Gainfully Employed Categories (includes data for the two calendar years prior to reporting)

Part-Time vs. Full-Time Employment

	Graduates Employed in the Field 20-29 Hours Per Week	•	Total Graduates Employed in the Field
2017	2	10	12
2018	3	7	10

Single Position vs. Concurrent Aggregated Position

	the Field in a Single		Total Graduates Employed in the Field
2017	12	0	12
2018	10	0	10

Published: December 1, 2019 Page 2 of 7



COLLEGE 4730 Ontario Mills Pkwy.,Ontario, CA 91764

(909) 476-2424 www.uei.edu

Self-Employed / Freelance Positions

Calendar Year	Graduates Employed who are Self-Employed or Working Freelance	Total Graduates Employed in the Field
2017	0	12
2018	0	10

Institutional Employment

Calendar Year	Graduates Employed in the Field who are Employed by the Institution, an Employer Owned by the Institution, or an Employer who Shares Ownership with the Institution.	Total Graduates Employed in the Field
2017	0	12
2018	0	10

Student's Initials:	Date:			
Initial only after v	ou have had suffici	ent time to read and	d understand	the information.

Self-Employed / Freelance Positions

This program may result in freelance or self-employment.

- The work available to graduates of this program is usually for freelance or self-employment.
- This type of work may not be consistent.
- The period of employment can range from one day to weeks to several months.
- Hours worked in a day or week may be more or less than the traditional 8 hour work day or 40 hour work week.
- You can expect to spend unpaid time expanding your networks, advertising, promoting your services, or honing your skills.
- Once graduates begin to work freelance or are self-employed, they will be asked to provide documentation that they
 are employed as such so that they may be counted as placed for our job placement records.
- Students initialing this disclosure understand that either a majority or all of this school's graduates are employed in this manner and understand what comprises this work style.

Student's Initials:	:Date:		
Only initial after y	ou have had sufficient t	ime to read and understan	d the information

Published: December 1, 2019 Page 3 of 7



(909) 476-2424 <u>www.uei.edu</u>

License Examination Passage Rates (includes data for the two calendar years prior to reporting)

Calendar Year	Number of Graduates in Calendar Year	Number of Graduates Taking Exam	Number Who Passed First Available Exam	Number Who Failed First Available Exam	Passage Rate
2017	19	0	0	0	0
2018	14	0	0	0	0

No state agency licensure examination is required for the employment of graduates of this program.

Salary and Wage Information (includes data for the two calendar years prior to reporting)

Annual salary and wages reported for graduates employed in the field.

Calendar Year	Graduates Available for Employment	Graduates Employed in Field	\$10,001- \$15,000	\$15,001- \$20,000	\$20,001- \$25,000	\$25,001- \$30,000	\$30,001- \$35,000	\$35,001- \$40,000		\$45,001- \$50,000	\$55,000	No Salary Information Reported
2017	18	12	0	2	10	0	0	0	0	0	0	0
2018	14	10	1	2	6	1	0	0	0	0	0	0

A list of sources used to substantiate salary disclosures is available from the school. The institution verifies graduate

employment and salary information through employer verifications or student attestations. Additionally, a student may obtain salary information by visiting the Bureau of Labor Statistics website at: https://www.bls.gov/

Student's Initials: ______ Date: ______
Initial only after you have had sufficient time to read and understand the information.

Cost of Educational Program

Total charges for the program for students completing on-time in 2017: \$19,900. Total charges may be higher for students that do not complete on-time.

Total charges for the program for students completing on-time in 2018: \$19,900. Total charges may be higher for students that do not complete on-time.

Student's Initials: ______ Date: ______
Initial only after you have had sufficient time to read and understand the information.

Published: December 1, 2019

Page 4 of 7



(909) 476-2424 <u>www.uei.edu</u>

Federal Student Loan Debt

Calendar Year(s)	Most recent three year cohort default rate, as reported by the United State Department of Education. ¹	The percentage of enrolled students in 2017/2018 receiving federal student loans to pay for this program.	The percentage of graduates in 2017/2018 who took out federal student loans to pay for this program.	The average amount of federal student loan debt of 2017/2018 graduates who took out federal student loans at this institution.
2017	14.3%	92%	89%	\$8,456
2018	11.6%	100%	100%	\$8,904

the percentage of this school's students who were m	r federal student loans is called the Cohort Default Rate (CDR). It shows nore than 270 days (9 months) behind on their federal student loans within is is the most recent CDR reported by the U.S. Department of Education.
Student's Initials:Date:	o read and understand the information.
	Postsecondary Education. Regardless of any information you may have ting salaries, or license exam passage rates, this fact sheet contains the
	act sheet that have not been satisfactorily answered by the institution may ary Education at 2535 Capitol Oaks Drive, Suite 400, Sacramento, CAper (888) 370-7589 or by fax (916) 263-1897.
Student Name - Print	<u> </u>
Student Signature	 Date
School Official	 Date

Published: December 1, 2019 Page 5 of 7



4730 Ontario Mills Pkwy., Ontario, CA 91764

(909) 476-2424 www.uei.edu

Definitions

- "Number of Students Who Began the Program" means the number of students who began a program who were scheduled to complete the program within 100% of the published program length within the reporting calendar year and excludes all students who cancelled during the cancellation period.
- "Students Available for Graduation" is the number of students who began the program minus the number of students who have died, been incarcerated, or been called to active military duty.
- "Number of On-time Graduates" is the number of students who completed the program within 100% of the published program length within the reporting calendar year.
- "On-time Completion Rate" is the number of on-time graduates divided by the number of students available for graduation.
- "150% Graduates" is the number of students who completed the program within 150% of the program length (includes on-time graduates).
- "150% Completion Rate" is the number of students who completed the program in the reported calendar year within 150% of the published program length, including on-time graduates, divided by the number of students available for graduation.
- "Graduates Available for Employment" means the number of graduates minus the number of graduates unavailable for employment.
- "Graduates Unavailable for Employment" means the graduates who, after graduation, die, become incarcerated, are
 called to active military duty, are international students that leave the United States or do not have a visa allowing
 employment in the United States, or are continuing their education in an accredited or bureau-approved
 postsecondary institution.
- "Graduates Employed in the Field" means graduates who beginning within six months after a student completes the
 applicable educational program are gainfully employed, whose employment has been reported, and for whom the
 institution has documented verification of employment. For occupations for which the state requires passing an
 examination, the six months period begins after the announcement of the examination results for the first examination
 available after a student completes an applicable educational program.
- "Placement Rate Employed in the Field" is calculated by dividing the number of graduates gainfully employed in the field by the number of graduates available for employment.
- "Number of Graduates Taking Exam" is the number of graduates who took the first available exam in the reported calendar year.
- "First Available Exam Date" is the date for the first available exam after a student completed a program.
- "Passage Rate" is calculated by dividing the number of graduates who passed the exam by the number of graduates who took the reported licensing exam.
- "Number Who Passed First Available Exam" is the number of graduates who took and passed the first available licensing exam after completing the program.
- "Salary" is as reported by graduate or graduate's employer.
- "No Salary Information Reported" is the number of graduates for whom, after making reasonable attempts, the school was not able to obtain salary information.

Published: December 1, 2019 Page 6 of 7



Ontario

4730 Ontario Mills Pkwy.,Ontario, CA 91764

(909) 476-2424 www.uei.edu

STUDENT'S RIGHT TO CANCEL

California Education Code Section 94919 (d), provides that the student has the right to cancel and obtain a refund of charges paid (excluding the registration fee) through attendance at the first class session, or the seventh day after enrollment, whichever is later. In accordance with California Education Code Section 94919(d), the institution's policy is that all new and re-entry students have the right to cancel the enrollment agreement until midnight of the seventh (7) day from the scheduled start date of the first module not including holidays (but does include weekends and in-service days).

In accordance with California Education Code Section 94919(b), Students shall notify the school in writing of the cancellation of their enrollment agreement ("Notice of Cancellation"). If the Notice of Cancellation is received by mail, it is effective when deposited in the mail properly addressed with postage prepaid. A student may cancel the enrollment agreement in the event the school cancels the program. All monies paid (with the exception of the registration Fee), will be returned to the student within thirty (30) days after either the school receives the applicant's Notice of Cancellation; or if the school cancels this agreement as described below.

A cancellation determination will be made by the institution for new and re-entry students on or before midnight of the fourteenth (14) consecutive calendar day from the scheduled start date of the first module (for re-entry students, it is the first module in which the student is enrolled upon returning to school), not including school-scheduled holidays and school-scheduled breaks (winter, spring, and summer breaks only) based on the following criteria:

- 1. Violation of the Student Code of Conduct.
- 2. Unable to obtain proof of high school graduation or equivalent.
- 3. Incomplete arrangements to fulfill financial obligations.

All new students whose Last Day of Attendance (LDA) falls on or before midnight of the fourteenth (14) consecutive calendar day from the scheduled start date of the first module, not including school-scheduled breaks (winter, spring, and summer breaks only) and any holidays published in the academic calendar in the catalog, will be assigned the status "Early Withdrawal" (EW). The determination date for "EW" will fall on the 14th absence consecutive calendar day from the student's LDA not including school-scheduled breaks (winter, spring, and summer breaks only) and any school-scheduled holidays, when the "EW" status will be automatically assigned by Electronic Student Database.

Note: Cancellations and Early Withdrawals will result in all charges being reversed with the exception of the registration fee which is non-refundable. The registration fee will be returned to all students who cancel their enrollment within three (3) business days from the date the enrollment agreement was signed at the following locations: Bakersfield, Fresno, Gardena, Riverside and Sacramento. In the event where the school cancels the program, any registration fees paid by the student will be refunded.

Published: December 1, 2019



(760) 690-5200 www.uei.edu

SCHOOL PERFORMANCE FACT SHEET **CALENDAR YEARS 2017 & 2018**

Business Office Administration - 36 Weeks

On-Time Completion Rates (Graduation Rates)

Includes data for the two calendar years prior to reporting.

Calendar Year	Number of Students Who Began the Program	Students Available for Graduation	Number of On- Time Graduates	On-Time Completion Rate
2017	23	21	6	28%
2018	28	28	11	39%

Student's Initials:	Date:	
Initial only after you	u have had sufficient time to	read and understand the information.

Students Completing Within 150% of the Published Program Length

Calendar Year	Number of Students Who Began the Program	Students Available for Graduation	150% Graduates	150% Completion Rate
2017	23	21	15	71%
2018	28	28	19	67%

Student's Initials:	Date:
Initial only after you have ha	ad sufficient time to read and understand the information.

Published: December 1, 2019 Page 1 of 7



(760) 690-5200 www.uei.edu

Job Placement Rates (includes data for the two calendar years prior to reporting)

Calendar Year	Number of Students Who Began Program	Number of Graduates	Graduates Available for Employment	Graduates Employed in the Field	Placement Rate % Employed in the Field
2017	23	16	15	10	67%
2018	28	19	19	11	57%

You may obtain from the institution a list of the employment positions determined to be in the field for which a student received education and training. A copy of such listing is available in the school catalog posted at http://www.uei.edu/

Gainfully Employed Categories (includes data for the two calendar years prior to reporting)

Part-Time vs. Full-Time Employment

	Graduates Employed in the Field 20-29 Hours Per Week		Total Graduates Employed in the Field
2017	3	7	10
2018	3	8	11

Single Position vs. Concurrent Aggregated Position

	the Field in a Single		Total Graduates Employed in the Field
2017	10	0	10
2018	11	0	11

Published: December 1, 2019 Page 2 of 7



UEI San Marcos COLLEGE 2085 Montiel Road,San Marcos, CA 92069

(760) 690-5200 <u>www.uei.edu</u>

Self-Employed / Freelance Positions

Calendar Year	Graduates Employed who are Self-Employed or Working Freelance	Total Graduates Employed in the Field
2017	1	10
2018	0	11

Institutional Employment

Calendar Year	Graduates Employed in the Field who are Employed by the Institution, an Employer Owned by the Institution, or an Employer who Shares Ownership with the Institution.	Total Graduates Employed in the Field
2017	0	10
2018	0	11

Student's Initials:	Date:			
Initial only after yo	ou have had sufficient	time to read and	l understand	the information.

Self-Employed / Freelance Positions

This program may result in freelance or self-employment.

- The work available to graduates of this program is usually for freelance or self-employment.
- This type of work may not be consistent.
- The period of employment can range from one day to weeks to several months.
- Hours worked in a day or week may be more or less than the traditional 8 hour work day or 40 hour work week.
- You can expect to spend unpaid time expanding your networks, advertising, promoting your services, or honing your skills.
- Once graduates begin to work freelance or are self-employed, they will be asked to provide documentation that they are employed as such so that they may be counted as placed for our job placement records.
- Students initialing this disclosure understand that either a majority or all of this school's graduates are employed in this manner and understand what comprises this work style.

Student's Initials:	Date:		
Only initial after y	ou have had sufficient time	e to read and understand the inforr	nation



(760) 690-5200 <u>www.uei.edu</u>

License Examination Passage Rates (includes data for the two calendar years prior to reporting)

Calendar Year	Number of Graduates in Calendar Year	Number of Graduates Taking Exam	Number Who Passed First Available Exam	Number Who Failed First Available Exam	Passage Rate
2017	16	0	0	0	0
2018	19	0	0	0	0

No state agency licensure examination is required for the employment of graduates of this program.

Salary and Wage Information (includes data for the two calendar years prior to reporting)

Annual salary and wages reported for graduates employed in the field.

Year		Graduates Employed in Field		\$15,001- \$20,000	\$20,001- \$25,000		,	\$35,001- \$40,000		\$45,001- \$50,000	\$50,001- \$55,000	No Salary Information Reported
2017	15	10	1	1	2	1	2	1	1	0	1	0
2018	19	11	0	2	3	4	0	0	1	0	1	0

A list of sources used to substantiate salary disclosures is available from the school. The institution verifies graduate

Published: December 1, 2019

Page 4 of 7



(760) 690-5200 <u>www.uei.edu</u>

Federal Student Loan Debt

Calendar Year(s)	Most recent three year cohort default rate, as reported by the United State Department of Education. ¹	The percentage of enrolled students in 2017/2018 receiving federal student loans to pay for this program.	The percentage of graduates in 2017/2018 who took out federal student loans to pay for this program.	The average amount of federal student loan debt of 2017/2018 graduates who took out federal student loans at this institution.
2017	14.3%	70%	69%	\$8,215
2018	11.6%	86%	84%	\$8,415

the percentage of this school's students who were mo	ore than 270 days (9 months) behind on their federal student loans within is the most recent CDR reported by the U.S. Department of Education.
Student's Initials:Date: Initial only after you have had sufficient time to	read and understand the information.
	Postsecondary Education. Regardless of any information you may have ng salaries, or license exam passage rates, this fact sheet contains the
	ct sheet that have not been satisfactorily answered by the institution may ary Education at 2535 Capitol Oaks Drive, Suite 400, Sacramento, CA er (888) 370-7589 or by fax (916) 263-1897.
Student Name - Print	_
Student Signature	Date
School Official	Date

Published: December 1, 2019 Page 5 of 7



(760) 690-5200 www.uei.edu

Definitions

- "Number of Students Who Began the Program" means the number of students who began a program who were scheduled to complete the program within 100% of the published program length within the reporting calendar year and excludes all students who cancelled during the cancellation period.
- "Students Available for Graduation" is the number of students who began the program minus the number of students who have died, been incarcerated, or been called to active military duty.
- "Number of On-time Graduates" is the number of students who completed the program within 100% of the published program length within the reporting calendar year.
- "On-time Completion Rate" is the number of on-time graduates divided by the number of students available for graduation.
- "150% Graduates" is the number of students who completed the program within 150% of the program length (includes on-time graduates).
- "150% Completion Rate" is the number of students who completed the program in the reported calendar year within 150% of the published program length, including on-time graduates, divided by the number of students available for graduation.
- "Graduates Available for Employment" means the number of graduates minus the number of graduates unavailable for employment.
- "Graduates Unavailable for Employment" means the graduates who, after graduation, die, become incarcerated, are
 called to active military duty, are international students that leave the United States or do not have a visa allowing
 employment in the United States, or are continuing their education in an accredited or bureau-approved
 postsecondary institution.
- "Graduates Employed in the Field" means graduates who beginning within six months after a student completes the applicable educational program are gainfully employed, whose employment has been reported, and for whom the institution has documented verification of employment. For occupations for which the state requires passing an examination, the six months period begins after the announcement of the examination results for the first examination available after a student completes an applicable educational program.
- "Placement Rate Employed in the Field" is calculated by dividing the number of graduates gainfully employed in the field by the number of graduates available for employment.
- "Number of Graduates Taking Exam" is the number of graduates who took the first available exam in the reported calendar year.
- "First Available Exam Date" is the date for the first available exam after a student completed a program.
- "Passage Rate" is calculated by dividing the number of graduates who passed the exam by the number of graduates who took the reported licensing exam.
- "Number Who Passed First Available Exam" is the number of graduates who took and passed the first available licensing exam after completing the program.
- "Salary" is as reported by graduate or graduate's employer.
- "No Salary Information Reported" is the number of graduates for whom, after making reasonable attempts, the school was not able to obtain salary information.

Published: December 1, 2019 Page 6 of 7



San Marcos 2085 Montiel Road,San Marcos, CA 92069 (760) 690-5200 www.uei.edu

STUDENT'S RIGHT TO CANCEL

California Education Code Section 94919 (d), provides that the student has the right to cancel and obtain a refund of charges paid (excluding the registration fee) through attendance at the first class session, or the seventh day after enrollment, whichever is later. In accordance with California Education Code Section 94919(d), the institution's policy is that all new and re-entry students have the right to cancel the enrollment agreement until midnight of the seventh (7) day from the scheduled start date of the first module not including holidays (but does include weekends and in-service days).

In accordance with California Education Code Section 94919(b), Students shall notify the school in writing of the cancellation of their enrollment agreement ("Notice of Cancellation"). If the Notice of Cancellation is received by mail, it is effective when deposited in the mail properly addressed with postage prepaid. A student may cancel the enrollment agreement in the event the school cancels the program. All monies paid (with the exception of the registration Fee), will be returned to the student within thirty (30) days after either the school receives the applicant's Notice of Cancellation; or if the school cancels this agreement as described below.

A cancellation determination will be made by the institution for new and re-entry students on or before midnight of the fourteenth (14) consecutive calendar day from the scheduled start date of the first module (for re-entry students, it is the first module in which the student is enrolled upon returning to school), not including school-scheduled holidays and school-scheduled breaks (winter, spring, and summer breaks only) based on the following criteria:

- 1. Violation of the Student Code of Conduct.
- 2. Unable to obtain proof of high school graduation or equivalent.
- 3. Incomplete arrangements to fulfill financial obligations.

All new students whose Last Day of Attendance (LDA) falls on or before midnight of the fourteenth (14) consecutive calendar day from the scheduled start date of the first module, not including school-scheduled breaks (winter, spring, and summer breaks only) and any holidays published in the academic calendar in the catalog, will be assigned the status "Early Withdrawal" (EW). The determination date for "EW" will fall on the 14th absence consecutive calendar day from the student's LDA not including school-scheduled breaks (winter, spring, and summer breaks only) and any school-scheduled holidays, when the "EW" status will be automatically assigned by Electronic Student Database.

Note: Cancellations and Early Withdrawals will result in all charges being reversed with the exception of the registration fee which is non-refundable. The registration fee will be returned to all students who cancel their enrollment within three (3) business days from the date the enrollment agreement was signed at the following locations: Bakersfield, Fresno, Gardena, Riverside and Sacramento. In the event where the school cancels the program, any registration fees paid by the student will be refunded.

Published: December 1, 2019



San Marcos UEI San Marcos COLLEGE 2085 Montiel Road, San Marcos, CA 92069

(760) 690-5200 www.uei.edu

SCHOOL PERFORMANCE FACT SHEET **CALENDAR YEARS 2017 & 2018**

Computer Systems Technician - 34 Weeks

On-Time Completion Rates (Graduation Rates)

Includes data for the two calendar years prior to reporting.

Calendar Year	Number of Students Who Began the Program	Students Available for Graduation	Number of On- Time Graduates	On-Time Completion Rate
2017	30	29	3	10%
2018	17	17	8	47%

Student's Initials:	Date:	
Initial only after y	ou have had suffici	ent time to read and understand the information.

Students Completing Within 150% of the Published Program Length

Calendar Year	Number of Students Who Began the Program	Students Available for Graduation	150% Graduates	150% Completion Rate
2017	30	29	19	65%
2018	17	17	10	58%

Student's Initials:	Date:
Initial only after you have ha	ad sufficient time to read and understand the information.

Published: December 1, 2019 Page 1 of 7



(760) 690-5200 www.uei.edu

Job Placement Rates (includes data for the two calendar years prior to reporting)

Calendar Year	Number of Students Who Began Program	Number of Graduates	Graduates Available for Employment	Graduates Employed in the Field	Placement Rate % Employed in the Field
2017	30	21	21	12	57%
2018	17	10	10	4	40%

You may obtain from the institution a list of the employment positions determined to be in the field for which a student received education and training. A copy of such listing is available in the school catalog posted at http://www.uei.edu/

Gainfully Employed Categories (includes data for the two calendar years prior to reporting)

Part-Time vs. Full-Time Employment

	Graduates Employed in the Field 20-29 Hours Per Week	•	Total Graduates Employed in the Field
2017	5	7	12
2018	1	3	4

Single Position vs. Concurrent Aggregated Position

	the Field in a Single		Total Graduates Employed in the Field
2017	12	0	12
2018	4	0	4

Published: December 1, 2019 Page 2 of 7



UEI San Marcos COLLEGE 2085 Montiel Road,San Marcos, CA 92069

(760) 690-5200 <u>www.uei.edu</u>

<u>Self-Employed / Freelance Positions</u>

Calendar Year	Graduates Employed who are Self-Employed or Working Freelance	Total Graduates Employed in the Field
2017	0	12
2018	0	4

Institutional Employment

Calendar Year	Graduates Employed in the Field who are Employed by the Institution, an Employer Owned by the Institution, or an Employer who Shares Ownership with the Institution.	Total Graduates Employed in the Field
2017	0	12
2018	0	4

Student's Initials:	Date:		
Initial only after yo	ou have had sufficient tir	ne to read and un	nderstand the information.

Self-Employed / Freelance Positions

This program may result in freelance or self-employment.

- The work available to graduates of this program is usually for freelance or self-employment.
- This type of work may not be consistent.
- The period of employment can range from one day to weeks to several months.
- Hours worked in a day or week may be more or less than the traditional 8 hour work day or 40 hour work week.
- You can expect to spend unpaid time expanding your networks, advertising, promoting your services, or honing your skills.
- Once graduates begin to work freelance or are self-employed, they will be asked to provide documentation that they
 are employed as such so that they may be counted as placed for our job placement records.
- Students initialing this disclosure understand that either a majority or all of this school's graduates are employed in this manner and understand what comprises this work style.

Student's Initials:	:Date:		
Only initial after y	ou have had sufficient tin	ne to read and understand the	e information



(760) 690-5200 <u>www.uei.edu</u>

License Examination Passage Rates (includes data for the two calendar years prior to reporting)

Calendar Year	Number of Graduates in Calendar Year	Number of Graduates Taking Exam	Number Who Passed First Available Exam	Number Who Failed First Available Exam	Passage Rate
2017	21	0	0	0	0
2018	10	0	0	0	0

No state agency licensure examination is required for the employment of graduates of this program.

Salary and Wage Information (includes data for the two calendar years prior to reporting)

Annual salary and wages reported for graduates employed in the field.

	Graduates Available for Employment	Graduates Employed in Field	\$10,001- \$15,000	\$15,001- \$20,000	\$20,001- \$25,000	, .,	,	\$35,001- \$40,000	\$40,001- \$45,000	\$45,001- \$50,000	\$50,001- \$55,000	No Salary Information Reported
2017	21	12	3	2	3	1	0	1	2	0	0	0
2018	10	4	0	1	1	0	1	1	0	0	0	0

A list of sources used to substantiate salary disclosures is available from the school. The institution verifies graduate

employment and salary information through employer verifications or student attestations. Additionally, a student may obtain salary information by visiting the Bureau of Labor Statistics website at: https://www.bls.gov/

Student's Initials: ______ Date: ______
Initial only after you have had sufficient time to read and understand the information.

Cost of Educational Program

Total charges for the program for students completing on-time in 2017: \$19,900. Total charges may be higher for students that do not complete on-time.

Total charges for the program for students completing on-time in 2018: \$19,900. Total charges may be higher for students that do not complete on-time.

Student's Initials: ______ Date: ______
Initial only after you have had sufficient time to read and understand the information.

Published: December 1, 2019 Page 4 of 7



(760) 690-5200 <u>www.uei.edu</u>

Federal Student Loan Debt

Calendar Year(s)	Most recent three year cohort default rate, as reported by the United State Department of Education. ¹	The percentage of enrolled students in 2017/2018 receiving federal student loans to pay for this program.	The percentage of graduates in 2017/2018 who took out federal student loans to pay for this program.	The average amount of federal student loan debt of 2017/2018 graduates who took out federal student loans at this institution.
2017	14.3%	70%	67%	\$8,215
2018	11.6%	88%	80%	\$8,415

the percentage of this school's students who were m	ore than 270 days (9 months) behind on their federal student loans within is the most recent CDR reported by the U.S. Department of Education.
Student's Initials:Date: Initial only after you have had sufficient time to	read and understand the information.
	Postsecondary Education. Regardless of any information you may have ing salaries, or license exam passage rates, this fact sheet contains the
, ,	act sheet that have not been satisfactorily answered by the institution may ary Education at 2535 Capitol Oaks Drive, Suite 400, Sacramento, CAper (888) 370-7589 or by fax (916) 263-1897.
Student Name - Print	_
Student Signature	Date
School Official	Date

Published: December 1, 2019 Page 5 of 7



(760) 690-5200 www.uei.edu

Definitions

- "Number of Students Who Began the Program" means the number of students who began a program who were scheduled to complete the program within 100% of the published program length within the reporting calendar year and excludes all students who cancelled during the cancellation period.
- "Students Available for Graduation" is the number of students who began the program minus the number of students who have died, been incarcerated, or been called to active military duty.
- "Number of On-time Graduates" is the number of students who completed the program within 100% of the published program length within the reporting calendar year.
- "On-time Completion Rate" is the number of on-time graduates divided by the number of students available for graduation.
- "150% Graduates" is the number of students who completed the program within 150% of the program length (includes on-time graduates).
- "150% Completion Rate" is the number of students who completed the program in the reported calendar year within 150% of the published program length, including on-time graduates, divided by the number of students available for graduation.
- "Graduates Available for Employment" means the number of graduates minus the number of graduates unavailable for employment.
- "Graduates Unavailable for Employment" means the graduates who, after graduation, die, become incarcerated, are
 called to active military duty, are international students that leave the United States or do not have a visa allowing
 employment in the United States, or are continuing their education in an accredited or bureau-approved
 postsecondary institution.
- "Graduates Employed in the Field" means graduates who beginning within six months after a student completes the
 applicable educational program are gainfully employed, whose employment has been reported, and for whom the
 institution has documented verification of employment. For occupations for which the state requires passing an
 examination, the six months period begins after the announcement of the examination results for the first examination
 available after a student completes an applicable educational program.
- "Placement Rate Employed in the Field" is calculated by dividing the number of graduates gainfully employed in the field by the number of graduates available for employment.
- "Number of Graduates Taking Exam" is the number of graduates who took the first available exam in the reported calendar year.
- "First Available Exam Date" is the date for the first available exam after a student completed a program.
- "Passage Rate" is calculated by dividing the number of graduates who passed the exam by the number of graduates who took the reported licensing exam.
- "Number Who Passed First Available Exam" is the number of graduates who took and passed the first available licensing exam after completing the program.
- "Salary" is as reported by graduate or graduate's employer.
- "No Salary Information Reported" is the number of graduates for whom, after making reasonable attempts, the school was not able to obtain salary information.

Published: December 1, 2019 Page 6 of 7



San Marcos 2085 Montiel Road,San Marcos, CA 92069 (760) 690-5200 www.uei.edu

STUDENT'S RIGHT TO CANCEL

California Education Code Section 94919 (d), provides that the student has the right to cancel and obtain a refund of charges paid (excluding the registration fee) through attendance at the first class session, or the seventh day after enrollment, whichever is later. In accordance with California Education Code Section 94919(d), the institution's policy is that all new and re-entry students have the right to cancel the enrollment agreement until midnight of the seventh (7) day from the scheduled start date of the first module not including holidays (but does include weekends and in-service days).

In accordance with California Education Code Section 94919(b), Students shall notify the school in writing of the cancellation of their enrollment agreement ("Notice of Cancellation"). If the Notice of Cancellation is received by mail, it is effective when deposited in the mail properly addressed with postage prepaid. A student may cancel the enrollment agreement in the event the school cancels the program. All monies paid (with the exception of the registration Fee), will be returned to the student within thirty (30) days after either the school receives the applicant's Notice of Cancellation; or if the school cancels this agreement as described below.

A cancellation determination will be made by the institution for new and re-entry students on or before midnight of the fourteenth (14) consecutive calendar day from the scheduled start date of the first module (for re-entry students, it is the first module in which the student is enrolled upon returning to school), not including school-scheduled holidays and school-scheduled breaks (winter, spring, and summer breaks only) based on the following criteria:

- 1. Violation of the Student Code of Conduct.
- 2. Unable to obtain proof of high school graduation or equivalent.
- 3. Incomplete arrangements to fulfill financial obligations.

All new students whose Last Day of Attendance (LDA) falls on or before midnight of the fourteenth (14) consecutive calendar day from the scheduled start date of the first module, not including school-scheduled breaks (winter, spring, and summer breaks only) and any holidays published in the academic calendar in the catalog, will be assigned the status "Early Withdrawal" (EW). The determination date for "EW" will fall on the 14th absence consecutive calendar day from the student's LDA not including school-scheduled breaks (winter, spring, and summer breaks only) and any school-scheduled holidays, when the "EW" status will be automatically assigned by Electronic Student Database.

Note: Cancellations and Early Withdrawals will result in all charges being reversed with the exception of the registration fee which is non-refundable. The registration fee will be returned to all students who cancel their enrollment within three (3) business days from the date the enrollment agreement was signed at the following locations: Bakersfield, Fresno, Gardena, Riverside and Sacramento. In the event where the school cancels the program, any registration fees paid by the student will be refunded.

Published: December 1, 2019



San Marcos UEI COLLEGE 2085 Montiel Road, San Marcos, CA 92069

(760) 690-5200 www.uei.edu

SCHOOL PERFORMANCE FACT SHEET **CALENDAR YEARS 2017 & 2018**

Criminal Justice - 36 Weeks

On-Time Completion Rates (Graduation Rates)

Includes data for the two calendar years prior to reporting.

Calendar Year	Number of Students Who Began the Program	Students Available for Graduation	Number of On- Time Graduates	On-Time Completion Rate
2017	25	25	6	24%
2018	40	39	11	28%

Student's Initials	:Date:	
Initial only after y	ou have had sufficient tin	ne to read and understand the information.

Students Completing Within 150% of the Published Program Length

Calendar Year	Number of Students Who Began the Program	Students Available for Graduation	150% Graduates	150% Completion Rate
2017	25	25	20	80%
2018	40	39	29	74%

Student's Initials:	Date:
Initial only after you have ha	ad sufficient time to read and understand the information.

Published: December 1, 2019 Page 1 of 7



(760) 690-5200 www.uei.edu

Job Placement Rates (includes data for the two calendar years prior to reporting)

Calendar Year	Number of Students Who Began Program	Number of Graduates	Graduates Available for Employment	Graduates Employed in the Field	Placement Rate % Employed in the Field
2017	25	21	21	13	62%
2018	40	29	29	12	41%

You may obtain from the institution a list of the employment positions determined to be in the field for which a student received education and training. A copy of such listing is available in the school catalog posted at http://www.uei.edu/

Gainfully Employed Categories (includes data for the two calendar years prior to reporting)

Part-Time vs. Full-Time Employment

	Graduates Employed in the Field 20-29 Hours Per Week	•	Total Graduates Employed in the Field
2017	4	9	13
2018	5	7	12

Single Position vs. Concurrent Aggregated Position

	the Field in a Single	, , , , , , , , , , , , , , , , , , ,	Total Graduates Employed in the Field
2017	13	0	13
2018	12	0	12

Published: December 1, 2019 Page 2 of 7



(760) 690-5200 www.uei.edu

Self-Employed / Freelance Positions

Calendar Year	Graduates Employed who are Self-Employed or Working Freelance	Total Graduates Employed in the Field
2017	0	13
2018	0	12

Institutional Employment

Calendar Year	Graduates Employed in the Field who are Employed by the Institution, an Employer Owned by the Institution, or an Employer who Shares Ownership with the Institution.	Total Graduates Employed in the Field
2017	2	13
2018	2	12

Student's Initia	ls:Date: _			
Initial only after	you have had suff	cient time to read and	l understand	the information.

Self-Employed / Freelance Positions

This program may result in freelance or self-employment.

- The work available to graduates of this program is usually for freelance or self-employment.
- This type of work may not be consistent.
- The period of employment can range from one day to weeks to several months.
- Hours worked in a day or week may be more or less than the traditional 8 hour work day or 40 hour work week.
- You can expect to spend unpaid time expanding your networks, advertising, promoting your services, or honing your skills.
- Once graduates begin to work freelance or are self-employed, they will be asked to provide documentation that they are employed as such so that they may be counted as placed for our job placement records.
- Students initialing this disclosure understand that either a majority or all of this school's graduates are employed in this manner and understand what comprises this work style.

Student's Initials:	Date:			
Only initial after y	ou have had suffic	ient time to read and	d understand th	e information

Published: December 1, 2019

Page 3 of 7



(760) 690-5200 <u>www.uei.edu</u>

License Examination Passage Rates (includes data for the two calendar years prior to reporting)

Calendar Year	Number of Graduates in Calendar Year	Number of Graduates Taking Exam	Number Who Passed First Available Exam	Number Who Failed First Available Exam	Passage Rate
2017	21	0	0	0	0
2018	29	0	0	0	0

No state agency licensure examination is required for the employment of graduates of this program.

Salary and Wage Information (includes data for the two calendar years prior to reporting)

Annual salary and wages reported for graduates employed in the field.

Calendar Year	Graduates Available for Employment	Graduates Employed in Field	\$10,001- \$15,000	\$15,001- \$20,000	\$20,001- \$25,000	, -,	,	\$35,001- \$40,000	\$40,001- \$45,000	\$45,001- \$50,000	\$50,001- \$55,000	No Salary Information Reported
2017	21	13	2	2	6	2	0	1	0	0	0	0
2018	29	12	0	5	1	5	1	0	0	0	0	0

A list of sources used to substantiate salary disclosures is available from the school. The institution verifies graduate

employment and salary information through employer verifications or student attestations. Additionally, a student may obtain salary information by visiting the Bureau of Labor Statistics website at: https://www.bls.gov/

Student's Initials: ______ Date: ______
Initial only after you have had sufficient time to read and understand the information.

Cost of Educational Program

Total charges for the program for students completing on-time in 2017: \$19,900. Total charges may be higher for students that do not complete on-time.

Total charges for the program for students completing on-time in 2018: \$19,900. Total charges may be higher for students that do not complete on-time.

Student's Initials: ______ Date: ______
Initial only after you have had sufficient time to read and understand the information.

Published: December 1, 2019

Page 4 of 7



(760) 690-5200 <u>www.uei.edu</u>

Federal Student Loan Debt

Calendar Year(s)	Most recent three year cohort default rate, as reported by the United State Department of Education. ¹	The percentage of enrolled students in 2017/2018 receiving federal student loans to pay for this program.	The percentage of graduates in 2017/2018 who took out federal student loans to pay for this program.	The average amount of federal student loan debt of 2017/2018 graduates who took out federal student loans at this institution.
2017	14.3%	76%	71%	\$8,215
2018	11.6%	60%	62%	\$8,415

the percentage of this school's students who were mo	ore than 270 days (9 months) behind on their federal student loans within is the most recent CDR reported by the U.S. Department of Education.
Student's Initials:Date: Initial only after you have had sufficient time to	read and understand the information.
	Postsecondary Education. Regardless of any information you may have ng salaries, or license exam passage rates, this fact sheet contains the
	ct sheet that have not been satisfactorily answered by the institution may ary Education at 2535 Capitol Oaks Drive, Suite 400, Sacramento, CA er (888) 370-7589 or by fax (916) 263-1897.
Student Name - Print	_
Student Signature	Date
School Official	Date

Published: December 1, 2019 Page 5 of 7



(760) 690-5200 www.uei.edu

Definitions

- "Number of Students Who Began the Program" means the number of students who began a program who were scheduled to complete the program within 100% of the published program length within the reporting calendar year and excludes all students who cancelled during the cancellation period.
- "Students Available for Graduation" is the number of students who began the program minus the number of students who have died, been incarcerated, or been called to active military duty.
- "Number of On-time Graduates" is the number of students who completed the program within 100% of the published program length within the reporting calendar year.
- "On-time Completion Rate" is the number of on-time graduates divided by the number of students available for graduation.
- "150% Graduates" is the number of students who completed the program within 150% of the program length (includes on-time graduates).
- "150% Completion Rate" is the number of students who completed the program in the reported calendar year within 150% of the published program length, including on-time graduates, divided by the number of students available for graduation.
- "Graduates Available for Employment" means the number of graduates minus the number of graduates unavailable for employment.
- "Graduates Unavailable for Employment" means the graduates who, after graduation, die, become incarcerated, are
 called to active military duty, are international students that leave the United States or do not have a visa allowing
 employment in the United States, or are continuing their education in an accredited or bureau-approved
 postsecondary institution.
- "Graduates Employed in the Field" means graduates who beginning within six months after a student completes the
 applicable educational program are gainfully employed, whose employment has been reported, and for whom the
 institution has documented verification of employment. For occupations for which the state requires passing an
 examination, the six months period begins after the announcement of the examination results for the first examination
 available after a student completes an applicable educational program.
- "Placement Rate Employed in the Field" is calculated by dividing the number of graduates gainfully employed in the field by the number of graduates available for employment.
- "Number of Graduates Taking Exam" is the number of graduates who took the first available exam in the reported calendar year.
- "First Available Exam Date" is the date for the first available exam after a student completed a program.
- "Passage Rate" is calculated by dividing the number of graduates who passed the exam by the number of graduates who took the reported licensing exam.
- "Number Who Passed First Available Exam" is the number of graduates who took and passed the first available licensing exam after completing the program.
- "Salary" is as reported by graduate or graduate's employer.
- "No Salary Information Reported" is the number of graduates for whom, after making reasonable attempts, the school was not able to obtain salary information.

Published: December 1, 2019 Page 6 of 7



San Marcos 2085 Montiel Road,San Marcos, CA 92069 (760) 690-5200 www.uei.edu

STUDENT'S RIGHT TO CANCEL

California Education Code Section 94919 (d), provides that the student has the right to cancel and obtain a refund of charges paid (excluding the registration fee) through attendance at the first class session, or the seventh day after enrollment, whichever is later. In accordance with California Education Code Section 94919(d), the institution's policy is that all new and re-entry students have the right to cancel the enrollment agreement until midnight of the seventh (7) day from the scheduled start date of the first module not including holidays (but does include weekends and in-service days).

In accordance with California Education Code Section 94919(b), Students shall notify the school in writing of the cancellation of their enrollment agreement ("Notice of Cancellation"). If the Notice of Cancellation is received by mail, it is effective when deposited in the mail properly addressed with postage prepaid. A student may cancel the enrollment agreement in the event the school cancels the program. All monies paid (with the exception of the registration Fee), will be returned to the student within thirty (30) days after either the school receives the applicant's Notice of Cancellation; or if the school cancels this agreement as described below.

A cancellation determination will be made by the institution for new and re-entry students on or before midnight of the fourteenth (14) consecutive calendar day from the scheduled start date of the first module (for re-entry students, it is the first module in which the student is enrolled upon returning to school), not including school-scheduled holidays and school-scheduled breaks (winter, spring, and summer breaks only) based on the following criteria:

- 1. Violation of the Student Code of Conduct.
- 2. Unable to obtain proof of high school graduation or equivalent.
- 3. Incomplete arrangements to fulfill financial obligations.

All new students whose Last Day of Attendance (LDA) falls on or before midnight of the fourteenth (14) consecutive calendar day from the scheduled start date of the first module, not including school-scheduled breaks (winter, spring, and summer breaks only) and any holidays published in the academic calendar in the catalog, will be assigned the status "Early Withdrawal" (EW). The determination date for "EW" will fall on the 14th absence consecutive calendar day from the student's LDA not including school-scheduled breaks (winter, spring, and summer breaks only) and any school-scheduled holidays, when the "EW" status will be automatically assigned by Electronic Student Database.

Note: Cancellations and Early Withdrawals will result in all charges being reversed with the exception of the registration fee which is non-refundable. The registration fee will be returned to all students who cancel their enrollment within three (3) business days from the date the enrollment agreement was signed at the following locations: Bakersfield, Fresno, Gardena, Riverside and Sacramento. In the event where the school cancels the program, any registration fees paid by the student will be refunded.

Published: December 1, 2019



San Marcos UEI COLLEGE 2085 Montiel Road, San Marcos, CA 92069

(760) 690-5200 www.uei.edu

SCHOOL PERFORMANCE FACT SHEET **CALENDAR YEARS 2017 & 2018**

Dental Assistant - 34 Weeks

On-Time Completion Rates (Graduation Rates)

Includes data for the two calendar years prior to reporting.

Calendar Year	Number of Students Who Began the Program	Students Available for Graduation	Number of On- Time Graduates	On-Time Completion Rate
2017	70	70	25	35%
2018	27	27	12	44%

Student's Initia	ls:Date:	
Initial only after	you have had suffic	ent time to read and understand the information.

Students Completing Within 150% of the Published Program Length

Calendar Year	Number of Students Who Began the Program	Students Available for Graduation	150% Graduates	150% Completion Rate
2017	70	70	53	75%
2018	27	27	19	70%

Student's Initia	als:	Date:		
Initial only afte	r you have ha	nd sufficient time to read a	nd understand the	information.

Published: December 1, 2019 Page 1 of 7



(760) 690-5200 www.uei.edu

Job Placement Rates (includes data for the two calendar years prior to reporting)

Calendar Year	Number of Students Who Began Program	Number of Graduates	Graduates Available for Employment	Graduates Employed in the Field	Placement Rate % Employed in the Field
2017	70	56	56	37	66%
2018	27	20	20	13	65%

You may obtain from the institution a list of the employment positions determined to be in the field for which a student received education and training. A copy of such listing is available in the school catalog posted at http://www.uei.edu/

Gainfully Employed Categories (includes data for the two calendar years prior to reporting)

Part-Time vs. Full-Time Employment

	Graduates Employed in the Field 20-29 Hours Per Week		Total Graduates Employed in the Field
2017	10	27	37
2018	2	11	13

Single Position vs. Concurrent Aggregated Position

	the Field in a Single		Total Graduates Employed in the Field	
2017	37	0	37	
2018	13	0	13	

Published: December 1, 2019 Page 2 of 7



UEI San Marcos COLLEGE 2085 Montiel Road,San Marcos, CA 92069

(760) 690-5200 <u>www.uei.edu</u>

Self-Employed / Freelance Positions

Calendar Year	Graduates Employed who are Self-Employed or Working Freelance	Total Graduates Employed in the Field
2017	0	37
2018	0	13

Institutional Employment

Calendar Year	Graduates Employed in the Field who are Employed by the Institution, an Employer Owned by the Institution, or an Employer who Shares Ownership with the Institution.	Total Graduates Employed in the Field
2017	0	37
2018	0	13

Student's Initial	s:Date:		
Initial only after	you have had suff	cient time to read and und	derstand the information.

Self-Employed / Freelance Positions

This program may result in freelance or self-employment.

- The work available to graduates of this program is usually for freelance or self-employment.
- This type of work may not be consistent.
- The period of employment can range from one day to weeks to several months.
- Hours worked in a day or week may be more or less than the traditional 8 hour work day or 40 hour work week.
- You can expect to spend unpaid time expanding your networks, advertising, promoting your services, or honing your skills.
- Once graduates begin to work freelance or are self-employed, they will be asked to provide documentation that they
 are employed as such so that they may be counted as placed for our job placement records.
- Students initialing this disclosure understand that either a majority or all of this school's graduates are employed in this manner and understand what comprises this work style.

Student's Initials:	:Date:		
Only initial after y	ou have had sufficient tin	ne to read and understand the	e information



(760) 690-5200 <u>www.uei.edu</u>

License Examination Passage Rates (includes data for the two calendar years prior to reporting)

Calendar Year	Number of Graduates in Calendar Year	Number of Graduates Taking Exam	Number Who Passed First Available Exam	Number Who Failed First Available Exam	Passage Rate
2017	56	0	0	0	0
2018	20	0	0	0	0

No state agency licensure examination is required for the employment of graduates of this program.

Salary and Wage Information (includes data for the two calendar years prior to reporting)

Annual salary and wages reported for graduates employed in the field.

Calendar Year	Graduates Available for Employment	Graduates Employed in Field	\$10,001- \$15,000	\$15,001- \$20,000	\$20,001- \$25,000	, -,	,	\$35,001- \$40,000	\$40,001- \$45,000	\$45,001- \$50,000	\$55,000	No Salary Information Reported
2017	56	37	1	8	10	10	8	0	0	0	0	0
2018	20	13	0	1	3	7	2	0	0	0	0	0

A list of sources used to substantiate salary disclosures is available from the school. The institution verifies graduate

Published: December 1, 2019

Page 4 of 7



(760) 690-5200 <u>www.uei.edu</u>

Federal Student Loan Debt

Calendar Year(s)	Most recent three year cohort default rate, as reported by the United State Department of Education. ¹	The percentage of enrolled students in 2017/2018 receiving federal student loans to pay for this program.	The percentage of graduates in 2017/2018 who took out federal student loans to pay for this program.	The average amount of federal student loan debt of 2017/2018 graduates who took out federal student loans at this institution.
2017	14.3%	89%	82%	\$8,215
2018	11.6%	100%	100%	\$8,415

the percentage of this school's students who were m	ore than 270 days (9 months) behind on their federal student loans within is the most recent CDR reported by the U.S. Department of Education.
Student's Initials:Date: Initial only after you have had sufficient time to	read and understand the information.
	Postsecondary Education. Regardless of any information you may have ing salaries, or license exam passage rates, this fact sheet contains the
, ,	act sheet that have not been satisfactorily answered by the institution may ary Education at 2535 Capitol Oaks Drive, Suite 400, Sacramento, CAper (888) 370-7589 or by fax (916) 263-1897.
Student Name - Print	_
Student Signature	Date
School Official	Date

Published: December 1, 2019 Page 5 of 7



(760) 690-5200 www.uei.edu

Definitions

- "Number of Students Who Began the Program" means the number of students who began a program who were scheduled to complete the program within 100% of the published program length within the reporting calendar year and excludes all students who cancelled during the cancellation period.
- "Students Available for Graduation" is the number of students who began the program minus the number of students who have died, been incarcerated, or been called to active military duty.
- "Number of On-time Graduates" is the number of students who completed the program within 100% of the published program length within the reporting calendar year.
- "On-time Completion Rate" is the number of on-time graduates divided by the number of students available for graduation.
- "150% Graduates" is the number of students who completed the program within 150% of the program length (includes on-time graduates).
- "150% Completion Rate" is the number of students who completed the program in the reported calendar year within 150% of the published program length, including on-time graduates, divided by the number of students available for graduation.
- "Graduates Available for Employment" means the number of graduates minus the number of graduates unavailable for employment.
- "Graduates Unavailable for Employment" means the graduates who, after graduation, die, become incarcerated, are
 called to active military duty, are international students that leave the United States or do not have a visa allowing
 employment in the United States, or are continuing their education in an accredited or bureau-approved
 postsecondary institution.
- "Graduates Employed in the Field" means graduates who beginning within six months after a student completes the applicable educational program are gainfully employed, whose employment has been reported, and for whom the institution has documented verification of employment. For occupations for which the state requires passing an examination, the six months period begins after the announcement of the examination results for the first examination available after a student completes an applicable educational program.
- "Placement Rate Employed in the Field" is calculated by dividing the number of graduates gainfully employed in the field by the number of graduates available for employment.
- "Number of Graduates Taking Exam" is the number of graduates who took the first available exam in the reported calendar year.
- "First Available Exam Date" is the date for the first available exam after a student completed a program.
- "Passage Rate" is calculated by dividing the number of graduates who passed the exam by the number of graduates who took the reported licensing exam.
- "Number Who Passed First Available Exam" is the number of graduates who took and passed the first available licensing exam after completing the program.
- "Salary" is as reported by graduate or graduate's employer.
- "No Salary Information Reported" is the number of graduates for whom, after making reasonable attempts, the school was not able to obtain salary information.

Published: December 1, 2019 Page 6 of 7



San Marcos 2085 Montiel Road, San Marcos, CA 92069 (760) 690-5200 www.uei.edu

STUDENT'S RIGHT TO CANCEL

California Education Code Section 94919 (d), provides that the student has the right to cancel and obtain a refund of charges paid (excluding the registration fee) through attendance at the first class session, or the seventh day after enrollment, whichever is later. In accordance with California Education Code Section 94919(d), the institution's policy is that all new and re-entry students have the right to cancel the enrollment agreement until midnight of the seventh (7) day from the scheduled start date of the first module not including holidays (but does include weekends and in-service days).

In accordance with California Education Code Section 94919(b), Students shall notify the school in writing of the cancellation of their enrollment agreement ("Notice of Cancellation"). If the Notice of Cancellation is received by mail, it is effective when deposited in the mail properly addressed with postage prepaid. A student may cancel the enrollment agreement in the event the school cancels the program. All monies paid (with the exception of the registration Fee), will be returned to the student within thirty (30) days after either the school receives the applicant's Notice of Cancellation; or if the school cancels this agreement as described below.

A cancellation determination will be made by the institution for new and re-entry students on or before midnight of the fourteenth (14) consecutive calendar day from the scheduled start date of the first module (for re-entry students, it is the first module in which the student is enrolled upon returning to school), not including school-scheduled holidays and school-scheduled breaks (winter, spring, and summer breaks only) based on the following criteria:

- 1. Violation of the Student Code of Conduct.
- 2. Unable to obtain proof of high school graduation or equivalent.
- 3. Incomplete arrangements to fulfill financial obligations.

All new students whose Last Day of Attendance (LDA) falls on or before midnight of the fourteenth (14) consecutive calendar day from the scheduled start date of the first module, not including school-scheduled breaks (winter, spring, and summer breaks only) and any holidays published in the academic calendar in the catalog, will be assigned the status "Early Withdrawal" (EW). The determination date for "EW" will fall on the 14th absence consecutive calendar day from the student's LDA not including school-scheduled breaks (winter, spring, and summer breaks only) and any school-scheduled holidays, when the "EW" status will be automatically assigned by Electronic Student Database.

Note: Cancellations and Early Withdrawals will result in all charges being reversed with the exception of the registration fee which is non-refundable. The registration fee will be returned to all students who cancel their enrollment within three (3) business days from the date the enrollment agreement was signed at the following locations: Bakersfield, Fresno, Gardena, Riverside and Sacramento. In the event where the school cancels the program, any registration fees paid by the student will be refunded.

Published: December 1, 2019



San Marcos UEI San Marcos COLLEGE 2085 Montiel Road, San Marcos, CA 92069

(760) 690-5200 www.uei.edu

SCHOOL PERFORMANCE FACT SHEET **CALENDAR YEARS 2017 & 2018**

Heating Ventilation and Air Conditioning - 36 Weeks

On-Time Completion Rates (Graduation Rates)

Includes data for the two calendar years prior to reporting.

Calendar Year	Number of Students Who Began the Program	Students Available for Graduation	Number of On- Time Graduates	On-Time Completion Rate
2017	20	20	0	0%
2018	63	63	13	20%

Student's Initials	::Date:	
Initial only after y	you have had sufficient ti	ime to read and understand the information.

Students Completing Within 150% of the Published Program Length

Calendar Year	Number of Students Who Began the Program	Students Available for Graduation	150% Graduates	150% Completion Rate
2017	20	20	13	65%
2018	63	63	32	50%

Student's Initials:	Date:
Initial only after you have ha	ad sufficient time to read and understand the information.

Published: December 1, 2019

Page 1 of 7



(760) 690-5200 www.uei.edu

Job Placement Rates (includes data for the two calendar years prior to reporting)

Calendar Year	Number of Students Who Began Program	Number of Graduates	Graduates Available for Employment	Graduates Employed in the Field	Placement Rate % Employed in the Field
2017	20	13	13	8	62%
2018	63	35	34	20	58%

You may obtain from the institution a list of the employment positions determined to be in the field for which a student received education and training. A copy of such listing is available in the school catalog posted at http://www.uei.edu/

Gainfully Employed Categories (includes data for the two calendar years prior to reporting)

Part-Time vs. Full-Time Employment

	Graduates Employed in the Field 20-29 Hours Per Week		Total Graduates Employed in the Field
2017	1	7	8
2018	0	20	20

Single Position vs. Concurrent Aggregated Position

	the Field in a Single	· •	Total Graduates Employed in the Field
2017	8	0	8
2018	20	0	20

Published: December 1, 2019 Page 2 of 7



UEI San Marcos COLLEGE 2085 Montiel Road,San Marcos, CA 92069

(760) 690-5200 <u>www.uei.edu</u>

<u>Self-Employed / Freelance Positions</u>

Calendar Year	Graduates Employed who are Self-Employed or Working Freelance	Total Graduates Employed in the Field
2017	0	8
2018	0	20

Institutional Employment

Calendar Year	Graduates Employed in the Field who are Employed by the Institution, an Employer Owned by the Institution, or an Employer who Shares Ownership with the Institution.	Total Graduates Employed in the Field
2017	0	8
2018	0	20

Student's Initials:	Date:		
Initial only after yo	ou have had sufficient tir	ne to read and un	nderstand the information.

Self-Employed / Freelance Positions

This program may result in freelance or self-employment.

- The work available to graduates of this program is usually for freelance or self-employment.
- This type of work may not be consistent.
- The period of employment can range from one day to weeks to several months.
- Hours worked in a day or week may be more or less than the traditional 8 hour work day or 40 hour work week.
- You can expect to spend unpaid time expanding your networks, advertising, promoting your services, or honing your skills.
- Once graduates begin to work freelance or are self-employed, they will be asked to provide documentation that they
 are employed as such so that they may be counted as placed for our job placement records.
- Students initialing this disclosure understand that either a majority or all of this school's graduates are employed in this manner and understand what comprises this work style.

Student's Initials:	:Date:		
Only initial after y	ou have had sufficient tin	ne to read and understand the	e information



(760) 690-5200 <u>www.uei.edu</u>

License Examination Passage Rates (includes data for the two calendar years prior to reporting)

Calendar Year	Number of Graduates in Calendar Year	Number of Graduates Taking Exam	Number Who Passed First Available Exam	Number Who Failed First Available Exam	Passage Rate
2017	13	0	0	0	0
2018	35	0	0	0	0

No state agency licensure examination is required for the employment of graduates of this program.

Salary and Wage Information (includes data for the two calendar years prior to reporting)

Annual salary and wages reported for graduates employed in the field.

Calendar Year	Graduates Available for Employment	Graduates Employed in Field	\$10,001- \$15,000	\$15,001- \$20,000	\$20,001- \$25,000	\$25,001- \$30,000	\$30,001- \$35,000	,	, .,	\$45,001- \$50,000	\$55,000	No Salary Information Reported
2017	13	8	0	0	1	0	4	1	1	1	0	0
2018	34	20	0	0	0	1	6	8	2	1	2	0

A list of sources used to substantiate salary disclosures is available from the school. The institution verifies graduate

employment and salary information through employer verifications or student attestations. Additionally, a student may obtain salary information by visiting the Bureau of Labor Statistics website at: https://www.bls.gov/

Student's Initials: ______ Date: ______
Initial only after you have had sufficient time to read and understand the information.

Cost of Educational Program

Total charges for the program for students completing on-time in 2017: \$19,900. Total charges may be higher for students that do not complete on-time.

Total charges for the program for students completing on-time in 2018: \$19,900. Total charges may be higher for students that do not complete on-time.

Student's Initials: _____ Date: ______
Initial only after you have had sufficient time to read and understand the information.

Published: December 1, 2019

Page 4 of 7



(760) 690-5200 www.uei.edu

Federal Student Loan Debt

Calendar Year(s)	Most recent three year cohort default rate, as reported by the United State Department of Education. ¹	The percentage of enrolled students in 2017/2018 receiving federal student loans to pay for this program.	The percentage of graduates in 2017/2018 who took out federal student loans to pay for this program.	The average amount of federal student loan debt of 2017/2018 graduates who took out federal student loans at this institution.
2017	14.3%	95%	83%	\$8,215
2018	11.6%	78%	71%	\$8,415

the percentage of this school's students who were m	ore than 270 days (9 months) behind on their federal student loans within is the most recent CDR reported by the U.S. Department of Education.
Student's Initials:Date: Initial only after you have had sufficient time to	read and understand the information.
	Postsecondary Education. Regardless of any information you may have ing salaries, or license exam passage rates, this fact sheet contains the
, ,	ary Education at 2535 Capitol Oaks Drive, Suite 400, Sacramento, CAper (888) 370-7589 or by fax (916) 263-1897.
Student Name - Print	_
Student Signature	Date
School Official	Date

Published: December 1, 2019 Page 5 of 7



(760) 690-5200 www.uei.edu

Definitions

- "Number of Students Who Began the Program" means the number of students who began a program who were scheduled to complete the program within 100% of the published program length within the reporting calendar year and excludes all students who cancelled during the cancellation period.
- "Students Available for Graduation" is the number of students who began the program minus the number of students who have died, been incarcerated, or been called to active military duty.
- "Number of On-time Graduates" is the number of students who completed the program within 100% of the published program length within the reporting calendar year.
- "On-time Completion Rate" is the number of on-time graduates divided by the number of students available for graduation.
- "150% Graduates" is the number of students who completed the program within 150% of the program length (includes on-time graduates).
- "150% Completion Rate" is the number of students who completed the program in the reported calendar year within 150% of the published program length, including on-time graduates, divided by the number of students available for graduation.
- "Graduates Available for Employment" means the number of graduates minus the number of graduates unavailable for employment.
- "Graduates Unavailable for Employment" means the graduates who, after graduation, die, become incarcerated, are
 called to active military duty, are international students that leave the United States or do not have a visa allowing
 employment in the United States, or are continuing their education in an accredited or bureau-approved
 postsecondary institution.
- "Graduates Employed in the Field" means graduates who beginning within six months after a student completes the applicable educational program are gainfully employed, whose employment has been reported, and for whom the institution has documented verification of employment. For occupations for which the state requires passing an examination, the six months period begins after the announcement of the examination results for the first examination available after a student completes an applicable educational program.
- "Placement Rate Employed in the Field" is calculated by dividing the number of graduates gainfully employed in the field by the number of graduates available for employment.
- "Number of Graduates Taking Exam" is the number of graduates who took the first available exam in the reported calendar year.
- "First Available Exam Date" is the date for the first available exam after a student completed a program.
- "Passage Rate" is calculated by dividing the number of graduates who passed the exam by the number of graduates who took the reported licensing exam.
- "Number Who Passed First Available Exam" is the number of graduates who took and passed the first available licensing exam after completing the program.
- "Salary" is as reported by graduate or graduate's employer.
- "No Salary Information Reported" is the number of graduates for whom, after making reasonable attempts, the school was not able to obtain salary information.

Published: December 1, 2019 Page 6 of 7



San Marcos 2085 Montiel Road, San Marcos, CA 92069 (760) 690-5200 www.uei.edu

STUDENT'S RIGHT TO CANCEL

California Education Code Section 94919 (d), provides that the student has the right to cancel and obtain a refund of charges paid (excluding the registration fee) through attendance at the first class session, or the seventh day after enrollment, whichever is later. In accordance with California Education Code Section 94919(d), the institution's policy is that all new and re-entry students have the right to cancel the enrollment agreement until midnight of the seventh (7) day from the scheduled start date of the first module not including holidays (but does include weekends and in-service days).

In accordance with California Education Code Section 94919(b), Students shall notify the school in writing of the cancellation of their enrollment agreement ("Notice of Cancellation"). If the Notice of Cancellation is received by mail, it is effective when deposited in the mail properly addressed with postage prepaid. A student may cancel the enrollment agreement in the event the school cancels the program. All monies paid (with the exception of the registration Fee), will be returned to the student within thirty (30) days after either the school receives the applicant's Notice of Cancellation; or if the school cancels this agreement as described below.

A cancellation determination will be made by the institution for new and re-entry students on or before midnight of the fourteenth (14) consecutive calendar day from the scheduled start date of the first module (for re-entry students, it is the first module in which the student is enrolled upon returning to school), not including school-scheduled holidays and school-scheduled breaks (winter, spring, and summer breaks only) based on the following criteria:

- 1. Violation of the Student Code of Conduct.
- 2. Unable to obtain proof of high school graduation or equivalent.
- 3. Incomplete arrangements to fulfill financial obligations.

All new students whose Last Day of Attendance (LDA) falls on or before midnight of the fourteenth (14) consecutive calendar day from the scheduled start date of the first module, not including school-scheduled breaks (winter, spring, and summer breaks only) and any holidays published in the academic calendar in the catalog, will be assigned the status "Early Withdrawal" (EW). The determination date for "EW" will fall on the 14th absence consecutive calendar day from the student's LDA not including school-scheduled breaks (winter, spring, and summer breaks only) and any school-scheduled holidays, when the "EW" status will be automatically assigned by Electronic Student Database.

Note: Cancellations and Early Withdrawals will result in all charges being reversed with the exception of the registration fee which is non-refundable. The registration fee will be returned to all students who cancel their enrollment within three (3) business days from the date the enrollment agreement was signed at the following locations: Bakersfield, Fresno, Gardena, Riverside and Sacramento. In the event where the school cancels the program, any registration fees paid by the student will be refunded.

Published: December 1, 2019



San Marcos UEI COLLEGE 2085 Montiel Road, San Marcos, CA 92069

(760) 690-5200 www.uei.edu

SCHOOL PERFORMANCE FACT SHEET **CALENDAR YEARS 2017 & 2018**

Medical Assistant - 36 Weeks

On-Time Completion Rates (Graduation Rates)

Includes data for the two calendar years prior to reporting.

Calendar Year	Number of Students Who Began the Program	Students Available for Graduation	Number of On- Time Graduates	On-Time Completion Rate
2017	85	84	18	21%
2018	124	123	64	52%

Student's Initials	:Date: _	
Initial only after y	ou have had suffi	cient time to read and understand the information.

Students Completing Within 150% of the Published Program Length

Calendar Year	Number of Students Who Began the Program	Students Available for Graduation	150% Graduates	150% Completion Rate
2017	85	84	57	67%
2018	124	123	84	68%

Student's Initials:	Date:
Initial only after you have ha	ad sufficient time to read and understand the information.

Published: December 1, 2019 Page 1 of 7



San Marcos COLLEGE 2085 Montiel Road, San Marcos, CA 92069

(760) 690-5200 www.uei.edu

Job Placement Rates (includes data for the two calendar years prior to reporting)

Calendar Year	Number of Students Who Began Program	Number of Graduates	Graduates Available for Employment	Graduates Employed in the Field	Placement Rate % Employed in the Field
2017	85	59	58	36	62%
2018	124	88	84	50	59%

You may obtain from the institution a list of the employment positions determined to be in the field for which a student received education and training. A copy of such listing is available in the school catalog posted at http://www.uei.edu/

Gainfully Employed Categories (includes data for the two calendar years prior to reporting)

Part-Time vs. Full-Time Employment

	Graduates Employed in the Field 20-29 Hours Per Week	•	Total Graduates Employed in the Field
2017	11	25	36
2018	14	36	50

Single Position vs. Concurrent Aggregated Position

	the Field in a Single	· •	Total Graduates Employed in the Field
2017	36	0	36
2018	50	0	50

Published: December 1, 2019

Page 2 of 7



UEI San Marcos COLLEGE 2085 Montiel Road,San Marcos, CA 92069

(760) 690-5200 <u>www.uei.edu</u>

<u>Self-Employed / Freelance Positions</u>

Calendar Year	Graduates Employed who are Self-Employed or Working Freelance	Total Graduates Employed in the Field
2017	0	36
2018	0	50

Institutional Employment

Calendar Year	Graduates Employed in the Field who are Employed by the Institution, an Employer Owned by the Institution, or an Employer who Shares Ownership with the Institution.	Total Graduates Employed in the Field
2017	0	36
2018	0	50

Student's Initia	ls:Date: _			
Initial only after	you have had suff	cient time to read and	l understand	the information.

Self-Employed / Freelance Positions

This program may result in freelance or self-employment.

- The work available to graduates of this program is usually for freelance or self-employment.
- This type of work may not be consistent.
- The period of employment can range from one day to weeks to several months.
- Hours worked in a day or week may be more or less than the traditional 8 hour work day or 40 hour work week.
- You can expect to spend unpaid time expanding your networks, advertising, promoting your services, or honing your skills.
- Once graduates begin to work freelance or are self-employed, they will be asked to provide documentation that they are employed as such so that they may be counted as placed for our job placement records.
- Students initialing this disclosure understand that either a majority or all of this school's graduates are employed in this manner and understand what comprises this work style.

Student's Initials:	Date:	
Only initial after y	ou have had sufficient time	to read and understand the information.



San Marcos 2085 Montiel Road, San Marcos, CA 92069

(760) 690-5200 www.uei.edu

License Examination Passage Rates (includes data for the two calendar years prior to reporting)

Calendar Year	Number of Graduates in Calendar Year	Number of Graduates Taking Exam	Number Who Passed First Available Exam	Number Who Failed First Available Exam	Passage Rate
2017	59	0	0	0	0
2018	88	0	0	0	0

No state agency licensure examination is required for the employment of graduates of this program.

Salary and Wage Information (includes data for the two calendar years prior to reporting)

Annual salary and wages reported for graduates employed in the field.

Calendar Year	Graduates Available for Employment	Graduates Employed in Field	1 - 7	\$15,001- \$20,000	\$20,001- \$25,000	, -,	,	\$35,001- \$40,000		\$45,001- \$50,000	\$55,000	No Salary Information Reported
2017	58	36	2	9	8	10	7	0	0	0	0	0
2018	84	50	2	11	12	18	6	1	0	0	0	0

A list of sources used to substantiate salary disclosures is available from the school. The institution verifies graduate

Published: December 1, 2019

Page 4 of 7



San Marcos 2085 Montiel Road,San Marcos, CA 92069

(760) 690-5200 <u>www.uei.edu</u>

Federal Student Loan Debt

Calendar Year(s)	Most recent three year cohort default rate, as reported by the United State Department of Education. ¹	The percentage of enrolled students in 2017/2018 receiving federal student loans to pay for this program.	The percentage of graduates in 2017/2018 who took out federal student loans to pay for this program.	The average amount of federal student loan debt of 2017/2018 graduates who took out federal student loans at this institution.
2017	14.3%	96%	97%	\$8,215
2018	11.6%	94%	94%	\$8,415

the percentage of this school's students who were m	r federal student loans is called the Cohort Default Rate (CDR). It shows nore than 270 days (9 months) behind on their federal student loans within is is the most recent CDR reported by the U.S. Department of Education.
Student's Initials:Date:Date:Date:Date:	o read and understand the information.
	Postsecondary Education. Regardless of any information you may have ting salaries, or license exam passage rates, this fact sheet contains the
	act sheet that have not been satisfactorily answered by the institution may ary Education at 2535 Capitol Oaks Drive, Suite 400, Sacramento, CA per (888) 370-7589 or by fax (916) 263-1897.
Student Name - Print	<u> </u>
Student Signature	 Date
School Official	 Date

Published: December 1, 2019 Page 5 of 7



San Marcos 2085 Montiel Road, San Marcos, CA 92069

(760) 690-5200 www.uei.edu

Definitions

- "Number of Students Who Began the Program" means the number of students who began a program who were scheduled to complete the program within 100% of the published program length within the reporting calendar year and excludes all students who cancelled during the cancellation period.
- "Students Available for Graduation" is the number of students who began the program minus the number of students who have died, been incarcerated, or been called to active military duty.
- "Number of On-time Graduates" is the number of students who completed the program within 100% of the published program length within the reporting calendar year.
- "On-time Completion Rate" is the number of on-time graduates divided by the number of students available for graduation.
- "150% Graduates" is the number of students who completed the program within 150% of the program length (includes on-time graduates).
- "150% Completion Rate" is the number of students who completed the program in the reported calendar year within 150% of the published program length, including on-time graduates, divided by the number of students available for graduation.
- "Graduates Available for Employment" means the number of graduates minus the number of graduates unavailable for employment.
- "Graduates Unavailable for Employment" means the graduates who, after graduation, die, become incarcerated, are
 called to active military duty, are international students that leave the United States or do not have a visa allowing
 employment in the United States, or are continuing their education in an accredited or bureau-approved
 postsecondary institution.
- "Graduates Employed in the Field" means graduates who beginning within six months after a student completes the applicable educational program are gainfully employed, whose employment has been reported, and for whom the institution has documented verification of employment. For occupations for which the state requires passing an examination, the six months period begins after the announcement of the examination results for the first examination available after a student completes an applicable educational program.
- "Placement Rate Employed in the Field" is calculated by dividing the number of graduates gainfully employed in the field by the number of graduates available for employment.
- "Number of Graduates Taking Exam" is the number of graduates who took the first available exam in the reported calendar year.
- "First Available Exam Date" is the date for the first available exam after a student completed a program.
- "Passage Rate" is calculated by dividing the number of graduates who passed the exam by the number of graduates who took the reported licensing exam.
- "Number Who Passed First Available Exam" is the number of graduates who took and passed the first available licensing exam after completing the program.
- "Salary" is as reported by graduate or graduate's employer.
- "No Salary Information Reported" is the number of graduates for whom, after making reasonable attempts, the school was not able to obtain salary information.

Published: December 1, 2019 Page 6 of 7



San Marcos 2085 Montiel Road, San Marcos, CA 92069 (760) 690-5200 www.uei.edu

STUDENT'S RIGHT TO CANCEL

California Education Code Section 94919 (d), provides that the student has the right to cancel and obtain a refund of charges paid (excluding the registration fee) through attendance at the first class session, or the seventh day after enrollment, whichever is later. In accordance with California Education Code Section 94919(d), the institution's policy is that all new and re-entry students have the right to cancel the enrollment agreement until midnight of the seventh (7) day from the scheduled start date of the first module not including holidays (but does include weekends and in-service days).

In accordance with California Education Code Section 94919(b), Students shall notify the school in writing of the cancellation of their enrollment agreement ("Notice of Cancellation"). If the Notice of Cancellation is received by mail, it is effective when deposited in the mail properly addressed with postage prepaid. A student may cancel the enrollment agreement in the event the school cancels the program. All monies paid (with the exception of the registration Fee), will be returned to the student within thirty (30) days after either the school receives the applicant's Notice of Cancellation; or if the school cancels this agreement as described below.

A cancellation determination will be made by the institution for new and re-entry students on or before midnight of the fourteenth (14) consecutive calendar day from the scheduled start date of the first module (for re-entry students, it is the first module in which the student is enrolled upon returning to school), not including school-scheduled holidays and school-scheduled breaks (winter, spring, and summer breaks only) based on the following criteria:

- 1. Violation of the Student Code of Conduct.
- 2. Unable to obtain proof of high school graduation or equivalent.
- 3. Incomplete arrangements to fulfill financial obligations.

All new students whose Last Day of Attendance (LDA) falls on or before midnight of the fourteenth (14) consecutive calendar day from the scheduled start date of the first module, not including school-scheduled breaks (winter, spring, and summer breaks only) and any holidays published in the academic calendar in the catalog, will be assigned the status "Early Withdrawal" (EW). The determination date for "EW" will fall on the 14th absence consecutive calendar day from the student's LDA not including school-scheduled breaks (winter, spring, and summer breaks only) and any school-scheduled holidays, when the "EW" status will be automatically assigned by Electronic Student Database.

Note: Cancellations and Early Withdrawals will result in all charges being reversed with the exception of the registration fee which is non-refundable. The registration fee will be returned to all students who cancel their enrollment within three (3) business days from the date the enrollment agreement was signed at the following locations: Bakersfield, Fresno, Gardena, Riverside and Sacramento. In the event where the school cancels the program, any registration fees paid by the student will be refunded.

Published: December 1, 2019



San Marcos UEI San Marcos COLLEGE 2085 Montiel Road,San Marcos, CA 92069

(760) 690-5200 www.uei.edu

SCHOOL PERFORMANCE FACT SHEET **CALENDAR YEARS 2017 & 2018**

Medical Office Specialist - 36 Weeks

On-Time Completion Rates (Graduation Rates)

Includes data for the two calendar years prior to reporting.

Calendar Year	Number of Students Who Began the Program	Students Available for Graduation	Number of On- Time Graduates	On-Time Completion Rate
2017	6	6	1	16%
2018	15	15	9	60%

Student's Initials	:Date:		
Initial only after y	ou have had suffici	ent time to read and understand the in	formation.

Students Completing Within 150% of the Published Program Length

Calendar Year	Number of Students Who Began the Program	Students Available for Graduation	150% Graduates	150% Completion Rate
2017	6	6	3	50%
2018	15	15	12	80%

Student's Initials:	Date:
Initial only after you have ha	ad sufficient time to read and understand the information.

Published: December 1, 2019 Page 1 of 7



San Marcos COLLEGE 2085 Montiel Road, San Marcos, CA 92069

(760) 690-5200 www.uei.edu

Job Placement Rates (includes data for the two calendar years prior to reporting)

Calendar Year	Number of Students Who Began Program	Number of Graduates	Graduates Available for Employment	Graduates Employed in the Field	Placement Rate % Employed in the Field
2017	6	3	3	2	67%
2018	15	12	12	11	91%

You may obtain from the institution a list of the employment positions determined to be in the field for which a student received education and training. A copy of such listing is available in the school catalog posted at http://www.uei.edu/

Gainfully Employed Categories (includes data for the two calendar years prior to reporting)

Part-Time vs. Full-Time Employment

	Graduates Employed in the Field 20-29 Hours Per Week	•	Total Graduates Employed in the Field
2017	2	0	2
2018	4	7	11

Single Position vs. Concurrent Aggregated Position

	the Field in a Single		Total Graduates Employed in the Field
2017	2	0	2
2018	11	0	11

Published: December 1, 2019 Page 2 of 7



San Marcos COLLEGE 2085 Montiel Road, San Marcos, CA 92069

(760) 690-5200 www.uei.edu

Self-Employed / Freelance Positions

Calendar Year	Graduates Employed who are Self-Employed or Working Freelance	Total Graduates Employed in the Field
2017	0	2
2018	0	11

Institutional Employment

Calendar Year	Graduates Employed in the Field who are Employed by the Institution, an Employer Owned by the Institution, or an Employer who Shares Ownership with the Institution.	Total Graduates Employed in the Field
2017	0	2
2018	0	11

Student's Initials:	Date:			
Initial only after yo	ou have had sufficient t	ime to read and	understand t	the information.

Self-Employed / Freelance Positions

This program may result in freelance or self-employment.

- The work available to graduates of this program is usually for freelance or self-employment.
- This type of work may not be consistent.
- The period of employment can range from one day to weeks to several months.
- Hours worked in a day or week may be more or less than the traditional 8 hour work day or 40 hour work week.
- You can expect to spend unpaid time expanding your networks, advertising, promoting your services, or honing your skills.
- Once graduates begin to work freelance or are self-employed, they will be asked to provide documentation that they are employed as such so that they may be counted as placed for our job placement records.
- Students initialing this disclosure understand that either a majority or all of this school's graduates are employed in this manner and understand what comprises this work style.

Student's Initials:	Date:			
Only initial after y	ou have had suffic	ient time to read and	d understand th	e information

Published: December 1, 2019

Page 3 of 7



San Marcos 2085 Montiel Road,San Marcos, CA 92069

(760) 690-5200 <u>www.uei.edu</u>

License Examination Passage Rates (includes data for the two calendar years prior to reporting)

Calendar Year	Number of Graduates in Calendar Year	Number of Graduates Taking Exam	Number Who Passed First Available Exam	Number Who Failed First Available Exam	Passage Rate
2017	3	0	0	0	0
2018	12	0	0	0	0

No state agency licensure examination is required for the employment of graduates of this program.

Salary and Wage Information (includes data for the two calendar years prior to reporting)

Annual salary and wages reported for graduates employed in the field.

Calendar Year	Graduates Available for Employment	Graduates Employed in Field	\$10,001- \$15,000	\$15,001- \$20,000	\$20,001- \$25,000	\$25,001- \$30,000	\$30,001- \$35,000	\$35,001- \$40,000	\$40,001- \$45,000	\$45,001- \$50,000	\$50,001- \$55,000	No Salary Information Reported
2017	3	2	0	2	0	0	0	0	0	0	0	0
2018	12	11	0	2	5	3	1	0	0	0	0	0

A list of sources used to substantiate salary disclosures is available from the school. The institution verifies graduate

employment and salary information through employer verifications or student attestations. Additionally, a student may obtain salary information by visiting the Bureau of Labor Statistics website at: https://www.bls.gov/

Student's Initials: ______ Date: ______
Initial only after you have had sufficient time to read and understand the information.

Cost of Educational Program

Total charges for the program for students completing on-time in 2017: \$19,900. Total charges may be higher for students that do not complete on-time.

Total charges for the program for students completing on-time in 2018: \$19,900. Total charges may be higher for students that do not complete on-time.

Student's Initials: ______ Date: ______
Initial only after you have had sufficient time to read and understand the information.

Published: December 1, 2019

Page 4 of 7



San Marcos 2085 Montiel Road,San Marcos, CA 92069

(760) 690-5200 <u>www.uei.edu</u>

Federal Student Loan Debt

Calendar Year(s)	Most recent three year cohort default rate, as reported by the United State Department of Education. ¹	The percentage of enrolled students in 2017/2018 receiving federal student loans to pay for this program.	The percentage of graduates in 2017/2018 who took out federal student loans to pay for this program.	The average amount of federal student loan debt of 2017/2018 graduates who took out federal student loans at this institution.
2017	14.3%	83%	67%	\$8,215
2018	11.6%	73%	75%	\$8,415

the percentage of this school's students who were mo	ore than 270 days (9 months) behind on their federal student loans within is the most recent CDR reported by the U.S. Department of Education.
Student's Initials:Date: Initial only after you have had sufficient time to	read and understand the information.
	Postsecondary Education. Regardless of any information you may have ng salaries, or license exam passage rates, this fact sheet contains the
, ,	ct sheet that have not been satisfactorily answered by the institution may ary Education at 2535 Capitol Oaks Drive, Suite 400, Sacramento, CA er (888) 370-7589 or by fax (916) 263-1897.
Student Name - Print	_
Student Signature	Date
School Official	Date



San Marcos 2085 Montiel Road, San Marcos, CA 92069

(760) 690-5200 www.uei.edu

Definitions

- "Number of Students Who Began the Program" means the number of students who began a program who were scheduled to complete the program within 100% of the published program length within the reporting calendar year and excludes all students who cancelled during the cancellation period.
- "Students Available for Graduation" is the number of students who began the program minus the number of students who have died, been incarcerated, or been called to active military duty.
- "Number of On-time Graduates" is the number of students who completed the program within 100% of the published program length within the reporting calendar year.
- "On-time Completion Rate" is the number of on-time graduates divided by the number of students available for graduation.
- "150% Graduates" is the number of students who completed the program within 150% of the program length (includes on-time graduates).
- "150% Completion Rate" is the number of students who completed the program in the reported calendar year within 150% of the published program length, including on-time graduates, divided by the number of students available for graduation.
- "Graduates Available for Employment" means the number of graduates minus the number of graduates unavailable for employment.
- "Graduates Unavailable for Employment" means the graduates who, after graduation, die, become incarcerated, are
 called to active military duty, are international students that leave the United States or do not have a visa allowing
 employment in the United States, or are continuing their education in an accredited or bureau-approved
 postsecondary institution.
- "Graduates Employed in the Field" means graduates who beginning within six months after a student completes the
 applicable educational program are gainfully employed, whose employment has been reported, and for whom the
 institution has documented verification of employment. For occupations for which the state requires passing an
 examination, the six months period begins after the announcement of the examination results for the first examination
 available after a student completes an applicable educational program.
- "Placement Rate Employed in the Field" is calculated by dividing the number of graduates gainfully employed in the field by the number of graduates available for employment.
- "Number of Graduates Taking Exam" is the number of graduates who took the first available exam in the reported calendar year.
- "First Available Exam Date" is the date for the first available exam after a student completed a program.
- "Passage Rate" is calculated by dividing the number of graduates who passed the exam by the number of graduates who took the reported licensing exam.
- "Number Who Passed First Available Exam" is the number of graduates who took and passed the first available licensing exam after completing the program.
- "Salary" is as reported by graduate or graduate's employer.
- "No Salary Information Reported" is the number of graduates for whom, after making reasonable attempts, the school was not able to obtain salary information.

Published: December 1, 2019 Page 6 of 7



San Marcos 2085 Montiel Road, San Marcos, CA 92069 (760) 690-5200 www.uei.edu

STUDENT'S RIGHT TO CANCEL

California Education Code Section 94919 (d), provides that the student has the right to cancel and obtain a refund of charges paid (excluding the registration fee) through attendance at the first class session, or the seventh day after enrollment, whichever is later. In accordance with California Education Code Section 94919(d), the institution's policy is that all new and re-entry students have the right to cancel the enrollment agreement until midnight of the seventh (7) day from the scheduled start date of the first module not including holidays (but does include weekends and in-service days).

In accordance with California Education Code Section 94919(b), Students shall notify the school in writing of the cancellation of their enrollment agreement ("Notice of Cancellation"). If the Notice of Cancellation is received by mail, it is effective when deposited in the mail properly addressed with postage prepaid. A student may cancel the enrollment agreement in the event the school cancels the program. All monies paid (with the exception of the registration Fee), will be returned to the student within thirty (30) days after either the school receives the applicant's Notice of Cancellation; or if the school cancels this agreement as described below.

A cancellation determination will be made by the institution for new and re-entry students on or before midnight of the fourteenth (14) consecutive calendar day from the scheduled start date of the first module (for re-entry students, it is the first module in which the student is enrolled upon returning to school), not including school-scheduled holidays and school-scheduled breaks (winter, spring, and summer breaks only) based on the following criteria:

- 1. Violation of the Student Code of Conduct.
- 2. Unable to obtain proof of high school graduation or equivalent.
- 3. Incomplete arrangements to fulfill financial obligations.

All new students whose Last Day of Attendance (LDA) falls on or before midnight of the fourteenth (14) consecutive calendar day from the scheduled start date of the first module, not including school-scheduled breaks (winter, spring, and summer breaks only) and any holidays published in the academic calendar in the catalog, will be assigned the status "Early Withdrawal" (EW). The determination date for "EW" will fall on the 14th absence consecutive calendar day from the student's LDA not including school-scheduled breaks (winter, spring, and summer breaks only) and any school-scheduled holidays, when the "EW" status will be automatically assigned by Electronic Student Database.

Note: Cancellations and Early Withdrawals will result in all charges being reversed with the exception of the registration fee which is non-refundable. The registration fee will be returned to all students who cancel their enrollment within three (3) business days from the date the enrollment agreement was signed at the following locations: Bakersfield, Fresno, Gardena, Riverside and Sacramento. In the event where the school cancels the program, any registration fees paid by the student will be refunded.

Published: December 1, 2019



San Marcos UEI San Marcos COLLEGE 2085 Montiel Road,San Marcos, CA 92069

(760) 690-5200 www.uei.edu

SCHOOL PERFORMANCE FACT SHEET **CALENDAR YEARS 2017 & 2018**

Pharmacy Technician - 36 Weeks

On-Time Completion Rates (Graduation Rates)

Includes data for the two calendar years prior to reporting.

Calendar Year	Number of Students Who Began the Program	Students Available for Graduation	Number of On- Time Graduates	On-Time Completion Rate
2017	25	25	4	16%
2018	28	28	10	35%

Student's Initials	:Date:		
Initial only after y	ou have had suffic	ient time to read and understand the info	ormation.

Students Completing Within 150% of the Published Program Length

Calendar Year	Number of Students Who Began the Program	Students Available for Graduation	150% Graduates	150% Completion Rate
2017	25	25	16	64%
2018	28	28	21	75%

Student's Initials:	Date:
Initial only after you have ha	ad sufficient time to read and understand the information.

Published: December 1, 2019 Page 1 of 7



San Marcos COLLEGE 2085 Montiel Road, San Marcos, CA 92069

(760) 690-5200 www.uei.edu

Job Placement Rates (includes data for the two calendar years prior to reporting)

Calendar Year	Number of Students Who Began Program	Number of Graduates	Graduates Available for Employment	Graduates Employed in the Field	Placement Rate % Employed in the Field
2017	25	19	17	11	65%
2018	28	22	22	12	54%

You may obtain from the institution a list of the employment positions determined to be in the field for which a student received education and training. A copy of such listing is available in the school catalog posted at http://www.uei.edu/

Gainfully Employed Categories (includes data for the two calendar years prior to reporting)

Part-Time vs. Full-Time Employment

	Graduates Employed in the Field 20-29 Hours Per Week		Total Graduates Employed in the Field
2017	2	9	11
2018	3	9	12

Single Position vs. Concurrent Aggregated Position

	the Field in a Single	· •	Total Graduates Employed in the Field
2017	11	0	11
2018	12	0	12

Published: December 1, 2019 Page 2 of 7



San Marcos COLLEGE 2085 Montiel Road, San Marcos, CA 92069

(760) 690-5200 www.uei.edu

Self-Employed / Freelance Positions

Calendar Year	Graduates Employed who are Self-Employed or Working Freelance	Total Graduates Employed in the Field
2017	0	11
2018	0	12

Institutional Employment

Calendar Year	Graduates Employed in the Field who are Employed by the Institution, an Employer Owned by the Institution, or an Employer who Shares Ownership with the Institution.	Total Graduates Employed in the Field
2017	0	11
2018	0	12

Student's Initia	ls:Date: _			
Initial only after	you have had suff	cient time to read and	l understand	the information.

Self-Employed / Freelance Positions

This program may result in freelance or self-employment.

- The work available to graduates of this program is usually for freelance or self-employment.
- This type of work may not be consistent.
- The period of employment can range from one day to weeks to several months.
- Hours worked in a day or week may be more or less than the traditional 8 hour work day or 40 hour work week.
- You can expect to spend unpaid time expanding your networks, advertising, promoting your services, or honing your skills.
- Once graduates begin to work freelance or are self-employed, they will be asked to provide documentation that they are employed as such so that they may be counted as placed for our job placement records.
- Students initialing this disclosure understand that either a majority or all of this school's graduates are employed in this manner and understand what comprises this work style.

Student's Initials:	:Date:		
Only initial after y	ou have had sufficient ti	ime to read and understand the	information.

Published: December 1, 2019



San Marcos 2085 Montiel Road,San Marcos, CA 92069

(760) 690-5200 <u>www.uei.edu</u>

License Examination Passage Rates (includes data for the two calendar years prior to reporting)

Calendar Year	Number of Graduates in Calendar Year	Number of Graduates Taking Exam	Number Who Passed First Available Exam	Number Who Failed First Available Exam	Passage Rate
2017	19	0	0	0	0
2018	22	0	0	0	0

No state agency licensure examination is required for the employment of graduates of this program.

Salary and Wage Information (includes data for the two calendar years prior to reporting)

Annual salary and wages reported for graduates employed in the field.

Calendar Year	Graduates Available for Employment	Graduates Employed in Field	\$10,001- \$15,000	\$15,001- \$20,000	\$20,001- \$25,000	\$25,001- \$30,000	\$30,001- \$35,000	\$35,001- \$40,000	\$40,001- \$45,000	\$45,001- \$50,000	\$50,001- \$55,000	No Salary Information Reported
2017	17	11	0	2	4	2	3	0	0	0	0	0
2018	22	12	0	2	2	7	0	1	0	0	0	0

A list of sources used to substantiate salary disclosures is available from the school. The institution verifies graduate

employment and salary information through employer verifications or student attestations. Additionally, a student may obtain salary information by visiting the Bureau of Labor Statistics website at: https://www.bls.gov/

Student's Initials: ______ Date: ______
Initial only after you have had sufficient time to read and understand the information.

Cost of Educational Program

Total charges for the program for students completing on-time in 2017: \$19,900. Total charges may be higher for students that do not complete on-time.

Total charges for the program for students completing on-time in 2018: \$19,900. Total charges may be higher for students that do not complete on-time.

Student's Initials: ______ Date: ______
Initial only after you have had sufficient time to read and understand the information.

Published: December 1, 2019

Page 4 of 7



San Marcos 2085 Montiel Road,San Marcos, CA 92069

(760) 690-5200 <u>www.uei.edu</u>

Federal Student Loan Debt

Calendar Year(s)	Most recent three year cohort default rate, as reported by the United State Department of Education. ¹	The percentage of enrolled students in 2017/2018 receiving federal student loans to pay for this program.	The percentage of graduates in 2017/2018 who took out federal student loans to pay for this program.	The average amount of federal student loan debt of 2017/2018 graduates who took out federal student loans at this institution.
2017	14.3%	68%	68%	\$8,215
2018	11.6%	86%	91%	\$8,415

the percentage of this school's students who were mo	ore than 270 days (9 months) behind on their federal student loans within is the most recent CDR reported by the U.S. Department of Education.
Student's Initials:Date: Initial only after you have had sufficient time to	read and understand the information.
	Postsecondary Education. Regardless of any information you may have ng salaries, or license exam passage rates, this fact sheet contains the
	ct sheet that have not been satisfactorily answered by the institution may ary Education at 2535 Capitol Oaks Drive, Suite 400, Sacramento, CA er (888) 370-7589 or by fax (916) 263-1897.
Student Name - Print	_
Student Signature	Date
School Official	Date

Published: December 1, 2019 Page 5 of 7



San Marcos 2085 Montiel Road, San Marcos, CA 92069

(760) 690-5200 www.uei.edu

Definitions

- "Number of Students Who Began the Program" means the number of students who began a program who were scheduled to complete the program within 100% of the published program length within the reporting calendar year and excludes all students who cancelled during the cancellation period.
- "Students Available for Graduation" is the number of students who began the program minus the number of students who have died, been incarcerated, or been called to active military duty.
- "Number of On-time Graduates" is the number of students who completed the program within 100% of the published program length within the reporting calendar year.
- "On-time Completion Rate" is the number of on-time graduates divided by the number of students available for graduation.
- "150% Graduates" is the number of students who completed the program within 150% of the program length (includes on-time graduates).
- "150% Completion Rate" is the number of students who completed the program in the reported calendar year within 150% of the published program length, including on-time graduates, divided by the number of students available for graduation.
- "Graduates Available for Employment" means the number of graduates minus the number of graduates unavailable for employment.
- "Graduates Unavailable for Employment" means the graduates who, after graduation, die, become incarcerated, are
 called to active military duty, are international students that leave the United States or do not have a visa allowing
 employment in the United States, or are continuing their education in an accredited or bureau-approved
 postsecondary institution.
- "Graduates Employed in the Field" means graduates who beginning within six months after a student completes the
 applicable educational program are gainfully employed, whose employment has been reported, and for whom the
 institution has documented verification of employment. For occupations for which the state requires passing an
 examination, the six months period begins after the announcement of the examination results for the first examination
 available after a student completes an applicable educational program.
- "Placement Rate Employed in the Field" is calculated by dividing the number of graduates gainfully employed in the field by the number of graduates available for employment.
- "Number of Graduates Taking Exam" is the number of graduates who took the first available exam in the reported calendar year.
- "First Available Exam Date" is the date for the first available exam after a student completed a program.
- "Passage Rate" is calculated by dividing the number of graduates who passed the exam by the number of graduates who took the reported licensing exam.
- "Number Who Passed First Available Exam" is the number of graduates who took and passed the first available licensing exam after completing the program.
- "Salary" is as reported by graduate or graduate's employer.
- "No Salary Information Reported" is the number of graduates for whom, after making reasonable attempts, the school was not able to obtain salary information.

Published: December 1, 2019 Page 6 of 7



San Marcos 2085 Montiel Road, San Marcos, CA 92069 (760) 690-5200 www.uei.edu

STUDENT'S RIGHT TO CANCEL

California Education Code Section 94919 (d), provides that the student has the right to cancel and obtain a refund of charges paid (excluding the registration fee) through attendance at the first class session, or the seventh day after enrollment, whichever is later. In accordance with California Education Code Section 94919(d), the institution's policy is that all new and re-entry students have the right to cancel the enrollment agreement until midnight of the seventh (7) day from the scheduled start date of the first module not including holidays (but does include weekends and in-service days).

In accordance with California Education Code Section 94919(b), Students shall notify the school in writing of the cancellation of their enrollment agreement ("Notice of Cancellation"). If the Notice of Cancellation is received by mail, it is effective when deposited in the mail properly addressed with postage prepaid. A student may cancel the enrollment agreement in the event the school cancels the program. All monies paid (with the exception of the registration Fee), will be returned to the student within thirty (30) days after either the school receives the applicant's Notice of Cancellation; or if the school cancels this agreement as described below.

A cancellation determination will be made by the institution for new and re-entry students on or before midnight of the fourteenth (14) consecutive calendar day from the scheduled start date of the first module (for re-entry students, it is the first module in which the student is enrolled upon returning to school), not including school-scheduled holidays and school-scheduled breaks (winter, spring, and summer breaks only) based on the following criteria:

- 1. Violation of the Student Code of Conduct.
- 2. Unable to obtain proof of high school graduation or equivalent.
- 3. Incomplete arrangements to fulfill financial obligations.

All new students whose Last Day of Attendance (LDA) falls on or before midnight of the fourteenth (14) consecutive calendar day from the scheduled start date of the first module, not including school-scheduled breaks (winter, spring, and summer breaks only) and any holidays published in the academic calendar in the catalog, will be assigned the status "Early Withdrawal" (EW). The determination date for "EW" will fall on the 14th absence consecutive calendar day from the student's LDA not including school-scheduled breaks (winter, spring, and summer breaks only) and any school-scheduled holidays, when the "EW" status will be automatically assigned by Electronic Student Database.

Note: Cancellations and Early Withdrawals will result in all charges being reversed with the exception of the registration fee which is non-refundable. The registration fee will be returned to all students who cancel their enrollment within three (3) business days from the date the enrollment agreement was signed at the following locations: Bakersfield, Fresno, Gardena, Riverside and Sacramento. In the event where the school cancels the program, any registration fees paid by the student will be refunded.

Published: December 1, 2019



Stockton 4994 Claremont Ave,Stockton, CA 95207 (209) 774-5300 <u>www.uei.edu</u>

SCHOOL PERFORMANCE FACT SHEET CALENDAR YEARS 2017 & 2018

Business Office Administration - 36 Weeks

On-Time Completion Rates (Graduation Rates)

Includes data for the two calendar years prior to reporting.

Calendar Year	Number of Students Who Began the Program	Students Available for Graduation	Number of On- Time Graduates	On-Time Completion Rate
2017	37	37	5	13%
2018	55	55	15	27%

Student's Initials	:Date:	
Initial only after y	ou have had suffic	ient time to read and understand the information.

Students Completing Within 150% of the Published Program Length

Calendar Year	Number of Students Who Began the Program	Students Available for Graduation	150% Graduates	150% Completion Rate
2017	37	37	17	45%
2018	55	55	24	43%

Student's Initials:	Date:
Initial only after you have ha	ad sufficient time to read and understand the information.

Published: December 1, 2019

Page 1 of 7



4994 Claremont Ave, Stockton, CA 95207

(209) 774-5300 www.uei.edu

Job Placement Rates (includes data for the two calendar years prior to reporting)

Calendar Year	Number of Students Who Began Program	Number of Graduates	Graduates Available for Employment	Graduates Employed in the Field	Placement Rate % Employed in the Field
2017	37	20	20	12	60%
2018	55	28	28	16	57%

You may obtain from the institution a list of the employment positions determined to be in the field for which a student received education and training. A copy of such listing is available in the school catalog posted at http://www.uei.edu/

Gainfully Employed Categories (includes data for the two calendar years prior to reporting)

Part-Time vs. Full-Time Employment

	Graduates Employed in the Field 20-29 Hours Per Week		Total Graduates Employed in the Field
2017	2	10	12
2018	5	11	16

Single Position vs. Concurrent Aggregated Position

	the Field in a Single		Total Graduates Employed in the Field
2017	12	0	12
2018	16	0	16

Published: December 1, 2019

Page 2 of 7



(209) 774-5300 www.uei.edu

Self-Employed / Freelance Positions

Calendar Year	Graduates Employed who are Self-Employed or Working Freelance	Total Graduates Employed in the Field
2017	0	12
2018	1	16

Institutional Employment

Calendar Year	Graduates Employed in the Field who are Employed by the Institution, an Employer Owned by the Institution, or an Employer who Shares Ownership with the Institution.	Total Graduates Employed in the Field
2017	0	12
2018	1	16

Student's Initial	s:Date: _			
Initial only after	you have had suffi	cient time to read and	understand	the information.

Self-Employed / Freelance Positions

This program may result in freelance or self-employment.

- The work available to graduates of this program is usually for freelance or self-employment.
- This type of work may not be consistent.
- The period of employment can range from one day to weeks to several months.
- Hours worked in a day or week may be more or less than the traditional 8 hour work day or 40 hour work week.
- You can expect to spend unpaid time expanding your networks, advertising, promoting your services, or honing your skills.
- Once graduates begin to work freelance or are self-employed, they will be asked to provide documentation that they
 are employed as such so that they may be counted as placed for our job placement records.
- Students initialing this disclosure understand that either a majority or all of this school's graduates are employed in this manner and understand what comprises this work style.

Student's Initials:	Date:	
Only initial after y	ou have had sufficient time	to read and understand the information.



(209) 774-5300 www.uei.edu

License Examination Passage Rates (includes data for the two calendar years prior to reporting)

Calendar Year	Number of Graduates in Calendar Year	Number of Graduates Taking Exam	Number Who Passed First Available Exam	Number Who Failed First Available Exam	Passage Rate
2017	20	0	0	0	0
2018	28	0	0	0	0

No state agency licensure examination is required for the employment of graduates of this program.

Salary and Wage Information (includes data for the two calendar years prior to reporting)

Annual salary and wages reported for graduates employed in the field.

Calendar Year	Graduates Available for Employment		\$10,001- \$15,000	\$15,001- \$20,000	\$20,001- \$25,000	\$25,001- \$30,000	,	,	, .,	\$45,001- \$50,000	\$55,000	No Salary Information Reported
2017	20	12	1	1	5	3	1	0	0	0	0	1
2018	28	16	1	3	4	1	3	1	1	1	0	1

A list of sources used to substantiate salary disclosures is available from the school. The institution verifies graduate

employment and salary information through employer verifications or student attestations. Additionally, a student may obtain salary information by visiting the Bureau of Labor Statistics website at: https://www.bls.gov/
Student's Initials:Date: Initial only after you have had sufficient time to read and understand the information.
Cost of Educational Program
Total charges for the program for students completing on-time in 2017: \$19,900. Total charges may be higher for students that do not complete on-time.
Total charges for the program for students completing on-time in 2018: \$19,900. Total charges may be higher for students that do not complete on-time.
Student's Initials:Date: Initial only after you have had sufficient time to read and understand the information.

Published: December 1, 2019

Page 4 of 7



(209) 774-5300 <u>www.uei.edu</u>

Federal Student Loan Debt

Calendar Year(s)	Most recent three year cohort default rate, as reported by the United State Department of Education. ¹	The percentage of enrolled students in 2017/2018 receiving federal student loans to pay for this program.	The percentage of graduates in 2017/2018 who took out federal student loans to pay for this program.	The average amount of federal student loan debt of 2017/2018 graduates who took out federal student loans at this institution.
2017	14.3%	97%	95%	\$8,722
2018	11.6%	98%	96%	\$8,857

the percentage of this school's students who were mo	tederal student loans is called the Cohort Default Rate (CDR). It shows ore than 270 days (9 months) behind on their federal student loans within is the most recent CDR reported by the U.S. Department of Education.
Student's Initials:Date: Initial only after you have had sufficient time to	read and understand the information.
	Postsecondary Education. Regardless of any information you may have ng salaries, or license exam passage rates, this fact sheet contains the
, ,	ct sheet that have not been satisfactorily answered by the institution may ry Education at 2535 Capitol Oaks Drive, Suite 400, Sacramento, CA er (888) 370-7589 or by fax (916) 263-1897.
Student Name - Print	_
Student Signature	Date
School Official	Date



(209) 774-5300 www.uei.edu

Definitions

- "Number of Students Who Began the Program" means the number of students who began a program who were scheduled to complete the program within 100% of the published program length within the reporting calendar year and excludes all students who cancelled during the cancellation period.
- "Students Available for Graduation" is the number of students who began the program minus the number of students who have died, been incarcerated, or been called to active military duty.
- "Number of On-time Graduates" is the number of students who completed the program within 100% of the published program length within the reporting calendar year.
- "On-time Completion Rate" is the number of on-time graduates divided by the number of students available for graduation.
- "150% Graduates" is the number of students who completed the program within 150% of the program length (includes on-time graduates).
- "150% Completion Rate" is the number of students who completed the program in the reported calendar year within 150% of the published program length, including on-time graduates, divided by the number of students available for graduation.
- "Graduates Available for Employment" means the number of graduates minus the number of graduates unavailable for employment.
- "Graduates Unavailable for Employment" means the graduates who, after graduation, die, become incarcerated, are
 called to active military duty, are international students that leave the United States or do not have a visa allowing
 employment in the United States, or are continuing their education in an accredited or bureau-approved
 postsecondary institution.
- "Graduates Employed in the Field" means graduates who beginning within six months after a student completes the
 applicable educational program are gainfully employed, whose employment has been reported, and for whom the
 institution has documented verification of employment. For occupations for which the state requires passing an
 examination, the six months period begins after the announcement of the examination results for the first examination
 available after a student completes an applicable educational program.
- "Placement Rate Employed in the Field" is calculated by dividing the number of graduates gainfully employed in the field by the number of graduates available for employment.
- "Number of Graduates Taking Exam" is the number of graduates who took the first available exam in the reported calendar year.
- "First Available Exam Date" is the date for the first available exam after a student completed a program.
- "Passage Rate" is calculated by dividing the number of graduates who passed the exam by the number of graduates who took the reported licensing exam.
- "Number Who Passed First Available Exam" is the number of graduates who took and passed the first available licensing exam after completing the program.
- "Salary" is as reported by graduate or graduate's employer.
- "No Salary Information Reported" is the number of graduates for whom, after making reasonable attempts, the school was not able to obtain salary information.

Published: December 1, 2019 Page 6 of 7



Stockton 4994 Claremont Ave, Stockton, CA 95207 (209) 774-5300 www.uei.edu

STUDENT'S RIGHT TO CANCEL

California Education Code Section 94919 (d), provides that the student has the right to cancel and obtain a refund of charges paid (excluding the registration fee) through attendance at the first class session, or the seventh day after enrollment, whichever is later. In accordance with California Education Code Section 94919(d), the institution's policy is that all new and re-entry students have the right to cancel the enrollment agreement until midnight of the seventh (7) day from the scheduled start date of the first module not including holidays (but does include weekends and in-service days).

In accordance with California Education Code Section 94919(b), Students shall notify the school in writing of the cancellation of their enrollment agreement ("Notice of Cancellation"). If the Notice of Cancellation is received by mail, it is effective when deposited in the mail properly addressed with postage prepaid. A student may cancel the enrollment agreement in the event the school cancels the program. All monies paid (with the exception of the registration Fee), will be returned to the student within thirty (30) days after either the school receives the applicant's Notice of Cancellation; or if the school cancels this agreement as described below.

A cancellation determination will be made by the institution for new and re-entry students on or before midnight of the fourteenth (14) consecutive calendar day from the scheduled start date of the first module (for re-entry students, it is the first module in which the student is enrolled upon returning to school), not including school-scheduled holidays and school-scheduled breaks (winter, spring, and summer breaks only) based on the following criteria:

- 1. Violation of the Student Code of Conduct.
- 2. Unable to obtain proof of high school graduation or equivalent.
- 3. Incomplete arrangements to fulfill financial obligations.

All new students whose Last Day of Attendance (LDA) falls on or before midnight of the fourteenth (14) consecutive calendar day from the scheduled start date of the first module, not including school-scheduled breaks (winter, spring, and summer breaks only) and any holidays published in the academic calendar in the catalog, will be assigned the status "Early Withdrawal" (EW). The determination date for "EW" will fall on the 14th absence consecutive calendar day from the student's LDA not including school-scheduled breaks (winter, spring, and summer breaks only) and any school-scheduled holidays, when the "EW" status will be automatically assigned by Electronic Student Database.

Note: Cancellations and Early Withdrawals will result in all charges being reversed with the exception of the registration fee which is non-refundable. The registration fee will be returned to all students who cancel their enrollment within three (3) business days from the date the enrollment agreement was signed at the following locations: Bakersfield, Fresno, Gardena, Riverside and Sacramento. In the event where the school cancels the program, any registration fees paid by the student will be refunded.

Published: December 1, 2019



4994 Claremont Ave., Stockton, CA 95207

Phone: (209) 774-5300 www.uei.edu

SCHOOL PERFORMANCE FACT SHEET CALENDAR YEARS 2017 & 2018

Criminal Justice - 36 Weeks

On-Time Completion Rates (Graduation Rates)

Includes data for the two calendar years prior to reporting.

Calendar Year	Number of Students Who Began the Program	Students Available for Graduation	Number of On- Time Graduates	On-Time Completion Rate
2017	0	0	0	0
2018	0	0	0	0

Student's Initials	:Date:		
Initial only after y	ou have had sufficient t	ime to read and unde	rstand the information.

Students Completing Within 150% of the Published Program Length

Calendar Year	Number of Students Who Began the Program	Students Available for Graduation	150% Graduates	150% Completion Rate
2017	0	0	0	0
2018	0	0	0	0

Student's Initials:	_Date:
Initial only after you have ha	ad sufficient time to read and understand the information.

Published: December 1, 2019 Page 1 of 7



4994 Claremont Ave., Stockton, CA 95207

Phone: (209) 774-5300 www.uei.edu

Job Placement Rates (includes data for the two calendar years prior to reporting)

Calendar Year	Number of Students Who Began Program	Number of Graduates	Graduates Available for Employment	Graduates Employed in the Field	Placement Rate % Employed in the Field
2017	0	0	0	0	0
2018	0	0	0	0	0

You may obtain from the institution a list of the employment positions determined to be in the field for which a student received education and training. A copy of such listing is available in the school catalog posted at http://www.uei.edu/

Gainfully Employed Categories (includes data for the two calendar years prior to reporting)

Part-Time vs. Full-Time Employment

	Graduates Employed in the Field 20-29 Hours Per Week	• •	Total Graduates Employed in the Field
2017	0	0	0
2018	0	0	0

Single Position vs. Concurrent Aggregated Position

	the Field in a Single	· •	Total Graduates Employed in the Field
2017	0	0	0
2018	0	0	0

Published: December 1, 2019 Page 2 of 7



4994 Claremont Ave., Stockton, CA 95207

Phone: (209) 774-5300 www.uei.edu

Self-Employed / Freelance Positions

Calendar Year	Graduates Employed who are Self-Employed or Working Freelance	Total Graduates Employed in the Field
2017	0	0
2018	0	0

Institutional Employment

Calendar Year	Graduates Employed in the Field who are Employed by the Institution, an Employer Owned by the Institution, or an Employer who Shares Ownership with the Institution.	Total Graduates Employed in the Field
2017	0	0
2018	0	0

Student's Initials:	Date:		
Initial only after yo	ou have had sufficient tir	me to read and understar	nd the information.

Self-Employed / Freelance Positions

This program may result in freelance or self-employment.

- The work available to graduates of this program is usually for freelance or self-employment.
- This type of work may not be consistent.
- The period of employment can range from one day to weeks to several months.
- Hours worked in a day or week may be more or less than the traditional 8 hour work day or 40 hour work week.
- You can expect to spend unpaid time expanding your networks, advertising, promoting your services, or honing your skills.
- Once graduates begin to work freelance or are self-employed, they will be asked to provide documentation that they are employed as such so that they may be counted as placed for our job placement records.
- Students initialing this disclosure understand that either a majority or all of this school's graduates are employed in this manner and understand what comprises this work style.

Student's Initials:	Date:	
Only initial after y	ou have had suffi	cient time to read and understand the information.



4994 Claremont Ave., Stockton, CA 95207

Phone: (209) 774-5300 www.uei.edu

<u>License Examination Passage Rates</u>

Calendar Year	Number of Graduates in Calendar Year	Number of Graduates Taking Exam	Number Who Passed First Available Exam	Number Who Failed First Available Exam	Passage Rate
2017	0	0	0	0	0
2018	0	0	0	0	0

No state agency licensure examination is required for the employment of graduates of this program.

Salary and Wage Information (includes data for the two calendar years prior to reporting)

Annual salary and wages reported for graduates employed in the field.

Calendar Year	Graduates Available for Employment	Graduates Employed in Field		\$15,001- \$20,000	\$20,001- \$25,000	\$25,001- \$30,000		,		1 1711	\$55,000	No Salary Information Reported
2017	0	0	0	0	0	0	0	0	0	0	0	0
2018	0	0	0	0	0	0	0	0	0	0	0	0

A list of sources used to substantiate salary disclosures is available from the school. The institution verifies graduate

employment and salary information through employer verifications or student attestations. Additionally, a student may obtain salary information by visiting the Bureau of Labor Statistics website at: https://www.bls.gov/

Student's Initials: ______ Date: _____ Initial only after you have had sufficient time to read and understand the information.

Cost of Educational Program

Total charges for the program for students completing on-time in 2017: \$19,900. Total charges may be higher for students that do not complete on-time.

Total charges for the program for students completing on-time in 2018: \$19,900. Total charges may be higher for students that do not complete on-time.

Student's Initials: _____ Date: _____ Initial only after you have had sufficient time to read and understand the information.

Published: December 1, 2019

Page 4 of 7



4994 Claremont Ave., Stockton, CA 95207

Phone: (209) 774-5300 www.uei.edu

Federal Student Loan Debt

Calendar Year(s)	Most recent three year cohort default rate, as reported by the United State Department of Education. ¹	The percentage of enrolled students in 2017/2018 receiving federal student loans to pay for this program.	The percentage of graduates in 2017/2018 who took out federal student loans to pay for this program.	The average amount of federal student loan debt of 2017/2018 graduates who took out federal student loans at this institution.
2017	14.3%	0%	0%	\$8,772
2018	11.6%	0%	0%	\$8,857

the percentage of this school's students who were mo	federal student loans is called the Cohort Default Rate (CDR). It shows ore than 270 days (9 months) behind on their federal student loans within is the most recent CDR reported by the U.S. Department of Education.
Student's Initials:Date: Initial only after you have had sufficient time to	read and understand the information.
	Postsecondary Education. Regardless of any information you may have ng salaries, or license exam passage rates, this fact sheet contains the
	ct sheet that have not been satisfactorily answered by the institution may ry Education at 2535 Capitol Oaks Drive, Suite 400, Sacramento, CA er (888) 370-7589 or by fax (916) 263-1897.
Student Name - Print	_
Student Signature	Date
School Official	Date



4994 Claremont Ave., Stockton, CA 95207

Phone: (209) 774-5300 www.uei.edu

Definitions

- "Number of Students Who Began the Program" means the number of students who began a program who were scheduled to complete the program within 100% of the published program length within the reporting calendar year and excludes all students who cancelled during the cancellation period.
- "Students Available for Graduation" is the number of students who began the program minus the number of students who have died, been incarcerated, or been called to active military duty.
- "Number of On-time Graduates" is the number of students who completed the program within 100% of the published program length within the reporting calendar year.
- "On-time Completion Rate" is the number of on-time graduates divided by the number of students available for graduation.
- "150% Graduates" is the number of students who completed the program within 150% of the program length (includes on-time graduates).
- "150% Completion Rate" is the number of students who completed the program in the reported calendar year within 150% of the published program length, including on-time graduates, divided by the number of students available for graduation.
- "Graduates Available for Employment" means the number of graduates minus the number of graduates unavailable for employment.
- "Graduates Unavailable for Employment" means the graduates who, after graduation, die, become incarcerated, are
 called to active military duty, are international students that leave the United States or do not have a visa allowing
 employment in the United States, or are continuing their education in an accredited or bureau-approved
 postsecondary institution.
- "Graduates Employed in the Field" means graduates who beginning within six months after a student completes the
 applicable educational program are gainfully employed, whose employment has been reported, and for whom the
 institution has documented verification of employment. For occupations for which the state requires passing an
 examination, the six months period begins after the announcement of the examination results for the first examination
 available after a student completes an applicable educational program.
- "Placement Rate Employed in the Field" is calculated by dividing the number of graduates gainfully employed in the field by the number of graduates available for employment.
- "Number of Graduates Taking Exam" is the number of graduates who took the first available exam in the reported calendar year.
- "First Available Exam Date" is the date for the first available exam after a student completed a program.
- "Passage Rate" is calculated by dividing the number of graduates who passed the exam by the number of graduates who took the reported licensing exam.
- "Number Who Passed First Available Exam" is the number of graduates who took and passed the first available licensing exam after completing the program.
- "Salary" is as reported by graduate or graduate's employer.
- "No Salary Information Reported" is the number of graduates for whom, after making reasonable attempts, the school was not able to obtain salary information.

Published: December 1, 2019 Page 6 of 7



4994 Claremont Ave., Stockton, CA 95207

Phone: (209) 774-5300 www.uei.edu

STUDENT'S RIGHT TO CANCEL

California Education Code Section 94919 (d), provides that the student has the right to cancel and obtain a refund of charges paid (excluding the registration fee) through attendance at the first class session, or the seventh day after enrollment, whichever is later. In accordance with California Education Code Section 94919(d), the institution's policy is that all new and re-entry students have the right to cancel the enrollment agreement until midnight of the seventh (7) day from the scheduled start date of the first module not including holidays (but does include weekends and in-service days).

In accordance with California Education Code Section 94919(b), Students shall notify the school in writing of the cancellation of their enrollment agreement ("Notice of Cancellation"). If the Notice of Cancellation is received by mail, it is effective when deposited in the mail properly addressed with postage prepaid. A student may cancel the enrollment agreement in the event the school cancels the program. All monies paid (with the exception of the registration Fee), will be returned to the student within thirty (30) days after either the school receives the applicant's Notice of Cancellation; or if the school cancels this agreement as described below.

A cancellation determination will be made by the institution for new and re-entry students on or before midnight of the fourteenth (14) consecutive calendar day from the scheduled start date of the first module (for re-entry students, it is the first module in which the student is enrolled upon returning to school), not including school-scheduled holidays and school-scheduled breaks (winter, spring, and summer breaks only) based on the following criteria:

- 1. Violation of the Student Code of Conduct.
- 2. Unable to obtain proof of high school graduation or equivalent.
- 3. Incomplete arrangements to fulfill financial obligations.

All new students whose Last Day of Attendance (LDA) falls on or before midnight of the fourteenth (14) consecutive calendar day from the scheduled start date of the first module, not including school-scheduled breaks (winter, spring, and summer breaks only) and any holidays published in the academic calendar in the catalog, will be assigned the status "Early Withdrawal" (EW). The determination date for "EW" will fall on the 14th absence consecutive calendar day from the student's LDA not including school-scheduled breaks (winter, spring, and summer breaks only) and any school-scheduled holidays, when the "EW" status will be automatically assigned by Electronic Student Database.

Note: Cancellations and Early Withdrawals will result in all charges being reversed with the exception of the registration fee which is non-refundable. The registration fee will be returned to all students who cancel their enrollment within three (3) business days from the date the enrollment agreement was signed at the following locations: Bakersfield, Fresno, Gardena, Riverside and Sacramento. In the event where the school cancels the program, any registration fees paid by the student will be refunded.

Published: December 1, 2019



(209) 774-5300 <u>www.uei.edu</u>

SCHOOL PERFORMANCE FACT SHEET CALENDAR YEARS 2017 & 2018

Computer Systems Technician - 34 Weeks

On-Time Completion Rates (Graduation Rates)

Includes data for the two calendar years prior to reporting.

Calendar Year	Number of Students Who Began the Program	Students Available for Graduation	Number of On- Time Graduates	On-Time Completion Rate
2017	35	35	7	20%
2018	16	16	4	25%

Student's Initials:	_Date:
Initial only after you have h	ad sufficient time to read and understand the information.

Students Completing Within 150% of the Published Program Length

Calendar Year	Number of Students Who Began the Program	Students Available for Graduation	150% Graduates	150% Completion Rate
2017	35	35	14	40%
2018	16	16	5	31%

Student's Initials:	Date:
Initial only after you have ha	ad sufficient time to read and understand the information.

Published: December 1, 2019 Page 1 of 7



Stockton

4994 Claremont Ave, Stockton, CA 95207

(209) 774-5300 <u>www.uei.edu</u>

Job Placement Rates (includes data for the two calendar years prior to reporting)

Calendar Year	Number of Students Who Began Program	Number of Graduates	Graduates Available for Employment	Graduates Employed in the Field	Placement Rate % Employed in the Field
2017	35	16	16	11	69%
2018	16	5	5	1	20%

You may obtain from the institution a list of the employment positions determined to be in the field for which a student received education and training. A copy of such listing is available in the school catalog posted at http://www.uei.edu/

Gainfully Employed Categories (includes data for the two calendar years prior to reporting)

Part-Time vs. Full-Time Employment

	Graduates Employed in the Field 20-29 Hours Per Week		Total Graduates Employed in the Field
2017	4	7	11
2018	0	1	1

Single Position vs. Concurrent Aggregated Position

	the Field in a Single		Total Graduates Employed in the Field
2017	11	0	11
2018	1	0	1

Published: December 1, 2019 Page 2 of 7



(209) 774-5300 <u>www.uei.edu</u>

<u>Self-Employed / Freelance Positions</u>

Calendar Year	Graduates Employed who are Self-Employed or Working Freelance	Total Graduates Employed in the Field
2017	0	11
2018	0	1

Institutional Employment

Calendar Year	Graduates Employed in the Field who are Employed by the Institution, an Employer Owned by the Institution, or an Employer who Shares Ownership with the Institution.	Total Graduates Employed in the Field
2017	0	11
2018	0	1

Student's Initials:	Date:			
Initial only after yo	ou have had sufficient	time to read and	l understand	the information.

Self-Employed / Freelance Positions

This program may result in freelance or self-employment.

- The work available to graduates of this program is usually for freelance or self-employment.
- This type of work may not be consistent.
- The period of employment can range from one day to weeks to several months.
- Hours worked in a day or week may be more or less than the traditional 8 hour work day or 40 hour work week.
- You can expect to spend unpaid time expanding your networks, advertising, promoting your services, or honing your skills.
- Once graduates begin to work freelance or are self-employed, they will be asked to provide documentation that they
 are employed as such so that they may be counted as placed for our job placement records.
- Students initialing this disclosure understand that either a majority or all of this school's graduates are employed in this manner and understand what comprises this work style.

Student's Initials:	Date:	
Only initial after ye	ou have had sufficient time t	to read and understand the information.



(209) 774-5300 www.uei.edu

License Examination Passage Rates (includes data for the two calendar years prior to reporting)

Calendar Year	Number of Graduates in Calendar Year	Number of Graduates Taking Exam	Number Who Passed First Available Exam	Number Who Failed First Available Exam	Passage Rate
2017	16	0	0	0	0
2018	5	0	0	0	0

No state agency licensure examination is required for the employment of graduates of this program.

Salary and Wage Information (includes data for the two calendar years prior to reporting)

Annual salary and wages reported for graduates employed in the field.

	Graduates Available for Employment	Graduates Employed in Field	\$10,001- \$15,000	\$15,001- \$20,000	\$20,001- \$25,000	, -,	,	\$35,001- \$40,000	\$40,001- \$45,000	\$45,001- \$50,000	\$55,000	No Salary Information Reported
2017	16	11	3	1	6	1	0	0	0	0	0	0
2018	5	1	0	0	0	1	0	0	0	0	0	0

A list of sources used to substantiate salary disclosures is available from the school. The institution verifies graduate

Published: December 1, 2019

Page 4 of 7



(209) 774-5300 www.uei.edu

Federal Student Loan Debt

Calendar Year(s)	Most recent three year cohort default rate, as reported by the United State Department of Education. ¹	The percentage of enrolled students in 2017/2018 receiving federal student loans to pay for this program.	The percentage of graduates in 2017/2018 who took out federal student loans to pay for this program.	The average amount of federal student loan debt of 2017/2018 graduates who took out federal student loans at this institution.
2017	14.3%	97%	100%	\$8,722
2018	11.6%	94%	100%	\$8,857

the percentage of this school's students who were m	ore than 270 days (9 months) behind on their federal student loans within is the most recent CDR reported by the U.S. Department of Education.
Student's Initials:Date: Initial only after you have had sufficient time to	read and understand the information.
	Postsecondary Education. Regardless of any information you may have ing salaries, or license exam passage rates, this fact sheet contains the
, ,	ary Education at 2535 Capitol Oaks Drive, Suite 400, Sacramento, CAper (888) 370-7589 or by fax (916) 263-1897.
Student Name - Print	_
Student Signature	Date
School Official	Date

Published: December 1, 2019 Page 5 of 7



(209) 774-5300 www.uei.edu

Definitions

- "Number of Students Who Began the Program" means the number of students who began a program who were scheduled to complete the program within 100% of the published program length within the reporting calendar year and excludes all students who cancelled during the cancellation period.
- "Students Available for Graduation" is the number of students who began the program minus the number of students who have died, been incarcerated, or been called to active military duty.
- "Number of On-time Graduates" is the number of students who completed the program within 100% of the published program length within the reporting calendar year.
- "On-time Completion Rate" is the number of on-time graduates divided by the number of students available for graduation.
- "150% Graduates" is the number of students who completed the program within 150% of the program length (includes on-time graduates).
- "150% Completion Rate" is the number of students who completed the program in the reported calendar year within 150% of the published program length, including on-time graduates, divided by the number of students available for graduation.
- "Graduates Available for Employment" means the number of graduates minus the number of graduates unavailable for employment.
- "Graduates Unavailable for Employment" means the graduates who, after graduation, die, become incarcerated, are
 called to active military duty, are international students that leave the United States or do not have a visa allowing
 employment in the United States, or are continuing their education in an accredited or bureau-approved
 postsecondary institution.
- "Graduates Employed in the Field" means graduates who beginning within six months after a student completes the
 applicable educational program are gainfully employed, whose employment has been reported, and for whom the
 institution has documented verification of employment. For occupations for which the state requires passing an
 examination, the six months period begins after the announcement of the examination results for the first examination
 available after a student completes an applicable educational program.
- "Placement Rate Employed in the Field" is calculated by dividing the number of graduates gainfully employed in the field by the number of graduates available for employment.
- "Number of Graduates Taking Exam" is the number of graduates who took the first available exam in the reported calendar year.
- "First Available Exam Date" is the date for the first available exam after a student completed a program.
- "Passage Rate" is calculated by dividing the number of graduates who passed the exam by the number of graduates who took the reported licensing exam.
- "Number Who Passed First Available Exam" is the number of graduates who took and passed the first available licensing exam after completing the program.
- "Salary" is as reported by graduate or graduate's employer.
- "No Salary Information Reported" is the number of graduates for whom, after making reasonable attempts, the school was not able to obtain salary information.

Published: December 1, 2019 Page 6 of 7



Stockton 4994 Claremont Ave, Stockton, CA 95207 (209) 774-5300 www.uei.edu

STUDENT'S RIGHT TO CANCEL

California Education Code Section 94919 (d), provides that the student has the right to cancel and obtain a refund of charges paid (excluding the registration fee) through attendance at the first class session, or the seventh day after enrollment, whichever is later. In accordance with California Education Code Section 94919(d), the institution's policy is that all new and re-entry students have the right to cancel the enrollment agreement until midnight of the seventh (7) day from the scheduled start date of the first module not including holidays (but does include weekends and in-service days).

In accordance with California Education Code Section 94919(b), Students shall notify the school in writing of the cancellation of their enrollment agreement ("Notice of Cancellation"). If the Notice of Cancellation is received by mail, it is effective when deposited in the mail properly addressed with postage prepaid. A student may cancel the enrollment agreement in the event the school cancels the program. All monies paid (with the exception of the registration Fee), will be returned to the student within thirty (30) days after either the school receives the applicant's Notice of Cancellation; or if the school cancels this agreement as described below.

A cancellation determination will be made by the institution for new and re-entry students on or before midnight of the fourteenth (14) consecutive calendar day from the scheduled start date of the first module (for re-entry students, it is the first module in which the student is enrolled upon returning to school), not including school-scheduled holidays and school-scheduled breaks (winter, spring, and summer breaks only) based on the following criteria:

- 1. Violation of the Student Code of Conduct.
- 2. Unable to obtain proof of high school graduation or equivalent.
- 3. Incomplete arrangements to fulfill financial obligations.

All new students whose Last Day of Attendance (LDA) falls on or before midnight of the fourteenth (14) consecutive calendar day from the scheduled start date of the first module, not including school-scheduled breaks (winter, spring, and summer breaks only) and any holidays published in the academic calendar in the catalog, will be assigned the status "Early Withdrawal" (EW). The determination date for "EW" will fall on the 14th absence consecutive calendar day from the student's LDA not including school-scheduled breaks (winter, spring, and summer breaks only) and any school-scheduled holidays, when the "EW" status will be automatically assigned by Electronic Student Database.

Note: Cancellations and Early Withdrawals will result in all charges being reversed with the exception of the registration fee which is non-refundable. The registration fee will be returned to all students who cancel their enrollment within three (3) business days from the date the enrollment agreement was signed at the following locations: Bakersfield, Fresno, Gardena, Riverside and Sacramento. In the event where the school cancels the program, any registration fees paid by the student will be refunded.

Published: December 1, 2019



(209) 774-5300 www.uei.edu

SCHOOL PERFORMANCE FACT SHEET CALENDAR YEARS 2017 & 2018

Dental Assistant - 34 Weeks

On-Time Completion Rates (Graduation Rates)

Includes data for the two calendar years prior to reporting.

Calendar Year	Number of Students Who Began the Program	Students Available for Graduation	Number of On- Time Graduates	On-Time Completion Rate
2017	85	85	20	23%
2018	64	64	17	26%

Student's Initials	:Date:		
Initial only after y	ou have had suffic	ient time to read and understand the info	ormation.

Students Completing Within 150% of the Published Program Length

Calendar Year	Number of Students Who Began the Program	Students Available for Graduation	150% Graduates	150% Completion Rate
2017	85	85	53	62%
2018	64	64	40	62%

Student's Initia	als:	Date:		
Initial only afte	r you have ha	nd sufficient time to read a	nd understand the	information.

Published: December 1, 2019

Page 1 of 7



Stockton

4994 Claremont Ave, Stockton, CA 95207

(209) 774-5300 www.uei.edu

Job Placement Rates (includes data for the two calendar years prior to reporting)

Calendar Year	Number of Students Who Began Program	Number of Graduates	Graduates Available for Employment	Graduates Employed in the Field	Placement Rate % Employed in the Field
2017	85	59	59	46	78%
2018	64	41	41	26	63%

You may obtain from the institution a list of the employment positions determined to be in the field for which a student received education and training. A copy of such listing is available in the school catalog posted at http://www.uei.edu/

Gainfully Employed Categories (includes data for the two calendar years prior to reporting)

Part-Time vs. Full-Time Employment

	Graduates Employed in the Field 20-29 Hours Per Week	•	Total Graduates Employed in the Field
2017	13	33	46
2018	4	22	26

Single Position vs. Concurrent Aggregated Position

	the Field in a Single	•	Total Graduates Employed in the Field		
2017	46	0	46		
2018	26	0	26		

Published: December 1, 2019

Page 2 of 7



(209) 774-5300 www.uei.edu

Self-Employed / Freelance Positions

Calendar Year	Graduates Employed who are Self-Employed or Working Freelance	Total Graduates Employed in the Field
2017	0	46
2018	0	26

Institutional Employment

Calendar Year	Graduates Employed in the Field who are Employed by the Institution, an Employer Owned by the Institution, or an Employer who Shares Ownership with the Institution.	Total Graduates Employed in the Field
2017	0	46
2018	0	26

Student's Initial	s:Date:		
Initial only after	you have had suff	cient time to read and und	derstand the information.

Self-Employed / Freelance Positions

This program may result in freelance or self-employment.

- The work available to graduates of this program is usually for freelance or self-employment.
- This type of work may not be consistent.
- The period of employment can range from one day to weeks to several months.
- Hours worked in a day or week may be more or less than the traditional 8 hour work day or 40 hour work week.
- You can expect to spend unpaid time expanding your networks, advertising, promoting your services, or honing your skills.
- Once graduates begin to work freelance or are self-employed, they will be asked to provide documentation that they
 are employed as such so that they may be counted as placed for our job placement records.
- Students initialing this disclosure understand that either a majority or all of this school's graduates are employed in this manner and understand what comprises this work style.

Student's Initials:	Date:	
Only initial after y	ou have had sufficient time	to read and understand the information.



(209) 774-5300 www.uei.edu

License Examination Passage Rates (includes data for the two calendar years prior to reporting)

Calendar Year	Number of Graduates in Calendar Year	Number of Graduates Taking Exam	Number Who Passed First Available Exam	Number Who Failed First Available Exam	Passage Rate
2017	59	0	0	0	0
2018	41	0	0	0	0

No state agency licensure examination is required for the employment of graduates of this program.

Salary and Wage Information (includes data for the two calendar years prior to reporting)

Annual salary and wages reported for graduates employed in the field.

Calendar Year	Available for			\$15,001- \$20,000	\$20,001- \$25,000		,	,	, .,	\$45,001- \$50,000	\$55,000	No Salary Information Reported
2017	59	46	6	6	22	7	2	2	0	0	0	1
2018	41	26	2	2	2	19	1	0	0	0	0	0

A list of sources used to substantiate salary disclosures is available from the school. The institution verifies graduate

employment and salary information through employer verifications or student attestations. Additionally, a student may obtain salary information by visiting the Bureau of Labor Statistics website at: https://www.bls.gov/
Student's Initials:Date: Initial only after you have had sufficient time to read and understand the information.
Cost of Educational Program
Total charges for the program for students completing on-time in 2017: \$19,900. Total charges may be higher for students that do not complete on-time.
Total charges for the program for students completing on-time in 2018: \$19,900. Total charges may be higher for students that do not complete on-time.
Student's Initials:Date: Initial only after you have had sufficient time to read and understand the information.

Published: December 1, 2019

Page 4 of 7



(209) 774-5300 <u>www.uei.edu</u>

Federal Student Loan Debt

Calendar Year(s)	Most recent three year cohort default rate, as reported by the United State Department of Education. ¹	The percentage of enrolled students in 2017/2018 receiving federal student loans to pay for this program.	The percentage of graduates in 2017/2018 who took out federal student loans to pay for this program.	The average amount of federal student loan debt of 2017/2018 graduates who took out federal student loans at this institution.
2017	14.3%	99%	100%	\$8,722
2018	11.6%	98%	98%	\$8,857

the percentage of this school's students who were mo	tederal student loans is called the Cohort Default Rate (CDR). It shows ore than 270 days (9 months) behind on their federal student loans within is the most recent CDR reported by the U.S. Department of Education.
Student's Initials:Date: Initial only after you have had sufficient time to	read and understand the information.
	Postsecondary Education. Regardless of any information you may have ng salaries, or license exam passage rates, this fact sheet contains the
, ,	ct sheet that have not been satisfactorily answered by the institution may ry Education at 2535 Capitol Oaks Drive, Suite 400, Sacramento, CA er (888) 370-7589 or by fax (916) 263-1897.
Student Name - Print	_
Student Signature	Date
School Official	Date



(209) 774-5300 www.uei.edu

Definitions

- "Number of Students Who Began the Program" means the number of students who began a program who were scheduled to complete the program within 100% of the published program length within the reporting calendar year and excludes all students who cancelled during the cancellation period.
- "Students Available for Graduation" is the number of students who began the program minus the number of students who have died, been incarcerated, or been called to active military duty.
- "Number of On-time Graduates" is the number of students who completed the program within 100% of the published program length within the reporting calendar year.
- "On-time Completion Rate" is the number of on-time graduates divided by the number of students available for graduation.
- "150% Graduates" is the number of students who completed the program within 150% of the program length (includes on-time graduates).
- "150% Completion Rate" is the number of students who completed the program in the reported calendar year within 150% of the published program length, including on-time graduates, divided by the number of students available for graduation.
- "Graduates Available for Employment" means the number of graduates minus the number of graduates unavailable for employment.
- "Graduates Unavailable for Employment" means the graduates who, after graduation, die, become incarcerated, are
 called to active military duty, are international students that leave the United States or do not have a visa allowing
 employment in the United States, or are continuing their education in an accredited or bureau-approved
 postsecondary institution.
- "Graduates Employed in the Field" means graduates who beginning within six months after a student completes the
 applicable educational program are gainfully employed, whose employment has been reported, and for whom the
 institution has documented verification of employment. For occupations for which the state requires passing an
 examination, the six months period begins after the announcement of the examination results for the first examination
 available after a student completes an applicable educational program.
- "Placement Rate Employed in the Field" is calculated by dividing the number of graduates gainfully employed in the field by the number of graduates available for employment.
- "Number of Graduates Taking Exam" is the number of graduates who took the first available exam in the reported calendar year.
- "First Available Exam Date" is the date for the first available exam after a student completed a program.
- "Passage Rate" is calculated by dividing the number of graduates who passed the exam by the number of graduates who took the reported licensing exam.
- "Number Who Passed First Available Exam" is the number of graduates who took and passed the first available licensing exam after completing the program.
- "Salary" is as reported by graduate or graduate's employer.
- "No Salary Information Reported" is the number of graduates for whom, after making reasonable attempts, the school was not able to obtain salary information.

Published: December 1, 2019 Page 6 of 7



Stockton 4994 Claremont Ave, Stockton, CA 95207 (209) 774-5300 www.uei.edu

STUDENT'S RIGHT TO CANCEL

California Education Code Section 94919 (d), provides that the student has the right to cancel and obtain a refund of charges paid (excluding the registration fee) through attendance at the first class session, or the seventh day after enrollment, whichever is later. In accordance with California Education Code Section 94919(d), the institution's policy is that all new and re-entry students have the right to cancel the enrollment agreement until midnight of the seventh (7) day from the scheduled start date of the first module not including holidays (but does include weekends and in-service days).

In accordance with California Education Code Section 94919(b), Students shall notify the school in writing of the cancellation of their enrollment agreement ("Notice of Cancellation"). If the Notice of Cancellation is received by mail, it is effective when deposited in the mail properly addressed with postage prepaid. A student may cancel the enrollment agreement in the event the school cancels the program. All monies paid (with the exception of the registration Fee), will be returned to the student within thirty (30) days after either the school receives the applicant's Notice of Cancellation; or if the school cancels this agreement as described below.

A cancellation determination will be made by the institution for new and re-entry students on or before midnight of the fourteenth (14) consecutive calendar day from the scheduled start date of the first module (for re-entry students, it is the first module in which the student is enrolled upon returning to school), not including school-scheduled holidays and school-scheduled breaks (winter, spring, and summer breaks only) based on the following criteria:

- 1. Violation of the Student Code of Conduct.
- 2. Unable to obtain proof of high school graduation or equivalent.
- 3. Incomplete arrangements to fulfill financial obligations.

All new students whose Last Day of Attendance (LDA) falls on or before midnight of the fourteenth (14) consecutive calendar day from the scheduled start date of the first module, not including school-scheduled breaks (winter, spring, and summer breaks only) and any holidays published in the academic calendar in the catalog, will be assigned the status "Early Withdrawal" (EW). The determination date for "EW" will fall on the 14th absence consecutive calendar day from the student's LDA not including school-scheduled breaks (winter, spring, and summer breaks only) and any school-scheduled holidays, when the "EW" status will be automatically assigned by Electronic Student Database.

Note: Cancellations and Early Withdrawals will result in all charges being reversed with the exception of the registration fee which is non-refundable. The registration fee will be returned to all students who cancel their enrollment within three (3) business days from the date the enrollment agreement was signed at the following locations: Bakersfield, Fresno, Gardena, Riverside and Sacramento. In the event where the school cancels the program, any registration fees paid by the student will be refunded.

Published: December 1, 2019



Stockton

4994 Claremont Ave, Stockton, CA 95207

(209) 774-5300 <u>www.uei.edu</u>

SCHOOL PERFORMANCE FACT SHEET CALENDAR YEARS 2017 & 2018

Heating Ventilation and Air Conditioning - 36 Weeks

On-Time Completion Rates (Graduation Rates)

Includes data for the two calendar years prior to reporting.

Calendar Year	Number of Students Who Began the Program	Students Available for Graduation	Number of On- Time Graduates	On-Time Completion Rate
2017	63	63	4	6.%
2018	50	47	5	10%

Student's Initials	:Date:	
Initial only after y	ou have had suffic	eient time to read and understand the information

Students Completing Within 150% of the Published Program Length

Calendar Year	Number of Students Who Began the Program	Students Available for Graduation	150% Graduates	150% Completion Rate
2017	63	63	30	47%
2018	50	47	20	42%

Student's Initials:	Date:
Initial only after you have ha	ad sufficient time to read and understand the information.

Published: December 1, 2019

Page 1 of 7



Stockton

4994 Claremont Ave, Stockton, CA 95207

(209) 774-5300 <u>www.uei.edu</u>

Job Placement Rates (includes data for the two calendar years prior to reporting)

Calendar Year	Number of Students Who Began Program	Number of Graduates	Graduates Available for Employment	Graduates Employed in the Field	Placement Rate % Employed in the Field
2017	63	31	31	20	65%
2018	50	22	22	13	59%

You may obtain from the institution a list of the employment positions determined to be in the field for which a student received education and training. A copy of such listing is available in the school catalog posted at http://www.uei.edu/

Gainfully Employed Categories (includes data for the two calendar years prior to reporting)

Part-Time vs. Full-Time Employment

	Graduates Employed in the Field 20-29 Hours Per Week		Total Graduates Employed in the Field
2017	2	18	20
2018	0	13	13

Single Position vs. Concurrent Aggregated Position

	the Field in a Single		Total Graduates Employed in the Field
2017	20	0	20
2018	13	0	13

Published: December 1, 2019 Page 2 of 7



(209) 774-5300 www.uei.edu

<u>Self-Employed / Freelance Positions</u>

Calendar Year	Graduates Employed who are Self-Employed or Working Freelance	Total Graduates Employed in the Field
2017	0	20
2018	0	13

Institutional Employment

Calendar Year	Graduates Employed in the Field who are Employed by the Institution, an Employer Owned by the Institution, or an Employer who Shares Ownership with the Institution.	Total Graduates Employed in the Field
2017	0	20
2018	0	13

Student's Initials:	Date:			
Initial only after yo	ou have had sufficient	time to read and	l understand	the information.

Self-Employed / Freelance Positions

This program may result in freelance or self-employment.

- The work available to graduates of this program is usually for freelance or self-employment.
- This type of work may not be consistent.
- The period of employment can range from one day to weeks to several months.
- Hours worked in a day or week may be more or less than the traditional 8 hour work day or 40 hour work week.
- You can expect to spend unpaid time expanding your networks, advertising, promoting your services, or honing your skills.
- Once graduates begin to work freelance or are self-employed, they will be asked to provide documentation that they are employed as such so that they may be counted as placed for our job placement records.
- Students initialing this disclosure understand that either a majority or all of this school's graduates are employed in this manner and understand what comprises this work style.

Student's Initials:	Date:	
Only initial after ye	ou have had sufficient time t	to read and understand the information.



(209) 774-5300 www.uei.edu

License Examination Passage Rates (includes data for the two calendar years prior to reporting)

Calendar Year	Number of Graduates in Calendar Year	Number of Graduates Taking Exam	Number Who Passed First Available Exam	Number Who Failed First Available Exam	Passage Rate
2017	31	0	0	0	0
2018	22	0	0	0	0

No state agency licensure examination is required for the employment of graduates of this program.

Salary and Wage Information (includes data for the two calendar years prior to reporting)

Annual salary and wages reported for graduates employed in the field.

	Graduates Available for Employment	Graduates Employed in Field	\$10,001- \$15,000	\$15,001- \$20,000	\$20,001- \$25,000	, .,	,	\$35,001- \$40,000		\$45,001- \$50,000	\$55,000	No Salary Information Reported
2017	31	20	2	0	3	3	5	6	0	0	1	0
2018	22	13	0	0	1	1	0	7	0	1	2	1

A list of sources used to substantiate salary disclosures is available from the school. The institution verifies graduate

> Published: December 1, 2019 Page 4 of 7



(209) 774-5300 www.uei.edu

Federal Student Loan Debt

Calendar Year(s)	Most recent three year cohort default rate, as reported by the United State Department of Education. ¹	The percentage of enrolled students in 2017/2018 receiving federal student loans to pay for this program.	The percentage of graduates in 2017/2018 who took out federal student loans to pay for this program.	The average amount of federal student loan debt of 2017/2018 graduates who took out federal student loans at this institution.
2017	14.3%	95%	100%	\$8,722
2018	11.6%	88%	82%	\$8,857

the percentage of this school's students who were m	rederal student loans is called the Conort Default Rate (CDR). It snows nore than 270 days (9 months) behind on their federal student loans within is is the most recent CDR reported by the U.S. Department of Education.
Student's Initials:Date: Initial only after you have had sufficient time to	read and understand the information.
	Postsecondary Education. Regardless of any information you may have ting salaries, or license exam passage rates, this fact sheet contains the
	act sheet that have not been satisfactorily answered by the institution may ary Education at 2535 Capitol Oaks Drive, Suite 400, Sacramento, CAper (888) 370-7589 or by fax (916) 263-1897.
Student Name - Print	
Student Signature	Date
School Official	Date

Published: December 1, 2019 Page 5 of 7



(209) 774-5300 www.uei.edu

Definitions

- "Number of Students Who Began the Program" means the number of students who began a program who were scheduled to complete the program within 100% of the published program length within the reporting calendar year and excludes all students who cancelled during the cancellation period.
- "Students Available for Graduation" is the number of students who began the program minus the number of students who have died, been incarcerated, or been called to active military duty.
- "Number of On-time Graduates" is the number of students who completed the program within 100% of the published program length within the reporting calendar year.
- "On-time Completion Rate" is the number of on-time graduates divided by the number of students available for graduation.
- "150% Graduates" is the number of students who completed the program within 150% of the program length (includes on-time graduates).
- "150% Completion Rate" is the number of students who completed the program in the reported calendar year within 150% of the published program length, including on-time graduates, divided by the number of students available for graduation.
- "Graduates Available for Employment" means the number of graduates minus the number of graduates unavailable for employment.
- "Graduates Unavailable for Employment" means the graduates who, after graduation, die, become incarcerated, are
 called to active military duty, are international students that leave the United States or do not have a visa allowing
 employment in the United States, or are continuing their education in an accredited or bureau-approved
 postsecondary institution.
- "Graduates Employed in the Field" means graduates who beginning within six months after a student completes the
 applicable educational program are gainfully employed, whose employment has been reported, and for whom the
 institution has documented verification of employment. For occupations for which the state requires passing an
 examination, the six months period begins after the announcement of the examination results for the first examination
 available after a student completes an applicable educational program.
- "Placement Rate Employed in the Field" is calculated by dividing the number of graduates gainfully employed in the field by the number of graduates available for employment.
- "Number of Graduates Taking Exam" is the number of graduates who took the first available exam in the reported calendar year.
- "First Available Exam Date" is the date for the first available exam after a student completed a program.
- "Passage Rate" is calculated by dividing the number of graduates who passed the exam by the number of graduates who took the reported licensing exam.
- "Number Who Passed First Available Exam" is the number of graduates who took and passed the first available licensing exam after completing the program.
- "Salary" is as reported by graduate or graduate's employer.
- "No Salary Information Reported" is the number of graduates for whom, after making reasonable attempts, the school was not able to obtain salary information.

Published: December 1, 2019 Page 6 of 7



Stockton 4994 Claremont Ave, Stockton, CA 95207 (209) 774-5300 www.uei.edu

STUDENT'S RIGHT TO CANCEL

California Education Code Section 94919 (d), provides that the student has the right to cancel and obtain a refund of charges paid (excluding the registration fee) through attendance at the first class session, or the seventh day after enrollment, whichever is later. In accordance with California Education Code Section 94919(d), the institution's policy is that all new and re-entry students have the right to cancel the enrollment agreement until midnight of the seventh (7) day from the scheduled start date of the first module not including holidays (but does include weekends and in-service days).

In accordance with California Education Code Section 94919(b), Students shall notify the school in writing of the cancellation of their enrollment agreement ("Notice of Cancellation"). If the Notice of Cancellation is received by mail, it is effective when deposited in the mail properly addressed with postage prepaid. A student may cancel the enrollment agreement in the event the school cancels the program. All monies paid (with the exception of the registration Fee), will be returned to the student within thirty (30) days after either the school receives the applicant's Notice of Cancellation; or if the school cancels this agreement as described below.

A cancellation determination will be made by the institution for new and re-entry students on or before midnight of the fourteenth (14) consecutive calendar day from the scheduled start date of the first module (for re-entry students, it is the first module in which the student is enrolled upon returning to school), not including school-scheduled holidays and school-scheduled breaks (winter, spring, and summer breaks only) based on the following criteria:

- 1. Violation of the Student Code of Conduct.
- 2. Unable to obtain proof of high school graduation or equivalent.
- 3. Incomplete arrangements to fulfill financial obligations.

All new students whose Last Day of Attendance (LDA) falls on or before midnight of the fourteenth (14) consecutive calendar day from the scheduled start date of the first module, not including school-scheduled breaks (winter, spring, and summer breaks only) and any holidays published in the academic calendar in the catalog, will be assigned the status "Early Withdrawal" (EW). The determination date for "EW" will fall on the 14th absence consecutive calendar day from the student's LDA not including school-scheduled breaks (winter, spring, and summer breaks only) and any school-scheduled holidays, when the "EW" status will be automatically assigned by Electronic Student Database.

Note: Cancellations and Early Withdrawals will result in all charges being reversed with the exception of the registration fee which is non-refundable. The registration fee will be returned to all students who cancel their enrollment within three (3) business days from the date the enrollment agreement was signed at the following locations: Bakersfield, Fresno, Gardena, Riverside and Sacramento. In the event where the school cancels the program, any registration fees paid by the student will be refunded.

Published: December 1, 2019



(209) 774-5300 www.uei.edu

SCHOOL PERFORMANCE FACT SHEET CALENDAR YEARS 2017 & 2018

Medical Assistant - 36 Weeks

On-Time Completion Rates (Graduation Rates)

Includes data for the two calendar years prior to reporting.

Calendar Year	Number of Students Who Began the Program	Students Available for Graduation	Number of On- Time Graduates	On-Time Completion Rate
2017	220	220	42	19%
2018	266	265	136	51%

Student's Initials	:Date:	
Initial only after y	ou have had sufficient	time to read and understand the information.

Students Completing Within 150% of the Published Program Length

Calendar Year	Number of Students Who Began the Program	Students Available for Graduation	150% Graduates	150% Completion Rate
2017	220	220	135	61%
2018	266	265	176	66%

Student's Initials:	_Date:
Initial only after you have ha	ad sufficient time to read and understand the information.

Published: December 1, 2019

Page 1 of 7



Stockton

4994 Claremont Ave, Stockton, CA 95207

(209) 774-5300 <u>www.uei.edu</u>

Job Placement Rates (includes data for the two calendar years prior to reporting)

Calendar Year	Number of Students Who Began Program	Number of Graduates	Graduates Available for Employment	Graduates Employed in the Field	Placement Rate % Employed in the Field
2017	220	148	147	81	55%
2018	266	186	186	92	49%

You may obtain from the institution a list of the employment positions determined to be in the field for which a student received education and training. A copy of such listing is available in the school catalog posted at http://www.uei.edu/

Gainfully Employed Categories (includes data for the two calendar years prior to reporting)

Part-Time vs. Full-Time Employment

	Graduates Employed in the Field 20-29 Hours Per Week	• •	Total Graduates Employed in the Field
2017	32	49	81
2018	37	55	92

Single Position vs. Concurrent Aggregated Position

	the Field in a Single		Total Graduates Employed in the Field
2017	81	0	81
2018	92	0	92

Published: December 1, 2019

Page 2 of 7



(209) 774-5300 www.uei.edu

Self-Employed / Freelance Positions

Calendar Year	Graduates Employed who are Self-Employed or Working Freelance	Total Graduates Employed in the Field
2017	0	81
2018	0	92

Institutional Employment

Calendar Year	Graduates Employed in the Field who are Employed by the Institution, an Employer Owned by the Institution, or an Employer who Shares Ownership with the Institution.	Total Graduates Employed in the Field
2017	0	81
2018	0	92

Student's Initials:	Date:			
Initial only after yo	ou have had sufficient t	ime to read and	understand t	the information.

Self-Employed / Freelance Positions

This program may result in freelance or self-employment.

- The work available to graduates of this program is usually for freelance or self-employment.
- This type of work may not be consistent.
- The period of employment can range from one day to weeks to several months.
- Hours worked in a day or week may be more or less than the traditional 8 hour work day or 40 hour work week.
- You can expect to spend unpaid time expanding your networks, advertising, promoting your services, or honing your skills.
- Once graduates begin to work freelance or are self-employed, they will be asked to provide documentation that they are employed as such so that they may be counted as placed for our job placement records.
- Students initialing this disclosure understand that either a majority or all of this school's graduates are employed in this manner and understand what comprises this work style.

Student's Initials:	Date:		
Only initial after y	ou have had sufficient time	e to read and understand the inforr	nation



(209) 774-5300 <u>www.uei.edu</u>

License Examination Passage Rates (includes data for the two calendar years prior to reporting)

Calendar Year	Number of Graduates in Calendar Year	Number of Graduates Taking Exam	Number Who Passed First Available Exam	Number Who Failed First Available Exam	Passage Rate
2017	148	0	0	0	0
2018	186	0	0	0	0

No state agency licensure examination is required for the employment of graduates of this program.

Salary and Wage Information (includes data for the two calendar years prior to reporting)

Annual salary and wages reported for graduates employed in the field.

Calendar Year	Graduates Available for Employment	Graduates Employed in Field	\$10,001- \$15,000	\$15,001- \$20,000	\$20,001- \$25,000	, -,	\$30,001- \$35,000	\$35,001- \$40,000	\$40,001- \$45,000	\$45,001- \$50,000	\$55,000	No Salary Information Reported
2017	147	81	25	7	40	6	1	0	0	0	0	2
2018	186	92	24	10	34	12	7	1	1	0	0	3

A list of sources used to substantiate salary disclosures is available from the school. The institution verifies graduate

Published: December 1, 2019

Page 4 of 7



(209) 774-5300 www.uei.edu

Federal Student Loan Debt

Calendar Year(s)	Most recent three year cohort default rate, as reported by the United State Department of Education. ¹	The percentage of enrolled students in 2017/2018 receiving federal student loans to pay for this program.	The percentage of graduates in 2017/2018 who took out federal student loans to pay for this program.	The average amount of federal student loan debt of 2017/2018 graduates who took out federal student loans at this institution.
2017	14.3%	98%	97%	\$8,722
2018	11.6%	98%	98%	\$8,857

the percentage of this school's students who were m	ore than 270 days (9 months) behind on their federal student loans within is the most recent CDR reported by the U.S. Department of Education.
Student's Initials:Date: Initial only after you have had sufficient time to	read and understand the information.
	Postsecondary Education. Regardless of any information you may have ing salaries, or license exam passage rates, this fact sheet contains the
, ,	act sheet that have not been satisfactorily answered by the institution may ary Education at 2535 Capitol Oaks Drive, Suite 400, Sacramento, CAper (888) 370-7589 or by fax (916) 263-1897.
Student Name - Print	_
Student Signature	Date
School Official	Date

Published: December 1, 2019 Page 5 of 7



(209) 774-5300 www.uei.edu

Definitions

- "Number of Students Who Began the Program" means the number of students who began a program who were scheduled to complete the program within 100% of the published program length within the reporting calendar year and excludes all students who cancelled during the cancellation period.
- "Students Available for Graduation" is the number of students who began the program minus the number of students who have died, been incarcerated, or been called to active military duty.
- "Number of On-time Graduates" is the number of students who completed the program within 100% of the published program length within the reporting calendar year.
- "On-time Completion Rate" is the number of on-time graduates divided by the number of students available for graduation.
- "150% Graduates" is the number of students who completed the program within 150% of the program length (includes on-time graduates).
- "150% Completion Rate" is the number of students who completed the program in the reported calendar year within 150% of the published program length, including on-time graduates, divided by the number of students available for graduation.
- "Graduates Available for Employment" means the number of graduates minus the number of graduates unavailable for employment.
- "Graduates Unavailable for Employment" means the graduates who, after graduation, die, become incarcerated, are
 called to active military duty, are international students that leave the United States or do not have a visa allowing
 employment in the United States, or are continuing their education in an accredited or bureau-approved
 postsecondary institution.
- "Graduates Employed in the Field" means graduates who beginning within six months after a student completes the
 applicable educational program are gainfully employed, whose employment has been reported, and for whom the
 institution has documented verification of employment. For occupations for which the state requires passing an
 examination, the six months period begins after the announcement of the examination results for the first examination
 available after a student completes an applicable educational program.
- "Placement Rate Employed in the Field" is calculated by dividing the number of graduates gainfully employed in the field by the number of graduates available for employment.
- "Number of Graduates Taking Exam" is the number of graduates who took the first available exam in the reported calendar year.
- "First Available Exam Date" is the date for the first available exam after a student completed a program.
- "Passage Rate" is calculated by dividing the number of graduates who passed the exam by the number of graduates who took the reported licensing exam.
- "Number Who Passed First Available Exam" is the number of graduates who took and passed the first available licensing exam after completing the program.
- "Salary" is as reported by graduate or graduate's employer.
- "No Salary Information Reported" is the number of graduates for whom, after making reasonable attempts, the school was not able to obtain salary information.

Published: December 1, 2019 Page 6 of 7



Stockton 4994 Claremont Ave, Stockton, CA 95207 (209) 774-5300 www.uei.edu

STUDENT'S RIGHT TO CANCEL

California Education Code Section 94919 (d), provides that the student has the right to cancel and obtain a refund of charges paid (excluding the registration fee) through attendance at the first class session, or the seventh day after enrollment, whichever is later. In accordance with California Education Code Section 94919(d), the institution's policy is that all new and re-entry students have the right to cancel the enrollment agreement until midnight of the seventh (7) day from the scheduled start date of the first module not including holidays (but does include weekends and in-service days).

In accordance with California Education Code Section 94919(b), Students shall notify the school in writing of the cancellation of their enrollment agreement ("Notice of Cancellation"). If the Notice of Cancellation is received by mail, it is effective when deposited in the mail properly addressed with postage prepaid. A student may cancel the enrollment agreement in the event the school cancels the program. All monies paid (with the exception of the registration Fee), will be returned to the student within thirty (30) days after either the school receives the applicant's Notice of Cancellation; or if the school cancels this agreement as described below.

A cancellation determination will be made by the institution for new and re-entry students on or before midnight of the fourteenth (14) consecutive calendar day from the scheduled start date of the first module (for re-entry students, it is the first module in which the student is enrolled upon returning to school), not including school-scheduled holidays and school-scheduled breaks (winter, spring, and summer breaks only) based on the following criteria:

- 1. Violation of the Student Code of Conduct.
- 2. Unable to obtain proof of high school graduation or equivalent.
- 3. Incomplete arrangements to fulfill financial obligations.

All new students whose Last Day of Attendance (LDA) falls on or before midnight of the fourteenth (14) consecutive calendar day from the scheduled start date of the first module, not including school-scheduled breaks (winter, spring, and summer breaks only) and any holidays published in the academic calendar in the catalog, will be assigned the status "Early Withdrawal" (EW). The determination date for "EW" will fall on the 14th absence consecutive calendar day from the student's LDA not including school-scheduled breaks (winter, spring, and summer breaks only) and any school-scheduled holidays, when the "EW" status will be automatically assigned by Electronic Student Database.

Note: Cancellations and Early Withdrawals will result in all charges being reversed with the exception of the registration fee which is non-refundable. The registration fee will be returned to all students who cancel their enrollment within three (3) business days from the date the enrollment agreement was signed at the following locations: Bakersfield, Fresno, Gardena, Riverside and Sacramento. In the event where the school cancels the program, any registration fees paid by the student will be refunded.

Published: December 1, 2019



(209) 774-5300 <u>www.uei.edu</u>

SCHOOL PERFORMANCE FACT SHEET CALENDAR YEARS 2017 & 2018

Medical Office Specialist - 36 Weeks

On-Time Completion Rates (Graduation Rates)

Includes data for the two calendar years prior to reporting.

Calendar Year	Number of Students Who Began the Program	Students Available for Graduation	Number of On- Time Graduates	On-Time Completion Rate
2017	49	49	5	10%
2018	43	43	14	32%

Student's Initials:	:Date:	
Initial only after y	ou have had sufficient ti	ne to read and understand the information.

Students Completing Within 150% of the Published Program Length

Calendar Year	Number of Students Who Began the Program	Students Available for Graduation	150% Graduates	150% Completion Rate
2017	49	49	22	44%
2018	43	43	27	62%

Student's Initials:	Date:
Initial only after you have ha	ad sufficient time to read and understand the information.

Published: December 1, 2019 Page 1 of 7



Stockton

4994 Claremont Ave, Stockton, CA 95207

(209) 774-5300 <u>www.uei.edu</u>

Job Placement Rates (includes data for the two calendar years prior to reporting)

Calendar Year	Number of Students Who Began Program	Number of Graduates	Graduates Available for Employment	Graduates Employed in the Field	Placement Rate % Employed in the Field
2017	49	23	23	14	61%
2018	43	29	29	16	55%

You may obtain from the institution a list of the employment positions determined to be in the field for which a student received education and training. A copy of such listing is available in the school catalog posted at http://www.uei.edu/

Gainfully Employed Categories (includes data for the two calendar years prior to reporting)

Part-Time vs. Full-Time Employment

	Graduates Employed in the Field 20-29 Hours Per Week		Total Graduates Employed in the Field
2017	3	11	14
2018	5	11	16

Single Position vs. Concurrent Aggregated Position

	the Field in a Single	· •	Total Graduates Employed in the Field
2017	14	0	14
2018	16	0	16

Published: December 1, 2019 Page 2 of 7



(209) 774-5300 www.uei.edu

Self-Employed / Freelance Positions

Calendar Year	Graduates Employed who are Self-Employed or Working Freelance	Total Graduates Employed in the Field
2017	0	14
2018	0	16

Institutional Employment

Calendar Year	Graduates Employed in the Field who are Employed by the Institution, an Employer Owned by the Institution, or an Employer who Shares Ownership with the Institution.	Total Graduates Employed in the Field
2017	2	14
2018	0	16

Student's Initia	ls:Date: _			
Initial only after	you have had suff	cient time to read and	l understand	the information.

Self-Employed / Freelance Positions

This program may result in freelance or self-employment.

- The work available to graduates of this program is usually for freelance or self-employment.
- This type of work may not be consistent.
- The period of employment can range from one day to weeks to several months.
- Hours worked in a day or week may be more or less than the traditional 8 hour work day or 40 hour work week.
- You can expect to spend unpaid time expanding your networks, advertising, promoting your services, or honing your skills.
- Once graduates begin to work freelance or are self-employed, they will be asked to provide documentation that they are employed as such so that they may be counted as placed for our job placement records.
- Students initialing this disclosure understand that either a majority or all of this school's graduates are employed in this manner and understand what comprises this work style.

Student's Initials:	Date:			
Only initial after y	ou have had suffic	ient time to read and	d understand th	e information

Published: December 1, 2019

Page 3 of 7



(209) 774-5300 www.uei.edu

License Examination Passage Rates (includes data for the two calendar years prior to reporting)

Calendar Year	Number of Graduates in Calendar Year	Number of Graduates Taking Exam	Number Who Passed First Available Exam	Number Who Failed First Available Exam	Passage Rate
2017	23	0	0	0	0
2018	29	0	0	0	0

No state agency licensure examination is required for the employment of graduates of this program.

Salary and Wage Information (includes data for the two calendar years prior to reporting)

Annual salary and wages reported for graduates employed in the field.

Calendar Year	Graduates Available for Employment	Graduates Employed in Field	\$10,001- \$15,000	\$15,001- \$20,000	\$20,001- \$25,000	, .,	\$30,001- \$35,000	\$35,001- \$40,000	\$40,001- \$45,000	\$45,001- \$50,000	\$55,000	No Salary Information Reported
2017	23	14	2	1	9	2	0	0	0	0	0	0
2018	29	16	3	0	6	6	0	0	0	0	0	1

A list of sources used to substantiate salary disclosures is available from the school. The institution verifies graduate

Published: December 1, 2019

Page 4 of 7



(209) 774-5300 www.uei.edu

Federal Student Loan Debt

Calendar Year(s)	Most recent three year cohort default rate, as reported by the United State Department of Education. ¹	The percentage of enrolled students in 2017/2018 receiving federal student loans to pay for this program.	The percentage of graduates in 2017/2018 who took out federal student loans to pay for this program.	The average amount of federal student loan debt of 2017/2018 graduates who took out federal student loans at this institution.
2017	14.3%	100%	100%	\$8,722
2018	11.6%	93%	90%	\$8,857

the percentage of this school's students who were m	ore than 270 days (9 months) behind on their federal student loans within is the most recent CDR reported by the U.S. Department of Education.
Student's Initials:Date: Initial only after you have had sufficient time to	read and understand the information.
	Postsecondary Education. Regardless of any information you may have ing salaries, or license exam passage rates, this fact sheet contains the
, ,	act sheet that have not been satisfactorily answered by the institution may ary Education at 2535 Capitol Oaks Drive, Suite 400, Sacramento, CAper (888) 370-7589 or by fax (916) 263-1897.
Student Name - Print	_
Student Signature	Date
School Official	Date

Published: December 1, 2019 Page 5 of 7



(209) 774-5300 www.uei.edu

Definitions

- "Number of Students Who Began the Program" means the number of students who began a program who were scheduled to complete the program within 100% of the published program length within the reporting calendar year and excludes all students who cancelled during the cancellation period.
- "Students Available for Graduation" is the number of students who began the program minus the number of students who have died, been incarcerated, or been called to active military duty.
- "Number of On-time Graduates" is the number of students who completed the program within 100% of the published program length within the reporting calendar year.
- "On-time Completion Rate" is the number of on-time graduates divided by the number of students available for graduation.
- "150% Graduates" is the number of students who completed the program within 150% of the program length (includes on-time graduates).
- "150% Completion Rate" is the number of students who completed the program in the reported calendar year within 150% of the published program length, including on-time graduates, divided by the number of students available for graduation.
- "Graduates Available for Employment" means the number of graduates minus the number of graduates unavailable for employment.
- "Graduates Unavailable for Employment" means the graduates who, after graduation, die, become incarcerated, are
 called to active military duty, are international students that leave the United States or do not have a visa allowing
 employment in the United States, or are continuing their education in an accredited or bureau-approved
 postsecondary institution.
- "Graduates Employed in the Field" means graduates who beginning within six months after a student completes the
 applicable educational program are gainfully employed, whose employment has been reported, and for whom the
 institution has documented verification of employment. For occupations for which the state requires passing an
 examination, the six months period begins after the announcement of the examination results for the first examination
 available after a student completes an applicable educational program.
- "Placement Rate Employed in the Field" is calculated by dividing the number of graduates gainfully employed in the field by the number of graduates available for employment.
- "Number of Graduates Taking Exam" is the number of graduates who took the first available exam in the reported calendar year.
- "First Available Exam Date" is the date for the first available exam after a student completed a program.
- "Passage Rate" is calculated by dividing the number of graduates who passed the exam by the number of graduates who took the reported licensing exam.
- "Number Who Passed First Available Exam" is the number of graduates who took and passed the first available licensing exam after completing the program.
- "Salary" is as reported by graduate or graduate's employer.
- "No Salary Information Reported" is the number of graduates for whom, after making reasonable attempts, the school was not able to obtain salary information.

Published: December 1, 2019 Page 6 of 7



Stockton 4994 Claremont Ave, Stockton, CA 95207 (209) 774-5300 www.uei.edu

STUDENT'S RIGHT TO CANCEL

California Education Code Section 94919 (d), provides that the student has the right to cancel and obtain a refund of charges paid (excluding the registration fee) through attendance at the first class session, or the seventh day after enrollment, whichever is later. In accordance with California Education Code Section 94919(d), the institution's policy is that all new and re-entry students have the right to cancel the enrollment agreement until midnight of the seventh (7) day from the scheduled start date of the first module not including holidays (but does include weekends and in-service days).

In accordance with California Education Code Section 94919(b), Students shall notify the school in writing of the cancellation of their enrollment agreement ("Notice of Cancellation"). If the Notice of Cancellation is received by mail, it is effective when deposited in the mail properly addressed with postage prepaid. A student may cancel the enrollment agreement in the event the school cancels the program. All monies paid (with the exception of the registration Fee), will be returned to the student within thirty (30) days after either the school receives the applicant's Notice of Cancellation; or if the school cancels this agreement as described below.

A cancellation determination will be made by the institution for new and re-entry students on or before midnight of the fourteenth (14) consecutive calendar day from the scheduled start date of the first module (for re-entry students, it is the first module in which the student is enrolled upon returning to school), not including school-scheduled holidays and school-scheduled breaks (winter, spring, and summer breaks only) based on the following criteria:

- 1. Violation of the Student Code of Conduct.
- 2. Unable to obtain proof of high school graduation or equivalent.
- 3. Incomplete arrangements to fulfill financial obligations.

All new students whose Last Day of Attendance (LDA) falls on or before midnight of the fourteenth (14) consecutive calendar day from the scheduled start date of the first module, not including school-scheduled breaks (winter, spring, and summer breaks only) and any holidays published in the academic calendar in the catalog, will be assigned the status "Early Withdrawal" (EW). The determination date for "EW" will fall on the 14th absence consecutive calendar day from the student's LDA not including school-scheduled breaks (winter, spring, and summer breaks only) and any school-scheduled holidays, when the "EW" status will be automatically assigned by Electronic Student Database.

Note: Cancellations and Early Withdrawals will result in all charges being reversed with the exception of the registration fee which is non-refundable. The registration fee will be returned to all students who cancel their enrollment within three (3) business days from the date the enrollment agreement was signed at the following locations: Bakersfield, Fresno, Gardena, Riverside and Sacramento. In the event where the school cancels the program, any registration fees paid by the student will be refunded.

Published: December 1, 2019



West Covina

West Covina COLLEGE 339 N. Azusa Ave., West Covina, CA 91791

(626) 927-9000 www.uei.edu

SCHOOL PERFORMANCE FACT SHEET **CALENDAR YEARS 2017 & 2018**

Automotive Technician - 36 Weeks

On-Time Completion Rates (Graduation Rates)

Includes data for the two calendar years prior to reporting.

Calendar Year	Number of Students Who Began the Program	Students Available for Graduation	Number of On- Time Graduates	On-Time Completion Rate
2017	0	0	0	0%
2018	3	3	1	33%

Student's Initials	:Date:	
Initial only after y	ou have had sufficient ti	me to read and understand the information.

Students Completing Within 150% of the Published Program Length

Calendar Year	Number of Students Who Began the Program	Students Available for Graduation	150% Graduates	150% Completion Rate
2017	0	0	0	0%
2018	3	3	2	66%

Student's Initials:	Date:
Initial only after you have ha	ad sufficient time to read and understand the information.

Published: December 1, 2019

Page 1 of 7



West Covina

COLLEGE 339 N. Azusa Ave., West Covina, CA 91791

(626) 927-9000 <u>www.uei.edu</u>

Job Placement Rates (includes data for the two calendar years prior to reporting)

Calendar Year	Number of Students Who Began Program	Number of Graduates	Graduates Available for Employment	Graduates Employed in the Field	Placement Rate % Employed in the Field
2017	0	0	0	0	0%
2018	3	2	2	0	0%

You may obtain from the institution a list of the employment positions determined to be in the field for which a student received education and training. A copy of such listing is available in the school catalog posted at http://www.uei.edu/

Gainfully Employed Categories (includes data for the two calendar years prior to reporting)

Part-Time vs. Full-Time Employment

	Graduates Employed in the Field 20-29 Hours Per Week		Total Graduates Employed in the Field
2017	0	0	0
2018	0	0	0

Single Position vs. Concurrent Aggregated Position

	the Field in a Single	· •	Total Graduates Employed in the Field
2017	0	0	0
2018	0	0	0

Published: December 1, 2019 Page 2 of 7



COLLEGE 339 N. Azusa Ave., West Covina, CA 91791

(626) 927-9000 www.uei.edu

<u>Self-Employed / Freelance Positions</u>

Calendar Year	Graduates Employed who are Self-Employed or Working Freelance	Total Graduates Employed in the Field
2017	0	0
2018	0	0

Institutional Employment

Calendar Year	Graduates Employed in the Field who are Employed by the Institution, an Employer Owned by the Institution, or an Employer who Shares Ownership with the Institution.	Total Graduates Employed in the Field
2017	0	0
2018	0	0

Student's Initial	s:Date:		
Initial only after	you have had suff	cient time to read and und	derstand the information.

Self-Employed / Freelance Positions

This program may result in freelance or self-employment.

- The work available to graduates of this program is usually for freelance or self-employment.
- This type of work may not be consistent.
- The period of employment can range from one day to weeks to several months.
- Hours worked in a day or week may be more or less than the traditional 8 hour work day or 40 hour work week.
- You can expect to spend unpaid time expanding your networks, advertising, promoting your services, or honing your skills.
- Once graduates begin to work freelance or are self-employed, they will be asked to provide documentation that they are employed as such so that they may be counted as placed for our job placement records.
- Students initialing this disclosure understand that either a majority or all of this school's graduates are employed in this manner and understand what comprises this work style.

Student's Initials:	Date:		
Only initial after y	ou have had sufficient	t time to read and understand the inform	ation

Published: December 1, 2019 Page 3 of 7



339 N. Azusa Ave., West Covina, CA 91791

(626) 927-9000 <u>www.uei.edu</u>

License Examination Passage Rates (includes data for the two calendar years prior to reporting)

Calendar Year	Number of Graduates in Calendar Year	Number of Graduates Taking Exam	Number Who Passed First Available Exam	Number Who Failed First Available Exam	Passage Rate
2017	0	0	0	0	0
2018	2	0	0	0	0

No state agency licensure examination is required for the employment of graduates of this program.

Salary and Wage Information (includes data for the two calendar years prior to reporting)

Annual salary and wages reported for graduates employed in the field.

Calendar Year	Graduates Available for Employment	Graduates Employed in Field	\$10,001- \$15,000	\$15,001- \$20,000	\$20,001- \$25,000	, .,	,	\$35,001- \$40,000	\$40,001- \$45,000	\$45,001- \$50,000	\$50,001- \$55,000	No Salary Information Reported
2017	0	0	0	0	0	0	0	0	0	0	0	0
2018	2	0	0	0	0	0	0	0	0	0	0	0

A list of sources used to substantiate salary disclosures is available from the school. The institution verifies graduate

employment and salary information through employer verifications or student attestations. Additionally, a student may obtain salary information by visiting the Bureau of Labor Statistics website at: https://www.bls.gov/
Student's Initials:Date: Initial only after you have had sufficient time to read and understand the information.
Cost of Educational Program
Total charges for the program for students completing on-time in 2017: \$19,900. Total charges may be higher for students that do not complete on-time.
Total charges for the program for students completing on-time in 2018: \$19,900. Total charges may be higher for students that do not complete on-time.
Student's Initials:Date:

Published: December 1, 2019

Page 4 of 7



339 N. Azusa Ave., West Covina, CA 91791

(626) 927-9000 <u>www.uei.edu</u>

Federal Student Loan Debt

Calendar Year(s)	Most recent three year cohort default rate, as reported by the United State Department of Education. ¹	The percentage of enrolled students in 2017/2018 receiving federal student loans to pay for this program.	The percentage of graduates in 2017/2018 who took out federal student loans to pay for this program.	The average amount of federal student loan debt of 2017/2018 graduates who took out federal student loans at this institution.
2017	14.3%	0	0	\$8,409
2018	11.6%	100%	100%	\$8,427

the percentage of this school's students who were n	r federal student loans is called the Conort Default Rate (CDR). It shows nore than 270 days (9 months) behind on their federal student loans within s is the most recent CDR reported by the U.S. Department of Education.
Student's Initials:Date: Initial only after you have had sufficient time to	o read and understand the information.
	Postsecondary Education. Regardless of any information you may have ting salaries, or license exam passage rates, this fact sheet contains the
	act sheet that have not been satisfactorily answered by the institution may lary Education at 2535 Capitol Oaks Drive, Suite 400, Sacramento, CAber (888) 370-7589 or by fax (916) 263-1897.
Student Name - Print	<u> </u>
Student Signature	Date
School Official	Date

Published: December 1, 2019 Page 5 of 7



339 N. Azusa Ave., West Covina, CA 91791

(626) 927-9000 www.uei.edu

Definitions

- "Number of Students Who Began the Program" means the number of students who began a program who were scheduled to complete the program within 100% of the published program length within the reporting calendar year and excludes all students who cancelled during the cancellation period.
- "Students Available for Graduation" is the number of students who began the program minus the number of students who have died, been incarcerated, or been called to active military duty.
- "Number of On-time Graduates" is the number of students who completed the program within 100% of the published program length within the reporting calendar year.
- "On-time Completion Rate" is the number of on-time graduates divided by the number of students available for graduation.
- "150% Graduates" is the number of students who completed the program within 150% of the program length (includes on-time graduates).
- "150% Completion Rate" is the number of students who completed the program in the reported calendar year within 150% of the published program length, including on-time graduates, divided by the number of students available for graduation.
- "Graduates Available for Employment" means the number of graduates minus the number of graduates unavailable for employment.
- "Graduates Unavailable for Employment" means the graduates who, after graduation, die, become incarcerated, are
 called to active military duty, are international students that leave the United States or do not have a visa allowing
 employment in the United States, or are continuing their education in an accredited or bureau-approved
 postsecondary institution.
- "Graduates Employed in the Field" means graduates who beginning within six months after a student completes the
 applicable educational program are gainfully employed, whose employment has been reported, and for whom the
 institution has documented verification of employment. For occupations for which the state requires passing an
 examination, the six months period begins after the announcement of the examination results for the first examination
 available after a student completes an applicable educational program.
- "Placement Rate Employed in the Field" is calculated by dividing the number of graduates gainfully employed in the field by the number of graduates available for employment.
- "Number of Graduates Taking Exam" is the number of graduates who took the first available exam in the reported calendar year.
- "First Available Exam Date" is the date for the first available exam after a student completed a program.
- "Passage Rate" is calculated by dividing the number of graduates who passed the exam by the number of graduates who took the reported licensing exam.
- "Number Who Passed First Available Exam" is the number of graduates who took and passed the first available licensing exam after completing the program.
- "Salary" is as reported by graduate or graduate's employer.
- "No Salary Information Reported" is the number of graduates for whom, after making reasonable attempts, the school was not able to obtain salary information.



West Covina COLLEGE 339 N. Azusa Ave., West Covina, CA 91791

(626) 927-9000 www.uei.edu

STUDENT'S RIGHT TO CANCEL

California Education Code Section 94919 (d), provides that the student has the right to cancel and obtain a refund of charges paid (excluding the registration fee) through attendance at the first class session, or the seventh day after enrollment, whichever is later. In accordance with California Education Code Section 94919(d), the institution's policy is that all new and re-entry students have the right to cancel the enrollment agreement until midnight of the seventh (7) day from the scheduled start date of the first module not including holidays (but does include weekends and in-service days).

In accordance with California Education Code Section 94919(b), Students shall notify the school in writing of the cancellation of their enrollment agreement ("Notice of Cancellation"). If the Notice of Cancellation is received by mail, it is effective when deposited in the mail properly addressed with postage prepaid. A student may cancel the enrollment agreement in the event the school cancels the program. All monies paid (with the exception of the registration Fee), will be returned to the student within thirty (30) days after either the school receives the applicant's Notice of Cancellation; or if the school cancels this agreement as described below.

A cancellation determination will be made by the institution for new and re-entry students on or before midnight of the fourteenth (14) consecutive calendar day from the scheduled start date of the first module (for re-entry students, it is the first module in which the student is enrolled upon returning to school), not including school-scheduled holidays and school-scheduled breaks (winter, spring, and summer breaks only) based on the following criteria:

- 1. Violation of the Student Code of Conduct.
- 2. Unable to obtain proof of high school graduation or equivalent.
- 3. Incomplete arrangements to fulfill financial obligations.

All new students whose Last Day of Attendance (LDA) falls on or before midnight of the fourteenth (14) consecutive calendar day from the scheduled start date of the first module, not including school-scheduled breaks (winter, spring, and summer breaks only) and any holidays published in the academic calendar in the catalog, will be assigned the status "Early Withdrawal" (EW). The determination date for "EW" will fall on the 14th absence consecutive calendar day from the student's LDA not including school-scheduled breaks (winter, spring, and summer breaks only) and any school-scheduled holidays, when the "EW" status will be automatically assigned by Electronic Student Database.

Note: Cancellations and Early Withdrawals will result in all charges being reversed with the exception of the registration fee which is non-refundable. The registration fee will be returned to all students who cancel their enrollment within three (3) business days from the date the enrollment agreement was signed at the following locations: Bakersfield, Fresno, Gardena, Riverside and Sacramento. In the event where the school cancels the program, any registration fees paid by the student will be refunded.



West Covina West Covina COLLEGE 339 N. Azusa Ave., West Covina, CA 91791

(626) 927-9000 www.uei.edu

SCHOOL PERFORMANCE FACT SHEET **CALENDAR YEARS 2017 & 2018**

Business Office Administration - 36 Weeks

On-Time Completion Rates (Graduation Rates)

Includes data for the two calendar years prior to reporting.

Calendar Year	Number of Students Who Began the Program	Students Available for Graduation	Number of On- Time Graduates	On-Time Completion Rate
2017	44	42	12	28%
2018	65	65	24	36%

Student's Initials:	:Date:	
Initial only after y	ou have had sufficient tin	e to read and understand the information.

Students Completing Within 150% of the Published Program Length

Calendar Year	Number of Students Who Began the Program	Students Available for Graduation	150% Graduates	150% Completion Rate
2017	44	42	22	52%
2018	65	65	37	56%

Student's Initials:	Date:
Initial only after you have ha	ad sufficient time to read and understand the information.

Published: December 1, 2019 Page 1 of 7



COLLEGE 339 N. Azusa Ave., West Covina, CA 91791

(626) 927-9000 <u>www.uei.edu</u>

Job Placement Rates (includes data for the two calendar years prior to reporting)

Calendar Year	Number of Students Who Began Program	Number of Graduates	Graduates Available for Employment	Graduates Employed in the Field	Placement Rate % Employed in the Field
2017	44	23	23	14	61%
2018	65	40	40	19	47%

You may obtain from the institution a list of the employment positions determined to be in the field for which a student received education and training. A copy of such listing is available in the school catalog posted at http://www.uei.edu/

Gainfully Employed Categories (includes data for the two calendar years prior to reporting)

Part-Time vs. Full-Time Employment

	Graduates Employed in the Field 20-29 Hours Per Week		Total Graduates Employed in the Field
2017	3	11	14
2018	3	16	19

Single Position vs. Concurrent Aggregated Position

	the Field in a Single		Total Graduates Employed in the Field
2017	14	0	14
2018	19	0	19

Published: December 1, 2019

Page 2 of 7



West Covina COLLEGE 339 N. Azusa Ave., West Covina, CA 91791

(626) 927-9000 www.uei.edu

Self-Employed / Freelance Positions

Calendar Year	Graduates Employed who are Self-Employed or Working Freelance	Total Graduates Employed in the Field
2017	0	14
2018	0	19

Institutional Employment

Calendar Year	Graduates Employed in the Field who are Employed by the Institution, an Employer Owned by the Institution, or an Employer who Shares Ownership with the Institution.	Total Graduates Employed in the Field
2017	0	14
2018	1	19

Student's Initia	ls:Date: _			
Initial only after	you have had suff	cient time to read and	l understand	the information.

Self-Employed / Freelance Positions

This program may result in freelance or self-employment.

- The work available to graduates of this program is usually for freelance or self-employment.
- This type of work may not be consistent.
- The period of employment can range from one day to weeks to several months.
- Hours worked in a day or week may be more or less than the traditional 8 hour work day or 40 hour work week.
- You can expect to spend unpaid time expanding your networks, advertising, promoting your services, or honing your skills.
- Once graduates begin to work freelance or are self-employed, they will be asked to provide documentation that they are employed as such so that they may be counted as placed for our job placement records.
- Students initialing this disclosure understand that either a majority or all of this school's graduates are employed in this manner and understand what comprises this work style.

Student's Initials:	:Date:		
Only initial after y	ou have had sufficient ti	ime to read and understand the	information.



West Covina 339 N. Azusa Ave., West Covina, CA 91791

(626) 927-9000 www.uei.edu

License Examination Passage Rates (includes data for the two calendar years prior to reporting)

Calendar Year	Number of Graduates in Calendar Year	Number of Graduates Taking Exam	Number Who Passed First Available Exam	Number Who Failed First Available Exam	Passage Rate
2017	23	0	0	0	0
2018	40	0	0	0	0

No state agency licensure examination is required for the employment of graduates of this program.

Salary and Wage Information (includes data for the two calendar years prior to reporting)

Annual salary and wages reported for graduates employed in the field.

Calendar Year	Graduates Available for Employment	Graduates Employed in Field	\$10,001- \$15,000	\$15,001- \$20,000	\$20,001- \$25,000	, -,	,	\$35,001- \$40,000	\$40,001- \$45,000	\$45,001- \$50,000	\$50,001- \$55,000	No Salary Information Reported
2017	23	14	0	3	9	0	2	0	0	0	0	0
2018	40	19	1	1	6	2	2	0	0	0	0	7

A list of sources used to substantiate salary disclosures is available from the school. The institution verifies graduate

Published: December 1, 2019

Page 4 of 7



West Covina 339 N. Azusa Ave., West Covina, CA 91791

(626) 927-9000 www.uei.edu

Federal Student Loan Debt

Calendar Year(s)	Most recent three year cohort default rate, as reported by the United State Department of Education. ¹	The percentage of enrolled students in 2017/2018 receiving federal student loans to pay for this program.	The percentage of graduates in 2017/2018 who took out federal student loans to pay for this program.	The average amount of federal student loan debt of 2017/2018 graduates who took out federal student loans at this institution.
2017	14.3%	98%	100%	\$8,409
2018	11.6%	94%	90%	\$8,427

the percentage of this school's students who were m	ore than 270 days (9 months) behind on their federal student loans within is the most recent CDR reported by the U.S. Department of Education.
Student's Initials:Date: Initial only after you have had sufficient time to	read and understand the information.
	Postsecondary Education. Regardless of any information you may have ing salaries, or license exam passage rates, this fact sheet contains the
, ,	act sheet that have not been satisfactorily answered by the institution may ary Education at 2535 Capitol Oaks Drive, Suite 400, Sacramento, CAper (888) 370-7589 or by fax (916) 263-1897.
Student Name - Print	_
Student Signature	Date
School Official	Date

Published: December 1, 2019 Page 5 of 7



West Covina 339 N. Azusa Ave., West Covina, CA 91791

(626) 927-9000 www.uei.edu

Definitions

- "Number of Students Who Began the Program" means the number of students who began a program who were scheduled to complete the program within 100% of the published program length within the reporting calendar year and excludes all students who cancelled during the cancellation period.
- "Students Available for Graduation" is the number of students who began the program minus the number of students who have died, been incarcerated, or been called to active military duty.
- "Number of On-time Graduates" is the number of students who completed the program within 100% of the published program length within the reporting calendar year.
- "On-time Completion Rate" is the number of on-time graduates divided by the number of students available for graduation.
- "150% Graduates" is the number of students who completed the program within 150% of the program length (includes on-time graduates).
- "150% Completion Rate" is the number of students who completed the program in the reported calendar year within 150% of the published program length, including on-time graduates, divided by the number of students available for graduation.
- "Graduates Available for Employment" means the number of graduates minus the number of graduates unavailable for employment.
- "Graduates Unavailable for Employment" means the graduates who, after graduation, die, become incarcerated, are
 called to active military duty, are international students that leave the United States or do not have a visa allowing
 employment in the United States, or are continuing their education in an accredited or bureau-approved
 postsecondary institution.
- "Graduates Employed in the Field" means graduates who beginning within six months after a student completes the
 applicable educational program are gainfully employed, whose employment has been reported, and for whom the
 institution has documented verification of employment. For occupations for which the state requires passing an
 examination, the six months period begins after the announcement of the examination results for the first examination
 available after a student completes an applicable educational program.
- "Placement Rate Employed in the Field" is calculated by dividing the number of graduates gainfully employed in the field by the number of graduates available for employment.
- "Number of Graduates Taking Exam" is the number of graduates who took the first available exam in the reported calendar year.
- "First Available Exam Date" is the date for the first available exam after a student completed a program.
- "Passage Rate" is calculated by dividing the number of graduates who passed the exam by the number of graduates who took the reported licensing exam.
- "Number Who Passed First Available Exam" is the number of graduates who took and passed the first available licensing exam after completing the program.
- "Salary" is as reported by graduate or graduate's employer.
- "No Salary Information Reported" is the number of graduates for whom, after making reasonable attempts, the school was not able to obtain salary information.

Published: December 1, 2019 Page 6 of 7



UEI West Covina COLLEGE 339 N. Azusa Ave., West Covina, CA 91791 (626) 927-9000 www.uei.edu

STUDENT'S RIGHT TO CANCEL

California Education Code Section 94919 (d), provides that the student has the right to cancel and obtain a refund of charges paid (excluding the registration fee) through attendance at the first class session, or the seventh day after enrollment, whichever is later. In accordance with California Education Code Section 94919(d), the institution's policy is that all new and re-entry students have the right to cancel the enrollment agreement until midnight of the seventh (7) day from the scheduled start date of the first module not including holidays (but does include weekends and in-service days).

In accordance with California Education Code Section 94919(b), Students shall notify the school in writing of the cancellation of their enrollment agreement ("Notice of Cancellation"). If the Notice of Cancellation is received by mail, it is effective when deposited in the mail properly addressed with postage prepaid. A student may cancel the enrollment agreement in the event the school cancels the program. All monies paid (with the exception of the registration Fee), will be returned to the student within thirty (30) days after either the school receives the applicant's Notice of Cancellation; or if the school cancels this agreement as described below.

A cancellation determination will be made by the institution for new and re-entry students on or before midnight of the fourteenth (14) consecutive calendar day from the scheduled start date of the first module (for re-entry students, it is the first module in which the student is enrolled upon returning to school), not including school-scheduled holidays and school-scheduled breaks (winter, spring, and summer breaks only) based on the following criteria:

- 1. Violation of the Student Code of Conduct.
- 2. Unable to obtain proof of high school graduation or equivalent.
- 3. Incomplete arrangements to fulfill financial obligations.

All new students whose Last Day of Attendance (LDA) falls on or before midnight of the fourteenth (14) consecutive calendar day from the scheduled start date of the first module, not including school-scheduled breaks (winter, spring, and summer breaks only) and any holidays published in the academic calendar in the catalog, will be assigned the status "Early Withdrawal" (EW). The determination date for "EW" will fall on the 14th absence consecutive calendar day from the student's LDA not including school-scheduled breaks (winter, spring, and summer breaks only) and any school-scheduled holidays, when the "EW" status will be automatically assigned by Electronic Student Database.

Note: Cancellations and Early Withdrawals will result in all charges being reversed with the exception of the registration fee which is non-refundable. The registration fee will be returned to all students who cancel their enrollment within three (3) business days from the date the enrollment agreement was signed at the following locations: Bakersfield, Fresno, Gardena, Riverside and Sacramento. In the event where the school cancels the program, any registration fees paid by the student will be refunded.



West Covina West Covina COLLEGE 339 N. Azusa Ave., West Covina, CA 91791 (626) 927-9000 www.uei.edu

SCHOOL PERFORMANCE FACT SHEET **CALENDAR YEARS 2017 & 2018**

Computer Systems Technician - 34 Weeks

On-Time Completion Rates (Graduation Rates)

Includes data for the two calendar years prior to reporting.

Calendar Year	Number of Students Who Began the Program	Students Available for Graduation	Number of On- Time Graduates	On-Time Completion Rate
2017	55	55	16	29%
2018	74	74	24	32%

Student's Initials	s:Date:	
Initial only after	you have had sufficien	t time to read and understand the information.

Students Completing Within 150% of the Published Program Length

Calendar Year	Number of Students Who Began the Program	Students Available for Graduation	150% Graduates	150% Completion Rate
2017	55	55	43	78%
2018	74	74	49	66%

Student's Initials:	Date:
Initial only after you have ha	ad sufficient time to read and understand the information.

Published: December 1, 2019 Page 1 of 7



COLLEGE 339 N. Azusa Ave., West Covina, CA 91791

(626) 927-9000 <u>www.uei.edu</u>

Job Placement Rates (includes data for the two calendar years prior to reporting)

Calendar Year	Number of Students Who Began Program	Number of Graduates	Graduates Available for Employment	Graduates Employed in the Field	Placement Rate % Employed in the Field
2017	55	44	44	26	59%
2018	74	51	51	24	47%

You may obtain from the institution a list of the employment positions determined to be in the field for which a student received education and training. A copy of such listing is available in the school catalog posted at http://www.uei.edu/

Gainfully Employed Categories (includes data for the two calendar years prior to reporting)

Part-Time vs. Full-Time Employment

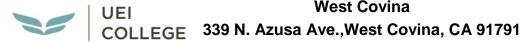
	Graduates Employed in the Field 20-29 Hours Per Week		Total Graduates Employed in the Field
2017	5	21	26
2018	5	19	24

Single Position vs. Concurrent Aggregated Position

	the Field in a Single		Total Graduates Employed in the Field
2017	26	0	26
2018	24	0	24

Published: December 1, 2019

Page 2 of 7



(626) 927-9000 www.uei.edu

Self-Employed / Freelance Positions

Calendar Year	Graduates Employed who are Self-Employed or Working Freelance	Total Graduates Employed in the Field
2017	0	26
2018	0	24

Institutional Employment

Calendar Year	Graduates Employed in the Field who are Employed by the Institution, an Employer Owned by the Institution, or an Employer who Shares Ownership with the Institution.	Total Graduates Employed in the Field
2017	0	26
2018	0	24

Student's Initials:	Date:			
Initial only after v	ou have had suffici	ent time to read and	d understand	the information.

Self-Employed / Freelance Positions

This program may result in freelance or self-employment.

- The work available to graduates of this program is usually for freelance or self-employment.
- This type of work may not be consistent.
- The period of employment can range from one day to weeks to several months.
- Hours worked in a day or week may be more or less than the traditional 8 hour work day or 40 hour work week.
- You can expect to spend unpaid time expanding your networks, advertising, promoting your services, or honing your skills.
- Once graduates begin to work freelance or are self-employed, they will be asked to provide documentation that they are employed as such so that they may be counted as placed for our job placement records.
- Students initialing this disclosure understand that either a majority or all of this school's graduates are employed in this manner and understand what comprises this work style.

Student's Initials:	Date:			
Only initial after y	ou have had sufficient	time to read and	understand	the information

Published: December 1, 2019 Page 3 of 7



339 N. Azusa Ave., West Covina, CA 91791

(626) 927-9000 <u>www.uei.edu</u>

License Examination Passage Rates (includes data for the two calendar years prior to reporting)

Calendar Year	Number of Graduates in Calendar Year	Number of Graduates Taking Exam	Number Who Passed First Available Exam	Number Who Failed First Available Exam	Passage Rate
2017	44	0	0	0	0
2018	51	0	0	0	0

No state agency licensure examination is required for the employment of graduates of this program.

Salary and Wage Information (includes data for the two calendar years prior to reporting)

Annual salary and wages reported for graduates employed in the field.

Year		Graduates Employed in Field		\$15,001- \$20,000	\$20,001- \$25,000		,	\$35,001- \$40,000	\$40,001- \$45,000	\$45,001- \$50,000	\$50,001- \$55,000	No Salary Information Reported
2017	44	26	0	0	7	3	1	0	0	1	0	14
2018	51	24	0	2	3	2	0	0	0	0	0	17

A list of sources used to substantiate salary disclosures is available from the school. The institution verifies graduate

employment and salary information through employer verifications or student attestations. Additionally, a student may obtain salary information by visiting the Bureau of Labor Statistics website at: https://www.bls.gov/
Student's Initials:Date: Initial only after you have had sufficient time to read and understand the information.
Cost of Educational Program
Total charges for the program for students completing on-time in 2017: \$19,900. Total charges may be higher for students that do not complete on-time.
Total charges for the program for students completing on-time in 2018: \$19,900. Total charges may be higher for students that do not complete on-time.
Student's Initials:Date: Initial only after you have had sufficient time to read and understand the information.

Published: December 1, 2019 Page 4 of 7



West Covina 339 N. Azusa Ave., West Covina, CA 91791

(626) 927-9000 <u>www.uei.edu</u>

Federal Student Loan Debt

Calendar Year(s)	Most recent three year cohort default rate, as reported by the United State Department of Education. ¹	The percentage of enrolled students in 2017/2018 receiving federal student loans to pay for this program.	The percentage of graduates in 2017/2018 who took out federal student loans to pay for this program.	The average amount of federal student loan debt of 2017/2018 graduates who took out federal student loans at this institution.
2017	14.3%	91%	98%	\$8,409
2018	11.6%	91%	88%	\$8,427

the percentage of this school's students who were m	r federal student loans is called the Cohort Default Rate (CDR). It shows nore than 270 days (9 months) behind on their federal student loans within is is the most recent CDR reported by the U.S. Department of Education.
Student's Initials:Date:	o read and understand the information.
	Postsecondary Education. Regardless of any information you may have ting salaries, or license exam passage rates, this fact sheet contains the
	act sheet that have not been satisfactorily answered by the institution may ary Education at 2535 Capitol Oaks Drive, Suite 400, Sacramento, CAper (888) 370-7589 or by fax (916) 263-1897.
Student Name - Print	<u> </u>
Student Signature	 Date
School Official	 Date

Published: December 1, 2019 Page 5 of 7



West Covina 339 N. Azusa Ave., West Covina, CA 91791

(626) 927-9000 www.uei.edu

Definitions

- "Number of Students Who Began the Program" means the number of students who began a program who were scheduled to complete the program within 100% of the published program length within the reporting calendar year and excludes all students who cancelled during the cancellation period.
- "Students Available for Graduation" is the number of students who began the program minus the number of students who have died, been incarcerated, or been called to active military duty.
- "Number of On-time Graduates" is the number of students who completed the program within 100% of the published program length within the reporting calendar year.
- "On-time Completion Rate" is the number of on-time graduates divided by the number of students available for graduation.
- "150% Graduates" is the number of students who completed the program within 150% of the program length (includes on-time graduates).
- "150% Completion Rate" is the number of students who completed the program in the reported calendar year within 150% of the published program length, including on-time graduates, divided by the number of students available for graduation.
- "Graduates Available for Employment" means the number of graduates minus the number of graduates unavailable for employment.
- "Graduates Unavailable for Employment" means the graduates who, after graduation, die, become incarcerated, are
 called to active military duty, are international students that leave the United States or do not have a visa allowing
 employment in the United States, or are continuing their education in an accredited or bureau-approved
 postsecondary institution.
- "Graduates Employed in the Field" means graduates who beginning within six months after a student completes the
 applicable educational program are gainfully employed, whose employment has been reported, and for whom the
 institution has documented verification of employment. For occupations for which the state requires passing an
 examination, the six months period begins after the announcement of the examination results for the first examination
 available after a student completes an applicable educational program.
- "Placement Rate Employed in the Field" is calculated by dividing the number of graduates gainfully employed in the field by the number of graduates available for employment.
- "Number of Graduates Taking Exam" is the number of graduates who took the first available exam in the reported calendar year.
- "First Available Exam Date" is the date for the first available exam after a student completed a program.
- "Passage Rate" is calculated by dividing the number of graduates who passed the exam by the number of graduates who took the reported licensing exam.
- "Number Who Passed First Available Exam" is the number of graduates who took and passed the first available licensing exam after completing the program.
- "Salary" is as reported by graduate or graduate's employer.
- "No Salary Information Reported" is the number of graduates for whom, after making reasonable attempts, the school was not able to obtain salary information.

Published: December 1, 2019 Page 6 of 7



UEI West Covina COLLEGE 339 N. Azusa Ave., West Covina, CA 91791 (626) 927-9000 www.uei.edu

(020) 927-9000 <u>www.uei.edu</u>

STUDENT'S RIGHT TO CANCEL

California Education Code Section 94919 (d), provides that the student has the right to cancel and obtain a refund of charges paid (excluding the registration fee) through attendance at the first class session, or the seventh day after enrollment, whichever is later. In accordance with California Education Code Section 94919(d), the institution's policy is that all new and re-entry students have the right to cancel the enrollment agreement until midnight of the seventh (7) day from the scheduled start date of the first module not including holidays (but does include weekends and in-service days).

In accordance with California Education Code Section 94919(b), Students shall notify the school in writing of the cancellation of their enrollment agreement ("Notice of Cancellation"). If the Notice of Cancellation is received by mail, it is effective when deposited in the mail properly addressed with postage prepaid. A student may cancel the enrollment agreement in the event the school cancels the program. All monies paid (with the exception of the registration Fee), will be returned to the student within thirty (30) days after either the school receives the applicant's Notice of Cancellation; or if the school cancels this agreement as described below.

A cancellation determination will be made by the institution for new and re-entry students on or before midnight of the fourteenth (14) consecutive calendar day from the scheduled start date of the first module (for re-entry students, it is the first module in which the student is enrolled upon returning to school), not including school-scheduled holidays and school-scheduled breaks (winter, spring, and summer breaks only) based on the following criteria:

- 1. Violation of the Student Code of Conduct.
- 2. Unable to obtain proof of high school graduation or equivalent.
- 3. Incomplete arrangements to fulfill financial obligations.

All new students whose Last Day of Attendance (LDA) falls on or before midnight of the fourteenth (14) consecutive calendar day from the scheduled start date of the first module, not including school-scheduled breaks (winter, spring, and summer breaks only) and any holidays published in the academic calendar in the catalog, will be assigned the status "Early Withdrawal" (EW). The determination date for "EW" will fall on the 14th absence consecutive calendar day from the student's LDA not including school-scheduled breaks (winter, spring, and summer breaks only) and any school-scheduled holidays, when the "EW" status will be automatically assigned by Electronic Student Database.

Note: Cancellations and Early Withdrawals will result in all charges being reversed with the exception of the registration fee which is non-refundable. The registration fee will be returned to all students who cancel their enrollment within three (3) business days from the date the enrollment agreement was signed at the following locations: Bakersfield, Fresno, Gardena, Riverside and Sacramento. In the event where the school cancels the program, any registration fees paid by the student will be refunded.



West Covina West Covina COLLEGE 339 N. Azusa Ave., West Covina, CA 91791

(626) 927-9000 www.uei.edu

SCHOOL PERFORMANCE FACT SHEET **CALENDAR YEARS 2017 & 2018**

Criminal Justice - 36 Weeks

On-Time Completion Rates (Graduation Rates)

Includes data for the two calendar years prior to reporting.

Calendar Year	Number of Students Who Began the Program	Students Available for Graduation	Number of On- Time Graduates	On-Time Completion Rate
2017	26	26	4	15%
2018	34	34	3	8.%

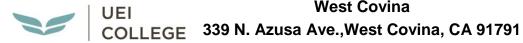
Student's Initials	:Date:	
Initial only after y	ou have had sufficient tin	ne to read and understand the information.

Students Completing Within 150% of the Published Program Length

Calendar Year	Number of Students Who Began the Program	Students Available for Graduation	150% Graduates	150% Completion Rate
2017	26	26	18	69%
2018	34	34	19	55%

Student's Initials:	_Date:
Initial only after you have ha	ad sufficient time to read and understand the information.

Published: December 1, 2019 Page 1 of 7



(626) 927-9000 www.uei.edu

Job Placement Rates (includes data for the two calendar years prior to reporting)

Calendar Year	Number of Students Who Began Program	Number of Graduates	Graduates Available for Employment	Graduates Employed in the Field	Placement Rate % Employed in the Field
2017	26	20	19	10	53%
2018	34	20	20	12	60%

You may obtain from the institution a list of the employment positions determined to be in the field for which a student received education and training. A copy of such listing is available in the school catalog posted at http://www.uei.edu/

Gainfully Employed Categories (includes data for the two calendar years prior to reporting)

Part-Time vs. Full-Time Employment

	Graduates Employed in the Field 20-29 Hours Per Week	•	Total Graduates Employed in the Field
2017	2	8	10
2018	1	11	12

Single Position vs. Concurrent Aggregated Position

	the Field in a Single		Total Graduates Employed in the Field
2017	10	0	10
2018	12	0	12

Published: December 1, 2019 Page 2 of 7



West Covina COLLEGE 339 N. Azusa Ave., West Covina, CA 91791

(626) 927-9000 www.uei.edu

Self-Employed / Freelance Positions

Calendar Year	Graduates Employed who are Self-Employed or Working Freelance	Total Graduates Employed in the Field
2017	0	10
2018	0	12

Institutional Employment

Calendar Year	Graduates Employed in the Field who are Employed by the Institution, an Employer Owned by the Institution, or an Employer who Shares Ownership with the Institution.	Total Graduates Employed in the Field
2017	0	10
2018	0	12

Student's Initial	s:Date:		
Initial only after	you have had suff	cient time to read and und	derstand the information.

Self-Employed / Freelance Positions

This program may result in freelance or self-employment.

- The work available to graduates of this program is usually for freelance or self-employment.
- This type of work may not be consistent.
- The period of employment can range from one day to weeks to several months.
- Hours worked in a day or week may be more or less than the traditional 8 hour work day or 40 hour work week.
- You can expect to spend unpaid time expanding your networks, advertising, promoting your services, or honing your skills.
- Once graduates begin to work freelance or are self-employed, they will be asked to provide documentation that they are employed as such so that they may be counted as placed for our job placement records.
- Students initialing this disclosure understand that either a majority or all of this school's graduates are employed in this manner and understand what comprises this work style.

Student's Initials:	Date:	
Only initial after y	ou have had sufficient time	to read and understand the information.



339 N. Azusa Ave., West Covina, CA 91791

(626) 927-9000 www.uei.edu

License Examination Passage Rates (includes data for the two calendar years prior to reporting)

Calendar Year	Number of Graduates in Calendar Year	Number of Graduates Taking Exam	Number Who Passed First Available Exam	Number Who Failed First Available Exam	Passage Rate
2017	20	0	0	0	0
2018	20	0	0	0	0

No state agency licensure examination is required for the employment of graduates of this program.

Salary and Wage Information (includes data for the two calendar years prior to reporting)

Annual salary and wages reported for graduates employed in the field.

Calendar Year	Graduates Available for Employment		\$10,001- \$15,000	\$15,001- \$20,000	\$20,001- \$25,000	\$25,001- \$30,000	\$30,001- \$35,000	,	, .,	\$45,001- \$50,000	\$55,000	No Salary Information Reported
2017	19	10	1	1	4	3	0	0	0	0	0	1
2018	20	12	1	0	1	2	1	0	0	0	0	7

A list of sources used to substantiate salary disclosures is available from the school. The institution verifies graduate

employment and salary information through employer verifications or student attestations. Additionally, a student may obta salary information by visiting the Bureau of Labor Statistics website at: https://www.bls.gov/
Student's Initials:Date:
Cost of Educational Program
Total charges for the program for students completing on-time in 2017: \$19,900. Total charges may be higher for students that do not complete on-time.
Total charges for the program for students completing on-time in 2018: \$19,900. Total charges may be higher for students that do not complete on-time.
Student's Initials:Date: Initial only after you have had sufficient time to read and understand the information.

Published: December 1, 2019

Page 4 of 7



West Covina 339 N. Azusa Ave., West Covina, CA 91791

(626) 927-9000 www.uei.edu

Federal Student Loan Debt

Calendar Year(s)	Most recent three year cohort default rate, as reported by the United State Department of Education. ¹	The percentage of enrolled students in 2017/2018 receiving federal student loans to pay for this program.	The percentage of graduates in 2017/2018 who took out federal student loans to pay for this program.	The average amount of federal student loan debt of 2017/2018 graduates who took out federal student loans at this institution.
2017	14.3%	92%	95%	\$8,409
2018	11.6%	91%	95%	\$8,427

the percentage of this school's students who were mo	ore than 270 days (9 months) behind on their federal student loans within is the most recent CDR reported by the U.S. Department of Education.
Student's Initials:Date: Initial only after you have had sufficient time to	read and understand the information.
	Postsecondary Education. Regardless of any information you may have ng salaries, or license exam passage rates, this fact sheet contains the
	ct sheet that have not been satisfactorily answered by the institution may ary Education at 2535 Capitol Oaks Drive, Suite 400, Sacramento, CA er (888) 370-7589 or by fax (916) 263-1897.
Student Name - Print	_
Student Signature	Date
School Official	Date

Published: December 1, 2019 Page 5 of 7



West Covina 339 N. Azusa Ave., West Covina, CA 91791

(626) 927-9000 www.uei.edu

Definitions

- "Number of Students Who Began the Program" means the number of students who began a program who were scheduled to complete the program within 100% of the published program length within the reporting calendar year and excludes all students who cancelled during the cancellation period.
- "Students Available for Graduation" is the number of students who began the program minus the number of students who have died, been incarcerated, or been called to active military duty.
- "Number of On-time Graduates" is the number of students who completed the program within 100% of the published program length within the reporting calendar year.
- "On-time Completion Rate" is the number of on-time graduates divided by the number of students available for graduation.
- "150% Graduates" is the number of students who completed the program within 150% of the program length (includes on-time graduates).
- "150% Completion Rate" is the number of students who completed the program in the reported calendar year within 150% of the published program length, including on-time graduates, divided by the number of students available for graduation.
- "Graduates Available for Employment" means the number of graduates minus the number of graduates unavailable for employment.
- "Graduates Unavailable for Employment" means the graduates who, after graduation, die, become incarcerated, are
 called to active military duty, are international students that leave the United States or do not have a visa allowing
 employment in the United States, or are continuing their education in an accredited or bureau-approved
 postsecondary institution.
- "Graduates Employed in the Field" means graduates who beginning within six months after a student completes the
 applicable educational program are gainfully employed, whose employment has been reported, and for whom the
 institution has documented verification of employment. For occupations for which the state requires passing an
 examination, the six months period begins after the announcement of the examination results for the first examination
 available after a student completes an applicable educational program.
- "Placement Rate Employed in the Field" is calculated by dividing the number of graduates gainfully employed in the field by the number of graduates available for employment.
- "Number of Graduates Taking Exam" is the number of graduates who took the first available exam in the reported calendar year.
- "First Available Exam Date" is the date for the first available exam after a student completed a program.
- "Passage Rate" is calculated by dividing the number of graduates who passed the exam by the number of graduates who took the reported licensing exam.
- "Number Who Passed First Available Exam" is the number of graduates who took and passed the first available licensing exam after completing the program.
- "Salary" is as reported by graduate or graduate's employer.
- "No Salary Information Reported" is the number of graduates for whom, after making reasonable attempts, the school was not able to obtain salary information.

Published: December 1, 2019 Page 6 of 7



UEI West Covina COLLEGE 339 N. Azusa Ave., West Covina, CA 91791 (626) 927-9000 www.uei.edu

(020) 927-9000 <u>www.uei.edu</u>

STUDENT'S RIGHT TO CANCEL

California Education Code Section 94919 (d), provides that the student has the right to cancel and obtain a refund of charges paid (excluding the registration fee) through attendance at the first class session, or the seventh day after enrollment, whichever is later. In accordance with California Education Code Section 94919(d), the institution's policy is that all new and re-entry students have the right to cancel the enrollment agreement until midnight of the seventh (7) day from the scheduled start date of the first module not including holidays (but does include weekends and in-service days).

In accordance with California Education Code Section 94919(b), Students shall notify the school in writing of the cancellation of their enrollment agreement ("Notice of Cancellation"). If the Notice of Cancellation is received by mail, it is effective when deposited in the mail properly addressed with postage prepaid. A student may cancel the enrollment agreement in the event the school cancels the program. All monies paid (with the exception of the registration Fee), will be returned to the student within thirty (30) days after either the school receives the applicant's Notice of Cancellation; or if the school cancels this agreement as described below.

A cancellation determination will be made by the institution for new and re-entry students on or before midnight of the fourteenth (14) consecutive calendar day from the scheduled start date of the first module (for re-entry students, it is the first module in which the student is enrolled upon returning to school), not including school-scheduled holidays and school-scheduled breaks (winter, spring, and summer breaks only) based on the following criteria:

- 1. Violation of the Student Code of Conduct.
- 2. Unable to obtain proof of high school graduation or equivalent.
- 3. Incomplete arrangements to fulfill financial obligations.

All new students whose Last Day of Attendance (LDA) falls on or before midnight of the fourteenth (14) consecutive calendar day from the scheduled start date of the first module, not including school-scheduled breaks (winter, spring, and summer breaks only) and any holidays published in the academic calendar in the catalog, will be assigned the status "Early Withdrawal" (EW). The determination date for "EW" will fall on the 14th absence consecutive calendar day from the student's LDA not including school-scheduled breaks (winter, spring, and summer breaks only) and any school-scheduled holidays, when the "EW" status will be automatically assigned by Electronic Student Database.

Note: Cancellations and Early Withdrawals will result in all charges being reversed with the exception of the registration fee which is non-refundable. The registration fee will be returned to all students who cancel their enrollment within three (3) business days from the date the enrollment agreement was signed at the following locations: Bakersfield, Fresno, Gardena, Riverside and Sacramento. In the event where the school cancels the program, any registration fees paid by the student will be refunded.



West Covina West Covina COLLEGE 339 N. Azusa Ave., West Covina, CA 91791

(626) 927-9000 www.uei.edu

SCHOOL PERFORMANCE FACT SHEET **CALENDAR YEARS 2017 & 2018**

Dental Assistant - 34 Weeks

On-Time Completion Rates (Graduation Rates)

Includes data for the two calendar years prior to reporting.

Calendar Year	Number of Students Who Began the Program	Students Available for Graduation	Number of On- Time Graduates	On-Time Completion Rate
2017	71	71	18	25%
2018	76	76	34	44%

Student's Initials	:Date:		
Initial only after y	ou have had suffic	ient time to read and understand the info	ormation.

Students Completing Within 150% of the Published Program Length

Calendar Year	Number of Students Who Began the Program	Students Available for Graduation	150% Graduates	150% Completion Rate
2017	71	71	57	80%
2018	76	76	60	78%

Student's Initials:	Date:
Initial only after you have ha	ad sufficient time to read and understand the information.

Published: December 1, 2019 Page 1 of 7



COLLEGE 339 N. Azusa Ave., West Covina, CA 91791

(626) 927-9000 <u>www.uei.edu</u>

Job Placement Rates (includes data for the two calendar years prior to reporting)

Calendar Year	Number of Students Who Began Program	Number of Graduates	Graduates Available for Employment	Graduates Employed in the Field	Placement Rate % Employed in the Field
2017	71	58	58	39	67%
2018	76	61	61	40	65%

You may obtain from the institution a list of the employment positions determined to be in the field for which a student received education and training. A copy of such listing is available in the school catalog posted at http://www.uei.edu/

Gainfully Employed Categories (includes data for the two calendar years prior to reporting)

Part-Time vs. Full-Time Employment

	Graduates Employed in the Field 20-29 Hours Per Week	•	Total Graduates Employed in the Field
2017	12	27	39
2018	9	31	40

Single Position vs. Concurrent Aggregated Position

	the Field in a Single		Total Graduates Employed in the Field
2017	39	0	39
2018	40	0	40

Published: December 1, 2019

Page 2 of 7



West Covina COLLEGE 339 N. Azusa Ave., West Covina, CA 91791

(626) 927-9000 www.uei.edu

Self-Employed / Freelance Positions

Calendar Year	Graduates Employed who are Self-Employed or Working Freelance	Total Graduates Employed in the Field
2017	0	39
2018	0	40

Institutional Employment

Calendar Year	Graduates Employed in the Field who are Employed by the Institution, an Employer Owned by the Institution, or an Employer who Shares Ownership with the Institution.	Total Graduates Employed in the Field
2017	0	39
2018	0	40

Student's Initials:	Date:			
Initial only after yo	ou have had sufficient	time to read and	l understand	the information.

Self-Employed / Freelance Positions

This program may result in freelance or self-employment.

- The work available to graduates of this program is usually for freelance or self-employment.
- This type of work may not be consistent.
- The period of employment can range from one day to weeks to several months.
- Hours worked in a day or week may be more or less than the traditional 8 hour work day or 40 hour work week.
- You can expect to spend unpaid time expanding your networks, advertising, promoting your services, or honing your skills.
- Once graduates begin to work freelance or are self-employed, they will be asked to provide documentation that they are employed as such so that they may be counted as placed for our job placement records.
- Students initialing this disclosure understand that either a majority or all of this school's graduates are employed in this manner and understand what comprises this work style.

Student's Initials:	Date:			
Only initial after y	ou have had sufficient	time to read and	understand	the information



West Covina 339 N. Azusa Ave., West Covina, CA 91791

(626) 927-9000 www.uei.edu

License Examination Passage Rates (includes data for the two calendar years prior to reporting)

Calendar Year	Number of Graduates in Calendar Year	Number of Graduates Taking Exam	Number Who Passed First Available Exam	Number Who Failed First Available Exam	Passage Rate
2017	58	0	0	0	0
2018	61	0	0	0	0

No state agency licensure examination is required for the employment of graduates of this program.

Salary and Wage Information (includes data for the two calendar years prior to reporting)

Annual salary and wages reported for graduates employed in the field.

Calendar Year	Graduates Available for Employment	Graduates Employed in Field		\$15,001- \$20,000	\$20,001- \$25,000		,	\$35,001- \$40,000		\$45,001- \$50,000	\$50,001- \$55,000	No Salary Information Reported
2017	58	39	7	4	22	3	1	0	0	0	0	2
2018	61	40	2	3	16	5	1	0	0	0	0	13

A list of sources used to substantiate salary disclosures is available from the school. The institution verifies graduate

Published: December 1, 2019

Page 4 of 7



West Covina 339 N. Azusa Ave., West Covina, CA 91791

(626) 927-9000 www.uei.edu

Federal Student Loan Debt

Calendar Year(s)	Most recent three year cohort default rate, as reported by the United State Department of Education. ¹	The percentage of enrolled students in 2017/2018 receiving federal student loans to pay for this program.	The percentage of graduates in 2017/2018 who took out federal student loans to pay for this program.	The average amount of federal student loan debt of 2017/2018 graduates who took out federal student loans at this institution.
2017	14.3%	96%	93%	\$8,409
2018	11.6%	97%	97%	\$8,427

the percentage of this school's students who were m	ore than 270 days (9 months) behind on their federal student loans within is the most recent CDR reported by the U.S. Department of Education.
Student's Initials:Date: Initial only after you have had sufficient time to	read and understand the information.
	Postsecondary Education. Regardless of any information you may have ing salaries, or license exam passage rates, this fact sheet contains the
, ,	ary Education at 2535 Capitol Oaks Drive, Suite 400, Sacramento, CAper (888) 370-7589 or by fax (916) 263-1897.
Student Name - Print	_
Student Signature	Date
School Official	Date

Published: December 1, 2019 Page 5 of 7



West Covina 339 N. Azusa Ave., West Covina, CA 91791

(626) 927-9000 www.uei.edu

Definitions

- "Number of Students Who Began the Program" means the number of students who began a program who were scheduled to complete the program within 100% of the published program length within the reporting calendar year and excludes all students who cancelled during the cancellation period.
- "Students Available for Graduation" is the number of students who began the program minus the number of students who have died, been incarcerated, or been called to active military duty.
- "Number of On-time Graduates" is the number of students who completed the program within 100% of the published program length within the reporting calendar year.
- "On-time Completion Rate" is the number of on-time graduates divided by the number of students available for graduation.
- "150% Graduates" is the number of students who completed the program within 150% of the program length (includes on-time graduates).
- "150% Completion Rate" is the number of students who completed the program in the reported calendar year within 150% of the published program length, including on-time graduates, divided by the number of students available for graduation.
- "Graduates Available for Employment" means the number of graduates minus the number of graduates unavailable for employment.
- "Graduates Unavailable for Employment" means the graduates who, after graduation, die, become incarcerated, are
 called to active military duty, are international students that leave the United States or do not have a visa allowing
 employment in the United States, or are continuing their education in an accredited or bureau-approved
 postsecondary institution.
- "Graduates Employed in the Field" means graduates who beginning within six months after a student completes the
 applicable educational program are gainfully employed, whose employment has been reported, and for whom the
 institution has documented verification of employment. For occupations for which the state requires passing an
 examination, the six months period begins after the announcement of the examination results for the first examination
 available after a student completes an applicable educational program.
- "Placement Rate Employed in the Field" is calculated by dividing the number of graduates gainfully employed in the field by the number of graduates available for employment.
- "Number of Graduates Taking Exam" is the number of graduates who took the first available exam in the reported calendar year.
- "First Available Exam Date" is the date for the first available exam after a student completed a program.
- "Passage Rate" is calculated by dividing the number of graduates who passed the exam by the number of graduates who took the reported licensing exam.
- "Number Who Passed First Available Exam" is the number of graduates who took and passed the first available licensing exam after completing the program.
- "Salary" is as reported by graduate or graduate's employer.
- "No Salary Information Reported" is the number of graduates for whom, after making reasonable attempts, the school was not able to obtain salary information.

Published: December 1, 2019 Page 6 of 7



UEI West Covina COLLEGE 339 N. Azusa Ave., West Covina, CA 91791 (626) 927-9000 www.uei.edu

(020) 927-9000 <u>www.uei.edu</u>

STUDENT'S RIGHT TO CANCEL

California Education Code Section 94919 (d), provides that the student has the right to cancel and obtain a refund of charges paid (excluding the registration fee) through attendance at the first class session, or the seventh day after enrollment, whichever is later. In accordance with California Education Code Section 94919(d), the institution's policy is that all new and re-entry students have the right to cancel the enrollment agreement until midnight of the seventh (7) day from the scheduled start date of the first module not including holidays (but does include weekends and in-service days).

In accordance with California Education Code Section 94919(b), Students shall notify the school in writing of the cancellation of their enrollment agreement ("Notice of Cancellation"). If the Notice of Cancellation is received by mail, it is effective when deposited in the mail properly addressed with postage prepaid. A student may cancel the enrollment agreement in the event the school cancels the program. All monies paid (with the exception of the registration Fee), will be returned to the student within thirty (30) days after either the school receives the applicant's Notice of Cancellation; or if the school cancels this agreement as described below.

A cancellation determination will be made by the institution for new and re-entry students on or before midnight of the fourteenth (14) consecutive calendar day from the scheduled start date of the first module (for re-entry students, it is the first module in which the student is enrolled upon returning to school), not including school-scheduled holidays and school-scheduled breaks (winter, spring, and summer breaks only) based on the following criteria:

- 1. Violation of the Student Code of Conduct.
- 2. Unable to obtain proof of high school graduation or equivalent.
- 3. Incomplete arrangements to fulfill financial obligations.

All new students whose Last Day of Attendance (LDA) falls on or before midnight of the fourteenth (14) consecutive calendar day from the scheduled start date of the first module, not including school-scheduled breaks (winter, spring, and summer breaks only) and any holidays published in the academic calendar in the catalog, will be assigned the status "Early Withdrawal" (EW). The determination date for "EW" will fall on the 14th absence consecutive calendar day from the student's LDA not including school-scheduled breaks (winter, spring, and summer breaks only) and any school-scheduled holidays, when the "EW" status will be automatically assigned by Electronic Student Database.

Note: Cancellations and Early Withdrawals will result in all charges being reversed with the exception of the registration fee which is non-refundable. The registration fee will be returned to all students who cancel their enrollment within three (3) business days from the date the enrollment agreement was signed at the following locations: Bakersfield, Fresno, Gardena, Riverside and Sacramento. In the event where the school cancels the program, any registration fees paid by the student will be refunded.



West Covina 339 N. Azusa Avenue, West Covina, CA 91791 Phone: (626) 927-9000 www.uei.edu

SCHOOL PERFORMANCE FACT SHEET CALENDAR YEARS 2017 & 2018

Electrician Technician - 36 Weeks

On-Time Completion Rates (Graduation Rates)

Includes data for the two calendar years prior to reporting.

Calendar Year	Number of Students Who Began the Program	Students Available for Graduation	Number of On- Time Graduates	On-Time Completion Rate
2017	0*	0*	0*	0*
2018	0*	0*	0*	0*

Student's Initials	:Date:		
Initial only after y	ou have had sufficient	time to read and understand	d the information.

Students Completing Within 150% of the Published Program Length

Calendar Year	Number of Students Who Began the Program	Students Available for Graduation	150% Graduates	150% Completion Rate
2017	0*	0*	0*	0*
2018	0*	0*	0*	0*

Student's Initials	:Date: _			
Initial only after y	ou have had suffi	cient time to read a	nd understand	the information.

Published: December 1, 2019 Page 1 of 8



West Covina 339 N. Azusa Avenue, West Covina, CA 91791 Phone: (626) 927-9000 www.uei.edu

Job Placement Rates (includes data for the two calendar years prior to reporting)

Calendar Year	Number of Students Who Began Program	Number of Graduates	Graduates Available for Employment	Graduates Employed in the Field	Placement Rate % Employed in the Field
2017	0*	0*	0*	0*	0*
2018	0*	0*	0*	0*	0*

You may obtain from the institution a list of the employment positions determined to be in the field for which a student received education and training. A copy of such listing is available in the school catalog posted at http://www.uei.edu/

Gainfully Employed Categories (includes data for the two calendar years prior to reporting)

Part-Time vs. Full-Time Employment

	Graduates Employed in the Field 20-29 Hours Per Week	• •	Total Graduates Employed in the Field
2017	0*	0*	0*
2018	0*	0*	0*

Single Position vs. Concurrent Aggregated Position

Calen	dar Year	the Field in a Single	· ·	Total Graduates Employed in the Field
2	.017	0*	0*	0*
2	.018	0*	0*	0*

Published: December 1, 2019 Page 2 of 8



West Covina 339 N. Azusa Avenue, West Covina, CA 91791

Phone: (626) 927-9000 www.uei.edu

Self-Employed / Freelance Positions

Calendar Year	Graduates Employed who are Self-Employed or Working Freelance	Total Graduates Employed in the Field
2017	0*	0*
2018	0*	0*

Institutional Employment

Calendar Year	Graduates Employed in the Field who are Employed by the Institution, an Employer Owned by the Institution, or an Employer who Shares Ownership with the Institution.	Total Graduates Employed in the Field
2017	0*	0*
2018	0*	0*

Student's	Initials	:Date: _			
Initial only	after y	ou have had suffi	cient time to read and	d understand	the information.

Self-Employed / Freelance Positions

This program may result in freelance or self-employment.

- The work available to graduates of this program is usually for freelance or self-employment.
- This type of work may not be consistent.
- The period of employment can range from one day to weeks to several months.
- Hours worked in a day or week may be more or less than the traditional 8 hour work day or 40 hour work week.
- You can expect to spend unpaid time expanding your networks, advertising, promoting your services, or honing your skills.
- Once graduates begin to work freelance or are self-employed, they will be asked to provide documentation that they are employed as such so that they may be counted as placed for our job placement records.
- Students initialing this disclosure understand that either a majority or all of this school's graduates are employed in this manner and understand what comprises this work style.

Student's Initials:	Date:	
Only initial after y	ou have had sufficient time to	read and understand the information.



Phone: (626) 927-9000 www.uei.edu

License Examination Passage Rates

Calendar Year	Number of Graduates in Calendar Year	Number of Graduates Taking Exam	Number Who Passed First Available Exam	Number Who Failed First Available Exam	Passage Rate
2017	0*	0	0	0	0
2018	0*	0	0	0	0

No state agency licensure examination is required for the employment of graduates of this program.

Salary and Wage Information (includes data for the two calendar years prior to reporting)

Annual salary and wages reported for graduates employed in the field.

Calendar Year	Graduates Available for Employment	Graduates Employed in Field	\$10,001- \$15,000	\$15,001- \$20,000	\$20,001- \$25,000	\$25,001- \$30,000	\$30,001- \$35,000	\$35,001- \$40,000	. ,	\$45,001- \$50,000	\$55,000	No Salary Information Reported
2017	0*	0*	0*	0*	0*	0*	0*	0*	0*	0*	0*	0*
2018	0*	0*	0*	0*	0*	0*	0*	0*	0*	0*	0*	0*

A list of sources used to substantiate salary disclosures is available from the school. The institution verifies graduate

employment and salary information through employer verifications or student attestations. Additionally, a student may obtain salary information by visiting the Bureau of Labor Statistics website at: https://www.bls.gov/
Student's Initials:Date: Initial only after you have had sufficient time to read and understand the information.
Cost of Educational Program
Total charges for the program for students completing on-time in 2017: \$0. Total charges may be higher for students that do not complete on-time.
Total charges for the program for students completing on-time in 2018: \$19.900. Total charges may be higher for students that do not complete on-time.
Student's Initials:Date: Initial only after you have had sufficient time to read and understand the information.

Published: December 1, 2019 Page 4 of 8



Phone: (626) 927-9000 <u>www.uei.edu</u>

Federal Student Loan Debt

Calendar Year(s)	Most recent three year cohort default rate, as reported by the United State Department of Education. ¹	The percentage of enrolled students in 2017/2018 receiving federal student loans to pay for this program.	The percentage of graduates in 2017/2018 who took out federal student loans to pay for this program.	The average amount of federal student loan debt of 2017/2018 graduates who took out federal student loans at this institution.
2017	14.3%	0%	0%	\$8,409
2018	11.6%	0%	0%	\$8,427

the percentage of this school's students who were mo	rederal student loans is called the Conort Default Rate (CDR). It shows ore than 270 days (9 months) behind on their federal student loans within is the most recent CDR reported by the U.S. Department of Education.
Student's Initials:Date: Initial only after you have had sufficient time to	read and understand the information.
	Postsecondary Education. Regardless of any information you may have ng salaries, or license exam passage rates, this fact sheet contains the
	ct sheet that have not been satisfactorily answered by the institution may ary Education at 2535 Capitol Oaks Drive, Suite 400, Sacramento, CA er (888) 370-7589 or by fax (916) 263-1897.
Student Name - Print	_
Student Signature	Date
School Official	Date



Phone: (626) 927-9000 www.uei.edu

* = This program is new. Therefore, the number of students who graduate, the number of students who are placed, or the starting salary you can earn after finishing the educational program are unknown at this time. Information regarding general salary and placement statistics may be available from government sources or from the institution, but is not equivalent to actual performance data. This program was approved by the Bureau on 08/12/2019. As of 12/01/2022, two full years of data for this program will be available.

Definitions

- "Number of Students Who Began the Program" means the number of students who began a program who were scheduled to complete the program within 100% of the published program length within the reporting calendar year and excludes all students who cancelled during the cancellation period.
- "Students Available for Graduation" is the number of students who began the program minus the number of students who have died, been incarcerated, or been called to active military duty.
- "Number of On-time Graduates" is the number of students who completed the program within 100% of the published program length within the reporting calendar year.
- "On-time Completion Rate" is the number of on-time graduates divided by the number of students available for graduation.
- "150% Graduates" is the number of students who completed the program within 150% of the program length (includes on-time graduates).
- "150% Completion Rate" is the number of students who completed the program in the reported calendar year within 150% of the published program length, including on-time graduates, divided by the number of students available for graduation.
- "Graduates Available for Employment" means the number of graduates minus the number of graduates unavailable for employment.
- "Graduates Unavailable for Employment" means the graduates who, after graduation, die, become incarcerated, are called to active military duty, are international students that leave the United States or do not have a visa allowing employment in the United States, or are continuing their education in an accredited or bureau-approved postsecondary institution.
- "Graduates Employed in the Field" means graduates who beginning within six months after a student completes the applicable educational program are gainfully employed, whose employment has been reported, and for whom the institution has documented verification of employment. For occupations for which the state requires passing an examination, the six months period begins after the announcement of the examination results for the first examination available after a student completes an applicable educational program.
- "Placement Rate Employed in the Field" is calculated by dividing the number of graduates gainfully employed in the field by the number of graduates available for employment.
- "Number of Graduates Taking Exam" is the number of graduates who took the first available exam in the reported calendar year.
- "First Available Exam Date" is the date for the first available exam after a student completed a program.
- "Passage Rate" is calculated by dividing the number of graduates who passed the exam by the number of graduates who took the reported licensing exam.
- "Number Who Passed First Available Exam" is the number of graduates who took and passed the first available

Published: December 1, 2019 Page 6 of 8



Phone: (626) 927-9000 www.uei.edu

licensing exam after completing the program.

- "Salary" is as reported by graduate or graduate's employer.
- "No Salary Information Reported" is the number of graduates for whom, after making reasonable attempts, the school was not able to obtain salary information.

Published: December 1, 2019

Page 7 of 8



Phone: (626) 927-9000 www.uei.edu

STUDENT'S RIGHT TO CANCEL

California Education Code Section 94919 (d), provides that the student has the right to cancel and obtain a refund of charges paid (excluding the registration fee) through attendance at the first class session, or the seventh day after enrollment, whichever is later. In accordance with California Education Code Section 94919(d), the institution's policy is that all new and re-entry students have the right to cancel the enrollment agreement until midnight of the seventh (7) day from the scheduled start date of the first module not including holidays (but does include weekends and in-service days).

In accordance with California Education Code Section 94919(b), Students shall notify the school in writing of the cancellation of their enrollment agreement ("Notice of Cancellation"). If the Notice of Cancellation is received by mail, it is effective when deposited in the mail properly addressed with postage prepaid. A student may cancel the enrollment agreement in the event the school cancels the program. All monies paid (with the exception of the registration Fee), will be returned to the student within thirty (30) days after either the school receives the applicant's Notice of Cancellation; or if the school cancels this agreement as described below.

A cancellation determination will be made by the institution for new and re-entry students on or before midnight of the fourteenth (14) consecutive calendar day from the scheduled start date of the first module (for re-entry students, it is the first module in which the student is enrolled upon returning to school), not including school-scheduled holidays and schoolscheduled breaks (winter, spring, and summer breaks only) based on the following criteria:

- Violation of the Student Code of Conduct.
- 2. Unable to obtain proof of high school graduation or equivalent.
- 3. Incomplete arrangements to fulfill financial obligations.

All new students whose Last Day of Attendance (LDA) falls on or before midnight of the fourteenth (14) consecutive calendar day from the scheduled start date of the first module, not including school-scheduled breaks (winter, spring, and summer breaks only) and any holidays published in the academic calendar in the catalog, will be assigned the status "Early Withdrawal" (EW). The determination date for "EW" will fall on the 14th absence consecutive calendar day from the student's LDA not including school-scheduled breaks (winter, spring, and summer breaks only) and any school-scheduled holidays, when the "EW" status will be automatically assigned by Electronic Student Database.

Note: Cancellations and Early Withdrawals will result in all charges being reversed with the exception of the registration fee which is non-refundable. The registration fee will be returned to all students who cancel their enrollment within three (3) business days from the date the enrollment agreement was signed at the following locations: Bakersfield, Fresno, Gardena, Riverside and Sacramento. In the event where the school cancels the program, any registration fees paid by the student will be refunded.

Published: December 1, 2019

Page 8 of 8



West Covina West Covina COLLEGE 339 N. Azusa Ave., West Covina, CA 91791

(626) 927-9000 www.uei.edu

SCHOOL PERFORMANCE FACT SHEET **CALENDAR YEARS 2017 & 2018**

Heating Ventilation and Air Conditioning - 36 Weeks

On-Time Completion Rates (Graduation Rates)

Includes data for the two calendar years prior to reporting.

Calendar Year	Number of Students Who Began the Program	Students Available for Graduation	Number of On- Time Graduates	On-Time Completion Rate
2017	1	1	0	0%
2018	23	23	14	60%

Student's Initials	:Date:	
Initial only after y	ou have had suffic	ient time to read and understand the information.

Students Completing Within 150% of the Published Program Length

Calendar Year	Number of Students Who Began the Program	Students Available for Graduation	150% Graduates	150% Completion Rate
2017	1	1	1	10%
2018	23	23	17	73%

Student's Initials:	_Date:
Initial only after you have h	ad sufficient time to read and understand the information.

Published: December 1, 2019 Page 1 of 7



West Covina

COLLEGE 339 N. Azusa Ave., West Covina, CA 91791

(626) 927-9000 www.uei.edu

Job Placement Rates (includes data for the two calendar years prior to reporting)

Calendar Year	Number of Students Who Began Program	Number of Graduates	Graduates Available for Employment	Graduates Employed in the Field	Placement Rate % Employed in the Field
2017	1	1	1	0	0%
2018	23	18	18	9	50%

You may obtain from the institution a list of the employment positions determined to be in the field for which a student received education and training. A copy of such listing is available in the school catalog posted at http://www.uei.edu/

Gainfully Employed Categories (includes data for the two calendar years prior to reporting)

Part-Time vs. Full-Time Employment

	Graduates Employed in the Field 20-29 Hours Per Week		Total Graduates Employed in the Field
2017	0	0	0
2018	1	8	9

Single Position vs. Concurrent Aggregated Position

	the Field in a Single	· •	Total Graduates Employed in the Field
2017	0	0	0
2018	9	0	9

Published: December 1, 2019

Page 2 of 7



West Covina COLLEGE 339 N. Azusa Ave., West Covina, CA 91791

(626) 927-9000 www.uei.edu

Self-Employed / Freelance Positions

Calendar Year	Graduates Employed who are Self-Employed or Working Freelance	Total Graduates Employed in the Field
2017	0	0
2018	0	9

Institutional Employment

Calendar Year	Graduates Employed in the Field who are Employed by the Institution, an Employer Owned by the Institution, or an Employer who Shares Ownership with the Institution.	Total Graduates Employed in the Field
2017	0	0
2018	0	9

Student's Initials:	Date:			
Initial only after yo	ou have had sufficient t	ime to read and	understand t	the information.

Self-Employed / Freelance Positions

This program may result in freelance or self-employment.

- The work available to graduates of this program is usually for freelance or self-employment.
- This type of work may not be consistent.
- The period of employment can range from one day to weeks to several months.
- Hours worked in a day or week may be more or less than the traditional 8 hour work day or 40 hour work week.
- You can expect to spend unpaid time expanding your networks, advertising, promoting your services, or honing your skills.
- Once graduates begin to work freelance or are self-employed, they will be asked to provide documentation that they are employed as such so that they may be counted as placed for our job placement records.
- Students initialing this disclosure understand that either a majority or all of this school's graduates are employed in this manner and understand what comprises this work style.

Student's Initials:	Date:			
Only initial after y	ou have had suffic	ient time to read and	d understand th	e information

Published: December 1, 2019

Page 3 of 7



West Covina

339 N. Azusa Ave., West Covina, CA 91791

(626) 927-9000 <u>www.uei.edu</u>

License Examination Passage Rates (includes data for the two calendar years prior to reporting)

Calendar Year	Number of Graduates in Calendar Year	Number of Graduates Taking Exam	Number Who Passed First Available Exam	Number Who Failed First Available Exam	Passage Rate
2017	1	0	0	0	0
2018	18	0	0	0	0

No state agency licensure examination is required for the employment of graduates of this program.

Salary and Wage Information (includes data for the two calendar years prior to reporting)

Annual salary and wages reported for graduates employed in the field.

Calendar Year	Graduates Available for Employment	Graduates Employed in Field	\$10,001- \$15,000	\$15,001- \$20,000	\$20,001- \$25,000	\$25,001- \$30,000	\$30,001- \$35,000	\$35,001- \$40,000	\$40,001- \$45,000	\$45,001- \$50,000	\$50,001- \$55,000	No Salary Information Reported
2017	1	0	0	0	0	0	0	0	0	0	0	0
2018	18	9	0	1	0	3	3	1	1	0	0	0

A list of sources used to substantiate salary disclosures is available from the school. The institution verifies graduate

employment and salary information through employer verifications or student attestations. Additionally, a student may obtain salary information by visiting the Bureau of Labor Statistics website at: https://www.bls.gov/
Student's Initials:Date: Initial only after you have had sufficient time to read and understand the information.
Cost of Educational Program
Total charges for the program for students completing on-time in 2017: \$19,900. Total charges may be higher for students that do not complete on-time.
Total charges for the program for students completing on-time in 2018: \$19,900. Total charges may be higher for students that do not complete on-time.
Student's Initials:Date: Initial only after you have had sufficient time to read and understand the information.

Published: December 1, 2019 Page 4 of 7



(626) 927-9000 www.uei.edu

Federal Student Loan Debt

Calendar Year(s)	Most recent three year cohort default rate, as reported by the United State Department of Education. ¹	The percentage of enrolled students in 2017/2018 receiving federal student loans to pay for this program.	The percentage of graduates in 2017/2018 who took out federal student loans to pay for this program.	The average amount of federal student loan debt of 2017/2018 graduates who took out federal student loans at this institution.
2017	14.3%	100%	98%	\$8,409
2018	11.6%	100%	100%	\$8,427

the percentage of this school's students who were mo	ore than 270 days (9 months) behind on their federal student loans within is the most recent CDR reported by the U.S. Department of Education.
Student's Initials:Date: Initial only after you have had sufficient time to	read and understand the information.
	Postsecondary Education. Regardless of any information you may have ng salaries, or license exam passage rates, this fact sheet contains the
• • • • • • • • • • • • • • • • • • • •	ct sheet that have not been satisfactorily answered by the institution may ry Education at 2535 Capitol Oaks Drive, Suite 400, Sacramento, CA er (888) 370-7589 or by fax (916) 263-1897.
Student Name - Print	_
Student Signature	Date
School Official	Date

Published: December 1, 2019 Page 5 of 7



(626) 927-9000 www.uei.edu

Definitions

- "Number of Students Who Began the Program" means the number of students who began a program who were scheduled to complete the program within 100% of the published program length within the reporting calendar year and excludes all students who cancelled during the cancellation period.
- "Students Available for Graduation" is the number of students who began the program minus the number of students who have died, been incarcerated, or been called to active military duty.
- "Number of On-time Graduates" is the number of students who completed the program within 100% of the published program length within the reporting calendar year.
- "On-time Completion Rate" is the number of on-time graduates divided by the number of students available for graduation.
- "150% Graduates" is the number of students who completed the program within 150% of the program length (includes on-time graduates).
- "150% Completion Rate" is the number of students who completed the program in the reported calendar year within 150% of the published program length, including on-time graduates, divided by the number of students available for graduation.
- "Graduates Available for Employment" means the number of graduates minus the number of graduates unavailable for employment.
- "Graduates Unavailable for Employment" means the graduates who, after graduation, die, become incarcerated, are
 called to active military duty, are international students that leave the United States or do not have a visa allowing
 employment in the United States, or are continuing their education in an accredited or bureau-approved
 postsecondary institution.
- "Graduates Employed in the Field" means graduates who beginning within six months after a student completes the
 applicable educational program are gainfully employed, whose employment has been reported, and for whom the
 institution has documented verification of employment. For occupations for which the state requires passing an
 examination, the six months period begins after the announcement of the examination results for the first examination
 available after a student completes an applicable educational program.
- "Placement Rate Employed in the Field" is calculated by dividing the number of graduates gainfully employed in the field by the number of graduates available for employment.
- "Number of Graduates Taking Exam" is the number of graduates who took the first available exam in the reported calendar year.
- "First Available Exam Date" is the date for the first available exam after a student completed a program.
- "Passage Rate" is calculated by dividing the number of graduates who passed the exam by the number of graduates who took the reported licensing exam.
- "Number Who Passed First Available Exam" is the number of graduates who took and passed the first available licensing exam after completing the program.
- "Salary" is as reported by graduate or graduate's employer.
- "No Salary Information Reported" is the number of graduates for whom, after making reasonable attempts, the school was not able to obtain salary information.

Published: December 1, 2019 Page 6 of 7



UEI West Covina COLLEGE 339 N. Azusa Ave., West Covina, CA 91791 (626) 927-9000 www.uei.edu

STUDENT'S RIGHT TO CANCEL

California Education Code Section 94919 (d), provides that the student has the right to cancel and obtain a refund of charges paid (excluding the registration fee) through attendance at the first class session, or the seventh day after enrollment, whichever is later. In accordance with California Education Code Section 94919(d), the institution's policy is that all new and re-entry students have the right to cancel the enrollment agreement until midnight of the seventh (7) day from the scheduled start date of the first module not including holidays (but does include weekends and in-service days).

In accordance with California Education Code Section 94919(b), Students shall notify the school in writing of the cancellation of their enrollment agreement ("Notice of Cancellation"). If the Notice of Cancellation is received by mail, it is effective when deposited in the mail properly addressed with postage prepaid. A student may cancel the enrollment agreement in the event the school cancels the program. All monies paid (with the exception of the registration Fee), will be returned to the student within thirty (30) days after either the school receives the applicant's Notice of Cancellation; or if the school cancels this agreement as described below.

A cancellation determination will be made by the institution for new and re-entry students on or before midnight of the fourteenth (14) consecutive calendar day from the scheduled start date of the first module (for re-entry students, it is the first module in which the student is enrolled upon returning to school), not including school-scheduled holidays and school-scheduled breaks (winter, spring, and summer breaks only) based on the following criteria:

- 1. Violation of the Student Code of Conduct.
- 2. Unable to obtain proof of high school graduation or equivalent.
- 3. Incomplete arrangements to fulfill financial obligations.

All new students whose Last Day of Attendance (LDA) falls on or before midnight of the fourteenth (14) consecutive calendar day from the scheduled start date of the first module, not including school-scheduled breaks (winter, spring, and summer breaks only) and any holidays published in the academic calendar in the catalog, will be assigned the status "Early Withdrawal" (EW). The determination date for "EW" will fall on the 14th absence consecutive calendar day from the student's LDA not including school-scheduled breaks (winter, spring, and summer breaks only) and any school-scheduled holidays, when the "EW" status will be automatically assigned by Electronic Student Database.

Note: Cancellations and Early Withdrawals will result in all charges being reversed with the exception of the registration fee which is non-refundable. The registration fee will be returned to all students who cancel their enrollment within three (3) business days from the date the enrollment agreement was signed at the following locations: Bakersfield, Fresno, Gardena, Riverside and Sacramento. In the event where the school cancels the program, any registration fees paid by the student will be refunded.

Published: December 1, 2019



West Covina West Covina COLLEGE 339 N. Azusa Ave., West Covina, CA 91791

(626) 927-9000 www.uei.edu

SCHOOL PERFORMANCE FACT SHEET **CALENDAR YEARS 2017 & 2018**

Medical Assistant - 36 Weeks

On-Time Completion Rates (Graduation Rates)

Includes data for the two calendar years prior to reporting.

Calendar Year	Number of Students Who Began the Program	Students Available for Graduation	Number of On- Time Graduates	On-Time Completion Rate
2017	155	155	29	18%
2018	217	217	115	52%

Student's Initials:	Date:	
Initial only after yo	ou have had sufficie	nt time to read and understand the information.

Students Completing Within 150% of the Published Program Length

Calendar Year	Number of Students Who Began the Program	Students Available for Graduation	150% Graduates	150% Completion Rate
2017	155	155	113	72%
2018	217	217	164	75%

Student's Initials:	Date:
Initial only after you have ha	ad sufficient time to read and understand the information.

Published: December 1, 2019 Page 1 of 7



West Covina

COLLEGE 339 N. Azusa Ave., West Covina, CA 91791

(626) 927-9000 <u>www.uei.edu</u>

Job Placement Rates (includes data for the two calendar years prior to reporting)

Calendar Year	Number of Students Who Began Program	Number of Graduates	Graduates Available for Employment	Graduates Employed in the Field	Placement Rate % Employed in the Field
2017	155	118	118	65	55%
2018	217	166	166	81	48%

You may obtain from the institution a list of the employment positions determined to be in the field for which a student received education and training. A copy of such listing is available in the school catalog posted at http://www.uei.edu/

Gainfully Employed Categories (includes data for the two calendar years prior to reporting)

Part-Time vs. Full-Time Employment

	Graduates Employed in the Field 20-29 Hours Per Week	•	Total Graduates Employed in the Field
2017	15	50	65
2018	6	75	81

Single Position vs. Concurrent Aggregated Position

	the Field in a Single	· •	Total Graduates Employed in the Field
2017	65	0	65
2018	81	0	81

Published: December 1, 2019

Page 2 of 7



UEI West Covina COLLEGE 339 N. Azusa Ave., West Covina, CA 91791

(626) 927-9000 www.uei.edu

<u>Self-Employed / Freelance Positions</u>

Calendar Year	Graduates Employed who are Self-Employed or Working Freelance	Total Graduates Employed in the Field
2017	0	65
2018	0	81

Institutional Employment

Calendar Year	Graduates Employed in the Field who are Employed by the Institution, an Employer Owned by the Institution, or an Employer who Shares Ownership with the Institution.	Total Graduates Employed in the Field
2017	0	65
2018	0	81

Student's Initials:	Date:			
Initial only after yo	ou have had sufficient	time to read and	l understand	the information.

Self-Employed / Freelance Positions

This program may result in freelance or self-employment.

- The work available to graduates of this program is usually for freelance or self-employment.
- This type of work may not be consistent.
- The period of employment can range from one day to weeks to several months.
- Hours worked in a day or week may be more or less than the traditional 8 hour work day or 40 hour work week.
- You can expect to spend unpaid time expanding your networks, advertising, promoting your services, or honing your skills.
- Once graduates begin to work freelance or are self-employed, they will be asked to provide documentation that they are employed as such so that they may be counted as placed for our job placement records.
- Students initialing this disclosure understand that either a majority or all of this school's graduates are employed in this manner and understand what comprises this work style.

Student's Initials:	Date:	
Only initial after you	have had sufficien	time to read and understand the information

Published: December 1, 2019 Page 3 of 7



West Covina

339 N. Azusa Ave., West Covina, CA 91791

(626) 927-9000 <u>www.uei.edu</u>

License Examination Passage Rates (includes data for the two calendar years prior to reporting)

Calendar Year	Number of Graduates in Calendar Year	Number of Graduates Taking Exam	Number Who Passed First Available Exam	Number Who Failed First Available Exam	Passage Rate
2017	118	0	0	0	0
2018	166	0	0	0	0

No state agency licensure examination is required for the employment of graduates of this program.

Salary and Wage Information (includes data for the two calendar years prior to reporting)

Annual salary and wages reported for graduates employed in the field.

Calendar Year	Graduates Available for Employment		\$10,001- \$15,000	\$15,001- \$20,000	\$20,001- \$25,000	\$25,001- \$30,000	\$30,001- \$35,000	,		\$45,001- \$50,000	\$55,000	No Salary Information Reported
2017	118	65	10	1	28	6	0	1	0	0	0	19
2018	166	81	2	2	43	6	0	0	0	0	0	28

A list of sources used to substantiate salary disclosures is available from the school. The institution verifies graduate

employment and salary information through employer verifications or student attestations. Additionally, a student may obtain salary information by visiting the Bureau of Labor Statistics website at: https://www.bls.gov/
Student's Initials:Date: Initial only after you have had sufficient time to read and understand the information.
Cost of Educational Program
Total charges for the program for students completing on-time in 2017: \$19,900. Total charges may be higher for students that do not complete on-time.
Total charges for the program for students completing on-time in 2018: \$19,900. Total charges may be higher for students that do not complete on-time.
Student's Initials:Date: Initial only after you have had sufficient time to read and understand the information.

Published: December 1, 2019

Page 4 of 7



(626) 927-9000 www.uei.edu

Federal Student Loan Debt

Calendar Year(s)	Most recent three year cohort default rate, as reported by the United State Department of Education. ¹	The percentage of enrolled students in 2017/2018 receiving federal student loans to pay for this program.	The percentage of graduates in 2017/2018 who took out federal student loans to pay for this program.	The average amount of federal student loan debt of 2017/2018 graduates who took out federal student loans at this institution.
2017	14.3%	96%	99%	\$8,409
2018	11.6%	97%	99%	\$8,427

the percentage of this school's students who were mo	ore than 270 days (9 months) behind on their federal student loans within is the most recent CDR reported by the U.S. Department of Education.
Student's Initials:Date: Initial only after you have had sufficient time to	read and understand the information.
	Postsecondary Education. Regardless of any information you may have ng salaries, or license exam passage rates, this fact sheet contains the
• • • • • • • • • • • • • • • • • • • •	ct sheet that have not been satisfactorily answered by the institution may ry Education at 2535 Capitol Oaks Drive, Suite 400, Sacramento, CA er (888) 370-7589 or by fax (916) 263-1897.
Student Name - Print	_
Student Signature	Date
School Official	Date

Published: December 1, 2019 Page 5 of 7



(626) 927-9000 www.uei.edu

Definitions

- "Number of Students Who Began the Program" means the number of students who began a program who were scheduled to complete the program within 100% of the published program length within the reporting calendar year and excludes all students who cancelled during the cancellation period.
- "Students Available for Graduation" is the number of students who began the program minus the number of students who have died, been incarcerated, or been called to active military duty.
- "Number of On-time Graduates" is the number of students who completed the program within 100% of the published program length within the reporting calendar year.
- "On-time Completion Rate" is the number of on-time graduates divided by the number of students available for graduation.
- "150% Graduates" is the number of students who completed the program within 150% of the program length (includes on-time graduates).
- "150% Completion Rate" is the number of students who completed the program in the reported calendar year within 150% of the published program length, including on-time graduates, divided by the number of students available for graduation.
- "Graduates Available for Employment" means the number of graduates minus the number of graduates unavailable for employment.
- "Graduates Unavailable for Employment" means the graduates who, after graduation, die, become incarcerated, are
 called to active military duty, are international students that leave the United States or do not have a visa allowing
 employment in the United States, or are continuing their education in an accredited or bureau-approved
 postsecondary institution.
- "Graduates Employed in the Field" means graduates who beginning within six months after a student completes the
 applicable educational program are gainfully employed, whose employment has been reported, and for whom the
 institution has documented verification of employment. For occupations for which the state requires passing an
 examination, the six months period begins after the announcement of the examination results for the first examination
 available after a student completes an applicable educational program.
- "Placement Rate Employed in the Field" is calculated by dividing the number of graduates gainfully employed in the field by the number of graduates available for employment.
- "Number of Graduates Taking Exam" is the number of graduates who took the first available exam in the reported calendar year.
- "First Available Exam Date" is the date for the first available exam after a student completed a program.
- "Passage Rate" is calculated by dividing the number of graduates who passed the exam by the number of graduates who took the reported licensing exam.
- "Number Who Passed First Available Exam" is the number of graduates who took and passed the first available licensing exam after completing the program.
- "Salary" is as reported by graduate or graduate's employer.
- "No Salary Information Reported" is the number of graduates for whom, after making reasonable attempts, the school was not able to obtain salary information.

Published: December 1, 2019 Page 6 of 7



UEI West Covina COLLEGE 339 N. Azusa Ave., West Covina, CA 91791 (626) 927-9000 www.uei.edu

(020) 927-9000 <u>www.uei.edu</u>

STUDENT'S RIGHT TO CANCEL

California Education Code Section 94919 (d), provides that the student has the right to cancel and obtain a refund of charges paid (excluding the registration fee) through attendance at the first class session, or the seventh day after enrollment, whichever is later. In accordance with California Education Code Section 94919(d), the institution's policy is that all new and re-entry students have the right to cancel the enrollment agreement until midnight of the seventh (7) day from the scheduled start date of the first module not including holidays (but does include weekends and in-service days).

In accordance with California Education Code Section 94919(b), Students shall notify the school in writing of the cancellation of their enrollment agreement ("Notice of Cancellation"). If the Notice of Cancellation is received by mail, it is effective when deposited in the mail properly addressed with postage prepaid. A student may cancel the enrollment agreement in the event the school cancels the program. All monies paid (with the exception of the registration Fee), will be returned to the student within thirty (30) days after either the school receives the applicant's Notice of Cancellation; or if the school cancels this agreement as described below.

A cancellation determination will be made by the institution for new and re-entry students on or before midnight of the fourteenth (14) consecutive calendar day from the scheduled start date of the first module (for re-entry students, it is the first module in which the student is enrolled upon returning to school), not including school-scheduled holidays and school-scheduled breaks (winter, spring, and summer breaks only) based on the following criteria:

- 1. Violation of the Student Code of Conduct.
- 2. Unable to obtain proof of high school graduation or equivalent.
- 3. Incomplete arrangements to fulfill financial obligations.

All new students whose Last Day of Attendance (LDA) falls on or before midnight of the fourteenth (14) consecutive calendar day from the scheduled start date of the first module, not including school-scheduled breaks (winter, spring, and summer breaks only) and any holidays published in the academic calendar in the catalog, will be assigned the status "Early Withdrawal" (EW). The determination date for "EW" will fall on the 14th absence consecutive calendar day from the student's LDA not including school-scheduled breaks (winter, spring, and summer breaks only) and any school-scheduled holidays, when the "EW" status will be automatically assigned by Electronic Student Database.

Note: Cancellations and Early Withdrawals will result in all charges being reversed with the exception of the registration fee which is non-refundable. The registration fee will be returned to all students who cancel their enrollment within three (3) business days from the date the enrollment agreement was signed at the following locations: Bakersfield, Fresno, Gardena, Riverside and Sacramento. In the event where the school cancels the program, any registration fees paid by the student will be refunded.

Published: December 1, 2019



West Covina West Covina COLLEGE 339 N. Azusa Ave., West Covina, CA 91791

(626) 927-9000 www.uei.edu

SCHOOL PERFORMANCE FACT SHEET **CALENDAR YEARS 2017 & 2018**

Medical Billing and Insurance Coding - 36 Weeks

On-Time Completion Rates (Graduation Rates)

Includes data for the two calendar years prior to reporting.

Calendar Year	Number of Students Who Began the Program	Students Available for Graduation	Number of On- Time Graduates	On-Time Completion Rate
2017	44	44	12	27%
2018	71	71	41	57%

Student's Initials	:Date:		
Initial only after v	ou have had sufficient tir	ne to read and understand t	he information.

Students Completing Within 150% of the Published Program Length

Calendar Year	Number of Students Who Began the Program	Students Available for Graduation	150% Graduates	150% Completion Rate
2017	44	44	33	75%
2018	71	71	55	77%

Student's Initials:	_Date:
Initial only after you have h	ad sufficient time to read and understand the information.

Published: December 1, 2019 Page 1 of 7



UEI West Covina COLLEGE 339 N. Azusa Ave., West Covina, CA 91791

(626) 927-9000 <u>www.uei.edu</u>

Job Placement Rates (includes data for the two calendar years prior to reporting)

Calendar Year	Number of Students Who Began Program	Number of Graduates	Graduates Available for Employment	Graduates Employed in the Field	Placement Rate % Employed in the Field
2017	44	35	35	24	69%
2018	71	59	59	34	57%

You may obtain from the institution a list of the employment positions determined to be in the field for which a student received education and training. A copy of such listing is available in the school catalog posted at http://www.uei.edu/

Gainfully Employed Categories (includes data for the two calendar years prior to reporting)

Part-Time vs. Full-Time Employment

	Graduates Employed in the Field 20-29 Hours Per Week	•	Total Graduates Employed in the Field
2017	2	22	24
2018	1	33	34

Single Position vs. Concurrent Aggregated Position

	the Field in a Single		Total Graduates Employed in the Field
2017	24	0	24
2018	34	0	34

Published: December 1, 2019 Page 2 of 7



West Covina COLLEGE 339 N. Azusa Ave., West Covina, CA 91791

(626) 927-9000 www.uei.edu

<u>Self-Employed / Freelance Positions</u>

Calendar Year	Graduates Employed who are Self-Employed or Working Freelance	Total Graduates Employed in the Field
2017	0	24
2018	0	34

Institutional Employment

Calendar Year	Graduates Employed in the Field who are Employed by the Institution, an Employer Owned by the Institution, or an Employer who Shares Ownership with the Institution.	Total Graduates Employed in the Field
2017	0	24
2018	0	34

Student's Initial	s:Date:		
Initial only after	you have had suff	cient time to read and und	derstand the information.

Self-Employed / Freelance Positions

This program may result in freelance or self-employment.

- The work available to graduates of this program is usually for freelance or self-employment.
- This type of work may not be consistent.
- The period of employment can range from one day to weeks to several months.
- Hours worked in a day or week may be more or less than the traditional 8 hour work day or 40 hour work week.
- You can expect to spend unpaid time expanding your networks, advertising, promoting your services, or honing your skills.
- Once graduates begin to work freelance or are self-employed, they will be asked to provide documentation that they are employed as such so that they may be counted as placed for our job placement records.
- Students initialing this disclosure understand that either a majority or all of this school's graduates are employed in this manner and understand what comprises this work style.

Student's Initials:	:Date:		
Only initial after y	ou have had sufficient tin	ne to read and understand the	e information



(626) 927-9000 www.uei.edu

License Examination Passage Rates (includes data for the two calendar years prior to reporting)

Calendar Year	Number of Graduates in Calendar Year	Number of Graduates Taking Exam	Number Who Passed First Available Exam	Number Who Failed First Available Exam	Passage Rate
2017	35	0	0	0	0
2018	59	0	0	0	0

No state agency licensure examination is required for the employment of graduates of this program.

Salary and Wage Information (includes data for the two calendar years prior to reporting)

Annual salary and wages reported for graduates employed in the field.

Calendar Year	Graduates Available for Employment	Graduates Employed in Field	\$10,001- \$15,000	\$15,001- \$20,000	\$20,001- \$25,000	, -,	,	\$35,001- \$40,000	\$40,001- \$45,000	\$45,001- \$50,000	\$55,000	No Salary Information Reported
2017	35	24	1	1	13	5	2	2	0	0	0	0
2018	59	34	1	0	21	6	5	0	0	0	0	1

A list of sources used to substantiate salary disclosures is available from the school. The institution verifies graduate

> Published: December 1, 2019 Page 4 of 7



(626) 927-9000 www.uei.edu

Federal Student Loan Debt

Calendar Year(s)	Most recent three year cohort default rate, as reported by the United State Department of Education. ¹	The percentage of enrolled students in 2017/2018 receiving federal student loans to pay for this program.	The percentage of graduates in 2017/2018 who took out federal student loans to pay for this program.	The average amount of federal student loan debt of 2017/2018 graduates who took out federal student loans at this institution.
2017	14.3%	98%	100%	\$8,409
2018	11.6%	100%	100%	\$8,427

the percentage of this school's students who were mo	ore than 270 days (9 months) behind on their federal student loans within is the most recent CDR reported by the U.S. Department of Education.
Student's Initials:Date: Initial only after you have had sufficient time to	read and understand the information.
	Postsecondary Education. Regardless of any information you may have ng salaries, or license exam passage rates, this fact sheet contains the
• • • • • • • • • • • • • • • • • • • •	ct sheet that have not been satisfactorily answered by the institution may ry Education at 2535 Capitol Oaks Drive, Suite 400, Sacramento, CA er (888) 370-7589 or by fax (916) 263-1897.
Student Name - Print	_
Student Signature	Date
School Official	Date

Published: December 1, 2019 Page 5 of 7



(626) 927-9000 www.uei.edu

Definitions

- "Number of Students Who Began the Program" means the number of students who began a program who were scheduled to complete the program within 100% of the published program length within the reporting calendar year and excludes all students who cancelled during the cancellation period.
- "Students Available for Graduation" is the number of students who began the program minus the number of students who have died, been incarcerated, or been called to active military duty.
- "Number of On-time Graduates" is the number of students who completed the program within 100% of the published program length within the reporting calendar year.
- "On-time Completion Rate" is the number of on-time graduates divided by the number of students available for graduation.
- "150% Graduates" is the number of students who completed the program within 150% of the program length (includes on-time graduates).
- "150% Completion Rate" is the number of students who completed the program in the reported calendar year within 150% of the published program length, including on-time graduates, divided by the number of students available for graduation.
- "Graduates Available for Employment" means the number of graduates minus the number of graduates unavailable for employment.
- "Graduates Unavailable for Employment" means the graduates who, after graduation, die, become incarcerated, are
 called to active military duty, are international students that leave the United States or do not have a visa allowing
 employment in the United States, or are continuing their education in an accredited or bureau-approved
 postsecondary institution.
- "Graduates Employed in the Field" means graduates who beginning within six months after a student completes the
 applicable educational program are gainfully employed, whose employment has been reported, and for whom the
 institution has documented verification of employment. For occupations for which the state requires passing an
 examination, the six months period begins after the announcement of the examination results for the first examination
 available after a student completes an applicable educational program.
- "Placement Rate Employed in the Field" is calculated by dividing the number of graduates gainfully employed in the field by the number of graduates available for employment.
- "Number of Graduates Taking Exam" is the number of graduates who took the first available exam in the reported calendar year.
- "First Available Exam Date" is the date for the first available exam after a student completed a program.
- "Passage Rate" is calculated by dividing the number of graduates who passed the exam by the number of graduates who took the reported licensing exam.
- "Number Who Passed First Available Exam" is the number of graduates who took and passed the first available licensing exam after completing the program.
- "Salary" is as reported by graduate or graduate's employer.
- "No Salary Information Reported" is the number of graduates for whom, after making reasonable attempts, the school was not able to obtain salary information.

Published: December 1, 2019 Page 6 of 7



UEI West Covina COLLEGE 339 N. Azusa Ave., West Covina, CA 91791 (626) 927-9000 www.uei.edu

(020) 927-9000 <u>www.uei.edu</u>

STUDENT'S RIGHT TO CANCEL

California Education Code Section 94919 (d), provides that the student has the right to cancel and obtain a refund of charges paid (excluding the registration fee) through attendance at the first class session, or the seventh day after enrollment, whichever is later. In accordance with California Education Code Section 94919(d), the institution's policy is that all new and re-entry students have the right to cancel the enrollment agreement until midnight of the seventh (7) day from the scheduled start date of the first module not including holidays (but does include weekends and in-service days).

In accordance with California Education Code Section 94919(b), Students shall notify the school in writing of the cancellation of their enrollment agreement ("Notice of Cancellation"). If the Notice of Cancellation is received by mail, it is effective when deposited in the mail properly addressed with postage prepaid. A student may cancel the enrollment agreement in the event the school cancels the program. All monies paid (with the exception of the registration Fee), will be returned to the student within thirty (30) days after either the school receives the applicant's Notice of Cancellation; or if the school cancels this agreement as described below.

A cancellation determination will be made by the institution for new and re-entry students on or before midnight of the fourteenth (14) consecutive calendar day from the scheduled start date of the first module (for re-entry students, it is the first module in which the student is enrolled upon returning to school), not including school-scheduled holidays and school-scheduled breaks (winter, spring, and summer breaks only) based on the following criteria:

- 1. Violation of the Student Code of Conduct.
- 2. Unable to obtain proof of high school graduation or equivalent.
- 3. Incomplete arrangements to fulfill financial obligations.

All new students whose Last Day of Attendance (LDA) falls on or before midnight of the fourteenth (14) consecutive calendar day from the scheduled start date of the first module, not including school-scheduled breaks (winter, spring, and summer breaks only) and any holidays published in the academic calendar in the catalog, will be assigned the status "Early Withdrawal" (EW). The determination date for "EW" will fall on the 14th absence consecutive calendar day from the student's LDA not including school-scheduled breaks (winter, spring, and summer breaks only) and any school-scheduled holidays, when the "EW" status will be automatically assigned by Electronic Student Database.

Note: Cancellations and Early Withdrawals will result in all charges being reversed with the exception of the registration fee which is non-refundable. The registration fee will be returned to all students who cancel their enrollment within three (3) business days from the date the enrollment agreement was signed at the following locations: Bakersfield, Fresno, Gardena, Riverside and Sacramento. In the event where the school cancels the program, any registration fees paid by the student will be refunded.

Published: December 1, 2019



West Covina West Covina COLLEGE 339 N. Azusa Ave., West Covina, CA 91791

(626) 927-9000 www.uei.edu

SCHOOL PERFORMANCE FACT SHEET **CALENDAR YEARS 2017 & 2018**

Pharmacy Technician - 36 Weeks

On-Time Completion Rates (Graduation Rates)

Includes data for the two calendar years prior to reporting.

Calendar Year	Number of Students Who Began the Program	Students Available for Graduation	Number of On- Time Graduates	On-Time Completion Rate
2017	29	29	2	6.%
2018	42	42	8	19%

Student's Initials	:Date:		
Initial only after y	ou have had suffic	ient time to read and understand the info	ormation.

Students Completing Within 150% of the Published Program Length

Calendar Year	Number of Students Who Began the Program	Students Available for Graduation	150% Graduates	150% Completion Rate
2017	29	29	26	89%
2018	42	42	34	80%

Student's Initials:	Date:
Initial only after you have ha	ad sufficient time to read and understand the information.

Published: December 1, 2019 Page 1 of 7



West Covina

COLLEGE 339 N. Azusa Ave., West Covina, CA 91791

(626) 927-9000 <u>www.uei.edu</u>

Job Placement Rates (includes data for the two calendar years prior to reporting)

Calendar Year	Number of Students Who Began Program	Number of Graduates	Graduates Available for Employment	Graduates Employed in the Field	Placement Rate % Employed in the Field
2017	29	27	27	19	70%
2018	42	34	34	21	61%

You may obtain from the institution a list of the employment positions determined to be in the field for which a student received education and training. A copy of such listing is available in the school catalog posted at http://www.uei.edu/

Gainfully Employed Categories (includes data for the two calendar years prior to reporting)

Part-Time vs. Full-Time Employment

	Graduates Employed in the Field 20-29 Hours Per Week	•	Total Graduates Employed in the Field
2017	5	14	19
2018	2	19	21

Single Position vs. Concurrent Aggregated Position

	the Field in a Single	· •	Total Graduates Employed in the Field
2017	19	0	19
2018	21	0	21

Published: December 1, 2019 Page 2 of 7



West Covina COLLEGE 339 N. Azusa Ave., West Covina, CA 91791

(626) 927-9000 www.uei.edu

<u>Self-Employed / Freelance Positions</u>

Calendar Year	Graduates Employed who are Self-Employed or Working Freelance	Total Graduates Employed in the Field
2017	0	19
2018	0	21

Institutional Employment

Calendar Year	Graduates Employed in the Field who are Employed by the Institution, an Employer Owned by the Institution, or an Employer who Shares Ownership with the Institution.	Total Graduates Employed in the Field
2017	0	19
2018	0	21

Student's Initials:	Date:		
Initial only after yo	ou have had sufficient tir	ne to read and un	nderstand the information.

Self-Employed / Freelance Positions

This program may result in freelance or self-employment.

- The work available to graduates of this program is usually for freelance or self-employment.
- This type of work may not be consistent.
- The period of employment can range from one day to weeks to several months.
- Hours worked in a day or week may be more or less than the traditional 8 hour work day or 40 hour work week.
- You can expect to spend unpaid time expanding your networks, advertising, promoting your services, or honing your skills.
- Once graduates begin to work freelance or are self-employed, they will be asked to provide documentation that they are employed as such so that they may be counted as placed for our job placement records.
- Students initialing this disclosure understand that either a majority or all of this school's graduates are employed in this manner and understand what comprises this work style.

Student's Initials:	Date:	
Only initial after ve	nu have had suff	icient time to read and understand the information

Published: December 1, 2019 Page 3 of 7



West Covina

339 N. Azusa Ave., West Covina, CA 91791

(626) 927-9000 <u>www.uei.edu</u>

License Examination Passage Rates (includes data for the two calendar years prior to reporting)

Calendar Year	Number of Graduates in Calendar Year	Number of Graduates Taking Exam	Number Who Passed First Available Exam	Number Who Failed First Available Exam	Passage Rate
2017	27	0	0	0	0
2018	34	0	0	0	0

No state agency licensure examination is required for the employment of graduates of this program.

Salary and Wage Information (includes data for the two calendar years prior to reporting)

Annual salary and wages reported for graduates employed in the field.

Calendar Year	Graduates Available for Employment	Graduates Employed in Field	\$10,001- \$15,000	\$15,001- \$20,000	\$20,001- \$25,000	\$25,001- \$30,000	\$30,001- \$35,000	,		\$45,001- \$50,000	\$55,000	No Salary Information Reported
2017	27	19	4	1	13	0	1	0	0	0	0	0
2018	34	21	2	0	13	1	1	0	0	0	0	4

A list of sources used to substantiate salary disclosures is available from the school. The institution verifies graduate

employment and salary information through employer verifications or student attestations. Additionally, a student may obtain salary information by visiting the Bureau of Labor Statistics website at: https://www.bls.gov/
Student's Initials:Date: Initial only after you have had sufficient time to read and understand the information.
Cost of Educational Program
Total charges for the program for students completing on-time in 2017: \$19,900. Total charges may be higher for students that do not complete on-time.
Total charges for the program for students completing on-time in 2018: \$19,900. Total charges may be higher for students that do not complete on-time.
Student's Initials:Date: Initial only after you have had sufficient time to read and understand the information.

Published: December 1, 2019 Page 4 of 7



(626) 927-9000 <u>www.uei.edu</u>

Federal Student Loan Debt

Calendar Year(s)	Most recent three year cohort default rate, as reported by the United State Department of Education. ¹	The percentage of enrolled students in 2017/2018 receiving federal student loans to pay for this program.	The percentage of graduates in 2017/2018 who took out federal student loans to pay for this program.	The average amount of federal student loan debt of 2017/2018 graduates who took out federal student loans at this institution.
2017	14.3%	97%	96%	\$8,409
2018	11.6%	90%	91%	\$8,427

the percentage of this school's students who were mo	pre than 270 days (9 months) behind on their federal student loans within is the most recent CDR reported by the U.S. Department of Education.
Student's Initials:Date: Initial only after you have had sufficient time to	read and understand the information.
	Postsecondary Education. Regardless of any information you may have ng salaries, or license exam passage rates, this fact sheet contains the
	ct sheet that have not been satisfactorily answered by the institution may ary Education at 2535 Capitol Oaks Drive, Suite 400, Sacramento, CA er (888) 370-7589 or by fax (916) 263-1897.
Student Name - Print	_
Student Signature	Date
School Official	Date

Published: December 1, 2019 Page 5 of 7



(626) 927-9000 www.uei.edu

Definitions

- "Number of Students Who Began the Program" means the number of students who began a program who were scheduled to complete the program within 100% of the published program length within the reporting calendar year and excludes all students who cancelled during the cancellation period.
- "Students Available for Graduation" is the number of students who began the program minus the number of students who have died, been incarcerated, or been called to active military duty.
- "Number of On-time Graduates" is the number of students who completed the program within 100% of the published program length within the reporting calendar year.
- "On-time Completion Rate" is the number of on-time graduates divided by the number of students available for graduation.
- "150% Graduates" is the number of students who completed the program within 150% of the program length (includes on-time graduates).
- "150% Completion Rate" is the number of students who completed the program in the reported calendar year within 150% of the published program length, including on-time graduates, divided by the number of students available for graduation.
- "Graduates Available for Employment" means the number of graduates minus the number of graduates unavailable for employment.
- "Graduates Unavailable for Employment" means the graduates who, after graduation, die, become incarcerated, are
 called to active military duty, are international students that leave the United States or do not have a visa allowing
 employment in the United States, or are continuing their education in an accredited or bureau-approved
 postsecondary institution.
- "Graduates Employed in the Field" means graduates who beginning within six months after a student completes the
 applicable educational program are gainfully employed, whose employment has been reported, and for whom the
 institution has documented verification of employment. For occupations for which the state requires passing an
 examination, the six months period begins after the announcement of the examination results for the first examination
 available after a student completes an applicable educational program.
- "Placement Rate Employed in the Field" is calculated by dividing the number of graduates gainfully employed in the field by the number of graduates available for employment.
- "Number of Graduates Taking Exam" is the number of graduates who took the first available exam in the reported calendar year.
- "First Available Exam Date" is the date for the first available exam after a student completed a program.
- "Passage Rate" is calculated by dividing the number of graduates who passed the exam by the number of graduates who took the reported licensing exam.
- "Number Who Passed First Available Exam" is the number of graduates who took and passed the first available licensing exam after completing the program.
- "Salary" is as reported by graduate or graduate's employer.
- "No Salary Information Reported" is the number of graduates for whom, after making reasonable attempts, the school was not able to obtain salary information.

Published: December 1, 2019 Page 6 of 7



UEI West Covina COLLEGE 339 N. Azusa Ave., West Covina, CA 91791 (626) 927-9000 www.uei.edu

(020) 927-9000 <u>www.uei.edu</u>

STUDENT'S RIGHT TO CANCEL

California Education Code Section 94919 (d), provides that the student has the right to cancel and obtain a refund of charges paid (excluding the registration fee) through attendance at the first class session, or the seventh day after enrollment, whichever is later. In accordance with California Education Code Section 94919(d), the institution's policy is that all new and re-entry students have the right to cancel the enrollment agreement until midnight of the seventh (7) day from the scheduled start date of the first module not including holidays (but does include weekends and in-service days).

In accordance with California Education Code Section 94919(b), Students shall notify the school in writing of the cancellation of their enrollment agreement ("Notice of Cancellation"). If the Notice of Cancellation is received by mail, it is effective when deposited in the mail properly addressed with postage prepaid. A student may cancel the enrollment agreement in the event the school cancels the program. All monies paid (with the exception of the registration Fee), will be returned to the student within thirty (30) days after either the school receives the applicant's Notice of Cancellation; or if the school cancels this agreement as described below.

A cancellation determination will be made by the institution for new and re-entry students on or before midnight of the fourteenth (14) consecutive calendar day from the scheduled start date of the first module (for re-entry students, it is the first module in which the student is enrolled upon returning to school), not including school-scheduled holidays and school-scheduled breaks (winter, spring, and summer breaks only) based on the following criteria:

- 1. Violation of the Student Code of Conduct.
- 2. Unable to obtain proof of high school graduation or equivalent.
- 3. Incomplete arrangements to fulfill financial obligations.

All new students whose Last Day of Attendance (LDA) falls on or before midnight of the fourteenth (14) consecutive calendar day from the scheduled start date of the first module, not including school-scheduled breaks (winter, spring, and summer breaks only) and any holidays published in the academic calendar in the catalog, will be assigned the status "Early Withdrawal" (EW). The determination date for "EW" will fall on the 14th absence consecutive calendar day from the student's LDA not including school-scheduled breaks (winter, spring, and summer breaks only) and any school-scheduled holidays, when the "EW" status will be automatically assigned by Electronic Student Database.

Note: Cancellations and Early Withdrawals will result in all charges being reversed with the exception of the registration fee which is non-refundable. The registration fee will be returned to all students who cancel their enrollment within three (3) business days from the date the enrollment agreement was signed at the following locations: Bakersfield, Fresno, Gardena, Riverside and Sacramento. In the event where the school cancels the program, any registration fees paid by the student will be refunded.

Published: December 1, 2019