

# **ANATOMY & PHYSIOLOGY (36 HOURS)**

This is a prerequisite course and does not directly lead to employment.

#### **ON-TIME COMPLETION RATES (GRADUATION RATES)**

(Includes data for the two calendar years prior to reporting)

Calendar Year	Number of Students Who Began the Program	Students Available for Graduation	Number of On-Time Graduates	On-Time Completion Rates
2017	7	7	5	71%
2018	28	28	22	79%

Student's Initials: \_\_\_\_\_Date: \_\_\_\_

Initial only after you have sufficient time to read and understand the information.

#### **JOB PLACEMENT RATES**

(Includes data for the two calendar years prior to reporting) (This is a prerequisite course and does not directly lead to employment.)

Calendar Year	Number of Students Who Began Program	Number of Graduates	Graduates Available for Employment	Graduates Employed in the Field	Placement Rate % Employed in the Field
2017	n/a	n/a	n/a	n/a	n/a
2018	n/a	n/a	n/a	n/a	n/a

You may obtain from the institution a list of the employment positions determined to be in the field for which a student received education and training. (*This is a prerequisite course and does not directly lead to employment*.)

#### **GAINFULLY EMPLOYED CATEGORIES**

Includes data for the two calendar years prior to reporting. (This is a prerequisite course and does not directly lead to employment.)

#### Part-Time vs. Full-Time Employment

Calendar Year	Graduates Employed in the Field 20-29 Hours Per Week	Graduates Employed in the Field at Least 30 Hours Per Week	Total Graduates Employed in the Field
2017	n/a	n/a	n/a
2018	n/a	n/a	n/a

#### Single Position vs. Concurrent Aggregated Position

Calendar Year	Graduates Employed in the Field in a Single Position	Graduates Employed in the Field in Concurrent Aggregated Positions	Total Graduates Employed in the Field
2017	n/a	n/a	n/a
2018	n/a	n/a	n/a

#### Self-Employed / Freelance Positions

	Calendar Year	Graduates Employed who are Self-Employed or Working Freelance	Total Graduates Employed in the Field
ı	2017	n/a	n/a
	2018	n/a	n/a

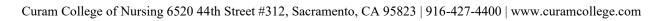
#### Institutional Employment

Calendar	Graduates Employed in the Field who are Employed by the Institution, an Employer Owned by the	Total Graduates Employed
Year	Institution, or an Employer who Shares Ownership with the Institution	in the Field
2017	n/a	n/a
2018	n/a	n/a



Curam College of	f Nursing 6	6520 44th Street #31	<ol><li>Sacramento</li></ol>	, CA 95823	916-427-4400	www.curamcollege.com
------------------	-------------	----------------------	------------------------------	------------	--------------	----------------------

	tials:	Date:					
nitial only at	fter you have sufficient ti	me to read and unde	erstand the int	formation.			
JCENSE EX	AMINATION PASSAGE RA	TES					
ncludes data icensing exa	for the two calendar yea mination.)	rs prior to reporting.	. (This is a pr	erequisite coi	erse and does	s not have a state	certification or
Calendar	Number of Graduates in	Number of Grad	uates Nu	mber Who Pass	ed First N	Number Who Failed	First Passage
Year	Calendar Year	Taking Exam		Available Exa		Available Exam	
2017	n/a	n/a		n/a		n/a	n/a
2018	n/a	n/a		n/a		n/a	n/a
icensure exa om # gradu	amination passage data is ates.	not available from t	he state agen	cy administer	ng the exami	ination. We are u	nable to collect da
tudent's Ini	tials:	Date:					
nitial only at	fter you have sufficient ti	me to read and unde	erstand the int	formation.			
ALARY AND	WAGE INFORMATION						
	for the two calendar yea	re prior to reporting	(This is a pr	araguisita con	ursa and doos	not directly lead	to amployment)
neruues uata	Tor the two calcillar year	is prior to reporting.	. (11113 is a pr	erequisite coi	irse una aves	noi airecity tead	i io empioymeni.)
nnual salary	and wages reported for gra	aduates employed in	the field.				
Calendar	Graduates Available for	Graduates	\$20,001 -	\$35,001 -	\$40,001 -	\$45,001 - N	o Salary Information
Year	Employment	Employed in Field	\$25,000	\$40,000	\$45,000	\$50,000	Reported
2017	n/a	n/a	n/a	n/a	n/a	n/a	n/a
	1 0		, i			·	•
2017 2018 A list of sour	n/a n/a ces used to substantiate sa	n/a n/a	n/a n/a	n/a n/a	n/a n/a	n/a n/a	n/a n/a
2017 2018 A list of sourcead to emplo	n/a n/a ces used to substantiate sa	n/a n/a alary disclosures is a	n/a n/a vailable from	n/a n/a n the school. (	n/a n/a	n/a n/a	n/a n/a
2017 2018 A list of sourcead to emplo tudent's Init	n/a n/a ces used to substantiate so	n/a n/a alary disclosures is aDate:	n/a n/a vailable from	n/a n/a n the school. (	n/a n/a	n/a n/a	n/a n/a
2017 2018 A list of sourcead to emplo Student's Initial only at	n/a n/a n/a ces used to substantiate sayment.) tials:	n/a n/a alary disclosures is aDate:	n/a n/a vailable from	n/a n/a n the school. (	n/a n/a	n/a n/a	n/a n/a
2017 2018 A list of sourcead to emplostudent's Initial only at	n/a n/a n/a ces used to substantiate sa pyment.) tials: tter you have sufficient ti	n/a n/a alary disclosures is a Date: me to read and unde	n/a n/a available from	n/a n/a n the school. (	n/a n/a	n/a n/a requisite course a	n/a n/a
2017 2018  A list of sourcead to emplose tudent's Initial only at COST OF EDUCTORS	n/a n/a ces used to substantiate sayment.) tials:  fter you have sufficient ti	n/a n/a alary disclosures is a Date: me to read and unde	n/a n/a available from	n/a n/a n the school. (	n/a n/a	n/a n/a requisite course a	n/a n/a
2017 2018 A list of source and to employ tudent's Initial only at COST OF EDUCATION	n/a n/a n/a ces used to substantiate sayment.) tials:  tter you have sufficient tials  UCATIONAL PROGRAM of for the program for studen is not completed on-time	n/a n/a alary disclosures is a Date: me to read and unde	n/a n/a available from erstand the instance in (2017:	n/a n/a n/a n the school. ( formation.	n/a n/a This is a prer	n/a n/a requisite course a	n/a n/a
2017 2018 A list of source and to emploist a control only at a control of the program of the pro	n/a n/a n/a ces used to substantiate sayment.) tials:  fter you have sufficient ti  UCATIONAL PROGRAM a for the program for stude	n/a n/a alary disclosures is a Date: me to read and unde ents completing on-tineDate:Date:Date:	n/a n/a evailable from erstand the instance in (2017:	n/a n/a n the school. ( formation. \$540.00)(20	n/a n/a This is a prer	n/a n/a requisite course a	n/a n/a
2017 2018  A list of source of the end to employ a cost of EDI Cost of EDI Cotal charges of the program Student's Initial only a cost of the program of the	n/a n/a n/a ces used to substantiate sayment.) tials:  tter you have sufficient ti  UCATIONAL PROGRAM for the program for studen is not completed on-tin tials:	n/a n/a alary disclosures is a Date: me to read and unde ents completing on-tineDate:Date:Date:	n/a n/a evailable from erstand the instance in (2017:	n/a n/a n the school. ( formation. \$540.00)(20	n/a n/a This is a prer	n/a n/a requisite course a	n/a n/a
2017 2018 A list of source and to emplose tudent's Initial only at COST OF EDIT Cotal charges of the program student's Initial only at CEDERAL ST	n/a n/a n/a ces used to substantiate sayment.) tials:  fter you have sufficient ti  UCATIONAL PROGRAM for the program for stude in is not completed on-tin tials:  fter you have sufficient ti  UDENT LOAN DEBT	n/a n/a  alary disclosures is a  Date:  me to read and unde  ents completing on-tine.  Date:  me to read and unde	n/a n/a vailable from erstand the infi	n/a n/a n the school. ( formation.  \$540.00) (20)	n/a n/a This is a prer	n/a n/a requisite course a	n/a n/a nd does not direc
2017 2018 A list of source and to employ tudent's Initial only at COST OF EDIT COST OST OF EDIT COST OST OST OST OST OST OST OST OST OST	n/a n/a n/a ces used to substantiate sayment.) tials:  Complete you have sufficient tials: Completed on-tine tials: Completed on-tine complete you have sufficient tials:	n/a n/a n/a alary disclosures is a Date: me to read and unde ents completing on-tine. Date: me to read and unde	n/a n/a available from erstand the incertain (2017:	n/a n/a n the school. ( formation.  \$540.00 ) (20 formation.	n/a n/a  This is a prer  18: \$562.00)	n/a n/a requisite course a	n/a n/a nd does not direc
2017 2018  A list of sourced to emploist the program of the progra	n/a n/a n/a ces used to substantiate sayment.) tials:  fter you have sufficient ti  UCATIONAL PROGRAM for the program for stude in is not completed on-tin tials:  fter you have sufficient ti  UDENT LOAN DEBT	n/a n/a alary disclosures is a Date: me to read and under ents completing on-time. Date: me to read and under graph are not eligible for students to participate.	n/a n/a available from erstand the infinite in (2017: erstand the infinite in federal stude ate in federal	n/a n/a n the school. ( formation.  \$540.00 ) (20 formation.  nt loans. This student aid properties and properties are also properties and properties are also properties and properties are also properties a	n/a n/a  This is a prer  18: \$562.00)  institution decograms.	n/a n/a requisite course a	n/a n/a nd does not direc
2017 2018  A list of source of the end to employ the end to employ the end to employ at the end to employ at the end to employ at the end to e	n/a n/a ces used to substantiate sayment.) tials:  fter you have sufficient ti  UCATIONAL PROGRAM for the program for stude in is not completed on-tin tials:  fter you have sufficient ti  UDENT LOAN DEBT furam College of Nursing fteria that would allow its tials:	n/a n/a alary disclosures is a Date: me to read and under ents completing on-time. Date: me to read and under gare not eligible for students to participa	n/a n/a available from erstand the inferstand the i	n/a n/a n the school. ( formation.  \$540.00 ) (20 formation.  nt loans. This student aid properties of the school	n/a n/a  This is a prer  18: \$562.00)  institution decograms.	n/a n/a requisite course a	n/a n/a nd does not direc
2017 2018  A list of source and to emploe Student's Initial only at COST OF EDU  Total charges of the program Student's Initial only at CEDERAL ST  Students at CEDERAL ST  Student's Initial only at CEDERAL ST	n/a n/a n/a ces used to substantiate sayment.) tials:  fter you have sufficient ti  UCATIONAL PROGRAM for the program for stude in is not completed on-tin tials:  fter you have sufficient ti  UDENT LOAN DEBT  furam College of Nursing fteria that would allow its	n/a n/a alary disclosures is a Date: me to read and under ents completing on-time. Date: me to read and under gare not eligible for students to participa	n/a n/a available from erstand the inferstand the i	n/a n/a n the school. ( formation.  \$540.00 ) (20 formation.  nt loans. This student aid properties of the school	n/a n/a  This is a prer  18: \$562.00)  institution decograms.	n/a n/a requisite course a	n/a n/a nd does not direc





This fact sheet is filed with the Bureau for Private Postsecondary Education. Regardless of any information you may have relating to completion rates, starting salaries, or license exam passage rates, this fact sheet contains the information as calculated pursuant to state law.

Any questions a student may have regarding this fact sheer that have not been satisfactorily answered by the institution may be directed to the:

#### **Bureau for Private Postsecondary Education**

1747 North Market Blvd., Suite 225 Sacramento, CA 95834 www.bppe.ca.gov

Toll-free telephone number: (888) 370-7589

Student Name – Print		
Student Signature	Date	
Student Signature	2	
Sahaal Official	Data	



The student has the right to cancel his or her enrollment agreement for a course of instruction, without any penalty or obligations, through attendance at the first class session, or the seventh day after enrollment, whichever is later. A student may not cancel by telephoning the school or not attending the class. After the end of cancellation period, the student also has the right to stop school at any time; and has the right to receive a pro rata refund if the student has completed 60 percent or less of the program less the registration fee and uniforms. The refund is to be paid within 30 days after cancellation date. Cancellation must be made in writing and delivered via U.S Postal Service or hand delivered to the following address:



- "Number of Students Who Began the Program" means the number of students who began a program who were scheduled to complete the program within 100% of the published program length within the reporting calendar year and excludes all students who cancelled during the cancellation period.
- "Students Available for Graduation" is the number of students who began the program minus the number of students who have died, been incarcerated, or been called to active military duty.
- "Number of On-time Graduates" is the number of students who completed the program within 100% of the published program length within the reporting calendar year.
- "On-time Completion Rate" is the number of on-time graduates divided by the number of students available for graduation.
- "150% Graduates" is the number of students who completed the program within 150% of the program length (includes on-time graduates).
- "150% Completion Rate" is the number of students who completed the program in the reported calendar year within 150% of the published program length, including on-time graduates, divided by the number of students available for graduation.
- "Graduates Available for Employment" means the number of graduates minus the number of graduates unavailable for employment.
- "Graduates Unavailable for Employment" means the graduates who, after graduation, die, become incarcerated, are called to active military duty, are international students that leave the United States or do not have a visa allowing employment in the United States, or are continuing their education in an accredited or bureau-approved postsecondary institution.
- "Graduates Employed in the Field" means graduates who beginning within six months after a student completes the applicable educational program are gainfully employed, whose employment has been reported, and for whom the institution has documented verification of employment. For occupations for which the state requires passing an examination, the six months period begins after the announcement of the examination results for the first examination available after a student completes an applicable educational program.
- "Placement Rate Employed in the Field" is calculated by dividing the number of graduates gainfully employed in the field by the number of graduates available for employment.
- "Number of Graduates Taking Exam" is the number of graduates who took the first available exam in the reported calendar year.
- "First Available Exam Date" is the date for the first available exam after a student completed a program.
- "Passage Rate" is calculated by dividing the number of graduates who passed the exam by the number of graduates who took the reported licensing exam.
- "Number Who Passed First Available Exam" is the number of graduates who took and passed the first available licensing exam after completing the program.
- "Salary" is as reported by graduate or graduate's employer.
- "No Salary Information Reported" is the number of graduates for whom, after making reasonable attempts, the school was not able to obtain salary information.



## **BLOOD WITHDRAWAL (6 HOURS)**

This is a prerequisite course and does not directly lead to employment.

## **ON-TIME COMPLETION RATES (GRADUATION RATES)**

(Includes data for the two calendar years prior to reporting)

Calendar Year	Number of Students Who Began the Program	Students Available for Graduation	Number of On-Time Graduates	On-Time Completion Rates
2017	14	14	14	100%
2018	31	31	31	100%

Student's Initials: \_\_\_\_\_\_ Date: \_\_\_\_\_

Initial only after you have sufficient time to read and understand the information.

#### JOB PLACEMENT RATES

(Includes data for the two calendar years prior to reporting) (This is a prerequisite course and does not directly lead to employment.)

Calendar Year	Number of Students Who Began Program	Number of Graduates	Graduates Available for Employment	Graduates Employed in the Field	Placement Rate % Employed in the Field
2017	n/a	n/a	n/a	n/a	n/a
2018	n/a	n/a	n/a	n/a	n/a

You may obtain from the institution a list of the employment positions determined to be in the field for which a student received education and training. (*This is a prerequisite course and does not directly lead to employment*.)

#### **GAINFULLY EMPLOYED CATEGORIES**

Includes data for the two calendar years prior to reporting. (This is a prerequisite course and does not directly lead to employment.)

#### Part-Time vs. Full-Time Employment

Calendar Year	Graduates Employed in the Field 20-29 Hours Per Week	Graduates Employed in the Field at Least 30 Hours Per Week	Total Graduates Employed in the Field
2017	n/a	n/a	n/a
2018	n/a	n/a	n/a

#### Single Position vs. Concurrent Aggregated Position

Calendar Year	Graduates Employed in the Field in a Single Position	Graduates Employed in the Field in Concurrent Aggregated Positions	Total Graduates Employed in the Field
2017	n/a	n/a	n/a
2018	n/a	n/a	n/a

#### Self-Employed / Freelance Positions

Calendar Year	Graduates Employed who are Self-Employed or Working Freelance	Total Graduates Employed in the Field
2017	n/a	n/a
2018	n/a	n/a

#### Institutional Employment

Calendar Year	Graduates Employed in the Field who are Employed by the Institution, an Employer Owned by the Institution, or an Employer who Shares Ownership with the Institution	Total Graduates Employed in the Field
2017	n/a	n/a
2018	n/a	n/a

Student's Initials:	Date	); ;



Curam College of Nursing 6520 44th Street #312, Sacramento, CA 95823 | 916-427-4400 | www.curamcollege.com

Initial only after you have sufficient time to read and understand the information.

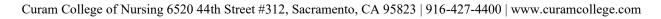
## **LICENSE EXAMINATION PASSAGE RATES**

Includes data for the two calendar years prior to reporting. (*This is a prerequisite course and does not have a state certification or licensing examination.*)

Calendar Year	Number of Graduates in Calendar Year	Number of Graduates Taking Exam	Number Who Passed First Available Exam	Number Who Failed First Available Exam	Passage Rate
2017	n/a	n/a	n/a	n/a	n/a
2018	n/a	n/a	n/a	n/a	n/a

Licensure examination passage data is not available from the state agency administering the examination. We are unable to collect date

from # gradu	ates.						
Student's Ini	tials:	Date:					
Initial only a	fter you have sufficient to	me to read and unde	erstand the inf	formation.			
SALARY AND	WAGE INFORMATION						
Includes data	for the two calendar year	ers prior to reporting.	. (This is a pr	erequisite coi	ırse and does	not directly	lead to employment.)
Annual salary	and wages reported for gr	aduates employed in	the field.				
Calendar Year	Graduates Available for Employment	Graduates Employed in Field	\$20,001 - \$25,000	\$35,001 - \$40,000	\$40,001 - \$45,000	\$45,001 - \$50,000	No Salary Information Reported
2017	n/a	n/a	n/a	n/a	n/a	n/a	n/a
2018	n/a	n/a	n/a	n/a	n/a	n/a	n/a
Initial only a  COST OF ED  Total charges	tials: fter you have sufficient to UCATIONAL PROGRAM s for the program for stud n is not completed on-tir	ime to read and unde	erstand the inf	formation.		. Additional c	harges may be incurred
Student's Ini	tials:	Date:					
Initial only a	fter you have sufficient to	me to read and unde	erstand the inf	formation.			
FEDERAL ST	UDENT LOAN DEBT						
	Curam College of Nursing iteria that would allow its					oes not meet	the U.S. Department of
Student's Ini	tials:	Date:					
Initial only a	fter you have sufficient to	me to read and unde	erstand the inf	formation.			





This fact sheet is filed with the Bureau for Private Postsecondary Education. Regardless of any information you may have relating to completion rates, starting salaries, or license exam passage rates, this fact sheet contains the information as calculated pursuant to state law

Any questions a student may have regarding this fact sheer that have not been satisfactorily answered by the institution may be directed to the:

#### **Bureau for Private Postsecondary Education**

1747 North Market Blvd., Suite 225 Sacramento, CA 95834 www.bppe.ca.gov

Toll-free telephone number: (888) 370-7589

Student Name – Print		
Student Signature	Date	
Student Signature	2	
Sahaal Official	Data	



The student has the right to cancel his or her enrollment agreement for a course of instruction, without any penalty or obligations, through attendance at the first class session, or the seventh day after enrollment, whichever is later. A student may not cancel by telephoning the school or not attending the class. After the end of cancellation period, the student also has the right to stop school at any time; and has the right to receive a pro rata refund if the student has completed 60 percent or less of the program less the registration fee and uniforms. The refund is to be paid within 30 days after cancellation date. Cancellation must be made in writing and delivered via U.S Postal Service or hand delivered to the following address:



- "Number of Students Who Began the Program" means the number of students who began a program who were scheduled to complete the program within 100% of the published program length within the reporting calendar year and excludes all students who cancelled during the cancellation period.
- "Students Available for Graduation" is the number of students who began the program minus the number of students who have died, been incarcerated, or been called to active military duty.
- "Number of On-time Graduates" is the number of students who completed the program within 100% of the published program length within the reporting calendar year.
- "On-time Completion Rate" is the number of on-time graduates divided by the number of students available for graduation.
- "150% Graduates" is the number of students who completed the program within 150% of the program length (includes on-time graduates).
- "150% Completion Rate" is the number of students who completed the program in the reported calendar year within 150% of the published program length, including on-time graduates, divided by the number of students available for graduation.
- "Graduates Available for Employment" means the number of graduates minus the number of graduates unavailable for employment.
- "Graduates Unavailable for Employment" means the graduates who, after graduation, die, become incarcerated, are called to active military duty, are international students that leave the United States or do not have a visa allowing employment in the United States, or are continuing their education in an accredited or bureau-approved postsecondary institution.
- "Graduates Employed in the Field" means graduates who beginning within six months after a student completes the applicable educational program are gainfully employed, whose employment has been reported, and for whom the institution has documented verification of employment. For occupations for which the state requires passing an examination, the six months period begins after the announcement of the examination results for the first examination available after a student completes an applicable educational program.
- "Placement Rate Employed in the Field" is calculated by dividing the number of graduates gainfully employed in the field by the number of graduates available for employment.
- "Number of Graduates Taking Exam" is the number of graduates who took the first available exam in the reported calendar year.
- "First Available Exam Date" is the date for the first available exam after a student completed a program.
- "Passage Rate" is calculated by dividing the number of graduates who passed the exam by the number of graduates who took the reported licensing exam.
- "Number Who Passed First Available Exam" is the number of graduates who took and passed the first available licensing exam after completing the program.
- "Salary" is as reported by graduate or graduate's employer.
- "No Salary Information Reported" is the number of graduates for whom, after making reasonable attempts, the school was not able to obtain salary information.



# **HOME HEALTH AIDE PROGRAM (40 HOURS)**

#### **ON-TIME COMPLETION RATES (GRADUATION RATES)**

(Includes data for the two calendar years prior to reporting)

Calendar Year	Number of Students Who Began the Program	Students Available for Graduation	Number of On-Time Graduates	On-Time Completion Rates
2017	25	25	24	96%
2018	23	23	23	100%

Student's Initials: _	Date:	

Initial only after you have sufficient time to read and understand the information.

#### **JOB PLACEMENT RATES**

(Includes data for the two calendar years prior to reporting)

Calendar Year	Number of Students Who Began Program	Number of Graduates	Graduates Available for Employment	Graduates Employed in the Field	Placement Rate % Employed in the Field
2017	25	24	24	21	88%
2018	23	23	23	23	100%

You may obtain from the institution a list of the employment positions determined to be in the field for which a student received education and training. (Consult the admissions office for a list of employment positions.)

#### **GAINFULLY EMPLOYED CATEGORIES**

Includes data for the two calendar years prior to reporting.

#### Part-Time vs. Full-Time Employment

	Calendar Year	Graduates Employed in the Field 20-29 Hours Per Week	Graduates Employed in the Field at Least 30 Hours Per Week	Total Graduates Employed in the Field
	2017	0	21	21
Г	2018	0	23	23

#### Single Position vs. Concurrent Aggregated Position

Calendar Year	Graduates Employed in the Field in a Single Position	Graduates Employed in the Field in Concurrent Aggregated Positions	Total Graduates Employed in the Field
2017	21	0	21
2018	23	0	23

#### Self-Employed / Freelance Positions

Calendar Year	Graduates Employed who are Self-Employed or Working Freelance	Total Graduates Employed in the Field
2017	0	21
2018	0	23

#### Institutional Employment

Calendar	Graduates Employed in the Field who are Employed by the Institution, an Employer Owned by the	Total Graduates Employed
Year	Institution, or an Employer who Shares Ownership with the Institution	in the Field
2017	0	21
2018	0	23

Student's Initials:	Date:	

Initial only after you have sufficient time to read and understand the information.



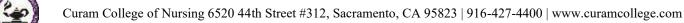
## **LICENSE EXAMINATION PASSAGE RATES**

Includes data for the two calendar years prior to reporting. (*This is course and does not have a state certification or licensing examination.*)

Calendar Year	Number of Graduates in Calendar Year	Number of Graduates Taking Exam	Number Who Passed First Available Exam	Number Who Failed First Available Exam	Passage Rate
2017	n/a	n/a	n/a	n/a	n/a
2018	n/a	n/a	n/a	n/a	n/a

Licensure examination passage data is not available from the state agency administering the examination. We are unable to collect date

from # gradu	ates.						
Student's Ini	tials:	Date:					
Initial only a	fter you have sufficient ti	ime to read and unde	erstand the inf	formation.			
SALARY AND	WAGE INFORMATION						
Includes data	for the two calendar yea	ars prior to reporting.					
Annual salary	and wages reported for gr	aduates employed in	the field.				
Calendar Year	Graduates Available for Employment	Graduates Employed in Field	\$20,001 - \$25,000	\$35,001 - \$40,000	\$40,001 - \$45,000	\$45,001 - \$50,000	No Salary Information Reported
2017	21	21	21	0	0	0	0
2018	23	23	23	0	0	0	0
California.") Student's Ini	tials:	Date:					
initial only a	fter you have sufficient ti	ime to read and unde	erstand the ini	formation.			
COST OF ED	UCATIONAL PROGRAM						
	s for the program for studen is not completed on-tire		ime in (2017:	\$652.00)(20	)18: \$637.00)	. Additional c	charges may be incurred
Student's Ini	tials:	Date:					
Initial only a	fter you have sufficient ti	ime to read and unde	erstand the inf	formation.			
FEDERAL ST	UDENT LOAN DEBT						
	Curam College of Nursing iteria that would allow its					oes not meet	the U.S. Department of
Student's Ini	tials:	Date:					
	fter you have sufficient ti						





This fact sheet is filed with the Bureau for Private Postsecondary Education. Regardless of any information you may have relating to completion rates, starting salaries, or license exam passage rates, this fact sheet contains the information as calculated pursuant to state law.

Any questions a student may have regarding this fact sheer that have not been satisfactorily answered by the institution may be directed to the:

#### **Bureau for Private Postsecondary Education**

1747 North Market Blvd., Suite 225 Sacramento, CA 95834 www.bppe.ca.gov

Toll-free telephone number: (888) 370-7589

Student Name – Print		
Student Signature	Date	_
Student Signature	Date	
School Official	Date	



The student has the right to cancel his or her enrollment agreement for a course of instruction, without any penalty or obligations, through attendance at the first class session, or the seventh day after enrollment, whichever is later. A student may not cancel by telephoning the school or not attending the class. After the end of cancellation period, the student also has the right to stop school at any time; and has the right to receive a pro rata refund if the student has completed 60 percent or less of the program less the registration fee and uniforms. The refund is to be paid within 30 days after cancellation date. Cancellation must be made in writing and delivered via U.S Postal Service or hand delivered to the following address:



- "Number of Students Who Began the Program" means the number of students who began a program who were scheduled to complete the program within 100% of the published program length within the reporting calendar year and excludes all students who cancelled during the cancellation period.
- "Students Available for Graduation" is the number of students who began the program minus the number of students who have died, been incarcerated, or been called to active military duty.
- "Number of On-time Graduates" is the number of students who completed the program within 100% of the published program length within the reporting calendar year.
- "On-time Completion Rate" is the number of on-time graduates divided by the number of students available for graduation.
- "150% Graduates" is the number of students who completed the program within 150% of the program length (includes on-time graduates).
- "150% Completion Rate" is the number of students who completed the program in the reported calendar year within 150% of the published program length, including on-time graduates, divided by the number of students available for graduation.
- "Graduates Available for Employment" means the number of graduates minus the number of graduates unavailable for employment.
- "Graduates Unavailable for Employment" means the graduates who, after graduation, die, become incarcerated, are called to active military duty, are international students that leave the United States or do not have a visa allowing employment in the United States, or are continuing their education in an accredited or bureau-approved postsecondary institution.
- "Graduates Employed in the Field" means graduates who beginning within six months after a student completes the applicable educational program are gainfully employed, whose employment has been reported, and for whom the institution has documented verification of employment. For occupations for which the state requires passing an examination, the six months period begins after the announcement of the examination results for the first examination available after a student completes an applicable educational program.
- "Placement Rate Employed in the Field" is calculated by dividing the number of graduates gainfully employed in the field by the number of graduates available for employment.
- "Number of Graduates Taking Exam" is the number of graduates who took the first available exam in the reported calendar year.
- "First Available Exam Date" is the date for the first available exam after a student completed a program.
- "Passage Rate" is calculated by dividing the number of graduates who passed the exam by the number of graduates who took the reported licensing exam.
- "Number Who Passed First Available Exam" is the number of graduates who took and passed the first available licensing exam after completing the program.
- "Salary" is as reported by graduate or graduate's employer.
- "No Salary Information Reported" is the number of graduates for whom, after making reasonable attempts, the school was not able to obtain salary information.



# **INTRAVENOUS THERAPY (30 HOURS)**

This is a prerequisite course and does not directly lead to employment.

## **ON-TIME COMPLETION RATES (GRADUATION RATES)**

(Includes data for the two calendar years prior to reporting)

Calendar Year	Number of Students Who Began the Program	Students Available for Graduation	Number of On-Time Graduates	On-Time Completion Rates
2017	14	14	14	100%
2018	32.	32	32.	100%

Student's Initials:	Date:
Student 5 millions.	Date.

Initial only after you have sufficient time to read and understand the information.

#### JOB PLACEMENT RATES

(Includes data for the two calendar years prior to reporting) (This is a prerequisite course and does not directly lead to employment.)

Calendar Year	Number of Students Who Began Program	Number of Graduates	Graduates Available for Employment	Graduates Employed in the Field	Placement Rate % Employed in the Field
2017	n/a	n/a	n/a	n/a	n/a
2018	n/a	n/a	n/a	n/a	n/a

You may obtain from the institution a list of the employment positions determined to be in the field for which a student received education and training. (*This is a prerequisite course and does not directly lead to employment*.)

#### **GAINFULLY EMPLOYED CATEGORIES**

Includes data for the two calendar years prior to reporting. (This is a prerequisite course and does not directly lead to employment.)

#### Part-Time vs. Full-Time Employment

Calendar Year	Graduates Employed in the Field 20-29 Hours Per Week	Graduates Employed in the Field at Least 30 Hours Per Week	Total Graduates Employed in the Field
2017	n/a	n/a	n/a
2018	n/a	n/a	n/a

#### Single Position vs. Concurrent Aggregated Position

Calendar Year	Graduates Employed in the Field in a Single Position	Graduates Employed in the Field in Concurrent Aggregated Positions	Total Graduates Employed in the Field
2017	n/a	n/a	n/a
2018	n/a	n/a	n/a

#### Self-Employed / Freelance Positions

Calendar Year	Graduates Employed who are Self-Employed or Working Freelance	Total Graduates Employed in the Field
2017	n/a	n/a
2018	n/a	n/a

#### Institutional Employment

Calendar Year	Graduates Employed in the Field who are Employed by the Institution, an Employer Owned by the Institution, or an Employer who Shares Ownership with the Institution	Total Graduates Employed in the Field
2017	n/a	n/a
2018	n/a	n/a

Student's Initials:	Date	); ;



Curam College of Nursing 6520 44th Street #312, Sacramento, CA 95823 | 916-427-4400 | www.curamcollege.com

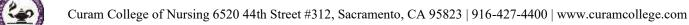
Initial only after you have sufficient time to read and understand the information.

## **LICENSE EXAMINATION PASSAGE RATES**

Includes data for the two calendar years prior to reporting. (*This is a prerequisite course and does not have a state certification or licensing examination.*)

Calendar Year	Number of Graduates in Calendar Year	Number of Graduates Taking Exam	Number Who Passed First Available Exam	Number Who Failed First Available Exam	Passage Rate
2017	n/a	n/a	n/a	n/a	n/a
2018	n/a	n/a	n/a	n/a	n/a

Licensure exa from # gradu	amination passage data is ates.	not available from t	the state agen	cy administer	ing the exami	nation. We at	re unable to collect date
Student's Ini	tials:	Date:					
Initial only a	fter you have sufficient ti	me to read and unde	erstand the inf	formation.			
SALARY AND	WAGE INFORMATION						
Includes data	for the two calendar year	rs prior to reporting.	. (This is a pr	erequisite coi	ırse and does	not directly i	lead to employment.)
Annual salary	and wages reported for gr	aduates employed in	the field.				
Calendar Year	Graduates Available for Employment	Graduates Employed in Field	\$20,001 - \$25,000	\$35,001 - \$40,000	\$40,001 - \$45,000	\$45,001 - \$50,000	No Salary Information Reported
2017	n/a	n/a	n/a	n/a	n/a	n/a	n/a
2018	n/a	n/a	n/a	n/a	n/a	n/a	n/a
lead to emplo Student's Ini Initial only a	tials:fter you have sufficient ti	Date:			•	equisite cours	e una uoes noi uirectiy
Total charges	UCATIONAL PROGRAM  s for the program for stude m is not completed on-time		ime in (2017:	\$430.00)(20	018: \$475.00).	. Additional c	harges may be incurred
Student's Ini	tials:	Date:					
Initial only a	fter you have sufficient ti	me to read and unde	erstand the inf	formation.			
FEDERAL ST	UDENT LOAN DEBT						
	Curam College of Nursing iteria that would allow its					oes not meet	the U.S. Department of
Student's Ini	tials:	Date:					
Initial only a	fter you have sufficient ti	me to read and unde	erstand the inf	formation.			





This fact sheet is filed with the Bureau for Private Postsecondary Education. Regardless of any information you may have relating to completion rates, starting salaries, or license exam passage rates, this fact sheet contains the information as calculated pursuant to state law.

Any questions a student may have regarding this fact sheer that have not been satisfactorily answered by the institution may be directed to the:

#### **Bureau for Private Postsecondary Education**

1747 North Market Blvd., Suite 225 Sacramento, CA 95834 www.bppe.ca.gov

Toll-free telephone number: (888) 370-7589

Student Name – Print		
Student Signature	Date	
Student Signature	Bate	
School Official	Date	



The student has the right to cancel his or her enrollment agreement for a course of instruction, without any penalty or obligations, through attendance at the first class session, or the seventh day after enrollment, whichever is later. A student may not cancel by telephoning the school or not attending the class. After the end of cancellation period, the student also has the right to stop school at any time; and has the right to receive a pro rata refund if the student has completed 60 percent or less of the program less the registration fee and uniforms. The refund is to be paid within 30 days after cancellation date. Cancellation must be made in writing and delivered via U.S Postal Service or hand delivered to the following address:



- "Number of Students Who Began the Program" means the number of students who began a program who were scheduled to complete the program within 100% of the published program length within the reporting calendar year and excludes all students who cancelled during the cancellation period.
- "Students Available for Graduation" is the number of students who began the program minus the number of students who have died, been incarcerated, or been called to active military duty.
- "Number of On-time Graduates" is the number of students who completed the program within 100% of the published program length within the reporting calendar year.
- "On-time Completion Rate" is the number of on-time graduates divided by the number of students available for graduation.
- "150% Graduates" is the number of students who completed the program within 150% of the program length (includes on-time graduates).
- "150% Completion Rate" is the number of students who completed the program in the reported calendar year within 150% of the published program length, including on-time graduates, divided by the number of students available for graduation.
- "Graduates Available for Employment" means the number of graduates minus the number of graduates unavailable for employment.
- "Graduates Unavailable for Employment" means the graduates who, after graduation, die, become incarcerated, are called to active military duty, are international students that leave the United States or do not have a visa allowing employment in the United States, or are continuing their education in an accredited or bureau-approved postsecondary institution.
- "Graduates Employed in the Field" means graduates who beginning within six months after a student completes the applicable educational program are gainfully employed, whose employment has been reported, and for whom the institution has documented verification of employment. For occupations for which the state requires passing an examination, the six months period begins after the announcement of the examination results for the first examination available after a student completes an applicable educational program.
- "Placement Rate Employed in the Field" is calculated by dividing the number of graduates gainfully employed in the field by the number of graduates available for employment.
- "Number of Graduates Taking Exam" is the number of graduates who took the first available exam in the reported calendar year.
- "First Available Exam Date" is the date for the first available exam after a student completed a program.
- "Passage Rate" is calculated by dividing the number of graduates who passed the exam by the number of graduates who took the reported licensing exam.
- "Number Who Passed First Available Exam" is the number of graduates who took and passed the first available licensing exam after completing the program.
- "Salary" is as reported by graduate or graduate's employer.
- "No Salary Information Reported" is the number of graduates for whom, after making reasonable attempts, the school was not able to obtain salary information.



## MATERNAL/CHILD NURSING (45 HOURS)

This is a prerequisite course and does not directly lead to employment.

## **ON-TIME COMPLETION RATES (GRADUATION RATES)**

(Includes data for the two calendar years prior to reporting)

Calendar Year	Number of Students Who Began the Program	Students Available for Graduation	Number of On-Time Graduates	On-Time Completion Rates
2017	32	32	32	100%
2018	23	23	22	96%

Student's Initials:	Date:
Student 5 miliais.	Date.

Initial only after you have sufficient time to read and understand the information.

#### JOB PLACEMENT RATES

(Includes data for the two calendar years prior to reporting) (This is a prerequisite course and does not directly lead to employment.)

Calendar Year	Number of Students Who Began Program	Number of Graduates	Graduates Available for Employment	Graduates Employed in the Field	Placement Rate % Employed in the Field
2017	n/a	n/a	n/a	n/a	n/a
2018	n/a	n/a	n/a	n/a	n/a

You may obtain from the institution a list of the employment positions determined to be in the field for which a student received education and training. (*This is a prerequisite course and does not directly lead to employment*.)

#### **GAINFULLY EMPLOYED CATEGORIES**

Includes data for the two calendar years prior to reporting. (This is a prerequisite course and does not directly lead to employment.)

#### Part-Time vs. Full-Time Employment

Calendar Year	Graduates Employed in the Field 20-29 Hours Per Week	Graduates Employed in the Field at Least 30 Hours Per Week	Total Graduates Employed in the Field
2017	n/a	n/a	n/a
2018	n/a	n/a	n/a

#### Single Position vs. Concurrent Aggregated Position

Calendar Year	Graduates Employed in the Field in a Single Position	Graduates Employed in the Field in Concurrent Aggregated Positions	Total Graduates Employed in the Field
2017	n/a	n/a	n/a
2018	n/a	n/a	n/a

#### Self-Employed / Freelance Positions

Calendar Year	Graduates Employed who are Self-Employed or Working Freelance	Total Graduates Employed in the Field
2017	n/a	n/a
2018	n/a	n/a

#### Institutional Employment

Calendar Year	Graduates Employed in the Field who are Employed by the Institution, an Employer Owned by the Institution, or an Employer who Shares Ownership with the Institution	Total Graduates Employed in the Field
2017	n/a	n/a
2018	n/a	n/a

Student's Initials:	Date	); ;



Curam College of Nursing 6520 44th Street #312, Sacramento, CA 95823 | 916-427-4400 | www.curamcollege.com

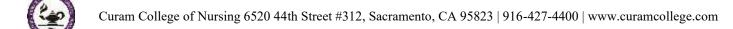
Initial only after you have sufficient time to read and understand the information.

## **LICENSE EXAMINATION PASSAGE RATES**

Includes data for the two calendar years prior to reporting. (*This is a prerequisite course and does not have a state certification or licensing examination.*)

Calendar Year	Number of Graduates in Calendar Year	Number of Graduates Taking Exam	Number Who Passed First Available Exam	Number Who Failed First Available Exam	Passage Rate
2017	n/a	n/a	n/a	n/a	n/a
2018	n/a	n/a	n/a	n/a	n/a

Licensure exa from # gradua	amination passage data is ates.	not available from t	he state agend	cy administer	ing the exami	nation. We ai	re unable to collect date
Student's Init	tials:	Date:					
Initial only at	fter you have sufficient ti	me to read and unde	erstand the inf	formation.			
SALARY AND	WAGE INFORMATION						
Includes data	for the two calendar year	rs prior to reporting.	(This is a pr	erequisite cou	ırse and does	not directly	lead to employment.)
Annual salary	and wages reported for gr	aduates employed in	the field.				
Calendar Year	Graduates Available for Employment	Graduates Employed in Field	\$20,001 - \$25,000	\$35,001 - \$40,000	\$40,001 - \$45,000	\$45,001 - \$50,000	No Salary Information Reported
2017	n/a	n/a	n/a	n/a	n/a	n/a	n/a
2018	n/a	n/a	n/a	n/a	n/a	n/a	n/a
lead to emplo	ces used to substantiate s  syment.)  tials:	·		`	•	equisite cour.	se and does not directly
	fter you have sufficient ti						
•	UCATIONAL PROGRAM						
Total charges	s for the program for stue program is not complet		n-time in (20	017: \$1385.00	0) (2018: \$13	346.00). Add	itional charges may be
Student's Initials: Date:							
Initial only at	fter you have sufficient ti	me to read and unde	erstand the inf	formation.			
FEDERAL ST	UDENT LOAN DEBT						
	uram College of Nursing teria that would allow its					oes not meet	the U.S. Department of
Student's Init	tials:	Date:					
Initial only af	fter you have sufficient ti	me to read and unde	erstand the inf	formation.			



This fact sheet is filed with the Bureau for Private Postsecondary Education. Regardless of any information you may have relating to completion rates, starting salaries, or license exam passage rates, this fact sheet contains the information as calculated pursuant to state law

Any questions a student may have regarding this fact sheer that have not been satisfactorily answered by the institution may be directed to the:

#### **Bureau for Private Postsecondary Education**

1747 North Market Blvd., Suite 225 Sacramento, CA 95834 www.bppe.ca.gov

Toll-free telephone number: (888) 370-7589

Student Name – Print		
0. 1 0.	D. (	
Student Signature	Date	
School Official	Date	



The student has the right to cancel his or her enrollment agreement for a course of instruction, without any penalty or obligations, through attendance at the first class session, or the seventh day after enrollment, whichever is later. A student may not cancel by telephoning the school or not attending the class. After the end of cancellation period, the student also has the right to stop school at any time; and has the right to receive a pro rata refund if the student has completed 60 percent or less of the program less the registration fee and uniforms. The refund is to be paid within 30 days after cancellation date. Cancellation must be made in writing and delivered via U.S Postal Service or hand delivered to the following address:



- "Number of Students Who Began the Program" means the number of students who began a program who were scheduled to complete the program within 100% of the published program length within the reporting calendar year and excludes all students who cancelled during the cancellation period.
- "Students Available for Graduation" is the number of students who began the program minus the number of students who have died, been incarcerated, or been called to active military duty.
- "Number of On-time Graduates" is the number of students who completed the program within 100% of the published program length within the reporting calendar year.
- "On-time Completion Rate" is the number of on-time graduates divided by the number of students available for graduation.
- "150% Graduates" is the number of students who completed the program within 150% of the program length (includes on-time graduates).
- "150% Completion Rate" is the number of students who completed the program in the reported calendar year within 150% of the published program length, including on-time graduates, divided by the number of students available for graduation.
- "Graduates Available for Employment" means the number of graduates minus the number of graduates unavailable for employment.
- "Graduates Unavailable for Employment" means the graduates who, after graduation, die, become incarcerated, are called to active military duty, are international students that leave the United States or do not have a visa allowing employment in the United States, or are continuing their education in an accredited or bureau-approved postsecondary institution.
- "Graduates Employed in the Field" means graduates who beginning within six months after a student completes the applicable educational program are gainfully employed, whose employment has been reported, and for whom the institution has documented verification of employment. For occupations for which the state requires passing an examination, the six months period begins after the announcement of the examination results for the first examination available after a student completes an applicable educational program.
- "Placement Rate Employed in the Field" is calculated by dividing the number of graduates gainfully employed in the field by the number of graduates available for employment.
- "Number of Graduates Taking Exam" is the number of graduates who took the first available exam in the reported calendar year.
- "First Available Exam Date" is the date for the first available exam after a student completed a program.
- "Passage Rate" is calculated by dividing the number of graduates who passed the exam by the number of graduates who took the reported licensing exam.
- "Number Who Passed First Available Exam" is the number of graduates who took and passed the first available licensing exam after completing the program.
- "Salary" is as reported by graduate or graduate's employer.
- "No Salary Information Reported" is the number of graduates for whom, after making reasonable attempts, the school was not able to obtain salary information.



## NURSE ASSISTANT TRAINING PROGRAM (160 HOURS)

#### **ON-TIME COMPLETION RATES (GRADUATION RATES)**

(Includes data for the two calendar years prior to reporting)

Calendar Year	Number of Students Who Began the Program	Students Available for Graduation	Number of On-Time Graduates	On-Time Completion Rates
2017	46	46	41	89%
2018	70	70	53	76%

|--|

Initial only after you have sufficient time to read and understand the information.

#### **JOB PLACEMENT RATES**

(Includes data for the two calendar years prior to reporting)

Calendar Year	Number of Students Who Began Program	Number of Graduates	Graduates Available for Employment	Graduates Employed in the Field	Placement Rate % Employed in the Field
2017	46	41	41	36	88%
2018	70	53	53	53	100%

You may obtain from the institution a list of the employment positions determined to be in the field for which a student received education and training. (Consult the admissions office for a list of employment positions.)

#### **GAINFULLY EMPLOYED CATEGORIES**

Includes data for the two calendar years prior to reporting.

#### Part-Time vs. Full-Time Employment

Calendar Year	Graduates Employed in the Field 20-29 Hours Per Week	Graduates Employed in the Field at Least 30 Hours Per Week	Total Graduates Employed in the Field
2017	7	29	36
2018	15	38	53

#### Single Position vs. Concurrent Aggregated Position

Calendar Year	Graduates Employed in the Field in a Single Position	Graduates Employed in the Field in Concurrent Aggregated Positions	Total Graduates Employed in the Field
2017	36	0	36
2018	53	0	53

#### Self-Employed / Freelance Positions

Calendar Year	Graduates Employed who are Self-Employed or Working Freelance	Total Graduates Employed in the Field
2017	0	36
2018	0	53

#### Institutional Employment

Calendar	Graduates Employed in the Field who are Employed by the Institution, an Employer Owned by the	Total Graduates Employed
Year	Institution, or an Employer who Shares Ownership with the Institution	in the Field
2017	0	36
2018	0	53

Student's Initials:	Date:	

Initial only after you have sufficient time to read and understand the information.



# **LICENSE EXAMINATION PASSAGE RATES**

Includes data for the two calendar years prior to reporting.

Calendar Year	Number of Graduates in Calendar Year	Number of Graduates Taking Exam	Number Who Passed First Available Exam	Number Who Failed First Available Exam	Passage Rate
2017	41	39	38	1	97%
2018	53	53	42	11	79%

Licensure ex from # gradu	amination passage data is ates.	not available from t	he state agend	cy administeri	ing the exami	nation. We a	re unable to collect date
Student's Ini	tials:	Date:					
Initial only a	fter you have sufficient ti	me to read and unde	erstand the inf	Cormation.			
SALARY AND	WAGE INFORMATION						
Includes data	for the two calendar yea	rs prior to reporting.					
Annual salary	and wages reported for gr	aduates employed in	the field.				
Calendar Year	Graduates Available for Employment	Graduates Employed in Field	\$20,001 - \$25,000	\$35,001 - \$40,000	\$40,001 - \$45,000	\$45,001 - \$50,000	No Salary Information Reported
2017	41	36	36	0	0	0	0
2018	53	53	38	0	0	0	15
Initial only a	tials:  fter you have sufficient ti  UCATIONAL PROGRAM  s for the program for stu	me to read and unde	erstand the inf	Formation.		170 00) Add	itional charges may be
	e program is not complet		m-time in (20	117. \$1420.00	) (2016. <b>\$</b> 1-	+70.00). Add	monar charges may be
Student's Ini	tials:	Date:					
Initial only a	fter you have sufficient ti	me to read and unde	erstand the inf	formation.			
FEDERAL ST	TUDENT LOAN DEBT						
	Curam College of Nursing iteria that would allow its					oes not meet	the U.S. Department of
Student's Ini	tials:	Date:					
Initial only a	fter you have sufficient ti	me to read and unde	erstand the inf	formation.			





This fact sheet is filed with the Bureau for Private Postsecondary Education. Regardless of any information you may have relating to completion rates, starting salaries, or license exam passage rates, this fact sheet contains the information as calculated pursuant to state law.

Any questions a student may have regarding this fact sheer that have not been satisfactorily answered by the institution may be directed to the:

#### **Bureau for Private Postsecondary Education**

1747 North Market Blvd., Suite 225 Sacramento, CA 95834 www.bppe.ca.gov

Toll-free telephone number: (888) 370-7589

Student Name – Print	•
Student Signature	Date



The student has the right to cancel his or her enrollment agreement for a course of instruction, without any penalty or obligations, through attendance at the first class session, or the seventh day after enrollment, whichever is later. A student may not cancel by telephoning the school or not attending the class. After the end of cancellation period, the student also has the right to stop school at any time; and has the right to receive a pro rata refund if the student has completed 60 percent or less of the program less the registration fee and uniforms. The refund is to be paid within 30 days after cancellation date. Cancellation must be made in writing and delivered via U.S Postal Service or hand delivered to the following address:



- "Number of Students Who Began the Program" means the number of students who began a program who were scheduled to complete the program within 100% of the published program length within the reporting calendar year and excludes all students who cancelled during the cancellation period.
- "Students Available for Graduation" is the number of students who began the program minus the number of students who have died, been incarcerated, or been called to active military duty.
- "Number of On-time Graduates" is the number of students who completed the program within 100% of the published program length within the reporting calendar year.
- "On-time Completion Rate" is the number of on-time graduates divided by the number of students available for graduation.
- "150% Graduates" is the number of students who completed the program within 150% of the program length (includes on-time graduates).
- "150% Completion Rate" is the number of students who completed the program in the reported calendar year within 150% of the published program length, including on-time graduates, divided by the number of students available for graduation.
- "Graduates Available for Employment" means the number of graduates minus the number of graduates unavailable for employment.
- "Graduates Unavailable for Employment" means the graduates who, after graduation, die, become incarcerated, are called to active military duty, are international students that leave the United States or do not have a visa allowing employment in the United States, or are continuing their education in an accredited or bureau-approved postsecondary institution.
- "Graduates Employed in the Field" means graduates who beginning within six months after a student completes the applicable educational program are gainfully employed, whose employment has been reported, and for whom the institution has documented verification of employment. For occupations for which the state requires passing an examination, the six months period begins after the announcement of the examination results for the first examination available after a student completes an applicable educational program.
- "Placement Rate Employed in the Field" is calculated by dividing the number of graduates gainfully employed in the field by the number of graduates available for employment.
- "Number of Graduates Taking Exam" is the number of graduates who took the first available exam in the reported calendar year.
- "First Available Exam Date" is the date for the first available exam after a student completed a program.
- "Passage Rate" is calculated by dividing the number of graduates who passed the exam by the number of graduates who took the reported licensing exam.
- "Number Who Passed First Available Exam" is the number of graduates who took and passed the first available licensing exam after completing the program.
- "Salary" is as reported by graduate or graduate's employer.
- "No Salary Information Reported" is the number of graduates for whom, after making reasonable attempts, the school was not able to obtain salary information.



# **NUTRITION FOR NURSES (36 HOURS)**

This is a prerequisite course and does not directly lead to employment.

## **ON-TIME COMPLETION RATES (GRADUATION RATES)**

(Includes data for the two calendar years prior to reporting) (This is a prerequisite course and does not directly lead to employment.)

Calendar Year	Number of Students Who Began the Program	Students Available for Graduation	Number of On-Time Graduates	On-Time Completion Rates
2017	6	5	5	83%
2018	30	30	20	67%

Student's Initials:	Date:
Student 5 miliais.	Date.

Initial only after you have sufficient time to read and understand the information.

#### JOB PLACEMENT RATES

(Includes data for the two calendar years prior to reporting) (This is a prerequisite course and does not directly lead to employment.)

Calendar Year	Number of Students Who Began Program	Number of Graduates	Graduates Available for Employment	Graduates Employed in the Field	Placement Rate % Employed in the Field
2017	n/a	n/a	n/a	n/a	n/a
2018	n/a	n/a	n/a	n/a	n/a

## **GAINFULLY EMPLOYED CATEGORIES**

Includes data for the two calendar years prior to reporting. (This is a prerequisite course and does not directly lead to employment.)

## Part-Time vs. Full-Time Employment

Calendar Year	Graduates Employed in the Field 20-29 Hours Per Week	Graduates Employed in the Field at Least 30 Hours Per Week	Total Graduates Employed in the Field
2017	n/a	n/a	n/a
2018	n/a	n/a	n/a

#### Single Position vs. Concurrent Aggregated Position

Calendar Year	Graduates Employed in the Field in a Single Position	Graduates Employed in the Field in Concurrent Aggregated Positions	Total Graduates Employed in the Field
2017	n/a	n/a	n/a
2018	n/a	n/a	n/a

#### Self-Employed / Freelance Positions

Calendar Year	Graduates Employed who are Self-Employed or Working Freelance	Total Graduates Employed in the Field
2017	n/a	n/a
2018	n/a	n/a

#### Institutional Employment

Calendar Year	Graduates Employed in the Field who are Employed by the Institution, an Employer Owned by the Institution, or an Employer who Shares Ownership with the Institution	Total Graduates Employed in the Field
2017	n/a	n/a
2018	n/a	n/a

Initial only after you have sufficient time to read and understand the information.

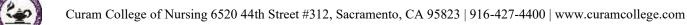


## **LICENSE EXAMINATION PASSAGE RATES**

Includes data for the two calendar years prior to reporting. (*This is a prerequisite course and does not have a state certification or licensing examination.*)

Calendar Year	Number of Graduates in Calendar Year	Number of Graduates Taking Exam	Number Who Passed First Available Exam	Number Who Failed First Available Exam	Passage Rate
2017	n/a	n/a	n/a	n/a	n/a
2018	n/a	n/a	n/a	n/a	n/a

Licensure ex from # gradu	amination passage data is lates.	not available from t	he state agen	cy administer	ing the exami	nation. We a	re unable to collect date
Student's Ini	tials:	Date:					
Initial only a	fter you have sufficient ti	me to read and unde	erstand the inf	formation.			
SALARY ANI	WAGE INFORMATION						
Includes data	a for the two calendar yea	rs prior to reporting.	. (This is a pr	erequisite cou	ırse and does	not directly	lead to employment.)
Annual salary	and wages reported for gr	aduates employed in	the field.				
Calendar Year	Graduates Available for Employment	Graduates Employed in Field	\$20,001 - \$25,000	\$35,001 - \$40,000	\$40,001 - \$45,000	\$45,001 - \$50,000	No Salary Information Reported
2017	n/a	n/a	n/a	n/a	n/a	n/a	n/a
2018	n/a	n/a	n/a	n/a	n/a	n/a	n/a
lead to employ Student's Ini	tials:	Date:			-	equisite cour	se unu uces nor un eeny
Initial only a	fter you have sufficient ti	me to read and unde	erstand the inf	formation.			
COST OF ED	UCATIONAL PROGRAM						
	s for the program for student is not completed on-tire		ime in (2017:	\$480.00)(20	018: \$485.00)	. Additional c	charges may be incurred
Student's Ini	Student's Initials:Date:						
Initial only a	fter you have sufficient ti	me to read and unde	erstand the int	formation.			
FEDERAL ST	TUDENT LOAN DEBT						
	Curam College of Nursing iteria that would allow its					oes not meet	the U.S. Department of
Student's Ini	tials:	Date:					
Initial only a	fter you have sufficient ti	me to read and unde	erstand the inf	formation.			





This fact sheet is filed with the Bureau for Private Postsecondary Education. Regardless of any information you may have relating to completion rates, starting salaries, or license exam passage rates, this fact sheet contains the information as calculated pursuant to state law.

Any questions a student may have regarding this fact sheer that have not been satisfactorily answered by the institution may be directed to the:

#### **Bureau for Private Postsecondary Education**

1747 North Market Blvd., Suite 225 Sacramento, CA 95834 www.bppe.ca.gov

Toll-free telephone number: (888) 370-7589

Student Name – Print	•
Student Signature	Date
School Official	



The student has the right to cancel his or her enrollment agreement for a course of instruction, without any penalty or obligations, through attendance at the first class session, or the seventh day after enrollment, whichever is later. A student may not cancel by telephoning the school or not attending the class. After the end of cancellation period, the student also has the right to stop school at any time; and has the right to receive a pro rata refund if the student has completed 60 percent or less of the program less the registration fee and uniforms. The refund is to be paid within 30 days after cancellation date. Cancellation must be made in writing and delivered via U.S Postal Service or hand delivered to the following address:



- "Number of Students Who Began the Program" means the number of students who began a program who were scheduled to complete the program within 100% of the published program length within the reporting calendar year and excludes all students who cancelled during the cancellation period.
- "Students Available for Graduation" is the number of students who began the program minus the number of students who have died, been incarcerated, or been called to active military duty.
- "Number of On-time Graduates" is the number of students who completed the program within 100% of the published program length within the reporting calendar year.
- "On-time Completion Rate" is the number of on-time graduates divided by the number of students available for graduation.
- "150% Graduates" is the number of students who completed the program within 150% of the program length (includes on-time graduates).
- "150% Completion Rate" is the number of students who completed the program in the reported calendar year within 150% of the published program length, including on-time graduates, divided by the number of students available for graduation.
- "Graduates Available for Employment" means the number of graduates minus the number of graduates unavailable for employment.
- "Graduates Unavailable for Employment" means the graduates who, after graduation, die, become incarcerated, are called to active military duty, are international students that leave the United States or do not have a visa allowing employment in the United States, or are continuing their education in an accredited or bureau-approved postsecondary institution.
- "Graduates Employed in the Field" means graduates who beginning within six months after a student completes the applicable educational program are gainfully employed, whose employment has been reported, and for whom the institution has documented verification of employment. For occupations for which the state requires passing an examination, the six months period begins after the announcement of the examination results for the first examination available after a student completes an applicable educational program.
- "Placement Rate Employed in the Field" is calculated by dividing the number of graduates gainfully employed in the field by the number of graduates available for employment.
- "Number of Graduates Taking Exam" is the number of graduates who took the first available exam in the reported calendar year.
- "First Available Exam Date" is the date for the first available exam after a student completed a program.
- "Passage Rate" is calculated by dividing the number of graduates who passed the exam by the number of graduates who took the reported licensing exam.
- "Number Who Passed First Available Exam" is the number of graduates who took and passed the first available licensing exam after completing the program.
- "Salary" is as reported by graduate or graduate's employer.
- "No Salary Information Reported" is the number of graduates for whom, after making reasonable attempts, the school was not able to obtain salary information.



# **PEDIATRIC NURSING (45 HOURS)**

This is a prerequisite course and does not directly lead to employment.

# **ON-TIME COMPLETION RATES (GRADUATION RATES)**

(Includes data for the two calendar years prior to reporting)

Calendar Year	Number of Students Who Began the Program	Students Available for Graduation	Number of On-Time Graduates	On-Time Completion Rates
2017	35	35	35	100%
2018	24	24	24	100%

Student's Initials:	Date:
Student 5 miliais.	Date.

Initial only after you have sufficient time to read and understand the information.

#### JOB PLACEMENT RATES

(Includes data for the two calendar years prior to reporting) (This is a prerequisite course and does not directly lead to employment.)

Calendar Year	Number of Students Who Began Program	Number of Graduates	Graduates Available for Employment	Graduates Employed in the Field	Placement Rate % Employed in the Field
2017	n/a	n/a	n/a	n/a	n/a
2018	n/a	n/a	n/a	n/a	n/a

You may obtain from the institution a list of the employment positions determined to be in the field for which a student received education and training. (*This is a prerequisite course and does not directly lead to employment*.)

#### **GAINFULLY EMPLOYED CATEGORIES**

Includes data for the two calendar years prior to reporting. (This is a prerequisite course and does not directly lead to employment.)

#### Part-Time vs. Full-Time Employment

Calendar Year	Graduates Employed in the Field 20-29 Hours Per Week	Graduates Employed in the Field at Least 30 Hours Per Week	Total Graduates Employed in the Field
2017	n/a	n/a	n/a
2018	n/a	n/a	n/a

#### Single Position vs. Concurrent Aggregated Position

Calendar Year	Graduates Employed in the Field in a Single Position	Graduates Employed in the Field in Concurrent Aggregated Positions	Total Graduates Employed in the Field
2017	n/a	n/a	n/a
2018	n/a	n/a	n/a

#### Self-Employed / Freelance Positions

Calendar Year	Graduates Employed who are Self-Employed or Working Freelance	Total Graduates Employed in the Field
2017	n/a	n/a
2018	n/a	n/a

#### Institutional Employment

Calendar Year	Graduates Employed in the Field who are Employed by the Institution, an Employer Owned by the Institution, or an Employer who Shares Ownership with the Institution	Total Graduates Employed in the Field
2017	n/a	n/a
2018	n/a	n/a

Student's Initials:	Date	<b>:</b>



Curam College of Nursing 6520 44th Street #312, Sacramento, CA 95823 | 916-427-4400 | www.curamcollege.com

Initial only after you have sufficient time to read and understand the information.

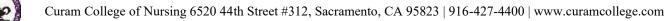
### **LICENSE EXAMINATION PASSAGE RATES**

Includes data for the two calendar years prior to reporting. (*This is a prerequisite course and does not have a state certification or licensing examination.*)

Calendar Year	Number of Graduates in Calendar Year	Number of Graduates Taking Exam	Number Who Passed First Available Exam	Number Who Failed First Available Exam	Passage Rate
2017	n/a	n/a	n/a	n/a	n/a
2018	n/a	n/a	n/a	n/a	n/a

Licensure examination passage data is not available from the state agency administering the examination. We are unable to collect date

from # gradu	ates.						
Student's Init	tials:	Date:					
Initial only at	fter you have sufficient ti	ime to read and unde	erstand the inf	ormation.			
SALARY AND	WAGE INFORMATION						
Includes data	for the two calendar year	rs prior to reporting.	(This is a pre	erequisite cou	ırse and does	not directly l	lead to employment.)
Annual salary	and wages reported for gr	aduates employed in	the field.				
Calendar Year	Graduates Available for Employment	Graduates Employed in Field	\$20,001 - \$25,000	\$35,001 - \$40,000	\$40,001 - \$45,000	\$45,001 - \$50,000	No Salary Information Reported
2017	n/a	n/a	n/a	n/a	n/a	n/a	n/a
2018	n/a	n/a	n/a	n/a	n/a	n/a	n/a
Initial only at COST OF EDU  Total charges incurred if the	tials:  fter you have sufficient to  UCATIONAL PROGRAM  Is for the program for stue program is not complete	ime to read and unde adents completing or ted on-time.	erstand the information of the i	Formation. 17: \$1385.00	0) (2018: \$13	346.00). Add	itional charges may be
Student's Init	tials:	Date:					
Initial only at	fter you have sufficient ti	me to read and unde	erstand the inf	ormation.			
FEDERAL ST	UDENT LOAN DEBT						
	uram College of Nursing teria that would allow its					oes not meet t	the U.S. Department of
Student's Init	tials:	Date:					
Initial only at	fter you have sufficient ti	me to read and unde	erstand the inf	ormation.			





This fact sheet is filed with the Bureau for Private Postsecondary Education. Regardless of any information you may have relating to completion rates, starting salaries, or license exam passage rates, this fact sheet contains the information as calculated pursuant to state law.

Any questions a student may have regarding this fact sheer that have not been satisfactorily answered by the institution may be directed to the:

#### **Bureau for Private Postsecondary Education**

1747 North Market Blvd., Suite 225 Sacramento, CA 95834 www.bppe.ca.gov

Toll-free telephone number: (888) 370-7589

Fax: (916) 263-1897

Student Name – Print	•
Student Signature	Date



## "STUDENT'S RIGHT TO CANCEL"

The student has the right to cancel his or her enrollment agreement for a course of instruction, without any penalty or obligations, through attendance at the first class session, or the seventh day after enrollment, whichever is later. A student may not cancel by telephoning the school or not attending the class. After the end of cancellation period, the student also has the right to stop school at any time; and has the right to receive a pro rata refund if the student has completed 60 percent or less of the program less the registration fee and uniforms. The refund is to be paid within 30 days after cancellation date. Cancellation must be made in writing and delivered via U.S Postal Service or hand delivered to the following address:

Program Director Curam College of Nursing 6520 44th Street Suite #312 Sacramento, CA 95823



#### **DEFINITIONS**

- "Number of Students Who Began the Program" means the number of students who began a program who were scheduled to complete the program within 100% of the published program length within the reporting calendar year and excludes all students who cancelled during the cancellation period.
- "Students Available for Graduation" is the number of students who began the program minus the number of students who have died, been incarcerated, or been called to active military duty.
- "Number of On-time Graduates" is the number of students who completed the program within 100% of the published program length within the reporting calendar year.
- "On-time Completion Rate" is the number of on-time graduates divided by the number of students available for graduation.
- "150% Graduates" is the number of students who completed the program within 150% of the program length (includes on-time graduates).
- "150% Completion Rate" is the number of students who completed the program in the reported calendar year within 150% of the published program length, including on-time graduates, divided by the number of students available for graduation.
- "Graduates Available for Employment" means the number of graduates minus the number of graduates unavailable for employment.
- "Graduates Unavailable for Employment" means the graduates who, after graduation, die, become incarcerated, are called to active military duty, are international students that leave the United States or do not have a visa allowing employment in the United States, or are continuing their education in an accredited or bureau-approved postsecondary institution.
- "Graduates Employed in the Field" means graduates who beginning within six months after a student completes the applicable educational program are gainfully employed, whose employment has been reported, and for whom the institution has documented verification of employment. For occupations for which the state requires passing an examination, the six months period begins after the announcement of the examination results for the first examination available after a student completes an applicable educational program.
- "Placement Rate Employed in the Field" is calculated by dividing the number of graduates gainfully employed in the field by the number of graduates available for employment.
- "Number of Graduates Taking Exam" is the number of graduates who took the first available exam in the reported calendar year.
- "First Available Exam Date" is the date for the first available exam after a student completed a program.
- "Passage Rate" is calculated by dividing the number of graduates who passed the exam by the number of graduates who took the reported licensing exam.
- "Number Who Passed First Available Exam" is the number of graduates who took and passed the first available licensing exam after completing the program.
- "Salary" is as reported by graduate or graduate's employer.
- "No Salary Information Reported" is the number of graduates for whom, after making reasonable attempts, the school was not able to obtain salary information.



# School Performance Fact Sheet Calendar Years 2017 & 2018

## PHARMACOLOGY FOR NURSES (54 HOURS)

This is a prerequisite course and does not directly lead to employment.

## **ON-TIME COMPLETION RATES (GRADUATION RATES)**

(Includes data for the two calendar years prior to reporting)

Calendar Year	Number of Students Who Began the Program	Students Available for Graduation	Number of On-Time Graduates	On-Time Completion Rates
2017	12	12	10	83%
2018	48	48	39	81%

Student's Initials:	Date:
Student 5 millions.	Date.

Initial only after you have sufficient time to read and understand the information.

#### JOB PLACEMENT RATES

(Includes data for the two calendar years prior to reporting) (This is a prerequisite course and does not directly lead to employment.)

Calendar Year	Number of Students Who Began Program	Number of Graduates	Graduates Available for Employment	Graduates Employed in the Field	Placement Rate % Employed in the Field
2017	n/a	n/a	n/a	n/a	n/a
2018	n/a	n/a	n/a	n/a	n/a

You may obtain from the institution a list of the employment positions determined to be in the field for which a student received education and training. (*This is a prerequisite course and does not directly lead to employment*.)

#### **GAINFULLY EMPLOYED CATEGORIES**

Includes data for the two calendar years prior to reporting. (This is a prerequisite course and does not directly lead to employment.)

#### Part-Time vs. Full-Time Employment

Calendar Year	Graduates Employed in the Field 20-29 Hours Per Week	Graduates Employed in the Field at Least 30 Hours Per Week	Total Graduates Employed in the Field
2017	n/a	n/a	n/a
2018	n/a	n/a	n/a

### Single Position vs. Concurrent Aggregated Position

Calendar Year	Graduates Employed in the Field in a Single Position	Graduates Employed in the Field in Concurrent Aggregated Positions	Total Graduates Employed in the Field
2017	n/a	n/a	n/a
2018	n/a	n/a	n/a

#### Self-Employed / Freelance Positions

Calendar Year	Graduates Employed who are Self-Employed or Working Freelance	Total Graduates Employed in the Field
2017	n/a	n/a
2018	n/a	n/a

#### Institutional Employment

Calendar Year	Graduates Employed in the Field who are Employed by the Institution, an Employer Owned by the Institution, or an Employer who Shares Ownership with the Institution	Total Graduates Employed in the Field
2017	n/a	n/a
2018	n/a	n/a

Student's Initials:	Date:	



Curam College of Nursing 6520 44th Street #312, Sacramento, CA 95823 | 916-427-4400 | www.curamcollege.com

Initial only after you have sufficient time to read and understand the information.

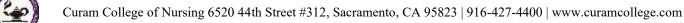
### **LICENSE EXAMINATION PASSAGE RATES**

Includes data for the two calendar years prior to reporting. (This is a prerequisite course and does not have a state certification or licensing examination.)

Calendar Year	Number of Graduates in Calendar Year	Number of Graduates Taking Exam	Number Who Passed First Available Exam	Number Who Failed First Available Exam	Passage Rate
2017	n/a	n/a	n/a	n/a	n/a
2018	n/a	n/a	n/a	n/a	n/a

Licensure examination passage data is not available from the state agency administering the examination. We are unable to collect date

from # gradu	iates.						
Student's Ini	tials:	Date:					
Initial only a	fter you have sufficient to	ime to read and unde	erstand the inf	formation.			
SALARY AND	WAGE INFORMATION						
Includes data	a for the two calendar yea	ers prior to reporting.	. (This is a pr	erequisite coi	ırse and does	not directly	lead to employment.)
Annual salary	and wages reported for gr	aduates employed in	the field.				
Calendar Year	Graduates Available for Employment	Graduates Employed in Field	\$20,001 - \$25,000	\$35,001 - \$40,000	\$40,001 - \$45,000	\$45,001 - \$50,000	No Salary Information Reported
2017	n/a	n/a	n/a	n/a	n/a	n/a	n/a
2018	n/a	n/a	n/a	n/a	n/a	n/a	n/a
Initial only a  COST OF ED  Total charges	tials: fter you have sufficient to UCATIONAL PROGRAM s for the program for stud m is not completed on-tir	ime to read and unde	erstand the int	formation.		. Additional c	harges may be incurred
Student's Ini	tials:	Date:					
Initial only a	fter you have sufficient to	ime to read and unde	erstand the inf	formation.			
FEDERAL ST	TUDENT LOAN DEBT						
	Curam College of Nursing iteria that would allow its					oes not meet	the U.S. Department of
Student's Ini	tials:	Date:					
Initial only a	fter you have sufficient to	ime to read and unde	erstand the inf	formation.			





This fact sheet is filed with the Bureau for Private Postsecondary Education. Regardless of any information you may have relating to completion rates, starting salaries, or license exam passage rates, this fact sheet contains the information as calculated pursuant to state law.

Any questions a student may have regarding this fact sheer that have not been satisfactorily answered by the institution may be directed to the:

#### **Bureau for Private Postsecondary Education**

1747 North Market Blvd., Suite 225 Sacramento, CA 95834 www.bppe.ca.gov

Toll-free telephone number: (888) 370-7589

Fax: (916) 263-1897

Student Name – Print		
Student Signature	Date	
School Official	Date	



## "STUDENT'S RIGHT TO CANCEL"

The student has the right to cancel his or her enrollment agreement for a course of instruction, without any penalty or obligations, through attendance at the first class session, or the seventh day after enrollment, whichever is later. A student may not cancel by telephoning the school or not attending the class. After the end of cancellation period, the student also has the right to stop school at any time; and has the right to receive a pro rata refund if the student has completed 60 percent or less of the program less the registration fee and uniforms. The refund is to be paid within 30 days after cancellation date. Cancellation must be made in writing and delivered via U.S Postal Service or hand delivered to the following address:

Program Director Curam College of Nursing 6520 44th Street Suite #312 Sacramento, CA 95823



#### **DEFINITIONS**

- "Number of Students Who Began the Program" means the number of students who began a program who were scheduled to complete the program within 100% of the published program length within the reporting calendar year and excludes all students who cancelled during the cancellation period.
- "Students Available for Graduation" is the number of students who began the program minus the number of students who have died, been incarcerated, or been called to active military duty.
- "Number of On-time Graduates" is the number of students who completed the program within 100% of the published program length within the reporting calendar year.
- "On-time Completion Rate" is the number of on-time graduates divided by the number of students available for graduation.
- "150% Graduates" is the number of students who completed the program within 150% of the program length (includes on-time graduates).
- "150% Completion Rate" is the number of students who completed the program in the reported calendar year within 150% of the published program length, including on-time graduates, divided by the number of students available for graduation.
- "Graduates Available for Employment" means the number of graduates minus the number of graduates unavailable for employment.
- "Graduates Unavailable for Employment" means the graduates who, after graduation, die, become incarcerated, are called to active military duty, are international students that leave the United States or do not have a visa allowing employment in the United States, or are continuing their education in an accredited or bureau-approved postsecondary institution.
- "Graduates Employed in the Field" means graduates who beginning within six months after a student completes the applicable educational program are gainfully employed, whose employment has been reported, and for whom the institution has documented verification of employment. For occupations for which the state requires passing an examination, the six months period begins after the announcement of the examination results for the first examination available after a student completes an applicable educational program.
- "Placement Rate Employed in the Field" is calculated by dividing the number of graduates gainfully employed in the field by the number of graduates available for employment.
- "Number of Graduates Taking Exam" is the number of graduates who took the first available exam in the reported calendar year.
- "First Available Exam Date" is the date for the first available exam after a student completed a program.
- "Passage Rate" is calculated by dividing the number of graduates who passed the exam by the number of graduates who took the reported licensing exam.
- "Number Who Passed First Available Exam" is the number of graduates who took and passed the first available licensing exam after completing the program.
- "Salary" is as reported by graduate or graduate's employer.
- "No Salary Information Reported" is the number of graduates for whom, after making reasonable attempts, the school was not able to obtain salary information.



# School Performance Fact Sheet Calendar Years 2017 & 2018

## **VOCATIONAL NURSING PROGRAM (1720 HOURS)**

#### **ON-TIME COMPLETION RATES (GRADUATION RATES)**

(Includes data for the two calendar years prior to reporting)

Calendar Year	Number of Students Who Began the Program	Students Available for Graduation	Number of On-Time Graduates	On-Time Completion Rates
2017	45	38	38	84%
2018	49	49	40	82%

Student's Initials: \_\_\_\_\_ Date: \_\_\_\_

Initial only after you have sufficient time to read and understand the information.

#### **JOB PLACEMENT RATES**

(Includes data for the two calendar years prior to reporting)

Calendar Year	Number of Students Who Began Program	Number of Graduates	Graduates Available for Employment	Graduates Employed in the Field	Placement Rate % Employed in the Field
2017	45	38	24	21	88%
2018	49	40	28	28	100%

You may obtain from the institution a list of the employment positions determined to be in the field for which a student received education and training. (Consult the admissions office for a list of employment positions.)

#### **GAINFULLY EMPLOYED CATEGORIES**

Includes data for the two calendar years prior to reporting.

#### Part-Time vs. Full-Time Employment

	Calendar Year	Graduates Employed in the Field 20-29 Hours Per Week	Graduates Employed in the Field at Least 30 Hours Per Week	Total Graduates Employed in the Field
ſ	2017	0	21	21
Ī	2018	0	28	28

#### Single Position vs. Concurrent Aggregated Position

Calendar Year	Graduates Employed in the Field in a Single Position	Graduates Employed in the Field in Concurrent Aggregated Positions	Total Graduates Employed in the Field
2017	21	0	21
2018	28	0	28

#### Self-Employed / Freelance Positions

Calendar Year	Graduates Employed who are Self-Employed or Working Freelance	Total Graduates Employed in the Field
2017	0	21
2018	0	28

#### **Institutional Employment**

Calendar	Graduates Employed in the Field who are Employed by the Institution, an Employer Owned by the	Total Graduates Employed
Year	Institution, or an Employer who Shares Ownership with the Institution	in the Field
2017	0	21
2018	0	28

Student's Initials:	Date:	

Initial only after you have sufficient time to read and understand the information.



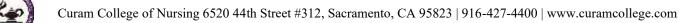
## **LICENSE EXAMINATION PASSAGE RATES**

Includes data for the two calendar years prior to reporting.

Calendar Year	Number of Graduates in Calendar Year	Number of Graduates Taking Exam	Number Who Passed First Available Exam	Number Who Failed First Available Exam	Passage Rate
2017	38	24	19	5	79%
2018	40	28	19	9	68%

Licensure examination passage data is not available from the state agency administering the examination. We are unable to collect date

from # gradu	ates.		C	•			
Student's Ini	tials:	Date:					
Initial only a	Initial only after you have sufficient time to read and understand the information.						
SALARY AND	WAGE INFORMATION						
Includes data	for the two calendar year	rs prior to reporting.					
Annual salary	and wages reported for gr	aduates employed in	the field.				
Calendar Year	Graduates Available for Employment	Graduates Employed in Field	\$20,001 - \$25,000	\$35,001 - \$40,000	\$40,001 - \$45,000	\$45,001 - \$50,000	No Salary Information Reported
2017 2018	24 28	21 28	0	0	0 5	21 23	0
	tials:tter you have sufficient ti						
-	UCATIONAL PROGRAM						
Total charges	s for the program for stude e program is not complet		time in (2017	7: \$25,457.00	) (2018: \$25,	418.00). Add	litional charges may be
Student's Ini	tials:	Date:					
Initial only a	fter you have sufficient ti	me to read and unde	rstand the inf	ormation.			
FEDERAL STUDENT LOAN DEBT							
Students at Curam College of Nursing are not eligible for federal student loans. This institution does not meet the U.S. Department of Education criteria that would allow its students to participate in federal student aid programs.							
Student's Ini	Student's Initials:Date:						
Initial only after you have sufficient time to read and understand the information.							





This fact sheet is filed with the Bureau for Private Postsecondary Education. Regardless of any information you may have relating to completion rates, starting salaries, or license exam passage rates, this fact sheet contains the information as calculated pursuant to state law.

Any questions a student may have regarding this fact sheer that have not been satisfactorily answered by the institution may be directed to the:

#### **Bureau for Private Postsecondary Education**

1747 North Market Blvd., Suite 225 Sacramento, CA 95834 www.bppe.ca.gov

Toll-free telephone number: (888) 370-7589

Fax: (916) 263-1897

Student Name – Print		
Student Signature	Date	
School Official	Date	



## "STUDENT'S RIGHT TO CANCEL"

The student has the right to cancel his or her enrollment agreement for a course of instruction, without any penalty or obligations, through attendance at the first class session, or the seventh day after enrollment, whichever is later. A student may not cancel by telephoning the school or not attending the class. After the end of cancellation period, the student also has the right to stop school at any time; and has the right to receive a pro rata refund if the student has completed 60 percent or less of the program less the registration fee and uniforms. The refund is to be paid within 30 days after cancellation date. Cancellation must be made in writing and delivered via U.S Postal Service or hand delivered to the following address:

Program Director Curam College of Nursing 6520 44th Street Suite #312 Sacramento, CA 95823



#### **DEFINITIONS**

- "Number of Students Who Began the Program" means the number of students who began a program who were scheduled to complete the program within 100% of the published program length within the reporting calendar year and excludes all students who cancelled during the cancellation period.
- "Students Available for Graduation" is the number of students who began the program minus the number of students who have died, been incarcerated, or been called to active military duty.
- "Number of On-time Graduates" is the number of students who completed the program within 100% of the published program length within the reporting calendar year.
- "On-time Completion Rate" is the number of on-time graduates divided by the number of students available for graduation.
- "150% Graduates" is the number of students who completed the program within 150% of the program length (includes on-time graduates).
- "150% Completion Rate" is the number of students who completed the program in the reported calendar year within 150% of the published program length, including on-time graduates, divided by the number of students available for graduation.
- "Graduates Available for Employment" means the number of graduates minus the number of graduates unavailable for employment.
- "Graduates Unavailable for Employment" means the graduates who, after graduation, die, become incarcerated, are called to active military duty, are international students that leave the United States or do not have a visa allowing employment in the United States, or are continuing their education in an accredited or bureau-approved postsecondary institution.
- "Graduates Employed in the Field" means graduates who beginning within six months after a student completes the applicable educational program are gainfully employed, whose employment has been reported, and for whom the institution has documented verification of employment. For occupations for which the state requires passing an examination, the six months period begins after the announcement of the examination results for the first examination available after a student completes an applicable educational program.
- "Placement Rate Employed in the Field" is calculated by dividing the number of graduates gainfully employed in the field by the number of graduates available for employment.
- "Number of Graduates Taking Exam" is the number of graduates who took the first available exam in the reported calendar year.
- "First Available Exam Date" is the date for the first available exam after a student completed a program.
- "Passage Rate" is calculated by dividing the number of graduates who passed the exam by the number of graduates who took the reported licensing exam.
- "Number Who Passed First Available Exam" is the number of graduates who took and passed the first available licensing exam after completing the program.
- "Salary" is as reported by graduate or graduate's employer.
- "No Salary Information Reported" is the number of graduates for whom, after making reasonable attempts, the school was not able to obtain salary information.