355 VIA VERA CRUZ #3, SAN MARCOS, CA 92078

760.744.7900 WWW.PIC.EDU

SCHOOL PERFORMANCE FACT SHEET CALENDAR YEARS 2017 & 2018

Cosmetology - Program Length: 1600 Clock Hours

On-Time Completion Rates (Graduation Rates)

Includes data for the two calendar years prior to reporting.

Calendar Year	Number of Students Who Began the Program	Students Available for Graduation	Number of On-Time Graduates	On-Time Completion Rate
2017	44	44	2	5%
2018	70	70	8	11%

Student's Initials: _____ Date: ____

Initial only after you have had sufficient time to read and understand the information.

Students Completing Within 150% of the Published Program Length

Calendar Year	Number of Students Who Began the Program	Students Available for Graduation	150% Graduates	150% Completion Rate
2015	72	72	55	76%
2016	70	70	61	87%
2017	44	44	36	82%
2018	70	70	54	77%

Student's Initials: _____ Date: _____ Initial only after you have had sufficient time to read and understand the information.

355 VIA VERA CRUZ #3, SAN MARCOS, CA 92078

760.744.7900

WWW.PIC.EDU

Job Placement Rates (includes data for the two calendar years prior to reporting)

Calendar Year	Number of Students Who Began Program	Number of Graduates	Graduates Available for Employment	Graduates Employed in the Field	Placement Rate % Employed in the Field
2017	44	39	39	26	67%
2018	70	50	50	32	64%

You may obtain from the Institution's Administrative Office a list of the employment positions determined to be in the field for which a student received education and training.

Student's Initials: _____ Date: _____ Initial only after you have had sufficient time to read and understand the information.

Gainfully Employed Categories (includes data for the two calendar years prior to reporting)

Part-Time vs. Full-Time Employment

Calendar Year	Graduate Employed in the Field 20-29 Hours Per Week	Graduates Employed in the Field at Least 30 Hours Per Week	Total Graduates Employed in the Field		
2017	12	14	26		
2018	15	17	32		

Single Position vs. Concurrent Aggregated Position

Calendar Year	Graduate Employed in the Field in a Single Position	Graduates Employed in the Field in Concurrent Aggregated Positions	Total Graduates Employed in the Field
2017	26	0	26
2018	32	0	32

355 VIA VERA CRUZ #3, SAN MARCOS, CA 92078

760.744.7900

WWW.PIC.EDU

Self-Employed / Freelance Positions							
Calendar Year	Total Graduates Employed in the Field						
2017	1	26					
2018	0	32					

Institutional Employment

Calendar Year	Graduates Employed in the Field who are Employed by the Institution, an Employer Owned by the Institution, or an Employer who Shares Ownership with the Institution.	Total Graduates Employed in the Field		
2017	0	26		
2018	0	32		

Student's Initials: _____ Date: ____

Initial only after you have had sufficient time to read and understand the information.

License Examination Passage Rates (includes data for the two calendar years prior to reporting)

Calendar Year	Number of Graduates in Calendar Year	Number of Graduates Taking Exam	Number Who Passed First Available Exam	Number Who Failed First Available Exam	Passage Rate
2017	36	35	33	2	94%
2018	54	51	44	7	86%

Licensure examination passage data is not available from the state agency administering the examination. We are unable to collect data from 0 graduates.

Student's Initials: _____ Date: _____

Initial only after you have had sufficient time to read and understand the information.



355 VIA VERA CRUZ #3, SAN MARCOS, CA 92078

760.744.7900

WWW.PIC.EDU

Salary and Wage Information (includes data for the two calendar years prior to reporting)

Annual salary and wages reported for graduates employed in the field.

Year	Graduates Available for Employment	• •	\$0 -\$5,000	\$5,001 - \$10,000	\$10,001 -\$15,000	\$15,001 -\$20,000	\$20,001 -\$25,000	\$25,001 -\$30,000	\$30,001 -\$35,000	\$35,001 - \$40,000	\$40,001 - \$45,000	\$45,001 - \$50,000	\$50,001 - \$55,000	\$60,001 - \$65,000	No Salary Information Reported
2017	39	26	4	1	2	5	1	4	2	0	0	0	0	0	7
2018	50	32	1	0	0	9	4	2	0	1	0	1	1	1	12

You may obtain from the Institution's Administrative Office a list of objective sources of information used to substantiate the salary disclosure.

Student's Initials: _____ Date: _____ Initial only after you have had sufficient time to read and understand the information.

Cost of Educational Program

Total charges for the program for students completing on-time in 2017: \$21,150. Additional charges will not be incurred if the program is not completed on-time

Total charges for the program for students completing on-time in 2018: \$21,950. Additional charges will not be incurred if the program is not completed on-time.

Student's Initials:	Date:
Initial only after you have	had sufficient time to read and understand the information.

355 VIA VERA CRUZ #3, SAN MARCOS, CA 92078

760.744.7900

WWW.PIC.EDU

Federal Student Loan Debt

Calendar Year	Most recent three year cohort default rate, as reported by the United States Department of Education1	The percentage of enrolled students in 2017/18 receiving federal student loans to pay for this program.	The average amount of federal student loan debt of 2017/18 graduates who took out federal student loans at this institution.	of graduates in
2017	14%	82%	\$8,032	85%
2018	10%	84%	\$6,521	84%

¹ The percentage of students who defaulted on their federal student loans is called the Cohort Default Rate (CDR). It shows the percentage of this school's students who were more than 270 days (9 months) behind on their federal student loans within three years of when the first payment was due. This is the most recent CDR reported by the U.S. Department of Education.

Student's Initials: _____ Date: _____ Initial only after you have had sufficient time to read and understand the information.

This fact sheet is filed with the Bureau for Private Postsecondary Education. Regardless of any information you may have relating to completion rates, placement rates, starting salaries, or license exam passage rates, this fact sheet contains the information as calculated pursuant to state law.

Any questions a student may have regarding this fact sheet that have not been satisfactorily answered by the institution may be directed to the Bureau for Private Postsecondary Education at 2535 Capitol Oaks Drive, Suite 400, Sacramento, CA 95833, www.bppe.ca.gov, toll-free telephone number (888) 370-7589 or by fax (916) 263-1897.

Student Name - Print		
Student Signature	Date	
School Official	Date	

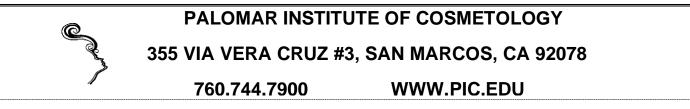
355 VIA VERA CRUZ #3, SAN MARCOS, CA 92078

760.744.7900

WWW.PIC.EDU

Definitions

- "Number of Students Who Began the Program" means the number of students who began a program who were scheduled to complete the program within 100% of the published program length within the reporting calendar year and excludes all students who cancelled during the cancellation period.
- "Students Available for Graduation" is the number of students who began the program minus the number of students who have died, been incarcerated, or been called to active military duty.
- "Number of On-time Graduates" is the number of students who completed the program within 100% of the published program length within the reporting calendar year.
- "On-time Completion Rate" is the number of on-time graduates divided by the number of students available for graduation.
- "150% Graduates" is the number of students who completed the program within 150% of the program length (includes on-time graduates).
- "150% Completion Rate" is the number of students who completed the program in the reported calendar year within 150% of the published program length, including on-time graduates, divided by the number of students available for graduation.
- "Graduates Available for Employment" means the number of graduates minus the number of graduates unavailable for employment.
- "Graduates Unavailable for Employment" means the graduates who, after graduation, die, become incarcerated, are called to active military duty, are international students that leave the United States or do not have a visa allowing employment in the United States, or are continuing their education in an accredited or bureau-approved postsecondary institution.
- "Graduates Employed in the Field" means graduates who beginning within six months after a student completes the applicable educational program are gainfully employed, whose employment has been reported, and for whom the institution has documented verification of employment. For occupations for which the state requires passing an examination, the six months period begins after the announcement of the examination results for the first examination available after a student completes an applicable educational program.
- "Placement Rate Employed in the Field" is calculated by dividing the number of graduates gainfully employed in the field by the number of graduates available for employment.
- "Number of Graduates Taking Exam" is the number of graduates who took the first available exam in the reported calendar year.
- "Passage Rate" is calculated by dividing the number of graduates who passed the exam by the number of graduates who took the reported licensing exam.
- "Number Who Passed First Available Exam" is the number of graduates who took and passed the first available licensing exam after completing the program.
- "Salary" is as reported by graduate or graduate's employer.



• "No Salary Information Reported" is the number of graduates for whom, after making reasonable attempts, the school was not able to obtain salary information.



355 VIA VERA CRUZ #3, SAN MARCOS, CA 92078

760.744.7900 WWW.PIC.EDU

STUDENT'S RIGHT TO CANCEL

A student has the right to cancel his or her agreement for a course of instruction, without any penalty or obligations, through attendance at the first class session ____/___, or the seventh calendar day after enrollment ____/___, whichever is later.

Notice of cancellation shall be in writing, and a withdrawal may be effectuated by the student's written notice or by the student's conduct, including, but not necessarily limited, to a student's lack of attendance. You will be given two notices of cancellation forms on or before the first day of class, but you can use any written notice that you wish.

Cancellation shall occur when the student gives written notice of cancellation at the address of the Institution shown at the top of the front page of the Enrollment Agreement. The student can do this by mail, email or hand delivery. The written notice of cancellation, if sent by mail, is effective when deposited in the mail, properly addressed and postage paid.

If the Institution has given the student any equipment, including books or other materials, the equipment shall be returned to the Institution within 20 days following the date of the notice of cancellation. If the equipment is not returned—including books or other materials—in good condition (re-issuable as new) within the 20-day period, the Institution may deduct the documented cost of the equipment from any refund that may be due to the student. Once the equipment is paid for, it is the student's to keep without further obligation.

If the student cancels his or her Enrollment Agreement, the Institution will refund any money that was paid, less a non-refundable registration fee (if applicable) not to exceed \$250.00 and any deduction for equipment not timely returned in good condition (re-issuable as new), within 45 days after the notice of cancellation is received.

355 VIA VERA CRUZ #3, SAN MARCOS, CA 92078

760.744.7900 WWW.PIC.EDU

SCHOOL PERFORMANCE FACT SHEET CALENDAR YEARS 2017 & 2018

Esthetics - Program Length: 600 Clock Hours

On-Time Completion Rates (Graduation Rates)

Includes data for the two calendar years prior to reporting.

Calendar Year	Number of Students Who Began the Program	Students Available for Graduation	Number of On-Time Graduates	On-Time Completion Rate
2017	59	59	17	29%
2018	80	80	15	19%

Student's Initials: _____ Date: _____ Initial only after you have had sufficient time to read and understand the information.

Students Completing Within 150% of the Published Program Length

Calendar Year	Number of Students Who Began the Program	Students Available for Graduation	150% Graduates	150% Completion Rate
2017	59	59	58	98%
2018	80	80	77	96%

Student's Initials: ______ Date: _____ Initial only after you have had sufficient time to read and understand the information.

355 VIA VERA CRUZ #3, SAN MARCOS, CA 92078

760.744.7900

WWW.PIC.EDU

Job Placement Rates (includes data for the two calendar years prior to reporting)

Calendar Year	Number of Students Who Began Program	Number of Graduates	Graduates Available for Employment	Graduates Employed in the Field	Placement Rate % Employed in the Field
2017	59	58	58	30	52%
2018	80	78	78	40	51%

You may obtain from the Institution's Administrative Office a list of the employment positions determined to be in the field for which a student received education and training.

Student's Initials: _____ Date: _____ Initial only after you have had sufficient time to read and understand the information

Gainfully Employed Categories (includes data for the two calendar years prior to reporting)

Part-Time vs. Full-Time Employment

Calendar Year	Graduate Employed in the Field 20-29 Hours Per Week	Graduates Employed in the Field at Least 30 Hours Per Week	Total Graduates Employed in the Field
2017	18	12	30
2018	21	19	40

Single Position vs. Concurrent Aggregated Position

Calendar Year	Graduate Employed in the Field in a Single Position	Graduates Employed in the Field in Concurrent Aggregated Positions	Total Graduates Employed in the Field
2017	30	0	30
2018	40	0	40

355 VIA VERA CRUZ #3, SAN MARCOS, CA 92078

760.744.7900

WWW.PIC.EDU

Self-Employed / Freelance Positions

Calendar Year	Graduates Employed who are Self-Employed or Working Freelance	Total Graduates Employed in the Field
2017	0	30
2018	0	40

Institutional Employment

Calendar Year	Graduates Employed in the Field who are Employed by the Institution, an Employer Owned by the Institution, or an Employer who Shares Ownership with the Institution.	Total Graduates Employed in the Field
2017	0	30
2018	0	40

Student's Initials: _____ Date: _____

Initial only after you have had sufficient time to read and understand the information.

License Examination Passage Rates (includes data for the two calendar years prior to reporting)

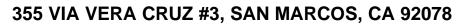
Calendar Year	Number of Graduates in Calendar Year	Number of Graduates Taking Exam	Number Who Passed First Available Exam	Number Who Failed First Available Exam	Passage Rate
2017	58	58	56	2	97%
2018	78	76	73	3	96%

Licensure examination passage data is not available from the state agency administering the examination. We are unable to collect data from 0 graduates.

Student's Initials: _____ Date: _____

Initial only after you have had sufficient time to read and understand the information.

Published: December 1, 2019 – Page 3 of 8



760.744.7900

WWW.PIC.EDU

Salary and Wage Information (includes data for the two calendar years prior to reporting)

Annual salary and wages reported for graduates employed in the field.

Calendar Year	Graduates Available for Employment	Employed	\$0 -\$5,000	\$5,001 - \$10,000	\$10,001 -\$15,000	\$15,001 -\$20,000	\$20,001 -\$25,000	\$25,001 -\$30,000	\$30,001 -\$35,000	\$35,001 - \$40,000	\$40,001 - \$45,000	\$45,001 - \$50,000	\$50,001 - \$55,000	\$60,001 - \$65,000	No Salary Information Reported
2017	58	30	1	0	2	4	3	4	4	1	0	0	0	0	11
2018	78	40	0	2	1	2	3	10	5	2	0	0	1	1	13

You may obtain from the Institution's Administrative Office a list of objective sources of information used to substantiate the salary disclosure.

Student's Initials: _____ Date: _____ Initial only after you have had sufficient time to read and understand the information.

Cost of Educational Program

Total charges for the program for students completing on-time in 2017: \$8,745. Additional charges will not be incurred if the program is not completed on-time.

Total charges for the program for students completing on-time in 2018: \$8,895. Additional charges will not be incurred if the program is not completed on-time.

Student's Initials:	Date:		
Initial only after yo	u have had sufficient time	e to read and understa	nd the information.

355 VIA VERA CRUZ #3, SAN MARCOS, CA 92078

760.744.7900

WWW.PIC.EDU

Federal Student Loan Debt

Calendar Year	Most recent three year cohort default rate, as reported by the United States Department of Education1	The percentage of enrolled students in 2017/18 receiving federal student loans to pay for this program.	The average amount of federal student loan debt of 2017/18 graduates who took out federal student loans at this institution.	The percentage of graduates in 2017/18 who took out federal student loans to pay for this program.
2017	14%	74%	\$8,032	81%
2018	10%	68%	\$6,521	73%

¹ The percentage of students who defaulted on their federal student loans is called the Cohort Default Rate (CDR). It shows the percentage of this school's students who were more than 270 days (9 months) behind on their federal student loans within three years of when the first payment was due. This is the most recent CDR reported by the U.S. Department of Education.

Student's Initials: _____ Date: _____ Initial only after you have had sufficient time to read and understand the information.

This fact sheet is filed with the Bureau for Private Postsecondary Education. Regardless of any information you may have relating to completion rates, placement rates, starting salaries, or license exam passage rates, this fact sheet contains the information as calculated pursuant to state law.

Any questions a student may have regarding this fact sheet that have not been satisfactorily answered by the institution may be directed to the Bureau for Private Postsecondary Education at 2535 Capitol Oaks Drive, Suite 400, Sacramento, CA 95833, www.bppe.ca.gov, toll-free telephone number (888) 370-7589 or by fax (916) 263-1897.

Student Name - Print		
Student Signature	Date	
School Official	Date	Published: December 1, 2019 – Page 5 of 8

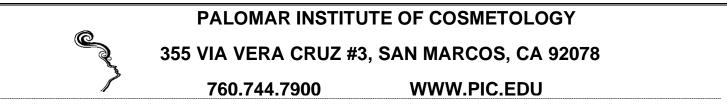
355 VIA VERA CRUZ #3, SAN MARCOS, CA 92078

760.744.7900

WWW.PIC.EDU

Definitions

- "Number of Students Who Began the Program" means the number of students who began a program who were scheduled to complete the program within 100% of the published program length within the reporting calendar year and excludes all students who cancelled during the cancellation period.
- "Students Available for Graduation" is the number of students who began the program minus the number of students who have died, been incarcerated, or been called to active military duty.
- "Number of On-time Graduates" is the number of students who completed the program within 100% of the published program length within the reporting calendar year.
- "On-time Completion Rate" is the number of on-time graduates divided by the number of students available for graduation.
- "150% Graduates" is the number of students who completed the program within 150% of the program length (includes on-time graduates).
- "150% Completion Rate" is the number of students who completed the program in the reported calendar year within 150% of the published program length, including on-time graduates, divided by the number of students available for graduation.
- "Graduates Available for Employment" means the number of graduates minus the number of graduates unavailable for employment.
- "Graduates Unavailable for Employment" means the graduates who, after graduation, die, become incarcerated, are called to active military duty, are international students that leave the United States or do not have a visa allowing employment in the United States, or are continuing their education in an accredited or bureau-approved postsecondary institution.
- "Graduates Employed in the Field" means graduates who beginning within six months after a student completes the applicable educational program are gainfully employed, whose employment has been reported, and for whom the institution has documented verification of employment. For occupations for which the state requires passing an examination, the six months period begins after the announcement of the examination results for the first examination available after a student completes an applicable educational program.
- "Placement Rate Employed in the Field" is calculated by dividing the number of graduates gainfully employed in the field by the number of graduates available for employment.
- "Number of Graduates Taking Exam" is the number of graduates who took the first available exam in the reported calendar year.
- "Passage Rate" is calculated by dividing the number of graduates who passed the exam by the number of graduates who took the reported licensing exam.
- "Number Who Passed First Available Exam" is the number of graduates who took and passed the first available licensing exam after completing the program.
- "Salary" is as reported by graduate or graduate's employer.



• "No Salary Information Reported" is the number of graduates for whom, after making reasonable attempts, the school was not able to obtain salary information.



355 VIA VERA CRUZ, #3, SAN MARCOS, CA 92078

760.744.7900 PIC.EDU

STUDENT'S RIGHT TO CANCEL

A student has the right to cancel his or her agreement for a course of instruction, without any penalty or obligations, through attendance at the first class session ____/___, or the seventh calendar day after enrollment ____/___, whichever is later.

Notice of cancellation shall be in writing, and a withdrawal may be effectuated by the student's written notice or by the student's conduct, including, but not necessarily limited, to a student's lack of attendance. You will be given two notices of cancellation forms on or before the first day of class, but you can use any written notice that you wish.

Cancellation shall occur when the student gives written notice of cancellation at the address of the Institution shown at the top of the front page of the Enrollment Agreement. The student can do this by mail, email or hand delivery. The written notice of cancellation, if sent by mail, is effective when deposited in the mail, properly addressed and postage paid.

If the Institution has given the student any equipment, including books or other materials, the equipment shall be returned to the Institution within 20 days following the date of the notice of cancellation. If the equipment is not returned—including books or other materials—in good condition (re-issuable as new) within the 20-day period, the Institution may deduct the documented cost of the equipment from any refund that may be due to the student. Once the equipment is paid for, it is the student's to keep without further obligation.

If the student cancels his or her Enrollment Agreement, the Institution will refund any money that was paid, less a non-refundable registration fee (if applicable) not to exceed \$250.00 and any deduction for equipment not timely returned in good condition (re-issuable as new), within 45 days after the notice of cancellation is received.



355 VIA VERA CRUZ #3 SAN MARCOS, CA 92078

760.744.7900 WWW.PIC.EDU

SCHOOL PERFORMANCE FACT SHEET CALENDAR YEARS 2017 & 2018

Manicuring - Program Length: 400 Clock Hours

On-Time Completion Rates (Graduation Rates)

Includes data for the two calendar years prior to reporting.

Calendar Year	Number of Students Who Began the Program	Students Available for Graduation	Number of On-Time Graduates	On-Time Completion Rate
2017	3	3	1	33%
2018	6	6	5	83%

Student's Initials: _____ Date: _____ Initial only after you have had sufficient time to read and understand the information.

Students Completing Within 150% of the Published Program Length

Calendar Year	Number of Students Who Began the Program	Students Available for Graduation	150% Graduates	150% Completion Rate
2017	3	3	3	100%
2018	6	6	6	100%

Student's Initials: _____ Date: _____ Initial only after you have had sufficient time to read and understand the information.

355 VIA VERA CRUZ #3 SAN MARCOS, CA 92078

760.744.7900

PIC.EDU

Job Placement Rates (includes data for the two calendar years prior to reporting)

Calendar Year	Number of Students Who Began Program	Number of Graduates	Graduates Available for Employment	Graduates Employed in the Field	Placement Rate % Employed in the Field
2017	3	3	3	1	33%
2018	6	6	5	2	40%

You may obtain from the Institution's Administrative Office a list of the employment positions determined to be in the field for which a student received education and training.

Student's Initials: _____ Date: _____ Initial only after you have had sufficient time to read and understand the information.

Gainfully Employed Categories (includes data for the two calendar years prior to reporting)

Part-Time vs. Full-Time Employment

Calendar Year	Graduate Employed in the Field 20-29 Hours Per Week	Graduates Employed in the Field at Least 30 Hours Per Week	Total Graduates Employed in the Field
2017	1	0	1
2018	1	1	2

Single Position vs. Concurrent Aggregated Position

Calendar Year	Graduate Employed in the Field in a Single Position	Graduates Employed in the Field in Concurrent Aggregated Positions	Total Graduates Employed in the Field
2017	1	0	1
2018	2	0	2

355 VIA VERA CRUZ #3 SAN MARCOS, CA 92078

760.744.7900

PIC.EDU

Self-Employed / Freelance Positions

Calendar Year	Graduates Employed who are Self- Employed or Working Freelance	Total Graduates Employed in the Field
2017	0	1
2018	0	2

Institutional Employment

Calendar Year	Graduates Employed in the Field who are Employed by the Institution, an Employer Owned by the Institution, or an Employer who Shares Ownership with the Institution.	Total Graduates Employed in the Field
2017	0	1
2018	0	2

Student's Initials: _____ Date: _____

Initial only after you have had sufficient time to read and understand the information.

License Examination Passage Rates (includes data for the two calendar years prior to reporting)

Π	Calendar Year	Number of Graduates in Calendar Year	Number of Graduates Taking Exam	Number Who Passed First Available Exam	Number Who Failed First Available Exam	Passage Rate
	2017	3	3	2	1	67%
Ī	2018	6	5	4	1	80%

Licensure examination passage data is not available from the state agency administering the examination. We are unable to collect data from 0 graduates.

Student's Initials: _____ Date: _____

Initial only after you have had sufficient time to read and understand the information.

355 VIA VERA CRUZ #3 SAN MARCOS, CA 92078

760.744.7900

PIC.EDU

Salary and Wage Information (includes data for the two calendar years prior to reporting)

Annual salary and wages reported for graduates employed in the field.

Calendar Year	Graduates Available for Employment	Graduates Employed in Field	\$0 - \$5,000	\$5,001 - \$10,000	\$10,001 - \$15,000	\$15,001 - \$20,000	No Salary Information Reported
2017	3	1	1	0	0	0	0
2018	5	2	0	0	0	1	1

You may obtain from the Institution's Administrative Office a list of objective sources of information used to substantiate the salary disclosure.

Student's Initials: _____ Date: _____ Initial only after you have had sufficient time to read and understand the information.

Cost of Educational Program

Total charges for the program for students completing on-time in 2017: \$4,345. Additional charges will not be incurred if the program is not completed on-time.

Total charges for the program for students completing on-time in 2018: \$4,345. Additional charges will not be incurred if the program is not completed on-time.

Student's Initials: _	Date:	<u></u>	
Initial only after yo	u have had sufficient tir	ne to read and	understand the information.

355 VIA VERA CRUZ #3 SAN MARCOS, CA 92078

760.744.7900

PIC.EDU

Federal Student Loan Debt

Calendar Year	Most recent three year cohort default rate, as reported by the United States Department of Education1	The percentage of enrolled students in 2017/18 receiving federal student loans to pay for this program.	The average amount of federal student loan debt of 2017/18 graduates who took out federal student loans at this institution.	
2017	14%	0%	\$8,032	0%
2018	10%	0%	\$6,521	0%

¹The percentage of students who defaulted on their federal student loans is called the Cohort Default Rate (CDR). It shows the percentage of this school's students who were more than 270 days (9 months) behind on their federal student loans within three years of when the first payment was due. This is the most recent CDR reported by the U.S. Department of Education.

Student's Initials: _____ Date: _____ Initial only after you have had sufficient time to read and understand the information.

This fact sheet is filed with the Bureau for Private Postsecondary Education. Regardless of any information you may have relating to completion rates, placement rates, starting salaries, or license exam passage rates, this fact sheet contains the information as calculated pursuant to state law.

Any questions a student may have regarding this fact sheet that have not been satisfactorily answered by the institution may be directed to the Bureau for Private Postsecondary Education at 2535 Capitol Oaks Drive, Suite 400, Sacramento, CA 95833, www.bppe.ca.gov, toll-free telephone number (888) 370-7589 or by fax (916) 263-1897.

Student Name - Print	
Student Signature	Date
School Official	Date

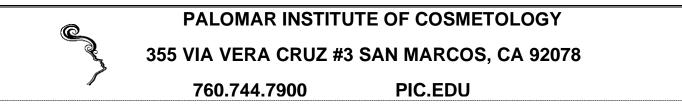
355 VIA VERA CRUZ #3 SAN MARCOS, CA 92078

760.744.7900

PIC.EDU

Definitions

- "Number of Students Who Began the Program" means the number of students who began a program who were scheduled to complete the program within 100% of the published program length within the reporting calendar year and excludes all students who cancelled during the cancellation period.
- "Students Available for Graduation" is the number of students who began the program minus the number of students who have died, been incarcerated, or been called to active military duty.
- "Number of On-time Graduates" is the number of students who completed the program within 100% of the published program length within the reporting calendar year.
- "On-time Completion Rate" is the number of on-time graduates divided by the number of students available for graduation.
- "150% Graduates" is the number of students who completed the program within 150% of the program length (includes on-time graduates).
- "150% Completion Rate" is the number of students who completed the program in the reported calendar year within 150% of the published program length, including on-time graduates, divided by the number of students available for graduation.
- "Graduates Available for Employment" means the number of graduates minus the number of graduates unavailable for employment.
- "Graduates Unavailable for Employment" means the graduates who, after graduation, die, become incarcerated, are called to active military duty, are international students that leave the United States or do not have a visa allowing employment in the United States, or are continuing their education in an accredited or bureau-approved postsecondary institution.
- "Graduates Employed in the Field" means graduates who beginning within six months after a student completes the applicable educational program are gainfully employed, whose employment has been reported, and for whom the institution has documented verification of employment. For occupations for which the state requires passing an examination, the six months period begins after the announcement of the examination results for the first examination available after a student completes an applicable educational program.
- "Placement Rate Employed in the Field" is calculated by dividing the number of graduates gainfully employed in the field by the number of graduates available for employment.
- "Number of Graduates Taking Exam" is the number of graduates who took the first available exam in the reported calendar year.
- "Passage Rate" is calculated by dividing the number of graduates who passed the exam by the number of graduates who took the reported licensing exam.
- "Number Who Passed First Available Exam" is the number of graduates who took and passed the first available licensing exam after completing the program.
- "Salary" is as reported by graduate or graduate's employer.



• "No Salary Information Reported" is the number of graduates for whom, after making reasonable attempts, the school was not able to obtain salary information.



355 VIA VERA CRUZ, #3, SAN MARCOS, CA 92078

760.744.7900 PIC.EDU

STUDENT'S RIGHT TO CANCEL

A student has the right to cancel his or her agreement for a course of instruction, without any penalty or obligations, through attendance at the first class session ____/___, or the seventh calendar day after enrollment ____/___, whichever is later.

Notice of cancellation shall be in writing, and a withdrawal may be effectuated by the student's written notice or by the student's conduct, including, but not necessarily limited, to a student's lack of attendance. You will be given two notices of cancellation forms on or before the first day of class, but you can use any written notice that you wish.

Cancellation shall occur when the student gives written notice of cancellation at the address of the Institution shown at the top of the front page of the Enrollment Agreement. The student can do this by mail, email or hand delivery. The written notice of cancellation, if sent by mail, is effective when deposited in the mail, properly addressed and postage paid.

If the Institution has given the student any equipment, including books or other materials, the equipment shall be returned to the Institution within 20 days following the date of the notice of cancellation. If the equipment is not returned—including books or other materials—in good condition (re-issuable as new) within the 20-day period, the Institution may deduct the documented cost of the equipment from any refund that may be due to the student. Once the equipment is paid for, it is the student's to keep without further obligation.

If the student cancels his or her Enrollment Agreement, the Institution will refund any money that was paid, less a non-refundable registration fee (if applicable) not to exceed \$250.00 and any deduction for equipment not timely returned in good condition (re-issuable as new), within 45 days after the notice of cancellation is received.