



SCHOOL PERFORMANCE FACT SHEET CALENDAR YEARS 2017 & 2018

Dental Assistant - 900 hours, 40 weeks

On-Time Completion Rates (Graduation Rates) Includes data for the two calendar years prior to reporting

Calendar	Number of Students	Students	Number of	On-time	
Year	Who Began the	Available for	On-Time	Completion	
rear	Program	Graduation	Graduates	Rate	
2018	8	8	0	0%	
2017	*	*	*	*	

Student's Initials: _____ Date: _____ Initial only after you have had sufficient time to read and understand the information.

Students Completing Within 150% of the Published Program Length

Calendar Year	Number of Students Who Began the Program	Students Available for Graduation	150% Graduates	150% Completion Rate
2018	8	8	7	88%
2017	*	*	*	*

	Student's Initials:	Date:	
Initial only after you have had su	fficient time to read and	understand the in	formation.

Published: December 1, 2019 www.cbd.edu Page 1 of 9



Job Placement Rates

Includes data for the two calendar years prior to reporting

Calendar Year	Number of Students Who Began Program	Number of Graduates	Graduates Available for Employment	Graduates Employed in the Field	Placement Rate % Employed in the Field
2018	8	7	7	6	86%
2017	*	*	*	*	*

You may obtain from the institution a list of the employment positions determined to be in the field for which a student received education and training. You can obtain this information from Career Services Department.

Gainfully Employed Categories

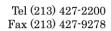
Includes data for the two calendar years prior to reporting

Part-Time vs. Full-Time Employment

Calendar Year	Graduate Employed in the Field 20-29 Hours Per Week	Graduates Employed in the Field at Least 30 Hours Per Week	Total Graduates Employed in the Field
2018	0	6	6
2017	*	*	*

Single Position vs. Concurrent Aggregated Position

Calendar Year	Graduates Employed in the Field in a Single Position	Graduates Employed in the Field in Concurrent Aggregated Positions	Total Graduates Employed in the Field
2018	6	0	6
2017	*	*	*





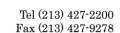
Self-Employed / Freelance Positions

Calendar Year	Graduates Employed who are Self- Employed or Working Freelance	Total Graduates Employed in the Field		
2018	0	6		
2017	*	*		

Institutional Employment

Calendar Year	Graduates Employed in the Field who are Employed by the Institution, an Employer Owned by the Institution, or an Employer who Shares Ownership with the Institution.	Total Graduates Employed in the Field
2018	0	6
2017	*	*

	Student's Initials:	_ Date:
Initial only after yo	ou have had sufficient time to read and und	derstand the information.





<u>License Examination Passage Rates - Not Applicable</u>

(includes data for the two calendar years prior to reporting)

It is not currently mandatory in state of California that graduates take any licensing or credentialing examination upon successful program completion.

Calendar Year	Number of Graduates in Calendar Year	Number of Graduates Taking Exam	Number Who Passed First Available Exam	Number Who Failed First Available Exam	Passage Rate
2018	N/A	N/A	N/A	N/A	N/A
2017	*	*	*	*	*

	Stud	lent's In	itials: _	Da	te:		

Initial only after you have had sufficient time to read and understand the information.

Salary and Wage Information

(includes data for the two calendar years prior to reporting)


Annual salary and wages reported for graduates employed in the field.

Calendar	Graduates			\$20,001	\$25,001	\$30,001	\$35,001	No Salary
Year	Available for	Employed	-	-	-	-	-	Information
Tear	Employment	in Field	\$20,000	\$25,000	\$30,000	\$35,000	\$40,000	Reported
2018	7	6	0	4	2	0	0	0
2017	*	*	*	*	*	*	*	*

A list of sources used to substantiate salary disclosures is available from the school. You can obtain this information from the Career Services Department.

	Student's Initials:	Date: _	
Initial only after you have had suf-	ficient time to read and	dunderstand	the information

Published: December 1, 2019 www.cbd.edu Page 4 of 9





Cost of Educational Program

Total charges for the program for students completing on-time in 2018: \$15,497.00. Total charges may be higher for students that do not completed on-time.

Total charges for the program for students completing on-time in 2017: \$15,497.00. Total charges may be higher for students that do not completed on-time

	Student's Initials:	Date: _	
Initial only after you have had su	fficient time to read and	d understand	the information.

Federal Student Loan Debt

Calendar	Most recent	The percentage	The percentage	The average
Year	three year	of enrolled	of graduates in	amount of
	cohort default	students in	2017/18 who took	federal student
	rate, as reported	2017/18	out federal	loan debt of
	by the United	receiving	student loans to	2017/18
	State	federal student	pay for this	graduates who
	Department of	loans, in the	program.	took out federal
	Education. ¹	program.		student loans at
				this institution.
2018	4.5	90%	86%	\$9,516.00
2017	4.5	*	*	*

¹The percentage of students who defaulted on their federal student loans is called the Cohort Default Rate (CDR). It shows the percentage of this school's students who were more than 270 days (9 months) behind on their federal student loans within three years of when the first payment was due. This is the most recent CDR reported by the U.S. Department of Education.

	Student's Initials:	Date: _	
Initial only after you have had suf	ficient time to read and	d understand	the information.

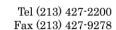
Published: December 1, 2019 www.cbd.edu Page 5 of 9



This fact sheet is filed with the Bureau for Private Postsecondary Education. Regardless of any information you may have relating to completion rates, placement rates, starting salaries, or license exam passage rates, this fact sheet contains the information as calculated pursuant to state law.

Any questions a student may have regarding this fact sheet that have not been satisfactorily answered by the institution may be directed to the Bureau for Private Postsecondary Education at 2535 Capitol Oaks Drive, Suite 400, Sacramento, CA 95833, www.bppe.ca.gov, toll-free telephone number (888) 370-7589 or by fax (916) 263-1897.

Student Name - Print		
Student Signature	Date	
School Official	 Date	





* = This program is new. Therefore, the number of students who graduate, the number of students who are placed, or the starting salary you can earn after finishing the educational program are unknown at this time. Information regarding general salary and placement statistics may be available from government sources or from the institution, but is not equivalent to actual performance data. This program began on 03/17/2017. As of 12/01/2020, two full years of data for this program will be available.

Definitions

- "Number of Students Who Began the Program" means the number of students who began a program who were scheduled to complete the program within 100% of the published program length within the reporting calendar year and excludes all students who cancelled during the cancellation period.
- "Students Available for Graduation" is the number of students who began the program minus the number of students who have died, been incarcerated, or been called to active military duty.
- "Number of On-time Graduates" is the number of students who completed the program within 100% of the published program length within the reporting calendar year.
- "On-time Completion Rate" is the number of on-time graduates divided by the number of students available for graduation.
- "150% Graduates" is the number of students who completed the program within 150% of the program length (includes on-time graduates).
- "150% Completion Rate" is the number of students who completed the program in the reported calendar year within 150% of the published program length, including on-time graduates, divided by the number of students available for graduation.
- "Graduates Available for Employment" means the number of graduates minus the number of graduates unavailable for employment.
- "Graduates Unavailable for Employment" means the graduates who, after graduation, die, become incarcerated, are called to active military duty, are international students that leave the United States or do not have a visa allowing employment in the United States, or are continuing their education in an accredited or bureau-approved postsecondary institution.
- "Graduates Employed in the Field" means graduates who beginning within six months after a student completes the applicable educational program are gainfully employed, whose employment has been reported, and for whom the institution has documented verification of employment. For occupations for which the state requires passing an examination, the six months period begins after the announcement of the examination results for the first examination available after a student completes an applicable educational program.





- "Placement Rate Employed in the Field" is calculated by dividing the number of graduates gainfully employed in the field by the number of graduates available for employment.
- "Number of Graduates Taking Exam" is the number of graduates who took the first available exam in the reported calendar year.
- "First Available Exam Date" is the date for the first available exam after a student completed a program.
- "Passage Rate" is calculated by dividing the number of graduates who passed the exam by the number of graduates who took the reported licensing exam.
- "Number Who Passed First Available Exam" is the number of graduates who took and passed the first available licensing exam after completing the program.
- "Salary" is as reported by graduate or graduate's employer.
- "No Salary Information Reported" is the number of graduates for whom, after making reasonable attempts, the school was not able to obtain salary information.



STUDENT'S RIGHT TO CANCEL

You have the right to cancel your program of instruction, without any penalty or obligations, through attendance at the first session or the seventh (7) calendar day after enrollment, whichever is later. After the end of the cancellation period, you also have the right to stop school at any time; and you have the right to receive a pro rata refund if you have completed 60 percent or less of the hours scheduled in the current payment period in your program through the last day of attendance.

Cancellation of this agreement can occur up to:	
	Date

- 1) Cancellation may occur when the student provides a written notice of cancellation at the following address: CBD College, 3699 Wilshire Blvd., Fourth Floor, Los Angeles, CA 90010. This can be done by mail or by hand delivery.
- 2) The written notice of cancellation, if sent by mail, is effective when deposited in the mail properly addressed with proper postage.
- 3) The written notice of cancellation need not take any particular form and, however expressed, it is effective if it shows that the student no longer wishes to be bound by the Enrollment Agreement.
- 4) If the Enrollment Agreement is cancelled the school will refund the student any money he/she paid, less a registration or administration fee not to exceed \$75.00, and less any deduction for equipment not returned in good condition, within 45 days after the notice of cancellation is received.
- 5) Cancellations due to denial of an applicant: If an applicant is denied enrollment by the institution, or if a prospective international student has his/her visa application denied, a full refund of all tuition and fees paid will be made to the applicant.
- 6) Cancellations due to program cancellation: If the institution cancels a program subsequent to a student's enrollment, the institution will refund all monies paid by the student.
- 7) Cancellation Prior to the Start of Class or No Show: If an applicant accepted by the institution cancels prior to the start of scheduled classes or never attends class (no-show), the institution will refund all monies paid, less a registration or administration fee not to exceed \$75.00.
- 8) Cancellation after the start of class: The policy for students who cancel after the start of the class are stated in the foregoing No. 1 of this section.



SCHOOL PERFORMANCE FACT SHEET CALENDAR YEARS 2017 & 2018

AAS in Diagnostic Medical Sonography - 2250 hours, 86 weeks

On-Time Completion Rates (Graduation Rates) Includes data for the two calendar years prior to reporting

Calendar	Number of Students	Students	Number of	On-time
Year	Who Began the	Available for	On-Time	Completion
rear	Program	Graduation	Graduates	Rate
2018	125	125	97	78%
2017	77	77	53	69%

Student's Initials: _____ Date: _____ Initial only after you have had sufficient time to read and understand the information.

Students Completing Within 150% of the Published Program Length

Calendar Year	Number of Students Who Began the Program	Students Available for Graduation	150% Graduates	150% Completion Rate
2018	125	125	122	98%
2017	77	77	61	79%
2016	98	98	64	62%
2015	98	98	82	84%

	Student's Initials:	Date: _	
Initial only after you have had suf	ficient time to read and	understand	the information.

Published: December 1, 2019 www.cbd.edu Page 1 of 9



Job Placement Rates

Includes data for the two calendar years prior to reporting

Calendar Year	Number of Students Who Began Program	Number of Graduates	Graduates Available for Employment	Graduates Employed in the Field	Placement Rate % Employed in the Field
2018	125	122	122	93	76%
2017	77	60	60	45	75%

You may obtain from the institution a list of the employment positions determined to be in the field for which a student received education and training. You can obtain this information from Career Services Department.

Gainfully Employed Categories

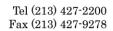
Includes data for the two calendar years prior to reporting

Part-Time vs. Full-Time Employment

Calendar Year	Graduate Employed in the Field 20-29 Hours Per Week	Graduates Employed in the Field at Least 30 Hours Per Week	Total Graduates Employed in the Field
2018	39	54	93
2017	22	23	45

Single Position vs. Concurrent Aggregated Position

	Calendar Year	Graduates Employed in the Field in a Single Position	Graduates Employed in the Field in Concurrent Aggregated Positions	Total Graduates Employed in the Field
ſ	2018	93	0	93
	2017	45	0	45





Self-Employed / Freelance Positions

Calendar Year	Graduates Employed who are Self- Employed or Working Freelance	Total Graduates Employed in the Field
2018	0	93
2017	0	45

Institutional Employment

Calendar Year	Graduates Employed in the Field who are Employed by the Institution, an Employer Owned by the Institution, or an Employer who Shares Ownership with the Institution.	Total Graduates Employed in the Field
2018	0	93
2017	0	45

	Student's Initials:	Date:	
Initial only after you have had suf	fficient time to read and	understand the	e information.



<u>License Examination Passage Rates - Not Applicable</u>

(includes data for the two calendar years prior to reporting)

It is not currently mandatory in state of California that graduates take any licensing or credentialing examination upon successful program completion.

Calendar Year	Number of Graduates in Calendar Year	Number of Graduates Taking Exam	Number Who Passed First Available Exam	Number Who Failed First Available Exam	Passage Rate
2018	N/A	N/A	N/A	N/A	N/A
2017	N/A	N/A	N/A	N/A	N/A

Student's Initials: Da	ate:
------------------------	------

Initial only after you have had sufficient time to read and understand the information.

Salary and Wage Information

(includes data for the two calendar years prior to reporting)

Annual salary and wages reported for graduates employed in the field.

Calendar	Graduates Available for			\$15,001	\$20,001	\$25,001	\$30,001	\$35,001	\$40,001
Year	Employment	. .	\$15,000	\$20,000	\$25,000	\$30,000	\$35,000	\$40,000	\$45,000
2018	122	93	0	16	3	5	7	6	12
2017	60	45	6	7	6	3	2	2	6


Calendar	\$45,001	\$50,001	\$55,001	\$60,001	\$65,001	\$70,001	\$80,001	\$85,001	No Salary
	-	-	-	-	-	-	-	-	Information
Year	\$50,000	\$55,000	\$60,000	\$65,000	\$70,000	\$75,000	\$85,000	\$90,000	Reported
2018	7	16	3	6	7	3	1	1	0
2017	6	4	1	0	0	2	0	0	0

A list of sources used to substantiate salary disclosures is available from the school. You can obtain this information from the Career Services Department.

Student's Initials:	Date:	

Initial only after you have had sufficient time to read and understand the information.

Published: December 1, 2019 www.cbd.edu Page 4 of 9





Cost of Educational Program

Total charges for the program for students completing on-time in 2018: \$39,993.00. Total charges may be higher for students that do not completed on-time.

Total charges for the program for students completing on-time in 2017: \$39,993.00. Total charges may be higher for students that do not completed on-time

	Student's Initials:	Date: _	
Initial only after you have had suf	ficient time to read and	d understand	the information.

Federal Student Loan Debt

Calendar	Most recent	The percentage	The percentage	The average
Year	three year	of enrolled	of graduates in	amount of
	cohort default	students in	2017/18 who took	federal student
	rate, as reported	2017/18	out federal	loan debt of
	by the United	receiving	student loans to	2017/18
	State	federal student	pay for this	graduates who
	Department of	loans, in the	program.	took out federal
	Education. ¹	program.		student loans at
				this institution.
2018	4.5	96%	95%	\$19,196.00
2017	4.5	94%	91%	\$19,230.00

¹The percentage of students who defaulted on their federal student loans is called the Cohort Default Rate (CDR). It shows the percentage of this school's students who were more than 270 days (9 months) behind on their federal student loans within three years of when the first payment was due. This is the most recent CDR reported by the U.S. Department of Education.

Student's	s Initials:	Date:
Initial only after you have had sufficient tim	ne to read and und	erstand the information.

Published: December 1, 2019 www.cbd.edu Page 5 of 9



This fact sheet is filed with the Bureau for Private Postsecondary Education. Regardless of any information you may have relating to completion rates, placement rates, starting salaries, or license exam passage rates, this fact sheet contains the information as calculated pursuant to state law.

Any questions a student may have regarding this fact sheet that have not been satisfactorily answered by the institution may be directed to the Bureau for Private Postsecondary Education at 2535 Capitol Oaks Drive, Suite 400, Sacramento, CA 95833, www.bppe.ca.gov, toll-free telephone number (888) 370-7589 or by fax (916) 263-1897.

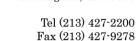
	_
Student Name - Print	
Student Signature	Date
School Official	Date

Definitions

- "Number of Students Who Began the Program" means the number of students who began a program who were scheduled to complete the program within 100% of the published program length within the reporting calendar year and excludes all students who cancelled during the cancellation period.
- "Students Available for Graduation" is the number of students who began the program minus the number of students who have died, been incarcerated, or been called to active military duty.
- "Number of On-time Graduates" is the number of students who completed the program within 100% of the published program length within the reporting calendar year.
- "On-time Completion Rate" is the number of on-time graduates divided by the number of students available for graduation.
- "150% Graduates" is the number of students who completed the program within 150% of the program length (includes on-time graduates).
- "150% Completion Rate" is the number of students who completed the program in the reported calendar year within 150% of the published program length, including on-time graduates, divided by the number of students available for graduation.
- "Graduates Available for Employment" means the number of graduates minus the number of graduates unavailable for employment.
- "Graduates Unavailable for Employment" means the graduates who, after graduation, die, become incarcerated, are called to active military duty, are international students that leave the United States or do not have a visa allowing employment in the United States, or are continuing their education in an accredited or bureau-approved postsecondary institution.
- "Graduates Employed in the Field" means graduates who beginning within six months after a student completes the applicable educational program are gainfully employed, whose employment has been reported, and for whom the institution has documented verification of employment. For occupations for which the state requires passing an examination, the six months period begins after the announcement of the examination results for the first examination available after a student completes an applicable educational program.
- "Placement Rate Employed in the Field" is calculated by dividing the number of graduates gainfully employed in the field by the number of graduates available for employment.
- "Number of Graduates Taking Exam" is the number of graduates who took the first available exam in the reported calendar year.
- "First Available Exam Date" is the date for the first available exam after a student completed a program.



- "Passage Rate" is calculated by dividing the number of graduates who passed the exam by the number of graduates who took the reported licensing exam.
- "Number Who Passed First Available Exam" is the number of graduates who took and passed the first available licensing exam after completing the program.
- "Salary" is as reported by graduate or graduate's employer.
- "No Salary Information Reported" is the number of graduates for whom, after making reasonable attempts, the school was not able to obtain salary information.





STUDENT'S RIGHT TO CANCEL

You have the right to cancel your program of instruction, without any penalty or obligations, through attendance at the first session or the seventh (7) calendar day after enrollment, whichever is later. After the end of the cancellation period, you also have the right to stop school at any time; and you have the right to receive a pro rata refund if you have completed 60 percent or less of the hours scheduled in the current payment period in your program through the last day of attendance.

Cancellation of this agreement can occur up to:	
, ,	Date

- 1) Cancellation may occur when the student provides a written notice of cancellation at the following address: CBD College, 3699 Wilshire Blvd., Fourth Floor, Los Angeles, CA 90010. This can be done by mail or by hand delivery.
- 2) The written notice of cancellation, if sent by mail, is effective when deposited in the mail properly addressed with proper postage.
- 3) The written notice of cancellation need not take any particular form and, however expressed, it is effective if it shows that the student no longer wishes to be bound by the Enrollment Agreement.
- 4) If the Enrollment Agreement is cancelled the school will refund the student any money he/she paid, less a registration or administration fee not to exceed \$75.00, and less any deduction for equipment not returned in good condition, within 45 days after the notice of cancellation is received.
- 5) Cancellations due to denial of an applicant: If an applicant is denied enrollment by the institution, or if a prospective international student has his/her visa application denied, a full refund of all tuition and fees paid will be made to the applicant.
- 6) Cancellations due to program cancellation: If the institution cancels a program subsequent to a student's enrollment, the institution will refund all monies paid by the student.
- 7) Cancellation Prior to the Start of Class or No Show: If an applicant accepted by the institution cancels prior to the start of scheduled classes or never attends class (no-show), the institution will refund all monies paid, less a registration or administration fee not to exceed \$75.00.
- 8) Cancellation after the start of class: The policy for students who cancel after the start of the class are stated in the foregoing No. 1 of this section.



SCHOOL PERFORMANCE FACT SHEET CALENDAR YEARS 2017 & 2018

Medical Assistant - 920 hours, 41 weeks

On-Time Completion Rates (Graduation Rates) Includes data for the two calendar years prior to reporting

Calendar	Number of Students	Students	Number of	On-time
Year	Who Began the	Available for	On-Time	Completion
Tear	Program	Graduation	Graduates	Rate
2018	28	28	0	0%
2017	64	64	3	5%

Student's Initials: _____ Date: _____ Initial only after you have had sufficient time to read and understand the information.

Students Completing Within 150% of the Published Program Length

Calendar Year	Number of Students Who Began the Program	Students Available for Graduation	150% Graduates	150% Completion Rate
2018	28	28	28	100%
2017	64	64	57	89%

	Student's Initials:	Date:
Initial only after you	have had sufficient time to read an	d understand the information

Published: December 1, 2019 www.cbd.edu Page 1 of 9



Job Placement Rates

Includes data for the two calendar years prior to reporting

Calendar Year	Number of Students Who Began Program	Number of Graduates	Graduates Available for Employment	Graduates Employed in the Field	Placement Rate % Employed in the Field
2018	28	28	28	17	61%
2017	64	56	56	42	75%

You may obtain from the institution a list of the employment positions determined to be in the field for which a student received education and training. You can obtain this information from Career Services Department.

Gainfully Employed Categories

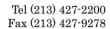
Includes data for the two calendar years prior to reporting

Part-Time vs. Full-Time Employment

Calendar Year	Graduate Employed in the Field 20-29 Hours Per Week	Graduates Employed in the Field at Least 30 Hours Per Week	Total Graduates Employed in the Field
2018	2	15	17
2017	10	32	42

Single Position vs. Concurrent Aggregated Position

lendar Year	Graduates Employed in the Field in a Single Position	Graduates Employed in the Field in Concurrent Aggregated Positions	Total Graduates Employed in the Field
2018	17	0	17
2017	42	0	42






Self-Employed / Freelance Positions

Calendar Year	Graduates Employed who are Self- Employed or Working Freelance	Total Graduates Employed in the Field
2018	0	17
2017	0	42

Institutional Employment

Calendar Year	Graduates Employed in the Field who are Employed by the Institution, an Employer Owned by the Institution, or an Employer who Shares Ownership with the Institution.	Total Graduates Employed in the Field
2018	0	17
2017	0	42

			Stud	lent's Initia	als:	Date: _	
Initial only	y after y	ou have l	nad sufficier	nt time to re	ead and i	understand	the information.





<u>License Examination Passage Rates - Not Applicable</u>

(includes data for the two calendar years prior to reporting)

It is not currently mandatory in state of California that graduates take any licensing or credentialing examination upon successful program completion.

Calendar Year	Number of Graduates in Calendar Year	Number of Graduates Taking Exam	Number Who Passed First Available Exam	Number Who Failed First Available Exam	Passage Rate
	NT / A	NT / A	NT / A	NT / A	N/A
2018	N/A	N/A	N/A	N/A	N/A

Student's Initials:	Date:	

Initial only after you have had sufficient time to read and understand the information.

Salary and Wage Information

(includes data for the two calendar years prior to reporting)


Annual salary and wages reported for graduates employed in the field.

	Graduates	Graduates	\$10,001	\$15,001	\$20,001	\$25,001	\$30,001	\$35,001	No Salary
	Available for	Employed	-	-	-	-	-	-	Information
	Employment	in Field	\$15,000	\$20,000	\$25,000	\$30,000	\$35,000	\$40,000	Reported
2018	28	17	0	7	1	3	5	1	0
2017	56	42	10	0	10	17	3	2	0

A list of sources used to substantiate salary disclosures is available from the school. You can obtain this information from the Career Services Department.

	Student's Initials:	Date: _	
Initial only after you have had suf	ficient time to read and u	nderstand	the information

Published: December 1, 2019 www.cbd.edu Page 4 of 9





Cost of Educational Program

Total charges for the program for students completing on-time in 2018: \$15,497.00. Total charges may be higher for students that do not completed on-time.

Total charges for the program for students completing on-time in 2017: \$15,497.00. Total charges may be higher for students that do not completed on-time

			Stude	ent's Initials	s:	Date: _		
Initial only	y after you	have had	sufficient	time to rea	d and	understand	the information	a.

Federal Student Loan Debt

Calendar	Most recent	The percentage	The percentage	The average
Year	three year	of enrolled	of graduates in	amount of
	cohort default	students in	2017/18 who took	federal student
	rate, as reported	2017/18	out federal	loan debt of
	by the United	receiving	student loans to	2017/18
	State	federal student	pay for this	graduates who
	Department of	loans, in the	program.	took out federal
	Education. ¹	program.		student loans at
				this institution.
2018	4.5	98%	86%	\$9,502.00
2017	4.5	99%	99%	\$9,476.00

¹The percentage of students who defaulted on their federal student loans is called the Cohort Default Rate (CDR). It shows the percentage of this school's students who were more than 270 days (9 months) behind on their federal student loans within three years of when the first payment was due. This is the most recent CDR reported by the U.S. Department of Education.

St	udent's Initials:	Date: _	
Initial only after you have had suffici	ent time to read an	d understand	the information.

Published: December 1, 2019 www.cbd.edu Page 5 of 9



Page 6 of 9

This fact sheet is filed with the Bureau for Private Postsecondary Education. Regardless of any information you may have relating to completion rates, placement rates, starting salaries, or license exam passage rates, this fact sheet contains the information as calculated pursuant to state law.

Any questions a student may have regarding this fact sheet that have not been satisfactorily answered by the institution may be directed to the Bureau for Private Postsecondary Education at 2535 Capitol Oaks Drive, Suite 400, Sacramento, CA 95833, www.bppe.ca.gov, toll-free telephone number (888) 370-7589 or by fax (916) 263-1897.

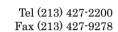
Student Name - Print		
Student Signature	Date	
School Official	 Date	

Definitions

- "Number of Students Who Began the Program" means the number of students who began a program who were scheduled to complete the program within 100% of the published program length within the reporting calendar year and excludes all students who cancelled during the cancellation period.
- "Students Available for Graduation" is the number of students who began the program minus the number of students who have died, been incarcerated, or been called to active military duty.
- "Number of On-time Graduates" is the number of students who completed the program within 100% of the published program length within the reporting calendar year.
- "On-time Completion Rate" is the number of on-time graduates divided by the number of students available for graduation.
- "150% Graduates" is the number of students who completed the program within 150% of the program length (includes on-time graduates).
- "150% Completion Rate" is the number of students who completed the program in the reported calendar year within 150% of the published program length, including on-time graduates, divided by the number of students available for graduation.
- "Graduates Available for Employment" means the number of graduates minus the number of graduates unavailable for employment.
- "Graduates Unavailable for Employment" means the graduates who, after graduation, die, become incarcerated, are called to active military duty, are international students that leave the United States or do not have a visa allowing employment in the United States, or are continuing their education in an accredited or bureau-approved postsecondary institution.
- "Graduates Employed in the Field" means graduates who beginning within six months after a student completes the applicable educational program are gainfully employed, whose employment has been reported, and for whom the institution has documented verification of employment. For occupations for which the state requires passing an examination, the six months period begins after the announcement of the examination results for the first examination available after a student completes an applicable educational program.
- "Placement Rate Employed in the Field" is calculated by dividing the number of graduates gainfully employed in the field by the number of graduates available for employment.
- "Number of Graduates Taking Exam" is the number of graduates who took the first available exam in the reported calendar year.
- "First Available Exam Date" is the date for the first available exam after a student completed a program.



- "Passage Rate" is calculated by dividing the number of graduates who passed the exam by the number of graduates who took the reported licensing exam.
- "Number Who Passed First Available Exam" is the number of graduates who took and passed the first available licensing exam after completing the program.
- "Salary" is as reported by graduate or graduate's employer.
- "No Salary Information Reported" is the number of graduates for whom, after making reasonable attempts, the school was not able to obtain salary information.






STUDENT'S RIGHT TO CANCEL

You have the right to cancel your program of instruction, without any penalty or obligations, through attendance at the first session or the seventh (7) calendar day after enrollment, whichever is later. After the end of the cancellation period, you also have the right to stop school at any time; and you have the right to receive a pro rata refund if you have completed 60 percent or less of the hours scheduled in the current payment period in your program through the last day of attendance.

Cancellation of this agreement can occur up to: _	
	Date

- 1) Cancellation may occur when the student provides a written notice of cancellation at the following address: CBD College, 3699 Wilshire Blvd., Fourth Floor, Los Angeles, CA 90010. This can be done by mail or by hand delivery.
- 2) The written notice of cancellation, if sent by mail, is effective when deposited in the mail properly addressed with proper postage.
- 3) The written notice of cancellation need not take any particular form and, however expressed, it is effective if it shows that the student no longer wishes to be bound by the Enrollment Agreement.
- 4) If the Enrollment Agreement is cancelled the school will refund the student any money he/she paid, less a registration or administration fee not to exceed \$75.00, and less any deduction for equipment not returned in good condition, within 45 days after the notice of cancellation is received.
- 5) Cancellations due to denial of an applicant: If an applicant is denied enrollment by the institution, or if a prospective international student has his/her visa application denied, a full refund of all tuition and fees paid will be made to the applicant.
- 6) Cancellations due to program cancellation: If the institution cancels a program subsequent to a student's enrollment, the institution will refund all monies paid by the student.
- 7) Cancellation Prior to the Start of Class or No Show: If an applicant accepted by the institution cancels prior to the start of scheduled classes or never attends class (no-show), the institution will refund all monies paid, less a registration or administration fee not to exceed \$75.00.
- 8) Cancellation after the start of class: The policy for students who cancel after the start of the class are stated in the foregoing No. 1 of this section.





SCHOOL PERFORMANCE FACT SHEET CALENDAR YEARS 2017 & 2018

Magnetic Resonance Imaging - 1180 hours, 40 weeks

On-Time Completion Rates (Graduation Rates) Includes data for the two calendar years prior to reporting

Calendar	Number of Students	Students	Number of	On-time
Year	Who Began the	Available for	On-Time	Completion
Tear	Program	Graduation	Graduates	Rate
2018	*	*	*	*
2017	*	*	*	*

	Student's Initials:	Date:	
Initial only after	you have had sufficient time to read an	d understand	the information.

Students Completing Within 150% of the Published Program Length

Calendar Year	Number of Students Who Began the Program	Students Available for Graduation	150% Graduates	150% Completion Rate
2018	*	*	*	*
2017	*	*	*	*
2016	*	*	*	*
2015	*	*	*	*

	.
Student's Initials:	Date:
Initial only after you have had sufficient time to read and	d understand the information

Published: December 1, 2019 www.cbd.edu Page 1 of 9



Job Placement Rates

Includes data for the two calendar years prior to reporting

Calendar Year	Number of Students Who Began Program	Number of Graduates	Graduates Available for Employment	Graduates Employed in the Field	Placement Rate % Employed in the Field
2018	*	*	*	*	*
2017	*	*	*	*	*

You may obtain from the institution a list of the employment positions determined to be in the field for which a student received education and training. You can obtain this information from Career Services Department.

Gainfully Employed Categories

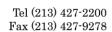
Includes data for the two calendar years prior to reporting

Part-Time vs. Full-Time Employment

Calendar Year	Graduate Employed in the Field 20-29 Hours Per Week	Graduates Employed in the Field at Least 30 Hours Per Week	Total Graduates Employed in the Field
2018	*	*	*
2017	*	*	*

Single Position vs. Concurrent Aggregated Position

Calendar Year		Graduates Employed in the Field in Concurrent Aggregated Positions	
2018	*	*	*
2017	*	*	*






Self-Employed / Freelance Positions

Calendar Year	Graduates Employed who are Self- Employed or Working Freelance	Total Graduates Employed in the Field	
2018	*	*	
2017	*	*	

Institutional Employment

Calendar Year	Graduates Employed in the Field who are Employed by the Institution, an Employer Owned by the Institution, or an Employer who Shares Ownership with the Institution.	Total Graduates Employed in the Field
2018	*	*
2017	*	*

	Student's Initials:	Date:	
Initial only after you have had suf	fficient time to read and	d understand t	he information.





<u>License Examination Passage Rates - Not Applicable</u>

(includes data for the two calendar years prior to reporting)

It is not currently mandatory in state of California that graduates take any licensing or credentialing examination upon successful program completion.

Calendar Year	Number of Graduates in Calendar Year	Number of Graduates Taking Exam	Number Who Passed First Available Exam	Number Who Failed First Available Exam	Passage Rate
2018	*	*	*	*	*
2017	*	*	*	*	*

	Student's Initials: _	Date:
Initial only aft	er you have had sufficient time to read a	and understand the information

Salary and Wage Information (includes data for the two calendar years prior to reporting)

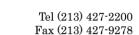
Annual salary and wages reported for graduates employed in the field.

Calendar	Graduates			\$20,001	\$25,001	\$30,001	\$35,001	No Salary
Year	Available for	Employed	-	-	-	-	-	Information
Tear	Employment	in Field	\$20,000	\$25,000	\$30,000	\$35,000	\$40,000	Reported
2018	*	*	*	*	*	*	*	*
2017	*	*	*	*	*	*	*	*

A list of sources used to substantiate salary disclosures is available from the school. You can obtain this information from the Career Services Department.

	S	tudent's Initials: _		Date: _	
Initial only after	er you have had suffic	ient time to read a	nd unde	erstand	the information.

Published: December 1, 2019 www.cbd.edu Page 4 of 9





Cost of Educational Program

Total charges for the program for students completing on-time in 2018: \$9,968.00. Total charges may be higher for students that do not completed on-time.

Total charges for the program for students completing on-time in 2017: \$9,968.00. Total charges may be higher for students that do not completed on-time

				Student's Initials:	Date:	
. 1 1	C.	1	. 1 1		1 4 141	

Initial only after you have had sufficient time to read and understand the information.

Federal Student Loan Debt

Calendar	Most recent	The percentage	The percentage	The average
Year	three year	of enrolled	of graduates in	amount of
	cohort default	students in	2017/18 who took	federal student
	rate, as reported	2017/18	out federal	loan debt of
	by the United	receiving	student loans to	2017/18
	State	federal student	pay for this	graduates who
	Department of	loans, in the	program.	took out federal
	Education. ¹	program.		student loans at
				this institution.
2018	4.5	*	*	*
2017	4.5	*	*	*

¹The percentage of students who defaulted on their federal student loans is called the Cohort Default Rate (CDR). It shows the percentage of this school's students who were more than 270 days (9 months) behind on their federal student loans within three years of when the first payment was due. This is the most recent CDR reported by the U.S. Department of Education.

Stu	dent's Initials:	Date: _	
Initial only after you have had sufficien	nt time to read and	d understand	the information.

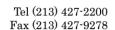
Published: December 1, 2019 www.cbd.edu Page 5 of 9



This fact sheet is filed with the Bureau for Private Postsecondary Education. Regardless of any information you may have relating to completion rates, placement rates, starting salaries, or license exam passage rates, this fact sheet contains the information as calculated pursuant to state law.

Any questions a student may have regarding this fact sheet that have not been satisfactorily answered by the institution may be directed to the Bureau for Private Postsecondary Education at 2535 Capitol Oaks Drive, Suite 400, Sacramento, CA 95833, www.bppe.ca.gov, toll-free telephone number (888) 370-7589 or by fax (916) 263-1897.

Student Name - Print		
 Student Signature	 Date	
School Official	 Date	





* = This program is new. Therefore, the number of students who graduate, the number of students who are placed, or the starting salary you can earn after finishing the educational program are unknown at this time. Information regarding general salary and placement statistics may be available from government sources or from the institution, but is not equivalent to actual performance data. This program began on 03/1/2018. As of 12/01/2021, two full years of data for this program will be available.

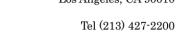
Definitions

- "Number of Students Who Began the Program" means the number of students who began a program who were scheduled to complete the program within 100% of the published program length within the reporting calendar year and excludes all students who cancelled during the cancellation period.
- "Students Available for Graduation" is the number of students who began the program minus the number of students who have died, been incarcerated, or been called to active military duty.
- "Number of On-time Graduates" is the number of students who completed the program within 100% of the published program length within the reporting calendar year.
- "On-time Completion Rate" is the number of on-time graduates divided by the number of students available for graduation.
- "150% Graduates" is the number of students who completed the program within 150% of the program length (includes on-time graduates).
- "150% Completion Rate" is the number of students who completed the program in the reported calendar year within 150% of the published program length, including on-time graduates, divided by the number of students available for graduation.
- "Graduates Available for Employment" means the number of graduates minus the number of graduates unavailable for employment.
- "Graduates Unavailable for Employment" means the graduates who, after graduation, die, become incarcerated, are called to active military duty, are international students that leave the United States or do not have a visa allowing employment in the United States, or are continuing their education in an accredited or bureau-approved postsecondary institution.
- "Graduates Employed in the Field" means graduates who beginning within six months after a student completes the applicable educational program are gainfully employed, whose employment has been reported, and for whom the institution has documented verification of employment. For occupations for which the state requires passing an examination, the six months period begins after the announcement of the examination results for the first examination available after a student completes an applicable educational program.





- "Placement Rate Employed in the Field" is calculated by dividing the number of graduates gainfully employed in the field by the number of graduates available for employment.
- "Number of Graduates Taking Exam" is the number of graduates who took the first available exam in the reported calendar year.
- "First Available Exam Date" is the date for the first available exam after a student completed a program.
- "Passage Rate" is calculated by dividing the number of graduates who passed the exam by the number of graduates who took the reported licensing exam.
- "Number Who Passed First Available Exam" is the number of graduates who took and passed the first available licensing exam after completing the program.
- "Salary" is as reported by graduate or graduate's employer.
- "No Salary Information Reported" is the number of graduates for whom, after making reasonable attempts, the school was not able to obtain salary information.



Fax (213) 427-9278

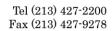


STUDENT'S RIGHT TO CANCEL

You have the right to cancel your program of instruction, without any penalty or obligations, through attendance at the first session or the seventh (7) calendar day after enrollment, whichever is later. After the end of the cancellation period, you also have the right to stop school at any time; and you have the right to receive a pro rata refund if you have completed 60 percent or less of the hours scheduled in the current payment period in your program through the last day of attendance.

C	Cancellation of this agreement can occur	r up to:
		Date

- 1) Cancellation may occur when the student provides a written notice of cancellation at the following address: CBD College, 3699 Wilshire Blvd., Fourth Floor, Los Angeles, CA 90010. This can be done by mail or by hand delivery.
- 2) The written notice of cancellation, if sent by mail, is effective when deposited in the mail properly addressed with proper postage.
- 3) The written notice of cancellation need not take any particular form and, however expressed, it is effective if it shows that the student no longer wishes to be bound by the Enrollment Agreement.
- 4) If the Enrollment Agreement is cancelled the school will refund the student any money he/she paid, less a registration or administration fee not to exceed \$75.00, and less any deduction for equipment not returned in good condition, within 45 days after the notice of cancellation is received.
- 5) Cancellations due to denial of an applicant: If an applicant is denied enrollment by the institution, or if a prospective international student has his/her visa application denied, a full refund of all tuition and fees paid will be made to the applicant.
- 6) Cancellations due to program cancellation: If the institution cancels a program subsequent to a student's enrollment, the institution will refund all monies paid by the student.
- 7) Cancellation Prior to the Start of Class or No Show: If an applicant accepted by the institution cancels prior to the start of scheduled classes or never attends class (no-show), the institution will refund all monies paid, less a registration or administration fee not to exceed \$75.00.
- 8) Cancellation after the start of class: The policy for students who cancel after the start of the class are stated in the foregoing No. 1 of this section.





SCHOOL PERFORMANCE FACT SHEET CALENDAR YEARS 2017 & 2018

AAS in Magnetic Resonance Imaging - 1816 hours, 64 weeks

On-Time Completion Rates (Graduation Rates) Includes data for the two calendar years prior to reporting

Calendar	Number of Students	Students	Number of	On-time
Year	Who Began the	Available for	On-Time	Completion
Year	Program	Graduation	Graduates	Rate
2018	*	*	*	*
2017	*	*	*	*

	Student's Initials:	Date: _	
Initial only after you have had su	fficient time to read and	understand	the information.

Students Completing Within 150% of the Published Program Length

Calendar Year	Number of Students Who Began the Program	Students Available for Graduation	150% Graduates	150% Completion Rate
2018	*	*	*	*
2017	*	*	*	*
2016	*	*	*	*
2015	*	*	*	*

Student's Initials: Date:
Initial only after you have had sufficient time to read and understand the information

Published: December 1, 2019 www.cbd.edu Page 1 of 9



Job Placement Rates

Includes data for the two calendar years prior to reporting

Calendar Year	Number of Students Who Began Program	Number of Graduates	Graduates Available for Employment	Graduates Employed in the Field	Placement Rate % Employed in the Field
2018	*	*	*	*	*
2017	*	*	*	*	*

You may obtain from the institution a list of the employment positions determined to be in the field for which a student received education and training. You can obtain this information from Career Services Department.

Gainfully Employed Categories

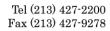
Includes data for the two calendar years prior to reporting

Part-Time vs. Full-Time Employment

Calendar Year	Graduate Employed in the Field 20-29 Hours Per Week	Graduates Employed in the Field at Least 30 Hours Per Week	Total Graduates Employed in the Field
2018	*	*	*
2017	*	*	*

Single Position vs. Concurrent Aggregated Position

Calendar Year		Graduates Employed in the Field in Concurrent Aggregated Positions	I Ofal (_radilates
2018	*	*	*
2017	*	*	*






Self-Employed / Freelance Positions

Calendar Year	Graduates Employed who are Self- Employed or Working Freelance	Total Graduates Employed in the Field
2018	*	*
2017	*	*

Institutional Employment

Calendar Year	Graduates Employed in the Field who are Employed by the Institution, an Employer Owned by the Institution, or an Employer who Shares Ownership with the Institution.	Total Graduates Employed in the Field
2018	*	*
2017	*	*

	Student's Initials:	Date:	
Initial only after you have had suf	fficient time to read and 1	understand the	information.





<u>License Examination Passage Rates - Not Applicable</u>

(includes data for the two calendar years prior to reporting)

It is not currently mandatory in state of California that graduates take any licensing or credentialing examination upon successful program completion.

Calendar Year	Number of Graduates in Calendar Year	Number of Graduates Taking Exam	Number Who Passed First Available Exam	Number Who Failed First Available Exam	Passage Rate
2018	*	*	*	*	*
2017	*	*	*	*	*

		Student's Initials:	Date: _	
Initial only	after you have h	and sufficient time to read ar	nd understand	the information.

Salary and Wage Information (includes data for the two calendar years prior to reporting)

Annual salary and wages reported for graduates employed in the field.

	Calendar	Graduates			\$20,001	\$25,001	\$30,001	\$35,001	No Salary
ľ	Year	Available for	Employed	-	-	-	-	-	Information
	rear	Employment	in Field	\$20,000	\$25,000	\$30,000	\$35,000	\$40,000	Reported
Ī	2018	*	*	*	*	*	*	*	*
	2017	*	*	*	*	*	*	*	*

A list of sources used to substantiate salary disclosures is available from the school. You can obtain this information from the Career Services Department.

	Student's Initials:	Date:
Initial only after you have had suf	ficient time to read and u	nderstand the information.

Published: December 1, 2019 www.cbd.edu Page 4 of 9



Cost of Educational Program

Total charges for the program for students completing on-time in 2018: \$31,329.00. Total charges may be higher for students that do not completed on-time.

Total charges for the program for students completing on-time in 2017: \$31,329.00. Total charges may be higher for students that do not completed on-time

		Student's	Initials:	Date: _	
Initial only	after you hav	e had sufficient time	e to read and	understand	the information.

Federal Student Loan Debt

Calendar	Most recent	The percentage	The percentage	The average
Year	three year	of enrolled	of graduates in	amount of
	cohort default	students in	2017/18 who took	federal student
	rate, as reported	2017/18	out federal	loan debt of
	by the United	receiving	student loans to	2017/18
	State	federal student	pay for this	graduates who
	Department of	loans, in the	program.	took out federal
	Education. ¹	program.		student loans at
				this institution.
2018	4.5	90%	*	*
2017	4.5	*	*	*

¹The percentage of students who defaulted on their federal student loans is called the Cohort Default Rate (CDR). It shows the percentage of this school's students who were more than 270 days (9 months) behind on their federal student loans within three years of when the first payment was due. This is the most recent CDR reported by the U.S. Department of Education.

Student's Initials:	Date:
Initial only after you have had sufficient time to read a	and understand the information.

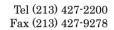
Published: December 1, 2019 www.cbd.edu Page 5 of 9



This fact sheet is filed with the Bureau for Private Postsecondary Education. Regardless of any information you may have relating to completion rates, placement rates, starting salaries, or license exam passage rates, this fact sheet contains the information as calculated pursuant to state law.

Any questions a student may have regarding this fact sheet that have not been satisfactorily answered by the institution may be directed to the Bureau for Private Postsecondary Education at 2535 Capitol Oaks Drive, Suite 400, Sacramento, CA 95833, www.bppe.ca.gov, toll-free telephone number (888) 370-7589 or by fax (916) 263-1897.

Student Name - Print		
Student Signature	Date	
School Official	 Date	





* = This program is new. Therefore, the number of students who graduate, the number of students who are placed, or the starting salary you can earn after finishing the educational program are unknown at this time. Information regarding general salary and placement statistics may be available from government sources or from the institution, but is not equivalent to actual performance data. This program began on 03/12/2018. As of 12/01/2021, two full years of data for this program will be available.

Definitions

- "Number of Students Who Began the Program" means the number of students who began a program who were scheduled to complete the program within 100% of the published program length within the reporting calendar year and excludes all students who cancelled during the cancellation period.
- "Students Available for Graduation" is the number of students who began the program minus the number of students who have died, been incarcerated, or been called to active military duty.
- "Number of On-time Graduates" is the number of students who completed the program within 100% of the published program length within the reporting calendar year.
- "On-time Completion Rate" is the number of on-time graduates divided by the number of students available for graduation.
- "150% Graduates" is the number of students who completed the program within 150% of the program length (includes on-time graduates).
- "150% Completion Rate" is the number of students who completed the program in the reported calendar year within 150% of the published program length, including on-time graduates, divided by the number of students available for graduation.
- "Graduates Available for Employment" means the number of graduates minus the number of graduates unavailable for employment.
- "Graduates Unavailable for Employment" means the graduates who, after graduation, die, become incarcerated, are called to active military duty, are international students that leave the United States or do not have a visa allowing employment in the United States, or are continuing their education in an accredited or bureau-approved postsecondary institution.
- "Graduates Employed in the Field" means graduates who beginning within six months after a student completes the applicable educational program are gainfully employed, whose employment has been reported, and for whom the institution has documented verification of employment. For occupations for which the state requires passing an examination, the six months period begins after the announcement of the examination results for the first examination available after a student completes an applicable educational program.

Fax (213) 427-9278





- "Placement Rate Employed in the Field" is calculated by dividing the number of graduates gainfully employed in the field by the number of graduates available for employment.
- "Number of Graduates Taking Exam" is the number of graduates who took the first available exam in the reported calendar year.
- "First Available Exam Date" is the date for the first available exam after a student completed a program.
- "Passage Rate" is calculated by dividing the number of graduates who passed the exam by the number of graduates who took the reported licensing exam.
- "Number Who Passed First Available Exam" is the number of graduates who took and passed the first available licensing exam after completing the program.
- "Salary" is as reported by graduate or graduate's employer.
- "No Salary Information Reported" is the number of graduates for whom, after making reasonable attempts, the school was not able to obtain salary information.




STUDENT'S RIGHT TO CANCEL

You have the right to cancel your program of instruction, without any penalty or obligations, through attendance at the first session or the seventh (7) calendar day after enrollment, whichever is later. After the end of the cancellation period, you also have the right to stop school at any time; and you have the right to receive a pro rata refund if you have completed 60 percent or less of the hours scheduled in the current payment period in your program through the last day of attendance.

Cancellation of this agreement can occur up to:	
	Date

- 1) Cancellation may occur when the student provides a written notice of cancellation at the following address: CBD College, 3699 Wilshire Blvd., Fourth Floor, Los Angeles, CA 90010. This can be done by mail or by hand delivery.
- 2) The written notice of cancellation, if sent by mail, is effective when deposited in the mail properly addressed with proper postage.
- 3) The written notice of cancellation need not take any particular form and, however expressed, it is effective if it shows that the student no longer wishes to be bound by the Enrollment Agreement.
- 4) If the Enrollment Agreement is cancelled the school will refund the student any money he/she paid, less a registration or administration fee not to exceed \$75.00, and less any deduction for equipment not returned in good condition, within 45 days after the notice of cancellation is received.
- 5) Cancellations due to denial of an applicant: If an applicant is denied enrollment by the institution, or if a prospective international student has his/her visa application denied, a full refund of all tuition and fees paid will be made to the applicant.
- 6) Cancellations due to program cancellation: If the institution cancels a program subsequent to a student's enrollment, the institution will refund all monies paid by the student.
- 7) Cancellation Prior to the Start of Class or No Show: If an applicant accepted by the institution cancels prior to the start of scheduled classes or never attends class (no-show), the institution will refund all monies paid, less a registration or administration fee not to exceed \$75.00.
- 8) Cancellation after the start of class: The policy for students who cancel after the start of the class are stated in the foregoing No. 1 of this section.





SCHOOL PERFORMANCE FACT SHEET CALENDAR YEARS 2017 & 2018

AAS in Occupational Therapy Assistant - 1874 hours, 82 weeks

On-Time Completion Rates (Graduation Rates) Includes data for the two calendar years prior to reporting

Calendar	Number of Students	Students	Number of	On-time	
Year	Who Began the	Available for On-Time		Completion	
rear	Program	Graduation	Graduates	Rate	
2018	53	53	46	87%	
2017	58	58	35	60%	

Student's Initials: _____ Date: _____ Initial only after you have had sufficient time to read and understand the information.

Students Completing Within 150% of the Published Program Length

Calendar Year	Number of Students Who Began the Program	Students Available for Graduation	150% Graduates	150% Completion Rate
2018	53	53	51	96%
2017	58	58	51	88%
2016	57	57	53	93%
2015	*	*	*	*

Student's Initials:		Date:	
Initial only after you have had sufficient time to read	and unde	rstand the i	nformation.

Published: December 1, 2019 www.cbd.edu Page 1 of 9



Job Placement Rates

Includes data for the two calendar years prior to reporting

Calendar Year	Number of Students Who Began Program	Number of Graduates	Graduates Available for Employment	Graduates Employed in the Field	Placement Rate % Employed in the Field
2018	53	51	51	33	65%
2017	58	51	51	36	71%

You may obtain from the institution a list of the employment positions determined to be in the field for which a student received education and training. You can obtain this information from Career Services Department.

Gainfully Employed Categories


Includes data for the two calendar years prior to reporting

Part-Time vs. Full-Time Employment

Calendar Year	Graduate Employed in the Field 20-29 Hours Per Week	Graduates Employed in the Field at Least 30 Hours Per Week	Total Graduates Employed in the Field
2018	12	21	33
2017	12	24	36

Single Position vs. Concurrent Aggregated Position

•	Calendar Year	Graduates Employed in the Field in a Single Position	Graduates Employed in the Field in Concurrent Aggregated Positions	Total Graduates Employed in the Field
	2018	33	0	33
	2017	36	0	36





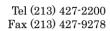
Self-Employed / Freelance Positions

Calendar Year	Graduates Employed who are Self- Employed or Working Freelance	Total Graduates Employed in the Field
2018	0	33
2017	0	36

Institutional Employment

Calendar Year	Graduates Employed in the Field who are Employed by the Institution, an Employer Owned by the Institution, or an Employer who Shares Ownership with the Institution.	Total Graduates Employed in the Field
2018	0	33
2017	0	36

	Student's Initials:	Date: _	
Initial only after you have had su	fficient time to read an	d understand	the information.





<u>License Examination Passage Rates - Not Applicable</u>

(includes data for the two calendar years prior to reporting)

It is not currently mandatory in state of California that graduates take any licensing or credentialing examination upon successful program completion.

Calendar Year	Number of Graduates in Calendar Year	Number of Graduates Taking Exam	Number Who Passed First Available Exam	Number Who Failed First Available Exam	Passage Rate
2018	51	51	49	2	96%
2017	51	41	38	3	93%

Student's militals. Date.	Student's Initials:	Date:	
---------------------------	---------------------	-------	--

Initial only after you have had sufficient time to read and understand the information.

Salary and Wage Information

(includes data for the two calendar years prior to reporting)

Annual salary and wages reported for graduates employed in the field.

Calandar	Graduates	Graduates	\$15,000	\$25,001	\$30,001	\$35,001	\$40,001	\$45,001
Vacan	Available for	Employed	-	-	-	-	-	-
Year	Employment	in Field	\$20,000	\$30,000	\$35,000	\$40,000	\$45,000	\$50,000
2018	51	33	3	2	1	2	1	1
2017	58	36	0	2	4	6	1	1

Calendar Voor	-	-	-	\$65,001 - \$70,000	\$70,001 - \$75,000	-	-	S100 000	No Salary Information Reported
	•	. ,	. ,	•	•	•	•		1
2018	2	0	10	2	2	1	2	0	4

A list of sources used to substantiate salary disclosures is available from the school. You can obtain this information from the Career Services Department.

Student's Initials: _	Date:	

Initial only after you have had sufficient time to read and understand the information.

Published: December 1, 2019 www.cbd.edu Page 4 of 9





Cost of Educational Program

Total charges for the program for students completing on-time in 2018: \$49,994.00. Total charges may be higher for students that do not completed on-time.

Total charges for the program for students completing on-time in 2017: \$49,994.00. Total charges may be higher for students that do not completed on-time

			Stu	dent's Ini	tials:	Date: _		
Initial only	y after y	ou have l	ad sufficie	nt time to	read and	understand	the inform	nation.

Federal Student Loan Debt

Calendar	Most recent	The percentage	The percentage	The average
Year	three year	of enrolled	of graduates in	amount of
	cohort default	students in	2017/18 who took	federal student
	rate, as reported	2017/18	out federal	loan debt of
	by the United	receiving	student loans to	2017/18
	State	federal student	pay for this	graduates who
	Department of	loans, in the	program.	took out federal
	Education. ¹	program.		student loans at
				this institution.
2018	4.5	97%	94%	\$19,396.00
2017	4.5	96%	96%	\$19,422.00

¹The percentage of students who defaulted on their federal student loans is called the Cohort Default Rate (CDR). It shows the percentage of this school's students who were more than 270 days (9 months) behind on their federal student loans within three years of when the first payment was due. This is the most recent CDR reported by the U.S. Department of Education.

	Student's Initials:	Date: _	
Initial only after you have had suffi	cient time to read and	d understand	the information.

Published: December 1, 2019 www.cbd.edu Page 5 of 9



This fact sheet is filed with the Bureau for Private Postsecondary Education. Regardless of any information you may have relating to completion rates, placement rates, starting salaries, or license exam passage rates, this fact sheet contains the information as calculated pursuant to state law.

Any questions a student may have regarding this fact sheet that have not been satisfactorily answered by the institution may be directed to the Bureau for Private Postsecondary Education at 2535 Capitol Oaks Drive, Suite 400, Sacramento, CA 95833, www.bppe.ca.gov, toll-free telephone number (888) 370-7589 or by fax (916) 263-1897.

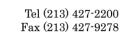
Student Name - Print	
Student Signature	Date
School Official	

Definitions

- "Number of Students Who Began the Program" means the number of students who began a program who were scheduled to complete the program within 100% of the published program length within the reporting calendar year and excludes all students who cancelled during the cancellation period.
- "Students Available for Graduation" is the number of students who began the program minus the number of students who have died, been incarcerated, or been called to active military duty.
- "Number of On-time Graduates" is the number of students who completed the program within 100% of the published program length within the reporting calendar year.
- "On-time Completion Rate" is the number of on-time graduates divided by the number of students available for graduation.
- "150% Graduates" is the number of students who completed the program within 150% of the program length (includes on-time graduates).
- "150% Completion Rate" is the number of students who completed the program in the reported calendar year within 150% of the published program length, including on-time graduates, divided by the number of students available for graduation.
- "Graduates Available for Employment" means the number of graduates minus the number of graduates unavailable for employment.
- "Graduates Unavailable for Employment" means the graduates who, after graduation, die, become incarcerated, are called to active military duty, are international students that leave the United States or do not have a visa allowing employment in the United States, or are continuing their education in an accredited or bureau-approved postsecondary institution.
- "Graduates Employed in the Field" means graduates who beginning within six months after a student completes the applicable educational program are gainfully employed, whose employment has been reported, and for whom the institution has documented verification of employment. For occupations for which the state requires passing an examination, the six months period begins after the announcement of the examination results for the first examination available after a student completes an applicable educational program.
- "Placement Rate Employed in the Field" is calculated by dividing the number of graduates gainfully employed in the field by the number of graduates available for employment.
- "Number of Graduates Taking Exam" is the number of graduates who took the first available exam in the reported calendar year.
- "First Available Exam Date" is the date for the first available exam after a student completed a program.



- "Passage Rate" is calculated by dividing the number of graduates who passed the exam by the number of graduates who took the reported licensing exam.
- "Number Who Passed First Available Exam" is the number of graduates who took and passed the first available licensing exam after completing the program.
- "Salary" is as reported by graduate or graduate's employer.
- "No Salary Information Reported" is the number of graduates for whom, after making reasonable attempts, the school was not able to obtain salary information.



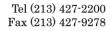


STUDENT'S RIGHT TO CANCEL

You have the right to cancel your program of instruction, without any penalty or obligations, through attendance at the first session or the seventh (7) calendar day after enrollment, whichever is later. After the end of the cancellation period, you also have the right to stop school at any time; and you have the right to receive a pro rata refund if you have completed 60 percent or less of the hours scheduled in the current payment period in your program through the last day of attendance.

Cancellation of this agreement can occur up to: _	
, , ,	Date

- 1) Cancellation may occur when the student provides a written notice of cancellation at the following address: CBD College, 3699 Wilshire Blvd., Fourth Floor, Los Angeles, CA 90010. This can be done by mail or by hand delivery.
- 2) The written notice of cancellation, if sent by mail, is effective when deposited in the mail properly addressed with proper postage.
- 3) The written notice of cancellation need not take any particular form and, however expressed, it is effective if it shows that the student no longer wishes to be bound by the Enrollment Agreement.
- 4) If the Enrollment Agreement is cancelled the school will refund the student any money he/she paid, less a registration or administration fee not to exceed \$75.00, and less any deduction for equipment not returned in good condition, within 45 days after the notice of cancellation is received.
- 5) Cancellations due to denial of an applicant: If an applicant is denied enrollment by the institution, or if a prospective international student has his/her visa application denied, a full refund of all tuition and fees paid will be made to the applicant.
- 6) Cancellations due to program cancellation: If the institution cancels a program subsequent to a student's enrollment, the institution will refund all monies paid by the student.
- 7) Cancellation Prior to the Start of Class or No Show: If an applicant accepted by the institution cancels prior to the start of scheduled classes or never attends class (no-show), the institution will refund all monies paid, less a registration or administration fee not to exceed \$75.00.
- 8) Cancellation after the start of class: The policy for students who cancel after the start of the class are stated in the foregoing No. 1 of this section.





SCHOOL PERFORMANCE FACT SHEET CALENDAR YEARS 2017 & 2018

Pharmacy Technician - 720 hours, 36 weeks

On-Time Completion Rates (Graduation Rates) Includes data for the two calendar years prior to reporting

Calandar	Number of Students	Students	Number of	On-time
Calendar Who Began the A		Available for	On-Time	Completion
Program Gra		Graduation	Graduates	Rate
2018	31	31	11	35%
2017	43	43	11	26%

Student's Initials: _____ Date: _____ Initial only after you have had sufficient time to read and understand the information.

Students Completing Within 150% of the Published Program Length

Calendar Year	Number of Students Who Began the Program	Students Available for Graduation	150% Graduates	150% Completion Rate
2018	31	31	28	90%
2017	43	43	42	98%

	Student's Initials:	Date:	
Initial only after you have h	ad sufficient time to read and 1	understand the infor	mation.

Published: December 1, 2019 www.cbd.edu Page 1 of 9



Job Placement Rates

Includes data for the two calendar years prior to reporting

Calendar Year	Number of Students Who Began Program	Number of Graduates	Graduates Available for Employment	Graduates Employed in the Field	Placement Rate % Employed in the Field
2018	31	28	28	20	71%
2017	43	43	43	33	78%

You may obtain from the institution a list of the employment positions determined to be in the field for which a student received education and training. You can obtain this information from Career Services Department.

Gainfully Employed Categories


Includes data for the two calendar years prior to reporting

Part-Time vs. Full-Time Employment

Calendar Year	Graduate Employed in the Field 20-29 Hours Per Week	Graduates Employed in the Field at Least 30 Hours Per Week	Total Graduates Employed in the Field
2018	2	18	20
2017	2	31	33

Single Position vs. Concurrent Aggregated Position

alendar Year		Graduates Employed in the Field in Concurrent Aggregated Positions	
2018	20	0	20
2017	33	0	33





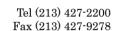
Self-Employed / Freelance Positions

Calendar Year	Graduates Employed who are Self- Employed or Working Freelance	Total Graduates Employed in the Field
2018	0	20
2017	0	33

Institutional Employment

Calendar Year	Graduates Employed in the Field who are Employed by the Institution, an Employer Owned by the Institution, or an Employer who Shares Ownership with the Institution.	Total Graduates Employed in the Field
2018	0	20
2017	0	33

	Student's Initials:	Date:
Initial only after y	ou have had sufficient time to read and un	derstand the information.





<u>License Examination Passage Rates - Not Applicable</u>

(includes data for the two calendar years prior to reporting)

It is not currently mandatory in state of California that graduates take any licensing or credentialing examination upon successful program completion.

Calendar Year	Number of Graduates in Calendar Year	Number of Graduates Taking Exam	Number Who Passed First Available Exam	Number Who Failed First Available Exam	Passage Rate
2018	N/A	N/A	N/A	N/A	N/A
2017	N/A	N/A	N/A	N/A	N/A

Student's Initials:	Date:	

Initial only after you have had sufficient time to read and understand the information.

Salary and Wage Information

(includes data for the two calendar years prior to reporting)

Annual salary and wages reported for graduates employed in the field.

Calendar	Graduates			\$15,001	\$20,001	\$25,001	\$30,001	No Salary
Year	Available for	Employed	-	-	-	-	-	Information
Tear	Employment	in Field	\$15,000	\$20,000	\$25,000	\$30,000	\$35,000	Reported
2018	28	20	0	2	4	12	2	0
2017	43	33	2	0	20	9	0	2

A list of sources used to substantiate salary disclosures is available from the school. You can obtain this information from the Career Services Department.

	Student's Initials:	Date:	
Initial only after you have had suf-	ficient time to read and	d understand	the information

Published: December 1, 2019 www.cbd.edu Page 4 of 9





Cost of Educational Program

Total charges for the program for students completing on-time in 2018: \$12,398.00. Total charges may be higher for students that do not completed on-time.

Total charges for the program for students completing on-time in 2017: \$12,398.00. Total charges may be higher for students that do not completed on-time

			Stude	nt's Initials:		_ Date: _		
Initial only	y after y	ou have had	sufficient	time to read	and und	derstand	the informat	ion.

Federal Student Loan Debt

Calendar	Most recent	The percentage	The percentage	The average
Year	three year	of enrolled	of graduates in	amount of
	cohort default	students in	2017/18 who took	federal student
	rate, as reported	2017/18	out federal	loan debt of
	by the United	receiving	student loans to	2017/18
	State	federal student	pay for this	graduates who
	Department of	loans, in the	program.	took out federal
	Education. ¹	program.		student loans at
				this institution.
2018	4.5	99%	93%	\$7,984.00
2017	4.5	98%	98%	\$7,916.00

¹The percentage of students who defaulted on their federal student loans is called the Cohort Default Rate (CDR). It shows the percentage of this school's students who were more than 270 days (9 months) behind on their federal student loans within three years of when the first payment was due. This is the most recent CDR reported by the U.S. Department of Education.

Student'	s Initials:	Date:
Initial only after you have had sufficient tin	ne to read and un	derstand the information.

Published: December 1, 2019 www.cbd.edu Page 5 of 9



This fact sheet is filed with the Bureau for Private Postsecondary Education. Regardless of any information you may have relating to completion rates, placement rates, starting salaries, or license exam passage rates, this fact sheet contains the information as calculated pursuant to state law.

Any questions a student may have regarding this fact sheet that have not been satisfactorily answered by the institution may be directed to the Bureau for Private Postsecondary Education at 2535 Capitol Oaks Drive, Suite 400, Sacramento, CA 95833, www.bppe.ca.gov, toll-free telephone number (888) 370-7589 or by fax (916) 263-1897.

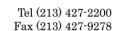
Student Name - Print		
 Student Signature	Date	
School Official	 Date	

Definitions

- "Number of Students Who Began the Program" means the number of students who began a program who were scheduled to complete the program within 100% of the published program length within the reporting calendar year and excludes all students who cancelled during the cancellation period.
- "Students Available for Graduation" is the number of students who began the program minus the number of students who have died, been incarcerated, or been called to active military duty.
- "Number of On-time Graduates" is the number of students who completed the program within 100% of the published program length within the reporting calendar year.
- "On-time Completion Rate" is the number of on-time graduates divided by the number of students available for graduation.
- "150% Graduates" is the number of students who completed the program within 150% of the program length (includes on-time graduates).
- "150% Completion Rate" is the number of students who completed the program in the reported calendar year within 150% of the published program length, including on-time graduates, divided by the number of students available for graduation.
- "Graduates Available for Employment" means the number of graduates minus the number of graduates unavailable for employment.
- "Graduates Unavailable for Employment" means the graduates who, after graduation, die, become incarcerated, are called to active military duty, are international students that leave the United States or do not have a visa allowing employment in the United States, or are continuing their education in an accredited or bureau-approved postsecondary institution.
- "Graduates Employed in the Field" means graduates who beginning within six months after a student completes the applicable educational program are gainfully employed, whose employment has been reported, and for whom the institution has documented verification of employment. For occupations for which the state requires passing an examination, the six months period begins after the announcement of the examination results for the first examination available after a student completes an applicable educational program.
- "Placement Rate Employed in the Field" is calculated by dividing the number of graduates gainfully employed in the field by the number of graduates available for employment.
- "Number of Graduates Taking Exam" is the number of graduates who took the first available exam in the reported calendar year.
- "First Available Exam Date" is the date for the first available exam after a student completed a program.



- "Passage Rate" is calculated by dividing the number of graduates who passed the exam by the number of graduates who took the reported licensing exam.
- "Number Who Passed First Available Exam" is the number of graduates who took and passed the first available licensing exam after completing the program.
- "Salary" is as reported by graduate or graduate's employer.
- "No Salary Information Reported" is the number of graduates for whom, after making reasonable attempts, the school was not able to obtain salary information.





STUDENT'S RIGHT TO CANCEL

You have the right to cancel your program of instruction, without any penalty or obligations, through attendance at the first session or the seventh (7) calendar day after enrollment, whichever is later. After the end of the cancellation period, you also have the right to stop school at any time; and you have the right to receive a pro rata refund if you have completed 60 percent or less of the hours scheduled in the current payment period in your program through the last day of attendance.

Cancellation of this agreement can occur up to:	
	Date

- 1) Cancellation may occur when the student provides a written notice of cancellation at the following address: CBD College, 3699 Wilshire Blvd., Fourth Floor, Los Angeles, CA 90010. This can be done by mail or by hand delivery.
- 2) The written notice of cancellation, if sent by mail, is effective when deposited in the mail properly addressed with proper postage.
- 3) The written notice of cancellation need not take any particular form and, however expressed, it is effective if it shows that the student no longer wishes to be bound by the Enrollment Agreement.
- 4) If the Enrollment Agreement is cancelled the school will refund the student any money he/she paid, less a registration or administration fee not to exceed \$75.00, and less any deduction for equipment not returned in good condition, within 45 days after the notice of cancellation is received.
- 5) Cancellations due to denial of an applicant: If an applicant is denied enrollment by the institution, or if a prospective international student has his/her visa application denied, a full refund of all tuition and fees paid will be made to the applicant.
- 6) Cancellations due to program cancellation: If the institution cancels a program subsequent to a student's enrollment, the institution will refund all monies paid by the student.
- 7) Cancellation Prior to the Start of Class or No Show: If an applicant accepted by the institution cancels prior to the start of scheduled classes or never attends class (no-show), the institution will refund all monies paid, less a registration or administration fee not to exceed \$75.00.
- 8) Cancellation after the start of class: The policy for students who cancel after the start of the class are stated in the foregoing No. 1 of this section.



SCHOOL PERFORMANCE FACT SHEET CALENDAR YEARS 2017 & 2018

AAS in Physical Therapist Assistant - 1820 hours, 81 weeks

On-Time Completion Rates (Graduation Rates) Includes data for the two calendar years prior to reporting

Calendar	Number of Students	Students	Number of	On-time
Year	Who Began the	Available for	On-Time	Completion
rear	Program	Graduation	Graduates	Rate
2018	47	47	42	89%
2017	58	58	38	66%

Student's Initials: _____ Date: _____ Initial only after you have had sufficient time to read and understand the information.

Students Completing Within 150% of the Published Program Length

Calendar Year	Number of Students Who Began the Program	Students Available for Graduation	150% Graduates	150% Completion Rate
2018	47	47	45	96%
2017	58	58	39	67%
2016	52	52	40	77%
2015	52	52	38	73%

	Student's Initials:	Date:	
Initial only after you have had suf-	ficient time to read and	d understand t	he information.

Published: December 1, 2019 www.cbd.edu Page 1 of 9



Job Placement Rates

Includes data for the two calendar years prior to reporting

Calendar Year	Number of Students Who Began Program	Number of Graduates	Graduates Available for Employment	Graduates Employed in the Field	Placement Rate % Employed in the Field
2018	47	45	45	29	64%
2017	58	39	39	21	54%

You may obtain from the institution a list of the employment positions determined to be in the field for which a student received education and training. You can obtain this information from Career Services Department.

Gainfully Employed Categories


Includes data for the two calendar years prior to reporting

Part-Time vs. Full-Time Employment

Calendar Year	Graduate Employed in the Field 20-29 Hours Per Week	Graduates Employed in the Field at Least 30 Hours Per Week	Total Graduates Employed in the Field
2018	7	22	29
2017	9	12	21

Single Position vs. Concurrent Aggregated Position

Calendar Year		Graduates Employed in the Field in Concurrent Aggregated Positions	
2018	29	0	29
2017	21	0	21





Self-Employed / Freelance Positions

Calendar Year	Graduates Employed who are Self- Employed or Working Freelance	Total Graduates Employed in the Field
2018	0	29
2017	0	21

Institutional Employment

Calendar Year	Graduates Employed in the Field who are Employed by the Institution, an Employer Owned by the Institution, or an Employer who Shares Ownership with the Institution.	Total Graduates Employed in the Field
2018	0	29
2017	0	21

	Student's Initials:	Date:
Initial only after y	ou have had sufficient time to read and u	inderstand the information.



<u>License Examination Passage Rates - Not Applicable</u>

(includes data for the two calendar years prior to reporting)

It is not currently mandatory in state of California that graduates take any licensing or credentialing examination upon successful program completion.

Calendar Year	Number of Graduates in Calendar Year	Number of Graduates Taking Exam	Number Who Passed First Available Exam	Number Who Failed First Available Exam	Passage Rate
2018	45	39	32	7	82%
2017	39	33	31	2	94%

Student's Initials: Date	:
--------------------------	---

Initial only after you have had sufficient time to read and understand the information.

Salary and Wage Information

(includes data for the two calendar years prior to reporting)

Annual salary and wages reported for graduates employed in the field.

Calendar	Graduates	Graduates	\$20,001	\$25,001	\$30,001	\$35,001	\$40,001
	Available for	Employed	-	-	-	-	-
Year	Employment	in Field	\$25,000	\$30,000	\$35,000	\$40,000	\$45,000
2018	45	29	0	0	1	1	1
2017	39	21	1	3	4	0	0

Calendar	\$50,001	\$55,001	\$60,001	\$65,001	\$70,001	\$75,001	No Salary
	-	-	-	-	-	-	Information
Year	\$55,000	\$60,000	\$65,000	\$70,000	\$75,000	\$80,000	Reported
2018	1	2	12	1	1	0	9
2017	1	1	8	2	1	1	0

A list of sources used to substantiate salary disclosures is available from the school. You can obtain this information from the Career Services Department.

Student's Initials: Date:	
---------------------------	--

Initial only after you have had sufficient time to read and understand the information.

Published: December 1, 2019 www.cbd.edu Page 4 of 9



Cost of Educational Program

Total charges for the program for students completing on-time in 2018: \$49,945.00. Total charges may be higher for students that do not completed on-time.

Total charges for the program for students completing on-time in 2017: \$49,945.00. Total charges may be higher for students that do not completed on-time

			Stude	ent's Initials	s:	Date: _	
Initial only	y after you	have had	sufficient	time to rea	d and	understand	the information

Federal Student Loan Debt

Calendar	Most recent	The percentage	The percentage	The average
Year	three year	three year of enrolled		amount of
	cohort default	students in	2017/18 who took	federal student
	rate, as reported	2017/18	out federal	loan debt of
	by the United	receiving	student loans to	2017/18
	State	federal student	pay for this	graduates who
	Department of	loans, in the	program.	took out federal
	Education. ¹	program.		student loans at
				this institution.
2018	4.5	87%	84%	\$19,302.00
2017	4.5	86%	89%	\$19,126.00

¹The percentage of students who defaulted on their federal student loans is called the Cohort Default Rate (CDR). It shows the percentage of this school's students who were more than 270 days (9 months) behind on their federal student loans within three years of when the first payment was due. This is the most recent CDR reported by the U.S. Department of Education.

St	udent's Initials:	Date: _	
Initial only after you have had suffici	ent time to read an	d understand	the information.

Published: December 1, 2019 www.cbd.edu Page 5 of 9



This fact sheet is filed with the Bureau for Private Postsecondary Education. Regardless of any information you may have relating to completion rates, placement rates, starting salaries, or license exam passage rates, this fact sheet contains the information as calculated pursuant to state law.

Any questions a student may have regarding this fact sheet that have not been satisfactorily answered by the institution may be directed to the Bureau for Private Postsecondary Education at 2535 Capitol Oaks Drive, Suite 400, Sacramento, CA 95833, www.bppe.ca.gov, toll-free telephone number (888) 370-7589 or by fax (916) 263-1897.

	_
Student Name - Print	
Student Signature	Date
	_
School Official	Date

Definitions

- "Number of Students Who Began the Program" means the number of students who began a
 program who were scheduled to complete the program within 100% of the published program
 length within the reporting calendar year and excludes all students who cancelled during the
 cancellation period.
- "Students Available for Graduation" is the number of students who began the program minus the number of students who have died, been incarcerated, or been called to active military duty.
- "Number of On-time Graduates" is the number of students who completed the program within 100% of the published program length within the reporting calendar year.
- "On-time Completion Rate" is the number of on-time graduates divided by the number of students available for graduation.
- "150% Graduates" is the number of students who completed the program within 150% of the program length (includes on-time graduates).
- "150% Completion Rate" is the number of students who completed the program in the reported calendar year within 150% of the published program length, including on-time graduates, divided by the number of students available for graduation.
- "Graduates Available for Employment" means the number of graduates minus the number of graduates unavailable for employment.
- "Graduates Unavailable for Employment" means the graduates who, after graduation, die, become incarcerated, are called to active military duty, are international students that leave the United States or do not have a visa allowing employment in the United States, or are continuing their education in an accredited or bureau-approved postsecondary institution.
- "Graduates Employed in the Field" means graduates who beginning within six months after a student completes the applicable educational program are gainfully employed, whose employment has been reported, and for whom the institution has documented verification of employment. For occupations for which the state requires passing an examination, the six months period begins after the announcement of the examination results for the first examination available after a student completes an applicable educational program.
- "Placement Rate Employed in the Field" is calculated by dividing the number of graduates gainfully employed in the field by the number of graduates available for employment.
- "Number of Graduates Taking Exam" is the number of graduates who took the first available exam in the reported calendar year.
- "First Available Exam Date" is the date for the first available exam after a student completed a program.



- "Passage Rate" is calculated by dividing the number of graduates who passed the exam by the number of graduates who took the reported licensing exam.
- "Number Who Passed First Available Exam" is the number of graduates who took and passed the first available licensing exam after completing the program.
- "Salary" is as reported by graduate or graduate's employer.
- "No Salary Information Reported" is the number of graduates for whom, after making reasonable attempts, the school was not able to obtain salary information.

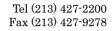


STUDENT'S RIGHT TO CANCEL

You have the right to cancel your program of instruction, without any penalty or obligations, through attendance at the first session or the seventh (7) calendar day after enrollment, whichever is later. After the end of the cancellation period, you also have the right to stop school at any time; and you have the right to receive a pro rata refund if you have completed 60 percent or less of the hours scheduled in the current payment period in your program through the last day of attendance.

Cancellati	on of this agreement can occur up to	o :
		Date

- 1) Cancellation may occur when the student provides a written notice of cancellation at the following address: CBD College, 3699 Wilshire Blvd., Fourth Floor, Los Angeles, CA 90010. This can be done by mail or by hand delivery.
- 2) The written notice of cancellation, if sent by mail, is effective when deposited in the mail properly addressed with proper postage.
- 3) The written notice of cancellation need not take any particular form and, however expressed, it is effective if it shows that the student no longer wishes to be bound by the Enrollment Agreement.
- 4) If the Enrollment Agreement is cancelled the school will refund the student any money he/she paid, less a registration or administration fee not to exceed \$75.00, and less any deduction for equipment not returned in good condition, within 45 days after the notice of cancellation is received.
- 5) Cancellations due to denial of an applicant: If an applicant is denied enrollment by the institution, or if a prospective international student has his/her visa application denied, a full refund of all tuition and fees paid will be made to the applicant.
- 6) Cancellations due to program cancellation: If the institution cancels a program subsequent to a student's enrollment, the institution will refund all monies paid by the student.
- 7) Cancellation Prior to the Start of Class or No Show: If an applicant accepted by the institution cancels prior to the start of scheduled classes or never attends class (no-show), the institution will refund all monies paid, less a registration or administration fee not to exceed \$75.00.
- 8) Cancellation after the start of class: The policy for students who cancel after the start of the class are stated in the foregoing No. 1 of this section.





SCHOOL PERFORMANCE FACT SHEET CALENDAR YEARS 2017 & 2018

Surgical Technology - 1520 hours, 61 weeks

On-Time Completion Rates (Graduation Rates) Includes data for the two calendar years prior to reporting

Calendar	Number of Students	Students	Number of	On-time
Year	Who Began the	Available for	On-Time	Completion
rear	Program	Graduation	Graduates	Rate
2018	78	78	0	0%
2017	70	70	1	1%

Student's Initials: _____ Date: _____ Initial only after you have had sufficient time to read and understand the information.

Students Completing Within 150% of the Published Program Length

Calendar Year	Number of Students Who Began the Program	Students Available for Graduation	150% Graduates	150% Completion Rate
2018	78	78	46	59%
2017	70	70	46	69%
2016	84	84	60	71%
2015	95	95	66	69%

Student's Initials:		Date:	
Initial only after you have had sufficient time to read	and unde	rstand the i	nformation.

Published: December 1, 2019 www.cbd.edu Page 1 of 9



Job Placement Rates

Includes data for the two calendar years prior to reporting

Calendar Year	Number of Students Who Began Program	Number of Graduates	Graduates Available for Employment	Graduates Employed in the Field	Placement Rate % Employed in the Field
2018	78	46	46	39	85%
2017	70	46	46	21	46%

You may obtain from the institution a list of the employment positions determined to be in the field for which a student received education and training. You can obtain this information from Career Services Department.

Gainfully Employed Categories

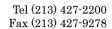
Includes data for the two calendar years prior to reporting

Part-Time vs. Full-Time Employment

Calendar Year	Graduate Employed in the Field 20-29 Hours Per Week	Graduates Employed in the Field at Least 30 Hours Per Week	Total Graduates Employed in the Field
2018	15	24	39
2017	8	13	21

Single Position vs. Concurrent Aggregated Position

Calenda Year	Graduates Employed in the Field in a Single Position	Graduates Employed in the Field in Concurrent Aggregated Positions	Total Graduates Employed in the Field
2018	39	0	39
2017	21	0	21





Self-Employed / Freelance Positions

Calendar Year	Graduates Employed who are Self- Employed or Working Freelance	Total Graduates Employed in the Field
2018	0	39
2017	0	21

Institutional Employment

Calendar Year	Graduates Employed in the Field who are Employed by the Institution, an Employer Owned by the Institution, or an Employer who Shares Ownership with the Institution.	Total Graduates Employed in the Field
2018	0	39
2017	0	21

	Student's Initials:	Date:
Initial only after y	ou have had sufficient time to read and	understand the information.



<u>License Examination Passage Rates - Not Applicable</u>

(includes data for the two calendar years prior to reporting)

It is not currently mandatory in state of California that graduates take any licensing or credentialing examination upon successful program completion.

Calendar Year	Number of Graduates in Calendar Year	Number of Graduates Taking Exam	Number Who Passed First Available Exam	Number Who Failed First Available Exam	Passage Rate
2018	N/A	N/A	N/A	N/A	N/A
2017	N/A	N/A	N/A	N/A	N/A

Student's Initials: Date	:
--------------------------	---

Initial only after you have had sufficient time to read and understand the information.

Salary and Wage Information

(includes data for the two calendar years prior to reporting)

Annual salary and wages reported for graduates employed in the field.

Calandar	Graduates	Graduates	\$15,001	\$20,001	\$25,001	\$30,001
Year	Available for	Employed	-	-	-	-
Year	Employment	in Field	\$20,000	\$25,000	\$30,000	\$35,000
2018	46	39	0	4	7	16
2017	68	21	6	2	1	1

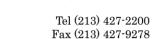
Calendar Year	\$35,001 - \$40,000	\$40,001 - \$45,000	\$45,001 - \$50,000	\$50,001 - \$55,000	\$60,001 - \$65,000	No Salary Information Reported
2018	4	1	0	5	1	1
2017	4	1	2	4	0	0

A list of sources used to substantiate salary disclosures is available from the school. You can obtain this information from the Career Services Department.

Student's Initials:	Date:	

Initial only after you have had sufficient time to read and understand the information.

Published: December 1, 2019 www.cbd.edu Page 4 of 9





Cost of Educational Program

Total charges for the program for students completing on-time in 2018: \$25,789.00. Total charges may be higher for students that do not completed on-time.

Total charges for the program for students completing on-time in 2017: \$25,789.00. Total charges may be higher for students that do not completed on-time

			Stude	nt's Initials	:	Date: _		
Initial only	y after yo	ou have had	sufficient	time to read	l and u	nderstand	the inform	ation.

Federal Student Loan Debt

Calendar	Most recent	The percentage	The percentage	The average
Year	three year	of enrolled	of graduates in	amount of
	cohort default	students in	2017/18 who took	federal student
	rate, as reported	2017/18	out federal	loan debt of
	by the United	receiving	student loans to	2017/18
	State	federal student	pay for this	graduates who
	Department of	loans, in the	program.	took out federal
	Education. ¹	program.		student loans at
				this institution.
2018	4.5	96%	83%	\$14,486.00
2017	4.5	97%	95%	\$14,520.00

¹The percentage of students who defaulted on their federal student loans is called the Cohort Default Rate (CDR). It shows the percentage of this school's students who were more than 270 days (9 months) behind on their federal student loans within three years of when the first payment was due. This is the most recent CDR reported by the U.S. Department of Education.

Stu	ıdent's Initials:	Date: _	
Initial only after you have had sufficie	ent time to read and	l understand t	the information.

Published: December 1, 2019 www.cbd.edu Page 5 of 9



This fact sheet is filed with the Bureau for Private Postsecondary Education. Regardless of any information you may have relating to completion rates, placement rates, starting salaries, or license exam passage rates, this fact sheet contains the information as calculated pursuant to state law.

Any questions a student may have regarding this fact sheet that have not been satisfactorily answered by the institution may be directed to the Bureau for Private Postsecondary Education at 2535 Capitol Oaks Drive, Suite 400, Sacramento, CA 95833, www.bppe.ca.gov, toll-free telephone number (888) 370-7589 or by fax (916) 263-1897.

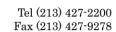
Student Name - Print		
Student Signature	Date	
School Official	 Date	

Definitions

- "Number of Students Who Began the Program" means the number of students who began a program who were scheduled to complete the program within 100% of the published program length within the reporting calendar year and excludes all students who cancelled during the cancellation period.
- "Students Available for Graduation" is the number of students who began the program minus the number of students who have died, been incarcerated, or been called to active military duty.
- "Number of On-time Graduates" is the number of students who completed the program within 100% of the published program length within the reporting calendar year.
- "On-time Completion Rate" is the number of on-time graduates divided by the number of students available for graduation.
- "150% Graduates" is the number of students who completed the program within 150% of the program length (includes on-time graduates).
- "150% Completion Rate" is the number of students who completed the program in the reported calendar year within 150% of the published program length, including on-time graduates, divided by the number of students available for graduation.
- "Graduates Available for Employment" means the number of graduates minus the number of graduates unavailable for employment.
- "Graduates Unavailable for Employment" means the graduates who, after graduation, die, become incarcerated, are called to active military duty, are international students that leave the United States or do not have a visa allowing employment in the United States, or are continuing their education in an accredited or bureau-approved postsecondary institution.
- "Graduates Employed in the Field" means graduates who beginning within six months after a student completes the applicable educational program are gainfully employed, whose employment has been reported, and for whom the institution has documented verification of employment. For occupations for which the state requires passing an examination, the six months period begins after the announcement of the examination results for the first examination available after a student completes an applicable educational program.
- "Placement Rate Employed in the Field" is calculated by dividing the number of graduates gainfully employed in the field by the number of graduates available for employment.
- "Number of Graduates Taking Exam" is the number of graduates who took the first available exam in the reported calendar year.
- "First Available Exam Date" is the date for the first available exam after a student completed a program.



- "Passage Rate" is calculated by dividing the number of graduates who passed the exam by the number of graduates who took the reported licensing exam.
- "Number Who Passed First Available Exam" is the number of graduates who took and passed the first available licensing exam after completing the program.
- "Salary" is as reported by graduate or graduate's employer.
- "No Salary Information Reported" is the number of graduates for whom, after making reasonable attempts, the school was not able to obtain salary information.





STUDENT'S RIGHT TO CANCEL

You have the right to cancel your program of instruction, without any penalty or obligations, through attendance at the first session or the seventh (7) calendar day after enrollment, whichever is later. After the end of the cancellation period, you also have the right to stop school at any time; and you have the right to receive a pro rata refund if you have completed 60 percent or less of the hours scheduled in the current payment period in your program through the last day of attendance.

Cancellation of this agreement can occur up to: _	
	Date

- 1) Cancellation may occur when the student provides a written notice of cancellation at the following address: CBD College, 3699 Wilshire Blvd., Fourth Floor, Los Angeles, CA 90010. This can be done by mail or by hand delivery.
- 2) The written notice of cancellation, if sent by mail, is effective when deposited in the mail properly addressed with proper postage.
- 3) The written notice of cancellation need not take any particular form and, however expressed, it is effective if it shows that the student no longer wishes to be bound by the Enrollment Agreement.
- 4) If the Enrollment Agreement is cancelled the school will refund the student any money he/she paid, less a registration or administration fee not to exceed \$75.00, and less any deduction for equipment not returned in good condition, within 45 days after the notice of cancellation is received.
- 5) Cancellations due to denial of an applicant: If an applicant is denied enrollment by the institution, or if a prospective international student has his/her visa application denied, a full refund of all tuition and fees paid will be made to the applicant.
- 6) Cancellations due to program cancellation: If the institution cancels a program subsequent to a student's enrollment, the institution will refund all monies paid by the student.
- 7) Cancellation Prior to the Start of Class or No Show: If an applicant accepted by the institution cancels prior to the start of scheduled classes or never attends class (no-show), the institution will refund all monies paid, less a registration or administration fee not to exceed \$75.00.
- 8) Cancellation after the start of class: The policy for students who cancel after the start of the class are stated in the foregoing No. 1 of this section.