

School Performance Fact Sheet 2013-2014 Calendar Years Professional Baking Course (540 hrs) ED Code #3801471

On-Time Completion Rates

| Calendar Year | Number of Students Who | Students Available | Graduates ³ | Completion Rate ⁴ |
|------------------|----------------------------|-----------------------------|------------------------|------------------------------|
| 2013 | Began Program ¹ | for Graduation ² | 0 | 0 |
| 2014 | 0 | 0 | 0 | 0 |

Students completing After Published Program Length (101%-150% Completion Rate)

| Calendar | Number of Students Who | Students Available | 150% Graduates ⁵ | 150% Completion | | | |
|----------|----------------------------|-----------------------------|-----------------------------|-------------------|--|--|--|
| Year | Began Program ¹ | for Graduation ² | | Rate ⁶ | | | |
| 2013 | 0 | 0 | 0 | 0 | | | |
| 2014 | 0 | 0 | 0 | 0 | | | |

| Student's Initials: | Date: | |
|---------------------|-------|--|
| | | |

Completion data is being reported for students completing within 150% of the published program length, and that data is not being separately reported for students completing the program within 100% of the published program length.

Placement Rates

| Calendar Year | Number of Students Who Began Program ¹ | Number of Graduates ³ | Graduates Available for Employment ⁷ | Graduates Employed in the Field ⁸ | Placement Rate Employed in the | Graduates Employed in the Field an average of at | Graduates Employed in the Field at |
|------------------|--|----------------------------------|---|--|---|--|---|
| | i rogram | | | | Field ⁹ | less than 32hrs /wk | least 32 hrs/wk |
| 2013 | 0 | 0 | 0 | 0 | 0 | 0 | 0 |
| 2014 | 0 | 0 | 0 | 0 | 0 | 0 | 0 |

Students are entitled to a list of the job classifications considered to be in the field of this educational program. To obtain this list, please ask an institutional representative or you can review the list of the institution's website at http://www.schoolofchoice.com/jobclassifications.

| Student's Initials: [| Date: |
|-----------------------|-------|
|-----------------------|-------|

Examination Passage Rates (for licensure examinations not continuously administered) - N/A

License Examination Passage Rates (continually administered examinations) - N/A

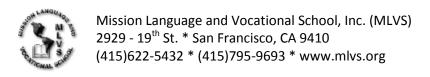
School Official

Salary and Wage Information (includes data for the two calendar years prior to reporting)

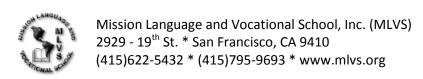
| Calendar year | Graduates Available for Employment ⁷ | Available for Employed Field ¹⁴ | | | | | duates Emplo | yed in the |
|------------------|---|--|-------------------------|-------------------------|-------------------------|-------------------------|--|------------|
| | | | \$15,000 to \$20,000 | \$20,001 to \$25,000 | \$25,001 to \$30,000 | \$30,001 to \$35,000 | Students not Reporting Salary | |
| 2013 | 0 | 0 | 0 | 0 | 0 | 0 | 0 | |
| 2014 | 0 | 0 | 0 | 0 | 0 | 0 | 0 | |

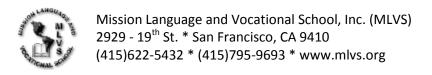
| | | | \$20,000 | \$25,000 | \$30,000 | \$35,000 | not Reporting Salary |
|-----------------|---|-----------------|-----------------|----------------|------------------|-----------------|----------------------------|
| 2013 | 0 | 0 | 0 | 0 | 0 | 0 | 0 |
| 2014 | 0 | 0 | 0 | 0 | 0 | 0 | 0 |
| | | | | St | tudent Initials: | Dat | e: |
| program. | re entitled to a lis To obtain this list, w.mlvs.org. | - | | | | | ional |
| Student Lo | oan Information | - N/A | | | | | |
| This fact s | heet is filed with t | he Bureau for | Private Posts | econdary Edu | ıcation. Regard | dless of any in | formation |
| you may h | ave relating to co | mpletion rates | s, placement r | ates, starting | salaries, or lic | ense exam pa | ssage rates, |
| this fact sh | neet contains the i | information as | calculated pu | ursuant to sta | ate law. | | |
| | | | | | | | |
| Any quest | ions a student ma | y have regardi | ng this fact sh | neet that hav | e not been sati | sfactorily ans | wered by the |
| institution | may be directed | to the Bureau | for Private Po | stsecondary | Education at: P | O. Box 9808 | 18, West |
| Sacramen | to, CA 95798-0818 | 3, www.bppe.c | a.gov, Phone | : (888)370-75 | 89 or Fax (916 |)263-1897. | |
| I have rea | d and understand | this School Pe | erformance F | act Sheet. Tl | ne School Perfo | ormance Fact | Sheet was |
| reviewed | and discussed wit | th a school off | icial prior to | signing an en | rollment agree | ment. | |
| | | | | | | | |
| Student Na | me – Print | | _ | | | | |
| Student Sig | nature | | _ | Date | | | |
| 20000110318 | | | | 246 | | | |
| | | | | | | | |

Date



- ¹ "Number of Students Who Began Program" means the number of students who began the program who are scheduled to complete the program within the reporting calendar year, and includes all the students who remained enrolled after their cancellation period.
- ² "Student available for graduation" is the number of students who began program minus the number of students who have died, been incarcerated, or been called to active military duty.
- ³ "Graduates" is the number students who completed the program within 100% of the program length.
- ⁴ "Completion Rate" is the number of Graduates divided by the Number of Students Available for Graduation.
- ⁵ "150% Graduates" is the number of students who completed within 101-150% of the program length.
- ⁶ "150% Completion Rate" is the number of students who completed the program in the reported calendar year within 101-150% of the published program length divided by the Number of Students Available for Graduation in the published program length period.
- ⁷ "Graduates available for employment" means the number of graduates minus the number of graduates unavailable for employment. 'Graduates unavailable for employment" means the graduates who, after graduation, die, become incarcerated, are called to active military duty, are international students that leave the United States or do not have a visa allowing employment in the United States, or are continuing their education in an accredited or bureau-approved postsecondary institution.
- ⁸ "Graduates employed in the field" means graduates who are gainfully employed in a single position for which the institution represents the program prepares its graduates within six months after a student completes the applicable educational program. For occupations for which the state requires passing an examination, the period of employment must begin within six months of the announcement of the examination results for the first examination available after a student completes an applicable educational program.
- ⁹ "Placement Rate Employed in the Field" is calculated by dividing the number of graduates gainfully employed in the field by the number of graduates available for employment.
- ¹⁰ Number of Students Taking Exam is the number of students who completed the program within 150% of the published program length and who took the exam in the reported calendar year for the first time.
- ¹¹ Exam Date is the date for the first available exam after the students completed the program.
- ¹² Passage rate is calculated by dividing the number of students who passed the exam by the number of graduates who took the reported licensing exam.
- ¹³ Number Who Passed First Exam Taken is the number of students who took and passed the licensing exam in the reported calendar year on the first attempt.





School Performance Fact Sheet 2013-2014 Calendar Years **Professional Cooking-Intensive Course (810 hrs)** ED Code #3801471

On-Time Completion Rates

| Calendar Year | Number of Students Who Began Program ¹ | Students Available for Graduation ² | Graduates ³ | Completion Rate⁴ |
|------------------|--|--|------------------------|------------------|
| 2014 | 16 | 15 | 8 | 53% |
| 2013 | 18 | 18 | 7 | 39% |

Students completing After Published Program Length (101%-150% Completion Rate)

| Stadents completing / itel 1 abilities 1 togram Length (1917) 19070 completion nate/ | | | | | | | |
|--|----------------------------|-----------------------------|-----------------------------|-------------------|--|--|--|
| Calendar | Number of Students Who | Students Available | 150% Graduates ⁵ | 150% Completion | | | |
| Year | Began Program ¹ | for Graduation ² | | Rate ⁶ | | | |
| 2014 | 16 | 15 | 8 | 53% | | | |
| 2013 | 18 | 18 | 7 | 39% | | | |

| Student's Initials: | Date: | |
|---------------------|-------|--|
| | | |

Completion data is being reported for students completing within 150% of the published program length, and that data is not being separately reported for students completing the program within 100% of the published program length.

Placement Rates

| Calendar | Number of | Number of | Graduates | Graduates | Placement | Graduates | Graduates |
|----------|---|------------------------|---------------------------------------|---------------------------------------|--|--|--|
| Year | Students Who Began Program ¹ | Graduates ³ | Available for Employment ⁷ | Employed in the Field ⁸ | Rate Employed in the Field ⁹ | Employed in the Field an average of at less than 32hrs /wk | Employed in the Field at least 32 hrs/wk |
| 2014 | 16 | 8 | 7 | 7 | 100% | 5 | 2 |
| 2013 | 18 | 7 | 7 | 7 | 100% | 4 | 3 |

Students are entitled to a list of the job classifications considered to be in the field of this educational program. To obtain this list, please ask an institutional representative or you can review the list of the institution's website at http://www.schoolofchoice.com/jobclassifications.

| Student's Initials | : | Date: | |
|--------------------|---|-------|--|
| | | | |

Examination Passage Rates (for licensure examinations not continuously administered) - N/A

License Examination Passage Rates (continually administered examinations) - N/A

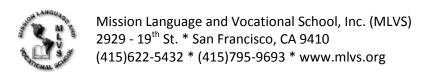
School Official

Salary and Wage Information (includes data for the two calendar years prior to reporting)

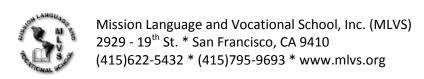
| Calendar year | Graduates Available for Employment ⁷ | Graduates Employed in the Field ⁸ | Annual Salary and Wages Reported Graduates Employed Field ¹⁴ | | | | yed in the |
|------------------|---|---|---|-------------------------|-------------------------|-------------------------|--|
| | | | \$15,000 to \$20,000 | \$20,001 to \$25,000 | \$25,001 to \$30,000 | \$30,001 to \$35,000 | Students not Reporting Salary |
| 2014 | 7 | 7 | 5 | 0 | 1 | 1 | 0 |
| 2013 | 7 | 7 | 3 | 1 | 2 | 1 | 0 |

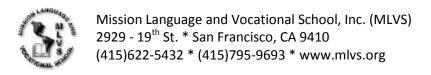
| | | | | | | | Reporting Salary |
|-----------------|----------------------|-------------------|------------------|------------------|------------------|------------------|---------------------|
| 2014 | 7 | 7 | 5 | 0 | 1 | 1 | 0 |
| 2013 | 7 | 7 | 3 | 1 | 2 | 1 | 0 |
| | | | | Stu | dent Initials: | Date: | |
| Students a | re entitled to a lis | st of the job cla | assifications co | onsidered to b | e in the field o | f this educatio | onal |
| program. | To obtain this list, | , please ask an | MLVS represe | entative or you | ı can review th | ne list at | |
| http://ww | w.mlvs.org. | | | | | | |
| Student L | oan Information | - N/A | | | | | |
| | _ | - | | | 5 | | |
| This fact sl | neet is filed with t | the Bureau for | Private Postse | econdary Educ | ation. Regard | less of any info | ormation |
| you may h | ave relating to co | mpletion rates | s, placement ra | ates, starting s | alaries, or lice | nse exam pass | sage rates, |
| this fact sh | neet contains the | information as | calculated pu | rsuant to state | e law. | | |
| | | | | | | | |
| Any quest | ions a student ma | y have regardi | ng this fact sh | eet that have | not been satis | factorily answ | ered by the |
| institution | may be directed | to the Bureau | for Private Po | stsecondary E | ducation at: P. | O. Box 980818 | 3, West |
| Sacrament | to, CA 95798-0818 | 3, www.bppe.d | ca.gov, Phone: | (888)370-758 | 9 or Fax (916) | 263-1897. | |
| I have rea | d and understand | l this School P | erformance Fa | act Sheet. The | School Perfo | rmance Fact S | heet was |
| reviewed | and discussed wit | th a school off | icial prior to s | igning an enro | ollment agreer | ment. | |
| | | | | | | | |
| Student Na | me – Print | | _ | | | | |
| Student Sig | nature | | _ | Date | | | |
| | | | | | | | |

Date



- ¹ "Number of Students Who Began Program" means the number of students who began the program who are scheduled to complete the program within the reporting calendar year, and includes all the students who remained enrolled after their cancellation period.
- ² "Student available for graduation" is the number of students who began program minus the number of students who have died, been incarcerated, or been called to active military duty.
- ³ "Graduates" is the number students who completed the program within 100% of the program length.
- ⁴ "Completion Rate" is the number of Graduates divided by the Number of Students Available for Graduation.
- ⁵ "150% Graduates" is the number of students who completed within 101-150% of the program length.
- ⁶ "150% Completion Rate" is the number of students who completed the program in the reported calendar year within 101-150% of the published program length divided by the Number of Students Available for Graduation in the published program length period.
- ⁷ "Graduates available for employment" means the number of graduates minus the number of graduates unavailable for employment. 'Graduates unavailable for employment" means the graduates who, after graduation, die, become incarcerated, are called to active military duty, are international students that leave the United States or do not have a visa allowing employment in the United States, or are continuing their education in an accredited or bureau-approved postsecondary institution.
- ⁸ "Graduates employed in the field" means graduates who are gainfully employed in a single position for which the institution represents the program prepares its graduates within six months after a student completes the applicable educational program. For occupations for which the state requires passing an examination, the period of employment must begin within six months of the announcement of the examination results for the first examination available after a student completes an applicable educational program.
- ⁹ "Placement Rate Employed in the Field" is calculated by dividing the number of graduates gainfully employed in the field by the number of graduates available for employment.
- ¹⁰ Number of Students Taking Exam is the number of students who completed the program within 150% of the published program length and who took the exam in the reported calendar year for the first time.
- ¹¹ Exam Date is the date for the first available exam after the students completed the program.
- ¹² Passage rate is calculated by dividing the number of students who passed the exam by the number of graduates who took the reported licensing exam.
- ¹³ Number Who Passed First Exam Taken is the number of students who took and passed the licensing exam in the reported calendar year on the first attempt.





School Performance Fact Sheet 2013-2014 Calendar Years Vocational ESL & Clerical Training I (1,260 hrs) ED Code #3801471

On-Time Completion Rates

| Calendar Year | Number of Students Who Began Program ¹ | Students Available for Graduation ² | Graduates ³ | Completion Rate ⁴ |
|------------------|--|--|------------------------|------------------------------|
| 2013 | 0 | 0 | 0 | 0 |
| 2014 | 0 | 0 | 0 | 0 |

Students completing After Published Program Length (101%-150% Completion Rate)

| Calendar | Number of Students Who | Students Available | 150% Graduates ⁵ | 150% Completion | | | |
|----------|----------------------------|-----------------------------|-----------------------------|-------------------|--|--|--|
| Year | Began Program ¹ | for Graduation ² | | Rate ⁶ | | | |
| 2013 | 0 | 0 | 0 | 0 | | | |
| 2014 | 0 | 0 | 0 | 0 | | | |

| Student's Initials: | Date: | |
|---------------------|-------|--|
| | | |

Completion data is being reported for students completing within 150% of the published program length, and that data is not being separately reported for students completing the program within 100% of the published program length.

Placement Rates

| Calendar | Number of | Number of | Graduates | Graduates | Placement | Graduates | Graduates |
|----------|---|------------------------|---------------------------------------|---------------------------------------|--|--|--|
| Year | Students Who Began Program ¹ | Graduates ³ | Available for Employment ⁷ | Employed in the Field ⁸ | Rate Employed in the Field ⁹ | Employed in the Field an average of at less than 32hrs /wk | Employed in the Field at least 32 hrs/wk |
| 2013 | 0 | 0 | 0 | 0 | 0 | 0 | 0 |
| 2014 | 0 | 0 | 0 | 0 | 0 | 0 | 0 |

Students are entitled to a list of the job classifications considered to be in the field of this educational program. To obtain this list, please ask an institutional representative or you can review the list of the institution's website at http://www.schoolofchoice.com/jobclassifications.

| Student's Initials: D | Date: |
|-----------------------|-------|
|-----------------------|-------|

Examination Passage Rates (for licensure examinations not continuously administered) - N/A

License Examination Passage Rates (continually administered examinations) - N/A


School Official

Salary and Wage Information (includes data for the two calendar years prior to reporting)


| Calendar year | Graduates Available for Employment ⁷ | Graduates Employed in the Field ⁸ | Annual Salary and Wages Reported Graduates Employed in the Field ¹⁴ | | | | |
|------------------|---|---|--|-------------------------|-------------------------|-------------------------|--|
| | | | \$15,000 to \$20,000 | \$20,001 to \$25,000 | \$25,001 to \$30,000 | \$30,001 to \$35,000 | Students not Reporting Salary |
| 2013 | 0 | 0 | 0 | 0 | 0 | 0 | 0 |
| 2014 | 0 | 0 | 0 | 0 | 0 | 0 | 0 |

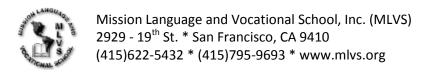
| | | | \$20,000 | \$25,000 | \$30,000 | \$35,000 | not Reporting Salary |
|-----------------|---|-----------------|-----------------|----------------|------------------|-----------------|----------------------------|
| 2013 | 0 | 0 | 0 | 0 | 0 | 0 | 0 |
| 2014 | 0 | 0 | 0 | 0 | 0 | 0 | 0 |
| | | | | St | tudent Initials: | Dat | e: |
| program. | re entitled to a lis To obtain this list, w.mlvs.org. | - | | | | | ional |
| Student Lo | oan Information | - N/A | | | | | |
| This fact s | heet is filed with t | he Bureau for | Private Posts | econdary Edu | ıcation. Regard | dless of any in | formation |
| you may h | ave relating to co | mpletion rates | s, placement r | ates, starting | salaries, or lic | ense exam pa | ssage rates, |
| this fact sh | neet contains the i | information as | calculated pu | ursuant to sta | ate law. | | |
| | | | | | | | |
| Any quest | ions a student ma | y have regardi | ng this fact sh | neet that hav | e not been sati | sfactorily ans | wered by the |
| institution | may be directed | to the Bureau | for Private Po | stsecondary | Education at: P | O. Box 9808 | 18, West |
| Sacramen | to, CA 95798-0818 | 3, www.bppe.c | a.gov, Phone | : (888)370-75 | 89 or Fax (916 |)263-1897. | |
| I have rea | d and understand | this School Pe | erformance F | act Sheet. Tl | ne School Perfo | ormance Fact | Sheet was |
| reviewed | and discussed wit | th a school off | icial prior to | signing an en | rollment agree | ment. | |
| | | | | | | | |
| Student Na | me – Print | | _ | | | | |
| Student Sig | nature | | _ | Date | | | |
| 20000110318 | | | | 246 | | | |
| | | | | | | | |

Date



- ¹ "Number of Students Who Began Program" means the number of students who began the program who are scheduled to complete the program within the reporting calendar year, and includes all the students who remained enrolled after their cancellation period.
- ² "Student available for graduation" is the number of students who began program minus the number of students who have died, been incarcerated, or been called to active military duty.
- ³ "Graduates" is the number students who completed the program within 100% of the program length.
- ⁴ "Completion Rate" is the number of Graduates divided by the Number of Students Available for Graduation.
- ⁵ "150% Graduates" is the number of students who completed within 101-150% of the program length.
- ⁶ "150% Completion Rate" is the number of students who completed the program in the reported calendar year within 101-150% of the published program length divided by the Number of Students Available for Graduation in the published program length period.
- ⁷ "Graduates available for employment" means the number of graduates minus the number of graduates unavailable for employment. 'Graduates unavailable for employment" means the graduates who, after graduation, die, become incarcerated, are called to active military duty, are international students that leave the United States or do not have a visa allowing employment in the United States, or are continuing their education in an accredited or bureau-approved postsecondary institution.
- ⁸ "Graduates employed in the field" means graduates who are gainfully employed in a single position for which the institution represents the program prepares its graduates within six months after a student completes the applicable educational program. For occupations for which the state requires passing an examination, the period of employment must begin within six months of the announcement of the examination results for the first examination available after a student completes an applicable educational program.
- ⁹ "Placement Rate Employed in the Field" is calculated by dividing the number of graduates gainfully employed in the field by the number of graduates available for employment.
- ¹⁰ Number of Students Taking Exam is the number of students who completed the program within 150% of the published program length and who took the exam in the reported calendar year for the first time.
- ¹¹ Exam Date is the date for the first available exam after the students completed the program.
- ¹² Passage rate is calculated by dividing the number of students who passed the exam by the number of graduates who took the reported licensing exam.
- ¹³ Number Who Passed First Exam Taken is the number of students who took and passed the licensing exam in the reported calendar year on the first attempt.





School Performance Fact Sheet 2013-2014 Calendar Years Vocational ESL & Clerical Training II (1,050 hrs) ED Code #3801471

On-Time Completion Rates

| Calendar Year | Number of Students Who Began Program ¹ | Students Available for Graduation ² | Graduates ³ | Completion Rate ⁴ |
|------------------|--|--|------------------------|------------------------------|
| 2013 | 0 | 0 | 0 | 0 |
| 2014 | 0 | 0 | 0 | 0 |

Students completing After Published Program Length (101%-150% Completion Rate)

| Calendar | Number of Students Who | Students Available | 150% Graduates ⁵ | 150% Completion | | | |
|----------|----------------------------|-----------------------------|-----------------------------|-------------------|--|--|--|
| Year | Began Program ¹ | for Graduation ² | | Rate ⁶ | | | |
| 2013 | 0 | 0 | 0 | 0 | | | |
| 2014 | 0 | 0 | 0 | 0 | | | |

| Student's Initials: | Date: | |
|---------------------|-------|--|
| | | |

Completion data is being reported for students completing within 150% of the published program length, and that data is not being separately reported for students completing the program within 100% of the published program length.

Placement Rates

| Calendar Year | Number of Students Who Began Program ¹ | Number of Graduates ³ | Graduates Available for Employment ⁷ | Graduates Employed in the Field ⁸ | Placement Rate Employed in the Field ⁹ | Graduates Employed in the Field an average of at less than 32hrs /wk | Graduates Employed in the Field at least 32 hrs/wk |
|------------------|--|----------------------------------|---|--|---|--|---|
| 2013 | 0 | 0 | 0 | 0 | 0 | 0 | 0 |
| 2014 | 0 | 0 | 0 | 0 | 0 | 0 | 0 |

Students are entitled to a list of the job classifications considered to be in the field of this educational program. To obtain this list, please ask an institutional representative or you can review the list of the institution's website at http://www.schoolofchoice.com/jobclassifications.

| Student's Initials: Date: |
|---------------------------|
|---------------------------|

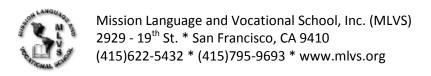
Examination Passage Rates (for licensure examinations not continuously administered) - N/A

License Examination Passage Rates (continually administered examinations) - N/A


Salary and Wage Information (includes data for the two calendar years prior to reporting)

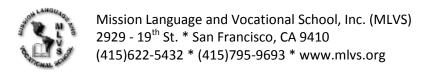
| Calendar year | Graduates Available for Employment ⁷ | Graduates Employed in the Field ⁸ | Annual Salary and Wages Reported Graduates Employed in th Field ¹⁴ | | | | | |
|------------------|---|---|---|-------------------------|-------------------------|-------------------------|--|--|
| | | | \$15,000 to \$20,000 | \$20,001 to \$25,000 | \$25,001 to \$30,000 | \$30,001 to \$35,000 | Students not Reporting Salary | |
| 2013 | 0 | 0 | 0 | 0 | 0 | 0 | 0 | |
| 2014 | 0 | 0 | 0 | 0 | 0 | 0 | 0 | |

| | | | \$15,000 to | \$20,001 to | \$30,000 | \$35,000 | not Reporting Salary |
|--------------|----------------------|-----------------|-------------------|-----------------|-------------------|------------------|----------------------------|
| 2013 | 0 | 0 | 0 | 0 | 0 | 0 | 0 |
| 2014 | 0 | 0 | 0 | 0 | 0 | 0 | 0 |
| | | | | Stu | udent Initials: | Date | :- |
| Students a | are entitled to a li | st of the job c | lassifications c | onsidered to b | e in the field | of this educati | onal |
| program. | To obtain this list | t, please ask a | n MLVS repres | entative or yo | u can review t | he list at | |
| http://ww | w.mlvs.org. | | | | | | |
| | | | | | | | |
| Student L | oan Information | - N/A | 1 | | | | |
| This fact s | heet is filed with | the Bureau fo | r Private Posts | econdary Educ | cation. Regard | dless of any inf | formation |
| you may h | nave relating to co | ompletion rate | es, placement r | rates, starting | salaries, or lice | ense exam pas | sage rates, |
| | neet contains the | | • | | | • | , |
| tins race si | rect contains the | | is carculated po | | | | |
| Any quest | ions a student ma | ay have regard | ling this fact sh | neet that have | not been satis | sfactorily ansv | vered by the |
| institution | may be directed | to the Bureau | ı for Private Po | stsecondary E | ducation at: P | .O. Box 98081 | .8, West |
| Sacramen | to, CA 95798-081 | .8. www.bppe | .ca.gov. Phone | : (888)370-758 | 39 or Fax (916) |)263-1897. | |
| | , | | | . (000)070 700 | , | , | |
| I have rea | d and understan | d this School I | Performance F | act Sheet. Th | e School Perfo | ormance Fact | Sheet was |
| reviewed | and discussed wi | ith a school of | ficial prior to | signing an enro | ollment agree | ment. | |
| | | | • | | J | | |
| | | | | | | | |
| Student Na | me – Print | | | | | | |
| | | | | | | | |
| Ctudent Cia | maturo | | | Data | | | |
| Student Sig | gnature | | | Date | | | |
| | | | | | | | |
| School Offi | cial | | | Date | | | |



- ¹ "Number of Students Who Began Program" means the number of students who began the program who are scheduled to complete the program within the reporting calendar year, and includes all the students who remained enrolled after their cancellation period.
- ² "Student available for graduation" is the number of students who began program minus the number of students who have died, been incarcerated, or been called to active military duty.
- ³ "Graduates" is the number students who completed the program within 100% of the program length.
- ⁴ "Completion Rate" is the number of Graduates divided by the Number of Students Available for Graduation.
- ⁵ "150% Graduates" is the number of students who completed within 101-150% of the program length.
- ⁶ "150% Completion Rate" is the number of students who completed the program in the reported calendar year within 101-150% of the published program length divided by the Number of Students Available for Graduation in the published program length period.
- ⁷ "Graduates available for employment" means the number of graduates minus the number of graduates unavailable for employment. 'Graduates unavailable for employment" means the graduates who, after graduation, die, become incarcerated, are called to active military duty, are international students that leave the United States or do not have a visa allowing employment in the United States, or are continuing their education in an accredited or bureau-approved postsecondary institution.
- ⁸ "Graduates employed in the field" means graduates who are gainfully employed in a single position for which the institution represents the program prepares its graduates within six months after a student completes the applicable educational program. For occupations for which the state requires passing an examination, the period of employment must begin within six months of the announcement of the examination results for the first examination available after a student completes an applicable educational program.
- ⁹ "Placement Rate Employed in the Field" is calculated by dividing the number of graduates gainfully employed in the field by the number of graduates available for employment.
- ¹⁰ Number of Students Taking Exam is the number of students who completed the program within 150% of the published program length and who took the exam in the reported calendar year for the first time.
- ¹¹ Exam Date is the date for the first available exam after the students completed the program.
- ¹² Passage rate is calculated by dividing the number of students who passed the exam by the number of graduates who took the reported licensing exam.
- ¹³ Number Who Passed First Exam Taken is the number of students who took and passed the licensing exam in the reported calendar year on the first attempt.





School Performance Fact Sheet 2013-2014 Calendar Years Vocational ESL & Clerical Training III (840 hrs) ED Code #3801471

On-Time Completion Rates

| Calendar Year | Number of Students Who Began Program ¹ | Students Available for Graduation ² | Graduates ³ | Completion Rate ⁴ |
|------------------|--|--|------------------------|------------------------------|
| 2013 | 0 | 0 | 0 | 0 |
| 2014 | 0 | 0 | 0 | 0 |

Students completing After Published Program Length (101%-150% Completion Rate)

| Calendar | Number of Students Who | Students Available | 150% Graduates ⁵ | 150% Completion | | | | |
|----------|----------------------------|-----------------------------|-----------------------------|-------------------|--|--|--|--|
| Year | Began Program ¹ | for Graduation ² | | Rate ⁶ | | | | |
| 2013 | 0 | 0 | 0 | 0 | | | | |
| 2014 | 0 | 0 | 0 | 0 | | | | |

| Student's Initials: | Date: | |
|---------------------|-------|--|
| | | |

Completion data is being reported for students completing within 150% of the published program length, and that data is not being separately reported for students completing the program within 100% of the published program length.

Placement Rates

| Calendar Year | Number of Students Who Began Program ¹ | Number of Graduates ³ | Graduates Available for Employment ⁷ | Graduates Employed in the Field ⁸ | Placement Rate Employed in the Field ⁹ | Graduates Employed in the Field an average of at less than 32hrs /wk | Graduates Employed in the Field at least 32 hrs/wk |
|------------------|--|-------------------------------------|---|--|---|--|--|
| 2013 | 0 | 0 | 0 | 0 | 0 | 0 | 0 |
| 2014 | 0 | 0 | 0 | 0 | 0 | 0 | 0 |

Students are entitled to a list of the job classifications considered to be in the field of this educational program. To obtain this list, please ask an institutional representative or you can review the list of the institution's website at http://www.schoolofchoice.com/jobclassifications.

| Student's Initials: D | Date: |
|-----------------------|-------|
|-----------------------|-------|

Examination Passage Rates (for licensure examinations not continuously administered) - N/A

License Examination Passage Rates (continually administered examinations) - N/A

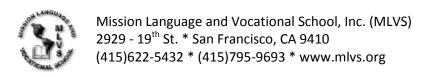
School Official

Salary and Wage Information (includes data for the two calendar years prior to reporting)

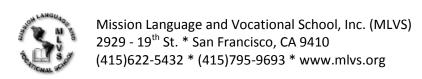
| Calendar year | Graduates Available for Employment ⁷ | Graduates Employed in the Field ⁸ | Annual Salary and Wages Reported Graduates Employed in th Field ¹⁴ | | | | | | |
|------------------|---|---|---|-------------------------|-------------------------|-------------------------|--|--|--|
| | | | \$15,000 to \$20,000 | \$20,001 to \$25,000 | \$25,001 to \$30,000 | \$30,001 to \$35,000 | Students not Reporting Salary | | |
| 2013 | 0 | 0 | 0 | 0 | 0 | 0 | 0 | | |
| 2014 | 0 | 0 | 0 | 0 | 0 | 0 | 0 | | |

| | | | \$20,000 | \$25,000 | \$30,000 | \$35,000 | not Reporting Salary |
|--------------|----------------|-----------------|---|----------------|------------------|-----------------|----------------------------|
| 2013 | 0 | 0 | 0 | 0 | 0 | 0 | 0 |
| 2014 | 0 | 0 | 0 | 0 | 0 | 0 | 0 |
| | | | | St | udent Initials:_ | Dat | .e: |
| | | - | b classifications o | | | | ional: |
| http://ww | w.mlvs.org. | | | | | | |
| | oan Informati | | N/A I for Private Posts | secondary Edu | ication Regar | dless of any ir | nformation |
| | | | | • | _ | • | |
| | _ | - | rates, placement | | | ense exam pa | issage rates, |
| this fact sl | neet contains | the information | on as calculated p | ursuant to sta | ite law. | | |
| institution | ı may be direc | ted to the Bur | garding this fact s eau for Private Po pe.ca.gov, Phone | ostsecondary | Education at: I | P.O. Box 9808 | · |
| I have rea | d and unders | tand this Scho | ol Performance F | act Sheet. Th | ne School Perf | ormance Fact | Sheet was |
| reviewed | and discussed | d with a schoo | l official prior to | signing an en | rollment agree | ement. | |
| Student Na | ıme – Print | | | | | | |
| Student Sig | gnature | | | Date | | | |
| | | | | | | | |

Date



- ¹ "Number of Students Who Began Program" means the number of students who began the program who are scheduled to complete the program within the reporting calendar year, and includes all the students who remained enrolled after their cancellation period.
- ² "Student available for graduation" is the number of students who began program minus the number of students who have died, been incarcerated, or been called to active military duty.
- ³ "Graduates" is the number students who completed the program within 100% of the program length.
- ⁴ "Completion Rate" is the number of Graduates divided by the Number of Students Available for Graduation.
- ⁵ "150% Graduates" is the number of students who completed within 101-150% of the program length.
- ⁶ "150% Completion Rate" is the number of students who completed the program in the reported calendar year within 101-150% of the published program length divided by the Number of Students Available for Graduation in the published program length period.
- ⁷ "Graduates available for employment" means the number of graduates minus the number of graduates unavailable for employment. 'Graduates unavailable for employment" means the graduates who, after graduation, die, become incarcerated, are called to active military duty, are international students that leave the United States or do not have a visa allowing employment in the United States, or are continuing their education in an accredited or bureau-approved postsecondary institution.
- ⁸ "Graduates employed in the field" means graduates who are gainfully employed in a single position for which the institution represents the program prepares its graduates within six months after a student completes the applicable educational program. For occupations for which the state requires passing an examination, the period of employment must begin within six months of the announcement of the examination results for the first examination available after a student completes an applicable educational program.
- ⁹ "Placement Rate Employed in the Field" is calculated by dividing the number of graduates gainfully employed in the field by the number of graduates available for employment.
- ¹⁰ Number of Students Taking Exam is the number of students who completed the program within 150% of the published program length and who took the exam in the reported calendar year for the first time.
- ¹¹ Exam Date is the date for the first available exam after the students completed the program.
- ¹² Passage rate is calculated by dividing the number of students who passed the exam by the number of graduates who took the reported licensing exam.
- ¹³ Number Who Passed First Exam Taken is the number of students who took and passed the licensing exam in the reported calendar year on the first attempt.



School Performance Fact Sheet

2013-2014 Calendar Years

Medical Assisting Program (760 Hours)

ED Code #3801471

On-Time Completion Rates

| Calendar Year | Number of Students Who Began Program ¹ | Students Available for Graduation ² | Graduates ³ | Completion Rate ⁴ |
|------------------|--|--|------------------------|------------------------------|
| 2014 | 31 | 31 | 15 | 48% |
| 2013 | 36 | 36 | 19 | 53% |

Students completing After Published Program Length (101%-150% Completion Rate)

| Calendar | Number of Students Who | Students Available | 150% Graduates ⁵ | 150% Completion | |
|----------|----------------------------|-----------------------------|-----------------------------|-------------------|--|
| Year | Began Program ¹ | for Graduation ² | | Rate ⁶ | |
| 2014 | 31 | 31 | 20 | 65% | |
| 2013 | 36 | 36 | 19 | 53% | |

| Student's Initials: | Date: |
|---------------------|-------|
|---------------------|-------|

Completion data is being reported for students completing within 150% of the published program length, and that data is not being separately reported for students completing the program within 100% of the published program length.

Placement Rates

| Calendar | Number of | Graduates ³ | Graduates | Graduates | Placement | Graduates | Graduates |
|----------|----------------------|------------------------|-------------------------|------------------------|--------------------|---------------|-----------|
| Year | Students | | Available for | Employed in | Rate | Employed in | Employed |
| | Who Began | | Employment ⁷ | the Field ⁸ | Employed | the Field an | in the |
| | Program ¹ | | | | in the | average of at | Field at |
| | | | | | Field ⁹ | less than | least 32 |
| | | | | | | 32hrs /wk | hrs/wk |
| 2014 | 31 | 15 | 15 | 12 | 80% | 3 | 9 |
| 2013 | 36 | 19 | 19 | 14 | 74% | 4 | 10 |

Students are entitled to a list of the job classifications considered to be in the field of this educational program. To obtain this list, please ask an MLVS representative or you can review the list at http://www.mlvs.org.

| Student's Initials: | Dat | te: |
|---------------------|-----|-----|
| | | |

Examination Passage Rates (for licensure examinations not continuously administered) - N/A

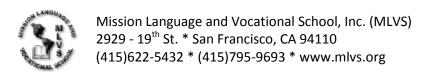
License Examination Passage Rates (continually administered examinations) - N/A

| Calendar year | Graduates Available for Employment ⁷ | Graduates Employed in the Field ⁸ | Annual S | Annual Salary and Wages Reported Graduates Employed in the Field ¹⁴ | | | | | 4 | |
|------------------|---|---|----------------------------|--|----------------------------|----------------------------|----------------------------|----------------------------|----------------------------|--|
| | | | \$10,000 to \$15,000 | \$15,001 to \$20,000 | \$20,001 to \$25,000 | \$25,001 to \$30,000 | \$30,001 to \$35,000 | \$35,001 to \$40,000 | \$45,001 to \$50,000 | Students not reporting Salary |
| 2014 | 15 | 12 | 0 | 2 | 0 | 1 | 1 | 3 | 5 | 0 |
| 2013 | 14 | 14 | 2 | 3 | 2 | 1 | 2 | 3 | 1 | 0 |
| discl | ents are entitled osure. To obtair lent Loan Inform | n this list, ple | - | | of informa | | to substan | tiate the sa | alary | |
| This | fact sheet is filed | d with the Bu | reau for P | rivate Post | secondary | ['] Education | ı. Regardle | ess of any i | nformatio | n |

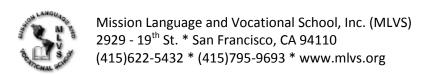
Any questions a student may have regarding this fact sheet that have not been satisfactorily answered by the institution may be directed to the Bureau for Private Postsecondary Education at: P.O. Box 980818, West Sacramento, CA 95798-0818, www.bppe.ca.gov, Phone: (888)370-7589 or Fax (916)263-1897.

I have read and understand this School Performance Fact Sheet. The School Performance Fact Sheet was reviewed and discussed with a school official prior to signing an enrollment agreement.

| Student Name – Print | | |
|----------------------|------|--|
| Student Signature | Date | |
| School Official | Date | |

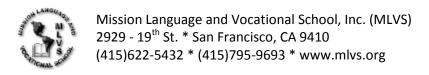


- ¹ "Number of Students Who Began Program" means the number of students who began the program who are scheduled to complete the program within the reporting calendar year, and includes all the students who remained enrolled after their cancellation period.
- ² "Student available for graduation" is the number of students who began program minus the number of students who have died, been incarcerated, or been called to active military duty.
- ³ "Graduates" is the number students who completed the program within 100% of the program length.
- ⁴ "Completion Rate" is the number of Graduates divided by the Number of Students Available for Graduation.
- ⁵ "150% Graduates" is the number of students who completed within 101-150% of the program length.
- ⁶ "150% Completion Rate" is the number of students who completed the program in the reported calendar year within 101-150% of the published program length divided by the Number of Students Available for Graduation in the published program length period.
- ⁷ "Graduates available for employment" means the number of graduates minus the number of graduates unavailable for employment. 'Graduates unavailable for employment" means the graduates who, after graduation, die, become incarcerated, are called to active military duty, are international students that leave the United States or do not have a visa allowing employment in the United States, or are continuing their education in an accredited or bureau-approved postsecondary institution.
- ⁸ "Graduates employed in the field" means graduates who are gainfully employed in a single position for which the institution represents the program prepares its graduates within six months after a student completes the applicable educational program. For occupations for which the state requires passing an examination, the period of employment must begin within six months of the announcement of the examination results for the first examination available after a student completes an applicable educational program.
- ⁹ "Placement Rate Employed in the Field" is calculated by dividing the number of graduates gainfully employed in the field by the number of graduates available for employment.
- ¹⁰ Number of Students Taking Exam is the number of students who completed the program within 150% of the published program length and who took the exam in the reported calendar year for the first time.
- ¹¹ Exam Date is the date for the first available exam after the students completed the program.
- ¹² Passage rate is calculated by dividing the number of students who passed the exam by the number of graduates who took the reported licensing exam.



¹³ Number Who Passed First Exam Taken is the number of students who took and passed the licensing exam in the reported calendar year on the first attempt.

¹⁴ Salary is as reported by the student. Not all graduates report salary. A list of the employers of the Graduates Employed in the Field can be obtained from Mission Language and Vocational School.



School Performance Fact Sheet 2013-2014 Calendar Years Basic Culinary Skills Program (480 hrs) ED Code #3801471

On-Time Completion Rates

| Calendar | Number of Students Who | Students Available | Graduates ³ | Completion Rate⁴ |
|----------|----------------------------|-----------------------------|------------------------|------------------|
| Year | Began Program ¹ | for Graduation ² | | |
| 2013 | 0 | 0 | 0 | 0 |
| 2014 | 0 | 0 | 0 | 0 |

Students completing After Published Program Length (101%-150% Completion Rate)

| ottation to compressing / inter- i authorited i 108: ann 10:18th (1007) to compression intere) | | | | | |
|--|----------------------------|-----------------------------|-----------------------------|-------------------|--|
| Calendar | Number of Students Who | Students Available | 150% Graduates ⁵ | 150% Completion | |
| Year | Began Program ¹ | for Graduation ² | | Rate ⁶ | |
| 2013 | 0 | 0 | 0 | 0 | |
| 2014 | 0 | 0 | 0 | 0 | |

| Student's Initials: | Date: | |
|---------------------|-------|--|
| | | |

Completion data is being reported for students completing within 150% of the published program length, and that data is not being separately reported for students completing the program within 100% of the published program length.

Placement Rates

| Calendar Year | Number of Students Who Began Program ¹ | Number of Graduates ³ | Graduates Available for Employment ⁷ | Graduates Employed in the Field ⁸ | Placement Rate Employed in the Field ⁹ | Graduates Employed in the Field an average of at less than 32hrs /wk | Graduates Employed in the Field at least 32 hrs/wk |
|------------------|--|-------------------------------------|---|--|---|--|--|
| 2013 | 0 | 0 | 0 | 0 | 0 | 0 | 0 |
| 2014 | 0 | 0 | 0 | 0 | 0 | 0 | 0 |

Students are entitled to a list of the job classifications considered to be in the field of this educational program. To obtain this list, please ask an institutional representative or you can review the list of the institution's website at http://www.schoolofchoice.com/jobclassifications.

| Student's Initials: Date: |
|---------------------------|
|---------------------------|

Examination Passage Rates (for licensure examinations not continuously administered) - N/A

License Examination Passage Rates (continually administered examinations) - N/A

..,,,

| Calendar year | Graduates Available for Employment ⁷ | Graduates Employed in the Field ⁸ | Annual Sala Field ¹⁴ | ry and Wages | Reported Gra | duates Emplo | yed in the |
|------------------|---|---|------------------------------------|-------------------------|-------------------------|-------------------------|--|
| | | | \$15,000 to \$20,000 | \$20,001 to \$25,000 | \$25,001 to \$30,000 | \$30,001 to \$35,000 | Students not Reporting Salary |
| 2013 | 0 | 0 | 0 | 0 | 0 | 0 | 0 |
| 2014 | 0 | 0 | 0 | 0 | 0 | 0 | 0 |

Students are entitled to a list of the job classifications considered to be in the field of this educational program. To obtain this list, please ask an MLVS representative or you can review the list at http://www.mlvs.org.

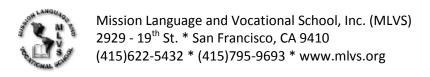
Student Loan Information N/A

This fact sheet is filed with the Bureau for Private Postsecondary Education. Regardless of any information you may have relating to completion rates, placement rates, starting salaries, or license exam passage rates, this fact sheet contains the information as calculated pursuant to state law.

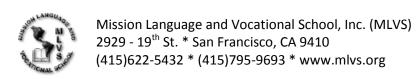
Any questions a student may have regarding this fact sheet that have not been satisfactorily answered by the institution may be directed to the Bureau for Private Postsecondary Education at: P.O. Box 980818, West Sacramento, CA 95798-0818, www.bppe.ca.gov, Phone: (888)370-7589 or Fax (916)263-1897.


I have read and understand this School Performance Fact Sheet. The School Performance Fact Sheet was reviewed and discussed with a school official prior to signing an enrollment agreement.

| Student Name – Print | _ |
|----------------------|------|
| Student Name – Fint | |
| | |
| Student Signature | Date |
| | |
| School Official | Date |



- ¹ "Number of Students Who Began Program" means the number of students who began the program who are scheduled to complete the program within the reporting calendar year, and includes all the students who remained enrolled after their cancellation period.
- ² "Student available for graduation" is the number of students who began program minus the number of students who have died, been incarcerated, or been called to active military duty.
- ³ "Graduates" is the number students who completed the program within 100% of the program length.
- ⁴ "Completion Rate" is the number of Graduates divided by the Number of Students Available for Graduation.
- ⁵ "150% Graduates" is the number of students who completed within 101-150% of the program length.
- ⁶ "150% Completion Rate" is the number of students who completed the program in the reported calendar year within 101-150% of the published program length divided by the Number of Students Available for Graduation in the published program length period.
- ⁷ "Graduates available for employment" means the number of graduates minus the number of graduates unavailable for employment. 'Graduates unavailable for employment" means the graduates who, after graduation, die, become incarcerated, are called to active military duty, are international students that leave the United States or do not have a visa allowing employment in the United States, or are continuing their education in an accredited or bureau-approved postsecondary institution.
- ⁸ "Graduates employed in the field" means graduates who are gainfully employed in a single position for which the institution represents the program prepares its graduates within six months after a student completes the applicable educational program. For occupations for which the state requires passing an examination, the period of employment must begin within six months of the announcement of the examination results for the first examination available after a student completes an applicable educational program.
- ⁹ "Placement Rate Employed in the Field" is calculated by dividing the number of graduates gainfully employed in the field by the number of graduates available for employment.
- ¹⁰ Number of Students Taking Exam is the number of students who completed the program within 150% of the published program length and who took the exam in the reported calendar year for the first time.
- ¹¹ Exam Date is the date for the first available exam after the students completed the program.
- ¹² Passage rate is calculated by dividing the number of students who passed the exam by the number of graduates who took the reported licensing exam.
- ¹³ Number Who Passed First Exam Taken is the number of students who took and passed the licensing exam in the reported calendar year on the first attempt.





School Performance Fact Sheet 2013-2014 Calendar Years Cashier/Customer Service Training Program (300 hrs) ED Code #3801471

On-Time Completion Rates

| Calendar Year | Number of Students Who Began Program ¹ | Students Available for Graduation ² | Graduates ³ | Completion Rate ⁴ |
|------------------|--|--|------------------------|------------------------------|
| 2013 | 0 | 0 | 0 | 0 |
| 2014 | 0 | 0 | 0 | 0 |

Students completing After Published Program Length (101%-150% Completion Rate)

| Calendar | Number of Students Who | Students Available | 150% Graduates ⁵ | 150% Completion | | | |
|----------|----------------------------|-----------------------------|-----------------------------|-------------------|--|--|--|
| Year | Began Program ¹ | for Graduation ² | | Rate ⁶ | | | |
| 2013 | 0 | 0 | 0 | 0 | | | |
| 2014 | 0 | 0 | 0 | 0 | | | |

| Student's Initials: | Date: | |
|---------------------|-------|--|
| | | |

Completion data is being reported for students completing within 150% of the published program length, and that data is not being separately reported for students completing the program within 100% of the published program length.

Placement Rates

| Calendar Year | Number of Students Who Began Program ¹ | Number of Graduates ³ | Graduates Available for Employment ⁷ | Graduates Employed in the Field ⁸ | Placement Rate Employed in the Field ⁹ | Graduates Employed in the Field an average of at less than 32hrs /wk | Graduates Employed in the Field at least 32 hrs/wk |
|------------------|--|----------------------------------|---|--|---|--|---|
| 2013 | 0 | 0 | 0 | 0 | 0 | 0 | 0 |
| 2014 | 0 | 0 | 0 | 0 | 0 | 0 | 0 |

Students are entitled to a list of the job classifications considered to be in the field of this educational program. To obtain this list, please ask an institutional representative or you can review the list of the institution's website at http://www.schoolofchoice.com/jobclassifications.

| Student's Initials: | Date: | |
|---------------------|-----------|--|
| | | |

Examination Passage Rates (for licensure examinations not continuously administered) - N/A

License Examination Passage Rates (continually administered examinations) - N/A

| Calendar year | Graduates Available for Employment ⁷ | Graduates Employed in the Field ⁸ | Annual Salary and Wages Reported Graduates Employed in the Field ¹⁴ | | | | yed in the |
|------------------|---|---|--|-------------------------|-------------------------|-------------------------|--|
| | | | \$15,000 to \$20,000 | \$20,001 to \$25,000 | \$25,001 to \$30,000 | \$30,001 to \$35,000 | Students not Reporting Salary |
| 2013 | 0 | 0 | 0 | 0 | 0 | 0 | 0 |
| 2014 | 0 | 0 | 0 | 0 | 0 | 0 | 0 |
| | | | • | Stu | ident Initials: | Date | : |

Students are entitled to a list of the job classifications considered to be in the field of this educational program. To obtain this list, please ask an MLVS representative or you can review the list at http://www.mlvs.org.


Student Loan Information N/A

This fact sheet is filed with the Bureau for Private Postsecondary Education. Regardless of any information you may have relating to completion rates, placement rates, starting salaries, or license exam passage rates, this fact sheet contains the information as calculated pursuant to state law.


Any questions a student may have regarding this fact sheet that have not been satisfactorily answered by the institution may be directed to the Bureau for Private Postsecondary Education at: P.O. Box 980818, West Sacramento, CA 95798-0818, www.bppe.ca.gov, Phone: (888)370-7589 or Fax (916)263-1897.

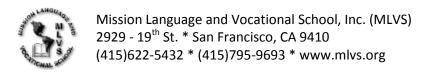
I have read and understand this School Performance Fact Sheet. The School Performance Fact Sheet was reviewed and discussed with a school official prior to signing an enrollment agreement.

| Student Name – Print | | |
|-----------------------|----------|--|
| Student Signature | Date | |
| School Official | Date | |



- ¹ "Number of Students Who Began Program" means the number of students who began the program who are scheduled to complete the program within the reporting calendar year, and includes all the students who remained enrolled after their cancellation period.
- ² "Student available for graduation" is the number of students who began program minus the number of students who have died, been incarcerated, or been called to active military duty.
- ³ "Graduates" is the number students who completed the program within 100% of the program length.
- ⁴ "Completion Rate" is the number of Graduates divided by the Number of Students Available for Graduation.
- ⁵ "150% Graduates" is the number of students who completed within 101-150% of the program length.
- ⁶ "150% Completion Rate" is the number of students who completed the program in the reported calendar year within 101-150% of the published program length divided by the Number of Students Available for Graduation in the published program length period.
- ⁷ "Graduates available for employment" means the number of graduates minus the number of graduates unavailable for employment. 'Graduates unavailable for employment" means the graduates who, after graduation, die, become incarcerated, are called to active military duty, are international students that leave the United States or do not have a visa allowing employment in the United States, or are continuing their education in an accredited or bureau-approved postsecondary institution.
- ⁸ "Graduates employed in the field" means graduates who are gainfully employed in a single position for which the institution represents the program prepares its graduates within six months after a student completes the applicable educational program. For occupations for which the state requires passing an examination, the period of employment must begin within six months of the announcement of the examination results for the first examination available after a student completes an applicable educational program.
- ⁹ "Placement Rate Employed in the Field" is calculated by dividing the number of graduates gainfully employed in the field by the number of graduates available for employment.
- ¹⁰ Number of Students Taking Exam is the number of students who completed the program within 150% of the published program length and who took the exam in the reported calendar year for the first time.
- ¹¹ Exam Date is the date for the first available exam after the students completed the program.
- ¹² Passage rate is calculated by dividing the number of students who passed the exam by the number of graduates who took the reported licensing exam.
- ¹³ Number Who Passed First Exam Taken is the number of students who took and passed the licensing exam in the reported calendar year on the first attempt.





School Performance Fact Sheet 2013-2014 Calendar Years Clerical Job Skills Training Program (630 hrs) ED Code #3801471

On-Time Completion Rates

| Calendar Year | Number of Students Who | Students Available | Graduates ³ | Completion Rate ⁴ |
|------------------|----------------------------|-----------------------------|------------------------|------------------------------|
| 2013 | Began Program ¹ | for Graduation ² | 0 | 0 |
| 2014 | 0 | 0 | 0 | 0 |

Students completing After Published Program Length (101%-150% Completion Rate)

| - Ctardents Completing / Hatel - Administrative Brain - Completion Hate/ | | | | | | | |
|--|----------------------------|-----------------------------|-----------------------------|-------------------|--|--|--|
| Calendar | Number of Students Who | Students Available | 150% Graduates ⁵ | 150% Completion | | | |
| Year | Began Program ¹ | for Graduation ² | | Rate ⁶ | | | |
| 2013 | 0 | 0 | 0 | 0 | | | |
| 2014 | 0 | 0 | 0 | 0 | | | |

| Student's Initials: | Date: | |
|---------------------|-------|--|
| | | |

Completion data is being reported for students completing within 150% of the published program length, and that data is not being separately reported for students completing the program within 100% of the published program length.

Placement Rates

| Calendar Year | Number of Students Who Began Program ¹ | Number of Graduates ³ | Graduates Available for Employment ⁷ | Graduates Employed in the Field ⁸ | Placement Rate Employed in the Field ⁹ | Graduates Employed in the Field an average of at less than 32hrs /wk | Graduates Employed in the Field at least 32 hrs/wk |
|------------------|--|-------------------------------------|---|--|---|--|--|
| 2013 | 0 | 0 | 0 | 0 | 0 | 0 | 0 |
| 2014 | 0 | 0 | 0 | 0 | 0 | 0 | 0 |

Students are entitled to a list of the job classifications considered to be in the field of this educational program. To obtain this list, please ask an institutional representative or you can review the list of the institution's website at http://www.schoolofchoice.com/jobclassifications.

| Student's Initials: D | Date: |
|-----------------------|-------|
|-----------------------|-------|

Examination Passage Rates (for licensure examinations not continuously administered) - N/A

License Examination Passage Rates (continually administered examinations) - N/A


School Official

Salary and Wage Information (includes data for the two calendar years prior to reporting)

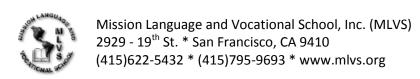
| Calendar year | Graduates Available for Employment ⁷ | Graduates Employed in the Field ⁸ | Annual Salary and Wages Reported Graduates Employed in the Field ¹⁴ | | | | | |
|------------------|---|---|--|-------------------------|-------------------------|-------------------------|--|--|
| | | | \$15,000 to \$20,000 | \$20,001 to \$25,000 | \$25,001 to \$30,000 | \$30,001 to \$35,000 | Students not Reporting Salary | |
| 2013 | 0 | 0 | 0 | 0 | 0 | 0 | 0 | |
| 2014 | 0 | 0 | 0 | 0 | 0 | 0 | 0 | |


| | | | \$20,000 | \$25,000 | \$30,000 | \$35,000 | not Reporting Salary |
|--------------|----------------|-----------------|---|----------------|------------------|-----------------|----------------------------|
| 2013 | 0 | 0 | 0 | 0 | 0 | 0 | 0 |
| 2014 | 0 | 0 | 0 | 0 | 0 | 0 | 0 |
| | | | | St | udent Initials:_ | Dat | .e: |
| | | • | bb classifications o | | | | ional: |
| http://ww | w.mlvs.org. | | | | | | |
| | oan Informati | | N/A u for Private Posts | secondary Edu | ication Regar | dless of any ir | nformation |
| | | | | • | _ | · | |
| | _ | · | rates, placement | | | ense exam pa | issage rates, |
| this fact sl | heet contains | the information | on as calculated p | ursuant to sta | ite law. | | |
| institution | n may be direc | ted to the Bur | garding this fact s eau for Private Pope.ca.gov, Phone | ostsecondary | Education at: I | P.O. Box 9808 | • |
| I have rea | d and unders | tand this Scho | ol Performance F | act Sheet. Th | ne School Perf | ormance Fact | Sheet was |
| reviewed | and discussed | d with a schoo | l official prior to | signing an en | rollment agree | ement. | |
| Student Na | nme – Print | | | | | | |
| Student Sig | gnature | | | Date | | | |
| | | | | | | | |

Date



- ¹ "Number of Students Who Began Program" means the number of students who began the program who are scheduled to complete the program within the reporting calendar year, and includes all the students who remained enrolled after their cancellation period.
- ² "Student available for graduation" is the number of students who began program minus the number of students who have died, been incarcerated, or been called to active military duty.
- ³ "Graduates" is the number students who completed the program within 100% of the program length.
- ⁴ "Completion Rate" is the number of Graduates divided by the Number of Students Available for Graduation.
- ⁵ "150% Graduates" is the number of students who completed within 101-150% of the program length.
- ⁶ "150% Completion Rate" is the number of students who completed the program in the reported calendar year within 101-150% of the published program length divided by the Number of Students Available for Graduation in the published program length period.
- ⁷ "Graduates available for employment" means the number of graduates minus the number of graduates unavailable for employment. 'Graduates unavailable for employment" means the graduates who, after graduation, die, become incarcerated, are called to active military duty, are international students that leave the United States or do not have a visa allowing employment in the United States, or are continuing their education in an accredited or bureau-approved postsecondary institution.
- ⁸ "Graduates employed in the field" means graduates who are gainfully employed in a single position for which the institution represents the program prepares its graduates within six months after a student completes the applicable educational program. For occupations for which the state requires passing an examination, the period of employment must begin within six months of the announcement of the examination results for the first examination available after a student completes an applicable educational program.
- ⁹ "Placement Rate Employed in the Field" is calculated by dividing the number of graduates gainfully employed in the field by the number of graduates available for employment.
- ¹⁰ Number of Students Taking Exam is the number of students who completed the program within 150% of the published program length and who took the exam in the reported calendar year for the first time.
- ¹¹ Exam Date is the date for the first available exam after the students completed the program.
- ¹² Passage rate is calculated by dividing the number of students who passed the exam by the number of graduates who took the reported licensing exam.
- ¹³ Number Who Passed First Exam Taken is the number of students who took and passed the licensing exam in the reported calendar year on the first attempt.





School Performance Fact Sheet 2013-2014 Calendar Years Computer Networking Program (1,260 hrs) ED Code #3801471

On-Time Completion Rates

| Calendar | Number of Students Who | Students Available | Graduates ³ | Completion Rate ⁴ |
|----------|----------------------------|-----------------------------|------------------------|------------------------------|
| Year | Began Program ¹ | for Graduation ² | | |
| 2013 | 0 | 0 | 0 | 0 |
| 2014 | 0 | 0 | 0 | 0 |

Students completing After Published Program Length (101%-150% Completion Rate)

| Calendar Year | Number of Students Who Began Program ¹ | Students Available for Graduation ² | 150% Graduates ⁵ | 150% Completion Rate ⁶ |
|------------------|--|--|-----------------------------|--------------------------------------|
| 2013 | 0 | 0 | 0 | 0 |
| 2014 | 0 | 0 | 0 | 0 |

| Student's Initials: | Date: |
|-----------------------|-------|
| Judaciii 3 iiiiliais. | Date. |

Completion data is being reported for students completing within 150% of the published program length, and that data is not being separately reported for students completing the program within 100% of the published program length.

Placement Rates

| Calendar Year | Number of Students Who Began Program ¹ | Number of Graduates ³ | Graduates Available for Employment ⁷ | Graduates Employed in the Field ⁸ | Placement Rate Employed in the Field ⁹ | Graduates Employed in the Field an average of at less than 32hrs /wk | Graduates Employed in the Field at least 32 hrs/wk |
|------------------|--|----------------------------------|---|--|---|--|---|
| 2013 | 0 | 0 | 0 | 0 | 0 | 0 | 0 |
| 2014 | 0 | 0 | 0 | 0 | 0 | 0 | 0 |

Students are entitled to a list of the job classifications considered to be in the field of this educational program. To obtain this list, please ask an institutional representative or you can review the list of the institution's website at http://www.schoolofchoice.com/jobclassifications.

| Student's Initials: D | Date: |
|-----------------------|-------|
|-----------------------|-------|

Examination Passage Rates (for licensure examinations not continuously administered) - N/A


School Official

Salary and Wage Information (includes data for the two calendar years prior to reporting)


| Calendar year | Graduates Available for Employment ⁷ | Graduates Employed in the Field ⁸ | Annual Sala Field ¹⁴ | ry and Wages | Reported Gra | duates Emplo | yed in the |
|------------------|---|---|------------------------------------|-------------------------|-------------------------|-------------------------|--|
| | | | \$15,000 to \$20,000 | \$20,001 to \$25,000 | \$25,001 to \$30,000 | \$30,001 to \$35,000 | Students not Reporting Salary |
| 2013 | 0 | 0 | 0 | 0 | 0 | 0 | 0 |
| 2014 | 0 | 0 | 0 | 0 | 0 | 0 | 0 |

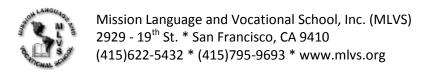
| | | | \$20,000 | \$25,000 | \$30,000 | \$35,000 | not Reporting Salary |
|-----------------|---|-----------------|-----------------|----------------|------------------|-----------------|----------------------------|
| 2013 | 0 | 0 | 0 | 0 | 0 | 0 | 0 |
| 2014 | 0 | 0 | 0 | 0 | 0 | 0 | 0 |
| | | | | St | tudent Initials: | Dat | e: |
| program. | re entitled to a lis To obtain this list, w.mlvs.org. | - | | | | | ional |
| Student Lo | oan Information | - N/A | | | | | |
| This fact s | heet is filed with t | he Bureau for | Private Posts | econdary Edu | ıcation. Regard | dless of any in | formation |
| you may h | ave relating to co | mpletion rates | s, placement r | ates, starting | salaries, or lic | ense exam pa | ssage rates, |
| this fact sh | neet contains the i | information as | calculated pu | ursuant to sta | ate law. | | |
| | | | | | | | |
| Any quest | ions a student ma | y have regardi | ng this fact sh | neet that hav | e not been sati | sfactorily ans | wered by the |
| institution | may be directed | to the Bureau | for Private Po | stsecondary | Education at: P | O. Box 9808 | 18, West |
| Sacramen | to, CA 95798-0818 | 3, www.bppe.c | a.gov, Phone | : (888)370-75 | 89 or Fax (916 |)263-1897. | |
| I have rea | d and understand | this School Pe | erformance F | act Sheet. Tl | ne School Perfo | ormance Fact | Sheet was |
| reviewed | and discussed wit | th a school off | icial prior to | signing an en | rollment agree | ment. | |
| | | | | | | | |
| Student Na | me – Print | | _ | | | | |
| Student Sig | nature | | _ | Date | | | |
| 20000110318 | | | | 246 | | | |
| | | | | | | | |

Date



- ¹ "Number of Students Who Began Program" means the number of students who began the program who are scheduled to complete the program within the reporting calendar year, and includes all the students who remained enrolled after their cancellation period.
- ² "Student available for graduation" is the number of students who began program minus the number of students who have died, been incarcerated, or been called to active military duty.
- ³ "Graduates" is the number students who completed the program within 100% of the program length.
- ⁴ "Completion Rate" is the number of Graduates divided by the Number of Students Available for Graduation.
- ⁵ "150% Graduates" is the number of students who completed within 101-150% of the program length.
- ⁶ "150% Completion Rate" is the number of students who completed the program in the reported calendar year within 101-150% of the published program length divided by the Number of Students Available for Graduation in the published program length period.
- ⁷ "Graduates available for employment" means the number of graduates minus the number of graduates unavailable for employment. 'Graduates unavailable for employment" means the graduates who, after graduation, die, become incarcerated, are called to active military duty, are international students that leave the United States or do not have a visa allowing employment in the United States, or are continuing their education in an accredited or bureau-approved postsecondary institution.
- ⁸ "Graduates employed in the field" means graduates who are gainfully employed in a single position for which the institution represents the program prepares its graduates within six months after a student completes the applicable educational program. For occupations for which the state requires passing an examination, the period of employment must begin within six months of the announcement of the examination results for the first examination available after a student completes an applicable educational program.
- ⁹ "Placement Rate Employed in the Field" is calculated by dividing the number of graduates gainfully employed in the field by the number of graduates available for employment.
- ¹⁰ Number of Students Taking Exam is the number of students who completed the program within 150% of the published program length and who took the exam in the reported calendar year for the first time.
- ¹¹ Exam Date is the date for the first available exam after the students completed the program.
- ¹² Passage rate is calculated by dividing the number of students who passed the exam by the number of graduates who took the reported licensing exam.
- ¹³ Number Who Passed First Exam Taken is the number of students who took and passed the licensing exam in the reported calendar year on the first attempt.





School Performance Fact Sheet 2013-2014 Calendar Years Computer Skills & Office Training Program (630 hrs) ED Code #3801471

On-Time Completion Rates

| Calendar Year | Number of Students Who Began Program ¹ | Students Available for Graduation ² | Graduates ³ | Completion Rate⁴ |
|------------------|--|--|------------------------|------------------|
| 2013 | 0 | 0 | 0 | 0 |
| 2014 | 0 | 0 | 0 | 0 |

Students completing After Published Program Length (101%-150% Completion Rate)

| | Trade to the form of the first trade to the first t | | | | | | |
|----------|--|-----------------------------|-----------------------------|-------------------|--|--|--|
| Calendar | Number of Students Who | Students Available | 150% Graduates ⁵ | 150% Completion | | | |
| Year | Began Program ¹ | for Graduation ² | | Rate ⁶ | | | |
| 2013 | 0 | 0 | 0 | 0 | | | |
| 2014 | 0 | 0 | 0 | 0 | | | |

| Student's Initials: | Date: | |
|---------------------|-------|--|
| | | |

Completion data is being reported for students completing within 150% of the published program length, and that data is not being separately reported for students completing the program within 100% of the published program length.

Placement Rates

| Calendar Year | Number of Students Who Began Program ¹ | Number of Graduates ³ | Graduates Available for Employment ⁷ | Graduates Employed in the Field ⁸ | Placement Rate Employed in the Field ⁹ | Graduates Employed in the Field an average of at less than 32hrs /wk | Graduates Employed in the Field at least 32 hrs/wk |
|------------------|--|-------------------------------------|---|--|---|--|--|
| 2013 | 0 | 0 | 0 | 0 | 0 | 0 | 0 |
| 2014 | 0 | 0 | 0 | 0 | 0 | 0 | 0 |

Students are entitled to a list of the job classifications considered to be in the field of this educational program. To obtain this list, please ask an institutional representative or you can review the list of the institution's website at http://www.schoolofchoice.com/jobclassifications.

| Student's Initials: D | Date: |
|-----------------------|-------|
|-----------------------|-------|

Examination Passage Rates (for licensure examinations not continuously administered) - N/A


School Official

Salary and Wage Information (includes data for the two calendar years prior to reporting)


| Calendar year | Graduates Available for Employment ⁷ | Graduates Employed in the Field ⁸ | Annual Salary and Wages Reported Graduates Employed in the Field ¹⁴ | | | | |
|------------------|---|---|--|-------------------------|-------------------------|-------------------------|--|
| | | | \$15,000 to \$20,000 | \$20,001 to \$25,000 | \$25,001 to \$30,000 | \$30,001 to \$35,000 | Students not Reporting Salary |
| 2013 | 0 | 0 | 0 | 0 | 0 | 0 | 0 |
| 2014 | 0 | 0 | 0 | 0 | 0 | 0 | 0 |

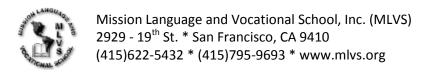
| | | | \$15,000 to \$20,000 | \$20,001 to \$25,000 | \$25,001 to \$30,000 | \$30,001 to \$35,000 | Students not |
|--------------|----------------------|------------------|-------------------------|-------------------------|-------------------------|-------------------------|------------------|
| | | | | | | | Reporting Salary |
| 2013 | 0 | 0 | 0 | 0 | 0 | 0 | 0 |
| 2014 | 0 | 0 | 0 | 0 | 0 | 0 | 0 |
| | | | | Stu | ıdent Initials: | Date | : |
| Students a | are entitled to a li | st of the job cl | assifications c | onsidered to b | e in the field o | of this education | onal |
| program. | To obtain this list | , please ask ar | n MLVS repres | entative or yo | u can review t | he list at | |
| http://ww | w.mlvs.org. | | | | | | |
| | | | | | | | |
| Student Lo | oan Information | - N/A | | | | | |
| This fact s | heet is filed with | the Bureau for | Private Posts | econdary Educ | cation. Regard | lless of any inf | ormation |
| you may h | nave relating to co | mpletion rate | s, placement r | rates, starting | salaries, or lice | ense exam pas | sage rates, |
| this fact sh | neet contains the | information a | s calculated p | ursuant to stat | e law. | | |
| | | | | | | | |
| Any quest | ions a student ma | y have regard | ing this fact sh | neet that have | not been satis | sfactorily answ | ered by the |
| institution | may be directed | to the Bureau | for Private Po | stsecondary E | ducation at: P | .O. Box 98081 | 8, West |
| Sacramen | to, CA 95798-081 | 8, www.bppe. | ca.gov, Phone | : (888)370-758 | 39 or Fax (916) | 263-1897. | |
| I have rea | d and understand | d this School P | erformance F | act Sheet. The | e School Perfo | ormance Fact S | Sheet was |
| reviewed | and discussed wi | th a school of | ficial prior to | signing an enr | ollment agree | ment. | |
| | | | | | | | |
| Student Na | me – Print | | | | | | |
| | | | | | | | |
| Ctudent Cia | | | | | | | |
| Student Sig | mature | | | Date | | | |
| | | | | | | | |

Date



- ¹ "Number of Students Who Began Program" means the number of students who began the program who are scheduled to complete the program within the reporting calendar year, and includes all the students who remained enrolled after their cancellation period.
- ² "Student available for graduation" is the number of students who began program minus the number of students who have died, been incarcerated, or been called to active military duty.
- ³ "Graduates" is the number students who completed the program within 100% of the program length.
- ⁴ "Completion Rate" is the number of Graduates divided by the Number of Students Available for Graduation.
- ⁵ "150% Graduates" is the number of students who completed within 101-150% of the program length.
- ⁶ "150% Completion Rate" is the number of students who completed the program in the reported calendar year within 101-150% of the published program length divided by the Number of Students Available for Graduation in the published program length period.
- ⁷ "Graduates available for employment" means the number of graduates minus the number of graduates unavailable for employment. 'Graduates unavailable for employment" means the graduates who, after graduation, die, become incarcerated, are called to active military duty, are international students that leave the United States or do not have a visa allowing employment in the United States, or are continuing their education in an accredited or bureau-approved postsecondary institution.
- ⁸ "Graduates employed in the field" means graduates who are gainfully employed in a single position for which the institution represents the program prepares its graduates within six months after a student completes the applicable educational program. For occupations for which the state requires passing an examination, the period of employment must begin within six months of the announcement of the examination results for the first examination available after a student completes an applicable educational program.
- ⁹ "Placement Rate Employed in the Field" is calculated by dividing the number of graduates gainfully employed in the field by the number of graduates available for employment.
- ¹⁰ Number of Students Taking Exam is the number of students who completed the program within 150% of the published program length and who took the exam in the reported calendar year for the first time.
- ¹¹ Exam Date is the date for the first available exam after the students completed the program.
- ¹² Passage rate is calculated by dividing the number of students who passed the exam by the number of graduates who took the reported licensing exam.
- ¹³ Number Who Passed First Exam Taken is the number of students who took and passed the licensing exam in the reported calendar year on the first attempt.





School Performance Fact Sheet 2013-2014 Calendar Years General Business Vocational Preparation Program (840 hrs) ED Code #3801471

On-Time Completion Rates

| Calendar | Number of Students Who | Students Available | Graduates ³ | Completion Rate⁴ |
|----------|----------------------------|-----------------------------|------------------------|------------------|
| Year | Began Program ¹ | for Graduation ² | | |
| 2013 | 0 | 0 | 0 | 0 |
| 2014 | 0 | 0 | 0 | 0 |

Students completing After Published Program Length (101%-150% Completion Rate)

| Transfer of the state of the st | | | | | | |
|--|----------------------------|-----------------------------|-----------------------------|-------------------|--|--|
| Calendar | Number of Students Who | Students Available | 150% Graduates ⁵ | 150% Completion | | |
| Year | Began Program ¹ | for Graduation ² | | Rate ⁶ | | |
| 2013 | 0 | 0 | 0 | 0 | | |
| 2014 | 0 | 0 | 0 | 0 | | |

| Student's Initials: | Date: | |
|---------------------|-------|--|
| | | |

Completion data is being reported for students completing within 150% of the published program length, and that data is not being separately reported for students completing the program within 100% of the published program length.

Placement Rates

| Calendar Year | Number of Students Who Began Program ¹ | Number of Graduates ³ | Graduates Available for Employment ⁷ | Graduates Employed in the Field ⁸ | Placement Rate Employed in the Field ⁹ | Graduates Employed in the Field an average of at less than 32hrs /wk | Graduates Employed in the Field at least 32 hrs/wk |
|------------------|--|-------------------------------------|---|--|---|--|--|
| 2013 | 0 | 0 | 0 | 0 | 0 | 0 | 0 |
| 2014 | 0 | 0 | 0 | 0 | 0 | 0 | 0 |

Students are entitled to a list of the job classifications considered to be in the field of this educational program. To obtain this list, please ask an institutional representative or you can review the list of the institution's website at http://www.schoolofchoice.com/jobclassifications.

| Student's Initials: D | Date: |
|-----------------------|-------|
|-----------------------|-------|

Examination Passage Rates (for licensure examinations not continuously administered) - N/A


School Official

Salary and Wage Information (includes data for the two calendar years prior to reporting)


| Calendar year | Graduates Available for Employment ⁷ | Graduates Employed in the Field ⁸ | Annual Salary and Wages Reported Graduates Employed in the Field ¹⁴ | | | | |
|------------------|---|---|--|-------------------------|-------------------------|-------------------------|--|
| | | | \$15,000 to \$20,000 | \$20,001 to \$25,000 | \$25,001 to \$30,000 | \$30,001 to \$35,000 | Students not Reporting Salary |
| 2013 | 0 | 0 | 0 | 0 | 0 | 0 | 0 |
| 2014 | 0 | 0 | 0 | 0 | 0 | 0 | 0 |

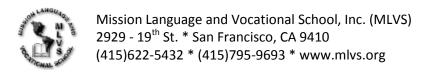
| | | | \$15,000 to \$20,000 | \$20,001 to \$25,000 | \$25,001 to \$30,000 | \$30,001 to \$35,000 | Students not |
|--------------|----------------------|------------------|-------------------------|-------------------------|-------------------------|-------------------------|------------------|
| | | | | | | | Reporting Salary |
| 2013 | 0 | 0 | 0 | 0 | 0 | 0 | 0 |
| 2014 | 0 | 0 | 0 | 0 | 0 | 0 | 0 |
| | | | | Stu | ıdent Initials: | Date | : |
| Students a | are entitled to a li | st of the job cl | assifications c | onsidered to b | e in the field o | of this education | onal |
| program. | To obtain this list | , please ask ar | n MLVS repres | entative or yo | u can review t | he list at | |
| http://ww | w.mlvs.org. | | | | | | |
| | | | | | | | |
| Student Lo | oan Information | - N/A | | | | | |
| This fact s | heet is filed with | the Bureau for | Private Posts | econdary Educ | cation. Regard | lless of any inf | ormation |
| you may h | nave relating to co | mpletion rate | s, placement r | rates, starting | salaries, or lice | ense exam pas | sage rates, |
| this fact sh | neet contains the | information a | s calculated p | ursuant to stat | e law. | | |
| | | | | | | | |
| Any quest | ions a student ma | y have regard | ing this fact sh | neet that have | not been satis | sfactorily answ | ered by the |
| institution | may be directed | to the Bureau | for Private Po | stsecondary E | ducation at: P | .O. Box 98081 | 8, West |
| Sacramen | to, CA 95798-081 | 8, www.bppe. | ca.gov, Phone | : (888)370-758 | 39 or Fax (916) | 263-1897. | |
| I have rea | d and understand | d this School P | erformance F | act Sheet. The | e School Perfo | ormance Fact S | Sheet was |
| reviewed | and discussed wi | th a school of | ficial prior to | signing an enr | ollment agree | ment. | |
| | | | | | | | |
| Student Na | me – Print | | | | | | |
| | | | | | | | |
| Ctudent Cia | | | | | | | |
| Student Sig | mature | | | Date | | | |
| | | | | | | | |

Date



- ¹ "Number of Students Who Began Program" means the number of students who began the program who are scheduled to complete the program within the reporting calendar year, and includes all the students who remained enrolled after their cancellation period.
- ² "Student available for graduation" is the number of students who began program minus the number of students who have died, been incarcerated, or been called to active military duty.
- ³ "Graduates" is the number students who completed the program within 100% of the program length.
- ⁴ "Completion Rate" is the number of Graduates divided by the Number of Students Available for Graduation.
- ⁵ "150% Graduates" is the number of students who completed within 101-150% of the program length.
- ⁶ "150% Completion Rate" is the number of students who completed the program in the reported calendar year within 101-150% of the published program length divided by the Number of Students Available for Graduation in the published program length period.
- ⁷ "Graduates available for employment" means the number of graduates minus the number of graduates unavailable for employment. 'Graduates unavailable for employment" means the graduates who, after graduation, die, become incarcerated, are called to active military duty, are international students that leave the United States or do not have a visa allowing employment in the United States, or are continuing their education in an accredited or bureau-approved postsecondary institution.
- ⁸ "Graduates employed in the field" means graduates who are gainfully employed in a single position for which the institution represents the program prepares its graduates within six months after a student completes the applicable educational program. For occupations for which the state requires passing an examination, the period of employment must begin within six months of the announcement of the examination results for the first examination available after a student completes an applicable educational program.
- ⁹ "Placement Rate Employed in the Field" is calculated by dividing the number of graduates gainfully employed in the field by the number of graduates available for employment.
- ¹⁰ Number of Students Taking Exam is the number of students who completed the program within 150% of the published program length and who took the exam in the reported calendar year for the first time.
- ¹¹ Exam Date is the date for the first available exam after the students completed the program.
- ¹² Passage rate is calculated by dividing the number of students who passed the exam by the number of graduates who took the reported licensing exam.
- ¹³ Number Who Passed First Exam Taken is the number of students who took and passed the licensing exam in the reported calendar year on the first attempt.





School Performance Fact Sheet 2013-2014 Calendar Years Latino Culinary Academy – Professional Cooking Program (1,750 hrs) ED Code #3801471

On-Time Completion Rates

| Calendar Year | Number of Students Who Began Program ¹ | Students Available for Graduation ² | Graduates ³ | Completion Rate⁴ |
|------------------|--|--|------------------------|------------------|
| 2013 | 0 | 0 | 0 | 0 |
| 2014 | 0 | 0 | 0 | 0 |

Students completing After Published Program Length (101%-150% Completion Rate)

| Transfer of the state of the st | | | | | | |
|--|----------------------------|-----------------------------|-----------------------------|-------------------|--|--|
| Calendar | Number of Students Who | Students Available | 150% Graduates ⁵ | 150% Completion | | |
| Year | Began Program ¹ | for Graduation ² | | Rate ⁶ | | |
| 2013 | 0 | 0 | 0 | 0 | | |
| 2014 | 0 | 0 | 0 | 0 | | |

| Student's Initials: | Date: | |
|---------------------|-------|--|
| | | |

Completion data is being reported for students completing within 150% of the published program length, and that data is not being separately reported for students completing the program within 100% of the published program length.

Placement Rates

| Calendar | Number of | Number of | Graduates | Graduates | Placement | Graduates | Graduates |
|----------|---|------------------------|---------------------------------------|---------------------------------------|--|--|--|
| Year | Students Who Began Program ¹ | Graduates ³ | Available for Employment ⁷ | Employed in the Field ⁸ | Rate Employed in the Field ⁹ | Employed in the Field an average of at less than 32hrs /wk | Employed in the Field at least 32 hrs/wk |
| 2013 | 0 | 0 | 0 | 0 | 0 | 0 | 0 |
| 2014 | 0 | 0 | 0 | 0 | 0 | 0 | 0 |

Students are entitled to a list of the job classifications considered to be in the field of this educational program. To obtain this list, please ask an institutional representative or you can review the list of the institution's website at http://www.schoolofchoice.com/jobclassifications.

| Student's Initials: D | Date: |
|-----------------------|-------|
|-----------------------|-------|

Examination Passage Rates (for licensure examinations not continuously administered) - N/A


School Official

Salary and Wage Information (includes data for the two calendar years prior to reporting)


| Calendar year | Graduates Available for Employment ⁷ | Graduates Employed in the Field ⁸ | Annual Salary and Wages Reported Graduates Employed in the Field ¹⁴ | | | | | |
|------------------|---|---|--|-------------------------|-------------------------|-------------------------|--|--|
| | | | \$15,000 to \$20,000 | \$20,001 to \$25,000 | \$25,001 to \$30,000 | \$30,001 to \$35,000 | Students not Reporting Salary | |
| 2013 | 0 | 0 | 0 | 0 | 0 | 0 | 0 | |
| 2014 | 0 | 0 | 0 | 0 | 0 | 0 | 0 | |

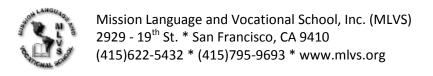
| | | | \$20,000 | \$25,000 | \$30,000 | \$35,000 | not Reporting Salary |
|--------------|---|-----------------|------------------|-----------------|-------------------|------------------|----------------------------|
| 2013 | 0 | 0 | 0 | 0 | 0 | 0 | 0 |
| 2014 | 0 | 0 | 0 | 0 | 0 | 0 | 0 |
| | | | | St | udent Initials: | Date | : |
| program. | re entitled to a lis To obtain this list, | - | | | | | onal |
| http://ww | w.mlvs.org. | | | | | | |
| | Dan Information The heet is filed with t | - N/A | Private Posts | econdary Edu | cation. Regard | lless of any inf | ormation |
| | | | | • | _ | • | |
| you may n | ave relating to co | mpletion rates | s, placement i | rates, starting | salaries, or lice | ense exam pas | sage rates, |
| this fact sh | neet contains the | information as | s calculated p | ursuant to sta | te law. | | |
| | | | | | | | |
| Any quest | ions a student ma | y have regardi | ing this fact sh | neet that have | e not been satis | sfactorily answ | ered by the |
| institution | may be directed | to the Bureau | for Private Po | stsecondary | Education at: P | .O. Box 980818 | 8, West |
| Sacramen | to, CA 95798-0818 | 3, www.bppe.d | ca.gov, Phone | : (888)370-75 | 89 or Fax (916) | 263-1897. | |
| | d d d t d | Likto Cokoo I B | | Ch | o Caba al Basíla | F 6 | N |
| | d and understand | | | | | | neet was |
| reviewed | and discussed wit | th a school off | icial prior to | signing an en | rollment agree | ment. | |
| | | | | | | | |
| Student Na | me – Print | | _ | | | | |
| Student Sig | nature | | _ | Date | | | |
| | | | | | | | |

Date



- ¹ "Number of Students Who Began Program" means the number of students who began the program who are scheduled to complete the program within the reporting calendar year, and includes all the students who remained enrolled after their cancellation period.
- ² "Student available for graduation" is the number of students who began program minus the number of students who have died, been incarcerated, or been called to active military duty.
- ³ "Graduates" is the number students who completed the program within 100% of the program length.
- ⁴ "Completion Rate" is the number of Graduates divided by the Number of Students Available for Graduation.
- ⁵ "150% Graduates" is the number of students who completed within 101-150% of the program length.
- ⁶ "150% Completion Rate" is the number of students who completed the program in the reported calendar year within 101-150% of the published program length divided by the Number of Students Available for Graduation in the published program length period.
- ⁷ "Graduates available for employment" means the number of graduates minus the number of graduates unavailable for employment. 'Graduates unavailable for employment" means the graduates who, after graduation, die, become incarcerated, are called to active military duty, are international students that leave the United States or do not have a visa allowing employment in the United States, or are continuing their education in an accredited or bureau-approved postsecondary institution.
- ⁸ "Graduates employed in the field" means graduates who are gainfully employed in a single position for which the institution represents the program prepares its graduates within six months after a student completes the applicable educational program. For occupations for which the state requires passing an examination, the period of employment must begin within six months of the announcement of the examination results for the first examination available after a student completes an applicable educational program.
- ⁹ "Placement Rate Employed in the Field" is calculated by dividing the number of graduates gainfully employed in the field by the number of graduates available for employment.
- ¹⁰ Number of Students Taking Exam is the number of students who completed the program within 150% of the published program length and who took the exam in the reported calendar year for the first time.
- ¹¹ Exam Date is the date for the first available exam after the students completed the program.
- ¹² Passage rate is calculated by dividing the number of students who passed the exam by the number of graduates who took the reported licensing exam.
- ¹³ Number Who Passed First Exam Taken is the number of students who took and passed the licensing exam in the reported calendar year on the first attempt.





School Performance Fact Sheet 2013-2014 Calendar Years Latino Culinary Academy – Restaurant Management Program (1,155 hrs) ED Code #3801471

On-Time Completion Rates

| Calendar | Number of Students Who | Students Available | Graduates ³ | Completion Rate⁴ |
|----------|----------------------------|-----------------------------|------------------------|------------------|
| Year | Began Program ¹ | for Graduation ² | | |
| 2013 | 0 | 0 | 0 | 0 |
| 2014 | 0 | 0 | 0 | 0 |

Students completing After Published Program Length (101%-150% Completion Rate)

| Calendar | Number of Students Who | Students Available | 150% Graduates ⁵ | 150% Completion | | | | |
|----------|----------------------------|-----------------------------|-----------------------------|-------------------|--|--|--|--|
| Year | Began Program ¹ | for Graduation ² | | Rate ⁶ | | | | |
| 2013 | 0 | 0 | 0 | 0 | | | | |
| 2014 | 0 | 0 | 0 | 0 | | | | |

| Student's Initials: | Date: |
|-----------------------|-------|
| Judaciii 3 iiiiliais. | Date. |

Completion data is being reported for students completing within 150% of the published program length, and that data is not being separately reported for students completing the program within 100% of the published program length.

Placement Rates

| Calendar Year | Number of Students Who Began Program ¹ | Number of Graduates ³ | Graduates Available for Employment ⁷ | Graduates Employed in the Field ⁸ | Placement Rate Employed in the Field ⁹ | Graduates Employed in the Field an average of at less than 32hrs /wk | Graduates Employed in the Field at least 32 hrs/wk |
|------------------|--|-------------------------------------|---|--|---|--|--|
| 2013 | 0 | 0 | 0 | 0 | 0 | 0 | 0 |
| 2014 | 0 | 0 | 0 | 0 | 0 | 0 | 0 |

Students are entitled to a list of the job classifications considered to be in the field of this educational program. To obtain this list, please ask an institutional representative or you can review the list of the institution's website at http://www.schoolofchoice.com/jobclassifications.

| Student's Initials | Date: _ | |
|--------------------|-------------|--|
| | | |

Examination Passage Rates (for licensure examinations not continuously administered) - N/A

License Examination Passage Rates (continually administered examinations) - N/A

..,..


School Official

Salary and Wage Information (includes data for the two calendar years prior to reporting)


| Calendar year | Graduates Available for Employment ⁷ | Graduates Employed in the Field ⁸ | Annual Salary and Wages Reported Graduates Employed in the Field ¹⁴ | | | | | |
|------------------|---|---|--|-------------------------|-------------------------|-------------------------|--|--|
| | | 1.00 | \$15,000 to \$20,000 | \$20,001 to \$25,000 | \$25,001 to \$30,000 | \$30,001 to \$35,000 | Students not Reporting Salary | |
| 2013 | 0 | 0 | 0 | 0 | 0 | 0 | 0 | |
| 2014 | 0 | 0 | 0 | 0 | 0 | 0 | 0 | |


| | | | \$15,000 to \$20,000 | \$20,001 to \$25,000 | \$25,001 to \$30,000 | \$30,001 to \$35,000 | Students not Reporting Salary |
|--------------|--|------------------|-------------------------|-------------------------|-------------------------|-------------------------|--|
| 2013 | 0 | 0 | 0 | 0 | 0 | 0 | 0 |
| 2014 | 0 | 0 | 0 | 0 | 0 | 0 | 0 |
| | | | | Stu | ident Initials: | Date: | : |
| program. | are entitled to a list To obtain this list w.mlvs.org. | - | | | | | onal |
| Student Lo | oan Information | - N/A | | | | | |
| This fact sl | heet is filed with t | he Bureau for | Private Posts | econdary Educ | cation. Regard | less of any inf | ormation |
| you may h | ave relating to co | mpletion rates | s, placement r | ates, starting | salaries, or lice | ense exam pas | sage rates, |
| this fact sh | neet contains the | information as | s calculated pu | ursuant to stat | e law. | | |
| | | | | | | | |
| Any quest | ions a student ma | y have regard | ing this fact sh | neet that have | not been satis | factorily answ | ered by the |
| institution | may be directed | to the Bureau | for Private Po | stsecondary E | ducation at: P | .O. Box 980818 | 8, West |
| Sacrament | to, CA 95798-0818 | 3, www.bppe.o | ca.gov, Phone | : (888)370-758 | 39 or Fax (916) | 263-1897. | |
| | d and understand | | | | | | heet was |
| reviewed | and discussed wit | ui a SCIIOOI OTI | iciai prior to s | ogning an enro | omment agree | nent. | |
| Student Na | me – Print | | | | | | |
| Student Sig | nature | | _ | Date | | | |
| | | | | | | | |

Date



- ¹ "Number of Students Who Began Program" means the number of students who began the program who are scheduled to complete the program within the reporting calendar year, and includes all the students who remained enrolled after their cancellation period.
- ² "Student available for graduation" is the number of students who began program minus the number of students who have died, been incarcerated, or been called to active military duty.
- ³ "Graduates" is the number students who completed the program within 100% of the program length.
- ⁴ "Completion Rate" is the number of Graduates divided by the Number of Students Available for Graduation.
- ⁵ "150% Graduates" is the number of students who completed within 101-150% of the program length.
- ⁶ "150% Completion Rate" is the number of students who completed the program in the reported calendar year within 101-150% of the published program length divided by the Number of Students Available for Graduation in the published program length period.
- ⁷ "Graduates available for employment" means the number of graduates minus the number of graduates unavailable for employment. 'Graduates unavailable for employment" means the graduates who, after graduation, die, become incarcerated, are called to active military duty, are international students that leave the United States or do not have a visa allowing employment in the United States, or are continuing their education in an accredited or bureau-approved postsecondary institution.
- ⁸ "Graduates employed in the field" means graduates who are gainfully employed in a single position for which the institution represents the program prepares its graduates within six months after a student completes the applicable educational program. For occupations for which the state requires passing an examination, the period of employment must begin within six months of the announcement of the examination results for the first examination available after a student completes an applicable educational program.
- ⁹ "Placement Rate Employed in the Field" is calculated by dividing the number of graduates gainfully employed in the field by the number of graduates available for employment.
- ¹⁰ Number of Students Taking Exam is the number of students who completed the program within 150% of the published program length and who took the exam in the reported calendar year for the first time.
- ¹¹ Exam Date is the date for the first available exam after the students completed the program.
- ¹² Passage rate is calculated by dividing the number of students who passed the exam by the number of graduates who took the reported licensing exam.
- ¹³ Number Who Passed First Exam Taken is the number of students who took and passed the licensing exam in the reported calendar year on the first attempt.





School Performance Fact Sheet 2013-2014 Calendar Years Personal Computer Repair Technician (520 hrs) ED Code #3801471

On-Time Completion Rates

| Calendar | Number of Students Who | Students Available | Graduates ³ | Completion Rate⁴ |
|----------|----------------------------|-----------------------------|------------------------|------------------|
| Year | Began Program ¹ | for Graduation ² | | |
| 2013 | 0 | 0 | 0 | 0 |
| 2014 | 0 | 0 | 0 | 0 |

Students completing After Published Program Length (101%-150% Completion Rate)

| Calendar | Number of Students Who | Students Available | 150% Graduates ⁵ | 150% Completion | | | | |
|----------|----------------------------|-----------------------------|-----------------------------|-------------------|--|--|--|--|
| Year | Began Program ¹ | for Graduation ² | | Rate ⁶ | | | | |
| 2013 | 0 | 0 | 0 | 0 | | | | |
| 2014 | 0 | 0 | 0 | 0 | | | | |

| Student's Initials: | Date: | |
|---------------------|-------|--|
| | | |

Completion data is being reported for students completing within 150% of the published program length, and that data is not being separately reported for students completing the program within 100% of the published program length.

Placement Rates

| Calendar Year | Number of Students Who Began Program ¹ | Number of Graduates ³ | Graduates Available for Employment ⁷ | Graduates Employed in the Field ⁸ | Placement Rate Employed in the Field ⁹ | Graduates Employed in the Field an average of at less than 32hrs /wk | Graduates Employed in the Field at least 32 hrs/wk |
|------------------|--|----------------------------------|---|--|---|--|---|
| 2013 | 0 | 0 | 0 | 0 | 0 | 0 | 0 |
| 2014 | 0 | 0 | 0 | 0 | 0 | 0 | 0 |

Students are entitled to a list of the job classifications considered to be in the field of this educational program. To obtain this list, please ask an institutional representative or you can review the list of the institution's website at http://www.schoolofchoice.com/jobclassifications.

| Student's Initials: D | Date: |
|-----------------------|-------|
|-----------------------|-------|

Examination Passage Rates (for licensure examinations not continuously administered) - N/A

| year Available | Graduates Available for Employment ⁷ | Graduates Employed in the Field ⁸ | Annual Salar Field ¹⁴ | ry and Wages | Reported Gra | duates Emplo | yed in the |
|----------------|---|---|-------------------------------------|-------------------------|-------------------------|-------------------------|--|
| | | | \$15,000 to \$20,000 | \$20,001 to \$25,000 | \$25,001 to \$30,000 | \$30,001 to \$35,000 | Students not Reporting Salary |
| 2013 | 0 | 0 | 0 | 0 | 0 | 0 | 0 |
| 2014 | 0 | 0 | 0 | 0 | 0 | 0 | 0 |
| | | | • | Stu | ident Initials: | Date | : |

Students are entitled to a list of the job classifications considered to be in the field of this educational program. To obtain this list, please ask an MLVS representative or you can review the list at http://www.mlvs.org.


Student Loan Information N/A

This fact sheet is filed with the Bureau for Private Postsecondary Education. Regardless of any information you may have relating to completion rates, placement rates, starting salaries, or license exam passage rates, this fact sheet contains the information as calculated pursuant to state law.


Any questions a student may have regarding this fact sheet that have not been satisfactorily answered by the institution may be directed to the Bureau for Private Postsecondary Education at: P.O. Box 980818, West Sacramento, CA 95798-0818, www.bppe.ca.gov, Phone: (888)370-7589 or Fax (916)263-1897.


I have read and understand this School Performance Fact Sheet. The School Performance Fact Sheet was reviewed and discussed with a school official prior to signing an enrollment agreement.

| Student Name – Print | | |
|-----------------------|----------|--|
| Student Signature | Date | |
| School Official | Date | |



- ¹ "Number of Students Who Began Program" means the number of students who began the program who are scheduled to complete the program within the reporting calendar year, and includes all the students who remained enrolled after their cancellation period.
- ² "Student available for graduation" is the number of students who began program minus the number of students who have died, been incarcerated, or been called to active military duty.
- ³ "Graduates" is the number students who completed the program within 100% of the program length.
- ⁴ "Completion Rate" is the number of Graduates divided by the Number of Students Available for Graduation.
- ⁵ "150% Graduates" is the number of students who completed within 101-150% of the program length.
- ⁶ "150% Completion Rate" is the number of students who completed the program in the reported calendar year within 101-150% of the published program length divided by the Number of Students Available for Graduation in the published program length period.
- ⁷ "Graduates available for employment" means the number of graduates minus the number of graduates unavailable for employment. 'Graduates unavailable for employment" means the graduates who, after graduation, die, become incarcerated, are called to active military duty, are international students that leave the United States or do not have a visa allowing employment in the United States, or are continuing their education in an accredited or bureau-approved postsecondary institution.
- ⁸ "Graduates employed in the field" means graduates who are gainfully employed in a single position for which the institution represents the program prepares its graduates within six months after a student completes the applicable educational program. For occupations for which the state requires passing an examination, the period of employment must begin within six months of the announcement of the examination results for the first examination available after a student completes an applicable educational program.
- ⁹ "Placement Rate Employed in the Field" is calculated by dividing the number of graduates gainfully employed in the field by the number of graduates available for employment.
- ¹⁰ Number of Students Taking Exam is the number of students who completed the program within 150% of the published program length and who took the exam in the reported calendar year for the first time.
- ¹¹ Exam Date is the date for the first available exam after the students completed the program.
- ¹² Passage rate is calculated by dividing the number of students who passed the exam by the number of graduates who took the reported licensing exam.
- ¹³ Number Who Passed First Exam Taken is the number of students who took and passed the licensing exam in the reported calendar year on the first attempt.





School Performance Fact Sheet 2013-2014 Calendar Years Pharmacy Technician (1,080 hrs) ED Code #3801471

On-Time Completion Rates

| Calendar Year | Number of Students Who | Students Available | Graduates ³ | Completion Rate ⁴ |
|------------------|----------------------------|-----------------------------|------------------------|------------------------------|
| 2013 | Began Program ¹ | for Graduation ² | 0 | 0 |
| 2014 | 0 | 0 | 0 | 0 |

Students completing After Published Program Length (101%-150% Completion Rate)

| Calendar | Number of Students Who | Students Available | 150% Graduates ⁵ | 150% Completion | | | | |
|----------|----------------------------|-----------------------------|-----------------------------|-------------------|--|--|--|--|
| Year | Began Program ¹ | for Graduation ² | | Rate ⁶ | | | | |
| 2013 | 0 | 0 | 0 | 0 | | | | |
| 2014 | 0 | 0 | 0 | 0 | | | | |

| Student's Initials: | Date: | |
|---------------------|-------|--|
| | | |

Completion data is being reported for students completing within 150% of the published program length, and that data is not being separately reported for students completing the program within 100% of the published program length.

Placement Rates

| Calendar Year | Number of Students Who Began Program ¹ | Number of Graduates ³ | Graduates Available for Employment ⁷ | Graduates Employed in the Field ⁸ | Placement Rate Employed in the | Graduates Employed in the Field an average of at | Graduates Employed in the Field at |
|------------------|--|----------------------------------|---|--|---|--|---|
| | i rogram | | | | Field ⁹ | less than 32hrs /wk | least 32 hrs/wk |
| 2013 | 0 | 0 | 0 | 0 | 0 | 0 | 0 |
| 2014 | 0 | 0 | 0 | 0 | 0 | 0 | 0 |

Students are entitled to a list of the job classifications considered to be in the field of this educational program. To obtain this list, please ask an institutional representative or you can review the list of the institution's website at http://www.schoolofchoice.com/jobclassifications.


| Student's Initials: | Date: |
|---------------------|-------|
|---------------------|-------|

Examination Passage Rates (for licensure examinations not continuously administered) - N/A

Salary and Wage Information (includes data for the two calendar years prior to reporting)

| year | Graduates Available for Employment ⁷ | Graduates Employed in the Field ⁸ | Annual Salary and Wages Reported Graduates Employed in the Field ¹⁴ | | | | |
|------|---|---|--|-------------------------|-------------------------|-------------------------|--|
| | | | \$15,000 to \$20,000 | \$20,001 to \$25,000 | \$25,001 to \$30,000 | \$30,001 to \$35,000 | Students not Reporting Salary |
| 2013 | 0 | 0 | 0 | 0 | 0 | 0 | 0 |
| 2014 | 0 | 0 | 0 | 0 | 0 | 0 | 0 |

| | Employment | Field ⁸ | | | | | |
|--------------|---------------------|--------------------|-------------------------|-------------------------|-------------------------|-------------------------|--|
| | | | \$15,000 to \$20,000 | \$20,001 to \$25,000 | \$25,001 to \$30,000 | \$30,001 to \$35,000 | Students not Reporting Salary |
| 2013 | 0 | 0 | 0 | 0 | 0 | 0 | 0 |
| 2014 | 0 | 0 | 0 | 0 | 0 | 0 | 0 |
| | | | | Sti | udent Initials: | Date | :: |
| Students a | are entitled to a l | ist of the job | classifications c | onsidered to b | oe in the field | of this educati | onal |
| program. | To obtain this lis | t, please ask | an MLVS repres | entative or yo | u can review t | he list at | |
| | w.mlvs.org. | · | · | • | | | |
| | 0 | | | | | | |
| Student L | oan Information | - N, | /A | | | | |
| This fact s | heet is filed with | the Bureau | for Private Posts | econdary Edu | cation. Regard | dless of any inf | ormation |
| you may h | ave relating to c | ompletion ra | ntes, placement i | rates, starting | salaries, or lic | ense exam pas | sage rates, |
| this fact sl | neet contains the | e information | n as calculated p | ursuant to sta | te law. | | |
| | | | | | | | |
| Any quest | ions a student m | ay have rega | ording this fact sh | neet that have | not been sati | sfactorily ansv | vered by the |
| institution | may be directed | d to the Bure | au for Private Po | stsecondary E | Education at: P | O. Box 98081 | 8, West |
| Sacramen | to, CA 95798-081 | ԼՑ, www.bpp | e.ca.gov, Phone | : (888)370-75 | 89 or Fax (916 |)263-1897. | |
| | | | | | | | |
| I have rea | d and understan | d this Schoo | l Performance F | act Sheet. Th | e School Perfo | ormance Fact : | Sheet was |
| reviewed | and discussed w | ith a school | official prior to | signing an enr | ollment agree | ment. | |
| | | | | | | | |
| Student Na | me – Print | | | | | | |
| | | | | | | | |
| | | | | | | | |
| Student Sig | nature | | | Date | | | |
| | | | | | | | |
| School Offi | cial | | | Date | | | |



- ¹ "Number of Students Who Began Program" means the number of students who began the program who are scheduled to complete the program within the reporting calendar year, and includes all the students who remained enrolled after their cancellation period.
- ² "Student available for graduation" is the number of students who began program minus the number of students who have died, been incarcerated, or been called to active military duty.
- ³ "Graduates" is the number students who completed the program within 100% of the program length.
- ⁴ "Completion Rate" is the number of Graduates divided by the Number of Students Available for Graduation.
- ⁵ "150% Graduates" is the number of students who completed within 101-150% of the program length.
- ⁶ "150% Completion Rate" is the number of students who completed the program in the reported calendar year within 101-150% of the published program length divided by the Number of Students Available for Graduation in the published program length period.
- ⁷ "Graduates available for employment" means the number of graduates minus the number of graduates unavailable for employment. 'Graduates unavailable for employment" means the graduates who, after graduation, die, become incarcerated, are called to active military duty, are international students that leave the United States or do not have a visa allowing employment in the United States, or are continuing their education in an accredited or bureau-approved postsecondary institution.
- ⁸ "Graduates employed in the field" means graduates who are gainfully employed in a single position for which the institution represents the program prepares its graduates within six months after a student completes the applicable educational program. For occupations for which the state requires passing an examination, the period of employment must begin within six months of the announcement of the examination results for the first examination available after a student completes an applicable educational program.
- ⁹ "Placement Rate Employed in the Field" is calculated by dividing the number of graduates gainfully employed in the field by the number of graduates available for employment.
- ¹⁰ Number of Students Taking Exam is the number of students who completed the program within 150% of the published program length and who took the exam in the reported calendar year for the first time.
- ¹¹ Exam Date is the date for the first available exam after the students completed the program.
- ¹² Passage rate is calculated by dividing the number of students who passed the exam by the number of graduates who took the reported licensing exam.
- ¹³ Number Who Passed First Exam Taken is the number of students who took and passed the licensing exam in the reported calendar year on the first attempt.

