

SCHOOL PERFORMANCE FACT SHEET CALENDAR YEARS 2016 & 2017

FINANCIAL RECORDS PROCESSING - 24 WEEKS

On-Time Completion Rates (Graduation Rates)

Includes data for the two calendar years prior to reporting.

Calendar Year	Number of Students Who Began the Program	Students Available for Graduation	Number of On- Time Graduates	On-Time Completion Rate
2016	11	11	6	55%
2017	5	5	4	80%

Student's Initials: _____ Date: _____

Initial only after you have had sufficient time to read and understand the information.

Students Completing Within 150% of the Published Program Length

Calendar Year	Number of Students Who Began the Program	Students Available for Graduation	150% Graduates	150% Completion Rate
2016	11	11	8	73%
2017	5	5	4	80%

Student's Initials: _____ Date: _____



Job Placement Rates (includes data for the two calendar years prior to reporting)

Calendar Year	Number of Students Who Began the Program	Number of Graduates	Graduates Available for Employment	Graduates Employed in the Field	Placement Rate % Employed in the Field
2016	*	*	*	*	*
2017	5	4	4	3	75%

*"Because of the change in the Bureau's reporting regulations, which became Effective on July 14, 2016, this institution was not required to collect the data for its 2016 and prior graduates"

To obtain a list of employment positions determined to be within the field for which a student received education and training for the calculation of job placement rates, please refer to the California Employement Development Development website at: http://www.labormarketinfo.edd.ca.gov/occguides/Search.aspx

Gainfully Employed Categories (includes data for the two calendar years prior to reporting)

Part-Time vs. Full-Time Employment

Calendar	Graduate Employed	Graduates Employed in the	Total Graduates
Year	in the Field 20-29	Field at Least 30 Hours Per	Employed in the Field
	Hours Per Week	Week	
2016	*	*	*
2017	0	3	3

*"Because of the change in the Bureau's reporting regulations, which became Effective on July 14, 2016, this institution was not required to collect the data for its 2016 and prior graduates"



Single Position vs. Concurrent Aggregated Position

Calendar Year	Graduate Employed in the Field 20-29 Hours Per Week	Graduates Employed in the Field at Least 30 Hours Per Week	Total Graduates Employed in the Field
2016	*	*	*
2017	-	3	3

*"Because of the change in the Bureau's reporting regulations, which became Effective on July 14, 2016, this institution was not required to collect the data for its 2016 and prior graduates"

Self-Employed / Freelance Positions

Calendar	Graduates Employed who are Self	Total Graduates Employed in the
Year	Employed or Working Freelance	Field
2016	*	*
2017	0	3

*"Because of the change in the Bureau's reporting regulations, which became Effective on July 14, 2016, this institution was not required to collect the data for its 2016 and prior graduates"

Institutional Employment

Calendar Year	Graduates Employed in the Field who are Employed by the Institution, an Employer Owned by the Institution, or an Epmployer who Shares Ownership with the Institution	Total Graduates Employed in the Field
2016	*	*
2017	1	3

*"Because of the change in the Bureau's reporting regulations, which became Effective on July 14, 2016, this institution was not required to collect the data for its 2016 and prior graduates"

Student's Initials: _____ Date: _____



License Examination Passage Rates (includes data for the two calendar years prior to reporting) Graduates from the <u>Financial Records Processing</u> program do not need to pass a state licensing ovamination in order to work in the field

Calendar Year	Number of Graduates in Caldendar Year	Number of Graduates Taking Exam	Number Who Passed First Available Exam	Number Who Failed First Available Exam	Passage Rate
2016	N/A	N/A	N/A	N/A	N/A
2017	N/A	N/A	N/A	N/A	N/A

Student's Initials: _____ Date: _____

Initial only after you have had sufficient time to read and understand the information.

Salary and Wage Information (includes data for the two calendar years prior to reporting)

	Calendar	Graduates	Graduates	\$20,001	\$35,001	\$40,001	\$45,001	No Salary
	Year	Available for	Employed					Information
		Employment	in Field	\$25,000	\$40,000	\$45,000	\$50,000	Reported
	2018	*	*	*	*	*	*	*
ĺ	2017	4	3	-	-	-	-	\checkmark

*"Because of the change in the Bureau's reporting regulations, which became Effective on July 14, 2016, this institution was not required to collect the data for its 2016 and prior graduates"

Student's Initials: _____ Date: _____

Initial only after you have had sufficient time to read and understand the information.

Cost of Educational Program

Total charges for the program for students completing on-time in 2017: \$10,190.00. Additional charges may be incurred if the program is not completed on-time.

Student's Initials: _____ Date: _____



Federal Student Loan Debt

Most recent three	The percentage of	The average amount of	The percentage of
year cohort default	enrolled students in	federal student loan	graduates in 2017
rate, as reported by	2017 receiving federal	debt of 2017 graduates	with federal student
the United State	student loans to pay	who took out federal	loans as calculated
Department of	for this program.	student loans at this	by the institution.
Education. ¹		institution.	
4	40%	\$ 6,208.00	25%

¹The percentage of students who defaulted on their federal student loans is called the Cohort Default Rate (CDR). It shows the percentage of this school's students who were more than 270 days (9 months) behind on their federal student loans within three years of when the first payment was due. This is the most recent CDR reported by the U.S. Department of Education.

Student's Initials: _____ Date: _____

Initial only after you have had sufficient time to read and understand the information.

This fact sheet is filed with the Bureau for Private Postsecondary Education. Regardless of any information you may have relating to completion rates, placement rates, starting salaries, or license exam passage rates, this fact sheet contains the information as calculated pursuant to state law.

Any questions a student may have regarding this fact sheet that have not been satisfactorily answered by the institution may be directed to the Bureau for Private Postsecondary Education at 2535 Capitol Oaks Drive, Suite 400, Sacramento, CA 95833, www.bppe.ca.gov, toll-free telephone number (888) 370-7589 or by fax (916) 263-1897.

Student Name - Print

Student Signature

Date

School Official

Date



Definitions

- "Number of Students Who Began the Program" means the number of students who began a program who were scheduled to complete the program within 100% of the published program length within the reporting calendar year and excludes all students who cancelled during the cancellation period.
- "Students Available for Graduation" is the number of students who began the program minus the number of students who have died, been incarcerated, or been called to active military duty.
- "Number of On-time Graduates" is the number of students who completed the program within 100% of the published program length within the reporting calendar year.
- "On-time Completion Rate" is the number of on-time graduates divided by the number of students available for graduation.
- "150% Graduates" is the number of students who completed the program within 150% of the program length (includes on-time graduates).
- "150% Completion Rate" is the number of students who completed the program in the reported calendar year within 150% of the published program length, including on-time graduates, divided by the number of students available for graduation.
- "Graduates Available for Employment" means the number of graduates minus the number of graduates unavailable for employment.
- "Graduates Unavailable for Employment" means the graduates who, after graduation, die, become incarcerated, are called to active military duty, are international students that leave the United States or do not have a visa allowing employment in the United States, or are continuing their education in an accredited or bureau-approved postsecondary institution.
- "Graduates Employed in the Field" means graduates who beginning within six months after a student completes the applicable educational program are gainfully employed, whose employment has been reported, and for whom the institution has documented verification of employment. For occupations for which the state requires passing an examination, the six months period begins after the announcement of the examination results for the first examination available after a student completes an applicable educational program.
- "Placement Rate Employed in the Field" is calculated by dividing the number of graduates gainfully employed in the field by the number of graduates available for employment.
- "Number of Graduates Taking Exam" is the number of graduates who took the first available exam in the reported calendar year.
- "First Available Exam Date" is the date for the first available exam after a student completed a program.
- "Passage Rate" is calculated by dividing the number of graduates who passed the exam by the number of graduates who took the reported licensing exam.
- "Number Who Passed First Available Exam" is the number of graduates who took and passed the first available licensing exam after completing the program.
- "Salary" is as reported by graduate or graduate's employer.
- "No Salary Information Reported" is the number of graduates for whom, after making reasonable attempts, the school was not able to obtain salary information.



STUDENT'S RIGHT TO CANCEL

- Cancellation may occur when the student provides a written notice of cancellation at the following address: PREMIERE CAREER COLLEGE 12901 Ramona Blvd., Irwindale, CA 91706. This can be done by mail or by hand delivery.
- 3. The written notice of cancellation, if sent by mail, is effective when deposited in the mail properly addressed with proper postage.
- 4. The written notice of cancellation need not take any particular form and, however expressed, it is effective if it shows that the student no longer wishes to be bound by the Enrollment Agreement.
- 5. If the Enrollment Agreement is cancelled, the School will refund the student any money paid, less \$75.00 nonrefundable registration within 45 days after the notice of cancellation is received.



SCHOOL PERFORMANCE FACT SHEET CALENDAR YEARS 2016 & 2017

GENERAL OFFICE ASSISTANT/BUSINESS COMPUTER APPLICATION – 24 WEEKS

On-Time Completion Rates (Graduation Rates)

Includes data for the two calendar years prior to reporting.							
Calendar	Number of Students Students Number of On- On-Time						
Year	Who Began the	Available for	Time	Completion Rate			
	Program Graduation						
	Program	Graduation	Graduates				
2016	Program 9	Graduation 9	Graduates 8	89%			

Student's Initials: _____ Date: _____

Initial only after you have had sufficient time to read and understand the information.

Students Completing Within 150% of the Published Program Length

Calendar Year	Number of Students Who Began the Program	Students Available for Graduation	150% Graduates	150% Completion Rate
2016	9	9	9	100%
2017	13	13	10	77%

Student's Initials: _____ Date: _____



Job Placement Rates (includes data for the two calendar years prior to reporting)

Calendar Year	Number of Students Who Began the Program	Number of Graduates	Graduates Available for Employment	Graduates Employed in the Field	Placement Rate % Employed in the Field
2016	*	*	*	*	*
2017	13	9	5	4	80%

*"Because of the change in the Bureau's reporting regulations, which became Effective on July 14, 2016, this institution was not required to collect the data for its 2016 and prior graduates"

To obtain a list of employment positions determined to be within the field for which a student received education and training for the calculation of job placement rates, please refer to the California Employement Development Dpeatrment website at: http://www.labormarketinfo.edd.ca.gov/occguides/Search.aspx

Gainfully Employed Categories (includes data for the two calendar years prior to reporting)

Calendar Year	Graduate Employed in the Field 20-29 Hours Per Week	Graduates Employed in the Field at Least 30 Hours Per Week	Total Graduates Employed in the Field
2016	*	*	*
2017	0	4	4

Part-Time vs. Full-Time Employment

*"Because of the change in the Bureau's reporting regulations, which became Effective on July 14, 2016, this institution was not required to collect the data for its 2016 and prior graduates"



Single Position vs. Concurrent Aggregated Position

Calendar Year	Graduate Employed in the Field 20-29 Hours Per Week	Graduates Employed in the Field at Least 30 Hours Per Week	Total Graduates Employed in the Field
2016	*	*	*
2017	0	4	4

*"Because of the change in the Bureau's reporting regulations, which became Effective on July 14, 2016, this institution was not required to collect the data for its 2016 and prior graduates"

Self-Employed / Freelance Positions

Calendar	Graduates Employed who are Self	Total Graduates Employed in the
Year	Employed or Working Freelance	Field
2016	*	*
2017	0	4

*"Because of the change in the Bureau's reporting regulations, which became Effective on July 14, 2016, this institution was not required to collect the data for its 2016 and prior graduates"

Institutional Employment

Calendar Year	Graduates Employed in the Field who are Employed by the Institution, an Employer Owned by the Institution, or an Epmployer who Shares Ownership with the Institution	Total Graduates Employed in the Field
2016	*	*
2017	2	4

*"Because of the change in the Bureau's reporting regulations, which became Effective on July 14, 2016, this institution was not required to collect the data for its 2016 and prior graduates"

Student's Initials: _____ Date: _____



License Examination Passage Rates (includes data for the two calendar years prior to reporting) Graduates from the General Office Assistant/Business Computer Applications program do not need

Calendar	Number of	Number of	on in order to work Number Who	Number Who	Passage
Year	Graduates in Caldendar Year	Graduates Taking Exam	Passed First Available	Failed First Available	Rate
		, in the second s	Exam	Exam	
2016	N/A	N/A	N/A	N/A	N/A
2017	N/A	N/A	N/A	N/A	N/A

Student's Initials: _____ Date: _____

Initial only after you have had sufficient time to read and understand the information.

Salary and Wage Information (includes data for the two calendar years prior to reporting)

Calendar	Graduates	Graduates	\$20,001	\$35,001	\$40,001	\$45,001	No Salary
Year	Available for	Employed					Information
	Employment	in Field	\$25,000	\$40,000	\$45,000	\$50,000	Reported
2016	*	*	*	*	*	*	*
2017	5	4	0	0	0	0	\checkmark

*"Because of the change in the Bureau's reporting regulations, which became Effective on July 14, 2016, this institution was not required to collect the data for its 2016 and prior graduates"

Student's Initials: _____ Date: _____

Initial only after you have had sufficient time to read and understand the information.

Cost of Educational Program

Total charges for the program for students completing on-time in 2017: \$9,740.00. Additional charges may be incurred if the program is not completed on-time.

Student's Initials:	Date:
Initial only after you have ha	ad sufficient time to read and understand the information.



Federal Student Loan Debt

Most recent three year cohort default rate, as reported by the United State Department of	The percentage of enrolled students in 2017 receiving federal student loans to pay for this program.	The average amount of federal student loan debt of 2017 graduates who took out federal student loans at this	The percentage of graduates in 2017 with federal student loans as calculated by the institution.
Education. ¹		institution.	
4	25%	\$ 5,823.00	13%

¹The percentage of students who defaulted on their federal student loans is called the Cohort Default Rate (CDR). It shows the percentage of this school's students who were more than 270 days (9 months) behind on their federal student loans within three years of when the first payment was due. This is the most recent CDR reported by the U.S. Department of Education.

Student's Initials: _____ Date: _____

Initial only after you have had sufficient time to read and understand the information.

This fact sheet is filed with the Bureau for Private Postsecondary Education. Regardless of any information you may have relating to completion rates, placement rates, starting salaries, or license exam passage rates, this fact sheet contains the information as calculated pursuant to state law.

Any questions a student may have regarding this fact sheet that have not been satisfactorily answered by the institution may be directed to the Bureau for Private Postsecondary Education at 2535 Capitol Oaks Drive, Suite 400, Sacramento, CA 95833, www.bppe.ca.gov, toll-free telephone number (888) 370-7589 or by fax (916) 263-1897.

Student Name - Print

Student Signature

Date

School Official

Date



Definitions

- "Number of Students Who Began the Program" means the number of students who began a program who were scheduled to complete the program within 100% of the published program length within the reporting calendar year and excludes all students who cancelled during the cancellation period.
- "Students Available for Graduation" is the number of students who began the program minus the number of students who have died, been incarcerated, or been called to active military duty.
- "Number of On-time Graduates" is the number of students who completed the program within 100% of the published program length within the reporting calendar year.
- "On-time Completion Rate" is the number of on-time graduates divided by the number of students available for graduation.
- "150% Graduates" is the number of students who completed the program within 150% of the program length (includes on-time graduates).
- "150% Completion Rate" is the number of students who completed the program in the reported calendar year within 150% of the published program length, including on-time graduates, divided by the number of students available for graduation.
- "Graduates Available for Employment" means the number of graduates minus the number of graduates unavailable for employment.
- "Graduates Unavailable for Employment" means the graduates who, after graduation, die, become incarcerated, are called to active military duty, are international students that leave the United States or do not have a visa allowing employment in the United States, or are continuing their education in an accredited or bureau-approved postsecondary institution.
- "Graduates Employed in the Field" means graduates who beginning within six months after a student completes the applicable educational program are gainfully employed, whose employment has been reported, and for whom the institution has documented verification of employment. For occupations for which the state requires passing an examination, the six months period begins after the announcement of the examination results for the first examination available after a student completes an applicable educational program.
- "Placement Rate Employed in the Field" is calculated by dividing the number of graduates gainfully employed in the field by the number of graduates available for employment.
- "Number of Graduates Taking Exam" is the number of graduates who took the first available exam in the reported calendar year.
- "First Available Exam Date" is the date for the first available exam after a student completed a program.
- "Passage Rate" is calculated by dividing the number of graduates who passed the exam by the number of graduates who took the reported licensing exam.
- "Number Who Passed First Available Exam" is the number of graduates who took and passed the first available licensing exam after completing the program.
- "Salary" is as reported by graduate or graduate's employer.
- "No Salary Information Reported" is the number of graduates for whom, after making reasonable attempts, the school was not able to obtain salary information.



STUDENT'S RIGHT TO CANCEL

- Cancellation may occur when the student provides a written notice of cancellation at the following address: PREMIERE CAREER COLLEGE 12901 Ramona Blvd., Irwindale, CA 91706. This can be done by mail or by hand delivery.
- 3. The written notice of cancellation, if sent by mail, is effective when deposited in the mail properly addressed with proper postage.
- 4. The written notice of cancellation need not take any particular form and, however expressed, it is effective if it shows that the student no longer wishes to be bound by the Enrollment Agreement.
- 5. If the Enrollment Agreement is cancelled, the School will refund the student any money paid, less \$75.00 nonrefundable registration within 45 days after the notice of cancellation is received.



2017

PREMIERE CAREER COLLEGE 12901 RAMONA BLVD IRWINDALE, CA 91706 PHONE: (626) 814-2080 |FAX: (626) 814-3242 www.premierecollege.edu

48

63%

SCHOOL PERFORMANCE FACT SHEET CALENDAR YEARS 2016 & 2017

HOSPITAL CENTRAL SERVICE TECHNICIAN - 30 WEEKS

On-Time Completion Rates (Graduation Rates)

Includes data for the two calendar years prior to reporting. Number of Students Calendar Students Number of On-**On-Time** Available for Who Began the Year Time **Completion Rate** Program Graduation Graduates 2016 69 62% 69 43

76

Student's Initials: _____ Date: _____

76

Initial only after you have had sufficient time to read and understand the information.

Students Completing Within 150% of the Published Program Length

Calendar Year	Number of Students Who Began the Program	Students Available for Graduation	150% Graduates	150% Completion Rate
2016	69	69	52	75%
2017	76	76	55	72%

Student's Initials: _____ Date: _____



Job Placement Rates (includes data for the two calendar years prior to reporting)

Calendar Year	Number of Students Who Began the Program	Number of Graduates	Graduates Available for Employment	Graduates Employed in the Field	Placement Rate % Employed in the Field
2016	*	*	*	*	*
2017	76	55	55	38	69%

*"Because of the change in the Bureau's reporting regulations, which became Effective on July 14, 2016, this institution was not required to collect the data for its 2016 and prior graduates"

Gainfully Employed Categories (includes data for the two calendar years prior to reporting)

Part-Time vs. Full-Time Employment

Calendar Year	Graduate Employed in the Field 20-29 Hours Per Week	Graduates Employed in the Field at Least 30 Hours Per Week	Total Graduates Employed in the Field
2016	*	*	*
2017	0	38	38

*"Because of the change in the Bureau's reporting regulations, which became Effective on July 14, 2016, this institution was not required to collect the data for its 2016 and prior

graduates"

Single Position vs. Concurrent Aggregated Position

Calendar	Graduate Employed	Graduates Employed in the	Total Graduates
Year	in the Field 20-29	Field at Least 30 Hours Per	Employed in the Field
	Hours Per Week	Week	
2016	*	*	*
2017	0	38	38

*"Because of the change in the Bureau's reporting regulations, which became Effective on July 14, 2016, this institution was not required to collect the data for its 2016 and prior graduates"



Self-Employed / Freelance Positions

Calendar Year	Graduates Employed who are Self Employed or Working Freelance	Total Graduates Employed in the Field
2016	*	*
2017	0	38

*"Because of the change in the Bureau's reporting regulations, which became Effective on July 14, 2016, this institution was not required to collect the data for its 2016 and prior

graduates"

Institutional Employment

Calendar Year	Graduates Employed in the Field who are Employed by the Institution, an Employer Owned by the Institution, or an Epmployer who Shares Ownership with the Institution	Total Graduates Employed in the Field
2016	*	*
2017	0	38

*"Because of the change in the Bureau's reporting regulations, which became Effective on July 14, 2016, this institution was not required to collect the data for its 2016 and prior graduates"

Student's Initials: _____ Date: _____



License Examination Passage Rates (includes data for the two calendar years prior to reporting) Graduates from the <u>Hospital Central Service Technician</u> program do not need to pass a state licensing examination in order to work in the field

Calendar Year	Number of Graduates in Caldendar Year	Number of Graduates Taking Exam	Number Who Passed First Available Exam	Number Who Failed First Available Exam	Passage Rate
2016	N/A	N/A	N/A	N/A	N/A
2017	N/A	N/A	N/A	N/A	N/A

Student's Initials: _____ Date: _____

Initial only after you have had sufficient time to read and understand the information.

Salary and Wage Information (includes data for the two calendar years prior to reporting)

Calendar	Graduates	Graduates	\$20,001	\$35,001	\$40,001	\$45,001	No Salary
Year	Available for	Employed					Information
	Employment	in Field	\$25,000	\$40,000	\$45,000	\$50,000	Reported
2016	*	*	*	*	*	*	*
2017	55	38	0	0	0	0	\checkmark

*"Because of the change in the Bureau's reporting regulations, which became Effective on July 14, 2016, this institution was not required to collect the data for its 2016 and prior graduates"

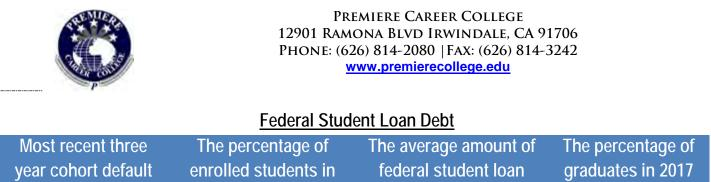
Student's Initials: _____ Date: _____

Initial only after you have had sufficient time to read and understand the information.

Cost of Educational Program

Total charges for the program for students completing on-time in 2017: \$11,555.00. Additional charges may be incurred if the program is not completed on-time.

Student's Initials: _____ Date: _____



year cohort default	enrolled students in	federal student loan	graduates in 2017
rate, as reported by	2017 receiving federal	debt of 2017 graduates	with federal student
the United State	student loans to pay	who took out federal	loans as calculated
Department of	for this program.	student loans at this	by the institution.
Education. ¹		institution.	
4	95%	\$ 6,349.00	93%

¹The percentage of students who defaulted on their federal student loans is called the Cohort Default Rate (CDR). It shows the percentage of this school's students who were more than 270 days (9 months) behind on their federal student loans within three years of when the first payment was due. This is the most recent CDR reported by the U.S. Department of Education.

Student's Initials: _____ Date: _____

Initial only after you have had sufficient time to read and understand the information.

This fact sheet is filed with the Bureau for Private Postsecondary Education. Regardless of any information you may have relating to completion rates, placement rates, starting salaries, or license exam passage rates, this fact sheet contains the information as calculated pursuant to state law.

Any questions a student may have regarding this fact sheet that have not been satisfactorily answered by the institution may be directed to the Bureau for Private Postsecondary Education at 2535 Capitol Oaks Drive, Suite 400, Sacramento, CA 95833, www.bppe.ca.gov, toll-free telephone number (888) 370-7589 or by fax (916) 263-1897.

Student Name - Print

Student Signature

Date

School Official

Date



Definitions

- "Number of Students Who Began the Program" means the number of students who began a program who were scheduled to complete the program within 100% of the published program length within the reporting calendar year and excludes all students who cancelled during the cancellation period.
- "Students Available for Graduation" is the number of students who began the program minus the number of students who have died, been incarcerated, or been called to active military duty.
- "Number of On-time Graduates" is the number of students who completed the program within 100% of the published program length within the reporting calendar year.
- "On-time Completion Rate" is the number of on-time graduates divided by the number of students available for graduation.
- "150% Graduates" is the number of students who completed the program within 150% of the program length (includes on-time graduates).
- "150% Completion Rate" is the number of students who completed the program in the reported calendar year within 150% of the published program length, including on-time graduates, divided by the number of students available for graduation.
- "Graduates Available for Employment" means the number of graduates minus the number of graduates unavailable for employment.
- "Graduates Unavailable for Employment" means the graduates who, after graduation, die, become incarcerated, are called to active military duty, are international students that leave the United States or do not have a visa allowing employment in the United States, or are continuing their education in an accredited or bureau-approved postsecondary institution.
- "Graduates Employed in the Field" means graduates who beginning within six months after a student completes the
 applicable educational program are gainfully employed, whose employment has been reported, and for whom the
 institution has documented verification of employment. For occupations for which the state requires passing an
 examination, the six months period begins after the announcement of the examination results for the first examination
 available after a student completes an applicable educational program.
- "Placement Rate Employed in the Field" is calculated by dividing the number of graduates gainfully employed in the field by the number of graduates available for employment.
- "Number of Graduates Taking Exam" is the number of graduates who took the first available exam in the reported calendar year.
- "First Available Exam Date" is the date for the first available exam after a student completed a program.
- "Passage Rate" is calculated by dividing the number of graduates who passed the exam by the number of graduates who took the reported licensing exam.
- "Number Who Passed First Available Exam" is the number of graduates who took and passed the first available licensing exam after completing the program.
- "Salary" is as reported by graduate or graduate's employer.
- "No Salary Information Reported" is the number of graduates for whom, after making reasonable attempts, the school was not able to obtain salary information.



STUDENT'S RIGHT TO CANCEL

- Cancellation may occur when the student provides a written notice of cancellation at the following address: PREMIERE CAREER COLLEGE 12901 Ramona Blvd., Irwindale, CA 91706. This can be done by mail or by hand delivery.
- 3. The written notice of cancellation, if sent by mail, is effective when deposited in the mail properly addressed with proper postage.
- 4. The written notice of cancellation need not take any particular form and, however expressed, it is effective if it shows that the student no longer wishes to be bound by the Enrollment Agreement.
- 5. If the Enrollment Agreement is cancelled, the School will refund the student any money paid, less \$75.00 nonrefundable registration within 45 days after the notice of cancellation is received.



SCHOOL PERFORMANCE FACT SHEET CALENDAR YEARS 2016 & 2017

MEDICAL ASSISTANT FRONT OFFICE - 28 WEEKS

On-Time Completion Rates (Graduation Rates)

Includes data for the two calendar years prior to reporting.

Calendar	Number of Students	Students	Number of On-	On-Time
Year	Who Began the	Available for	Time	Completion Rate
	Program	Graduation	Graduates	
2016	2	2	1	50%
2017	2	2	2	100%

Student's Initials: _____ Date: _____

Initial only after you have had sufficient time to read and understand the information.

Students Completing Within 150% of the Published Program Length

Calendar Year	Number of Students Who Began the Program	Students Available for Graduation	150% Graduates	150% Completion Rate
2016	2	2	1	50%
2017	2	2	2	100%

Student's Initials: _____ Date: _____



Job Placement Rates (includes data for the two calendar years prior to reporting)

Calendar Year	Number of Students Who Began the Program	Number of Graduates	Graduates Available for Employment	Graduates Employed in the Field	Placement Rate % Employed in the Field
2017	2	2	2	2	100%

*"Because of the change in the Bureau's reporting regulations, which became Effective on July 14, 2016, this institution was not required to collect the data for its 2016 and prior graduates"

To obtain a list of employment positions determined to be within the field for which a student received education and training for the calculation of job placement rates, please refer to the California Employement Development Dpeatrment website at: http://www.labormarketinfo.edd.ca.gov/occguides/Search.aspx

Student's Initials: _____ Date: _____

Initial only after you have had sufficient time to read and understand the information.

Gainfully Employed Categories (includes data for the two calendar years prior to reporting)

Part-Time vs. Full-Time Employment

Calendar	Graduate Employed	Graduates Employed in the	Total Graduates
Year	in the Field 20-29 Hours Per Week	Field at Least 30 Hours Per Week	Employed in the Field
2016	*	*	*
2017	-	2	2

*"Because of the change in the Bureau's reporting regulations, which became Effective on July 14, 2016, this institution was not required to collect the data for its 2016 and prior graduates"



Single Position vs. Concurrent Aggregated Position

Calendar Year	Graduate Employed in the Field 20-29 Hours Per Week	Graduates Employed in the Field at Least 30 Hours Per Week	Total Graduates Employed in the Field
2016	*	*	*
2017	0	2	2

*"Because of the change in the Bureau's reporting regulations, which became Effective on July 14, 2016, this institution was not required to collect the data for its 2016 and prior graduates"

Self-Employed / Freelance Positions

Calendar	Graduates Employed who are Self	Total Graduates Employed in the
Year	Employed or Working Freelance	Field
2016	*	*
2017	0	2

*"Because of the change in the Bureau's reporting regulations, which became Effective on July 14, 2016, this institution was not required to collect the data for its 2016 and prior graduates"

Institutional Employment

Calendar Year	Graduates Employed in the Field who are Employed by the Institution, an Employer Owned by the Institution, or an Epmployer who Shares Ownership with the Institution	Total Graduates Employed in the Field
2016	*	*
2017	0	2

*"Because of the change in the Bureau's reporting regulations, which became Effective on July 14, 2016, this institution was not required to collect the data for its 2016 and prior graduates"

Student's Initials: _____ Date: _____



License Examination Passage Rates (includes data for the two calendar years prior to reporting) Graduates from the Medical Assistant Front Office program do not need to pass a state licensing

Graduates from the <u>Medical Assistant Front Office</u> program do not need to pass a state licensing examination in order to work in the field.

Calendar	Number of	Number of	Number Who	Number Who	Passage
Year	Graduates in	Graduates	Passed First	Failed First	Rate
	Caldendar Year	Taking Exam	Available	Available	
			Exam	Exam	
2016	N/A	N/A	Exam N/A	Exam N/A	N/A

Student's Initials: _____ Date: _____

Initial only after you have had sufficient time to read and understand the information.

Salary and Wage Information (includes data for the two calendar years prior to reporting)

Calendar	Graduates	Graduates	\$20,001	\$35,001	\$40,001	\$45,001	No Salary
Year	Available for	Employed					Information
	Employment	in Field	\$25,000	\$40,000	\$45,000	\$50,000	Reported
2016	*	*	*	*	*	*	*
2017	2	2					1

*"Because of the change in the Bureau's reporting regulations, which became Effective on July 14, 2016, this institution was not required to collect the data for its 2016 and prior graduates"

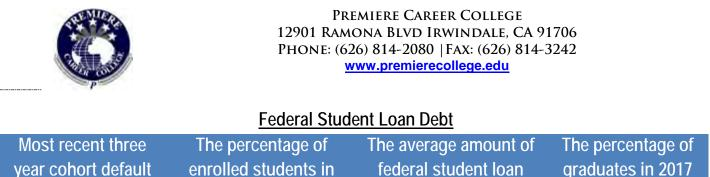
Student's Initials: _____ Date: _____

Initial only after you have had sufficient time to read and understand the information.

Cost of Educational Program

Total charges for the program for students completing on-time in 2017: \$13,345.00. Additional charges may be incurred if the program is not completed on-time.

Student's Initials: _____ Date: _____



ycar conort actault			graduates in zorr
rate, as reported by	2017 receiving federal	debt of 2017 graduates	with federal student
the United State	student loans to pay	who took out federal	loans as calculated
Department of	for this program.	student loans at this	by the institution.
Education. ¹		institution.	
4	50%	\$ 6,729.00	50%
171			

¹The percentage of students who defaulted on their federal student loans is called the Cohort Default Rate (CDR). It shows the percentage of this school's students who were more than 270 days (9 months) behind on their federal student loans within three years of when the first payment was due. This is the most recent CDR reported by the U.S. Department of Education.

Student's Initials: _____ Date: _____

Initial only after you have had sufficient time to read and understand the information.

This fact sheet is filed with the Bureau for Private Postsecondary Education. Regardless of any information you may have relating to completion rates, placement rates, starting salaries, or license exam passage rates, this fact sheet contains the information as calculated pursuant to state law.

Any questions a student may have regarding this fact sheet that have not been satisfactorily answered by the institution may be directed to the Bureau for Private Postsecondary Education at 2535 Capitol Oaks Drive, Suite 400, Sacramento, CA 95833, www.bppe.ca.gov, toll-free telephone number (888) 370-7589 or by fax (916) 263-1897.

Student Name - Print

Student Signature

Date

School Official

Date



Definitions

- "Number of Students Who Began the Program" means the number of students who began a program who were scheduled to complete the program within 100% of the published program length within the reporting calendar year and excludes all students who cancelled during the cancellation period.
- "Students Available for Graduation" is the number of students who began the program minus the number of students who have died, been incarcerated, or been called to active military duty.
- "Number of On-time Graduates" is the number of students who completed the program within 100% of the published program length within the reporting calendar year.
- "On-time Completion Rate" is the number of on-time graduates divided by the number of students available for graduation.
- "150% Graduates" is the number of students who completed the program within 150% of the program length (includes on-time graduates).
- "150% Completion Rate" is the number of students who completed the program in the reported calendar year within 150% of the published program length, including on-time graduates, divided by the number of students available for graduation.
- "Graduates Available for Employment" means the number of graduates minus the number of graduates unavailable for employment.
- "Graduates Unavailable for Employment" means the graduates who, after graduation, die, become incarcerated, are called to active military duty, are international students that leave the United States or do not have a visa allowing employment in the United States, or are continuing their education in an accredited or bureau-approved postsecondary institution.
- "Graduates Employed in the Field" means graduates who beginning within six months after a student completes the
 applicable educational program are gainfully employed, whose employment has been reported, and for whom the
 institution has documented verification of employment. For occupations for which the state requires passing an
 examination, the six months period begins after the announcement of the examination results for the first examination
 available after a student completes an applicable educational program.
- "Placement Rate Employed in the Field" is calculated by dividing the number of graduates gainfully employed in the field by the number of graduates available for employment.
- "Number of Graduates Taking Exam" is the number of graduates who took the first available exam in the reported calendar year.
- "First Available Exam Date" is the date for the first available exam after a student completed a program.
- "Passage Rate" is calculated by dividing the number of graduates who passed the exam by the number of graduates who took the reported licensing exam.
- "Number Who Passed First Available Exam" is the number of graduates who took and passed the first available licensing exam after completing the program.
- "Salary" is as reported by graduate or graduate's employer.
- "No Salary Information Reported" is the number of graduates for whom, after making reasonable attempts, the school was not able to obtain salary information.



STUDENT'S RIGHT TO CANCEL

- Cancellation may occur when the student provides a written notice of cancellation at the following address: PREMIERE CAREER COLLEGE 12901 Ramona Blvd., Irwindale, CA 91706. This can be done by mail or by hand delivery.
- 3. The written notice of cancellation, if sent by mail, is effective when deposited in the mail properly addressed with proper postage.
- 4. The written notice of cancellation need not take any particular form and, however expressed, it is effective if it shows that the student no longer wishes to be bound by the Enrollment Agreement.
- 5. If the Enrollment Agreement is cancelled, the School will refund the student any money paid, less \$75.00 nonrefundable registration within 45 days after the notice of cancellation is received.



SCHOOL PERFORMANCE FACT SHEET CALENDAR YEARS 2016 & 2017

MEDICAL ASSISTANT FRONT AND BACK OFFICE - 34 WEEKS

On-Time Completion Rates (Graduation Rates)

	Includes data for	the two calendar ye	ears prior to reporti	ng.
Calendar	Number of Students	Students	Number of On-	On-Time
Year	Who Began the	Available for	Time	Completion Rate
	D		Current and a second	
	Program	Graduation	Graduates	
2016	Program 29	Graduation 29	Graduates 24	83%

Student's Initials: _____ Date: _____

Initial only after you have had sufficient time to read and understand the information.

Students Completing Within 150% of the Published Program Length

Calendar	Number of Students	Students	150%	150%
Year	Who Began the	Available for	Graduates	Completion Rate
	Program	Graduation		
2016	29	29	26	90%
2017	41	41	35	85%

Student's Initials: _____ Date: _____



Job Placement Rates (includes data for the two calendar years prior to reporting)

Calendar Year	Number of Students Who Began the Program	Number of Graduates	Graduates Available for Employment	Graduates Employed in the Field	Placement Rate % Employed in the Field
2016	*	*	*	*	*
2017	41	35	35	31	89%

*"Because of the change in the Bureau's reporting regulations, which became Effective on July 14, 2016, this institution was not required to collect the data for its 2016 and prior graduates"

Gainfully Employed Categories (includes data for the two calendar years prior to reporting)

Part-Time vs. Full-Time Employment

Calendar Year	Graduate Employed in the Field 20-29 Hours Per Week	Graduates Employed in the Field at Least 30 Hours Per Week	Total Graduates Employed in the Field
2016	*	*	*
2017	0	31	31

*"Because of the change in the Bureau's reporting regulations, which became Effective on July 14, 2016, this institution was not required to collect the data for its 2016 and prior

graduates"

Single Position vs. Concurrent Aggregated Position

Calendar Year	Graduate Employed in the Field 20-29 Hours Per Week	Graduates Employed in the Field at Least 30 Hours Per Week	Total Graduates Employed in the Field
2016	*	*	*
2017	31	0	31

*"Because of the change in the Bureau's reporting regulations, which became Effective on July 14, 2016, this institution was not required to collect the data for its 2016 and prior graduates"

> Published : April 18, 2019 Page 2 of 7



Self-Employed / Freelance Positions

Calendar Year	Graduates Employed who are Self Employed or Working Freelance	Total Graduates Employed in the Field
2016	*	*
2017	0	31

*"Because of the change in the Bureau's reporting regulations, which became Effective on July 14, 2016, this institution was not required to collect the data for its 2016 and prior

graduates"

Institutional Employment

Calendar Year	Graduates Employed in the Field who are Employed by the Institution, an Employer Owned by the Institution, or an Epmployer who Shares Ownership with the Institution	Total Graduates Employed in the Field
2016	*	*
2017	0	31

*"Because of the change in the Bureau's reporting regulations, which became Effective on July 14, 2016, this institution was not required to collect the data for its 2016 and prior graduates"

Student's Initials: _____ Date: _____



License Examination Passage Rates (includes data for the two calendar years prior to reporting) Graduates from the Medical Assistant Front and Back Office program do not need to pass a state

Graduates from the <u>Medical Assistant Front and Back Office</u> program do not need to pass a state licensing examination in order to work in the field.

Calendar	Number of	Number of	Number Who	Number Who	Passage
Year	Graduates in	Graduates	Passed First	Failed First	Rate
	Caldendar Year	Taking Exam	Available	Available	
			_		
			Exam	Exam	
2016	N/A	N/A	Exam N/A	Exam N/A	N/A

Student's Initials: _____ Date: _____

Initial only after you have had sufficient time to read and understand the information.

Salary and Wage Information (includes data for the two calendar years prior to reporting)

Calendar	Graduates	Graduates	\$20,001	\$35,001	\$40,001	\$45,001	No Salary
Year	Available for	Employed					Information
	Employment	in Field	\$25,000	\$40,000	\$45,000	\$50,000	Reported
2106	*	*	*	*	*	*	*
2017	36	31	0	0	0	0	\checkmark

*"Because of the change in the Bureau's reporting regulations, which became Effective on July 14, 2016, this institution was not required to collect the data for its 2016 and prior graduates"

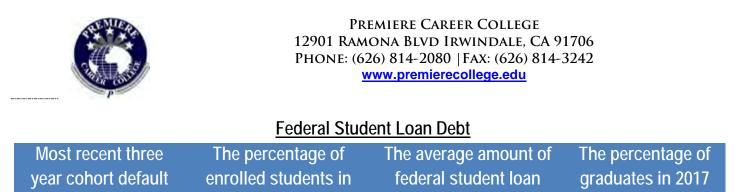
Student's Initials: _____ Date: _____

Initial only after you have had sufficient time to read and understand the information.

Cost of Educational Program

Total charges for the program for students completing on-time in 2017: \$15,395.00. Additional charges may be incurred if the program is not completed on-time.

Student's Initials: _____ Date: _____



rate, as reported by	2017 receiving federal	debt of 2017 graduates	with federal student		
the United State	student loans to pay	who took out federal	loans as calculated		
Department of	for this program.	student loans at this	by the institution.		
Education. ¹		institution.			
4	90%	\$ 7,980.00	89%		
The percentage of students who defaulted on their federal student loans is called the Cohort Default Rate (CDR). It shows					

¹The percentage of students who defaulted on their federal student loans is called the Cohort Default Rate (CDR). It shows the percentage of this school's students who were more than 270 days (9 months) behind on their federal student loans within three years of when the first payment was due. This is the most recent CDR reported by the U.S. Department of Education.

Student's Initials: _____ Date: _____

Initial only after you have had sufficient time to read and understand the information.

This fact sheet is filed with the Bureau for Private Postsecondary Education. Regardless of any information you may have relating to completion rates, placement rates, starting salaries, or license exam passage rates, this fact sheet contains the information as calculated pursuant to state law.

Any questions a student may have regarding this fact sheet that have not been satisfactorily answered by the institution may be directed to the Bureau for Private Postsecondary Education at 2535 Capitol Oaks Drive, Suite 400, Sacramento, CA 95833, www.bppe.ca.gov, toll-free telephone number (888) 370-7589 or by fax (916) 263-1897.

Student Name - Print

Student Signature

Date

School Official

Date



Definitions

- "Number of Students Who Began the Program" means the number of students who began a program who were scheduled to complete the program within 100% of the published program length within the reporting calendar year and excludes all students who cancelled during the cancellation period.
- "Students Available for Graduation" is the number of students who began the program minus the number of students who have died, been incarcerated, or been called to active military duty.
- "Number of On-time Graduates" is the number of students who completed the program within 100% of the published program length within the reporting calendar year.
- "On-time Completion Rate" is the number of on-time graduates divided by the number of students available for graduation.
- "150% Graduates" is the number of students who completed the program within 150% of the program length (includes on-time graduates).
- "150% Completion Rate" is the number of students who completed the program in the reported calendar year within 150% of the published program length, including on-time graduates, divided by the number of students available for graduation.
- "Graduates Available for Employment" means the number of graduates minus the number of graduates unavailable for employment.
- "Graduates Unavailable for Employment" means the graduates who, after graduation, die, become incarcerated, are called to active military duty, are international students that leave the United States or do not have a visa allowing employment in the United States, or are continuing their education in an accredited or bureau-approved postsecondary institution.
- "Graduates Employed in the Field" means graduates who beginning within six months after a student completes the
 applicable educational program are gainfully employed, whose employment has been reported, and for whom the
 institution has documented verification of employment. For occupations for which the state requires passing an
 examination, the six months period begins after the announcement of the examination results for the first examination
 available after a student completes an applicable educational program.
- "Placement Rate Employed in the Field" is calculated by dividing the number of graduates gainfully employed in the field by the number of graduates available for employment.
- "Number of Graduates Taking Exam" is the number of graduates who took the first available exam in the reported calendar year.
- "First Available Exam Date" is the date for the first available exam after a student completed a program.
- "Passage Rate" is calculated by dividing the number of graduates who passed the exam by the number of graduates who took the reported licensing exam.
- "Number Who Passed First Available Exam" is the number of graduates who took and passed the first available licensing exam after completing the program.
- "Salary" is as reported by graduate or graduate's employer.
- "No Salary Information Reported" is the number of graduates for whom, after making reasonable attempts, the school was not able to obtain salary information.



STUDENT'S RIGHT TO CANCEL

- Cancellation may occur when the student provides a written notice of cancellation at the following address: PREMIERE CAREER COLLEGE 12901 Ramona Blvd., Irwindale, CA 91706. This can be done by mail or by hand delivery.
- 3. The written notice of cancellation, if sent by mail, is effective when deposited in the mail properly addressed with proper postage.
- 4. The written notice of cancellation need not take any particular form and, however expressed, it is effective if it shows that the student no longer wishes to be bound by the Enrollment Agreement.
- 5. If the Enrollment Agreement is cancelled, the School will refund the student any money paid, less \$75.00 nonrefundable registration within 45 days after the notice of cancellation is received.



SCHOOL PERFORMANCE FACT SHEET CALENDAR YEARS 2016 & 2017

SURGICAL TECHNICIAN – 54 WEEKS

On-Time Completion Rates (Graduation Rates)

Includes data for the two calendar years prior to reporting.

Calendar Year	Number of Students Who Began the Program	Students Available for Graduation	Number of On- Time Graduates	On-Time Completion Rate
2016	42	42	29	69%
2017	87	87	39	45%

Student's Initials: _____ Date: _____

Initial only after you have had sufficient time to read and understand the information.

Students Completing Within 150% of the Published Program Length

Calendar Year	Number of Students Who Began the Program	Students Available for Graduation	150% Graduates	150% Completion Rate
2016	42	42	37	88%
2017	87	87	62	71%

Student's Initials: _____ Date: _____



Job Placement Rates (includes data for the two calendar years prior to reporting)

Calendar Year	Number of Students Who Began the Program	Number of Graduates	Graduates Available for Employment	Graduates Employed in the Field	Placement Rate % Employed in the Field
2016	*	*	*	*	*
2017	87	62	62	46	74%

*"Because of the change in the Bureau's reporting regulations, which became Effective on July 14, 2016, this institution was not required to collect the data for its 2016 and prior graduates"

Gainfully Employed Categories (includes data for the two calendar years prior to reporting)

Part-Time vs. Full-Time Employment

Calendar Year	Graduate Employed in the Field 20-29 Hours Per Week	Graduates Employed in the Field at Least 30 Hours Per Week	Total Graduates Employed in the Field
2016	*	*	*
2017	0	46	46

*"Because of the change in the Bureau's reporting regulations, which became Effective on July 14, 2016, this institution was not required to collect the data for its 2016 and prior

graduates"



Single Position vs. Concurrent Aggregated Position

Calendar Year	Graduate Employed in the Field 20-29 Hours Per Week	Graduates Employed in the Field at Least 30 Hours Per Week	Total Graduates Employed in the Field
2016	*	*	*
2017	0	46	46

*"Because of the change in the Bureau's reporting regulations, which became Effective on July 14, 2016, this institution was not required to collect the data for its 2016 and prior graduates"

Self-Employed / Freelance Positions

Calendar	Graduates Employed who are Self	Total Graduates Employed in the
Year	Employed or Working Freelance	Field
2016	*	*
2017	0	46

*"Because of the change in the Bureau's reporting regulations, which became Effective on July 14, 2016, this institution was not required to collect the data for its 2016 and prior

graduates"

Institutional Employment

Calendar Year	Graduates Employed in the Field who are Employed by the Institution, an Employer Owned by the Institution, or an Epmployer who Shares Ownership with the Institution	Total Graduates Employed in the Field
2016	*	*
2017	1	46

Student's Initials: _____ Date: _____



License Examination Passage Rates (includes data for the two calendar years prior to reporting)

Graduates from the <u>Surgical Technician</u> program do not need to pass a state licensing examination in order to work in the field.

Calendar Year	Number of Graduates in Caldendar Year	Number of Graduates Taking Exam	Number Who Passed First Available Exam	Number Who Failed First Available Exam	Passage Rate
2016	N/A	N/A	N/A	N/A	N/A
2017	N/A	N/A	N/A	N/A	N/A

Student's Initials: _____ Date: _____

Initial only after you have had sufficient time to read and understand the information.

Salary and Wage Information (includes data for the two calendar years prior to reporting)

Calendar	Graduates	Graduates	\$20,001	\$35,001	\$40,001	\$45,001	No Salary
Year	Available for	Employed					Information
	Employment	in Field	\$25,000	\$40,000	\$45,000	\$50,000	Reported
2016	*	*	*	*	*	*	*
2017	62	46	0	0	0	0	\checkmark

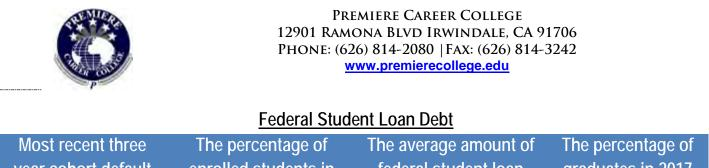
Student's Initials: _____ Date: _____

Initial only after you have had sufficient time to read and understand the information.

Cost of Educational Program

Total charges for the program for students completing on-time in 2017: \$23,255.00. Additional charges may be incurred if the program is not completed on-time.

Student's Initials: _____ Date: _____



year cohort default	enrolled students in	federal student loan	graduates in 2017		
rate, as reported by	2017 receiving federal	debt of 2017 graduates	with federal student		
the United State	student loans to pay	who took out federal	loans as calculated		
Department of	for this program.	student loans at this	by the institution.		
Education. ¹		institution.			
4	94%	\$ 13,306.00	97%		
The second and on the default of the dama the infection of the density of and in a self of the Cohert Default Deta (CDD). It also					

¹The percentage of students who defaulted on their federal student loans is called the Cohort Default Rate (CDR). It shows the percentage of this school's students who were more than 270 days (9 months) behind on their federal student loans within three years of when the first payment was due. This is the most recent CDR reported by the U.S. Department of Education.

Student's Initials: _____ Date: _____

Initial only after you have had sufficient time to read and understand the information.

This fact sheet is filed with the Bureau for Private Postsecondary Education. Regardless of any information you may have relating to completion rates, placement rates, starting salaries, or license exam passage rates, this fact sheet contains the information as calculated pursuant to state law.

Any questions a student may have regarding this fact sheet that have not been satisfactorily answered by the institution may be directed to the Bureau for Private Postsecondary Education at 2535 Capitol Oaks Drive, Suite 400, Sacramento, CA 95833, www.bppe.ca.gov, toll-free telephone number (888) 370-7589 or by fax (916) 263-1897.

Student Name - Print

Student Signature

Date

School Official

Date



Definitions

- "Number of Students Who Began the Program" means the number of students who began a program who were scheduled to complete the program within 100% of the published program length within the reporting calendar year and excludes all students who cancelled during the cancellation period.
- "Students Available for Graduation" is the number of students who began the program minus the number of students who have died, been incarcerated, or been called to active military duty.
- "Number of On-time Graduates" is the number of students who completed the program within 100% of the published program length within the reporting calendar year.
- "On-time Completion Rate" is the number of on-time graduates divided by the number of students available for graduation.
- "150% Graduates" is the number of students who completed the program within 150% of the program length (includes on-time graduates).
- "150% Completion Rate" is the number of students who completed the program in the reported calendar year within 150% of the published program length, including on-time graduates, divided by the number of students available for graduation.
- "Graduates Available for Employment" means the number of graduates minus the number of graduates unavailable for employment.
- "Graduates Unavailable for Employment" means the graduates who, after graduation, die, become incarcerated, are called to active military duty, are international students that leave the United States or do not have a visa allowing employment in the United States, or are continuing their education in an accredited or bureau-approved postsecondary institution.
- "Graduates Employed in the Field" means graduates who beginning within six months after a student completes the
 applicable educational program are gainfully employed, whose employment has been reported, and for whom the
 institution has documented verification of employment. For occupations for which the state requires passing an
 examination, the six months period begins after the announcement of the examination results for the first examination
 available after a student completes an applicable educational program.
- "Placement Rate Employed in the Field" is calculated by dividing the number of graduates gainfully employed in the field by the number of graduates available for employment.
- "Number of Graduates Taking Exam" is the number of graduates who took the first available exam in the reported calendar year.
- "First Available Exam Date" is the date for the first available exam after a student completed a program.
- "Passage Rate" is calculated by dividing the number of graduates who passed the exam by the number of graduates who took the reported licensing exam.
- "Number Who Passed First Available Exam" is the number of graduates who took and passed the first available licensing exam after completing the program.
- "Salary" is as reported by graduate or graduate's employer.
- "No Salary Information Reported" is the number of graduates for whom, after making reasonable attempts, the school was not able to obtain salary information.



STUDENT'S RIGHT TO CANCEL

- Cancellation may occur when the student provides a written notice of cancellation at the following address: PREMIERE CAREER COLLEGE 12901 Ramona Blvd., Irwindale, CA 91706. This can be done by mail or by hand delivery.
- 3. The written notice of cancellation, if sent by mail, is effective when deposited in the mail properly addressed with proper postage.
- 4. The written notice of cancellation need not take any particular form and, however expressed, it is effective if it shows that the student no longer wishes to be bound by the Enrollment Agreement.
- 5. If the Enrollment Agreement is cancelled, the School will refund the student any money paid, less \$75.00 nonrefundable registration within 45 days after the notice of cancellation is received.



SCHOOL PERFORMANCE FACT SHEET CALENDAR YEARS 2016 & 2017

VOCATIONAL NURSING - 60 WEEKS

On-Time Completion Rates (Graduation Rates)

Includes data for the two calendar years prior to reporting.

Calendar	Number of Students	Students	Number of On-	On-Time
Year	Who Began the	Available for	Time	Completion Rate
	Program	Graduation	Graduates	
2016	81	81	67	83%
2017	122	122	90	74%

Student's Initials: _____ Date: _____

Initial only after you have had sufficient time to read and understand the information.

Students Completing Within 150% of the Published Program Length

Calendar Year	Number of Students Who Began the Program	Students Available for Graduation	150% Graduates	150% Completion Rate
2016	81	81	67	83%
2017	122	122	96	79%

Student's Initials: _____ Date: _____



Job Placement Rates (includes data for the two calendar years prior to reporting)

Calendar Year	Number of Students Who Began the Program	Number of Graduates	Graduates Available for Employment	Graduates Employed in the Field	Placement Rate % Employed in the Field
2016	*	*	*	*	*
2017	122	96	26	26	100%

*"Because of the change in the Bureau's reporting regulations, which became Effective on July 14, 2016, this institution was not required to collect the data for its 2016 and prior graduates"

To obtain a list of employment positions determined to be within the field for which a student received education and training for the calculation of job placement rates, please refer to the California Employement Development Development website at: http://www.labormarketinfo.edd.ca.gov/occguides/Search.aspx

Gainfully Employed Categories (includes data for the two calendar years prior to reporting)

Calendar Year	Graduate Employed in the Field 20-29 Hours Per Week	Graduates Employed in the Field at Least 30 Hours Per Week	Total Graduates Employed in the Field
2016	*	*	*
2017	0	26	26

Part-Time vs. Full-Time Employment

*"Because of the change in the Bureau's reporting regulations, which became Effective on July 14, 2016, this institution was not required to collect the data for its 2016 and prior graduates"



Single Position vs. Concurrent Aggregated Position

Calendar Year	Graduate Employed in the Field 20-29 Hours Per Week	Graduates Employed in the Field at Least 30 Hours Per Week	Total Graduates Employed in the Field
2016	*	*	*
2017	0	26	26

*"Because of the change in the Bureau's reporting regulations, which became Effective on July 14, 2016, this institution was not required to collect the data for its 2016 and prior graduates"

Self-Employed / Freelance Positions

Calendar	Graduates Employed who are Self	Total Graduates Employed in the
Year	Employed or Working Freelance	Field
2016	*	*
2017	0	26

*"Because of the change in the Bureau's reporting regulations, which became Effective on July 14, 2016, this institution was not required to collect the data for its 2016 and prior graduates"

Institutional Employment

Calendar Year	Graduates Employed in the Field who are Employed by the Institution, an Employer Owned by the Institution, or an Epmployer who Shares Ownership with the Institution	Total Graduates Employed in the Field
2016	*	*
2017	1	26

*"Because of the change in the Bureau's reporting regulations, which became Effective on July 14, 2016, this institution was not required to collect the data for its 2016 and prior graduates"

Student's Initials: _____ Date: _____



License Examination Passage Rates (includes data for the two calendar years prior to reporting)					
Calendar	Number of	Number of	Number Who	Number Who	Passage
Year	Graduates in	Graduates	Passed First	Failed First	Rate
	Caldendar Year	Taking Exam	Available	Available	
			Exam	Exam	
2016	35	35	22	13	63%
2017	182	42	26	16	62%

Student's Initials: _____ Date: _____

Initial only after you have had sufficient time to read and understand the information.

Salary and Wage Information (includes data for the two calendar years prior to reporting)

Calendar	Graduates	Graduates	\$20,001	\$35,001	\$40,001	\$45,001	No Salary
Year	Available for	Employed					Information
	Employment	in Field	\$25,000	\$40,000	\$45,000	\$50,000	Reported
2016	*	*	*	*	*	*	*
2017	26	26	0	0	0	Ο	26

*"Because of the change in the Bureau's reporting regulations, which became Effective on July 14, 2016, this institution was not required to collect the data for its 2016 and prior graduates"

Student's Initials: _____ Date: _____

Initial only after you have had sufficient time to read and understand the information.

Cost of Educational Program

Total charges for the program for students completing on-time in 2017: \$32,590.00. Additional charges may be incurred if the program is not completed on-time.

Student's Initials: _____ Date: _____



Federal Student Loan Debt

Most recent three	The percentage of	The average amount of	The percentage of
year cohort default	enrolled students in	federal student loan	graduates in 2017
rate, as reported by	2017 receiving federal	debt of 2017 graduates	with federal student
the United State	student loans to pay	who took out federal	loans as calculated
Department of	for this program.	student loans at this	by the institution.
Education. ¹		institution.	
4	98%	\$ 18,712.00	100%

¹The percentage of students who defaulted on their federal student loans is called the Cohort Default Rate (CDR). It shows the percentage of this school's students who were more than 270 days (9 months) behind on their federal student loans within three years of when the first payment was due. This is the most recent CDR reported by the U.S. Department of Education.

Student's Initials: _____ Date: _____

Initial only after you have had sufficient time to read and understand the information.

This fact sheet is filed with the Bureau for Private Postsecondary Education. Regardless of any information you may have relating to completion rates, placement rates, starting salaries, or license exam passage rates, this fact sheet contains the information as calculated pursuant to state law.

Any questions a student may have regarding this fact sheet that have not been satisfactorily answered by the institution may be directed to the Bureau for Private Postsecondary Education at 2535 Capitol Oaks Drive, Suite 400, Sacramento, CA 95833, www.bppe.ca.gov, toll-free telephone number (888) 370-7589 or by fax (916) 263-1897.

Student Name - Print

Student Signature

Date

School Official

Date



Definitions

- "Number of Students Who Began the Program" means the number of students who began a program who were scheduled to complete the program within 100% of the published program length within the reporting calendar year and excludes all students who cancelled during the cancellation period.
- "Students Available for Graduation" is the number of students who began the program minus the number of students who have died, been incarcerated, or been called to active military duty.
- "Number of On-time Graduates" is the number of students who completed the program within 100% of the published program length within the reporting calendar year.
- "On-time Completion Rate" is the number of on-time graduates divided by the number of students available for graduation.
- "150% Graduates" is the number of students who completed the program within 150% of the program length (includes on-time graduates).
- "150% Completion Rate" is the number of students who completed the program in the reported calendar year within 150% of the published program length, including on-time graduates, divided by the number of students available for graduation.
- "Graduates Available for Employment" means the number of graduates minus the number of graduates unavailable for employment.
- "Graduates Unavailable for Employment" means the graduates who, after graduation, die, become incarcerated, are called to active military duty, are international students that leave the United States or do not have a visa allowing employment in the United States, or are continuing their education in an accredited or bureau-approved postsecondary institution.
- "Graduates Employed in the Field" means graduates who beginning within six months after a student completes the applicable educational program are gainfully employed, whose employment has been reported, and for whom the institution has documented verification of employment. For occupations for which the state requires passing an examination, the six months period begins after the announcement of the examination results for the first examination available after a student completes an applicable educational program.
- "Placement Rate Employed in the Field" is calculated by dividing the number of graduates gainfully employed in the field by the number of graduates available for employment.
- "Number of Graduates Taking Exam" is the number of graduates who took the first available exam in the reported calendar year.
- "First Available Exam Date" is the date for the first available exam after a student completed a program.
- "Passage Rate" is calculated by dividing the number of graduates who passed the exam by the number of graduates who took the reported licensing exam.
- "Number Who Passed First Available Exam" is the number of graduates who took and passed the first available licensing exam after completing the program.
- "Salary" is as reported by graduate or graduate's employer.
- "No Salary Information Reported" is the number of graduates for whom, after making reasonable attempts, the school was not able to obtain salary information.



STUDENT'S RIGHT TO CANCEL

- Cancellation may occur when the student provides a written notice of cancellation at the following address: PREMIERE CAREER COLLEGE 12901 Ramona Blvd., Irwindale, CA 91706. This can be done by mail or by hand delivery.
- 3. The written notice of cancellation, if sent by mail, is effective when deposited in the mail properly addressed with proper postage.
- 4. The written notice of cancellation need not take any particular form and, however expressed, it is effective if it shows that the student no longer wishes to be bound by the Enrollment Agreement.
- 5. If the Enrollment Agreement is cancelled, the School will refund the student any money paid, less \$75.00 nonrefundable registration within 45 days after the notice of cancellation is received.