

111 Campus Way San Marcos, CA 92078 760-299-4500 www.pmi.edu

# Trusted. Respected. Preferred. SCHOOL PERFORMANCE FACT SHEET

#### 2016 & 2017 CALENDAR YEARS

Dental Assistant – Certificate – 820 clock hours Day Classes: 35 weeks / Evening Classes: 40 weeks

This program is new. Therefore, the number of students who graduate, the number of students who are placed, or the starting salary you can earn after finishing the educational program are unknown at this time. Information regarding general salary and placement statistics may be available from government sources or from the institution, but is not equivalent to actual performance data.

This program was approved by the Bureau on March 8, 2017. As of 2020, two full years of data for this program will be available.

#### **<u>On-time Completion Rates (</u>Graduation Rates)**

Includes data for the two calendar years prior to reporting

Calendar Year	Number of Students Who Began the	Students Available for Graduation	Number of On- time Graduates	On-time Completion Rate
2016	0	0	0	0
2017	0	0	0	0

Student's Initials: \_\_\_\_\_Date: \_\_\_\_\_

Initial only after you have had sufficient time to read and understand the information.

#### **Students Completing Within 150% of the Published Program Length**

Calendar Year	Number of Student Who Began the Program	Students Available for Graduation	150% Graduates	150% Completion Rate
2016	0	0	0	0
2017	0	0	0	0

Student's Initials: \_\_\_\_\_Date: \_\_\_\_\_



111 Campus Way San Marcos, CA 92078 760-299-4500 www.pmi.edu

Trusted. Respected. Preferred.

#### Job Placement Rates

Includes data for the two calendar years prior to reporting

Calendar	Number of	Number of	Graduates	Graduates	Placement Rate
Year	Students Graduates		Available for	Employed in	% Employed in
	Who		Employment	the Field	the Field
	Began the				
	Program				
2016	0	0	0	0	0
2017	0	0	0	0	0

Students are entitled to a list of the employment positions considered to be in the field of this educational program. To obtain this list, please ask an institutional representative or you can review the list of the institution's website at <a href="http://www.pmi.edu/jobclassifications">http://www.pmi.edu/jobclassifications</a>.

Student's Initials: \_\_\_\_\_Date: \_\_\_\_\_

# **Initial only after you have had sufficient time to read and understand the information.**

# **Gainful Employment Categories**

Includes data for the two calendar years prior to reporting

Calendar Year	Graduates Employed in the field 20 to 29 hours per week	Graduates Employed in the field at least 30 hours per week	Total Graduates Employed in the Field
2016	0	0	0
2017	0	0	0

#### Part-Time vs. Full-Time Employment

### **Single Position vs. Concurrent Aggregated Positions**

Calendar Year	Graduates Employed in the field in a single position	Graduates Employed in the field in concurrent aggregated positions	Total Graduates Employed in the Field
2016	0	0	0
2017	0	0	0



#### **Self-Employed/Freelance Positions**

Calendar Year	Graduates Employed who are self- employed or working freelance	Total Graduates Employed in the Field
2016	0	0
2017	0	0

#### **Institutional Employment**

Calendar Year	Graduates Employed in the field who are employed by the institution, an employer owned by the institution, or an employer who shares ownership with the institution	Total Graduates Employed in the Field
2016	0	0
2017	0	0

Student's Initials: \_\_\_\_\_Date:\_\_\_\_\_



111 Campus Way San Marcos, CA 92078 760-299-4500 www.pmi.edu

Trusted. Respected. Preferred.

First

#### **License Examination Passage Rates** Includes data for the two calendar years prior to reporting

includes data for the two calendar years phor to reporting.							
Date Exam	Number of	Number of	Number	Number	Passage		
Results	Graduates	Graduates	Who	Who	Rate		

Available Exam Date	Results Announced	Graduates in Calendar Year	Graduates Taking Exam	Who Passed Exam	Who Failed Exam	Rate
N/A	N/A	N/A	N/A	N/A	N/A	N/A
N/A	N/A	N/A	N/A	N/A	N/A	N/A

Student's Initials: \_\_\_\_\_Date:\_

# Initial only after you have had sufficient time to read and understand the information.

# **License Examination Passage Rates**

T 1 1	1	· .1 .	1 1		• ,	, •
Includes	data t	or the two	a calendar	Veare	nrior t	o reporting.
menuues	uata 1		Juantinuar	ycars	prior t	o reporting.
				2	1	1 0

Calendar Year	Number of Graduates in Calendar Year	Number of Graduates Taking Exam	Number Who Passed First Available Exam	Number Who Failed First Available Exam	Passage Rate
N/A	N/A	N/A	N/A	N/A	N/A
N/A	N/A	N/A	N/A	N/A	N/A

Student's Initials: \_\_\_\_\_Date: \_\_\_\_\_



**Pima Medical Institute** 111 Campus Way San Marcos, CA 92078

760-299-4500 www.pmi.edu

Trusted. Respected. Preferred.

### Salary and Wage Information

Includes data for the two calendar years prior to reporting.

Annual Salary and Wages Reported for Graduates Employed in the Field

Calendar Year	Graduates Available For Employment	Graduates Employed in the Field	\$15,000 - \$20,000	\$20,001 - \$25,000	\$25,001 _ \$30,000	\$30,001 - \$35,000	No Salary Information Reported
2016	0	0	0	0	0	0	0
2017	0	0	0	0	0	0	0

A list of sources used to substantiate salary disclosures is available from the school. To obtain this list, please ask an institutional representative where to view this list.

Student's Initials: \_\_\_\_\_Date:\_\_\_\_\_

Initial only after you have had sufficient time to read and understand the information.

# Cost of Educational Program:

Total Charges for the program for students completing on-time in 2017: <u>\$0</u>. Total Charges may be higher for students that do not complete on-time.

Student's Initials: \_\_\_\_\_Date: \_\_\_\_\_



### Federal Student Loan Debt at Pima Medical Institute

Most recent three year cohort default rate, as reported by the United States Department of Education. <sup>1</sup>	The percentage of enrolled students in 2017 receiving federal student loans to pay for this program.	The average amount of federal student loan debt of 2017 graduates who took out federal student loans at this institution.	The percentage of graduates in 2017 with federal student loans as calculated by the institution.
2015- 7.9%	This is a new program and data is unavailable.	This is a new program and data is unavailable.	This is a new program and data is unavailable.

<sup>1</sup>The percentage of students who defaulted on their federal student loans is called the Cohort Default Rate (CDR). It shows the percentage of this school's students who were more than270 days (about 9 months) behind on their federal student loans within three years of when the first payment was due. This is the most recent CDR reported by the U.S. Department of Education.

Student's Initials: \_\_\_\_\_Date: \_\_\_\_\_



Trusted. Respected. Preferred.

This fact sheet is filed with the Bureau for Private Postsecondary Education. Regardless of any information you may have relating to completing rates, placement rates, starting salaries, or license exam passage rates, this fact sheet contains the information as calculated pursuant to state law.

Any questions a student may have regarding this fact sheet that have not been satisfactorily answered by the institution may be directed to the Bureau for Private Postsecondary Education at 2535 Capitol Oaks Drive, Suite 400, Sacramento, CA 95833, <u>www.bppe.ca.gov</u>, toll-free telephone number (888) 370-7589 or by fax (916) 263-1897.

<u>I have read and understand this School Performance Fact Sheet. The School</u> <u>Performance Fact Sheet was reviewed and discussed with a school official prior to</u> <u>signing an enrollment agreement.</u>

Student Name - Print

Student Signature

Date

School Official

Date



Trusted. Respected. Preferred.

### The following are the definitions for the Student Performance Fact Sheet:

- "Number of Students Who Began the Program" means the number of students who began a program who were scheduled to complete the program within 100% of the published program length within the reporting calendar year and excludes all students who cancelled during the cancellation period.
- **"Students Available for Graduation"** is the number of students who began the program minus the number of students who have died, been incarcerated, or been called to active military duty.
- "Number of On-time Graduates" is the number of students who completed the program within 100% of the published program length within the reporting calendar year.
- "On-time Completion Rate" is the number of on-time graduates divided by the number of students available for graduation.
- "150% Graduates" is the number of students who completed the program within 150% of the program length (includes on-time graduates).
- "150% Completion Rate" is the number of students who completed the program in the reported calendar year within 150% of the published program length, including on-time graduates, divided by the number of students available for graduation.
- "Graduates Available for Employment" means the number of graduates minus the number of graduates unavailable for employment.
- "Graduates Unavailable for Employment" means the graduates who, after graduation, die, become incarcerated, are called to active military duty, are international students that leave the United States or do not have a visa allowing employment in the United States, or are continuing their education in an accredited or bureau-approved postsecondary institution.
- "Graduates Employed in the Field" means graduates who beginning within six months after a student completes the applicable educational program are gainfully employed, whose employment has been reported, and for whom the institution has documented verification of employment. For occupations for which the state requires passing an examination, the six months-period begins after the announcement of the examination results for the first examination available after a student completes an applicable educational program.



- **"Placement Rate Employed in the Field"** is calculated by dividing the number of graduates gainfully employed in the field by the number of graduates available for employment.
- "Number of Graduates Taking Exam" is the number of graduates who took the first available exam in the reported calendar year.
- **"First Available Exam Date"** is the date for the first available exam after a student completed a program.
- **"Passage Rate"** is calculated by dividing the number of graduates who passed the exam by the number of graduates who took the reported licensing exam.
- "Number Who Passed First Available Exam" is the number of graduates who took and passed the first available licensing exam after completing the program.
- "Salary" is as reported by graduate or graduate's employer.
- "No Salary Information Reported" is the number of graduates for whom, after making reasonable attempts, the school was not able to obtain salary information.



Trusted. Respected. Preferred.

## STUDENT'S RIGHT TO CANCEL

The student shall have the right to cancel an agreement for a program of instruction that is subject of the agreement including any equipment, without any penalty or obligations, through attendance at the first class session or the seventh calendar day after enrollment, whichever is later.

The student can voluntarily terminate from the School by notifying the School in writing at Pima Medical Institute, 111 Campus Way, San Marcos, CA 92078. The effective date of termination is the date of mailing of student's notification, with proper postage and address to the school. Refunds are calculated from the last date of attendance.

If the student fails to return issued materials, then the student will be responsible for the cost of those materials. Uniforms which have been worn may not be returned. Withdrawal may be effectuated by the student's written notice or by the student's conduct, including, but not necessarily limited to, a student's lack of attendance of 14 consecutive days or more or fails to return from Leave of Absence.

After the cancellation period, you also have the right to stop school at any time; and you have the right to receive a pro rata refund if you have completed 60 percent or less of the scheduled days in the current payment period in your program through the last day of attendance.

The date by which the student must exercise his or her right to cancel or withdraw

is\_\_\_\_\_

The cancellation and refund policy applies to both on-ground and the distance education programs.

Pima Medical Institute 111 Campus Way San Marcos, CA 92078



Trusted. Respected. Preferred.

MEDICAL

INSTITUTF®

#### SCHOOL PERFORMANCE FACT SHEET 2016 & 2017 CALENDAR YEARS

Medical Assistant – Certificate – 800 clock hours Day Classes: 35 weeks / Evening Classes: 40 Weeks

This program is new. Therefore, the number of students who graduate, the number of students who are placed, or the starting salary you can earn after finishing the educational program are unknown at this time. Information regarding general salary and placement statistics may be available from government sources or from the institution, but is not equivalent to actual performance data.

This program was approved by the Bureau on March 8, 2017. As of 2020, two full years of data for this program will be available.

#### **<u>On-time Completion Rates (Graduation Rates)</u>**

**Calendar Year** Number of **Students** Number of **On-time Students Who On- time** Available for Completion **Began the Program** Graduation Graduates Rate 0 2016 0 0 0 25 2017 0 0 0

Includes data for the two calendar years prior to reporting.

Student's Initials: \_\_\_\_\_ Date: \_\_\_\_

**Initial only after you have had sufficient time to read and understand the information.** 

#### Students Completing Within 150% of the Published Program Length

Calendar Year	Number of Student Who Began the Program	Students Available for Graduatio	150% Graduates	150% Completion Rate
2016	0	0	0	0
2017	25	0	0	0

Student's Initials: \_\_\_\_\_Date: \_\_\_\_\_

# 

#### Pima Medical Institute 111 Campus Way San Marcos, CA 92078 760-299-4500 www.pmi.edu

Trusted. Respected. Preferred.

#### Job Placement Rates

Includes data for the two calendar years prior to reporting.

Calendar Year	Number of Students Who Began the Program	Number of Graduates	Graduates Available for Employment	Graduates Employed in the Field	Placement Rate % Employed in the Field
2016	0	0	0	0	0
2017	25	0	0	0	0

Students are entitled to a list of the employment positions considered to be in the field of this educational program. To obtain this list, please ask an institutional representative or you can review the list of the institution's website at <a href="http://www.pmi.edu/jobclassifications">http://www.pmi.edu/jobclassifications</a>.

Student's Initials: \_\_\_\_\_Date: \_\_\_\_\_

# Initial only after you have had sufficient time to read and understand the information.

# **Gainful Employment Categories**

Includes data for the two calendar years prior to reporting.

Calendar Year	Graduates Employed in the field 20 to 29 hours per week	Graduates Employed in the field at least 30 hours per week	Total Graduates Employed in the Field
2016	0	0	0
2017	0	0	0

#### **<u>Part-Time vs. Full-Time Employment</u>**

#### **Single Position vs. Concurrent Aggregated Positions**

Calendar Year	Graduates Employed in the field in a single position	Graduates Employed in the field in concurrent aggregated positions	Total Graduates Employed in the Field
2016	0	0	0
2017	0	0	0



#### **Self-Employed/Freelance Positions**

Calendar Year	Graduates Employed who are self- employed or working freelance	Total Graduates Employed in the Field
2016	0	0
2017	0	0

#### **Institutional Employment**

Calendar Year	Graduates Employed in the field who are employed by the institution, an employer owned by the institution, or an employer who shares ownership with the institution	Total Graduates Employed in the Field
2016	0	0
2017	0	0

Student's Initials: \_\_\_\_\_Date: \_\_\_\_\_



N/A

N/A

N/A

N/A

N/A

N/A

Includes data for the two calendar years prior to reporting.							
First Available Exam Date	Date Exam Results Announced	Number of Graduates in Calendar Year	Number of Graduates Taking Exam	Number Who Passed Exam	Number Who Failed Exam	Passage Rate	

N/A

N/A

N/A

N/A

**License Examination Passage Rates** 

Student's Initials: \_\_\_\_\_Date:\_\_\_\_\_

# Initial only after you have had sufficient time to read and understand the information.

N/A

N/A

N/A

N/A

# **License Examination Passage Rates**

Includes data for the two calendar years prior to reporting.

Calendar Year	Number of Graduates in Calendar Year	Number of Graduates Taking Exam	Number Who Passed First Available Exam	Number Who Failed First Available Exam	Passage Rate
N/A	N/A	N/A	N/A	N/A	N/A
N/A	N/A	N/A	N/A	N/A	N/A

Student's Initials: \_\_\_\_\_Date: \_\_\_\_\_



#### Trusted. Respected. Preferred.

#### **Salary and Wage Information**

Includes data for the two calendar years prior to reporting.

Annual Salary and Wages Reported for Graduates Employed in the Field

Calendar			\$15,000	\$20,001	\$25,001	\$30,001	No Salary
Year	Available	Employed	—	—	—	-	Information
	For	in the	\$20,000	\$25,000	\$30,000	\$35,000	Reported
	Employment	Field					
2016	0	0	0	0	0	0	0
2017	0	0	0	0	0	0	0

A list of sources used to substantiate salary disclosures is available from the school. To obtain this list, please ask an institutional representative where to view this list.

Student's Initials: \_\_\_\_\_Date: \_\_\_\_\_

# Initial only after you have had sufficient time to read and understand the information.

# **Cost of Educational Program:**

Total Charges for the program for students completing on-time in 2017: <u>\$14,286</u>.

Total Charges may be higher for students that do not complete on-time.

Student's Initials: \_\_\_\_\_Date: \_\_\_\_\_



Trusted. Respected. Preferred.

#### Federal Student Loan Debt at Pima Medical Institute

Most recent three year cohort default rate, as reported by the United States Department of Education. <sup>1</sup>	The percentage of enrolled students in 2017 receiving federal student loans to pay for this program.	The average amount of federal student loan debt of 2017 graduates who took out federal student loans at this institution.	The percentage of graduates in 2017 with federal student loans as calculated by the institution.
2015- 7.9%	92%	This is a new program and data is unavailable.	This is a new program and data is unavailable.

<sup>1</sup>The percentage of students who defaulted on their federal student loans is called the Cohort Default Rate (CDR). It shows the percentage of this school's students who were more than270 days (about 9 months) behind on their federal student loans within three years of when the first payment was due. This is the most recent CDR reported by the U.S. Department of Education.

Student's Initials: \_\_\_\_\_Date: \_\_\_\_\_



#### Trusted. Respected. Preferred.

This fact sheet is filed with the Bureau for Private Postsecondary Education. Regardless of any information you may have relating to completing rates, placement rates, starting salaries, or license exam passage rates, this fact sheet contains the information as calculated pursuant to state law.

Any questions a student may have regarding this fact sheet that have not been satisfactorily answered by the institution may be directed to the Bureau for Private Postsecondary Education at 2535 Capitol Oaks Drive, Suite 400, Sacramento, CA 95833, <a href="https://www.bppe.ca.gov">www.bppe.ca.gov</a>, toll-free telephone number (888) 370-7589 or by fax (916) 263-1897.

<u>I have read and understand this School Performance Fact Sheet. The School</u> <u>Performance Fact Sheet was reviewed and discussed with a school official prior to</u> <u>signing an enrollment agreement.</u>

Student Name - Print

Student Signature

Date

School Official


Date



Trusted. Respected. Preferred.

#### The following are the definitions for the Student Performance Fact Sheet:

- "Number of Students Who Began the Program" means the number of students who began a program who were scheduled to complete the program within 100% of the published program length within the reporting calendar year and excludes all students who cancelled during the cancellation period.
- "Students Available for Graduation" is the number of students who began the program minus the number of students who have died, been incarcerated, or been called to active military duty.
- "Number of On-time Graduates" is the number of students who completed the program within 100% of the published program length within the reporting calendar year.
- **"On-time Completion Rate"** is the number of on-time graduates divided by the number of students available for graduation.
- "150% Graduates" is the number of students who completed the program within 150% of the program length (includes on-time graduates).
- "150% Completion Rate" is the number of students who completed the program in the reported calendar year within 150% of the published program length, including on-time graduates, divided by the number of students available for graduation.
- "Graduates Available for Employment" means the number of graduates minus the number of graduates unavailable for employment.
- "Graduates Unavailable for Employment" means the graduates who, after graduation, die, become incarcerated, are called to active military duty, are international students that leave the United States or do not have a visa allowing employment in the United States, or are continuing their education in an accredited or bureau-approved postsecondary institution.
- "Graduates Employed in the Field" means graduates who beginning within six months after a student completes the applicable educational program are gainfully employed, whose employment has been reported, and for whom the institution has documented verification of employment. For occupations for which the state requires passing an examination, the six months-period begins after the announcement of the examination results for the first examination available after a student completes an applicable educational program.



#### Trusted. Respected. Preferred.

MEDICAL

INSTITUTF

- "Placement Rate Employed in the Field" is calculated by dividing the number of graduates gainfully employed in the field by the number of graduates available for employment.
- "Number of Graduates Taking Exam" is the number of graduates who took the first available exam in the reported calendar year.
- **"First Available Exam Date"** is the date for the first available exam after a student completed a program.
- **"Passage Rate"** is calculated by dividing the number of graduates who passed the exam by the number of graduates who took the reported licensing exam.
- "Number Who Passed First Available Exam" is the number of graduates who took and passed the first available licensing exam after completing the program.
- "Salary" is as reported by graduate or graduate's employer.
- "No Salary Information Reported" is the number of graduates for whom, after making reasonable attempts, the school was not able to obtain salary information.



Trusted. Respected. Preferred.

# STUDENT'S RIGHT TO CANCEL

The student shall have the right to cancel an agreement for a program of instruction that is subject of the agreement including any equipment, without any penalty or obligations, through attendance at the first class session or the seventh calendar day after enrollment, whichever is later.

The student can voluntarily terminate from the School by notifying the School in writing at Pima Medical Institute, 111 Campus Way, San Marcos, CA 92078. The effective date of termination is the date of mailing of student's notification, with proper postage and address to the school. Refunds are calculated from the last date of attendance.

If the student fails to return issued materials, then the student will be responsible for the cost of those materials. Uniforms which have been worn may not be returned. Withdrawal may be effectuated by the student's written notice or by the student's conduct, including, but not necessarily limited to, a student's lack of attendance of 14 consecutive days or more or fails to return from Leave of Absence.

After the cancellation period, you also have the right to stop school at any time; and you have the right to receive a pro rata refund if you have completed 60 percent or less of the scheduled days in the current payment period in your program through the last day of attendance.

The date by which the student must exercise his or her right to cancel or withdraw is \_\_\_\_\_.

The cancellation and refund policy applies to both on-ground and the distance education programs.



111 Campus Way San Marcos, CA 92078 760-299-4500 www.pmi.edu

#### SCHOOL PERFORMANCE FACT SHEET 2016 & 2017 CALENDAR YEARS

Medical Administrative Assistant - Certificate - 720 clock hours Day Classes: 30 Weeks / Evening Classes: 34 Weeks

This program is new. Therefore, the number of students who graduate, the number of students who are placed, or the starting salary you can earn after finishing the educational program are unknown at this time. Information regarding general salary and placement statistics may be available from government sources or from the institution, but is not equivalent to actual performance data.

This program was approved by the Bureau on March 8, 2017. As of 2021, two full years of data for this program will be available.

**On-time Completion Rates (Graduation Rates)** 

Includes data for the two calendar years prior to reporting.

Calendar Year	Number of Students Who Began the Program	Students Available for Graduation	Number of On- time Graduates	On-time Completion Rate
2016	0	0	0	0
2017	5	0	0	0

Student's Initials: \_\_\_\_\_ Date:

Initial only after you have had sufficient time to read and understand the information.

# Students Completing Within 150% of the Published Program Length

Calendar Year	Number of Student Who Began the Program	Students Available for Graduation	150% Graduates	150% Completion Rate
2016	0	0	0	0
2017	5	0	0	0

Student's Initials: Date:

# 

#### **Pima Medical Institute**

111 Campus Way San Marcos, CA 92078 760-299-4500 www.pmi.edu

Trusted. Respected. Preferred.

#### Job Placement Rates

Includes data for the two calendar years prior to reporting.

Calendar	Number of	Number of	Graduates	Graduates	Placement Rate
Year	Students	Graduates	Available for	Employed in	% Employed in
	Who		Employment	the Field	the Field
	Began the				
	Program				
2016	0	0	0	0	0
2017	5	0	0	0	0

Students are entitled to a list of the employment positions considered to be in the field of this educational program. To obtain this list, please ask an institutional representative or you can review the list of the institution's website at <a href="http://www.pmi.edu/jobclassifications">http://www.pmi.edu/jobclassifications</a>.

Student's Initials: \_\_\_\_\_Date: \_\_\_\_\_

## Initial only after you have had sufficient time to read and understand the information.

# **Gainful Employment Categories**

Includes data for the two calendar years prior to reporting.

Calendar Year	Graduates Employed in the field 20 to 29 hours per week	Graduates Employed in the field at least 30 hours per week	Total Graduates Employed in the Field
2016	0	0	0
2017	0	0	0

#### Part-Time vs. Full-Time Employment

#### **Single Position vs. Concurrent Aggregated Positions**

Calendar Year	Graduates Employed in the field in a single position	Graduates Employed in the field in concurrent aggregated positions	Total Graduates Employed in the Field
2016	0	0	0
2017	0	0	0

111 Campus Way San Marcos, CA 92078 760-299-4500 www.pmi.edu

Trusted. Respected. Preferred.

#### **<u>Self-Employed/Freelance Positions</u>**

Calendar Year	Graduates Employed who are self- employed or working freelance	Total Graduates Employed in the Field
2016	0	0
2017	0	0

#### **Institutional Employment**

Calendar Year	Graduates Employed in the field who are employed by the institution, an employer owned by the institution, or an employer who shares ownership with the institution	Total Graduates Employed in the Field
2016	0	0
2017	0	0

Student's Initials: \_\_\_\_\_Date: \_\_\_\_\_

Initial only after you have had sufficient time to read and understand the information.

Page 3 of 10





111 Campus Way San Marcos, CA 92078 760-299-4500 www.pmi.edu

Trusted. Respected. Preferred.

# **License Examination Passage Rates**

	Includes data for the two calendar years prior to reporting.							
First Available Exam Date	Date Exam Results Announced	Number of Graduates in Calendar Year	Number of Graduates Taking Exam	Number Who Passed Exam	Number Who Failed Exam	Passage Rate		
N/A	N/A	N/A	N/A	N/A	N/A	N/A		
N/A	N/A	N/A	N/A	N/A	N/A	N/A		

Student's Initials: \_\_\_\_\_Date:

# Initial only after you have had sufficient time to read and understand the information.

# **License Examination Passage Rates**

Includes data for the two calendar years prior to reporting.

Calendar Year	Number of Graduates in Calendar Year	Number of Graduates Taking Exam	Number Who Passed First Available Exam	Number Who Failed First Available Exam	Passage Rate
N/A	N/A	N/A	N/A	N/A	N/A
N/A	N/A	N/A	N/A	N/A	N/A

Student's Initials: \_\_\_\_\_Date: \_\_\_\_\_

# PIMA PIMA MEDICAL INSTITUTE<sup>®</sup>

#### **Pima Medical Institute**

111 Campus Way San Marcos, CA 92078 760-299-4500 www.pmi.edu

Trusted. Respected. Preferred.

### Salary and Wage Information

Includes data for the two calendar years prior to reporting.

Annual Salary and Wages Reported for Graduates Employed in the Field

Calendar Year	Graduates Available For Employment	Employed in the	\$15,000 - \$20,000	\$20,001 - \$25,000	\$25,001 - \$30,000	\$30,001 - \$35,000	No Salary Information Reported
2016	0	0	0	0	0	0	0
2017	0	0	0	0	0	0	0

A list of sources used to substantiate salary disclosures is available from the school. To obtain this list, please ask an institutional representative where to view this list.

Student's Initials: \_\_\_\_\_Date:\_\_\_\_\_

# Initial only after you have had sufficient time to read and understand the information.

# Cost of Educational Program:

Total Charges for the program for students completing on-time in 2017: \$10,777. Total Charges may be higher for students that do not complete on-time.

Student's Initials: \_\_\_\_\_Date: \_\_\_\_\_



### Federal Student Loan Debt at Pima Medical Institute

Most recent three year cohort default rate, as reported by the United States Department of Education. <sup>1</sup>	The percentage of enrolled students in 2017 receiving federal student loans to pay for this program.	The average amount of federal student loan debt of 2017 graduates who took out federal student loans at this institution.	The percentage of graduates in 2017 with federal student loans as calculated by the institution.
2015- 7.9%	80%	This is a new program and data is unavailable.	This is a new program and data is unavailable.

<sup>1</sup>The percentage of students who defaulted on their federal student loans is called the Cohort Default Rate (CDR). It shows the percentage of this school's students who were more than270 days (about 9 months) behind on their federal student loans within three years of when the first payment was due. This is the most recent CDR reported by the U.S. Department of Education.

Student's Initials: \_\_\_\_\_Date: \_\_\_\_\_



Trusted. Respected. Preferred.

Pima Medical Institute 111 Campus Way San Marcos, CA 92078 760-299-4500 www.pmi.edu

This fact sheet is filed with the Bureau for Private Postsecondary Education. Regardless of any information you may have relating to completing rates, placement rates, starting salaries, or license exam passage rates, this fact sheet contains the information as calculated pursuant to state law.

Any questions a student may have regarding this fact sheet that have not been satisfactorily answered by the institution may be directed to the Bureau for Private Postsecondary Education at 2535 Capitol Oaks Drive, Suite 400, Sacramento, CA 95833, <a href="https://www.bppe.ca.gov">www.bppe.ca.gov</a>, toll-free telephone number (888) 370-7589 or by fax (916) 263-1897.

<u>I have read and understand this School Performance Fact Sheet. The School</u> <u>Performance Fact Sheet was reviewed and discussed with a school official prior to</u> <u>signing an enrollment agreement.</u>

Student Name - Print

Student Signature

Date

School Official

Date



Trusted. Respected. Preferred.

#### The following are the definitions for the Student Performance Fact Sheet:

- "Number of Students Who Began the Program" means the number of students who began a program who were scheduled to complete the program within 100% of the published program length within the reporting calendar year and excludes all students who cancelled during the cancellation period.
- **"Students Available for Graduation"** is the number of students who began the program minus the number of students who have died, been incarcerated, or been called to active military duty.
- "Number of On-time Graduates" is the number of students who completed the program within 100% of the published program length within the reporting calendar year.
- **"On-time Completion Rate"** is the number of on-time graduates divided by the number of students available for graduation.
- "150% Graduates" is the number of students who completed the program within 150% of the program length (includes on-time graduates).
- "150% Completion Rate" is the number of students who completed the program in the reported calendar year within 150% of the published program length, including on-time graduates, divided by the number of students available for graduation.
- "Graduates Available for Employment" means the number of graduates minus the number of graduates unavailable for employment.
- "Graduates Unavailable for Employment" means the graduates who, after graduation, die, become incarcerated, are called to active military duty, are international students that leave the United States or do not have a visa allowing employment in the United States, or are continuing their education in an accredited or bureau-approved postsecondary institution.



Trusted. Respected. Preferred.

Pima Medical Institute 111 Campus Way San Marcos, CA 92078 760-299-4500 www.pmi.edu

- "Graduates Employed in the Field" means graduates who beginning within six months after a student completes the applicable educational program are gainfully employed, whose employment has been reported, and for whom the institution has documented verification of employment. For occupations for which the state requires passing an examination, the six months-period begins after the announcement of the examination results for the first examination available after a student completes an applicable educational program.
- "Placement Rate Employed in the Field" is calculated by dividing the number of graduates gainfully employed in the field by the number of graduates available for employment.
- "Number of Graduates Taking Exam" is the number of graduates who took the first available exam in the reported calendar year.
- **"First Available Exam Date"** is the date for the first available exam after a student completed a program.
- **"Passage Rate"** is calculated by dividing the number of graduates who passed the exam by the number of graduates who took the reported licensing exam.
- "Number Who Passed First Available Exam" is the number of graduates who took and passed the first available licensing exam after completing the program.
- "Salary" is as reported by graduate or graduate's employer.
- "No Salary Information Reported" is the number of graduates for whom, after making reasonable attempts, the school was not able to obtain salary information.



Trusted. Respected. Preferred.

Pima Medical Institute 111 Campus Way San Marcos, CA 92078 760-299-4500 www.pmi.edu

## STUDENT'S RIGHT TO CANCEL

The student shall have the right to cancel an agreement for a program of instruction that is subject of the agreement including any equipment, without any penalty or obligations, through attendance at the first class session or the seventh calendar day after enrollment, whichever is later.

The student can voluntarily terminate from the School by notifying the School in writing at Pima Medical Institute, 111 Campus Way, San Marcos, CA 92078. The effective date of termination is the date of mailing of student's notification, with proper postage and address to the school. Refunds are calculated from the last date of attendance.

If the student fails to return issued materials, then the student will be responsible for the cost of those materials. Uniforms which have been worn may not be returned. Withdrawal may be effectuated by the student's written notice or by the student's conduct, including, but not necessarily limited to, a student's lack of attendance of 14 consecutive days or more or fails to return from Leave of Absence.

After the cancellation period, you also have the right to stop school at any time; and you have the right to receive a pro rata refund if you have completed 60 percent or less of the scheduled days in the current payment period in your program through the last day of attendance.

The date by which the student must exercise his or her right to cancel or withdraw

is \_\_\_\_\_.

The cancellation and refund policy applies to both on-ground and the distance education programs.

MEDICAL INSTITUTE

Trusted. Respected. Preferred.

111 Campus Way San Marcos, CA 92078 760-299-4500 www.pmi.edu

#### SCHOOL PERFORMANCE FACT SHEET 2016 & 2017 CALENDAR YEARS

Occupational Therapy Assistant – Associate Degree – 1,712 clock hours 80 Weeks

This program is new. Therefore, the number of students who graduate, the number of students who are placed, or the starting salary you can earn after finishing the educational program are unknown at this time. Information regarding general salary and placement statistics may be available from government sources or from the institution, but is not equivalent to actual performance data.

This program was approved by the Bureau on March 8, 2017. As of 2021, two full years of data for this program will be available.

**On-time Completion Rates (Graduation Rates)** 

Includes data for the two calendar years prior to reporting.

Calendar Year	Number of Students Who Began the Program	Students Available for Graduation	Number of On- time Graduates	On-time Completion Rate
2016	0	0	0	0
2017	0	0	0	0

Student's Initials: Date:

Initial only after you have had sufficient time to read and understand the information.

# Students Completing Within 150% of the Published Program Length

Calendar Year	Number of Student Who Began the Program	Students Available for Graduation	150% Graduates	150% Completion Rate
2016	0	0	0	0
2017	0	0	0	0

Student's Initials:

Date:

# 

#### **Pima Medical Institute**

111 Campus Way San Marcos, CA 92078 760-299-4500 www.pmi.edu

Trusted. Respected. Preferred.

#### Job Placement Rates

Includes data for the two calendar years prior to reporting.

Calendar Year	Number of Students	Number of Graduates	Graduates Available for	Graduates Employed in	Placement Rate % Employed in
	Who		Employment	the Field	the Field
	Began the Program				
2016	0	0	0	0	0
2017	0	0	0	0	0

Students are entitled to a list of the employment positions considered to be in the field of this educational program. To obtain this list, please ask an institutional representative or you can review the list of the institution's website at <a href="http://www.pmi.edu/jobclassifications">http://www.pmi.edu/jobclassifications</a>.

Student's Initials: \_\_\_\_\_Date: \_\_\_\_\_

# Initial only after you have had sufficient time to read and understand the information.

# **Gainful Employment Categories**

Includes data for the two calendar years prior to reporting.

Calendar Year	Graduates Employed in the field 20 to 29 hours per week	Graduates Employed in the field at least 30 hours per week	Total Graduates Employed in the Field
2016	0	0	0
2017	0	0	0

#### Part-Time vs. Full-Time Employment

### **Single Position vs. Concurrent Aggregated Positions**

Calendar Year	Graduates Employed in the field in a single position	Graduates Employed in the field in concurrent aggregated positions	Total Graduates Employed in the Field
2016	0	0	0
2017	0	0	0



Trusted. Respected. Preferred.

#### **Self-Employed/Freelance Positions**

Calendar Year	Graduates Employed who are self- employed or working freelance	Total Graduates Employed in the Field
2016	0	0
2017	0	0

#### **Institutional Employment**

Calendar Year	Graduates Employed in the field who are employed by the institution, an employer owned by the institution, or an employer who shares ownership with the institution	Total Graduates Employed in the Field
2016	0	0
2017	0	0

Student's Initials: \_\_\_\_\_ Date: \_\_\_\_\_



111 Campus Way San Marcos, CA 92078 760-299-4500 www.pmi.edu

Trusted. Respected. Preferred.

# **License Examination Passage Rates**

Includes data for the two calendar years prior to reporting.						
First Available Exam Date	Date Exam Results Announced	Number of Graduates in Calendar Year	Number of Graduates Taking Exam	Number Who Passed Exam	Number Who Failed Exam	Passage Rate
N/A	N/A	N/A	N/A	N/A	N/A	N/A
N/A	N/A	N/A	N/A	N/A	N/A	N/A

Student's Initials: Date:

# Initial only after you have had sufficient time to read and understand the information.

# **License Examination Passage Rates**

Includes data for the two calendar years prior to reporting.

Calendar Year	Number of Graduates in Calendar Year	Number of Graduates Taking Exam	Number Who Passed First Available Exam	Number Who Failed First Available Exam	Passage Rate
N/A	N/A	N/A	N/A	N/A	N/A
N/A	N/A	N/A	N/A	N/A	N/A

Student's Initials: \_\_\_\_\_ Date: \_\_\_\_\_

111 Campus Way San Marcos, CA 92078 760-299-4500 www.pmi.edu



#### Trusted. Respected. Preferred.

#### Salary and Wage Information

Includes data for the two calendar years prior to reporting.

Annual Salary and Wages Reported for Graduates Employed in the Field

Calendar Year	Graduates Available For Employment	Employed in the	\$15,000 - \$20,000	\$20,001 - \$25,000	\$25,001 	\$30,001 - \$35,000	No Salary Information Reported
2016	0	0	0	0	0	0	0
2017	0	0	0	0	0	0	0

A list of sources used to substantiate salary disclosures is available from the school. To obtain this list, please ask an institutional representative where to view this list.

Student's Initials: \_\_\_\_\_ Date: \_\_\_\_\_

Initial only after you have had sufficient time to read and understand the information.

#### **Cost of Educational Program:**

Total Charges for the program for students completing on-time in 2017: <u>\$0</u>. Total Charges may be higher for students that do not complete on-time.

Student's Initials: \_\_\_\_\_ Date: \_\_\_\_\_



### Federal Student Loan Debt at Pima Medical Institute

Most recent three year cohort default rate, as reported by the United States Department of Education. <sup>1</sup>	The percentage of enrolled students in 2017 receiving federal student loans to pay for this program.	The average amount of federal student loan debt of 2017 graduates who took out federal student loans at this institution.	The percentage of graduates in 2017 with federal student loans as calculated by the institution.
2015- 7.9%	This is a new program and data is unavailable.	This is a new program and data is unavailable.	This is a new program and data is unavailable.

<sup>1</sup>The percentage of students who defaulted on their federal student loans is called the Cohort Default Rate (CDR). It shows the percentage of this school's students who were more than270 days (about 9 months) behind on their federal student loans within three years of when the first payment was due. This is the most recent CDR reported by the U.S. Department of Education.

Student's Initials: \_\_\_\_\_ Date: \_\_\_\_\_



This fact sheet is filed with the Bureau for Private Postsecondary Education. Regardless of any information you may have relating to completing rates, placement rates, starting salaries, or license exam passage rates, this fact sheet contains the information as calculated pursuant to state law.

Any questions a student may have regarding this fact sheet that have not been satisfactorily answered by the institution may be directed to the Bureau for Private Postsecondary Education at 2535 Capitol Oaks Drive, Suite 400, Sacramento, CA 95833, <a href="https://www.bppe.ca.gov">www.bppe.ca.gov</a>, toll-free telephone number (888) 370-7589 or by fax (916) 263-1897.

<u>I have read and understand this School Performance Fact Sheet. The School</u> <u>Performance Fact Sheet was reviewed and discussed with a school official prior to</u> <u>signing an enrollment agreement.</u>

Student Name - Print

Student Signature

Date

School Official

Date



Trusted. Respected. Preferred.

#### The following are the definitions for the Student Performance Fact Sheet:

- "Number of Students Who Began the Program" means the number of students who began a program who were scheduled to complete the program within 100% of the published program length within the reporting calendar year and excludes all students who cancelled during the cancellation period.
- **"Students Available for Graduation"** is the number of students who began the program minus the number of students who have died, been incarcerated, or been called to active military duty.
- "Number of On-time Graduates" is the number of students who completed the program within 100% of the published program length within the reporting calendar year.
- **"On-time Completion Rate"** is the number of on-time graduates divided by the number of students available for graduation.
- "150% Graduates" is the number of students who completed the program within 150% of the program length (includes on-time graduates).
- "150% Completion Rate" is the number of students who completed the program in the reported calendar year within 150% of the published program length, including on-time graduates, divided by the number of students available for graduation.
- "Graduates Available for Employment" means the number of graduates minus the number of graduates unavailable for employment.
- "Graduates Unavailable for Employment" means the graduates who, after graduation, die, become incarcerated, are called to active military duty, are international students that leave the United States or do not have a visa allowing employment in the United States, or are continuing their education in an accredited or bureau-approved postsecondary institution.



- Trusted. Respected. Preferred.
  - "Graduates Employed in the Field" means graduates who beginning within six months after a student completes the applicable educational program are gainfully employed, whose employment has been reported, and for whom the institution has documented verification of employment. For occupations for which the state requires passing an examination, the six months-period begins after the announcement of the examination results for the first examination available after a student completes an applicable educational program.
  - "Placement Rate Employed in the Field" is calculated by dividing the number of graduates gainfully employed in the field by the number of graduates available for employment.
  - "Number of Graduates Taking Exam" is the number of graduates who took the first available exam in the reported calendar year.
  - **"First Available Exam Date"** is the date for the first available exam after a student completed a program.
  - **"Passage Rate"** is calculated by dividing the number of graduates who passed the exam by the number of graduates who took the reported licensing exam.
  - "Number Who Passed First Available Exam" is the number of graduates who took and passed the first available licensing exam after completing the program.
  - **"Salary"** is as reported by graduate or graduate's employer.
  - "No Salary Information Reported" is the number of graduates for whom, after making reasonable attempts, the school was not able to obtain salary information.



Pima Medical Institute 111 Campus Way San Marcos, CA 92078 760-299-4500 www.pmi.edu

# STUDENT'S RIGHT TO CANCEL

The student shall have the right to cancel an agreement for a program of instruction that is subject of the agreement including any equipment, without any penalty or obligations, through attendance at the first class session or the seventh calendar day after enrollment, whichever is later.

The student can voluntarily terminate from the School by notifying the School in writing at Pima Medical Institute, 111 Campus Way, San Marcos, CA 92078. The effective date of termination is the date of mailing of student's notification, with proper postage and address to the school. Refunds are calculated from the last date of attendance.

If the student fails to return issued materials, then the student will be responsible for the cost of those materials. Uniforms which have been worn may not be returned. Withdrawal may be effectuated by the student's written notice or by the student's conduct, including, but not necessarily limited to, a student's lack of attendance of 14 consecutive days or more or fails to return from Leave of Absence.

After the cancellation period, you also have the right to stop school at any time; and you have the right to receive a pro rata refund if you have completed 60 percent or less of the scheduled days in the current payment period in your program through the last day of attendance.

The date by which the student must exercise his or her right to cancel or withdraw

is \_\_\_\_\_.

The cancellation and refund policy applies to both on-ground and the distance education programs.



Trusted. Respected. Preferred.

# <u>SCHOOL PERFORMANCE FACT SHEET</u> 2016 & 2017 CALENDAR YEARS

Phlebotomy Technician – Certificate – 300 clock hours Day Classes: 11 weeks / Evening Classes: 13 Weeks

This program is new. Therefore, the number of students who graduate, the number of students who are placed, or the starting salary you can earn after finishing the educational program are unknown at this time. Information regarding general salary and placement statistics may be available from government sources or from the institution, but is not equivalent to actual performance data. This program was approved by the Bureau on March 8, 2017. As of 2020, two full years of data for this program will be available.

### **<u>On-time Completion Rates</u>** (Graduation Rates)

Includes data for the two calendar years prior to reporting

Calendar Year	Number of Students Who Began the Program	Students Available for Graduation	Number of On-time Graduates	On-time Completion Rate
2016	0	0	0	0
2017	0	0	0	0

Student's Initials: \_\_\_\_\_ Date: \_\_\_\_\_



### **Students Completing Within 150% of the Published Program Length**

Calendar Year	Number of Student Who Began the Program	Students Available for Graduation	150% Graduates	150% Completion Rate
2016	0	0	0	0
2017	0	0	0	0

Student's Initials: \_\_\_\_\_ Date: \_\_\_\_\_

# **Initial only after you have had sufficient time to read and understand the information.**

### Job Placement Rates

Includes data for the two calendar years prior to reporting

Calendar Year	Number of Students Who Began the Program	Number of Graduates	Graduates Available for Employment	Graduates Employed in the Field	Placement Rate % Employed in the Field
2016	0	0	0	0	0
2017	0	0	0	0	0

Students are entitled to a list of the employment positions considered to be in the field of this educational program. To obtain this list, please ask an institutional representative or you can review the list of the institution's website at <a href="http://www.pmi.edu/jobclassifications">http://www.pmi.edu/jobclassifications</a>.

Student's Initials: \_\_\_\_\_ Date: \_\_\_\_\_



#### **Gainful Employment Categories**

Includes data for the two calendar years prior to reporting

#### **Part-Time vs. Full-Time Employment**

Calendar Year	Graduates Employed in the field 20 to 29 hours per week	Graduates Employed in the field at least 30 hours per week	Total Graduates Employed in the Field
2016	0	0	0
2017	0	0	0

### **Single Position vs. Concurrent Aggregated Positions**

Calendar Year	Graduates Employed in the field in a single position	Graduates Employed in the field in concurrent aggregated positions	Total Graduates Employed in the Field
2016	0	0	0
2017	0	0	0

### **Self-Employed/Freelance Positions**

Calendar Year	Graduates Employed who are self- employed or working freelance	Total Graduates Employed in the Field
2016	0	0
2017	0	0

#### **Institutional Employment**

Calendar Year	Graduates Employed in the field who are employed by the institution, an employer owned by the institution, or an employer who shares ownership with the institution	Total Graduates Employed in the Field
2016	0	0
2017	0	0

Student's Initials: \_\_\_\_\_ Date:



#### **License Examination Passage Rates**

Includes data for the two calendar years prior to reporting

First Available Exam Date	Date Exam Results Announced	Number of Graduates in Calendar Year	Number of Graduates Taking Exam	Number Who Passed Exam	Number Who Failed Exam	Passage Rate
N/A						
N/A						
N/A						
N/A						
N/A						
N/A						

Student's Initials: \_\_\_\_\_ Date: \_\_\_\_\_

# **Initial only after you have had sufficient time to read and understand the information.**

### License Examination Passage Rates

Includes data for the two calendar years prior to reporting

Calendar Year	Number of Graduates in Calendar Year	Number of Graduates Taking Exam	Number Who Passed First Available Exam	Number Who Failed First Available Exam	Passage Rate
N/A					
N/A					

Student's Initials: \_\_\_\_\_ Date: \_\_\_\_\_



#### Salary and Wage Information

Includes data for the two calendar years prior to reporting

Annual Salary and Wages Reported for Graduates Employed in the Field

Calendar Year	Graduates Available For Employment	Graduates Employed in the Field	\$15,000 - \$20,000	\$20,001 - \$25,000	\$25,001  \$30,000	\$30,001 - \$35,000	\$40,001 - \$45,000	No Salary Information Reported
2016	0	0	0	0	0	0	0	0
2017	0	0	0	0	0	0	0	0

A list of sources used to substantiate salary disclosures is available from the school. To obtain this list, please ask an institutional representative where to view this list.

Student's Initials: \_\_\_\_\_ Date: \_\_\_\_\_

Initial only after you have had sufficient time to read and understand the information.

### **Cost of Educational Program:**

Total Charges for the program for students completing on-time in 2017: <u>\$0</u>. Total Charges may be higher for students that do not complete on-time.

Student's Initials: \_\_\_\_\_ Date: \_\_\_\_\_



### **Federal Student Loan Debt at Pima Medical Institute**

Most recent three year cohort default rate, as reported by the United States Department of Education. <sup>1</sup>	The percentage of enrolled students in 2017 receiving federal student loans to pay for this program.	The average amount of federal student loan debt of 2017 graduates who took out federal student loans at this institution.	The percentage of graduates in 2017 with federal student loans as calculated by the institution.
2015- 7.9%	This is a new program and data is unavailable.	This is a new program and data is unavailable.	This is a new program and data is unavailable.

<sup>1</sup>The percentage of students who defaulted on their federal student loans is called the Cohort Default Rate (CDR). It shows the percentage of this school's students who were more than 270 days (about 9 months) behind on their federal student loans within three years of when the first payment was due. This is the most recent CDR reported by the U.S. Department of Education.

Student's Initials: \_\_\_\_\_ Date: \_\_\_\_\_



This fact sheet is filed with the Bureau for Private Postsecondary Education. Regardless of any information you may have relating to completing rates, placement rates, starting salaries, or license exam passage rates, this fact sheet contains the information as calculated pursuant to state law.

Any questions a student may have regarding this fact sheet that have not been satisfactorily answered by the institution may be directed to the Bureau for Private Postsecondary Education at 2535 Capitol Oaks Drive, Suite 400, Sacramento, CA 95833, <u>www.bppe.ca.gov</u>, toll-free telephone number (888) 370-7589 or by fax (916) 263-1897.

# <u>I have read and understand this School Performance Fact Sheet. The School</u> <u>Performance Fact Sheet was reviewed and discussed with a school official prior to</u> <u>signing an enrollment agreement.</u>

Student Name - Print

Student Signature

Date

School Official

Date



#### The following are the definitions for the Student Performance Fact Sheet:

- "Number of Students Who Began the Program" means the number of students who began a program who were scheduled to complete the program within 100% of the published program length within the reporting calendar year and excludes all students who cancelled during the cancellation period.
- **"Students Available for Graduation"** is the number of students who began the program minus the number of students who have died, been incarcerated, or been called to active military duty.
- "Number of On-time Graduates" is the number of students who completed the program within 100% of the published program length within the reporting calendar year.
- **"On-time Completion Rate"** is the number of on-time graduates divided by the number of students available for graduation.
- "150% Graduates" is the number of students who completed the program within 150% of the program length (includes on-time graduates).
- "150% Completion Rate" is the number of students who completed the program in the reported calendar year within 150% of the published program length, including on-time graduates, divided by the number of students available for graduation.
- "Graduates Available for Employment" means the number of graduates minus the number of graduates unavailable for employment.
- "Graduates Unavailable for Employment" means the graduates who, after graduation, die, become incarcerated, are called to active military duty, are international students that leave the United States or do not have a visa allowing employment in the United States, or are continuing their education in an accredited or bureau-approved postsecondary institution.
- "Graduates Employed in the Field" means graduates who beginning within six months after a student completes the applicable educational program are gainfully employed, whose employment has been reported, and for whom the institution has documented verification of employment. For occupations for which the state requires passing an examination, the six months-period begins after the announcement of the examination results for the first examination available after a student completes an applicable educational program.



- **"Placement Rate Employed in the Field"** is calculated by dividing the number of graduates gainfully employed in the field by the number of graduates available for employment.
- "Number of Graduates Taking Exam" is the number of graduates who took the first available exam in the reported calendar year.
- "First Available Exam Date" is the date for the first available exam after a student completed a program.
- **"Passage Rate"** is calculated by dividing the number of graduates who passed the exam by the number of graduates who took the reported licensing exam.
- "Number Who Passed First Available Exam" is the number of graduates who took and passed the first available licensing exam after completing the program.
- **"Salary"** is as reported by graduate or graduate's employer.
- "No Salary Information Reported" is the number of graduates for whom, after making reasonable attempts, the school was not able to obtain salary information.



### STUDENT'S RIGHT TO CANCEL

The student shall have the right to cancel an agreement for a program of instruction that is subject of the agreement including any equipment, without any penalty or obligations, through attendance at the first class session or the seventh calendar day after enrollment, whichever is later.

The student can voluntarily terminate from the School by notifying the School in writing at Pima Medical Institute, 111 Campus Way, San Marcos, CA 92078. The effective date of termination is the date of mailing of student's notification, with proper postage and address to the school. Refunds are calculated from the last date of attendance.

If the student fails to return issued materials, then the student will be responsible for the cost of those materials. Uniforms which have been worn may not be returned. Withdrawal may be effectuated by the student's written notice or by the student's conduct, including, but not necessarily limited to, a student's lack of attendance of 14 consecutive days or more or fails to return from Leave of Absence.

After the cancellation period, you also have the right to stop school at any time; and you have the right to receive a pro rata refund if you have completed 60 percent or less of the scheduled days in the current payment period in your program through the last day of attendance.

The date by which the student must exercise his or her right to cancel or withdraw is

The cancellation and refund policy applies to both on-ground and the distance education programs.

#### **Pima Medical Institute**



Trusted. Respected. Preferred.

111 Campus Way San Marcos, CA 92078 760-299-4500 www.pmi.edu

### SCHOOL PERFORMANCE FACT SHEET 2016 & 2017 CALENDAR YEARS

Physical Therapist Assistant – Associate Degree 1,586 clock hours – 75 Weeks

This program is new. Therefore, the number of students who graduate, the number of students who are placed, or the starting salary you can earn after finishing the educational program are unknown at this time. Information regarding general salary and placement statistics may be available from government sources or from the institution, but is not equivalent to actual performance data.

This program was approved by the Bureau on March 8, 2017. As of 2021, two full years of data for this program will be available.

### **<u>On-time Completion Rates</u>** (Graduation Rates)

Includes data for the two calendar years prior to reporting

Calendar Year	Number of Students Who Began the Program	Students Available for Graduation	Number of On-time Graduates	On-time Completion Rate
2016	0	0	0	0
2017	0	0	0	0

Student's Initials: \_\_\_\_\_Date: \_\_\_\_\_

Initial only after you have had sufficient time to read and understand the information.

### Students Completing Within 150% of the Published Program Length

Calendar Year	Number of Students Who Began the Program	Students Available for Graduation	150% Graduates	150% Completion Rate
2016	0	0	0	0
2017	0	0	0	0

Student's Initials: \_\_\_\_\_Date: \_\_\_\_\_



### Job Placement Rates

Includes data for the two calendar years prior to reporting

Calendar Year	Number of Students Who Began the Program	Number of Graduates	Graduates Available for Employment	Graduates Employed in the Field	Placement Rate % Employed in the Field
2016	0	0	0	0	0
2017	0	0	0	0	0

Students are entitled to a list of the employment positions considered to be in the field of this educational program. To obtain this list, please ask an institutional representative or you can review the list of the institution's website at <a href="http://www.pmi.edu/iobclassifications">http://www.pmi.edu/iobclassifications</a>.

Student's Initials: \_\_\_\_\_Date: \_\_\_\_\_

**Initial only after you have had sufficient time to read and understand the information.** 

### **Gainful Employment Categories**

Includes data for the two calendar years prior to reporting

Calendar Year	Graduates Employed in the field 20 to 29 hours per week	Graduates Employed in the field at least 30 hours per week	Total Graduates Employed in the Field
2016	0	0	0
2017	0	0	0

#### **Part-Time vs. Full-Time Employment**



### Single Position vs. Concurrent Aggregated Positions

Calendar Year	Graduates Employed in the field in a single position	Graduates Employed in the field in concurrent aggregated positions	Total Graduates Employed in the Field
2016	0	0	0
2017	0	0	0

### **Self-Employed/Freelance Positions**

Calendar Year	Graduates Employed who are self- employed or working freelance	Total Graduates Employed in the Field
2016	0	0
2017	0	0

# **Institutional Employment**

Calendar Year	Graduates Employed in the field who are employed by the institution, an employer owned by the institution, or an employer who shares ownership with the institution	Total Graduates Employed in the Field
2016	0	0
2017	0	0

Student's Initials: \_\_\_\_\_ Date: \_\_\_\_\_

### **Pima Medical Institute**

111 Campus Way San Marcos, CA 92078 760-299-4500 www.pmi.edu



Trusted. Respected. Preferred.

#### **License Examination Passage Rates**

Includes data for the two calendar years prior to reporting

First Available Exam Date	Date Exam Results Announced	Number of Graduates in Calendar Year	Number of Graduates Taking Exam	Number Who Passed Exam	Number Who Failed Exam	Passage Rate
N/A						
N/A						
N/A						
N/A						
N/A						
N/A						

Student's Initials: \_\_\_\_\_Date: \_\_\_\_\_

# **Initial only after you have had sufficient time to read and understand the information.**

# **License Examination Passage Rates**

Includes data for the two calendar years prior to reporting

Calendar Year	Number of Graduates in Calendar Year	Number of Graduates Taking Exam	Number Who Passed First Available Exam	Number Who Failed First Available Exam	Passage Rate
N/A					
N/A					

Student's Initials: \_\_\_\_\_ Date: \_\_\_\_\_



#### Pima Medical Institute 111 Campus Way San Marcos, CA 92078 760-299-4500

www.pmi.edu

### Salary and Wage Information

Annual Salary and Wages Reported for Graduates Employed in the Field								
Calendar Year	Graduates Available For Employment	Graduates Employed in the Field	\$15,000 _ \$20,000	\$20,001 _ \$25,000	\$25,001  \$30,000	\$30,001 - \$35,000	\$40,001 - \$45,000	No Salary Information Reported
2016	0	0	0	0	0	0	0	0
2017	0	0	0	0	0	0	0	0

Includes data for the two calendar years prior to reporting Annual Salary and Wages Reported for Graduates Employed in the Field

A list of sources used to substantiate salary disclosures is available from the school. To obtain this list, please ask an institutional representative where to view this list.

Student's Initials: \_\_\_\_\_Date: \_\_\_\_\_

# **Initial only after you have had sufficient time to read and understand the information.**

### **Cost of Educational Program:**

Total Charges for the program for students completing on-time in 2017: <u>\$0</u>. Total Charges may be higher for students that do not complete on-time.

Student's Initials: \_\_\_\_\_Date: \_\_\_\_\_



### **Federal Student Loan Debt at Pima Medical Institute**

Most recent three year cohort default rate, as reported by the United States Department of Education. <sup>1</sup>	The percentage of enrolled students in 2017 receiving federal student loans to pay for this program.	The average amount of federal student loan debt of 2017 graduates who took out federal student loans at this institution.	The percentage of graduates in 2017 with federal student loans as calculated by the institution.
2015- 7.9%	This is a new program and data is unavailable.	This is a new program and data is unavailable.	This is a new program and data is unavailable.

<sup>1</sup>The percentage of students who defaulted on their federal student loans is called the Cohort Default Rate (CDR). It shows the percentage of this school's students who were more than 270 days (about 9 months) behind on their federal student loans within three years of when the first payment was due. This is the most recent CDR reported by the U.S. Department of Education.

Student's Initials: \_\_\_\_\_Date: \_\_\_\_\_



This fact sheet is filed with the Bureau for Private Postsecondary Education. Regardless of any information you may have relating to completing rates, placement rates, starting salaries, or license exam passage rates, this fact sheet contains the information as calculated pursuant to state law.

Any questions a student may have regarding this fact sheet that have not been satisfactorily answered by the institution may be directed to the Bureau for Private Postsecondary Education at 2535 Capitol Oaks Drive, Suite 400, Sacramento, CA 95833, <u>www.bppe.ca.gov</u>, toll-free telephone number (888) 370-7589 or by fax (916) 263-1897.

<u>I have read and understand this School Performance Fact Sheet. The School</u> <u>Performance Fact Sheet was reviewed and discussed with a school official prior to</u> <u>signing an enrollment agreement.</u>

Student Name - Print

Student Signature

Date

School Official

Date



### The following are the definitions for the Student Performance Fact Sheet:

- "Number of Students Who Began the Program" means the number of students who began a program who were scheduled to complete the program within 100% of the published program length within the reporting calendar year and excludes all students who cancelled during the cancellation period.
- **"Students Available for Graduation"** is the number of students who began the program minus the number of students who have died, been incarcerated, or been called to active military duty.
- "Number of On-time Graduates" is the number of students who completed the program within 100% of the published program length within the reporting calendar year.
- **"On-time Completion Rate"** is the number of on-time graduates divided by the number of students available for graduation.
- "150% Graduates" is the number of students who completed the program within 150% of the program length (includes on-time graduates).
- "150% Completion Rate" is the number of students who completed the program in the reported calendar year within 150% of the published program length, including on-time graduates, divided by the number of students available for graduation.
- "Graduates Available for Employment" means the number of graduates minus the number of graduates unavailable for employment.
- "Graduates Unavailable for Employment" means the graduates who, after graduation, die, become incarcerated, are called to active military duty, are international students that leave the United States or do not have a visa allowing employment in the United States, or are continuing their education in an accredited or bureau-approved postsecondary institution.
- "Graduates Employed in the Field" means graduates who beginning within six months after a student completes the applicable educational program are gainfully employed, whose employment has been reported, and for whom the institution has documented verification of employment. For occupations for which the state requires passing an examination, the six months-period begins after the announcement of the examination results for the first examination available after a student completes an applicable educational program.



- **"Placement Rate Employed in the Field"** is calculated by dividing the number of graduates gainfully employed in the field by the number of graduates available for employment.
- **"Number of Graduates Taking Exam"** is the number of graduates who took the first available exam in the reported calendar year.
- **"First Available Exam Date"** is the date for the first available exam after a student completed a program.
- **"Passage Rate"** is calculated by dividing the number of graduates who passed the exam by the number of graduates who took the reported licensing exam.
- "Number Who Passed First Available Exam" is the number of graduates who took and passed the first available licensing exam after completing the program.
- "Salary" is as reported by graduate or graduate's employer.
- "No Salary Information Reported" is the number of graduates for whom, after making reasonable attempts, the school was not able to obtain salary information.



# STUDENT'S RIGHT TO CANCEL

The student shall have the right to cancel an agreement for a program of instruction that is subject of the agreement including any equipment, without any penalty or obligations, through attendance at the first class session or the seventh calendar day after enrollment, whichever is later.

The student can voluntarily terminate from the School by notifying the School in writing at Pima Medical Institute, 111 Campus Way, San Marcos, CA 92078. The effective date of termination is the date of mailing of student's notification, with proper postage and address to the school. Refunds are calculated from the last date of attendance.

If the student fails to return issued materials, then the student will be responsible for the cost of those materials. Uniforms which have been worn may not be returned. Withdrawal may be effectuated by the student's written notice or by the student's conduct, including, but not necessarily limited to, a student's lack of attendance of 14 consecutive days or more or fails to return from Leave of Absence.

After the cancellation period, you also have the right to stop school at any time; and you have the right to receive a pro rata refund if you have completed 60 percent or less of the scheduled days in the current payment period in your program through the last day of attendance.

The date by which the student must exercise his or her right to cancel or withdraw is

The cancellation and refund policy applies to both on-ground and the distance education programs.

**Pima Medical Institute** 111 Campus Way San Marcos, CA 92078 760 200 4500

760-299-4500 www.pmi.edu



Trusted. Respected. Preferred.

# SCHOOL PERFORMANCE FACT SHEET 2016 & 2017 CALENDAR YEARS

Respiratory Therapy – Associate Degree 2,016 clock hours – 85 Weeks

### **<u>On-time Completion Rates</u>** (Graduation Rates)

Includes data for the two calendar years prior to reporting

Calendar Year	Number of Students Who Began the Program	Students Available for Graduation	Number of On-time Graduates	On-time Completion Rate
2016	23	23	16	70%
2017	40	40	26	65%

Student's Initials: \_\_\_\_\_ Date: \_\_\_\_\_

Initial only after you have had sufficient time to read and understand the information.

### **Students Completing Within 150% of the Published Program Length**

Calendar Year	Number of Student Who Began the Program	Students Available for Graduation	150% Graduates	150% Completion Rate
2016	23	23	16	70%
2017	40	40	27	68%



San Marcos, CA 92078 760-299-4500 <u>www.pmi.edu</u>

#### Trusted. Respected. Preferred.

### **Job Placement Rates**

Includes data for the two calendar years prior to reporting

Calendar Year	Number of Students Who Began the Program	Number of Graduates	Graduates Available for Employment	Graduates Employed in the Field	Placement Rate % Employed in the Field
2016	23	16	16	10	63%
2017	40	27	21	16	76%

Students are entitled to a list of the employment positions considered to be in the field of this educational program. To obtain this list, please ask an institutional representative or you can review the list of the institution's website at <u>http://www.pmi.edu/jobclassifications</u>.

Student's Initials: \_\_\_\_\_ Date: \_\_\_\_\_

# **Initial only after you have had sufficient time to read and understand the information.**

### **Gainful Employment Categories**

Includes data for the two calendar years prior to reporting

Calendar Year	Graduates Employed in the field 20 to 29 hours per week	Graduates Employed in the field at least 30 hours per week	Total Graduates Employed in the Field
2016	0	10	10
2017	0	16	16

#### Part-Time vs. Full-Time Employment



#### **Pima Medical Institute** 111 Campus Way San Marcos, CA 92078 760-299-4500

<u>www.pmi.edu</u>

### **Single Position vs. Concurrent Aggregated Positions**

Calendar Year	Graduates Employed in the field in a single position	Graduates Employed in the field in concurrent aggregated positions	Total Graduates Employed in the Field
2016	10	0	10
2017	16	0	16

#### **Self-Employed/Freelance Positions**

Calendar Year	Graduates Employed who are self- employed or working freelance	Total Graduates Employed in the Field
2016	0	10
2017	0	16

### **Institutional Employment**

Calendar Year	Graduates Employed in the field who are employed by the institution, an employer owned by the institution, or an employer who shares ownership with the institution	Total Graduates Employed in the Field
2016	0	10
2017	0	16

Student's Initials: \_\_\_\_\_ Date: \_\_\_\_\_

### **Pima Medical Institute**

111 Campus Way San Marcos, CA 92078 760-299-4500 www.pmi.edu



#### Trusted. Respected. Preferred.

### **License Examination Passage Rates**

Includes data for the two calendar years prior to reporting

First Available Exam Date	Date Exam Results Announced	Number of Graduates in Calendar Year	Number of Graduates Taking Exam	Number Who Passed Exam	Number Who Failed Exam	Passage Rate
N/A						
N/A						
N/A						
N/A						
N/A						
N/A						

Student's Initials: \_\_\_\_\_ Date: \_\_\_\_\_

# **Initial only after you have had sufficient time to read and understand the information.**

### License Examination Passage Rates

Includes data for the two calendar years prior to reporting

Calendar Year	Number of Graduates in Calendar Year	Number of Graduates Taking Exam	Number Who Passed First Available Exam	Number Who Failed First Available Exam	Passage Rate
2016	16	15	15	0	100%
2017	27	26	20	6	77%

Student's Initials: \_\_\_\_\_ Date: \_\_\_\_\_

#### **Pima Medical Institute**

111 Campus Way San Marcos, CA 92078 760-299-4500 www.pmi.edu



#### Salary and Wage Information

Includes data for the two calendar years prior to reporting

Calendar Year	Graduates Available For Employment	Graduates Employed in the Field	\$30,001 - \$35,000	\$35,001 - \$40,000	\$40,001 - \$45,000	\$45,001 - \$50,000	\$50,001 - \$55,000	\$70,001 - \$75,000	No Salary Information Reported
2016	16	10	1	1	1	2	2	0	3
2017	21	16	1	0	7	1	3	2	2

Annual Salary and Wages Reported for Graduates Employed in the Field

A list of sources used to substantiate salary disclosures is available from the school. To obtain this list, please ask an institutional representative where to view this list.

Student's Initials: \_\_\_\_\_ Date: \_\_\_\_\_

**Initial only after you have had sufficient time to read and understand the information.** 

### **Cost of Educational Program:**

Total Charges for the program for students completing on-time in 2017: <u>\$42,423.</u>

Total Charges may be higher for students that do not complete on-time.

Student's Initials: \_\_\_\_\_ Date: \_\_\_\_\_



### Federal Student Loan Debt at Pima Medical Institute

Most recent three year cohort default rate, as reported by the United States Department of Education. <sup>1</sup>	The percentage of enrolled students in 2017 receiving federal student loans to pay for this program.	The average amount of federal student loan debt of 2017 graduates who took out federal student loans at this institution.	The percentage of graduates in 2017 with federal student loans as calculated by the institution.
2015- 7.9%	81%	\$21,263	78%

<sup>1</sup>The percentage of students who defaulted on their federal student loans is called the Cohort Default Rate (CDR). It shows the percentage of this school's students who were more than 270 days (about 9 months) behind on their federal student loans within three years of when the first payment was due. This is the most recent CDR reported by the U.S. Department of Education.

Student's Initials: \_\_\_\_\_ Date: \_\_\_\_\_



This fact sheet is filed with the Bureau for Private Postsecondary Education. Regardless of any information you may have relating to completing rates, placement rates, starting salaries, or license exam passage rates, this fact sheet contains the information as calculated pursuant to state law.

Any questions a student may have regarding this fact sheet that have not been satisfactorily answered by the institution may be directed to the Bureau for Private Postsecondary Education at 2535 Capitol Oaks Drive, Suite 400, Sacramento, CA 95833, <u>www.bppe.ca.gov</u>, toll-free telephone number (888) 370-7589 or by fax (916) 263-1897.

### <u>I have read and understand this School Performance Fact Sheet. The School</u> <u>Performance Fact Sheet was reviewed and discussed with a school official prior to</u> <u>signing an enrollment agreement.</u>

Student Name - Print

Student Signature

Date

School Official

Date



#### The following are the definitions for the Student Performance Fact Sheet:

- "Number of Students Who Began the Program" means the number of students who began a program who were scheduled to complete the program within 100% of the published program length within the reporting calendar year and excludes all students who cancelled during the cancellation period.
- **"Students Available for Graduation"** is the number of students who began the program minus the number of students who have died, been incarcerated, or been called to active military duty.
- "Number of On-time Graduates" is the number of students who completed the program within 100% of the published program length within the reporting calendar year.
- **"On-time Completion Rate"** is the number of on-time graduates divided by the number of students available for graduation.
- "150% Graduates" is the number of students who completed the program within 150% of the program length (includes on-time graduates).
- "150% Completion Rate" is the number of students who completed the program in the reported calendar year within 150% of the published program length, including on-time graduates, divided by the number of students available for graduation.
- "Graduates Available for Employment" means the number of graduates minus the number of graduates unavailable for employment.
- "Graduates Unavailable for Employment" means the graduates who, after graduation, die, become incarcerated, are called to active military duty, are international students that leave the United States or do not have a visa allowing employment in the United States, or are continuing their education in an accredited or bureau-approved postsecondary institution.
- "Graduates Employed in the Field" means graduates who beginning within six months after a student completes the applicable educational program are gainfully employed, whose employment has been reported, and for whom the institution has documented verification of employment. For occupations for which the state requires passing an examination, the six months-period begins after the announcement of the examination results for the first examination available after a student completes an applicable educational program.



- **"Placement Rate Employed in the Field"** is calculated by dividing the number of graduates gainfully employed in the field by the number of graduates available for employment.
- "Number of Graduates Taking Exam" is the number of graduates who took the first available exam in the reported calendar year.
- **"First Available Exam Date"** is the date for the first available exam after a student completed a program.
- **"Passage Rate"** is calculated by dividing the number of graduates who passed the exam by the number of graduates who took the reported licensing exam.
- "Number Who Passed First Available Exam" is the number of graduates who took and passed the first available licensing exam after completing the program.
- "Salary" is as reported by graduate or graduate's employer.
- "No Salary Information Reported" is the number of graduates for whom, after making reasonable attempts, the school was not able to obtain salary information.



### STUDENT'S RIGHT TO CANCEL

The student shall have the right to cancel an agreement for a program of instruction that is subject of the agreement including any equipment, without any penalty or obligations, through attendance at the first class session or the seventh calendar day after enrollment, whichever is later.

The student can voluntarily terminate from the School by notifying the School in writing at Pima Medical Institute, 111 Campus Way, San Marcos, CA 92078. The effective date of termination is the date of mailing of student's notification, with proper postage and address to the school. Refunds are calculated from the last date of attendance.

If the student fails to return issued materials, then the student will be responsible for the cost of those materials. Uniforms which have been worn may not be returned. Withdrawal may be effectuated by the student's written notice or by the student's conduct, including, but not necessarily limited to, a student's lack of attendance of 14 consecutive days or more or fails to return from Leave of Absence.

After the cancellation period, you also have the right to stop school at any time; and you have the right to receive a pro rata refund if you have completed 60 percent or less of the scheduled days in the current payment period in your program through the last day of attendance.

The date by which the student must exercise his or her right to cancel or withdraw is

The cancellation and refund policy applies to both on-ground and the distance education programs.

### **Pima Medical Institute**



Trusted. Respected. Preferred.

111 Campus Way San Marcos, CA 92078 760-299-4500 www.pmi.edu

#### SCHOOL PERFORMANCE FACT SHEET 2016 & 2017 CALENDAR YEARS

Pharmacy Technician – Certificate – 840 clock hours Day Classes: 36 weeks, Evening Classes: 41 Weeks

This program is new. Therefore, the number of students who graduate, the number of students who are placed, or the starting salary you can earn after finishing the educational program are unknown at this time. Information regarding general salary and placement statistics may be available from government sources or from the institution, but is not equivalent to actual performance data.

This program was approved by the Bureau on March 8, 2017. As of 2020, two full years of data for this program will be available.

### **<u>On-time Completion Rates</u>** (Graduation Rates)

Includes data for the two calendar years prior to reporting

Calendar Year	Number of Students Who Began the	Students Available for Graduation	Number of On-time Graduates	On-time Completion Rate
2016	0	0	0	0
2017	0	0	0	0

Student's Initials: \_\_\_\_\_Date: \_\_\_\_\_

**Initial only after you have had sufficient time to read and understand the information.** 

### Students Completing Within 150% of the Published Program Length

Calendar Year	Number of Students Who Began the	Students Available for Graduation	150% Graduates	150% Completion Rate
2016	0	0	0	0
2017	0	0	0	0

Student's Initials: \_\_\_\_\_Date: \_\_\_\_\_



Trusted. Respected. Preferred.

### Job Placement Rates

Includes data for the two calendar years prior to reporting

Calendar Year	Number of Students Who Began the Program	Number of Graduates	Graduates Available for Employment	Graduates Employed in the Field	Placement Rate % Employed in the Field
2016	0	0	0	0	0
2017	0	0	0	0	0

Students are entitled to a list of the employment positions considered to be in the field of this educational program. To obtain this list, please ask an institutional representative or you can review the list of the institution's website at <u>http://www.pmi.edu/jobclassifications</u>.

Student's Initials: \_\_\_\_\_Date: \_\_\_\_\_

# **Initial only after you have had sufficient time to read and understand the information.**

# **Gainful Employment Categories**

Includes data for the two calendar years prior to reporting

### Part-Time vs. Full-Time Employment

Calendar Year	Graduates Employed in the field 20 to 29 hours per week	Graduates Employed in the field at least 30 hours per week	
2016	0	0	0
2017	0	0	0

### Single Position vs. Concurrent Aggregated Positions

Calendar Year	Graduates Employed in the field in a single position	Graduates Employed in the field in concurrent aggregated positions	Total Graduates Employed in the Field
2016	0	0	0
2017	0	0	0



#### **Self-Employed/Freelance Positions**

Calendar Year	Graduates Employed who are self-employed or working freelance	Total Graduates Employed in the Field
2016	0	0
2017	0	0

#### **Institutional Employment**

Calendar Year	Graduates Employed in the field who are employed by the institution, an employer owned by the institution, or an employer who shares ownership with the institution	Total Graduates Employed in the Field
2016	0	0
2017	0	0

Student's Initials: \_\_\_\_\_Date: \_\_\_\_\_

# 

# Pima Medical Institute 111 Campus Way

San Marcos, CA 92078 760-299-4500 www.pmi.edu

Trusted. Respected. Preferred.

#### License Examination Passage Rates

Includes data for the two calendar years prior to reporting

First Available Exam Date	Date Exam Results Announced	Number of Graduates in Calendar Year	Number of Graduates Taking Exam	Number Who Passed Exam	Number Who Failed Exam	Passage Rate
N/A						
N/A						
N/A						
N/A						
N/A						
N/A						

Student's Initials: \_\_\_\_\_Date: \_\_\_\_\_

# **Initial only after you have had sufficient time to read and understand the information.**

#### **License Examination Passage Rates**

Includes data for the two calendar years prior to reporting

Calendar Year	Number of Graduates in Calendar Year	Number of Graduates Taking Exam	Number Who Passed First Available Exam	Number Who Failed First Available Exam	Passage Rate
N/A					
N/A					

Student's Initials: \_\_\_\_\_Date:\_\_\_\_\_

#### San Marcos – Pharmacy Technician Certificate – 840 clock hours Day Classes: 36 weeks, Evening Classes: 41 Weeks

#### Pima Medical Institute 111 Campus Way San Marcos, CA 92078 760-299-4500 www.pmi.edu

Trusted. Respected. Preferred.

# Salary and Wage Information

Includes data for the two calendar years prior to reporting Annual Salary and Wages Reported for Graduates Employed in the Field

Calendar Year	Graduates Available For Employment	Graduates Employed in the Field	\$15,000 - \$20,000	\$20,001- \$25,000	\$25,001 - \$30,000	\$30,001 - \$35,000	\$35,001- \$40,000	\$50,001- \$55,000	No Salary Information Reported
2016	0	0	0	0	0	0	0	0	0
2017	0	0	0	0	0	0	0	0	0

A list of sources used to substantiate salary disclosures is available from the school. To obtain this list, please ask an institutional representative where to view this list.

Student's Initials: \_\_\_\_\_Date:\_\_\_\_\_

# Initial only after you have had sufficient time to read and understand the information.

#### **Cost of Educational Program:**

Total Charges for the program for students completing on-time in 2017: <u>\$0.</u>

Total Charges may be higher for students that do not complete on-time.

Student's Initials: \_\_\_\_\_Date:\_\_\_\_\_





Trusted. Respected. Preferred.

#### Federal Student Loan Debt at Pima Medical Institute

Most recent three year cohort default rate, as reported by the United States Department of Education. <sup>1</sup>	The percentage of enrolled students in 2017 receiving federal student loans to pay for this program.	The average amount of federal student loan debt of 2017 graduates who took out federal student loans at this institution.	The percentage of graduates in 2017 with federal student loans as calculated by the institution.
2015- 7.9%	This is a new program and data is unavailable.	This is a new program and data is unavailable.	This is a new program and data is unavailable.

<sup>1</sup>The percentage of students who defaulted on their federal student loans is called the Cohort Default Rate (CDR). It shows the percentage of this school's students who were more than 270 days (about 9 months) behind on their federal student loans within three years of when the first payment was due. This is the most recent CDR reported by the U.S. Department of Education.

Student's Initials: \_\_\_\_\_Date: \_\_\_\_\_



Trusted. Respected. Preferred.

This fact sheet is filed with the Bureau for Private Postsecondary Education. Regardless of any information you may have relating to completing rates, placement rates, starting salaries, or license exam passage rates, this fact sheet contains the information as calculated pursuant to state law.

Any questions a student may have regarding this fact sheet that have not been satisfactorily answered by the institution may be directed to the Bureau for Private Postsecondary Education at 2535 Capitol Oaks Drive, Suite 400, Sacramento, CA 95833, <u>www.bppe.ca.gov</u>, toll-free telephone number (888) 370-7589 or by fax (916) 263-1897.

<u>I have read and understand this School Performance Fact Sheet. The School</u> <u>Performance Fact Sheet was reviewed and discussed with a school official prior to</u> <u>signing an enrollment agreement.</u>

Student Name - Print

Student Signature

Date

School Official

Date



#### The following are the definitions for the Student Performance Fact Sheet:

- "Number of Students Who Began the Program" means the number of students who began a program who were scheduled to complete the program within 100% of the published program length within the reporting calendar year and excludes all students who cancelled during the cancellation period.
- **"Students Available for Graduation"** is the number of students who began the program minus the number of students who have died, been incarcerated, or been called to active military duty.
- "Number of On-time Graduates" is the number of students who completed the program within 100% of the published program length within the reporting calendar year.
- **"On-time Completion Rate"** is the number of on-time graduates divided by the number of students available for graduation.
- "150% Graduates" is the number of students who completed the program within 150% of the program length (includes on-time graduates).
- "150% Completion Rate" is the number of students who completed the program in the reported calendar year within 150% of the published program length, including on-time graduates, divided by the number of students available for graduation.
- "Graduates Available for Employment" means the number of graduates minus the number of graduates unavailable for employment.
- "Graduates Unavailable for Employment" means the graduates who, after graduation, die, become incarcerated, are called to active military duty, are international students that leave the United States or do not have a visa allowing employment in the United States, or are continuing their education in an accredited or bureau-approved postsecondary institution.
- "Graduates Employed in the Field" means graduates who beginning within six months after a student completes the applicable educational program are gainfully employed, whose employment has been reported, and for whom the institution has documented verification of employment. For occupations for which the state requires passing an examination, the six months-period begins after the announcement of the examination results for the first examination available after a student completes an applicable educational program.



- **"Placement Rate Employed in the Field"** is calculated by dividing the number of graduates gainfully employed in the field by the number of graduates available for employment.
- "Number of Graduates Taking Exam" is the number of graduates who took the first available exam in the reported calendar year.
- **"First Available Exam Date"** is the date for the first available exam after a student completed a program.
- **"Passage Rate"** is calculated by dividing the number of graduates who passed the exam by the number of graduates who took the reported licensing exam.
- "Number Who Passed First Available Exam" is the number of graduates who took and passed the first available licensing exam after completing the program.
- **"Salary"** is as reported by graduate or graduate's employer.
- "No Salary Information Reported" is the number of graduates for whom, after making reasonable attempts, the school was not able to obtain salary information.



## STUDENT'S RIGHT TO CANCEL

The student shall have the right to cancel an agreement for a program of instruction that is subject of the agreement including any equipment, without any penalty or obligations, through attendance at the first class session or the seventh calendar day after enrollment, whichever is later.

The student can voluntarily terminate from the School by notifying the School in writing at Pima Medical Institute, 111 Campus Way, San Marcos, CA, 92078. The effective date of termination is the date of mailing of student's notification, with proper postage and address to the school. Refunds are calculated from the last date of attendance.

If the student fails to return issued materials, then the student will be responsible for the cost of those materials. Uniforms which have been worn may not be returned. Withdrawal may be effectuated by the student's written notice or by the student's conduct, including, but not necessarily limited to, a student's lack of attendance of 14 consecutive days or more or fails to return from Leave of Absence.

After the cancellation period, you also have the right to stop school at any time; and you have the right to receive a pro rata refund if you have completed 60 percent or less of the scheduled days in the current payment period in your program through the last day of attendance.

The date by which the student must exercise his or her right to cancel or withdraw is

The cancellation and refund policy applies to both on-ground and the distance education programs.



111 Campus Way San Marcos, CA 92078 760-299-4500 www.pmi.edu

#### SCHOOL PERFORMANCE FACT SHEET 2016 & 2017 CALENDAR YEARS

Veterinary Assistant – Certificate – 720 clock hours Day Classes: 30 weeks / Evening Classes: 34 Weeks

This program is new. Therefore, the number of students who graduate, the number of students who are placed, or the starting salary you can earn after finishing the educational program are unknown at this time. Information regarding general salary and placement statistics may be available from government sources or from the institution, but is not equivalent to actual performance data.

This program was approved by the Bureau on March 8, 2017. As of 2020, two full years of data for this program will be available.

#### **<u>On-time Completion Rates</u>** (Graduation Rates)

Includes data for the two calendar years prior to reporting

Calendar Year	Number of Students Who Began the Program	Students Available for Graduation	Number of On-time Graduates	On-time Completion Rate
2016	0	0	0	0
2017	32	0	0	0

Student's Initials: \_\_\_\_\_Date: \_\_\_\_\_

# **Initial only after you have had sufficient time to read and understand the information.**

#### **Students Completing Within 150% of the Published Program Length**

Calendar Year	Number of Students Who Began the Program	Students Available for Graduation	150% Graduates	150% Completion Rate
2016	0	0	0	0
2017	32	0	0	0

Student's Initials: \_\_\_\_\_Date: \_\_\_\_\_

111 Campus Way San Marcos, CA 92078 760-299-4500 www.pmi.edu



# Trusted. Respected. Preferred.

#### Job Placement Rates

Includes data for the two calendar years prior to reporting

Calendar Year	Number of Students Who Began the Program	Number of Graduates	Graduates Available for Employment	Graduates Employed in the Field	Placement Rate % Employed in the Field
2016	0	0	0	0	0
2017	32	0	0	0	0

Students are entitled to a list of the employment positions considered to be in the field of this educational program. To obtain this list, please ask an institutional representative or you can review the list of the institution's website at <u>http://www.pmi.edu/jobclassifications</u>.

Student's Initials: \_\_\_\_\_Date:\_\_\_\_\_

### Initial only after you have had sufficient time to read and understand the information.

#### **Gainful Employment Categories**

Includes data for the two calendar years prior to reporting

Calendar Year	Graduates Employed in the field 20 to 29 hours per week		Total Graduates Employed in the Field
2016	0	0	0
2017	0	0	0

#### **Part-Time vs. Full-Time Employment**

#### Single Position vs. Concurrent Aggregated Positions

Calendar Year	Graduates Employed in the field in a single position	Graduates Employed in the field in concurrent aggregated positions	Total Graduates Employed in the Field
2016	0	0	0
2017	0	0	0



#### Self-Employed/Freelance Positions

Calendar Year	Graduates Employed who are self- employed or working freelance	Total Graduates Employed in the Field
2016	0	0
2017	0	0

#### **Institutional Employment**

Calendar Year	Graduates Employed in the field who are employed by the institution, an employer owned by the institution, or an employer who shares ownership with the institution	Total Graduates Employed in the Field
2016	0	0
2017	0	0

Student's Initials: \_\_\_\_\_Date: \_\_\_\_\_



111 Campus Way San Marcos, CA 92078 760-299-4500 www.pmi.edu

#### **License Examination Passage Rates**

Includes data for the two calendar years prior to reporting

First Available Exam Date	Date Exam Results Announced	Number of Graduates in Calendar Year	Number of Graduates Taking Exam	Number Who Passed Exam	Number Who Failed Exam	Passage Rate
N/A						
N/A						
N/A						
N/A						
N/A						
N/A						

Student's Initials: \_\_\_\_\_Date: \_\_\_\_\_

## Initial only after you have had sufficient time to read and understand the information.

#### **License Examination Passage Rates**

Includes data for the two calendar years prior to reporting

Calendar Year	Number of Graduates in Calendar Year	Number of Graduates Taking Exam	Number Who Passed First Available Exam	Number Who Failed First Available Exam	Passage Rate
N/A					
N/A					

Student's Initials: \_\_\_\_\_Date:\_\_\_\_\_

111 Campus Way San Marcos, CA 92078 760-299-4500 www.pmi.edu



#### Salary and Wage Information

#### Includes data for the two calendar years prior to reporting

Annual Salary and	Wages Reported fo	r Graduates Empl	loyed in the Field

Calendar Year	Graduates Available For Employment	Graduates Employed in the Field	\$15,000 - \$20,000	\$20,001 	\$25,001 	\$30,001 - \$35,000	No Salary Information Reported
2016	0	0	0	0	0	0	0
2017	0	0	0	0	0	0	0

A list of sources used to substantiate salary disclosures is available from the school. To obtain this list, please ask an institutional representative where to view this list.

Student's Initials: \_\_\_\_\_Date: \_\_\_\_\_

# Initial only after you have had sufficient time to read and understand the information.

# **Cost of Educational Program:**

Total Charges for the program for students completing on-time in 2017: <u>\$13,958</u>.

Total Charges may be higher for students that do not complete on-time.

Student's Initials: \_\_\_\_\_Date: \_\_\_\_\_



#### **Pima Medical Institute** 111 Campus Way San Marcos, CA 92078 760 200 4500

760-299-4500 www.pmi.edu

## Federal Student Loan Debt at Pima Medical Institute

Most recent three year cohort default rate, as reported by the United States Department of Education. <sup>1</sup>	The percentage of enrolled students in 2017 receiving federal student loans to pay for this program.	The average amount of federal student loan debt of 2017 graduates who took out federal student loans at this institution.	The percentage of graduates in 2017 with federal student loans as calculated by the institution.
2015- 7.9%	84%	This is a new program and data is unavailable.	This is a new program and data is unavailable.

<sup>1</sup>The percentage of students who defaulted on their federal student loans is called the Cohort Default Rate (CDR). It shows the percentage of this school's students who were more than 270 days (about 9 months) behind on their federal student loans within three years of when the first payment was due. This is the most recent CDR reported by the U.S. Department of Education.

Student's Initials: \_\_\_\_\_Date:\_\_\_\_\_



# **Pima Medical Institute** 111 Campus Way San Marcos, CA 92078

760-299-4500 www.pmi.edu

This fact sheet is filed with the Bureau for Private Postsecondary Education. Regardless of any information you may have relating to completing rates, placement rates, starting salaries, or license exam passage rates, this fact sheet contains the information as calculated pursuant to state law.

Any questions a student may have regarding this fact sheet that have not been satisfactorily answered by the institution may be directed to the Bureau for Private Postsecondary Education at 2535 Capitol Oaks Drive, Suite 400, Sacramento, CA 95833, www.bppe.ca.gov, toll-free telephone number (888) 370-7589 or by fax (916) 263-1897.

I have read and understand this School Performance Fact Sheet. The School Performance Fact Sheet was reviewed and discussed with a school official prior to signing an enrollment agreement.

Student Name - Print

Student Signature

Date

School Official

Date



#### The following are the definitions for the Student Performance Fact Sheet:

- "Number of Students Who Began the Program" means the number of students who began a program who were scheduled to complete the program within 100% of the published program length within the reporting calendar year and excludes all students who cancelled during the cancellation period.
- **"Students Available for Graduation"** is the number of students who began the program minus the number of students who have died, been incarcerated, or been called to active military duty.
- "Number of On-time Graduates" is the number of students who completed the program within 100% of the published program length within the reporting calendar year.
- **"On-time Completion Rate"** is the number of on-time graduates divided by the number of students available for graduation.
- "150% Graduates" is the number of students who completed the program within 150% of the program length (includes on-time graduates).
- "150% Completion Rate" is the number of students who completed the program in the reported calendar year within 150% of the published program length, including on-time graduates, divided by the number of students available for graduation.
- "Graduates Available for Employment" means the number of graduates minus the number of graduates unavailable for employment.
- "Graduates Unavailable for Employment" means the graduates who, after graduation, die, become incarcerated, are called to active military duty, are international students that leave the United States or do not have a visa allowing employment in the United States, or are continuing their education in an accredited or bureau-approved postsecondary institution.
- "Graduates Employed in the Field" means graduates who beginning within six months after a student completes the applicable educational program are gainfully employed, whose employment has been reported, and for whom the institution has documented verification of employment. For occupations for which the state requires passing an examination, the six months-period begins after the announcement of the examination results for the first examination available after a student completes an applicable educational program.



- **"Placement Rate Employed in the Field"** is calculated by dividing the number of graduates gainfully employed in the field by the number of graduates available for employment.
- **"Number of Graduates Taking Exam"** is the number of graduates who took the first available exam in the reported calendar year.
- **"First Available Exam Date"** is the date for the first available exam after a student completed a program.
- **"Passage Rate"** is calculated by dividing the number of graduates who passed the exam by the number of graduates who took the reported licensing exam.
- **"Number Who Passed First Available Exam"** is the number of graduates who took and passed the first available licensing exam after completing the program.
- **"Salary"** is as reported by graduate or graduate's employer.
- "No Salary Information Reported" is the number of graduates for whom, after making reasonable attempts, the school was not able to obtain salary information.



#### STUDENT'S RIGHT TO CANCEL

The student shall have the right to cancel an agreement for a program of instruction that is subject of the agreement including any equipment, without any penalty or obligations, through attendance at the first class session or the seventh calendar day after enrollment, whichever is later.

The student can voluntarily terminate from the School by notifying the School in writing at Pima Medical Institute, The student can voluntarily terminate from the School by notifying the School in writing at Pima Medical Institute, 111 Campus Way, San Marcos, CA, 92078. The effective date of termination is the date of mailing of student's notification, with proper postage and address to the school. Refunds are calculated from the last date of attendance.

If the student fails to return issued materials, then the student will be responsible for the cost of those materials. Uniforms which have been worn may not be returned. Withdrawal may be effectuated by the student's written notice or by the student's conduct, including, but not necessarily limited to, a student's lack of attendance of 14 consecutive days or more or fails to return from Leave of Absence.

After the cancellation period, you also have the right to stop school at any time; and you have the right to receive a pro rata refund if you have completed 60 percent or less of the scheduled days in the current payment period in your program through the last day of attendance.

The date by which the student must exercise his or her right to cancel or withdraw is

The cancellation and refund policy applies to both on-ground and the distance

education programs.



111 Campus Way San Marcos, CA 92078 760-299-4500 www.pmi.edu

#### Trusted. Respected. Preferred. SCHOOL PERFORMANCE FACT SHEET

#### 2016 & 2017 CALENDAR YEARS

Veterinary Technician – Associate Degree 1,775 clock hours – 77 Weeks

This program is new. Therefore, the number of students who graduate, the number of students who are placed, or the starting salary you can earn after finishing the educational program are unknown at this time. Information regarding general salary and placement statistics may be available from government sources or from the institution, but is not equivalent to actual performance data.

This program was approved by the Bureau on March 8, 2017. As 2021, two full years of data for this program will be available.

#### **<u>On-time Completion Rates</u>** (Graduation Rates)

Includes data for the two calendar years prior to reporting

Calendar	Number of Students	Students	Number of	<b>On-time</b>
Year	Who Began the Program	Available for Graduation	On-time Graduates	Completion Rate
2016	0	0	0	0
2017	0	0	0	0

Student's Initials:\_\_\_\_\_ Date:\_\_\_\_\_

Initial only after you have had sufficient time to read and understand the information.

#### Students Completing Within 150% of the Published Program Length

Calendar Year	Number of Students Who Began the Program	Students Available for Graduation	150% Graduates	150% Completion Rate
2016	0	0	0	0
2017	0	0	0	0

Student's Initials: \_\_\_\_\_ Date: \_\_\_\_\_



Trusted. Respected. Preferred. Job Placement Rates

Includes data for the two calendar years prior to reporting

Calendar Year	Number of Students Who Began the Program	Number of Graduates	Graduates Available for Employment	Graduates Employed in the Field	Placement Rate % Employed in the Field
2016	0	0	0	0	0
2017	0	0	0	0	0

Students are entitled to a list of the employment positions considered to be in the field of this educational program. To obtain this list, please ask an institutional representative or you can review the list of the institution's website at <u>http://www.pmi.edu/jobclassifications</u>.

Student's Initials:\_\_\_\_\_ Date:\_\_\_\_\_

# Initial only after you have had sufficient time to read and understand the information.

# **Gainful Employment Categories**

Includes data for the two calendar years prior to reporting

Calendar Year	Graduates Employed in the field 20 to 29 hours per week	Graduates Employed in the field at least 30 hours per week	Total Graduates Employed in the Field
2016	0	0	0
2017	0	0	0

#### Part-Time vs. Full-Time Employment

#### Single Position vs. Concurrent Aggregated Positions

Calendar Year	Graduates Employed in the field in a single position	Graduates Employed in the field in concurrent aggregated positions	Total Graduates Employed in the Field
2016	0	0	0
2017	0	0	0

111 Campus Way San Marcos, CA 92078 760-299-4500 www.pmi.edu



Trusted. Respected. Preferred.

**Self-Employed/Freelance Positions** 

Calendar Year	Graduates Employed who are self- employed or working freelance	Total Graduates Employed in the Field
2016	0	0
2017	0	0

#### **Institutional Employment**

Calendar Year	Graduates Employed in the field who are employed by the institution, an employer owned by the institution, or an employer who shares ownership with the institution	Total Graduates Employed in the Field
2016	0	0
2017	0	0


Student's Initials:\_\_\_\_\_ Date:\_\_\_\_\_

**Initial only after you have had sufficient time to read and understand the information.** 

#### **License Examination Passage Rates**

Calendar Year	Number of Graduates in Calendar Year	Number of Graduates Taking Exam	Number Who Passed First Available Exam	Number Who Failed First Available Exam	Passage Rate
2016	0	0	0	0	0
2017	0	0	0	0	0

Student's Initials:\_\_\_\_\_ Date:\_\_\_\_\_



Calendar

Year

A list of sources used to substantiate salary disclosures is available from the school. To obtain this list, please ask an institutional representative where to view this list.

Includes data for the two calendar years prior to reporting

\$15,000 -\$20,000

0

0

\$25,000

\$20,001

0

0

\$30,000

\$25,001

0

0

Student's Initials:\_\_\_\_\_ Date:\_\_\_\_\_

# Initial only after you have had sufficient time to read and understand the information.

# Cost of Educational Program:

Total Charges for the program for students completing on-time in 2017: <u>\$0</u>. Total Charges may be higher for students that do not complete on-time.

Annual Salary and Wages Reported for Graduates Employed in the Field

Graduates

**Employed** in

the Field

0

0

Student's Initials:\_\_\_\_\_ Date:\_\_\_\_\_

**Initial only after you have had sufficient time to read and understand the information.** 



Salary and Wage Information

Graduates

**Available For** 

**Employment** 

Pima Medical Institute 111 Campus Way San Marcos, CA 92078 760-299-4500 www.pmi.edu

No Salary

Information

Reported

0

0

\$35,001 -\$40,000

0

0

\$35,000

\$30,001

0

0

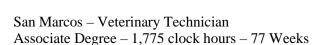


#### Federal Student Loan Debt at Pima Medical Institute

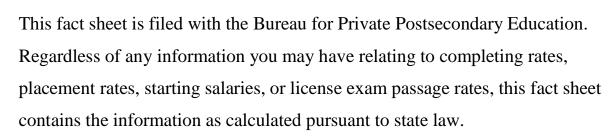
Most recent three year cohort default rate, as reported by the United States Department of Education. <sup>1</sup>	The percentage of enrolled students in 2017 receiving federal student loans to pay for this program.	The average amount of federal student loan debt of 2017 graduates who took out federal student loans at this institution.	The percentage of graduates in 2017 with federal student loans as calculated by the institution.
2015- 7.9%	This is a new program and data is unavailable.	This is a new program and data is unavailable.	This is a new program and data is unavailable.

<sup>1</sup>The percentage of students who defaulted on their federal student loans is called the Cohort Default Rate (CDR). It shows the percentage of this school's students who were more than 270 days (about 9 months) behind on their federal student loans within three years of when the first payment was due. This is the most recent CDR reported by the U.S. Department of Education.

Student's Initials:\_\_\_\_\_ Date:\_\_\_\_\_



Page 6 of 9



Any questions a student may have regarding this fact sheet that have not been satisfactorily answered by the institution may be directed to the Bureau for Private Postsecondary Education at 2535 Capitol Oaks Drive, Suite 400, Sacramento, CA 95833, <u>www.bppe.ca.gov</u>, toll-free telephone number (888) 370-7589 or by fax (916) 263-1897.

<u>I have read and understand this School Performance Fact Sheet. The School</u> <u>Performance Fact Sheet was reviewed and discussed with a school official prior to</u> <u>signing an enrollment agreement.</u>

Student Name - Print

Student Signature

Date

Date

School Official





#### The following are the definitions for the Student Performance Fact Sheet:

- "Number of Students Who Began the Program" means the number of students who began a program who were scheduled to complete the program within 100% of the published program length within the reporting calendar year and excludes all students who cancelled during the cancellation period.
- **"Students Available for Graduation"** is the number of students who began the program minus the number of students who have died, been incarcerated, or been called to active military duty.
- "Number of On-time Graduates" is the number of students who completed the program within 100% of the published program length within the reporting calendar year.
- **"On-time Completion Rate"** is the number of on-time graduates divided by the number of students available for graduation.
- "150% Graduates" is the number of students who completed the program within 150% of the program length (includes on-time graduates).
- "150% Completion Rate" is the number of students who completed the program in the reported calendar year within 150% of the published program length, including on-time graduates, divided by the number of students available for graduation.
- "Graduates Available for Employment" means the number of graduates minus the number of graduates unavailable for employment.
- "Graduates Unavailable for Employment" means the graduates who, after graduation, die, become incarcerated, are called to active military duty, are international students that leave the United States or do not have a visa allowing employment in the United States, or are continuing their education in an accredited or bureau-approved postsecondary institution.
- "Graduates Employed in the Field" means graduates who beginning within six months after a student completes the applicable educational program are gainfully employed, whose employment has been reported, and for whom the institution has documented verification of employment. For occupations for which the state requires passing an examination, the six months-period begins after the announcement of the examination results for the first examination available after a student completes an applicable educational program.



- **"Placement Rate Employed in the Field"** is calculated by dividing the number of graduates gainfully employed in the field by the number of graduates available for employment.
- "Number of Graduates Taking Exam" is the number of graduates who took the first available exam in the reported calendar year.
- **"First Available Exam Date"** is the date for the first available exam after a student completed a program.
- **"Passage Rate"** is calculated by dividing the number of graduates who passed the exam by the number of graduates who took the reported licensing exam.
- "Number Who Passed First Available Exam" is the number of graduates who took and passed the first available licensing exam after completing the program.
- **"Salary"** is as reported by graduate or graduate's employer.
- "No Salary Information Reported" is the number of graduates for whom, after making reasonable attempts, the school was not able to obtain salary information.



## STUDENT'S RIGHT TO CANCEL

The student shall have the right to cancel an agreement for a program of instruction that is subject of the agreement including any equipment, without any penalty or obligations, through attendance at the first class session or the seventh calendar day after enrollment, whichever is later.

The student can voluntarily terminate from the School by notifying the School in writing at Pima Medical Institute, 111 Campus Way, San Marcos, CA, 92078. The effective date of termination is the date of mailing of student's notification, with proper postage and address to the school. Refunds are calculated from the last date of attendance.

If the student fails to return issued materials, then the student will be responsible for the cost of those materials. Uniforms which have been worn may not be returned. Withdrawal may be effectuated by the student's written notice or by the student's conduct, including, but not necessarily limited to, a student's lack of attendance of 14 consecutive days or more or fails to return from Leave of Absence.

After the cancellation period, you also have the right to stop school at any time; and you have the right to receive a pro rata refund if you have completed 60 percent or less of the scheduled days in the current payment period in your program through the last day of attendance.

The date by which the student must exercise his or her right to cancel or withdraw is\_\_\_\_\_.

The cancellation and refund policy applies to both on-ground and the distance education programs.