

Phone: (424) 246-3000, <u>www.uei.edu</u>

SCHOOL PERFORMANCE FACT SHEET CALENDAR YEAR 2016 & 2017

Heating, Ventilation and Air Conditioning – 36 Weeks

On-Time Completion Rates (Graduation Rates)

Includes data for the two calendar years prior to reporting.

Calendar Year	Number of Students Who Began the Program	Students Available for Graduation	Number of On- Time Graduates	On-Time Completion Rate
2016	0*	0*	0*	0*
2017	0*	0*	0*	0*

Student's Initials	:Date:	
Initial only after y	ou have had suffici	ent time to read and understand the information.

Students Completing Within 150% of the Published Program Length

Calendar Year	Number of Students Who Began the Program	Students Available for Graduation	150% Graduates	150% Completion Rate
2016	0*	0*	0*	0*
2017	0*	0*	0*	0*

Student's Initials:	Date:
Initial only after you have ha	ad sufficient time to read and understand the information.

Published: December 1, 2018

Page 1 of 8



Phone: (424) 246-3000, www.uei.edu

Job Placement Rates (includes data for the two calendar years prior to reporting)

Calendar Year	Number of Students Who Began Program	Number of Graduates	Graduates Available for Employment	Graduates Employed in the Field	Placement Rate % Employed in the Field
2016	0*	0*	0*	0*	0*
2017	0*	0*	0*	0*	0*

You may obtain from the institution a list of the employment positions determined to be in the field for which a student received education and training. A copy of such listing is available in the school catalog posted at http://www.uei.edu/

Gainfully Employed Categories (includes data for the two calendar years prior to reporting)

Part-Time vs. Full-Time Employment

		Graduates Employed in the Field 20-29 Hours Per Week	• •	Total Graduates Employed in the Field
Ī	2016	0*	0*	0*
	2017	0*	0*	0*

Single Position vs. Concurrent Aggregated Position

	the Field in a Single		Total Graduates Employed in the Field
2016	0*	0*	0*
2017	0*	0*	0*

Published: December 1, 2018

Page 2 of 8



Phone: (424) 246-3000, www.uei.edu

Self-Employed / Freelance Positions

Calendar Year	Graduates Employed who are Self-Employed or Working Freelance	Total Graduates Employed in the Field
2016	0*	0*
2017	0*	0*

Institutional Employment

Calendar Year	Graduates Employed in the Field who are Employed by the Institution, an Employer Owned by the Institution, or an Employer who Shares Ownership with the Institution.	Total Graduates Employed in the Field
2016	0*	0*
2017	0*	0*

Student's Initials:	Date:			
Initial only after yo	ou have had sufficient t	ime to read and u	inderstand the	information.

Self-Employed / Freelance Positions

This program may result in freelance or self-employment.

- The work available to graduates of this program is usually for freelance or self-employment.
- This type of work may not be consistent.
- The period of employment can range from one day to weeks to several months.
- Hours worked in a day or week may be more or less than the traditional 8 hour work day or 40 hour work week.
- You can expect to spend unpaid time expanding your networks, advertising, promoting your services, or honing your skills.
- Once graduates begin to work freelance or are self-employed, they will be asked to provide documentation that they
 are employed as such so that they may be counted as placed for our job placement records.
- Students initialing this disclosure understand that either a majority or all of this school's graduates are employed in this manner and understand what comprises this work style.

Student's Initials:	Date:		_	
Only initial after y	ou have had sufficie	nt time to read	and understand	I the information.

Published: December 1, 2018 Page 3 of 8



Phone: (424) 246-3000, <u>www.uei.edu</u>

License Examination Passage Rates (includes data for the two calendar years prior to reporting)

Calendar Year	Number of Graduates in Calendar Year	Number of Graduates Taking Exam	Number Who Passed First Available Exam	Number Who Failed First Available Exam	Passage Rate
2016	N/A	N/A	N/A	N/A	N/A
2017	N/A	N/A	N/A	N/A	N/A

No state agency licensure examination is required for the employment of graduates of this program.

<u>Salary and Wage Information (includes data for the two calendar years prior to reporting)</u> Annual salary and wages reported for graduates employed in the field.

Year	Graduates Available for Employment	Graduates Employed in Field	\$10,001- \$15,000	\$15,001- \$20,000	\$20,001- \$25,000	\$25,001- \$30,000	\$30,001- \$35,000	\$35,001- \$40,000	\$40,001- \$45,000	\$45,001- \$50,000	\$50,001+	No Salary Information Reported
2016	N/A*	N/A*	N/A*	N/A*	N/A*	N/A*	N/A*	N/A*	N/A*	N/A*	N/A*	N/A*
2017	N/A*	N/A*	N/A*	N/A*	N/A*	N/A*	N/A*	N/A*	N/A*	N/A*	N/A*	N/A*

A list of sources used to substantiate salary disclosures is available from the school. The institution verifies graduate employment and salary information through employer verifications or student attestations. Additionally, a student may obtain

salary information by visiting the Bureau of Labor Statistics website at: https://www.bis.gov/
Student's Initials:Date: Initial only after you have had sufficient time to read and understand the information.
Cost of Educational Program
Total charges for the program for students completing on-time in 2017: \$19,900*. Additional charges may be incurred
if the program is not completed on-time.
Student's Initials:Date: Initial only after you have had sufficient time to read and understand the information.

Federal Student Loan Debt

Most recent three	The percentage of	The average amount of	The percentage of
year cohort default	enrolled students in	federal student loan debt	graduates in 2017
rate, as reported by	2017 receiving federal	of 2017 graduates who	with federal
the United State	student loans to pay	took out federal student	student loans as
Department of	for this program.	loans at this institution.	calculated by the
Education. ¹			institution.
16.1%	N/A*	\$8,547	96%

¹The percentage of students who defaulted on their federal student loans is called the Cohort Default Rate (CDR). It shows the percentage of this school's students who were more than 270 days (9 months) behind on their federal student loans within three years of when the first payment was due. This is the most recent CDR reported by the U.S. Department of Education.

Published: December 1, 2018



Phone: (424) 246-3000, <u>www.uei.edu</u>

Student's Initials:Date: Initial only after you have had sufficient time to i	read and understand the information.				
This fact sheet is filed with the Bureau for Private Postsecondary Education. Regardless of any information you may have relating to completion rates, placement rates, starting salaries, or license exam passage rates, this fact sheet contains the information as calculated pursuant to state law.					
, ,	ct sheet that have not been satisfactorily answered by the institution may ry Education at 2535 Capitol Oaks Drive, Suite 400, Sacramento, CA er (888) 370-7589 or by fax (916) 263-1897.				
Student Name - Print	_				
Student Signature	Date				
School Official	Date				



Phone: (424) 246-3000, www.uei.edu

* = This program is new. Therefore, the number of students who graduate, the number of students who are placed, or the starting salary you can earn after finishing the educational program are unknown at this time. Information regarding general salary and placement statistics may be available from government sources or from the institution, but is not equivalent to actual performance data. This program was approved by the Bureau on 03/17/2017. As of 12/01/2020, two full years of data for this program will be available.

Definitions

- "Number of Students Who Began the Program" means the number of students who began a program who were scheduled to complete the program within 100% of the published program length within the reporting calendar year and excludes all students who cancelled during the cancellation period.
- "Students Available for Graduation" is the number of students who began the program minus the number of students who have died, been incarcerated, or been called to active military duty.
- "Number of On-time Graduates" is the number of students who completed the program within 100% of the published program length within the reporting calendar year.
- "On-time Completion Rate" is the number of on-time graduates divided by the number of students available for graduation.
- "150% Graduates" is the number of students who completed the program within 150% of the program length (includes on-time graduates).
- "150% Completion Rate" is the number of students who completed the program in the reported calendar year within 150% of the published program length, including on-time graduates, divided by the number of students available for graduation.
- "Graduates Available for Employment" means the number of graduates minus the number of graduates unavailable for employment.
- "Graduates Unavailable for Employment" means the graduates who, after graduation, die, become incarcerated, are
 called to active military duty, are international students that leave the United States or do not have a visa allowing
 employment in the United States, or are continuing their education in an accredited or bureau-approved
 postsecondary institution.
- "Graduates Employed in the Field" means graduates who beginning within six months after a student completes the applicable educational program are gainfully employed, whose employment has been reported, and for whom the institution has documented verification of employment. For occupations for which the state requires passing an examination, the six months period begins after the announcement of the examination results for the first examination available after a student completes an applicable educational program.
- "Placement Rate Employed in the Field" is calculated by dividing the number of graduates gainfully employed in the field by the number of graduates available for employment.
- "Number of Graduates Taking Exam" is the number of graduates who took the first available exam in the reported calendar year.
- "First Available Exam Date" is the date for the first available exam after a student completed a program.
- "Passage Rate" is calculated by dividing the number of graduates who passed the exam by the number of graduates who took the reported licensing exam.

Published: December 1, 2018



Phone: (424) 246-3000, www.uei.edu

- "Number Who Passed First Available Exam" is the number of graduates who took and passed the first available licensing exam after completing the program.
- "Salary" is as reported by graduate or graduate's employer.
- "No Salary Information Reported" is the number of graduates for whom, after making reasonable attempts, the school was not able to obtain salary information.

Published: December 1, 2018

Page 7 of 8



Phone: (424) 246-3000, www.uei.edu

STUDENT'S RIGHT TO CANCEL

California Education Code Section 94919 (d), provides that the student has the right to cancel and obtain a refund of charges paid (excluding the registration fee) through attendance at the first class session, or the seventh day after enrollment, whichever is later. In accordance with California Education Code Section 94919(d), the institution's policy is that all new and re-entry students have the right to cancel the enrollment agreement until midnight of the seventh (7) day from the scheduled start date of the first module not including holidays (but does include weekends and in-service days).

In accordance with California Education Code Section 94919(b), Students shall notify the school in writing of the cancellation of their enrollment agreement ("Notice of Cancellation"). If the Notice of Cancellation is received by mail, it is effective when deposited in the mail properly addressed with postage prepaid. A student may cancel the enrollment agreement in the event the school cancels the program. All monies paid (with the exception of the registration Fee), will be returned to the student within thirty (30) days after either the school receives the applicant's Notice of Cancellation; or if the school cancels this agreement as described below.

A cancellation determination will be made by the institution for new and re-entry students on or before midnight of the fourteenth (14) consecutive calendar day from the scheduled start date of the first module (for re-entry students, it is the first module in which the student is enrolled upon returning to school), not including school-scheduled holidays and school-scheduled breaks (winter, spring, and summer breaks only) based on the following criteria:

- 1. Violation of the Student Code of Conduct.
- 2. Unable to obtain proof of high school graduation or equivalent.
- Incomplete arrangements to fulfill financial obligations.

All new students whose Last Day of Attendance (LDA) falls on or before midnight of the fourteenth (14) consecutive calendar day from the scheduled start date of the first module, not including school-scheduled breaks (winter, spring, and summer breaks only) and any holidays published in the academic calendar in the catalog, will be assigned the status "Early Withdrawal" (EW). The determination date for "EW" will fall on the 14th absence consecutive calendar day from the student's LDA not including school-scheduled breaks (winter, spring, and summer breaks only) and any school-scheduled holidays, when the "EW" status will be automatically assigned by Electronic Student Database.

Note: Cancellations and Early Withdrawals will result in all charges being reversed with the exception of the registration fee which is non-refundable. The registration fee will be returned to all students who cancel their enrollment within three (3) business days from the date the enrollment agreement was signed at the following locations: Bakersfield, Fresno, Gardena, Riverside and Sacramento. In the event where the school cancels the program, any registration fees paid by the student will be refunded.

Published: December 1, 2018



UEI Gardena COLLEG61 West Redondo Beach Blvd, Gardena, CA 90247

(424)246-3000 www.uei.edu

SCHOOL PERFORMANCE FACT SHEET **CALENDAR YEARS 2016 & 2017**

Automotive Technician - 36 Weeks

On-Time Completion Rates (Graduation Rates)

Includes data for the two calendar years prior to reporting.

Calendar Year	Number of Students Who Began the Program	Students Available for Graduation	Number of On- Time Graduates	On-Time Completion Rate
2016	163	157	56	36%
2017	105	103	19	18%

Student's	Initials	::Date: _	
Initial only	after y	you have had suffi	cient time to read and understand the information.

Students Completing Within 150% of the Published Program Length

Calendar Year	Number of Students Who Began the Program	Students Available for Graduation	150% Graduates	150% Completion Rate
2016	163	157	85	54%
2017	105	103	49	47%

Student's Initi	als:	Date:
Initial only after	er you have ha	nd sufficient time to read and understand the information

Published: December 1, 2018 Page 1 of 7



Job Placement Rates (includes data for the two calendar years prior to reporting)

Calendar Year	Number of Students Who Began Program	Number of Graduates	Graduates Available for Employment	Graduates Employed in the Field	Placement Rate % Employed in the Field
2016	163	N/A*	N/A*	N/A*	N/A*
2017	105	55	55	31	56%

Note: * Because of the change in the Bureaus reporting regulations, which became effective on July 14, 2016, this institution was not required to collect the data for its 2016 and prior graduates.

You may obtain from the institution a list of the employment positions determined to be in the field for which a student received education and training. A copy of such listing is available in the school catalog posted at http://www.uei.edu/

Gainfully Employed Categories (includes data for the two calendar years prior to reporting)

Part-Time vs. Full-Time Employment

	Graduates Employed in the Field 20-29 Hours Per Week		Total Graduates Employed in the Field
2016	N/A*	N/A*	N/A*
2017	4	27	31

Single Position vs. Concurrent Aggregated Position

	the Field in a Single		Total Graduates Employed in the Field
2016	N/A*	N/A*	N/A*
2017	31	0	31

Published: December 1, 2018 Page 2 of 7



COLLEG61 West Redondo Beach Blvd, Gardena, CA 90247

(424)246-3000 www.uei.edu

Self-Employed / Freelance Positions

Calendar Year	Graduates Employed who are Self-Employed or Working Freelance	Total Graduates Employed in the Field
2016	N/A*	N/A*
2017	0	31

Institutional Employment

Calendar Year	Graduates Employed in the Field who are Employed by the Institution, an Employer Owned by the Institution, or an Employer who Shares Ownership with the Institution.	Total Graduates Employed in the Field
2016	N/A*	N/A*
2017	0	31

Student's Initi	als:	Date:
Initial only after	er you have ha	d sufficient time to read and understand the information.

Self-Employed / Freelance Positions

This program may result in freelance or self-employment.

- The work available to graduates of this program is usually for freelance or self-employment.
- This type of work may not be consistent.
- The period of employment can range from one day to weeks to several months.
- Hours worked in a day or week may be more or less than the traditional 8 hour work day or 40 hour work week.
- You can expect to spend unpaid time expanding your networks, advertising, promoting your services, or honing your skills.
- Once graduates begin to work freelance or are self-employed, they will be asked to provide documentation that they
 are employed as such so that they may be counted as placed for our job placement records.
- Students initialing this disclosure understand that either a majority or all of this school's graduates are employed in this manner and understand what comprises this work style.

Student's Initials:	Date:	
Only initial after y	ou have had suffi	cient time to read and understand the information.



COLLEGE61 West Redondo Beach Blvd, Gardena, CA 90247

(424)246-3000 www.uei.edu

License Examination Passage Rates (includes data for the two calendar years prior to reporting)

Calendar Year	Number of Graduates in Calendar Year	Number of Graduates Taking Exam	Number Who Passed First Available Exam	Number Who Failed First Available Exam	Passage Rate
2016	N/A	N/A	N/A	N/A	N/A
2017	N/A	N/A	N/A	N/A	N/A

No state agency licensure examination is required for the employment of graduates of this program.

Salary and Wage Information (includes data for the two calendar years prior to reporting) Annual salary and wages reported for graduates employed in the field.

Year	Available for		\$10,001- \$15,000	\$15,001- \$20,000		\$25,001- \$30,000	\$30,001- \$35,000	\$35,001- \$40,000	\$40,001- \$45,000	\$45,001- \$50,000	, ,	No Salary Information Reported
2016	N/A*	N/A*	N/A*	N/A*	N/A*	N/A*	N/A*	N/A*	N/A*	N/A*	N/A*	N/A*
2017	55	31	3	1	20	3	2	0	2	0	0	0

A list of sources used to substantiate salary disclosures is available from the school. The institution verifies graduate employment and salary information through employer verifications or student attestations. Additionally, a student may obtain salary information by visiting the Bureau of Labor Statistics website at: https://www.bls.gov/
Student's Initials:Date:
Cost of Educational Program
Total charges for the program for students completing on-time in 2017: \$19,900. Additional charges may be incurred if the program is not completed on-time.
Student's Initials:Date: Initial only after you have had sufficient time to read and understand the information.

Published: December 1, 2018 Page 4 of 7



Most recent three

vear cohort default

Gardena

UEI Gardena COLLEGE61 West Redondo Beach Blvd,Gardena, CA 90247

The percentage of

enrolled students in

(424)246-3000 www.uei.edu

Federal Student Loan Debt

The average amount of

federal student loan debt

rate, as reported by the United State Department of Education. ¹	2017 receiving federal student loans to pay for this program.	of 2017 graduates who took out federal student loans at this institution.	with federal student loans as calculated by the institution.
16.1%	93%	\$8,547	96%
the percentage of this schoo	l's students who were more tha	tudent loans is called the Cohort in 270 days (9 months) behind o is the most recent CDR reporte	on their federal student loans
Student's Initials:	_Date:		
initial only aπer you nave	had sufficient time to read and	i understand the information.	
	placement rates, starting salarie	ndary Education. Regardless of a es, or license exam passage rate	•
may be directed to the Bure	au for Private Postsecondary E	t that have not been satisfactoril ducation at 2535 Capitol Oaks D 8) 370-7589 or by fax (916) 263-	Prive, Suite 400, Sacramento,
Student Name - Print			
Student Signature		Date	
School Official		Date	

Published: December 1, 2018 Page 5 of 7

The percentage of

graduates in 2017

Definitions

- "Number of Students Who Began the Program" means the number of students who began a program who were scheduled to complete the program within 100% of the published program length within the reporting calendar year and excludes all students who cancelled during the cancellation period.
- "Students Available for Graduation" is the number of students who began the program minus the number of students who have died, been incarcerated, or been called to active military duty.
- "Number of On-time Graduates" is the number of students who completed the program within 100% of the published program length within the reporting calendar year.
- "On-time Completion Rate" is the number of on-time graduates divided by the number of students available for graduation.
- "150% Graduates" is the number of students who completed the program within 150% of the program length (includes on-time graduates).
- "150% Completion Rate" is the number of students who completed the program in the reported calendar year within 150% of the published program length, including on-time graduates, divided by the number of students available for graduation.
- "Graduates Available for Employment" means the number of graduates minus the number of graduates unavailable for employment.
- "Graduates Unavailable for Employment" means the graduates who, after graduation, die, become incarcerated, are called to active military duty, are international students that leave the United States or do not have a visa allowing employment in the United States, or are continuing their education in an accredited or bureau-approved postsecondary institution.
- "Graduates Employed in the Field" means graduates who beginning within six months after a student completes the applicable educational program are gainfully employed, whose employment has been reported, and for whom the institution has documented verification of employment. For occupations for which the state requires passing an examination, the six months period begins after the announcement of the examination results for the first examination available after a student completes an applicable educational program.
- "Placement Rate Employed in the Field" is calculated by dividing the number of graduates gainfully employed in the field by the number of graduates available for employment.
- "Number of Graduates Taking Exam" is the number of graduates who took the first available exam in the reported calendar year.
- "First Available Exam Date" is the date for the first available exam after a student completed a program.
- "Passage Rate" is calculated by dividing the number of graduates who passed the exam by the number of graduates who took the reported licensing exam.
- "Number Who Passed First Available Exam" is the number of graduates who took and passed the first available licensing exam after completing the program.
- "Salary" is as reported by graduate or graduate's employer.
- "No Salary Information Reported" is the number of graduates for whom, after making reasonable attempts, the school was not able to obtain salary information.

Published: December 1, 2018



(424)246-3000 www.uei.edu

STUDENT'S RIGHT TO CANCEL

California Education Code Section 94919 (d), provides that the student has the right to cancel and obtain a refund of charges paid (excluding the registration fee) through attendance at the first class session, or the seventh day after enrollment, whichever is later. In accordance with California Education Code Section 94919(d), the institution's policy is that all new and re-entry students have the right to cancel the enrollment agreement until midnight of the seventh (7) day from the scheduled start date of the first module not including holidays (but does include weekends and in-service days). In accordance with California Education Code Section 94919(b), Students shall notify the school in writing of the cancellation of their enrollment agreement ("Notice of Cancellation"). If the Notice of Cancellation is received by mail, it is effective when deposited in the mail properly addressed with postage prepaid. A student may cancel the enrollment agreement in the event the school cancels the program. All monies paid (with the exception of the registration Fee), will be returned to the student within thirty (30) days after either the school receives the applicant's Notice of Cancellation; or if the school cancels this agreement as described below.


A cancellation determination will be made by the institution for new and re-entry students on or before midnight of the fourteenth (14) consecutive calendar day from the scheduled start date of the first module (for re-entry students, it is the first module in which the student is enrolled upon returning to school), not including school-scheduled holidays and school-scheduled breaks (winter, spring, and summer breaks only) based on the following criteria:

- 1. Violation of the Student Code of Conduct.
- 2. Unable to obtain proof of high school graduation or equivalent.
- 3. Incomplete arrangements to fulfill financial obligations.

All new students whose Last Day of Attendance (LDA) falls on or before midnight of the fourteenth (14) consecutive calendar day from the scheduled start date of the first module, not including schoolscheduled breaks (winter, spring, and summer breaks only) and any holidays published in the academic calendar in the catalog, will be assigned the status "Early Withdrawal" (EW). The determination date for "EW" will fall on the 14th absence consecutive calendar day from the student's LDA not including school-scheduled breaks (winter, spring, and summer breaks only) and any schoolscheduled holidays, when the "EW" status will be automatically assigned by Electronic Student Database.

Note: Cancellations and Early Withdrawals will result in all charges being reversed with the exception of the registration fee which is non-refundable. The registration fee will be returned to all students who cancel their enrollment within three (3) business days from the date the enrollment agreement was signed at the following locations: Bakersfield, Fresno, Gardena, Riverside and Sacramento. In the event where the school cancels the program, any registration fees paid by the student will be refunded.

> Published: December 1, 2018 Page 7 of 7





UEI Gardena COLLEG61 West Redondo Beach Blvd, Gardena, CA 90247

(424)246-3000 www.uei.edu

SCHOOL PERFORMANCE FACT SHEET **CALENDAR YEARS 2016 & 2017**

Business Office Administration - 34 Weeks

On-Time Completion Rates (Graduation Rates)

Includes data for the two calendar years prior to reporting.

Calendar Year	Number of Students Who Began the Program	Students Available for Graduation	Number of On- Time Graduates	On-Time Completion Rate
2016	47	47	9	19%
2017	50	50	14	28%

Student's Initials:	Date:	
Initial only after yo	ou have had sufficient time	to read and understand the information.

Students Completing Within 150% of the Published Program Length

Calendar Year	Number of Students Who Began the Program	Students Available for Graduation	150% Graduates	150% Completion Rate
2016	47	47	31	66%
2017	50	50	30	60%

Student's Initi	als:	Date:
Initial only after	er you have ha	nd sufficient time to read and understand the information

Published: December 1, 2018 Page 1 of 7



Job Placement Rates (includes data for the two calendar years prior to reporting)

Calendar Year	Number of Students Who Began Program	Number of Graduates	Graduates Available for Employment	Graduates Employed in the Field	Placement Rate % Employed in the Field
2016	47	N/A*	N/A*	N/A*	N/A*
2017	50	31	30	17	57%

Note: * Because of the change in the Bureaus reporting regulations, which became effective on July 14, 2016, this institution was not required to collect the data for its 2016 and prior graduates.

You may obtain from the institution a list of the employment positions determined to be in the field for which a student received education and training. A copy of such listing is available in the school catalog posted at http://www.uei.edu/

Gainfully Employed Categories (includes data for the two calendar years prior to reporting)

Part-Time vs. Full-Time Employment

	Graduates Employed in the Field 20-29 Hours Per Week		Total Graduates Employed in the Field
2016	N/A*	N/A*	N/A*
2017	0	17	17

Single Position vs. Concurrent Aggregated Position

Calendar Year	the Field in a Single	, , , , , , , , , , , , , , , , , , ,	Total Graduates Employed in the Field	
2016	N/A*	N/A*	N/A*	
2017	17	0	17	

Published: December 1, 2018 Page 2 of 7



COLLEG61 West Redondo Beach Blvd, Gardena, CA 90247

(424)246-3000 www.uei.edu

Self-Employed / Freelance Positions

Calendar Year	Graduates Employed who are Self-Employed or Working Freelance	Total Graduates Employed in the Field
2016	N/A*	N/A*
2017	0	17

Institutional Employment

Calendar Year	Graduates Employed in the Field who are Employed by the Institution, an Employer Owned by the Institution, or an Employer who Shares Ownership with the Institution.	Total Graduates Employed in the Field
2016	N/A*	N/A*
2017	1	17

Student's Initi	als:	Date:
Initial only after	er you have ha	d sufficient time to read and understand the information.

Self-Employed / Freelance Positions

This program may result in freelance or self-employment.

- The work available to graduates of this program is usually for freelance or self-employment.
- This type of work may not be consistent.
- The period of employment can range from one day to weeks to several months.
- Hours worked in a day or week may be more or less than the traditional 8 hour work day or 40 hour work week.
- You can expect to spend unpaid time expanding your networks, advertising, promoting your services, or honing your skills.
- Once graduates begin to work freelance or are self-employed, they will be asked to provide documentation that they
 are employed as such so that they may be counted as placed for our job placement records.
- Students initialing this disclosure understand that either a majority or all of this school's graduates are employed in this manner and understand what comprises this work style.

Student's Initials:	Date:	
Only initial after y	ou have had sufficient	time to read and understand the information.



COLLEGE61 West Redondo Beach Blvd, Gardena, CA 90247

(424)246-3000 www.uei.edu

License Examination Passage Rates (includes data for the two calendar years prior to reporting)

Calendar Year	Number of Graduates in Calendar Year	Number of Graduates Taking Exam	Number Who Passed First Available Exam	Number Who Failed First Available Exam	Passage Rate
2016	N/A	N/A	N/A	N/A	N/A
2017	N/A	N/A	N/A	N/A	N/A

No state agency licensure examination is required for the employment of graduates of this program.

Salary and Wage Information (includes data for the two calendar years prior to reporting) Annual salary and wages reported for graduates employed in the field.

Year	Available for		\$10,001- \$15,000	\$15,001- \$20,000		\$25,001- \$30,000		\$35,001- \$40,000	, .,	\$45,001- \$50,000	, ,	No Salary Information Reported
2016	N/A*	N/A*	N/A*	N/A*	N/A*	N/A*	N/A*	N/A*	N/A*	N/A*	N/A*	N/A*
2017	30	17	0	0	9	3	5	0	0	0	0	0

A list of sources used to substantiate salary disclosures is available from the school. The institution verifies graduate employment and salary information through employer verifications or student attestations. Additionally, a student may obtain salary information by visiting the Bureau of Labor Statistics website at: https://www.bls.gov/
Student's Initials:Date: Initial only after you have had sufficient time to read and understand the information.
Cost of Educational Program
Total charges for the program for students completing on-time in 2017: \$19,900. Additional charges may be incurred if the program is not completed on-time.
Student's Initials:Date: Initial only after you have had sufficient time to read and understand the information.

Published: December 1, 2018

Page 4 of 7



Most recent three

Gardena

UEI Gardena COLLEGE61 West Redondo Beach Blvd, Gardena, CA 90247

The percentage of

(424)246-3000 www.uei.edu

Federal Student Loan Debt

The average amount of

rate, as reported by the United State	2017 receiving federal student loans to pay	of 2017 graduates who took out federal student	with federal student loans as	
	• •			
Department of	for this program.	loans at this institution.	calculated by the	
Education. ¹		20.7.17	institution.	
16.1%	92%	\$8,547	96%	
the percentage of this schoo	I's students who were more that	tudent loans is called the Cohort an 270 days (9 months) behind of is the most recent CDR reporte	on their federal student loans	
Student's Initials: Initial only after you have	_Date: had sufficient time to read and	d understand the information.		
	placement rates, starting salarie	ndary Education. Regardless of a es, or license exam passage rate	• •	
may be directed to the Bure	au for Private Postsecondary E	et that have not been satisfactoril ducation at 2535 Capitol Oaks D 38) 370-7589 or by fax (916) 263-	Prive, Suite 400, Sacramento,	
Student Name - Print				
Student Signature		Date		
School Official		 Date		

Published: December 1, 2018 Page 5 of 7

The percentage of

Definitions

- "Number of Students Who Began the Program" means the number of students who began a program who were scheduled to complete the program within 100% of the published program length within the reporting calendar year and excludes all students who cancelled during the cancellation period.
- "Students Available for Graduation" is the number of students who began the program minus the number of students who have died, been incarcerated, or been called to active military duty.
- "Number of On-time Graduates" is the number of students who completed the program within 100% of the published program length within the reporting calendar year.
- "On-time Completion Rate" is the number of on-time graduates divided by the number of students available for graduation.
- "150% Graduates" is the number of students who completed the program within 150% of the program length (includes on-time graduates).
- "150% Completion Rate" is the number of students who completed the program in the reported calendar year within 150% of the published program length, including on-time graduates, divided by the number of students available for graduation.
- "Graduates Available for Employment" means the number of graduates minus the number of graduates unavailable for employment.
- "Graduates Unavailable for Employment" means the graduates who, after graduation, die, become incarcerated, are called to active military duty, are international students that leave the United States or do not have a visa allowing employment in the United States, or are continuing their education in an accredited or bureau-approved postsecondary institution.
- "Graduates Employed in the Field" means graduates who beginning within six months after a student completes the applicable educational program are gainfully employed, whose employment has been reported, and for whom the institution has documented verification of employment. For occupations for which the state requires passing an examination, the six months period begins after the announcement of the examination results for the first examination available after a student completes an applicable educational program.
- "Placement Rate Employed in the Field" is calculated by dividing the number of graduates gainfully employed in the field by the number of graduates available for employment.
- "Number of Graduates Taking Exam" is the number of graduates who took the first available exam in the reported calendar year.
- "First Available Exam Date" is the date for the first available exam after a student completed a program.
- "Passage Rate" is calculated by dividing the number of graduates who passed the exam by the number of graduates who took the reported licensing exam.
- "Number Who Passed First Available Exam" is the number of graduates who took and passed the first available licensing exam after completing the program.
- "Salary" is as reported by graduate or graduate's employer.
- "No Salary Information Reported" is the number of graduates for whom, after making reasonable attempts, the school was not able to obtain salary information.

Published: December 1, 2018



(424)240-3000 <u>www.uei.edu</u>

STUDENT'S RIGHT TO CANCEL

California Education Code Section 94919 (d), provides that the student has the right to cancel and obtain a refund of charges paid (excluding the registration fee) through attendance at the first class session, or the seventh day after enrollment, whichever is later. In accordance with California Education Code Section 94919(d), the institution's policy is that all new and re-entry students have the right to cancel the enrollment agreement until midnight of the seventh (7) day from the scheduled start date of the first module not including holidays (but does include weekends and in-service days). In accordance with California Education Code Section 94919(b), Students shall notify the school in writing of the cancellation of their enrollment agreement ("Notice of Cancellation"). If the Notice of Cancellation is received by mail, it is effective when deposited in the mail properly addressed with postage prepaid. A student may cancel the enrollment agreement in the event the school cancels the program. All monies paid (with the exception of the registration Fee), will be returned to the student within thirty (30) days after either the school receives the applicant's Notice of Cancellation; or if the school cancels this agreement as described below.


A cancellation determination will be made by the institution for new and re-entry students on or before midnight of the fourteenth (14) consecutive calendar day from the scheduled start date of the first module (for re-entry students, it is the first module in which the student is enrolled upon returning to school), not including school-scheduled holidays and school-scheduled breaks (winter, spring, and summer breaks only) based on the following criteria:

- 1. Violation of the Student Code of Conduct.
- 2. Unable to obtain proof of high school graduation or equivalent.
- 3. Incomplete arrangements to fulfill financial obligations.

All new students whose Last Day of Attendance (LDA) falls on or before midnight of the fourteenth (14) consecutive calendar day from the scheduled start date of the first module, not including school-scheduled breaks (winter, spring, and summer breaks only) and any holidays published in the academic calendar in the catalog, will be assigned the status "Early Withdrawal" (EW). The determination date for "EW" will fall on the 14th absence consecutive calendar day from the student's LDA not including school-scheduled breaks (winter, spring, and summer breaks only) and any school-scheduled holidays, when the "EW" status will be automatically assigned by Electronic Student Database.

Note: Cancellations and Early Withdrawals will result in all charges being reversed with the exception of the registration fee which is non-refundable. The registration fee will be returned to all students who cancel their enrollment within three (3) business days from the date the enrollment agreement was signed at the following locations: Bakersfield, Fresno, Gardena, Riverside and Sacramento. In the event where the school cancels the program, any registration fees paid by the student will be refunded.

Published: December 1, 2018 Page 7 of 7





UEI Gardena COLLEG61 West Redondo Beach Blvd, Gardena, CA 90247

(424)246-3000 www.uei.edu

SCHOOL PERFORMANCE FACT SHEET **CALENDAR YEARS 2016 & 2017**

Criminal Justice - 36 Weeks

On-Time Completion Rates (Graduation Rates)

Includes data for the two calendar years prior to reporting.

Calendar Year	Number of Students Who Began the Program	Students Available for Graduation	Number of On- Time Graduates	On-Time Completion Rate
2016	39	39	15	38%
2017	38	38	9	23%

Student's I	nitials	:Date:		_	
Initial only	after y	ou have had suff	cient time to read	and understand	the information.

Students Completing Within 150% of the Published Program Length

Calendar Year	Number of Students Who Began the Program	Students Available for Graduation	150% Graduates	150% Completion Rate
2016	39	39	25	64%
2017	38	38	25	65%

Student's Initi	als:	Date:
Initial only after	er you have ha	nd sufficient time to read and understand the information

Published: December 1, 2018 Page 1 of 7



Job Placement Rates (includes data for the two calendar years prior to reporting)

Calendar Year	Number of Students Who Began Program	Number of Graduates	Graduates Available for Employment	Graduates Employed in the Field	Placement Rate % Employed in the Field
2016	39	N/A*	N/A*	N/A*	N/A*
2017	38	27	26	16	62%

Note: * Because of the change in the Bureaus reporting regulations, which became effective on July 14, 2016, this institution was not required to collect the data for its 2016 and prior graduates.

You may obtain from the institution a list of the employment positions determined to be in the field for which a student received education and training. A copy of such listing is available in the school catalog posted at http://www.uei.edu/

Gainfully Employed Categories (includes data for the two calendar years prior to reporting)

Part-Time vs. Full-Time Employment

	Graduates Employed in the Field 20-29 Hours Per Week		Total Graduates Employed in the Field
2016	N/A*	N/A*	N/A*
2017	3	13	16

Single Position vs. Concurrent Aggregated Position

	the Field in a Single	•	Total Graduates Employed in the Field
2016	N/A*	N/A*	N/A*
2017	16	0	16

Published: December 1, 2018 Page 2 of 7



COLLEG61 West Redondo Beach Blvd, Gardena, CA 90247

(424)246-3000 www.uei.edu

Self-Employed / Freelance Positions

Calendar Year	Graduates Employed who are Self-Employed or Working Freelance	Total Graduates Employed in the Field
2016	N/A*	N/A*
2017	0	16

Institutional Employment

Calendar Year	Graduates Employed in the Field who are Employed by the Institution, an Employer Owned by the Institution, or an Employer who Shares Ownership with the Institution.	Total Graduates Employed in the Field
2016	N/A*	N/A*
2017	1	16

Student's Initials	s:Date:		
Initial only after	you have had suffic	ent time to read and understand the	he information.

Self-Employed / Freelance Positions

This program may result in freelance or self-employment.

- The work available to graduates of this program is usually for freelance or self-employment.
- This type of work may not be consistent.
- The period of employment can range from one day to weeks to several months.
- Hours worked in a day or week may be more or less than the traditional 8 hour work day or 40 hour work week.
- You can expect to spend unpaid time expanding your networks, advertising, promoting your services, or honing your skills.
- Once graduates begin to work freelance or are self-employed, they will be asked to provide documentation that they
 are employed as such so that they may be counted as placed for our job placement records.
- Students initialing this disclosure understand that either a majority or all of this school's graduates are employed in this manner and understand what comprises this work style.

Student's Initials:	Date:	
Only initial after y	ou have had sufficient	time to read and understand the information.



COLLEGE61 West Redondo Beach Blvd, Gardena, CA 90247

(424)246-3000 www.uei.edu

License Examination Passage Rates (includes data for the two calendar years prior to reporting)

Calendar Year	Number of Graduates in Calendar Year	Number of Graduates Taking Exam	Number Who Passed First Available Exam	Number Who Failed First Available Exam	Passage Rate	
2016	N/A	N/A	N/A	N/A	N/A	
2017	N/A	N/A	N/A	N/A	N/A	

No state agency licensure examination is required for the employment of graduates of this program.

Salary and Wage Information (includes data for the two calendar years prior to reporting) Annual salary and wages reported for graduates employed in the field.

Year	Available for		\$10,001- \$15,000			\$25,001- \$30,000	,	,		\$45,001- \$50,000	, ,	No Salary Information Reported
2016	N/A*	N/A*	N/A*	N/A*	N/A*	N/A*	N/A*	N/A*	N/A*	N/A*	N/A*	N/A*
2017	26	16	2	0	7	5	2	0	0	0	0	0

A list of sources used to substantiate salary disclosures is available from the school. The institution verifies graduate employment and salary information through employer verifications or student attestations. Additionally, a student may obtain salary information by visiting the Bureau of Labor Statistics website at: https://www.bls.gov/
Student's Initials:Date:
Cost of Educational Program
Total charges for the program for students completing on-time in 2017: \$19,900. Additional charges may be incurred if the program is not completed on-time.
Student's Initials:Date: Initial only after you have had sufficient time to read and understand the information.

Published: December 1, 2018 Page 4 of 7



Most recent three

year cohort default

Gardena

UEI Gardena COLLEGE61 West Redondo Beach Blvd, Gardena, CA 90247

(424)246-3000 www.uei.edu

Federal Student Loan Debt

The average amount of

federal student loan debt

The percentage of

enrolled students in

rate, as reported by the United State	2017 receiving federal student loans to pay	of 2017 graduates who took out federal student	with federal student loans as
Department of	for this program.	loans at this institution.	calculated by the
Education. ¹	ioi illo programi		institution.
16.1%	95%	\$8,547	96%
the percentage of this school	I's students who were more that	tudent loans is called the Cohort an 270 days (9 months) behind o is the most recent CDR reporte	on their federal student loans
Student's Initials: Initial only after you have	_Date:had sufficient time to read and	d understand the information.	
	placement rates, starting salari	ndary Education. Regardless of a es, or license exam passage rate	• •
may be directed to the Bure	au for Private Postsecondary E	et that have not been satisfactoril Education at 2535 Capitol Oaks D 38) 370-7589 or by fax (916) 263-	rive, Suite 400, Sacramento,
Student Name - Print			
Student Signature		Date	
School Official		Date	

Published: December 1, 2018 Page 5 of 7

The percentage of

graduates in 2017

Definitions

- "Number of Students Who Began the Program" means the number of students who began a program who were scheduled to complete the program within 100% of the published program length within the reporting calendar year and excludes all students who cancelled during the cancellation period.
- "Students Available for Graduation" is the number of students who began the program minus the number of students who have died, been incarcerated, or been called to active military duty.
- "Number of On-time Graduates" is the number of students who completed the program within 100% of the published program length within the reporting calendar year.
- "On-time Completion Rate" is the number of on-time graduates divided by the number of students available for graduation.
- "150% Graduates" is the number of students who completed the program within 150% of the program length (includes on-time graduates).
- "150% Completion Rate" is the number of students who completed the program in the reported calendar year within 150% of the published program length, including on-time graduates, divided by the number of students available for graduation.
- "Graduates Available for Employment" means the number of graduates minus the number of graduates unavailable for employment.
- "Graduates Unavailable for Employment" means the graduates who, after graduation, die, become incarcerated, are called to active military duty, are international students that leave the United States or do not have a visa allowing employment in the United States, or are continuing their education in an accredited or bureau-approved postsecondary institution.
- "Graduates Employed in the Field" means graduates who beginning within six months after a student completes the applicable educational program are gainfully employed, whose employment has been reported, and for whom the institution has documented verification of employment. For occupations for which the state requires passing an examination, the six months period begins after the announcement of the examination results for the first examination available after a student completes an applicable educational program.
- "Placement Rate Employed in the Field" is calculated by dividing the number of graduates gainfully employed in the field by the number of graduates available for employment.
- "Number of Graduates Taking Exam" is the number of graduates who took the first available exam in the reported calendar year.
- "First Available Exam Date" is the date for the first available exam after a student completed a program.
- "Passage Rate" is calculated by dividing the number of graduates who passed the exam by the number of graduates who took the reported licensing exam.
- "Number Who Passed First Available Exam" is the number of graduates who took and passed the first available licensing exam after completing the program.
- "Salary" is as reported by graduate or graduate's employer.
- "No Salary Information Reported" is the number of graduates for whom, after making reasonable attempts, the school was not able to obtain salary information.

Published: December 1, 2018



STUDENT'S RIGHT TO CANCEL

California Education Code Section 94919 (d), provides that the student has the right to cancel and obtain a refund of charges paid (excluding the registration fee) through attendance at the first class session, or the seventh day after enrollment, whichever is later. In accordance with California Education Code Section 94919(d), the institution's policy is that all new and re-entry students have the right to cancel the enrollment agreement until midnight of the seventh (7) day from the scheduled start date of the first module not including holidays (but does include weekends and in-service days). In accordance with California Education Code Section 94919(b), Students shall notify the school in writing of the cancellation of their enrollment agreement ("Notice of Cancellation"). If the Notice of Cancellation is received by mail, it is effective when deposited in the mail properly addressed with postage prepaid. A student may cancel the enrollment agreement in the event the school cancels the program. All monies paid (with the exception of the registration Fee), will be returned to the student within thirty (30) days after either the school receives the applicant's Notice of Cancellation; or if the school cancels this agreement as described below.


A cancellation determination will be made by the institution for new and re-entry students on or before midnight of the fourteenth (14) consecutive calendar day from the scheduled start date of the first module (for re-entry students, it is the first module in which the student is enrolled upon returning to school), not including school-scheduled holidays and school-scheduled breaks (winter, spring, and summer breaks only) based on the following criteria:

- 1. Violation of the Student Code of Conduct.
- 2. Unable to obtain proof of high school graduation or equivalent.
- 3. Incomplete arrangements to fulfill financial obligations.

All new students whose Last Day of Attendance (LDA) falls on or before midnight of the fourteenth (14) consecutive calendar day from the scheduled start date of the first module, not including school-scheduled breaks (winter, spring, and summer breaks only) and any holidays published in the academic calendar in the catalog, will be assigned the status "Early Withdrawal" (EW). The determination date for "EW" will fall on the 14th absence consecutive calendar day from the student's LDA not including school-scheduled breaks (winter, spring, and summer breaks only) and any school-scheduled holidays, when the "EW" status will be automatically assigned by Electronic Student Database.

Note: Cancellations and Early Withdrawals will result in all charges being reversed with the exception of the registration fee which is non-refundable. The registration fee will be returned to all students who cancel their enrollment within three (3) business days from the date the enrollment agreement was signed at the following locations: Bakersfield, Fresno, Gardena, Riverside and Sacramento. In the event where the school cancels the program, any registration fees paid by the student will be refunded.

Published: December 1, 2018 Page 7 of 7





UEI Gardena COLLEG61 West Redondo Beach Blvd, Gardena, CA 90247

(424)246-3000 www.uei.edu

SCHOOL PERFORMANCE FACT SHEET **CALENDAR YEARS 2016 & 2017**

Computer Systems Technician - 34 Weeks

On-Time Completion Rates (Graduation Rates)

Includes data for the two calendar years prior to reporting.

Calendar Year	Number of Students Who Began the Program	Students Available for Graduation	Number of On- Time Graduates	On-Time Completion Rate
2016	29	28	4	14%
2017	48	47	13	27%

Student's Initials:	Date:	
Initial only after yo	ou have had sufficient time t	o read and understand the information.

Students Completing Within 150% of the Published Program Length

Calendar Year	Number of Students Who Began the Program	Students Available for Graduation	150% Graduates	150% Completion Rate
2016	29	28	18	64%
2017	48	47	27	57%

Student's Initi	als:	Date:
Initial only after	er you have ha	nd sufficient time to read and understand the information

Published: December 1, 2018 Page 1 of 7



Job Placement Rates (includes data for the two calendar years prior to reporting)

Calendar Year	Number of Students Who Began Program	Number of Graduates	Graduates Available for Employment	Graduates Employed in the Field	Placement Rate % Employed in the Field
2016	29	N/A*	N/A*	N/A*	N/A*
2017	48	27	24	6	25%

Note: * Because of the change in the Bureaus reporting regulations, which became effective on July 14, 2016, this institution was not required to collect the data for its 2016 and prior graduates.

You may obtain from the institution a list of the employment positions determined to be in the field for which a student received education and training. A copy of such listing is available in the school catalog posted at http://www.uei.edu/

Gainfully Employed Categories (includes data for the two calendar years prior to reporting)

Part-Time vs. Full-Time Employment

	Graduates Employed in the Field 20-29 Hours Per Week		Total Graduates Employed in the Field
2016	N/A*	N/A*	N/A*
2017	2	4	6

Single Position vs. Concurrent Aggregated Position

	the Field in a Single	•	Total Graduates Employed in the Field
2016	N/A*	N/A*	N/A*
2017	6	0	6

Published: December 1, 2018 Page 2 of 7



COLLEG61 West Redondo Beach Blvd, Gardena, CA 90247

(424)246-3000 www.uei.edu

Self-Employed / Freelance Positions

Calendar Year	Graduates Employed who are Self-Employed or Working Freelance	Total Graduates Employed in the Field
2016	N/A*	N/A*
2017	0	6

Institutional Employment

Calendar Year	Graduates Employed in the Field who are Employed by the Institution, an Employer Owned by the Institution, or an Employer who Shares Ownership with the Institution.	Total Graduates Employed in the Field
2016	N/A*	N/A*
2017	0	6

Student's Initi	als:	Date:
Initial only after	er you have ha	d sufficient time to read and understand the information.

Self-Employed / Freelance Positions

This program may result in freelance or self-employment.

- The work available to graduates of this program is usually for freelance or self-employment.
- This type of work may not be consistent.
- The period of employment can range from one day to weeks to several months.
- Hours worked in a day or week may be more or less than the traditional 8 hour work day or 40 hour work week.
- You can expect to spend unpaid time expanding your networks, advertising, promoting your services, or honing your skills.
- Once graduates begin to work freelance or are self-employed, they will be asked to provide documentation that they
 are employed as such so that they may be counted as placed for our job placement records.
- Students initialing this disclosure understand that either a majority or all of this school's graduates are employed in this manner and understand what comprises this work style.

Student's Initials:	Date:	
Only initial after y	ou have had suffi	cient time to read and understand the information.



COLLEGE61 West Redondo Beach Blvd, Gardena, CA 90247

(424)246-3000 www.uei.edu

License Examination Passage Rates (includes data for the two calendar years prior to reporting)

Calendar Year	Number of Graduates in Calendar Year	Number of Graduates Taking Exam	Number Who Passed First Available Exam	Number Who Failed First Available Exam	Passage Rate	
2016	N/A	N/A	N/A	N/A	N/A	
2017	N/A	N/A	N/A	N/A	N/A	

No state agency licensure examination is required for the employment of graduates of this program.

Salary and Wage Information (includes data for the two calendar years prior to reporting) Annual salary and wages reported for graduates employed in the field.

Calendar Year	Available for	Graduates Employed in Field	, .,	' '	, .,	\$25,001- \$30,000	\$30,001- \$35,000	,	\$40,001- \$45,000	\$45,001- \$50,000	\$50,001+	No Salary Information Reported
2016	N/A*	N/A*	N/A*	N/A*	N/A*	N/A*	N/A*	N/A*	N/A*	N/A*	N/A*	N/A*
2017	24	6	1	1	1	3	0	0	0	0	0	0

A list of sources used to substantiate salary disclosures is available from the school. The institution verifies graduate

employment and salary information through employer verifications or student attestations. Additionally, a student may obta salary information by visiting the Bureau of Labor Statistics website at: https://www.bls.gov/
Student's Initials:Date: Initial only after you have had sufficient time to read and understand the information.
Cost of Educational Program
Total charges for the program for students completing on-time in 2017: \$19,900. Additional charges may be incurred if the program is not completed on-time.
Student's Initials:Date: Initial only after you have had sufficient time to read and understand the information.

Published: December 1, 2018 Page 4 of 7



Most recent three

year cohort default

Gardena

UEI Gardena COLLEGE61 West Redondo Beach Blvd, Gardena, CA 90247

The percentage of

enrolled students in

(424)246-3000 www.uei.edu

Federal Student Loan Debt

The average amount of

federal student loan debt

rate, as reported by the United State	2017 receiving federal student loans to pay	of 2017 graduates who took out federal student	with federal student loans as		
Department of Education. ¹	for this program.	loans at this institution.	calculated by the institution.		
16.1%	83%	\$8,547	96%		
the percentage of this school	l's students who were more tha	tudent loans is called the Cohort in 270 days (9 months) behind coil is the most recent CDR reporter	on their federal student loans		
Student's Initials: Initial only after you have I	_Date: had sufficient time to read and	I understand the information.			
	placement rates, starting salarie	ndary Education. Regardless of a es, or license exam passage rates	•		
may be directed to the Bure	au for Private Postsecondary E	t that have not been satisfactorily ducation at 2535 Capitol Oaks D 8) 370-7589 or by fax (916) 263-	Prive, Suite 400, Sacramento,		
Student Name - Print					
Student Signature Date					
School Official Date					

Published: December 1, 2018 Page 5 of 7

The percentage of

graduates in 2017

Definitions

- "Number of Students Who Began the Program" means the number of students who began a program who were scheduled to complete the program within 100% of the published program length within the reporting calendar year and excludes all students who cancelled during the cancellation period.
- "Students Available for Graduation" is the number of students who began the program minus the number of students who have died, been incarcerated, or been called to active military duty.
- "Number of On-time Graduates" is the number of students who completed the program within 100% of the published program length within the reporting calendar year.
- "On-time Completion Rate" is the number of on-time graduates divided by the number of students available for graduation.
- "150% Graduates" is the number of students who completed the program within 150% of the program length (includes on-time graduates).
- "150% Completion Rate" is the number of students who completed the program in the reported calendar year within 150% of the published program length, including on-time graduates, divided by the number of students available for graduation.
- "Graduates Available for Employment" means the number of graduates minus the number of graduates unavailable for employment.
- "Graduates Unavailable for Employment" means the graduates who, after graduation, die, become incarcerated, are called to active military duty, are international students that leave the United States or do not have a visa allowing employment in the United States, or are continuing their education in an accredited or bureau-approved postsecondary institution.
- "Graduates Employed in the Field" means graduates who beginning within six months after a student completes the applicable educational program are gainfully employed, whose employment has been reported, and for whom the institution has documented verification of employment. For occupations for which the state requires passing an examination, the six months period begins after the announcement of the examination results for the first examination available after a student completes an applicable educational program.
- "Placement Rate Employed in the Field" is calculated by dividing the number of graduates gainfully employed in the field by the number of graduates available for employment.
- "Number of Graduates Taking Exam" is the number of graduates who took the first available exam in the reported calendar year.
- "First Available Exam Date" is the date for the first available exam after a student completed a program.
- "Passage Rate" is calculated by dividing the number of graduates who passed the exam by the number of graduates who took the reported licensing exam.
- "Number Who Passed First Available Exam" is the number of graduates who took and passed the first available licensing exam after completing the program.
- "Salary" is as reported by graduate or graduate's employer.
- "No Salary Information Reported" is the number of graduates for whom, after making reasonable attempts, the school was not able to obtain salary information.

Published: December 1, 2018



STUDENT'S RIGHT TO CANCEL

California Education Code Section 94919 (d), provides that the student has the right to cancel and obtain a refund of charges paid (excluding the registration fee) through attendance at the first class session, or the seventh day after enrollment, whichever is later. In accordance with California Education Code Section 94919(d), the institution's policy is that all new and re-entry students have the right to cancel the enrollment agreement until midnight of the seventh (7) day from the scheduled

start date of the first module not including holidays (but does include weekends and in-service days).

In accordance with California Education Code Section 94919(b), Students shall notify the school in writing of the cancellation of their enrollment agreement ("Notice of Cancellation"). If the Notice of Cancellation is received by mail, it is effective when deposited in the mail properly addressed with postage prepaid. A student may cancel the enrollment agreement in the event the school cancels the program. All monies paid (with the exception of the registration Fee), will be returned to the student within thirty (30) days after either the school receives the applicant's Notice of Cancellation; or if the school cancels this agreement as described below.


A cancellation determination will be made by the institution for new and re-entry students on or before midnight of the fourteenth (14) consecutive calendar day from the scheduled start date of the first module (for re-entry students, it is the first module in which the student is enrolled upon returning to school), not including school-scheduled holidays and school-scheduled breaks (winter, spring, and summer breaks only) based on the following criteria:

- 1. Violation of the Student Code of Conduct.
- 2. Unable to obtain proof of high school graduation or equivalent.
- 3. Incomplete arrangements to fulfill financial obligations.

All new students whose Last Day of Attendance (LDA) falls on or before midnight of the fourteenth (14) consecutive calendar day from the scheduled start date of the first module, not including school-scheduled breaks (winter, spring, and summer breaks only) and any holidays published in the academic calendar in the catalog, will be assigned the status "Early Withdrawal" (EW). The determination date for "EW" will fall on the 14th absence consecutive calendar day from the student's LDA not including school-scheduled breaks (winter, spring, and summer breaks only) and any school-scheduled holidays, when the "EW" status will be automatically assigned by Electronic Student Database.

Note: Cancellations and Early Withdrawals will result in all charges being reversed with the exception of the registration fee which is non-refundable. The registration fee will be returned to all students who cancel their enrollment within three (3) business days from the date the enrollment agreement was signed at the following locations: Bakersfield, Fresno, Gardena, Riverside and Sacramento. In the event where the school cancels the program, any registration fees paid by the student will be refunded.

Published: December 1, 2018 Page 7 of 7





UEI Gardena COLLEG61 West Redondo Beach Blvd, Gardena, CA 90247

(424)246-3000 www.uei.edu

SCHOOL PERFORMANCE FACT SHEET **CALENDAR YEARS 2016 & 2017**

Dental Assistant - 34 Weeks

On-Time Completion Rates (Graduation Rates)

Includes data for the two calendar years prior to reporting.

Calendar Year	Number of Students Who Began the Program	Students Available for Graduation	Number of On- Time Graduates	On-Time Completion Rate
2016	108	108	21	19%
2017	102	102	27	26%

Student's I	nitials	:Date:		_	
Initial only	after y	ou have had suff	cient time to read	and understand	the information.

Students Completing Within 150% of the Published Program Length

Calendar Year	Number of Students Who Began the Program	Students Available for Graduation	150% Graduates	150% Completion Rate
2016	108	108	67	62%
2017	102	102	68	66%

Student's Initi	als:	Date:
Initial only after	er you have ha	nd sufficient time to read and understand the information

Published: December 1, 2018 Page 1 of 7



Job Placement Rates (includes data for the two calendar years prior to reporting)

Calendar Year	Number of Students Who Began Program	Number of Graduates	Graduates Available for Employment	Graduates Employed in the Field	Placement Rate % Employed in the Field
2016	108	N/A*	N/A*	N/A*	N/A*
2017	102	75	74	42	57%

Note: * Because of the change in the Bureaus reporting regulations, which became effective on July 14, 2016, this institution was not required to collect the data for its 2016 and prior graduates.

You may obtain from the institution a list of the employment positions determined to be in the field for which a student received education and training. A copy of such listing is available in the school catalog posted at http://www.uei.edu/

Gainfully Employed Categories (includes data for the two calendar years prior to reporting)

Part-Time vs. Full-Time Employment

	Graduates Employed in the Field 20-29 Hours Per Week		Total Graduates Employed in the Field
2016	N/A*	N/A*	N/A*
2017	9	33	42

Single Position vs. Concurrent Aggregated Position

	the Field in a Single	•	Total Graduates Employed in the Field
2016	N/A*	N/A*	N/A*
2017	42	0	42

Published: December 1, 2018 Page 2 of 7



COLLEG61 West Redondo Beach Blvd, Gardena, CA 90247

(424)246-3000 www.uei.edu

Self-Employed / Freelance Positions

Calendar Year	Graduates Employed who are Self-Employed or Working Freelance	Total Graduates Employed in the Field
2016	N/A*	N/A*
2017	0	42

Institutional Employment

Calendar Year	Graduates Employed in the Field who are Employed by the Institution, an Employer Owned by the Institution, or an Employer who Shares Ownership with the Institution.	Total Graduates Employed in the Field
2016	N/A*	N/A*
2017	0	42

Student's Initials:	Date:			
Initial only after yo	u have had sufficient ti	me to read and	understand th	ne information.

Self-Employed / Freelance Positions

This program may result in freelance or self-employment.

- The work available to graduates of this program is usually for freelance or self-employment.
- This type of work may not be consistent.
- The period of employment can range from one day to weeks to several months.
- Hours worked in a day or week may be more or less than the traditional 8 hour work day or 40 hour work week.
- You can expect to spend unpaid time expanding your networks, advertising, promoting your services, or honing your skills.
- Once graduates begin to work freelance or are self-employed, they will be asked to provide documentation that they
 are employed as such so that they may be counted as placed for our job placement records.
- Students initialing this disclosure understand that either a majority or all of this school's graduates are employed in this manner and understand what comprises this work style.

Student's Initials:	Date:	
Only initial after y	ou have had sufficient	time to read and understand the information.



COLLEGE61 West Redondo Beach Blvd, Gardena, CA 90247

(424)246-3000 www.uei.edu

License Examination Passage Rates (includes data for the two calendar years prior to reporting)

Calendar Year	Number of Graduates in Calendar Year	Number of Graduates Taking Exam	Number Who Passed First Available Exam	Number Who Failed First Available Exam	Passage Rate
2016	N/A	N/A	N/A	N/A	N/A
2017	N/A	N/A	N/A	N/A	N/A

No state agency licensure examination is required for the employment of graduates of this program.

Salary and Wage Information (includes data for the two calendar years prior to reporting) Annual salary and wages reported for graduates employed in the field.

Year	Available for		\$10,001- \$15,000	, -,		\$25,001- \$30,000	,	,	, .,	\$45,001- \$50,000	, ,	No Salary Information Reported
2016	N/A*	N/A*	N/A*	N/A*	N/A*	N/A*	N/A*	N/A*	N/A*	N/A*	N/A*	N/A*
2017	74	42	4	5	28	4	0	0	0	0	0	1

A list of sources used to substantiate salary disclosures is available from the school. The institution verifies graduate

employment and salary information through employer verifications or student attestations. Additionally, a student may obta salary information by visiting the Bureau of Labor Statistics website at: https://www.bls.gov/
Student's Initials:Date: Initial only after you have had sufficient time to read and understand the information.
Cost of Educational Program
Total charges for the program for students completing on-time in 2017: \$19,900. Additional charges may be incurred if the program is not completed on-time.
Student's Initials:Date: Initial only after you have had sufficient time to read and understand the information.

Published: December 1, 2018 Page 4 of 7



Most recent three

Gardena

UEI Gardena COLLEGE61 West Redondo Beach Blvd, Gardena, CA 90247

(424)246-3000 www.uei.edu

Federal Student Loan Debt

The average amount of

The percentage of

year cohort default rate, as reported by	enrolled students in 2017 receiving federal	federal student loan debt of 2017 graduates who	graduates in 2017 with federal			
the United State	student loans to pay	took out federal student	student loans as			
Department of	for this program.	loans at this institution.	calculated by the			
Education. ¹			institution.			
16.1%	98%	\$8,547	96%			
the percentage of this schoo						
	_Date: had sufficient time to read and	d understand the information.				
	placement rates, starting salarie	ndary Education. Regardless of a es, or license exam passage rate	•			
may be directed to the Bure	au for Private Postsecondary E	et that have not been satisfactoril Education at 2535 Capitol Oaks D 38) 370-7589 or by fax (916) 263-	rive, Suite 400, Sacramento,			
Student Name - Print						
Student Signature		Date				
School Official		 Date				

The percentage of

Definitions

- "Number of Students Who Began the Program" means the number of students who began a program who were scheduled to complete the program within 100% of the published program length within the reporting calendar year and excludes all students who cancelled during the cancellation period.
- "Students Available for Graduation" is the number of students who began the program minus the number of students who have died, been incarcerated, or been called to active military duty.
- "Number of On-time Graduates" is the number of students who completed the program within 100% of the published program length within the reporting calendar year.
- "On-time Completion Rate" is the number of on-time graduates divided by the number of students available for graduation.
- "150% Graduates" is the number of students who completed the program within 150% of the program length (includes on-time graduates).
- "150% Completion Rate" is the number of students who completed the program in the reported calendar year within 150% of the published program length, including on-time graduates, divided by the number of students available for graduation.
- "Graduates Available for Employment" means the number of graduates minus the number of graduates unavailable for employment.
- "Graduates Unavailable for Employment" means the graduates who, after graduation, die, become incarcerated, are called to active military duty, are international students that leave the United States or do not have a visa allowing employment in the United States, or are continuing their education in an accredited or bureau-approved postsecondary institution.
- "Graduates Employed in the Field" means graduates who beginning within six months after a student completes the applicable educational program are gainfully employed, whose employment has been reported, and for whom the institution has documented verification of employment. For occupations for which the state requires passing an examination, the six months period begins after the announcement of the examination results for the first examination available after a student completes an applicable educational program.
- "Placement Rate Employed in the Field" is calculated by dividing the number of graduates gainfully employed in the field by the number of graduates available for employment.
- "Number of Graduates Taking Exam" is the number of graduates who took the first available exam in the reported calendar year.
- "First Available Exam Date" is the date for the first available exam after a student completed a program.
- "Passage Rate" is calculated by dividing the number of graduates who passed the exam by the number of graduates who took the reported licensing exam.
- "Number Who Passed First Available Exam" is the number of graduates who took and passed the first available licensing exam after completing the program.
- "Salary" is as reported by graduate or graduate's employer.
- "No Salary Information Reported" is the number of graduates for whom, after making reasonable attempts, the school was not able to obtain salary information.

Published: December 1, 2018



STUDENT'S RIGHT TO CANCEL

California Education Code Section 94919 (d), provides that the student has the right to cancel and obtain a refund of charges paid (excluding the registration fee) through attendance at the first class session, or the seventh day after enrollment, whichever is later. In accordance with California Education Code Section 94919(d), the institution's policy is that all new and re-entry students have the right to cancel the enrollment agreement until midnight of the seventh (7) day from the scheduled start date of the first module not including holidays (but does include weekends and in-service days). In accordance with California Education Code Section 94919(b), Students shall notify the school in writing of the cancellation of their enrollment agreement ("Notice of Cancellation"). If the Notice of Cancellation is received by mail, it is effective when deposited in the mail properly addressed with postage prepaid. A student may cancel the enrollment agreement in the event the school cancels the program. All monies paid (with the exception of the registration Fee), will be returned to the student within thirty (30) days after either the school receives the applicant's Notice of Cancellation; or if the school cancels this agreement as described below.


A cancellation determination will be made by the institution for new and re-entry students on or before midnight of the fourteenth (14) consecutive calendar day from the scheduled start date of the first module (for re-entry students, it is the first module in which the student is enrolled upon returning to school), not including school-scheduled holidays and school-scheduled breaks (winter, spring, and summer breaks only) based on the following criteria:

- 1. Violation of the Student Code of Conduct.
- 2. Unable to obtain proof of high school graduation or equivalent.
- 3. Incomplete arrangements to fulfill financial obligations.

All new students whose Last Day of Attendance (LDA) falls on or before midnight of the fourteenth (14) consecutive calendar day from the scheduled start date of the first module, not including schoolscheduled breaks (winter, spring, and summer breaks only) and any holidays published in the academic calendar in the catalog, will be assigned the status "Early Withdrawal" (EW). The determination date for "EW" will fall on the 14th absence consecutive calendar day from the student's LDA not including school-scheduled breaks (winter, spring, and summer breaks only) and any schoolscheduled holidays, when the "EW" status will be automatically assigned by Electronic Student Database.

Note: Cancellations and Early Withdrawals will result in all charges being reversed with the exception of the registration fee which is non-refundable. The registration fee will be returned to all students who cancel their enrollment within three (3) business days from the date the enrollment agreement was signed at the following locations: Bakersfield, Fresno, Gardena, Riverside and Sacramento. In the event where the school cancels the program, any registration fees paid by the student will be refunded.

> Published: December 1, 2018 Page 7 of 7





UEI Gardena COLLEG61 West Redondo Beach Blvd, Gardena, CA 90247

(424)246-3000 www.uei.edu

SCHOOL PERFORMANCE FACT SHEET **CALENDAR YEARS 2016 & 2017**

Medical Assistant - 34 Weeks

On-Time Completion Rates (Graduation Rates)

Includes data for the two calendar years prior to reporting.

Calendar Year	Number of Students Who Began the Program	Students Available for Graduation	Number of On- Time Graduates	On-Time Completion Rate
2016	242	241	42	17%
2017	240	239	67	28%

Student's Initials:	Date:	
Initial only after yo	ou have had sufficient time	to read and understand the information.

Students Completing Within 150% of the Published Program Length

Calendar Year	Number of Students Who Began the Program	Students Available for Graduation	150% Graduates	150% Completion Rate
2016	242	241	171	71%
2017	240	239	152	63%

Student's Initials:	_Date:
Initial only after you have ha	ad sufficient time to read and understand the information.

Published: December 1, 2018 Page 1 of 7



Job Placement Rates (includes data for the two calendar years prior to reporting)

Calendar Year	Number of Students Who Began Program	Number of Graduates	Graduates Available for Employment	Graduates Employed in the Field	Placement Rate % Employed in the Field
2016	242	N/A*	N/A*	N/A*	N/A*
2017	240	166	165	93	56%

Note: * Because of the change in the Bureaus reporting regulations, which became effective on July 14, 2016, this institution was not required to collect the data for its 2016 and prior graduates.

You may obtain from the institution a list of the employment positions determined to be in the field for which a student received education and training. A copy of such listing is available in the school catalog posted at http://www.uei.edu/

Gainfully Employed Categories (includes data for the two calendar years prior to reporting)

Part-Time vs. Full-Time Employment

	Graduates Employed in the Field 20-29 Hours Per Week		Total Graduates Employed in the Field
2016	N/A*	N/A*	N/A*
2017	16	77	93

Single Position vs. Concurrent Aggregated Position

	the Field in a Single		Total Graduates Employed in the Field
2016	N/A*	N/A*	N/A*
2017	93	0	93

Published: December 1, 2018 Page 2 of 7



COLLEG61 West Redondo Beach Blvd, Gardena, CA 90247

(424)246-3000 www.uei.edu

Self-Employed / Freelance Positions

Calendar Year	Graduates Employed who are Self-Employed or Working Freelance	Total Graduates Employed in the Field
2016	N/A*	N/A*
2017	0	93

Institutional Employment

Calendar Year	Graduates Employed in the Field who are Employed by the Institution, an Employer Owned by the Institution, or an Employer who Shares Ownership with the Institution.	Total Graduates Employed in the Field
2016	N/A*	N/A*
2017	0	93

Student's Initials	s:Date: _			
Initial only after y	ou have had suffice	cient time to read and	d understand	the information.

Self-Employed / Freelance Positions

This program may result in freelance or self-employment.

- The work available to graduates of this program is usually for freelance or self-employment.
- This type of work may not be consistent.
- The period of employment can range from one day to weeks to several months.
- Hours worked in a day or week may be more or less than the traditional 8 hour work day or 40 hour work week.
- You can expect to spend unpaid time expanding your networks, advertising, promoting your services, or honing your skills.
- Once graduates begin to work freelance or are self-employed, they will be asked to provide documentation that they
 are employed as such so that they may be counted as placed for our job placement records.
- Students initialing this disclosure understand that either a majority or all of this school's graduates are employed in this manner and understand what comprises this work style.

Student's Initials:	Date:	
Only initial after y	ou have had sufficie	nt time to read and understand the information.



COLLEGE61 West Redondo Beach Blvd, Gardena, CA 90247

(424)246-3000 www.uei.edu

License Examination Passage Rates (includes data for the two calendar years prior to reporting)

Calendar Year	Number of Graduates in Calendar Year	Number of Graduates Taking Exam	Number Who Passed First Available Exam	Number Who Failed First Available Exam	Passage Rate
2016	N/A	N/A	N/A	N/A	N/A
2017	N/A	N/A	N/A	N/A	N/A

No state agency licensure examination is required for the employment of graduates of this program.

Salary and Wage Information (includes data for the two calendar years prior to reporting) Annual salary and wages reported for graduates employed in the field.

Calendar Year	Available for	Graduates Employed in Field				\$25,001- \$30,000	\$30,001- \$35,000	\$35,001- \$40,000	\$40,001- \$45,000	\$45,001- \$50,000	\$50,001+	No Salary Information Reported
2016	N/A*	N/A*	N/A*	N/A*	N/A*	N/A*	N/A*	N/A*	N/A*	N/A*	N/A*	N/A*
2017	165	93	5	9	48	13	4	0	0	0	0	14

A list of sources used to substantiate salary disclosures is available from the school. The institution verifies graduate

employment and salary information through employer verifications or student attestations. Additionally, a student may obta salary information by visiting the Bureau of Labor Statistics website at: https://www.bls.gov/
Student's Initials:Date: Initial only after you have had sufficient time to read and understand the information.
Cost of Educational Program
Total charges for the program for students completing on-time in 2017: \$19,900. Additional charges may be incurred if the program is not completed on-time.
Student's Initials:Date: Initial only after you have had sufficient time to read and understand the information.

Published: December 1, 2018 Page 4 of 7



Most recent three

Gardena

UEI Gardena COLLEGE61 West Redondo Beach Blvd,Gardena, CA 90247

The percentage of

(424)246-3000 www.uei.edu

Federal Student Loan Debt

The average amount of

year cohort default rate, as reported by the United State	enrolled students in 2017 receiving federal student loans to pay	federal student loan debt of 2017 graduates who took out federal student	graduates in 2017 with federal student loans as
Department of	for this program.	loans at this institution.	calculated by the
Education. ¹	ioi tilis program.	ivalis at tilis ilistitutivii.	institution.
16.1%	99%	\$8,547	96%
10.1%	99%	\$0,047	90%
the percentage of this schoo	I's students who were more that	tudent loans is called the Cohort in 270 days (9 months) behind o is the most recent CDR reporte	on their federal student loans
Student's Initials:	_Date: had sufficient time to read and	I understand the information.	
	placement rates, starting salarie	ndary Education. Regardless of a es, or license exam passage rate	•
may be directed to the Bure	au for Private Postsecondary E	t that have not been satisfactoril ducation at 2535 Capitol Oaks D 8) 370-7589 or by fax (916) 263-	rive, Suite 400, Sacramento,
Student Name - Print			
Student Signature			
School Official		Date	

Published: December 1, 2018 Page 5 of 7

The percentage of

Definitions

- "Number of Students Who Began the Program" means the number of students who began a program who were scheduled to complete the program within 100% of the published program length within the reporting calendar year and excludes all students who cancelled during the cancellation period.
- "Students Available for Graduation" is the number of students who began the program minus the number of students who have died, been incarcerated, or been called to active military duty.
- "Number of On-time Graduates" is the number of students who completed the program within 100% of the published program length within the reporting calendar year.
- "On-time Completion Rate" is the number of on-time graduates divided by the number of students available for graduation.
- "150% Graduates" is the number of students who completed the program within 150% of the program length (includes on-time graduates).
- "150% Completion Rate" is the number of students who completed the program in the reported calendar year within 150% of the published program length, including on-time graduates, divided by the number of students available for graduation.
- "Graduates Available for Employment" means the number of graduates minus the number of graduates unavailable for employment.
- "Graduates Unavailable for Employment" means the graduates who, after graduation, die, become incarcerated, are called to active military duty, are international students that leave the United States or do not have a visa allowing employment in the United States, or are continuing their education in an accredited or bureau-approved postsecondary institution.
- "Graduates Employed in the Field" means graduates who beginning within six months after a student completes the applicable educational program are gainfully employed, whose employment has been reported, and for whom the institution has documented verification of employment. For occupations for which the state requires passing an examination, the six months period begins after the announcement of the examination results for the first examination available after a student completes an applicable educational program.
- "Placement Rate Employed in the Field" is calculated by dividing the number of graduates gainfully employed in the field by the number of graduates available for employment.
- "Number of Graduates Taking Exam" is the number of graduates who took the first available exam in the reported calendar year.
- "First Available Exam Date" is the date for the first available exam after a student completed a program.
- "Passage Rate" is calculated by dividing the number of graduates who passed the exam by the number of graduates who took the reported licensing exam.
- "Number Who Passed First Available Exam" is the number of graduates who took and passed the first available licensing exam after completing the program.
- "Salary" is as reported by graduate or graduate's employer.
- "No Salary Information Reported" is the number of graduates for whom, after making reasonable attempts, the school was not able to obtain salary information.

Published: December 1, 2018



(424)246-3000 www.uei.edu

STUDENT'S RIGHT TO CANCEL

California Education Code Section 94919 (d), provides that the student has the right to cancel and obtain a refund of charges paid (excluding the registration fee) through attendance at the first class session, or the seventh day after enrollment, whichever is later. In accordance with California Education Code Section 94919(d), the institution's policy is that all new and re-entry students have the right to cancel the enrollment agreement until midnight of the seventh (7) day from the scheduled start date of the first module not including holidays (but does include weekends and in-service days). In accordance with California Education Code Section 94919(b), Students shall notify the school in writing of the cancellation of their enrollment agreement ("Notice of Cancellation"). If the Notice of Cancellation is received by mail, it is effective when deposited in the mail properly addressed with postage prepaid. A student may cancel the enrollment agreement in the event the school cancels the program. All monies paid (with the exception of the registration Fee), will be returned to the student within thirty (30) days after either the school receives the applicant's Notice of Cancellation; or if the school cancels this agreement as described below.


A cancellation determination will be made by the institution for new and re-entry students on or before midnight of the fourteenth (14) consecutive calendar day from the scheduled start date of the first module (for re-entry students, it is the first module in which the student is enrolled upon returning to school), not including school-scheduled holidays and school-scheduled breaks (winter, spring, and summer breaks only) based on the following criteria:

- 1. Violation of the Student Code of Conduct.
- 2. Unable to obtain proof of high school graduation or equivalent.
- 3. Incomplete arrangements to fulfill financial obligations.

All new students whose Last Day of Attendance (LDA) falls on or before midnight of the fourteenth (14) consecutive calendar day from the scheduled start date of the first module, not including schoolscheduled breaks (winter, spring, and summer breaks only) and any holidays published in the academic calendar in the catalog, will be assigned the status "Early Withdrawal" (EW). The determination date for "EW" will fall on the 14th absence consecutive calendar day from the student's LDA not including school-scheduled breaks (winter, spring, and summer breaks only) and any schoolscheduled holidays, when the "EW" status will be automatically assigned by Electronic Student Database.

Note: Cancellations and Early Withdrawals will result in all charges being reversed with the exception of the registration fee which is non-refundable. The registration fee will be returned to all students who cancel their enrollment within three (3) business days from the date the enrollment agreement was signed at the following locations: Bakersfield, Fresno, Gardena, Riverside and Sacramento. In the event where the school cancels the program, any registration fees paid by the student will be refunded.

> Published: December 1, 2018 Page 7 of 7





UEI Gardena COLLEG61 West Redondo Beach Blvd, Gardena, CA 90247

(424)246-3000 www.uei.edu

SCHOOL PERFORMANCE FACT SHEET **CALENDAR YEARS 2016 & 2017**

Medical Billing and Insurance Coding - 34 Weeks

On-Time Completion Rates (Graduation Rates)

Includes data for the two calendar years prior to reporting.

Calendar Year	Number of Students Who Began the Program	Students Available for Graduation	Number of On- Time Graduates	On-Time Completion Rate
2016	81	81	31	38%
2017	65	65	16	24%

Student's Initials:	Date:		
Initial only after you ha	ave had sufficient	time to read and un	derstand the information.

Students Completing Within 150% of the Published Program Length

Calendar Year	Number of Students Who Began the Program	Students Available for Graduation	150% Graduates	150% Completion Rate
2016	81	81	60	74%
2017	65	65	40	61%

Student's Initials:	_Date:
Initial only after you have ha	ad sufficient time to read and understand the information.

Published: December 1, 2018 Page 1 of 7



Job Placement Rates (includes data for the two calendar years prior to reporting)

Calendar Year	Number of Students Who Began Program	Number of Graduates	Graduates Available for Employment	Graduates Employed in the Field	Placement Rate % Employed in the Field
2016	81	N/A*	N/A*	N/A*	N/A*
2017	65	47	47	32	68%

Note: * Because of the change in the Bureaus reporting regulations, which became effective on July 14, 2016, this institution was not required to collect the data for its 2016 and prior graduates.

You may obtain from the institution a list of the employment positions determined to be in the field for which a student received education and training. A copy of such listing is available in the school catalog posted at http://www.uei.edu/

Gainfully Employed Categories (includes data for the two calendar years prior to reporting)

Part-Time vs. Full-Time Employment

	Graduates Employed in the Field 20-29 Hours Per Week		Total Graduates Employed in the Field
2016	N/A*	N/A*	N/A*
2017	2	30	32

Single Position vs. Concurrent Aggregated Position

	the Field in a Single		Total Graduates Employed in the Field
2016	N/A*	N/A*	N/A*
2017	32	0	32

Published: December 1, 2018 Page 2 of 7



COLLEG61 West Redondo Beach Blvd, Gardena, CA 90247

(424)246-3000 www.uei.edu

<u>Self-Employed / Freelance Positions</u>

Calendar Year	Graduates Employed who are Self-Employed or Working Freelance	Total Graduates Employed in the Field
2016	N/A*	N/A*
2017	0	32

Institutional Employment

Calendar Year	Graduates Employed in the Field who are Employed by the Institution, an Employer Owned by the Institution, or an Employer who Shares Ownership with the Institution.	Total Graduates Employed in the Field
2016	N/A*	N/A*
2017	0	32

Student's Initi	als:	Date:
Initial only after	er you have ha	d sufficient time to read and understand the information.

Self-Employed / Freelance Positions

This program may result in freelance or self-employment.

- The work available to graduates of this program is usually for freelance or self-employment.
- This type of work may not be consistent.
- The period of employment can range from one day to weeks to several months.
- Hours worked in a day or week may be more or less than the traditional 8 hour work day or 40 hour work week.
- You can expect to spend unpaid time expanding your networks, advertising, promoting your services, or honing your skills.
- Once graduates begin to work freelance or are self-employed, they will be asked to provide documentation that they
 are employed as such so that they may be counted as placed for our job placement records.
- Students initialing this disclosure understand that either a majority or all of this school's graduates are employed in this manner and understand what comprises this work style.

Student's Initials:	Date:	
Only initial after yo	ou have had sufficient	time to read and understand the information.



COLLEGE 61 West Redondo Beach Blvd, Gardena, CA 90247

(424)246-3000 www.uei.edu

License Examination Passage Rates (includes data for the two calendar years prior to reporting)

Calendar Year	Number of Graduates in Calendar Year	Number of Graduates Taking Exam	Number Who Passed First Available Exam	Number Who Failed First Available Exam	Passage Rate
2016	N/A	N/A	N/A	N/A	N/A
2017	N/A	N/A	N/A	N/A	N/A

No state agency licensure examination is required for the employment of graduates of this program.

Salary and Wage Information (includes data for the two calendar years prior to reporting) Annual salary and wages reported for graduates employed in the field.

Calendar Year		Graduates Employed in Field	\$10,001- \$15,000	\$15,001- \$20,000	\$20,001- \$25,000	\$25,001- \$30,000	\$30,001- \$35,000	\$35,001- \$40,000	\$40,001- \$45,000	\$45,001- \$50,000	\$50,001+	No Salary Information Reported
2016	N/A*	N/A*	N/A*	N/A*	N/A*	N/A*	N/A*	N/A*	N/A*	N/A*	N/A*	N/A*
2017	47	32	1	1	15	8	1	1	0	0	0	5

A list of sources used to substantiate salary disclosures is available from the school. The institution verifies graduate

employment and salary information through employer verifications or student attestations. Additionally, a student may obta salary information by visiting the Bureau of Labor Statistics website at: https://www.bls.gov/
Student's Initials:Date:
Cost of Educational Program
Total charges for the program for students completing on-time in 2017: \$19,900. Additional charges may be incurred if the program is not completed on-time.
Student's Initials:Date: Initial only after you have had sufficient time to read and understand the information.

Published: December 1, 2018 Page 4 of 7



Most recent three

vear cohort default

Gardena

UEI Gardena COLLEGE61 West Redondo Beach Blvd, Gardena, CA 90247

The percentage of

enrolled students in

(424)246-3000 www.uei.edu

Federal Student Loan Debt

The average amount of

federal student loan debt

rate, as reported by the United State Department of	2017 receiving federal student loans to pay for this program.	of 2017 graduates who took out federal student loans at this institution.	with federal student loans as calculated by the
Education. ¹			institution.
16.1%	95%	\$8,547	96%
the percentage of this school within three years of when the Education. Student's Initials:	l's students who were more tha	tudent loans is called the Cohort an 270 days (9 months) behind on is the most recent CDR reported understand the information.	on their federal student loans
This fact sheet is filed with the	he Bureau for Private Postsecor placement rates, starting salarie	ndary Education. Regardless of a es, or license exam passage rate	• •
may be directed to the Bure	au for Private Postsecondary E	et that have not been satisfactoril ducation at 2535 Capitol Oaks D 88) 370-7589 or by fax (916) 263-	rive, Suite 400, Sacramento,
Student Name - Print			
Student Signature		Date	
School Official		Date	

Published: December 1, 2018 Page 5 of 7

The percentage of

Definitions

- "Number of Students Who Began the Program" means the number of students who began a program who were scheduled to complete the program within 100% of the published program length within the reporting calendar year and excludes all students who cancelled during the cancellation period.
- "Students Available for Graduation" is the number of students who began the program minus the number of students who have died, been incarcerated, or been called to active military duty.
- "Number of On-time Graduates" is the number of students who completed the program within 100% of the published program length within the reporting calendar year.
- "On-time Completion Rate" is the number of on-time graduates divided by the number of students available for graduation.
- "150% Graduates" is the number of students who completed the program within 150% of the program length (includes on-time graduates).
- "150% Completion Rate" is the number of students who completed the program in the reported calendar year within 150% of the published program length, including on-time graduates, divided by the number of students available for graduation.
- "Graduates Available for Employment" means the number of graduates minus the number of graduates unavailable for employment.
- "Graduates Unavailable for Employment" means the graduates who, after graduation, die, become incarcerated, are called to active military duty, are international students that leave the United States or do not have a visa allowing employment in the United States, or are continuing their education in an accredited or bureau-approved postsecondary institution.
- "Graduates Employed in the Field" means graduates who beginning within six months after a student completes the applicable educational program are gainfully employed, whose employment has been reported, and for whom the institution has documented verification of employment. For occupations for which the state requires passing an examination, the six months period begins after the announcement of the examination results for the first examination available after a student completes an applicable educational program.
- "Placement Rate Employed in the Field" is calculated by dividing the number of graduates gainfully employed in the field by the number of graduates available for employment.
- "Number of Graduates Taking Exam" is the number of graduates who took the first available exam in the reported calendar year.
- "First Available Exam Date" is the date for the first available exam after a student completed a program.
- "Passage Rate" is calculated by dividing the number of graduates who passed the exam by the number of graduates who took the reported licensing exam.
- "Number Who Passed First Available Exam" is the number of graduates who took and passed the first available licensing exam after completing the program.
- "Salary" is as reported by graduate or graduate's employer.
- "No Salary Information Reported" is the number of graduates for whom, after making reasonable attempts, the school was not able to obtain salary information.

Published: December 1, 2018



(424)240-3000 <u>www.uei.euu</u>

STUDENT'S RIGHT TO CANCEL

California Education Code Section 94919 (d), provides that the student has the right to cancel and obtain a refund of charges paid (excluding the registration fee) through attendance at the first class session, or the seventh day after enrollment, whichever is later. In accordance with California Education Code Section 94919(d), the institution's policy is that all new and re-entry students have the right to cancel the enrollment agreement until midnight of the seventh (7) day from the scheduled start date of the first module not including holidays (but does include weekends and in-service days). In accordance with California Education Code Section 94919(b), Students shall notify the school in writing of the cancellation of their enrollment agreement ("Notice of Cancellation"). If the Notice of Cancellation is received by mail, it is effective when deposited in the mail properly addressed with postage prepaid. A student may cancel the enrollment agreement in the event the school cancels the program. All monies paid (with the exception of the registration Fee), will be returned to the student within thirty (30) days after either the school receives the applicant's Notice of Cancellation; or if the school cancels this agreement as described below.


A cancellation determination will be made by the institution for new and re-entry students on or before midnight of the fourteenth (14) consecutive calendar day from the scheduled start date of the first module (for re-entry students, it is the first module in which the student is enrolled upon returning to school), not including school-scheduled holidays and school-scheduled breaks (winter, spring, and summer breaks only) based on the following criteria:

- 1. Violation of the Student Code of Conduct.
- 2. Unable to obtain proof of high school graduation or equivalent.
- 3. Incomplete arrangements to fulfill financial obligations.

All new students whose Last Day of Attendance (LDA) falls on or before midnight of the fourteenth (14) consecutive calendar day from the scheduled start date of the first module, not including school-scheduled breaks (winter, spring, and summer breaks only) and any holidays published in the academic calendar in the catalog, will be assigned the status "Early Withdrawal" (EW). The determination date for "EW" will fall on the 14th absence consecutive calendar day from the student's LDA not including school-scheduled breaks (winter, spring, and summer breaks only) and any school-scheduled holidays, when the "EW" status will be automatically assigned by Electronic Student Database.

Note: Cancellations and Early Withdrawals will result in all charges being reversed with the exception of the registration fee which is non-refundable. The registration fee will be returned to all students who cancel their enrollment within three (3) business days from the date the enrollment agreement was signed at the following locations: Bakersfield, Fresno, Gardena, Riverside and Sacramento. In the event where the school cancels the program, any registration fees paid by the student will be refunded.

Published: December 1, 2018 Page 7 of 7





UEI Gardena COLLEG61 West Redondo Beach Blvd, Gardena, CA 90247

(424)246-3000 www.uei.edu

SCHOOL PERFORMANCE FACT SHEET **CALENDAR YEARS 2016 & 2017**

Pharmacy Technician - 34 Weeks

On-Time Completion Rates (Graduation Rates)

Includes data for the two calendar years prior to reporting.

Calendar Year	Number of Students Who Began the Program	Students Available for Graduation	Number of On- Time Graduates	On-Time Completion Rate
2016	49	48	8	17%
2017	34	34	8	23%

Student's	Initials	::Date: _	
Initial only	after y	you have had suffi	cient time to read and understand the information.

Students Completing Within 150% of the Published Program Length

Calendar Year	Number of Students Who Began the Program	Students Available for Graduation	150% Graduates	150% Completion Rate
2016	49	48	33	69%
2017	34	34	18	52%

Student's Initi	als:	Date:
Initial only after	er you have ha	nd sufficient time to read and understand the information

Published: December 1, 2018 Page 1 of 7



Job Placement Rates (includes data for the two calendar years prior to reporting)

Calendar Year	Number of Students Who Began Program	Number of Graduates	Graduates Available for Employment	Graduates Employed in the Field	Placement Rate % Employed in the Field
2016	49	N/A*	N/A*	N/A*	N/A*
2017	34	21	21	14	67%

Note: * Because of the change in the Bureaus reporting regulations, which became effective on July 14, 2016, this institution was not required to collect the data for its 2016 and prior graduates.

You may obtain from the institution a list of the employment positions determined to be in the field for which a student received education and training. A copy of such listing is available in the school catalog posted at http://www.uei.edu/

Gainfully Employed Categories (includes data for the two calendar years prior to reporting)

Part-Time vs. Full-Time Employment

	Graduates Employed in the Field 20-29 Hours Per Week		Total Graduates Employed in the Field
2016	N/A*	N/A*	N/A*
2017	6	8	14

Single Position vs. Concurrent Aggregated Position

	the Field in a Single	•	Total Graduates Employed in the Field
2016	N/A*	N/A*	N/A*
2017	14	0	14

Published: December 1, 2018 Page 2 of 7



COLLEG61 West Redondo Beach Blvd, Gardena, CA 90247

(424)246-3000 www.uei.edu

Self-Employed / Freelance Positions

Calendar Year	Graduates Employed who are Self-Employed or Working Freelance	Total Graduates Employed in the Field
2016	N/A*	N/A*
2017	0	14

Institutional Employment

Calendar Year	Graduates Employed in the Field who are Employed by the Institution, an Employer Owned by the Institution, or an Employer who Shares Ownership with the Institution.	Total Graduates Employed in the Field
2016	N/A*	N/A*
2017	0	14

Student's Initials:	Date:			
Initial only after yo	u have had sufficient ti	me to read and	understand th	ne information.

Self-Employed / Freelance Positions

This program may result in freelance or self-employment.

- The work available to graduates of this program is usually for freelance or self-employment.
- This type of work may not be consistent.
- The period of employment can range from one day to weeks to several months.
- Hours worked in a day or week may be more or less than the traditional 8 hour work day or 40 hour work week.
- You can expect to spend unpaid time expanding your networks, advertising, promoting your services, or honing your skills.
- Once graduates begin to work freelance or are self-employed, they will be asked to provide documentation that they
 are employed as such so that they may be counted as placed for our job placement records.
- Students initialing this disclosure understand that either a majority or all of this school's graduates are employed in this manner and understand what comprises this work style.

Student's Initials:	Date:	
Only initial after y	ou have had sufficie	nt time to read and understand the information.



UEI Gardena COLLEGE61 West Redondo Beach Blvd, Gardena, CA 90247

(424)246-3000 www.uei.edu

License Examination Passage Rates (includes data for the two calendar years prior to reporting)

Calendar Year	Number of Graduates in Calendar Year	Number of Graduates Taking Exam	Number Who Passed First Available Exam	Number Who Failed First Available Exam	Passage Rate
2016	N/A	N/A	N/A	N/A	N/A
2017	N/A	N/A	N/A	N/A	N/A

No state agency licensure examination is required for the employment of graduates of this program.

Salary and Wage Information (includes data for the two calendar years prior to reporting) Annual salary and wages reported for graduates employed in the field.

Year	Available for		\$10,001- \$15,000	, -,		, .,		,	, .,	\$45,001- \$50,000	, ,	No Salary Information Reported
2016	N/A*	N/A*	N/A*	N/A*	N/A*	N/A*	N/A*	N/A*	N/A*	N/A*	N/A*	N/A*
2017	21	14	3	3	5	3	0	0	0	0	0	0

A list of sources used to substantiate salary disclosures is available from the school. The institution verifies graduemployment and salary information through employer verifications or student attestations. Additionally, a student may obsalary information by visiting the Bureau of Labor Statistics website at: https://www.bls.gov/	
Student's Initials:Date: Initial only after you have had sufficient time to read and understand the information.	
Cost of Educational Program	
Total charges for the program for students completing on-time in 2017: \$19,900. Additional charges may be incurred if the program is not completed on-time.	he
Student's Initials:Date: Initial only after you have had sufficient time to read and understand the information.	

Published: December 1, 2018 Page 4 of 7



Most recent three

year cohort default

Gardena

UEI Gardena COLLEGE61 West Redondo Beach Blvd, Gardena, CA 90247

The percentage of

enrolled students in

(424)246-3000 www.uei.edu

Federal Student Loan Debt

The average amount of

federal student loan debt

rate, as reported by the United State	2017 receiving federal student loans to pay	of 2017 graduates who took out federal student	with federal student loans as
Department of	for this program.	loans at this institution.	calculated by the
Education. ¹			institution.
16.1%	94%	\$8,547	96%
¹ The percentage of students who defaulted on their federal student loans is called the Cohort Default Rate (CDR). It shows the percentage of this school's students who were more than 270 days (9 months) behind on their federal student loans within three years of when the first payment was due. This is the most recent CDR reported by the U.S. Department of Education.			
Student's Initials:Date: Initial only after you have had sufficient time to read and understand the information.			
This fact sheet is filed with the Bureau for Private Postsecondary Education. Regardless of any information you may have relating to completion rates, placement rates, starting salaries, or license exam passage rates, this fact sheet contains the information as calculated pursuant to state law.			
Any questions a student may have regarding this fact sheet that have not been satisfactorily answered by the institution may be directed to the Bureau for Private Postsecondary Education at 2535 Capitol Oaks Drive, Suite 400, Sacramento, CA 95833, www.bppe.ca.gov, toll-free telephone number (888) 370-7589 or by fax (916) 263-1897.			
Student Name - Print			
Student Signature		Date	
School Official		Date	

The percentage of

graduates in 2017

Definitions

- "Number of Students Who Began the Program" means the number of students who began a program who were scheduled to complete the program within 100% of the published program length within the reporting calendar year and excludes all students who cancelled during the cancellation period.
- "Students Available for Graduation" is the number of students who began the program minus the number of students who have died, been incarcerated, or been called to active military duty.
- "Number of On-time Graduates" is the number of students who completed the program within 100% of the published program length within the reporting calendar year.
- "On-time Completion Rate" is the number of on-time graduates divided by the number of students available for graduation.
- "150% Graduates" is the number of students who completed the program within 150% of the program length (includes on-time graduates).
- "150% Completion Rate" is the number of students who completed the program in the reported calendar year within 150% of the published program length, including on-time graduates, divided by the number of students available for graduation.
- "Graduates Available for Employment" means the number of graduates minus the number of graduates unavailable for employment.
- "Graduates Unavailable for Employment" means the graduates who, after graduation, die, become incarcerated, are called to active military duty, are international students that leave the United States or do not have a visa allowing employment in the United States, or are continuing their education in an accredited or bureau-approved postsecondary institution.
- "Graduates Employed in the Field" means graduates who beginning within six months after a student completes the applicable educational program are gainfully employed, whose employment has been reported, and for whom the institution has documented verification of employment. For occupations for which the state requires passing an examination, the six months period begins after the announcement of the examination results for the first examination available after a student completes an applicable educational program.
- "Placement Rate Employed in the Field" is calculated by dividing the number of graduates gainfully employed in the field by the number of graduates available for employment.
- "Number of Graduates Taking Exam" is the number of graduates who took the first available exam in the reported calendar year.
- "First Available Exam Date" is the date for the first available exam after a student completed a program.
- "Passage Rate" is calculated by dividing the number of graduates who passed the exam by the number of graduates who took the reported licensing exam.
- "Number Who Passed First Available Exam" is the number of graduates who took and passed the first available licensing exam after completing the program.
- "Salary" is as reported by graduate or graduate's employer.
- "No Salary Information Reported" is the number of graduates for whom, after making reasonable attempts, the school was not able to obtain salary information.

Published: December 1, 2018



STUDENT'S RIGHT TO CANCEL

California Education Code Section 94919 (d), provides that the student has the right to cancel and obtain a refund of charges paid (excluding the registration fee) through attendance at the first class session, or the seventh day after enrollment, whichever is later. In accordance with California Education Code Section 94919(d), the institution's policy is that all new and re-entry students have the right to cancel the enrollment agreement until midnight of the seventh (7) day from the scheduled start date of the first module not including holidays (but does include weekends and in-service days). In accordance with California Education Code Section 94919(b), Students shall notify the school in writing of the cancellation of their enrollment agreement ("Notice of Cancellation"). If the Notice of Cancellation is received by mail, it is effective when deposited in the mail properly addressed with postage prepaid. A student may cancel the enrollment agreement in the event the school cancels the program. All monies paid (with the exception of the registration Fee), will be returned to the student within thirty (30) days after either the school receives the applicant's Notice of Cancellation; or if the school cancels this agreement as described below.


A cancellation determination will be made by the institution for new and re-entry students on or before midnight of the fourteenth (14) consecutive calendar day from the scheduled start date of the first module (for re-entry students, it is the first module in which the student is enrolled upon returning to school), not including school-scheduled holidays and school-scheduled breaks (winter, spring, and summer breaks only) based on the following criteria:

- 1. Violation of the Student Code of Conduct.
- 2. Unable to obtain proof of high school graduation or equivalent.
- 3. Incomplete arrangements to fulfill financial obligations.

All new students whose Last Day of Attendance (LDA) falls on or before midnight of the fourteenth (14) consecutive calendar day from the scheduled start date of the first module, not including school-scheduled breaks (winter, spring, and summer breaks only) and any holidays published in the academic calendar in the catalog, will be assigned the status "Early Withdrawal" (EW). The determination date for "EW" will fall on the 14th absence consecutive calendar day from the student's LDA not including school-scheduled breaks (winter, spring, and summer breaks only) and any school-scheduled holidays, when the "EW" status will be automatically assigned by Electronic Student Database.

Note: Cancellations and Early Withdrawals will result in all charges being reversed with the exception of the registration fee which is non-refundable. The registration fee will be returned to all students who cancel their enrollment within three (3) business days from the date the enrollment agreement was signed at the following locations: Bakersfield, Fresno, Gardena, Riverside and Sacramento. In the event where the school cancels the program, any registration fees paid by the student will be refunded.

Published: December 1, 2018 Page 7 of 7





Phone: (951) 300-5500, <u>www.uei.edu</u>

SCHOOL PERFORMANCE FACT SHEET CALENDAR YEAR 2016 & 2017

Heating, Ventilation and Air Conditioning – 36 Weeks

On-Time Completion Rates (Graduation Rates)

Includes data for the two calendar years prior to reporting.

Calendar Year	Number of Students Who Began the Program	Students Available for Graduation	Number of On- Time Graduates	On-Time Completion Rate
2016	0*	0*	0*	0*
2017	0*	0*	0*	0*

Student's Initials:	:Date:	_
Initial only after y	ou have had sufficient time to read	and understand the information.

Students Completing Within 150% of the Published Program Length

Calendar Year	Number of Students Who Began the Program	Students Available for Graduation	150% Graduates	150% Completion Rate
2016	0*	0*	0*	0*
2017	0*	0*	0*	0*

Student's Initials:	Date:
Initial only after you have ha	ad sufficient time to read and understand the information.



Phone: (951) 300-5500, www.uei.edu

Job Placement Rates (includes data for the two calendar years prior to reporting)

Calendar Year	Number of Students Who Began Program	Number of Graduates	Graduates Available for Employment	Graduates Employed in the Field	Placement Rate % Employed in the Field
2016	0*	0*	0*	0*	0*
2017	0*	0*	0*	0*	0*

You may obtain from the institution a list of the employment positions determined to be in the field for which a student received education and training. A copy of such listing is available in the school catalog posted at http://www.uei.edu/

Gainfully Employed Categories (includes data for the two calendar years prior to reporting)

Part-Time vs. Full-Time Employment

		Graduates Employed in the Field 20-29 Hours Per Week	• •	Total Graduates Employed in the Field
Ī	2016	0*	0*	0*
	2017	0*	0*	0*

Single Position vs. Concurrent Aggregated Position

	the Field in a Single		Total Graduates Employed in the Field
2016	0*	0*	0*
2017	0*	0*	0*

Published: December 1, 2018 Page 2 of 8



Phone: (951) 300-5500, www.uei.edu

Self-Employed / Freelance Positions

Calendar Year	Graduates Employed who are Self-Employed or Working Freelance	Total Graduates Employed in the Field
2016	0*	0*
2017	0*	0*

Institutional Employment

Calendar Year	Graduates Employed in the Field who are Employed by the Institution, an Employer Owned by the Institution, or an Employer who Shares Ownership with the Institution.	Total Graduates Employed in the Field
2016	0*	0*
2017	0*	0*

Student's Initials:	Date:			
Initial only after yo	ou have had sufficient	time to read an	d understand th	e information.

Self-Employed / Freelance Positions

This program may result in freelance or self-employment.

- The work available to graduates of this program is usually for freelance or self-employment.
- This type of work may not be consistent.
- The period of employment can range from one day to weeks to several months.
- Hours worked in a day or week may be more or less than the traditional 8 hour work day or 40 hour work week.
- You can expect to spend unpaid time expanding your networks, advertising, promoting your services, or honing your skills.
- Once graduates begin to work freelance or are self-employed, they will be asked to provide documentation that they
 are employed as such so that they may be counted as placed for our job placement records.
- Students initialing this disclosure understand that either a majority or all of this school's graduates are employed in this manner and understand what comprises this work style.

Student's Initials:	Date:		_	
Only initial after y	ou have had suffi	cient time to read	l and understand	I the information.



Phone: (951) 300-5500, <u>www.uei.edu</u>

License Examination Passage Rates (includes data for the two calendar years prior to reporting)

Calendar Year	Number of Graduates in Calendar Year	Number of Graduates Taking Exam	Number Who Passed First Available Exam	Number Who Failed First Available Exam	Passage Rate
2016	N/A	N/A	N/A	N/A	N/A
2017	N/A	N/A	N/A	N/A	N/A

No state agency licensure examination is required for the employment of graduates of this program.

Salary and Wage Information (includes data for the two calendar years prior to reporting) Annual salary and wages reported for graduates employed in the field.

Calendar Year	Graduates Available for Employment	Graduates Employed in Field	\$10,001- \$15,000	\$15,001- \$20,000	\$20,001- \$25,000	\$25,001- \$30,000	\$30,001- \$35,000	,		\$45,001- \$50,000	,	No Salary Information Reported
2016	N/A*	N/A*	N/A*	N/A*	N/A*	N/A*	N/A*	N/A*	N/A*	N/A*	N/A*	N/A*
2017	N/A*	N/A*	N/A*	N/A*	N/A*	N/A*	N/A*	N/A*	N/A*	N/A*	N/A*	N/A*

A list of sources used to substantiate salary disclosures is available from the school. The institution verifies graduate employment and salary information through employer verifications or student attestations. Additionally, a student may obtain

salary information by visiting the Bureau of Labor Statistics website at: https://www.bls.gov/							
Student's Initials:Date:							
Cost of Educational Program							
Total charges for the program for students completing on-time in 2017: \$19,900*. Additional charges may be incurred							
if the program is not completed on-time.							
Student's Initials:Date: Initial only after you have had sufficient time to read and understand the information.							

Federal Student Loan Debt

Most recent three	The percentage of	The average amount of	The percentage of
year cohort default	enrolled students in	federal student loan debt	graduates in 2017
rate, as reported by	2017 receiving federal	of 2017 graduates who	with federal
the United State	student loans to pay	took out federal student	student loans as
Department of	for this program.	loans at this institution.	calculated by the
Education. ¹			institution.
16.1%	N/A*	\$8,409	96%

¹The percentage of students who defaulted on their federal student loans is called the Cohort Default Rate (CDR). It shows the percentage of this school's students who were more than 270 days (9 months) behind on their federal student loans within three years of when the first payment was due. This is the most recent CDR reported by the U.S. Department of Education.

Published: December 1, 2018 Page 4 of 8



Phone: (951) 300-5500, <u>www.uei.edu</u>

Student's Initials:Date: Initial only after you have had sufficient time to i						
This fact sheet is filed with the Bureau for Private Postsecondary Education. Regardless of any information you may have relating to completion rates, placement rates, starting salaries, or license exam passage rates, this fact sheet contains the information as calculated pursuant to state law.						
be directed to the Bureau for Private Postseconda	Any questions a student may have regarding this fact sheet that have not been satisfactorily answered by the institution may be directed to the Bureau for Private Postsecondary Education at 2535 Capitol Oaks Drive, Suite 400, Sacramento, CA 95833, www.bppe.ca.gov, toll-free telephone number (888) 370-7589 or by fax (916) 263-1897.					
Student Name - Print	-					
Student Signature	Date					
School Official	Date					



Phone: (951) 300-5500, www.uei.edu

* = This program is new. Therefore, the number of students who graduate, the number of students who are placed, or the starting salary you can earn after finishing the educational program are unknown at this time. Information regarding general salary and placement statistics may be available from government sources or from the institution, but is not equivalent to actual performance data. This program was approved by the Bureau on 03/17/2017. As of 12/01/2020, two full years of data for this program will be available.

Definitions

- "Number of Students Who Began the Program" means the number of students who began a program who were scheduled to complete the program within 100% of the published program length within the reporting calendar year and excludes all students who cancelled during the cancellation period.
- "Students Available for Graduation" is the number of students who began the program minus the number of students who have died, been incarcerated, or been called to active military duty.
- "Number of On-time Graduates" is the number of students who completed the program within 100% of the published program length within the reporting calendar year.
- "On-time Completion Rate" is the number of on-time graduates divided by the number of students available for graduation.
- "150% Graduates" is the number of students who completed the program within 150% of the program length (includes on-time graduates).
- "150% Completion Rate" is the number of students who completed the program in the reported calendar year within 150% of the published program length, including on-time graduates, divided by the number of students available for graduation.
- "Graduates Available for Employment" means the number of graduates minus the number of graduates unavailable for employment.
- "Graduates Unavailable for Employment" means the graduates who, after graduation, die, become incarcerated, are
 called to active military duty, are international students that leave the United States or do not have a visa allowing
 employment in the United States, or are continuing their education in an accredited or bureau-approved
 postsecondary institution.
- "Graduates Employed in the Field" means graduates who beginning within six months after a student completes the applicable educational program are gainfully employed, whose employment has been reported, and for whom the institution has documented verification of employment. For occupations for which the state requires passing an examination, the six months period begins after the announcement of the examination results for the first examination available after a student completes an applicable educational program.
- "Placement Rate Employed in the Field" is calculated by dividing the number of graduates gainfully employed in the field by the number of graduates available for employment.
- "Number of Graduates Taking Exam" is the number of graduates who took the first available exam in the reported calendar year.
- "First Available Exam Date" is the date for the first available exam after a student completed a program.
- "Passage Rate" is calculated by dividing the number of graduates who passed the exam by the number of graduates who took the reported licensing exam.



Phone: (951) 300-5500, www.uei.edu

- "Number Who Passed First Available Exam" is the number of graduates who took and passed the first available licensing exam after completing the program.
- "Salary" is as reported by graduate or graduate's employer.
- "No Salary Information Reported" is the number of graduates for whom, after making reasonable attempts, the school was not able to obtain salary information.

Published: December 1, 2018

Page 7 of 8



Phone: (951) 300-5500, www.uei.edu

STUDENT'S RIGHT TO CANCEL

California Education Code Section 94919 (d), provides that the student has the right to cancel and obtain a refund of charges paid (excluding the registration fee) through attendance at the first class session, or the seventh day after enrollment, whichever is later. In accordance with California Education Code Section 94919(d), the institution's policy is that all new and re-entry students have the right to cancel the enrollment agreement until midnight of the seventh (7) day from the scheduled start date of the first module not including holidays (but does include weekends and in-service days).

In accordance with California Education Code Section 94919(b), Students shall notify the school in writing of the cancellation of their enrollment agreement ("Notice of Cancellation"). If the Notice of Cancellation is received by mail, it is effective when deposited in the mail properly addressed with postage prepaid. A student may cancel the enrollment agreement in the event the school cancels the program. All monies paid (with the exception of the registration Fee), will be returned to the student within thirty (30) days after either the school receives the applicant's Notice of Cancellation; or if the school cancels this agreement as described below.

A cancellation determination will be made by the institution for new and re-entry students on or before midnight of the fourteenth (14) consecutive calendar day from the scheduled start date of the first module (for re-entry students, it is the first module in which the student is enrolled upon returning to school), not including school-scheduled holidays and school-scheduled breaks (winter, spring, and summer breaks only) based on the following criteria:

- 1. Violation of the Student Code of Conduct.
- 2. Unable to obtain proof of high school graduation or equivalent.
- Incomplete arrangements to fulfill financial obligations.

All new students whose Last Day of Attendance (LDA) falls on or before midnight of the fourteenth (14) consecutive calendar day from the scheduled start date of the first module, not including school-scheduled breaks (winter, spring, and summer breaks only) and any holidays published in the academic calendar in the catalog, will be assigned the status "Early Withdrawal" (EW). The determination date for "EW" will fall on the 14th absence consecutive calendar day from the student's LDA not including school-scheduled breaks (winter, spring, and summer breaks only) and any school-scheduled holidays, when the "EW" status will be automatically assigned by Electronic Student Database.

Note: Cancellations and Early Withdrawals will result in all charges being reversed with the exception of the registration fee which is non-refundable. The registration fee will be returned to all students who cancel their enrollment within three (3) business days from the date the enrollment agreement was signed at the following locations: Bakersfield, Fresno, Gardena, Riverside and Sacramento. In the event where the school cancels the program, any registration fees paid by the student will be refunded.



(951)300-5500 www.uei.edu

SCHOOL PERFORMANCE FACT SHEET **CALENDAR YEARS 2016 & 2017**

Business Office Administration - 34 Weeks

On-Time Completion Rates (Graduation Rates)

Includes data for the two calendar years prior to reporting.

Calendar Year	Number of Students Who Began the Program	Students Available for Graduation	Number of On- Time Graduates	On-Time Completion Rate
2016	120	111	8	7%
2017	69	68	17	25%

Student's Initials:	Date:	
Initial only after yo	ou have had sufficient time	to read and understand the information.

Students Completing Within 150% of the Published Program Length

Calendar Year	Number of Students Who Began the Program	Students Available for Graduation	150% Graduates	150% Completion Rate
2016	120	111	65	59%
2017	69	68	39	57%

Student's Initi	als:	Date:
Initial only after	er you have ha	nd sufficient time to read and understand the information

Published: December 1, 2018 Page 1 of 7



Riverside

1860 University Ave, Riverside, CA 92507

(951)300-5500 <u>www.uei.edu</u>

Job Placement Rates (includes data for the two calendar years prior to reporting)

Calendar Year	Number of Students Who Began Program	Number of Graduates	Graduates Available for Employment	Graduates Employed in the Field	Placement Rate % Employed in the Field
2016	120	N/A*	N/A*	N/A*	N/A*
2017	69	39	39	22	56%

Note: * Because of the change in the Bureaus reporting regulations, which became effective on July 14, 2016, this institution was not required to collect the data for its 2016 and prior graduates.

You may obtain from the institution a list of the employment positions determined to be in the field for which a student received education and training. A copy of such listing is available in the school catalog posted at http://www.uei.edu/

Gainfully Employed Categories (includes data for the two calendar years prior to reporting)

Part-Time vs. Full-Time Employment

	Graduates Employed in the Field 20-29 Hours Per Week		Total Graduates Employed in the Field
2016	N/A*	N/A*	N/A*
2017	3	19	22

Single Position vs. Concurrent Aggregated Position

	the Field in a Single	, , , , , , , , , , , , , , , , , , ,	Total Graduates Employed in the Field
2016	N/A*	N/A*	N/A*
2017	22	0	22

Published: December 1, 2018 Page 2 of 7



(951)300-5500 www.uei.edu

Self-Employed / Freelance Positions

Calendar Year	Graduates Employed who are Self-Employed or Working Freelance	Total Graduates Employed in the Field
2016	N/A*	N/A*
2017	0	22

Institutional Employment

Calendar Year	Graduates Employed in the Field who are Employed by the Institution, an Employer Owned by the Institution, or an Employer who Shares Ownership with the Institution.	Total Graduates Employed in the Field
2016	N/A*	N/A*
2017	1	22

Student's Initials:	Date:			
Initial only after yo	u have had sufficient ti	me to read and	understand th	ne information.

Self-Employed / Freelance Positions

This program may result in freelance or self-employment.

- The work available to graduates of this program is usually for freelance or self-employment.
- This type of work may not be consistent.
- The period of employment can range from one day to weeks to several months.
- Hours worked in a day or week may be more or less than the traditional 8 hour work day or 40 hour work week.
- You can expect to spend unpaid time expanding your networks, advertising, promoting your services, or honing your skills.
- Once graduates begin to work freelance or are self-employed, they will be asked to provide documentation that they are employed as such so that they may be counted as placed for our job placement records.
- Students initialing this disclosure understand that either a majority or all of this school's graduates are employed in this manner and understand what comprises this work style.

Student's Initials:	Date:	
Only initial after y	ou have had suffici	ent time to read and understand the information



(951)300-5500 <u>www.uei.edu</u>

License Examination Passage Rates (includes data for the two calendar years prior to reporting)

Calendar Year	Number of Graduates in Calendar Year	Number of Graduates Taking Exam	Number Who Passed First Available Exam	Number Who Failed First Available Exam	Passage Rate
2016	N/A	N/A	N/A	N/A	N/A
2017	N/A	N/A	N/A	N/A	N/A

No state agency licensure examination is required for the employment of graduates of this program.

Salary and Wage Information (includes data for the two calendar years prior to reporting) Annual salary and wages reported for graduates employed in the field.

Year	Available for		\$10,001- \$15,000	, -,		\$25,001- \$30,000	,	,		\$45,001- \$50,000	, ,	No Salary Information Reported
2016	N/A*	N/A*	N/A*	N/A*	N/A*	N/A*	N/A*	N/A*	N/A*	N/A*	N/A*	N/A*
2017	39	22	1	2	11	5	1	0	1	0	0	1

employment and salary information through employer verifications or student attestations. Additionally, a student may obtain salary information by visiting the Bureau of Labor Statistics website at: https://www.bls.gov/
Student's Initials:Date: Initial only after you have had sufficient time to read and understand the information.
Cost of Educational Program
Total charges for the program for students completing on-time in 2017: \$19,900. Additional charges may be incurred if the program is not completed on-time.
Student's Initials:Date: Initial only after you have had sufficient time to read and understand the information.

Published: December 1, 2018

Page 4 of 7



Most recent three

Riverside 1860 University Ave, Riverside, CA 92507

(951)300-5500 www.uei.edu

Federal Student Loan Debt

The average amount of

The percentage of

year cohort default enrolled students rate, as reported by 2017 receiving federal re		federal student loan debt of 2017 graduates who	graduates in 2017 with federal				
the United State	student loans to pay	took out federal student	student loans as				
Department of	for this program.	loans at this institution.	calculated by the				
Education. ¹	• • • • •		institution.				
16.1%	94%	\$8,409	96%				
¹ The percentage of students who defaulted on their federal student loans is called the Cohort Default Rate (CDR). It shows the percentage of this school's students who were more than 270 days (9 months) behind on their federal student loans within three years of when the first payment was due. This is the most recent CDR reported by the U.S. Department of Education.							
Student's Initials: Initial only after you have	_Date: had sufficient time to read an	d understand the information.					
	placement rates, starting salari	ndary Education. Regardless of a es, or license exam passage rate	•				
may be directed to the Bure	au for Private Postsecondary E	et that have not been satisfactoril Education at 2535 Capitol Oaks D 88) 370-7589 or by fax (916) 263-	rive, Suite 400, Sacramento,				
Student Name - Print							
Student Signature		Date					
School Official		Date					

The percentage of



Riverside 1860 University Ave, Riverside, CA 92507 (951)300-5500 www.uei.edu

Definitions

- "Number of Students Who Began the Program" means the number of students who began a program who were scheduled to complete the program within 100% of the published program length within the reporting calendar year and excludes all students who cancelled during the cancellation period.
- "Students Available for Graduation" is the number of students who began the program minus the number of students who have died, been incarcerated, or been called to active military duty.
- "Number of On-time Graduates" is the number of students who completed the program within 100% of the published program length within the reporting calendar year.
- "On-time Completion Rate" is the number of on-time graduates divided by the number of students available for graduation.
- "150% Graduates" is the number of students who completed the program within 150% of the program length (includes on-time graduates).
- "150% Completion Rate" is the number of students who completed the program in the reported calendar year within 150% of the published program length, including on-time graduates, divided by the number of students available for graduation.
- "Graduates Available for Employment" means the number of graduates minus the number of graduates unavailable for employment.
- "Graduates Unavailable for Employment" means the graduates who, after graduation, die, become incarcerated, are called to active military duty, are international students that leave the United States or do not have a visa allowing employment in the United States, or are continuing their education in an accredited or bureau-approved postsecondary institution.
- "Graduates Employed in the Field" means graduates who beginning within six months after a student completes the applicable educational program are gainfully employed, whose employment has been reported, and for whom the institution has documented verification of employment. For occupations for which the state requires passing an examination, the six months period begins after the announcement of the examination results for the first examination available after a student completes an applicable educational program.
- "Placement Rate Employed in the Field" is calculated by dividing the number of graduates gainfully employed in the field by the number of graduates available for employment.
- "Number of Graduates Taking Exam" is the number of graduates who took the first available exam in the reported calendar year.
- "First Available Exam Date" is the date for the first available exam after a student completed a program.
- "Passage Rate" is calculated by dividing the number of graduates who passed the exam by the number of graduates who took the reported licensing exam.
- "Number Who Passed First Available Exam" is the number of graduates who took and passed the first available licensing exam after completing the program.
- "Salary" is as reported by graduate or graduate's employer.
- "No Salary Information Reported" is the number of graduates for whom, after making reasonable attempts, the school was not able to obtain salary information.



Riverside 1860 University Ave,Riverside, CA 92507 (951)300-5500 www.uei.edu

STUDENT'S RIGHT TO CANCEL

California Education Code Section 94919 (d), provides that the student has the right to cancel and obtain a refund of charges paid (excluding the registration fee) through attendance at the first class session, or the seventh day after enrollment, whichever is later. In accordance with California Education Code Section 94919(d), the institution's policy is that all new and re-entry students have the right to cancel the enrollment agreement until midnight of the seventh (7) day from the scheduled start date of the first module not including holidays (but does include weekends and in-service days). In accordance with California Education Code Section 94919(b), Students shall notify the school in writing of the cancellation of their enrollment agreement ("Notice of Cancellation"). If the Notice of Cancellation is received by mail, it is effective when deposited in the mail properly addressed with postage prepaid. A student may cancel the enrollment agreement in the event the school cancels the program. All monies paid (with the exception of the registration Fee), will be returned to the student within thirty (30) days after either the school receives the applicant's Notice of Cancellation; or if the school cancels this agreement as described below.


A cancellation determination will be made by the institution for new and re-entry students on or before midnight of the fourteenth (14) consecutive calendar day from the scheduled start date of the first module (for re-entry students, it is the first module in which the student is enrolled upon returning to school), not including school-scheduled holidays and school-scheduled breaks (winter, spring, and summer breaks only) based on the following criteria:

- 1. Violation of the Student Code of Conduct.
- 2. Unable to obtain proof of high school graduation or equivalent.
- 3. Incomplete arrangements to fulfill financial obligations.

All new students whose Last Day of Attendance (LDA) falls on or before midnight of the fourteenth (14) consecutive calendar day from the scheduled start date of the first module, not including school-scheduled breaks (winter, spring, and summer breaks only) and any holidays published in the academic calendar in the catalog, will be assigned the status "Early Withdrawal" (EW). The determination date for "EW" will fall on the 14th absence consecutive calendar day from the student's LDA not including school-scheduled breaks (winter, spring, and summer breaks only) and any school-scheduled holidays, when the "EW" status will be automatically assigned by Electronic Student Database.

Note: Cancellations and Early Withdrawals will result in all charges being reversed with the exception of the registration fee which is non-refundable. The registration fee will be returned to all students who cancel their enrollment within three (3) business days from the date the enrollment agreement was signed at the following locations: Bakersfield, Fresno, Gardena, Riverside and Sacramento. In the event where the school cancels the program, any registration fees paid by the student will be refunded.

Published: December 1, 2018 Page 7 of 7





(951)300-5500 www.uei.edu

SCHOOL PERFORMANCE FACT SHEET CALENDAR YEARS 2016 & 2017

Criminal Justice - 36 Weeks

On-Time Completion Rates (Graduation Rates)

Includes data for the two calendar years prior to reporting.

Calendar Year	Number of Students Who Began the Program	Students Available for Graduation	Number of On- Time Graduates	On-Time Completion Rate
2016	58	58	28	48%
2017	58	58	2	3%

Student's Initials:	Date:	
Initial only after yo	ou have had sufficient time	to read and understand the information.

Students Completing Within 150% of the Published Program Length

Calendar Year	Number of Students Who Began the Program	Students Available for Graduation	150% Graduates	150% Completion Rate
2016	58	58	39	67%
2017	58	58	18	31%

Student's	Initials	s:Da	ate:			
Initial only	after y	you have had	sufficient time to rea	d and un	derstand th	e information.

Published: December 1, 2018 Page 1 of 7



Riverside

1860 University Ave, Riverside, CA 92507

(951)300-5500 www.uei.edu

Job Placement Rates (includes data for the two calendar years prior to reporting)

Calendar Year	Number of Students Who Began Program	Number of Graduates	Graduates Available for Employment	Graduates Employed in the Field	Placement Rate % Employed in the Field
2016	58	N/A*	N/A*	N/A*	N/A*
2017	58	23	23	14	61%

Note: * Because of the change in the Bureaus reporting regulations, which became effective on July 14, 2016, this institution was not required to collect the data for its 2016 and prior graduates.

You may obtain from the institution a list of the employment positions determined to be in the field for which a student received education and training. A copy of such listing is available in the school catalog posted at http://www.uei.edu/

Gainfully Employed Categories (includes data for the two calendar years prior to reporting)

Part-Time vs. Full-Time Employment

	Graduates Employed in the Field 20-29 Hours Per Week		Total Graduates Employed in the Field
2016	N/A*	N/A*	N/A*
2017	1	13	14

Single Position vs. Concurrent Aggregated Position

	the Field in a Single	, , , , , , , , , , , , , , , , , , ,	Total Graduates Employed in the Field
2016	N/A*	N/A*	N/A*
2017	14	0	14

Published: December 1, 2018 Page 2 of 7



Riverside 1860 University Ave,Riverside, CA 92507 (951)300-5500 www.uei.edu

Self-Employed / Freelance Positions

Calendar Year	Graduates Employed who are Self-Employed or Working Freelance	Total Graduates Employed in the Field
2016	N/A*	N/A*
2017	0	14

Institutional Employment

Calendar Year	Graduates Employed in the Field who are Employed by the Institution, an Employer Owned by the Institution, or an Employer who Shares Ownership with the Institution.	Total Graduates Employed in the Field
2016	N/A*	N/A*
2017	1	14

Student's Initi	als:	Date:
Initial only after	er you have ha	d sufficient time to read and understand the information.

<u>Self-Employed / Freelance Positions</u>

This program may result in freelance or self-employment.

- The work available to graduates of this program is usually for freelance or self-employment.
- This type of work may not be consistent.
- The period of employment can range from one day to weeks to several months.
- Hours worked in a day or week may be more or less than the traditional 8 hour work day or 40 hour work week.
- You can expect to spend unpaid time expanding your networks, advertising, promoting your services, or honing your skills.
- Once graduates begin to work freelance or are self-employed, they will be asked to provide documentation that they
 are employed as such so that they may be counted as placed for our job placement records.
- Students initialing this disclosure understand that either a majority or all of this school's graduates are employed in this manner and understand what comprises this work style.

Student's Initials:	Date:	
Only initial after y	ou have had suffi	cient time to read and understand the information.



(951)300-5500 www.uei.edu

License Examination Passage Rates (includes data for the two calendar years prior to reporting)

Calendar Year	Number of Graduates in Calendar Year	Number of Graduates Taking Exam	Number Who Passed First Available Exam	Number Who Failed First Available Exam	Passage Rate
2016	N/A	N/A	N/A	N/A	N/A
2017	N/A	N/A	N/A	N/A	N/A

No state agency licensure examination is required for the employment of graduates of this program.

Salary and Wage Information (includes data for the two calendar years prior to reporting) Annual salary and wages reported for graduates employed in the field.

Year	Available for		\$10,001- \$15,000			\$25,001- \$30,000		,	, .,	\$45,001- \$50,000	, ,	No Salary Information Reported
2016	N/A*	N/A*	N/A*	N/A*	N/A*	N/A*	N/A*	N/A*	N/A*	N/A*	N/A*	N/A*
2017	23	14	1	0	8	3	2	0	0	0	0	0

A list of sources used to substantiate salary disclosures is available from the school. The institution verifies graduate employment and salary information through employer verifications or student attestations. Additionally, a student may obtain salary information by visiting the Bureau of Labor Statistics website at: https://www.bls.gov/
Student's Initials:Date: Initial only after you have had sufficient time to read and understand the information.
Cost of Educational Program
Total charges for the program for students completing on-time in 2017: \$19,900. Additional charges may be incurred if the program is not completed on-time.
Student's Initials:Date: Initial only after you have had sufficient time to read and understand the information.

Published: December 1, 2018 Page 4 of 7



Most recent three

Riverside 1860 University Ave, Riverside, CA 92507

(951)300-5500 www.uei.edu

Federal Student Loan Debt

The average amount of

The percentage of

year cohort default rate, as reported by the United State Department of Education.1	enrolled students in 2017 receiving federal student loans to pay for this program.	federal student loan debt of 2017 graduates who took out federal student loans at this institution.	graduates in 2017 with federal student loans as calculated by the institution.				
16.1%	98%	\$8,409	96%				
¹ The percentage of students who defaulted on their federal student loans is called the Cohort Default Rate (CDR). It shows the percentage of this school's students who were more than 270 days (9 months) behind on their federal student loans within three years of when the first payment was due. This is the most recent CDR reported by the U.S. Department of Education.							
Student's Initials: Initial only after you have	_Date: _ had sufficient time to read and	d understand the information.					
	placement rates, starting salari	ndary Education. Regardless of a es, or license exam passage rate	•				
Any questions a student may have regarding this fact sheet that have not been satisfactorily answered by the institution may be directed to the Bureau for Private Postsecondary Education at 2535 Capitol Oaks Drive, Suite 400, Sacramento, CA 95833, www.bppe.ca.gov, toll-free telephone number (888) 370-7589 or by fax (916) 263-1897.							
Student Name - Print							
Student Signature		Date					
School Official		Date					

The percentage of



Riverside 1860 University Ave, Riverside, CA 92507 (951)300-5500 www.uei.edu

Definitions

- "Number of Students Who Began the Program" means the number of students who began a program who were scheduled to complete the program within 100% of the published program length within the reporting calendar year and excludes all students who cancelled during the cancellation period.
- "Students Available for Graduation" is the number of students who began the program minus the number of students who have died, been incarcerated, or been called to active military duty.
- "Number of On-time Graduates" is the number of students who completed the program within 100% of the published program length within the reporting calendar year.
- "On-time Completion Rate" is the number of on-time graduates divided by the number of students available for graduation.
- "150% Graduates" is the number of students who completed the program within 150% of the program length (includes on-time graduates).
- "150% Completion Rate" is the number of students who completed the program in the reported calendar year within 150% of the published program length, including on-time graduates, divided by the number of students available for graduation.
- "Graduates Available for Employment" means the number of graduates minus the number of graduates unavailable for employment.
- "Graduates Unavailable for Employment" means the graduates who, after graduation, die, become incarcerated, are called to active military duty, are international students that leave the United States or do not have a visa allowing employment in the United States, or are continuing their education in an accredited or bureau-approved postsecondary institution.
- "Graduates Employed in the Field" means graduates who beginning within six months after a student completes the applicable educational program are gainfully employed, whose employment has been reported, and for whom the institution has documented verification of employment. For occupations for which the state requires passing an examination, the six months period begins after the announcement of the examination results for the first examination available after a student completes an applicable educational program.
- "Placement Rate Employed in the Field" is calculated by dividing the number of graduates gainfully employed in the field by the number of graduates available for employment.
- "Number of Graduates Taking Exam" is the number of graduates who took the first available exam in the reported calendar year.
- "First Available Exam Date" is the date for the first available exam after a student completed a program.
- "Passage Rate" is calculated by dividing the number of graduates who passed the exam by the number of graduates who took the reported licensing exam.
- "Number Who Passed First Available Exam" is the number of graduates who took and passed the first available licensing exam after completing the program.
- "Salary" is as reported by graduate or graduate's employer.
- "No Salary Information Reported" is the number of graduates for whom, after making reasonable attempts, the school was not able to obtain salary information.



Riverside 1860 University Ave,Riverside, CA 92507 (951)300-5500 www.uei.edu

STUDENT'S RIGHT TO CANCEL

STUDENT 5 RIGHT TO CANCEL


California Education Code Section 94919 (d), provides that the student has the right to cancel and obtain a refund of charges paid (excluding the registration fee) through attendance at the first class session, or the seventh day after enrollment, whichever is later. In accordance with California Education Code Section 94919(d), the institution's policy is that all new and re-entry students have the right to cancel the enrollment agreement until midnight of the seventh (7) day from the scheduled start date of the first module not including holidays (but does include weekends and in-service days). In accordance with California Education Code Section 94919(b), Students shall notify the school in writing of the cancellation of their enrollment agreement ("Notice of Cancellation"). If the Notice of Cancellation is received by mail, it is effective when deposited in the mail properly addressed with postage prepaid. A student may cancel the enrollment agreement in the event the school cancels the program. All monies paid (with the exception of the registration Fee), will be returned to the student within thirty (30) days after either the school receives the applicant's Notice of Cancellation; or if the school cancels this agreement as described below.

A cancellation determination will be made by the institution for new and re-entry students on or before midnight of the fourteenth (14) consecutive calendar day from the scheduled start date of the first module (for re-entry students, it is the first module in which the student is enrolled upon returning to school), not including school-scheduled holidays and school-scheduled breaks (winter, spring, and summer breaks only) based on the following criteria:

- 1. Violation of the Student Code of Conduct.
- 2. Unable to obtain proof of high school graduation or equivalent.
- 3. Incomplete arrangements to fulfill financial obligations.

All new students whose Last Day of Attendance (LDA) falls on or before midnight of the fourteenth (14) consecutive calendar day from the scheduled start date of the first module, not including school-scheduled breaks (winter, spring, and summer breaks only) and any holidays published in the academic calendar in the catalog, will be assigned the status "Early Withdrawal" (EW). The determination date for "EW" will fall on the 14th absence consecutive calendar day from the student's LDA not including school-scheduled breaks (winter, spring, and summer breaks only) and any school-scheduled holidays, when the "EW" status will be automatically assigned by Electronic Student Database.

Note: Cancellations and Early Withdrawals will result in all charges being reversed with the exception of the registration fee which is non-refundable. The registration fee will be returned to all students who cancel their enrollment within three (3) business days from the date the enrollment agreement was signed at the following locations: Bakersfield, Fresno, Gardena, Riverside and Sacramento. In the event where the school cancels the program, any registration fees paid by the student will be refunded.





(951)300-5500 www.uei.edu

SCHOOL PERFORMANCE FACT SHEET CALENDAR YEARS 2016 & 2017

Computer Systems Technician - 34 Weeks

On-Time Completion Rates (Graduation Rates)

Includes data for the two calendar years prior to reporting.

Calendar Year	Number of Students Who Began the Program	Students Available for Graduation	Number of On- Time Graduates	On-Time Completion Rate
2016	86	75	6	8%
2017	67	67	8	11%

Student's Initials:	Date:	
Initial only after yo	ou have had sufficient time	to read and understand the information.

Students Completing Within 150% of the Published Program Length

Calendar Year	Number of Students Who Began the Program	Students Available for Graduation	150% Graduates	150% Completion Rate
2016	86	75	38	51%
2017	67	67	26	38%

Student's Initi	als:	Date:
Initial only after	er you have ha	nd sufficient time to read and understand the information

Published: December 1, 2018 Page 1 of 7



Riverside

1860 University Ave, Riverside, CA 92507

(951)300-5500 www.uei.edu

Job Placement Rates (includes data for the two calendar years prior to reporting)

Calendar Year	Number of Students Who Began Program	Number of Graduates	Graduates Available for Employment	Graduates Employed in the Field	Placement Rate % Employed in the Field
2016	86	N/A*	N/A*	N/A*	N/A*
2017	67	31	29	6	21%

Note: * Because of the change in the Bureaus reporting regulations, which became effective on July 14, 2016, this institution was not required to collect the data for its 2016 and prior graduates.

You may obtain from the institution a list of the employment positions determined to be in the field for which a student received education and training. A copy of such listing is available in the school catalog posted at http://www.uei.edu/

Gainfully Employed Categories (includes data for the two calendar years prior to reporting)

Part-Time vs. Full-Time Employment

	Graduates Employed in the Field 20-29 Hours Per Week		Total Graduates Employed in the Field
2016	N/A*	N/A*	N/A*
2017	3	3	6

Single Position vs. Concurrent Aggregated Position

	the Field in a Single	•	Total Graduates Employed in the Field
2016	N/A*	N/A*	N/A*
2017	6	0	6

Published: December 1, 2018 Page 2 of 7



Riverside 1860 University Ave,Riverside, CA 92507 (951)300-5500 www.uei.edu

Self-Employed / Freelance Positions

Calendar Year	Graduates Employed who are Self-Employed or Working Freelance	Total Graduates Employed in the Field
2016	N/A*	N/A*
2017	1	6

Institutional Employment

Calendar Year	Graduates Employed in the Field who are Employed by the Institution, an Employer Owned by the Institution, or an Employer who Shares Ownership with the Institution.	Total Graduates Employed in the Field
2016	N/A*	N/A*
2017	0	6

Student's Initials:	Date:		
Initial only after yo	ou have had sufficient tin	ne to read and unders	tand the information.

Self-Employed / Freelance Positions

This program may result in freelance or self-employment.

- The work available to graduates of this program is usually for freelance or self-employment.
- This type of work may not be consistent.
- The period of employment can range from one day to weeks to several months.
- Hours worked in a day or week may be more or less than the traditional 8 hour work day or 40 hour work week.
- You can expect to spend unpaid time expanding your networks, advertising, promoting your services, or honing your skills.
- Once graduates begin to work freelance or are self-employed, they will be asked to provide documentation that they are employed as such so that they may be counted as placed for our job placement records.
- Students initialing this disclosure understand that either a majority or all of this school's graduates are employed in this manner and understand what comprises this work style.

Student's Initials:	Date:	
Only initial after yo	ou have had sufficient time to	read and understand the information



(951)300-5500 <u>www.uei.edu</u>

License Examination Passage Rates (includes data for the two calendar years prior to reporting)

Calendar Year	Number of Graduates in Calendar Year	Number of Graduates Taking Exam	Number Who Passed First Available Exam	Number Who Failed First Available Exam	Passage Rate
2016	N/A	N/A	N/A	N/A	N/A
2017	N/A	N/A	N/A	N/A	N/A

No state agency licensure examination is required for the employment of graduates of this program.

Salary and Wage Information (includes data for the two calendar years prior to reporting) Annual salary and wages reported for graduates employed in the field.

Year	Available for		\$10,001- \$15,000	\$15,001- \$20,000		\$25,001- \$30,000	,	\$35,001- \$40,000	\$40,001- \$45,000	\$45,001- \$50,000	, ,	No Salary Information Reported
2016	N/A*	N/A*	N/A*	N/A*	N/A*	N/A*	N/A*	N/A*	N/A*	N/A*	N/A*	N/A*
2017	29	6	2	0	1	0	0	1	0	0	0	2

A list of sources used to substantiate salary disclosures is available from the school. The institution verifies graduate employment and salary information through employer verifications or student attestations. Additionally, a student may obtain salary information by visiting the Bureau of Labor Statistics website at: https://www.bls.gov/
Student's Initials:Date: Initial only after you have had sufficient time to read and understand the information.
Cost of Educational Program
Total charges for the program for students completing on-time in 2017: \$19,900. Additional charges may be incurred if the program is not completed on-time.
Student's Initials:Date:Initial only after you have had sufficient time to read and understand the information.

Published: December 1, 2018 Page 4 of 7



Most recent three

year cohort default

Riverside 1860 University Ave, Riverside, CA 92507

(951)300-5500 www.uei.edu

Federal Student Loan Debt

The average amount of

federal student loan debt

The percentage of

enrolled students in

rate, as reported by the United State Department of Education. ¹	2017 receiving federal student loans to pay for this program.	of 2017 graduates who took out federal student loans at this institution.	with federal student loans as calculated by the institution.
16.1%	90%	\$8,409	96%
the percentage of this school	l's students who were more tha	tudent loans is called the Cohort an 270 days (9 months) behind o is the most recent CDR reporte	on their federal student loans
Student's Initials: Initial only after you have	_Date: had sufficient time to read and	d understand the information.	
	placement rates, starting salarie	ndary Education. Regardless of a es, or license exam passage rate:	•
may be directed to the Bure	eau for Private Postsecondary E	et that have not been satisfactoril Education at 2535 Capitol Oaks D 88) 370-7589 or by fax (916) 263-	Prive, Suite 400, Sacramento,
Student Name - Print			
Student Signature		Date	
School Official		Date	

The percentage of

graduates in 2017



Riverside 1860 University Ave, Riverside, CA 92507 (951)300-5500 www.uei.edu

Definitions

- "Number of Students Who Began the Program" means the number of students who began a program who were scheduled to complete the program within 100% of the published program length within the reporting calendar year and excludes all students who cancelled during the cancellation period.
- "Students Available for Graduation" is the number of students who began the program minus the number of students who have died, been incarcerated, or been called to active military duty.
- "Number of On-time Graduates" is the number of students who completed the program within 100% of the published program length within the reporting calendar year.
- "On-time Completion Rate" is the number of on-time graduates divided by the number of students available for graduation.
- "150% Graduates" is the number of students who completed the program within 150% of the program length (includes on-time graduates).
- "150% Completion Rate" is the number of students who completed the program in the reported calendar year within 150% of the published program length, including on-time graduates, divided by the number of students available for graduation.
- "Graduates Available for Employment" means the number of graduates minus the number of graduates unavailable for employment.
- "Graduates Unavailable for Employment" means the graduates who, after graduation, die, become incarcerated, are called to active military duty, are international students that leave the United States or do not have a visa allowing employment in the United States, or are continuing their education in an accredited or bureau-approved postsecondary institution.
- "Graduates Employed in the Field" means graduates who beginning within six months after a student completes the applicable educational program are gainfully employed, whose employment has been reported, and for whom the institution has documented verification of employment. For occupations for which the state requires passing an examination, the six months period begins after the announcement of the examination results for the first examination available after a student completes an applicable educational program.
- "Placement Rate Employed in the Field" is calculated by dividing the number of graduates gainfully employed in the field by the number of graduates available for employment.
- "Number of Graduates Taking Exam" is the number of graduates who took the first available exam in the reported calendar year.
- "First Available Exam Date" is the date for the first available exam after a student completed a program.
- "Passage Rate" is calculated by dividing the number of graduates who passed the exam by the number of graduates who took the reported licensing exam.
- "Number Who Passed First Available Exam" is the number of graduates who took and passed the first available licensing exam after completing the program.
- "Salary" is as reported by graduate or graduate's employer.
- "No Salary Information Reported" is the number of graduates for whom, after making reasonable attempts, the school was not able to obtain salary information.



(951)300-5500 <u>www.uei.edu</u>

STUDENT'S RIGHT TO CANCEL


California Education Code Section 94919 (d), provides that the student has the right to cancel and obtain a refund of charges paid (excluding the registration fee) through attendance at the first class session, or the seventh day after enrollment, whichever is later. In accordance with California Education Code Section 94919(d), the institution's policy is that all new and re-entry students have the right to cancel the enrollment agreement until midnight of the seventh (7) day from the scheduled start date of the first module not including holidays (but does include weekends and in-service days). In accordance with California Education Code Section 94919(b), Students shall notify the school in writing of the cancellation of their enrollment agreement ("Notice of Cancellation"). If the Notice of Cancellation is received by mail, it is effective when deposited in the mail properly addressed with postage prepaid. A student may cancel the enrollment agreement in the event the school cancels the program. All monies paid (with the exception of the registration Fee), will be returned to the student within thirty (30) days after either the school receives the applicant's Notice of Cancellation; or if the school cancels this agreement as described below.

A cancellation determination will be made by the institution for new and re-entry students on or before midnight of the fourteenth (14) consecutive calendar day from the scheduled start date of the first module (for re-entry students, it is the first module in which the student is enrolled upon returning to school), not including school-scheduled holidays and school-scheduled breaks (winter, spring, and summer breaks only) based on the following criteria:

- 1. Violation of the Student Code of Conduct.
- 2. Unable to obtain proof of high school graduation or equivalent.
- 3. Incomplete arrangements to fulfill financial obligations.

All new students whose Last Day of Attendance (LDA) falls on or before midnight of the fourteenth (14) consecutive calendar day from the scheduled start date of the first module, not including school-scheduled breaks (winter, spring, and summer breaks only) and any holidays published in the academic calendar in the catalog, will be assigned the status "Early Withdrawal" (EW). The determination date for "EW" will fall on the 14th absence consecutive calendar day from the student's LDA not including school-scheduled breaks (winter, spring, and summer breaks only) and any school-scheduled holidays, when the "EW" status will be automatically assigned by Electronic Student Database.

Note: Cancellations and Early Withdrawals will result in all charges being reversed with the exception of the registration fee which is non-refundable. The registration fee will be returned to all students who cancel their enrollment within three (3) business days from the date the enrollment agreement was signed at the following locations: Bakersfield, Fresno, Gardena, Riverside and Sacramento. In the event where the school cancels the program, any registration fees paid by the student will be refunded.





(951)300-5500 www.uei.edu

SCHOOL PERFORMANCE FACT SHEET CALENDAR YEARS 2016 & 2017

Dental Assistant - 34 Weeks

On-Time Completion Rates (Graduation Rates)

Includes data for the two calendar years prior to reporting.

Calendar Year	Number of Students Who Began the Program	Students Available for Graduation	Number of On- Time Graduates	On-Time Completion Rate
2016	126	124	17	14%
2017	126	126	32	25%

Student's Initials:	Date:		
Initial only after you ha	ave had sufficient	time to read and un	derstand the information.

Students Completing Within 150% of the Published Program Length

Calendar Year	Number of Students Who Began the Program	Students Available for Graduation	150% Graduates	150% Completion Rate
2016	126	124	77	62%
2017	126	126	71	56%

Student's Initi	als:	Date:
Initial only after	er you have ha	nd sufficient time to read and understand the information

Published: December 1, 2018 Page 1 of 7



Riverside

1860 University Ave,Riverside, CA 92507

(951)300-5500 <u>www.uei.edu</u>

Job Placement Rates (includes data for the two calendar years prior to reporting)

Calendar Year	Number of Students Who Began Program	Number of Graduates	Graduates Available for Employment	Graduates Employed in the Field	Placement Rate % Employed in the Field
2016	126	N/A*	N/A*	N/A*	N/A*
2017	126	80	79	49	62%

Note: * Because of the change in the Bureaus reporting regulations, which became effective on July 14, 2016, this institution was not required to collect the data for its 2016 and prior graduates.

You may obtain from the institution a list of the employment positions determined to be in the field for which a student received education and training. A copy of such listing is available in the school catalog posted at http://www.uei.edu/

Gainfully Employed Categories (includes data for the two calendar years prior to reporting)

Part-Time vs. Full-Time Employment

	Graduates Employed in the Field 20-29 Hours Per Week		Total Graduates Employed in the Field
2016	N/A*	N/A*	N/A*
2017	9	40	49

Single Position vs. Concurrent Aggregated Position

	the Field in a Single		Total Graduates Employed in the Field
2016	N/A*	N/A*	N/A*
2017	49	0	49

Published: December 1, 2018 Page 2 of 7



Riverside 1860 University Ave,Riverside, CA 92507 (951)300-5500 www.uei.edu

Self-Employed / Freelance Positions

Calendar Year	Graduates Employed who are Self-Employed or Working Freelance	Total Graduates Employed in the Field
2016	N/A*	N/A*
2017	0	49

Institutional Employment

Calendar Year	Graduates Employed in the Field who are Employed by the Institution, an Employer Owned by the Institution, or an Employer who Shares Ownership with the Institution.	Total Graduates Employed in the Field
2016	N/A*	N/A*
2017	0	49

Student's Initi	als:	Date:
Initial only after	er you have ha	d sufficient time to read and understand the information.

<u>Self-Employed / Freelance Positions</u>

This program may result in freelance or self-employment.

- The work available to graduates of this program is usually for freelance or self-employment.
- This type of work may not be consistent.
- The period of employment can range from one day to weeks to several months.
- Hours worked in a day or week may be more or less than the traditional 8 hour work day or 40 hour work week.
- You can expect to spend unpaid time expanding your networks, advertising, promoting your services, or honing your skills.
- Once graduates begin to work freelance or are self-employed, they will be asked to provide documentation that they
 are employed as such so that they may be counted as placed for our job placement records.
- Students initialing this disclosure understand that either a majority or all of this school's graduates are employed in this manner and understand what comprises this work style.

Student's Initials:	Date: _	
Only initial after ye	ou have had suff	icient time to read and understand the information.



(951)300-5500 <u>www.uei.edu</u>

License Examination Passage Rates (includes data for the two calendar years prior to reporting)

Calendar Year	Number of Graduates in Calendar Year	Number of Graduates Taking Exam	Number Who Passed First Available Exam	Number Who Failed First Available Exam	Passage Rate
2016	N/A	N/A	N/A	N/A	N/A
2017	N/A	N/A	N/A	N/A	N/A

No state agency licensure examination is required for the employment of graduates of this program.

Salary and Wage Information (includes data for the two calendar years prior to reporting) Annual salary and wages reported for graduates employed in the field.

Year	Available for		\$10,001- \$15,000	, -,		\$25,001- \$30,000		,		\$45,001- \$50,000	, ,	No Salary Information Reported
2016	N/A*	N/A*	N/A*	N/A*	N/A*	N/A*	N/A*	N/A*	N/A*	N/A*	N/A*	N/A*
2017	79	49	9	0	33	6	0	1	0	0	0	0

employment and salary information through employer verifications or student attestations. Additionally, a student may obtain salary information by visiting the Bureau of Labor Statistics website at: https://www.bls.gov/
Student's Initials:Date: Initial only after you have had sufficient time to read and understand the information.
Cost of Educational Program
Total charges for the program for students completing on-time in 2017: \$19,900. Additional charges may be incurred if the program is not completed on-time.
Student's Initials:Date: Initial only after you have had sufficient time to read and understand the information.

Published: December 1, 2018 Page 4 of 7



Most recent three

year cohort default

Riverside 1860 University Ave, Riverside, CA 92507

(951)300-5500 www.uei.edu

Federal Student Loan Debt

The average amount of

federal student loan debt

The percentage of

enrolled students in

rate, as reported by the United State	2017 receiving federal student loans to pay	of 2017 graduates who took out federal student	with federal student loans as
Department of	for this program.	loans at this institution.	calculated by the
Education. ¹			institution.
16.1%	97%	\$8,409	96%
the percentage of this schoo within three years of when the Education. Student's Initials:	I's students who were more than the first payment was due. This	tudent loans is called the Cohort an 270 days (9 months) behind of is the most recent CDR reporte	on their federal student loans
Initial only after you have	had sufficient time to read and	d understand the information.	
	placement rates, starting salarie	ndary Education. Regardless of a es, or license exam passage rate	•
may be directed to the Bure	au for Private Postsecondary E	et that have not been satisfactoril Education at 2535 Capitol Oaks D 38) 370-7589 or by fax (916) 263-	Prive, Suite 400, Sacramento,
Student Name - Print			
Student Signature Date			
School Official		Date	

The percentage of

graduates in 2017



Riverside 1860 University Ave, Riverside, CA 92507 (951)300-5500 www.uei.edu

Definitions

- "Number of Students Who Began the Program" means the number of students who began a program who were scheduled to complete the program within 100% of the published program length within the reporting calendar year and excludes all students who cancelled during the cancellation period.
- "Students Available for Graduation" is the number of students who began the program minus the number of students who have died, been incarcerated, or been called to active military duty.
- "Number of On-time Graduates" is the number of students who completed the program within 100% of the published program length within the reporting calendar year.
- "On-time Completion Rate" is the number of on-time graduates divided by the number of students available for graduation.
- "150% Graduates" is the number of students who completed the program within 150% of the program length (includes on-time graduates).
- "150% Completion Rate" is the number of students who completed the program in the reported calendar year within 150% of the published program length, including on-time graduates, divided by the number of students available for graduation.
- "Graduates Available for Employment" means the number of graduates minus the number of graduates unavailable for employment.
- "Graduates Unavailable for Employment" means the graduates who, after graduation, die, become incarcerated, are called to active military duty, are international students that leave the United States or do not have a visa allowing employment in the United States, or are continuing their education in an accredited or bureau-approved postsecondary institution.
- "Graduates Employed in the Field" means graduates who beginning within six months after a student completes the applicable educational program are gainfully employed, whose employment has been reported, and for whom the institution has documented verification of employment. For occupations for which the state requires passing an examination, the six months period begins after the announcement of the examination results for the first examination available after a student completes an applicable educational program.
- "Placement Rate Employed in the Field" is calculated by dividing the number of graduates gainfully employed in the field by the number of graduates available for employment.
- "Number of Graduates Taking Exam" is the number of graduates who took the first available exam in the reported calendar year.
- "First Available Exam Date" is the date for the first available exam after a student completed a program.
- "Passage Rate" is calculated by dividing the number of graduates who passed the exam by the number of graduates who took the reported licensing exam.
- "Number Who Passed First Available Exam" is the number of graduates who took and passed the first available licensing exam after completing the program.
- "Salary" is as reported by graduate or graduate's employer.
- "No Salary Information Reported" is the number of graduates for whom, after making reasonable attempts, the school was not able to obtain salary information.



(951)300-5500 www.uei.edu

STUDENT'S RIGHT TO CANCEL


California Education Code Section 94919 (d), provides that the student has the right to cancel and obtain a refund of charges paid (excluding the registration fee) through attendance at the first class session, or the seventh day after enrollment, whichever is later. In accordance with California Education Code Section 94919(d), the institution's policy is that all new and re-entry students have the right to cancel the enrollment agreement until midnight of the seventh (7) day from the scheduled start date of the first module not including holidays (but does include weekends and in-service days). In accordance with California Education Code Section 94919(b), Students shall notify the school in writing of the cancellation of their enrollment agreement ("Notice of Cancellation"). If the Notice of Cancellation is received by mail, it is effective when deposited in the mail properly addressed with postage prepaid. A student may cancel the enrollment agreement in the event the school cancels the program. All monies paid (with the exception of the registration Fee), will be returned to the student within thirty (30) days after either the school receives the applicant's Notice of Cancellation; or if the school cancels this agreement as described below.

A cancellation determination will be made by the institution for new and re-entry students on or before midnight of the fourteenth (14) consecutive calendar day from the scheduled start date of the first module (for re-entry students, it is the first module in which the student is enrolled upon returning to school), not including school-scheduled holidays and school-scheduled breaks (winter, spring, and summer breaks only) based on the following criteria:

- 1. Violation of the Student Code of Conduct.
- 2. Unable to obtain proof of high school graduation or equivalent.
- 3. Incomplete arrangements to fulfill financial obligations.

All new students whose Last Day of Attendance (LDA) falls on or before midnight of the fourteenth (14) consecutive calendar day from the scheduled start date of the first module, not including schoolscheduled breaks (winter, spring, and summer breaks only) and any holidays published in the academic calendar in the catalog, will be assigned the status "Early Withdrawal" (EW). The determination date for "EW" will fall on the 14th absence consecutive calendar day from the student's LDA not including school-scheduled breaks (winter, spring, and summer breaks only) and any schoolscheduled holidays, when the "EW" status will be automatically assigned by Electronic Student Database.

Note: Cancellations and Early Withdrawals will result in all charges being reversed with the exception of the registration fee which is non-refundable. The registration fee will be returned to all students who cancel their enrollment within three (3) business days from the date the enrollment agreement was signed at the following locations: Bakersfield, Fresno, Gardena, Riverside and Sacramento. In the event where the school cancels the program, any registration fees paid by the student will be refunded.





(951)300-5500 www.uei.edu

SCHOOL PERFORMANCE FACT SHEET CALENDAR YEARS 2016 & 2017

Medical Assistant - 34 Weeks

On-Time Completion Rates (Graduation Rates)

Includes data for the two calendar years prior to reporting.

Calendar Year	Number of Students Who Began the Program	Students Available for Graduation	Number of On- Time Graduates	On-Time Completion Rate
2016	275	275	54	20%
2017	305	305	64	20%

Student's Initials:	Date:	
Initial only after yo	ou have had sufficient time	to read and understand the information.

Students Completing Within 150% of the Published Program Length

Calendar Year	Number of Students Who Began the Program	Students Available for Graduation	150% Graduates	150% Completion Rate
2016	275	275	188	68%
2017	305	305	186	60%

Student's Initials:	_Date:
Initial only after you have ha	ad sufficient time to read and understand the information.

Published: December 1, 2018 Page 1 of 7



(951)300-5500 www.uei.edu

Job Placement Rates (includes data for the two calendar years prior to reporting)

Calendar Year	Number of Students Who Began Program	Number of Graduates	Graduates Available for Employment	Graduates Employed in the Field	Placement Rate % Employed in the Field
2016	275	N/A*	N/A*	N/A*	N/A*
2017	305	196	186	90	48%

Note: * Because of the change in the Bureaus reporting regulations, which became effective on July 14, 2016, this institution was not required to collect the data for its 2016 and prior graduates.

You may obtain from the institution a list of the employment positions determined to be in the field for which a student received education and training. A copy of such listing is available in the school catalog posted at http://www.uei.edu/

Gainfully Employed Categories (includes data for the two calendar years prior to reporting)

Part-Time vs. Full-Time Employment

	Graduates Employed in the Field 20-29 Hours Per Week		Total Graduates Employed in the Field
2016	N/A*	N/A*	N/A*
2017	11	79	90

Single Position vs. Concurrent Aggregated Position

	the Field in a Single	, , , , , , , , , , , , , , , , , , ,	Total Graduates Employed in the Field
2016	N/A*	N/A*	N/A*
2017	90	0	90

Published: December 1, 2018 Page 2 of 7



Riverside 1860 University Ave,Riverside, CA 92507 (951)300-5500 www.uei.edu

Self-Employed / Freelance Positions

Calendar Year	Graduates Employed who are Self-Employed or Working Freelance	Total Graduates Employed in the Field
2016	N/A*	N/A*
2017	0	90

Institutional Employment

Calendar Year	Graduates Employed in the Field who are Employed by the Institution, an Employer Owned by the Institution, or an Employer who Shares Ownership with the Institution.	Total Graduates Employed in the Field
2016	N/A*	N/A*
2017	0	90

Student's Initial	s:Date:	
Initial only after	you have had suff	icient time to read and understand the information.

Self-Employed / Freelance Positions

This program may result in freelance or self-employment.

- The work available to graduates of this program is usually for freelance or self-employment.
- This type of work may not be consistent.
- The period of employment can range from one day to weeks to several months.
- Hours worked in a day or week may be more or less than the traditional 8 hour work day or 40 hour work week.
- You can expect to spend unpaid time expanding your networks, advertising, promoting your services, or honing your skills.
- Once graduates begin to work freelance or are self-employed, they will be asked to provide documentation that they
 are employed as such so that they may be counted as placed for our job placement records.
- Students initialing this disclosure understand that either a majority or all of this school's graduates are employed in this manner and understand what comprises this work style.

Student's Initials:	Date:	
Only initial after y	ou have had sufficie	nt time to read and understand the information.



(951)300-5500 www.uei.edu

License Examination Passage Rates (includes data for the two calendar years prior to reporting)

Calendar Year	Number of Graduates in Calendar Year	Number of Graduates Taking Exam	Number Who Passed First Available Exam	Number Who Failed First Available Exam	Passage Rate
2016	N/A	N/A	N/A	N/A	N/A
2017	N/A	N/A	N/A	N/A	N/A

No state agency licensure examination is required for the employment of graduates of this program.

Salary and Wage Information (includes data for the two calendar years prior to reporting) Annual salary and wages reported for graduates employed in the field.

Year	Available for		\$10,001- \$15,000	, -,		, .,		,	, .,	\$45,001- \$50,000	, ,	No Salary Information Reported
2016	N/A*	N/A*	N/A*	N/A*	N/A*	N/A*	N/A*	N/A*	N/A*	N/A*	N/A*	N/A*
2017	186	90	10	1	68	6	3	0	0	0	0	2

A list of sources used to substantiate salary disclosures is available from the school. The institution verifies graduate employment and salary information through employer verifications or student attestations. Additionally, a student may obtain salary information by visiting the Bureau of Labor Statistics website at: https://www.bls.gov/
Student's Initials:Date: Initial only after you have had sufficient time to read and understand the information.
Cost of Educational Program
Total charges for the program for students completing on-time in 2017: \$19,900. Additional charges may be incurred if the program is not completed on-time.
Student's Initials:Date: Initial only after you have had sufficient time to read and understand the information.

Published: December 1, 2018

Page 4 of 7



Most recent three

Riverside 1860 University Ave, Riverside, CA 92507

(951)300-5500 www.uei.edu

Federal Student Loan Debt

The average amount of

The percentage of

year cohort default rate, as reported by	enrolled students in 2017 receiving federal	federal student loan debt of 2017 graduates who	graduates in 2017 with federal			
the United State	student loans to pay	took out federal student	student loans as			
Department of	for this program.	loans at this institution.	calculated by the			
Education. ¹			institution.			
16.1%	98%	\$8,409	96%			
The percentage of students who defaulted on their federal student loans is called the Cohort Default Rate (CDR). It shows the percentage of this school's students who were more than 270 days (9 months) behind on their federal student loans within three years of when the first payment was due. This is the most recent CDR reported by the U.S. Department of Education.						
Student's Initials: Initial only after you have	Student's Initials:Date:					
relating to completion rates,	This fact sheet is filed with the Bureau for Private Postsecondary Education. Regardless of any information you may have relating to completion rates, placement rates, starting salaries, or license exam passage rates, this fact sheet contains the information as calculated pursuant to state law.					
may be directed to the Bure	Any questions a student may have regarding this fact sheet that have not been satisfactorily answered by the institution may be directed to the Bureau for Private Postsecondary Education at 2535 Capitol Oaks Drive, Suite 400, Sacramento, CA 95833, www.bppe.ca.gov, toll-free telephone number (888) 370-7589 or by fax (916) 263-1897.					
Student Name - Print	Student Name - Print					
Student Signature		Date				
School Official		Date				

The percentage of



(951)300-5500 www.uei.edu

Definitions

- "Number of Students Who Began the Program" means the number of students who began a program who were scheduled to complete the program within 100% of the published program length within the reporting calendar year and excludes all students who cancelled during the cancellation period.
- "Students Available for Graduation" is the number of students who began the program minus the number of students who have died, been incarcerated, or been called to active military duty.
- "Number of On-time Graduates" is the number of students who completed the program within 100% of the published program length within the reporting calendar year.
- "On-time Completion Rate" is the number of on-time graduates divided by the number of students available for graduation.
- "150% Graduates" is the number of students who completed the program within 150% of the program length (includes on-time graduates).
- "150% Completion Rate" is the number of students who completed the program in the reported calendar year within 150% of the published program length, including on-time graduates, divided by the number of students available for graduation.
- "Graduates Available for Employment" means the number of graduates minus the number of graduates unavailable for employment.
- "Graduates Unavailable for Employment" means the graduates who, after graduation, die, become incarcerated, are called to active military duty, are international students that leave the United States or do not have a visa allowing employment in the United States, or are continuing their education in an accredited or bureau-approved postsecondary institution.
- "Graduates Employed in the Field" means graduates who beginning within six months after a student completes the applicable educational program are gainfully employed, whose employment has been reported, and for whom the institution has documented verification of employment. For occupations for which the state requires passing an examination, the six months period begins after the announcement of the examination results for the first examination available after a student completes an applicable educational program.
- "Placement Rate Employed in the Field" is calculated by dividing the number of graduates gainfully employed in the field by the number of graduates available for employment.
- "Number of Graduates Taking Exam" is the number of graduates who took the first available exam in the reported calendar year.
- "First Available Exam Date" is the date for the first available exam after a student completed a program.
- "Passage Rate" is calculated by dividing the number of graduates who passed the exam by the number of graduates who took the reported licensing exam.
- "Number Who Passed First Available Exam" is the number of graduates who took and passed the first available licensing exam after completing the program.
- "Salary" is as reported by graduate or graduate's employer.
- "No Salary Information Reported" is the number of graduates for whom, after making reasonable attempts, the school was not able to obtain salary information.



Riverside 1860 University Ave,Riverside, CA 92507 (951)300-5500 www.uei.edu

STUDENT'S RIGHT TO CANCEL


California Education Code Section 94919 (d), provides that the student has the right to cancel and obtain a refund of charges paid (excluding the registration fee) through attendance at the first class session, or the seventh day after enrollment, whichever is later. In accordance with California Education Code Section 94919(d), the institution's policy is that all new and re-entry students have the right to cancel the enrollment agreement until midnight of the seventh (7) day from the scheduled start date of the first module not including holidays (but does include weekends and in-service days). In accordance with California Education Code Section 94919(b), Students shall notify the school in writing of the cancellation of their enrollment agreement ("Notice of Cancellation"). If the Notice of Cancellation is received by mail, it is effective when deposited in the mail properly addressed with postage prepaid. A student may cancel the enrollment agreement in the event the school cancels the program. All monies paid (with the exception of the registration Fee), will be returned to the student within thirty (30) days after either the school receives the applicant's Notice of Cancellation; or if the school cancels this agreement as described below.

A cancellation determination will be made by the institution for new and re-entry students on or before midnight of the fourteenth (14) consecutive calendar day from the scheduled start date of the first module (for re-entry students, it is the first module in which the student is enrolled upon returning to school), not including school-scheduled holidays and school-scheduled breaks (winter, spring, and summer breaks only) based on the following criteria:

- 1. Violation of the Student Code of Conduct.
- 2. Unable to obtain proof of high school graduation or equivalent.
- 3. Incomplete arrangements to fulfill financial obligations.

All new students whose Last Day of Attendance (LDA) falls on or before midnight of the fourteenth (14) consecutive calendar day from the scheduled start date of the first module, not including school-scheduled breaks (winter, spring, and summer breaks only) and any holidays published in the academic calendar in the catalog, will be assigned the status "Early Withdrawal" (EW). The determination date for "EW" will fall on the 14th absence consecutive calendar day from the student's LDA not including school-scheduled breaks (winter, spring, and summer breaks only) and any school-scheduled holidays, when the "EW" status will be automatically assigned by Electronic Student Database.

Note: Cancellations and Early Withdrawals will result in all charges being reversed with the exception of the registration fee which is non-refundable. The registration fee will be returned to all students who cancel their enrollment within three (3) business days from the date the enrollment agreement was signed at the following locations: Bakersfield, Fresno, Gardena, Riverside and Sacramento. In the event where the school cancels the program, any registration fees paid by the student will be refunded.





(951)300-5500 www.uei.edu

SCHOOL PERFORMANCE FACT SHEET CALENDAR YEARS 2016 & 2017

Medical Billing and Insurance Coding - 34 Weeks

On-Time Completion Rates (Graduation Rates)

Includes data for the two calendar years prior to reporting.

Calendar Year	Number of Students Who Began the Program	Students Available for Graduation	Number of On- Time Graduates	On-Time Completion Rate
2016	41	41	11	27%
2017	48	48	13	27%

Student's Initials:	Date:	
Initial only after yo	ou have had sufficient time t	o read and understand the information.

Students Completing Within 150% of the Published Program Length

Calendar Year	Number of Students Who Began the Program	Students Available for Graduation	150% Graduates	150% Completion Rate
2016	41	41	27	66%
2017	48	48	29	60%

Student's Initials:	Date:
Initial only after you have ha	d sufficient time to read and understand the information.

Published: December 1, 2018 Page 1 of 7



Riverside

1860 University Ave,Riverside, CA 92507 (951)300-5500 www.uei.edu

Job Placement Rates (includes data for the two calendar years prior to reporting)

Calendar Year	Number of Students Who Began Program	Number of Graduates	Graduates Available for Employment	Graduates Employed in the Field	Placement Rate % Employed in the Field
2016	41	N/A*	N/A*	N/A*	N/A*
2017	48	29	28	18	64%

Note: * Because of the change in the Bureaus reporting regulations, which became effective on July 14, 2016, this institution was not required to collect the data for its 2016 and prior graduates.

You may obtain from the institution a list of the employment positions determined to be in the field for which a student received education and training. A copy of such listing is available in the school catalog posted at http://www.uei.edu/

Gainfully Employed Categories (includes data for the two calendar years prior to reporting)

Part-Time vs. Full-Time Employment

	Graduates Employed in the Field 20-29 Hours Per Week		Total Graduates Employed in the Field
2016	N/A*	N/A*	N/A*
2017	2	16	18

Single Position vs. Concurrent Aggregated Position

	the Field in a Single	, , , , , , , , , , , , , , , , , , ,	Total Graduates Employed in the Field
2016	N/A*	N/A*	N/A*
2017	18	0	18

Published: December 1, 2018 Page 2 of 7



Riverside 1860 University Ave,Riverside, CA 92507 (951)300-5500 www.uei.edu

Self-Employed / Freelance Positions

Calendar Year	Graduates Employed who are Self-Employed or Working Freelance	Total Graduates Employed in the Field
2016	N/A*	N/A*
2017	0	18

Institutional Employment

Calendar Year	Graduates Employed in the Field who are Employed by the Institution, an Employer Owned by the Institution, or an Employer who Shares Ownership with the Institution.	Total Graduates Employed in the Field
2016	N/A*	N/A*
2017	0	18

Student's Initi	als:	Date:
Initial only after	er you have ha	d sufficient time to read and understand the information.

<u>Self-Employed / Freelance Positions</u>

This program may result in freelance or self-employment.

- The work available to graduates of this program is usually for freelance or self-employment.
- This type of work may not be consistent.
- The period of employment can range from one day to weeks to several months.
- Hours worked in a day or week may be more or less than the traditional 8 hour work day or 40 hour work week.
- You can expect to spend unpaid time expanding your networks, advertising, promoting your services, or honing your skills.
- Once graduates begin to work freelance or are self-employed, they will be asked to provide documentation that they
 are employed as such so that they may be counted as placed for our job placement records.
- Students initialing this disclosure understand that either a majority or all of this school's graduates are employed in this manner and understand what comprises this work style.

Student's Initials:	Date:	
Only initial after ye	ou have had sufficient	time to read and understand the information

Published: December 1, 2018 Page 3 of 7



(951)300-5500 www.uei.edu

License Examination Passage Rates (includes data for the two calendar years prior to reporting)

Calendar Year	Number of Graduates in Calendar Year	Number of Graduates Taking Exam	Number Who Passed First Available Exam	Number Who Failed First Available Exam	Passage Rate
2016	N/A	N/A	N/A	N/A	N/A
2017	N/A	N/A	N/A	N/A	N/A

No state agency licensure examination is required for the employment of graduates of this program.

Salary and Wage Information (includes data for the two calendar years prior to reporting) Annual salary and wages reported for graduates employed in the field.

Year	Available for		\$10,001- \$15,000	, -,		\$25,001- \$30,000	,	,		\$45,001- \$50,000	, ,	No Salary Information Reported
2016	N/A*	N/A*	N/A*	N/A*	N/A*	N/A*	N/A*	N/A*	N/A*	N/A*	N/A*	N/A*
2017	28	18	2	0	12	2	1	1	0	0	0	0

A list of sources used to substantiate salary disclosures is available from the school. The institution verifies graduate employment and salary information through employer verifications or student attestations. Additionally, a student may obtain salary information by visiting the Bureau of Labor Statistics website at: https://www.bls.gov/
Student's Initials:Date: Initial only after you have had sufficient time to read and understand the information.
Cost of Educational Program
Total charges for the program for students completing on-time in 2017: \$19,900. Additional charges may be incurred if the program is not completed on-time.
Student's Initials:Date: Initial only after you have had sufficient time to read and understand the information.

Published: December 1, 2018 Page 4 of 7



Most recent three

Riverside 1860 University Ave, Riverside, CA 92507

(951)300-5500 www.uei.edu

Federal Student Loan Debt

The average amount of

The percentage of

year cohort default rate, as reported by	enrolled students in 2017 receiving federal	federal student loan debt of 2017 graduates who	graduates in 2017 with federal					
the United State	student loans to pay	took out federal student	student loans as					
Department of	for this program.	loans at this institution.	calculated by the					
Education. ¹	• • • • •		institution.					
16.1%	94%	\$8,409	96%					
¹ The percentage of students who defaulted on their federal student loans is called the Cohort Default Rate (CDR). It shows the percentage of this school's students who were more than 270 days (9 months) behind on their federal student loans within three years of when the first payment was due. This is the most recent CDR reported by the U.S. Department of Education.								
Student's Initials: Initial only after you have	_Date: had sufficient time to read an	d understand the information.						
	placement rates, starting salari	ndary Education. Regardless of a es, or license exam passage rate	•					
may be directed to the Bure	au for Private Postsecondary E	et that have not been satisfactoril Education at 2535 Capitol Oaks D 88) 370-7589 or by fax (916) 263-	rive, Suite 400, Sacramento,					
Student Name - Print								
Student Signature		Date						
School Official		Date						

The percentage of



Riverside 1860 University Ave, Riverside, CA 92507 (951)300-5500 www.uei.edu

Definitions

- "Number of Students Who Began the Program" means the number of students who began a program who were scheduled to complete the program within 100% of the published program length within the reporting calendar year and excludes all students who cancelled during the cancellation period.
- "Students Available for Graduation" is the number of students who began the program minus the number of students who have died, been incarcerated, or been called to active military duty.
- "Number of On-time Graduates" is the number of students who completed the program within 100% of the published program length within the reporting calendar year.
- "On-time Completion Rate" is the number of on-time graduates divided by the number of students available for graduation.
- "150% Graduates" is the number of students who completed the program within 150% of the program length (includes on-time graduates).
- "150% Completion Rate" is the number of students who completed the program in the reported calendar year within 150% of the published program length, including on-time graduates, divided by the number of students available for graduation.
- "Graduates Available for Employment" means the number of graduates minus the number of graduates unavailable for employment.
- "Graduates Unavailable for Employment" means the graduates who, after graduation, die, become incarcerated, are called to active military duty, are international students that leave the United States or do not have a visa allowing employment in the United States, or are continuing their education in an accredited or bureau-approved postsecondary institution.
- "Graduates Employed in the Field" means graduates who beginning within six months after a student completes the applicable educational program are gainfully employed, whose employment has been reported, and for whom the institution has documented verification of employment. For occupations for which the state requires passing an examination, the six months period begins after the announcement of the examination results for the first examination available after a student completes an applicable educational program.
- "Placement Rate Employed in the Field" is calculated by dividing the number of graduates gainfully employed in the field by the number of graduates available for employment.
- "Number of Graduates Taking Exam" is the number of graduates who took the first available exam in the reported calendar year.
- "First Available Exam Date" is the date for the first available exam after a student completed a program.
- "Passage Rate" is calculated by dividing the number of graduates who passed the exam by the number of graduates who took the reported licensing exam.
- "Number Who Passed First Available Exam" is the number of graduates who took and passed the first available licensing exam after completing the program.
- "Salary" is as reported by graduate or graduate's employer.
- "No Salary Information Reported" is the number of graduates for whom, after making reasonable attempts, the school was not able to obtain salary information.



(951)300-5500 www.uei.edu

STUDENT'S RIGHT TO CANCEL


California Education Code Section 94919 (d), provides that the student has the right to cancel and obtain a refund of charges paid (excluding the registration fee) through attendance at the first class session, or the seventh day after enrollment, whichever is later. In accordance with California Education Code Section 94919(d), the institution's policy is that all new and re-entry students have the right to cancel the enrollment agreement until midnight of the seventh (7) day from the scheduled start date of the first module not including holidays (but does include weekends and in-service days). In accordance with California Education Code Section 94919(b), Students shall notify the school in writing of the cancellation of their enrollment agreement ("Notice of Cancellation"). If the Notice of Cancellation is received by mail, it is effective when deposited in the mail properly addressed with postage prepaid. A student may cancel the enrollment agreement in the event the school cancels the program. All monies paid (with the exception of the registration Fee), will be returned to the student within thirty (30) days after either the school receives the applicant's Notice of Cancellation; or if the school cancels this agreement as described below.

A cancellation determination will be made by the institution for new and re-entry students on or before midnight of the fourteenth (14) consecutive calendar day from the scheduled start date of the first module (for re-entry students, it is the first module in which the student is enrolled upon returning to school), not including school-scheduled holidays and school-scheduled breaks (winter, spring, and summer breaks only) based on the following criteria:

- 1. Violation of the Student Code of Conduct.
- 2. Unable to obtain proof of high school graduation or equivalent.
- 3. Incomplete arrangements to fulfill financial obligations.

All new students whose Last Day of Attendance (LDA) falls on or before midnight of the fourteenth (14) consecutive calendar day from the scheduled start date of the first module, not including schoolscheduled breaks (winter, spring, and summer breaks only) and any holidays published in the academic calendar in the catalog, will be assigned the status "Early Withdrawal" (EW). The determination date for "EW" will fall on the 14th absence consecutive calendar day from the student's LDA not including school-scheduled breaks (winter, spring, and summer breaks only) and any schoolscheduled holidays, when the "EW" status will be automatically assigned by Electronic Student Database.

Note: Cancellations and Early Withdrawals will result in all charges being reversed with the exception of the registration fee which is non-refundable. The registration fee will be returned to all students who cancel their enrollment within three (3) business days from the date the enrollment agreement was signed at the following locations: Bakersfield, Fresno, Gardena, Riverside and Sacramento. In the event where the school cancels the program, any registration fees paid by the student will be refunded.





Riverside 1860 University Ave,Riverside, CA 92507 (951)300-5500 <u>www.uei.edu</u>

SCHOOL PERFORMANCE FACT SHEET CALENDAR YEARS 2016 & 2017

Pharmacy Technician - 34 Weeks

On-Time Completion Rates (Graduation Rates)

Includes data for the two calendar years prior to reporting.

Calendar Year	Number of Students Who Began the Program	Students Available for Graduation	Number of On- Time Graduates	On-Time Completion Rate
2016	102	102	13	13%
2017	78	78	9	11%

Student's Initials:	Date:	
Initial only after yo	ou have had sufficient time	to read and understand the information.

Students Completing Within 150% of the Published Program Length

Calendar Year	Number of Students Who Began the Program	Students Available for Graduation	150% Graduates	150% Completion Rate
2016	102	102	67	66%
2017	78	78	49	62%

Student's I	nitials	! <u></u>	Date:		_		
Initial only	after y	ou have ha	ad sufficient t	time to read	and under	stand the	information.

Published: December 1, 2018 Page 1 of 7



Riverside

1860 University Ave,Riverside, CA 92507 (951)300-5500 www.uei.edu

Job Placement Rates (includes data for the two calendar years prior to reporting)

Calendar Year	Number of Students Who Began Program	Number of Graduates	Graduates Available for Employment	Graduates Employed in the Field	Placement Rate % Employed in the Field
2016	102	N/A*	N/A*	N/A*	N/A*
2017	78	55	54	30	56%

Note: * Because of the change in the Bureaus reporting regulations, which became effective on July 14, 2016, this institution was not required to collect the data for its 2016 and prior graduates.

You may obtain from the institution a list of the employment positions determined to be in the field for which a student received education and training. A copy of such listing is available in the school catalog posted at http://www.uei.edu/

Gainfully Employed Categories (includes data for the two calendar years prior to reporting)

Part-Time vs. Full-Time Employment

	Graduates Employed in the Field 20-29 Hours Per Week		Total Graduates Employed in the Field
2016	N/A*	N/A*	N/A*
2017	6	24	30

Single Position vs. Concurrent Aggregated Position

	the Field in a Single		Total Graduates Employed in the Field
2016	N/A*	N/A*	N/A*
2017	30	0	30

Published: December 1, 2018 Page 2 of 7



Riverside 1860 University Ave,Riverside, CA 92507 (951)300-5500 www.uei.edu

Self-Employed / Freelance Positions

Calendar Year	Graduates Employed who are Self-Employed or Working Freelance	Total Graduates Employed in the Field
2016	N/A*	N/A*
2017	0	30

Institutional Employment

Calendar Year	Graduates Employed in the Field who are Employed by the Institution, an Employer Owned by the Institution, or an Employer who Shares Ownership with the Institution.	Total Graduates Employed in the Field
2016	N/A*	N/A*
2017	0	30

Student's Initia	ls:Date:	
Initial only after	you have had suff	ficient time to read and understand the information.

<u>Self-Employed / Freelance Positions</u>

This program may result in freelance or self-employment.

- The work available to graduates of this program is usually for freelance or self-employment.
- This type of work may not be consistent.
- The period of employment can range from one day to weeks to several months.
- Hours worked in a day or week may be more or less than the traditional 8 hour work day or 40 hour work week.
- You can expect to spend unpaid time expanding your networks, advertising, promoting your services, or honing your skills.
- Once graduates begin to work freelance or are self-employed, they will be asked to provide documentation that they
 are employed as such so that they may be counted as placed for our job placement records.
- Students initialing this disclosure understand that either a majority or all of this school's graduates are employed in this manner and understand what comprises this work style.

Student's Initials:	Date:	
Only initial after y	ou have had suffi	cient time to read and understand the information.



(951)300-5500 www.uei.edu

License Examination Passage Rates (includes data for the two calendar years prior to reporting)

Calendar Year	Number of Graduates in Calendar Year	Number of Graduates Taking Exam	Number Who Passed First Available Exam	Number Who Failed First Available Exam	Passage Rate
2016	N/A	N/A	N/A	N/A	N/A
2017	N/A	N/A	N/A	N/A	N/A

No state agency licensure examination is required for the employment of graduates of this program.

Salary and Wage Information (includes data for the two calendar years prior to reporting) Annual salary and wages reported for graduates employed in the field.

Year	Available for		\$10,001- \$15,000	, -,		, .,	,	,	, .,	\$45,001- \$50,000	, ,	No Salary Information Reported
2016	N/A*	N/A*	N/A*	N/A*	N/A*	N/A*	N/A*	N/A*	N/A*	N/A*	N/A*	N/A*
2017	54	30	5	1	8	1	10	5	0	0	0	0

A list of sources used to substantiate salary disclosures is available from the school. The institution veri employment and salary information through employer verifications or student attestations. Additionally, a stude salary information by visiting the Bureau of Labor Statistics website at: https://www.bls.gov/	•
Student's Initials:Date: Initial only after you have had sufficient time to read and understand the information.	
Cost of Educational Program	
Total charges for the program for students completing on-time in 2017: \$19,900. Additional charges may be incorporam is not completed on-time.	curred if the
Student's Initials:Date: Initial only after you have had sufficient time to read and understand the information.	

Published: December 1, 2018 Page 4 of 7



Most recent three

Riverside 1860 University Ave, Riverside, CA 92507

(951)300-5500 www.uei.edu

Federal Student Loan Debt

The average amount of

The percentage of

year cohort default rate, as reported by	enrolled students in 2017 receiving federal	federal student loan debt of 2017 graduates who	with federal					
the United State	student loans to pay	took out federal student	student loans as					
Department of	for this program.	loans at this institution.	calculated by the					
Education. ¹	• • • • •		institution.					
16.1%	94%	\$8,409	96%					
the percentage of this school	¹ The percentage of students who defaulted on their federal student loans is called the Cohort Default Rate (CDR). It shows the percentage of this school's students who were more than 270 days (9 months) behind on their federal student loans within three years of when the first payment was due. This is the most recent CDR reported by the U.S. Department of Education.							
Student's Initials: Initial only after you have	_Date: had sufficient time to read an	d understand the information.						
	placement rates, starting salari	ndary Education. Regardless of a es, or license exam passage rate	•					
may be directed to the Bure	au for Private Postsecondary E	et that have not been satisfactoril Education at 2535 Capitol Oaks D 88) 370-7589 or by fax (916) 263-	Prive, Suite 400, Sacramento,					
Student Name - Print								
Student Signature		Date						
School Official		Date						

The percentage of



Riverside 1860 University Ave, Riverside, CA 92507 (951)300-5500 www.uei.edu

Definitions

- "Number of Students Who Began the Program" means the number of students who began a program who were scheduled to complete the program within 100% of the published program length within the reporting calendar year and excludes all students who cancelled during the cancellation period.
- "Students Available for Graduation" is the number of students who began the program minus the number of students who have died, been incarcerated, or been called to active military duty.
- "Number of On-time Graduates" is the number of students who completed the program within 100% of the published program length within the reporting calendar year.
- "On-time Completion Rate" is the number of on-time graduates divided by the number of students available for graduation.
- "150% Graduates" is the number of students who completed the program within 150% of the program length (includes on-time graduates).
- "150% Completion Rate" is the number of students who completed the program in the reported calendar year within 150% of the published program length, including on-time graduates, divided by the number of students available for graduation.
- "Graduates Available for Employment" means the number of graduates minus the number of graduates unavailable for employment.
- "Graduates Unavailable for Employment" means the graduates who, after graduation, die, become incarcerated, are called to active military duty, are international students that leave the United States or do not have a visa allowing employment in the United States, or are continuing their education in an accredited or bureau-approved postsecondary institution.
- "Graduates Employed in the Field" means graduates who beginning within six months after a student completes the applicable educational program are gainfully employed, whose employment has been reported, and for whom the institution has documented verification of employment. For occupations for which the state requires passing an examination, the six months period begins after the announcement of the examination results for the first examination available after a student completes an applicable educational program.
- "Placement Rate Employed in the Field" is calculated by dividing the number of graduates gainfully employed in the field by the number of graduates available for employment.
- "Number of Graduates Taking Exam" is the number of graduates who took the first available exam in the reported calendar year.
- "First Available Exam Date" is the date for the first available exam after a student completed a program.
- "Passage Rate" is calculated by dividing the number of graduates who passed the exam by the number of graduates who took the reported licensing exam.
- "Number Who Passed First Available Exam" is the number of graduates who took and passed the first available licensing exam after completing the program.
- "Salary" is as reported by graduate or graduate's employer.
- "No Salary Information Reported" is the number of graduates for whom, after making reasonable attempts, the school was not able to obtain salary information.



(951)300-5500 <u>www.uei.edu</u>

STUDENT'S RIGHT TO CANCEL

California Education Code Section 94919 (d), provides that the student has the right to cancel and obtain a refund of charges paid (excluding the registration fee) through attendance at the first class session, or the seventh day after enrollment, whichever is later. In accordance with California Education Code Section 94919(d), the institution's policy is that all new and re-entry students have the right to cancel the enrollment agreement until midnight of the seventh (7) day from the scheduled start date of the first module not including holidays (but does include weekends and in-service days). In accordance with California Education Code Section 94919(b), Students shall notify the school in writing of the cancellation of their enrollment agreement ("Notice of Cancellation"). If the Notice of Cancellation is received by mail, it is effective when deposited in the mail properly addressed with postage prepaid. A student may cancel the enrollment agreement in the event the school cancels the program. All monies paid (with the exception of the registration Fee), will be returned to the student within thirty (30) days after either the school receives the applicant's Notice of Cancellation; or if the school cancels this agreement as described below.

A cancellation determination will be made by the institution for new and re-entry students on or before midnight of the fourteenth (14) consecutive calendar day from the scheduled start date of the first module (for re-entry students, it is the first module in which the student is enrolled upon returning to school), not including school-scheduled holidays and school-scheduled breaks (winter, spring, and summer breaks only) based on the following criteria:

- 1. Violation of the Student Code of Conduct.
- 2. Unable to obtain proof of high school graduation or equivalent.
- 3. Incomplete arrangements to fulfill financial obligations.

All new students whose Last Day of Attendance (LDA) falls on or before midnight of the fourteenth (14) consecutive calendar day from the scheduled start date of the first module, not including school-scheduled breaks (winter, spring, and summer breaks only) and any holidays published in the academic calendar in the catalog, will be assigned the status "Early Withdrawal" (EW). The determination date for "EW" will fall on the 14th absence consecutive calendar day from the student's LDA not including school-scheduled breaks (winter, spring, and summer breaks only) and any school-scheduled holidays, when the "EW" status will be automatically assigned by Electronic Student Database.

Note: Cancellations and Early Withdrawals will result in all charges being reversed with the exception of the registration fee which is non-refundable. The registration fee will be returned to all students who cancel their enrollment within three (3) business days from the date the enrollment agreement was signed at the following locations: Bakersfield, Fresno, Gardena, Riverside and Sacramento. In the event where the school cancels the program, any registration fees paid by the student will be refunded.

