

SCHOOL PERFORMANCE FACT SHEET CALENDAR YEARS 2017 & 2018

FINANCIAL RECORDS PROCESSING - 24 WEEKS

On-Time Completion Rates (Graduation Rates)

Includes data for the two calendar years prior to reporting.

Calendar	Number of Students	Students	Number of On-	On-Time
Year	Who Began the	Available for	Time	Completion Rate
	Program	Graduation	Graduates	
2017	5	5	4	80%
2018	4	4	2	50%

Student's Initials: _____ Date: _____

Initial only after you have had sufficient time to read and understand the information.

Students Completing Within 150% of the Published Program Length

Calendar Year	Number of Students Who Began the Program	Students Available for Graduation	150% Graduates	150% Completion Rate
2017	5	5	4	80%
2018	4	4	4	100%

Student's Initials: _____ Date: _____



Job Placement Rates (includes data for the two calendar years prior to reporting)

Calendar Year	Number of Students Who Began the Program	Number of Graduates	Graduates Available for Employment	Graduates Employed in the Field	Placement Rate % Employed in the Field
2017	5	4	4	3	75%
2018	4	4	4	3	75%

To obtain a list of employment positions determined to be within the field for which a student received education and training for the calculation of job placement rates, please refer to the California Employement Development Development website at: http://www.labormarketinfo.edd.ca.gov/occguides/Search.aspx

Gainfully Employed Categories (includes data for the two calendar years prior to reporting)

Calendar Year	Graduate Employed in the Field 20-29 Hours Per Week	Graduates Employed in the Field at Least 30 Hours Per Week	Total Graduates Employed in the Field
2017	0	3	3
2018	0	3	3

Part-Time vs. Full-Time Employment

Single Position vs. Concurrent Aggregated Position

Calendar Year	Graduate Employed in the Field 20-29 Hours Per Week	Graduates Employed in the Field at Least 30 Hours Per Week	Total Graduates Employed in the Field
2017	0	3	3
2018	0	3	3



Self-Employed / Freelance Positions

Calendar	Graduates Employed who are Self	Total Graduates Employed in the
Year	Employed or Working Freelance	Field
2017	0	3
2018	1	3

Institutional Employment

Calendar Year	Graduates Employed in the Field who are Employed by the Institution, an Employer Owned by the Institution, or an Epmployer who Shares Ownership with the Institution	Total Graduates Employed in the Field
2017	1	3
2018	1	3
Student's Initia	ls: Date:	

Initial only after you have had sufficient time to read and understand the information.

License Examination Passage Rates (includes data for the two calendar years prior to reporting)

Graduates from the *Financial Records Processing* program do not need to pass a state licensing examination in order to work in the field.

Calendar Year	Number of Graduates in Caldendar Year	Number of Graduates Taking Exam	Number Who Passed First Available Exam	Number Who Failed First Available Exam	Passage Rate
2017	N/A	N/A	N/A	N/A	N/A
2018	N/A	N/A	N/A	N/A	N/A

Student's Initials: _____ Date: _____



Salary and Wage Information (includes data for the two calendar years prior to reporting)

Calendar Year	Graduates Available for Employment	Graduates Employed in Field	\$20,001 - \$25.000	\$35,001 - \$40.000	\$40,001 - \$45,000	\$45,001 - \$50,000	No Salary Information Reported
2017	4	3	0	0	0	0	0
2018	4	3	0	0	0	0	0

A list of sources used to substantiate salary disclosures is available from the school. <u>To obtain a list please visit the</u> <u>Student and Employee Services Department for additional information.</u>

Student's Initials: _____ Date: _____

Initial only after you have had sufficient time to read and understand the information.

Cost of Educational Program

Total charges for the program for students completing on-time in **2017**: \$10,190.00. Additional charges may be incurred if the program is not completed on-time.

Total charges for the program for students completing on-time in **2018**: \$10,190.00. Additional charges may be incurred if the program is not completed on-time.

Student's Initials: _____ Date: _____



Federal Student Loan Debt

Current year(s)	Most recent three year cohort default rate, as reported by the United State Department of Education. ¹	The percentage of enrolled students in 2017/18 receiving federal student loans to pay for this program.	The average amount of federal student loan debt of 2017/18 graduates who took out federal student loans at this institution.	The percentage of graduates in 2017/18 with federal student loans as calculated by the institution.
2017	4.0%	40%	\$6,208.00	25%
2018	4.5%	50%	\$ 3,085.00	50%

¹The percentage of students who defaulted on their federal student loans is called the Cohort Default Rate (CDR). It shows the percentage of this school's students who were more than 270 days (9 months) behind on their federal student loans within three years of when the first payment was due. This is the most recent CDR reported by the U.S. Department of Education.

Student's Initials: _____ Date: _____

Initial only after you have had sufficient time to read and understand the information.

This fact sheet is filed with the Bureau for Private Postsecondary Education. Regardless of any information you may have relating to completion rates, placement rates, starting salaries, or license exam passage rates, this fact sheet contains the information as calculated pursuant to state law.

Any questions a student may have regarding this fact sheet that have not been satisfactorily answered by the institution may be directed to the Bureau for Private Postsecondary Education at 2535 Capitol Oaks Drive, Suite 400, Sacramento, CA 95833, www.bppe.ca.gov, toll-free telephone number (888) 370-7589 or by fax (916) 263-1897.

Student Name - Print

Student Signature

Date

School Official

Date

Published : November 27, 2019 Revised: April 6, 2020 Page 5 of 8



Definitions

- "Number of Students Who Began the Program" means the number of students who began a program who were scheduled to complete the program within 100% of the published program length within the reporting calendar year and excludes all students who cancelled during the cancellation period.
- "Students Available for Graduation" is the number of students who began the program minus the number of students who have died, been incarcerated, or been called to active military duty.
- "Number of On-time Graduates" is the number of students who completed the program within 100% of the published program length within the reporting calendar year.
- "On-time Completion Rate" is the number of on-time graduates divided by the number of students available for graduation.
- "150% Graduates" is the number of students who completed the program within 150% of the program length (includes on-time graduates).
- "150% Completion Rate" is the number of students who completed the program in the reported calendar year within 150% of the published program length, including on-time graduates, divided by the number of students available for graduation.
- "Graduates Available for Employment" means the number of graduates minus the number of graduates unavailable for employment.
- "Graduates Unavailable for Employment" means the graduates who, after graduation, die, become incarcerated, are called to active military duty, are international students that leave the United States or do not have a visa allowing employment in the United States, or are continuing their education in an accredited or bureau-approved postsecondary institution.
- "Graduates Employed in the Field" means graduates who beginning within six months after a student completes the
 applicable educational program are gainfully employed, whose employment has been reported, and for whom the
 institution has documented verification of employment. For occupations for which the state requires passing an
 examination, the six months period begins after the announcement of the examination results for the first
 examination available after a student completes an applicable educational program.
- "Placement Rate Employed in the Field" is calculated by dividing the number of graduates gainfully employed in the field by the number of graduates available for employment.
- "Number of Graduates Taking Exam" is the number of graduates who took the first available exam in the reported calendar year.
- "First Available Exam Date" is the date for the first available exam after a student completed a program.
- "Passage Rate" is calculated by dividing the number of graduates who passed the exam by the number of graduates who took the reported licensing exam.
- "Number Who Passed First Available Exam" is the number of graduates who took and passed the first available licensing exam after completing the program.
- "Salary" is as reported by graduate or graduate's employer.



• "No Salary Information Reported" is the number of graduates for whom, after making reasonable attempts, the school was not able to obtain salary information.



STUDENT'S RIGHT TO CANCEL

- You have the right to cancel your agreement for a program of instruction, without any penalty or obligations, through attendance at the first class session or the seventh calendar day after enrollment (______ to _____), whichever is later. After the end of the cancellation period (______ to _____), you also have the right to stop school at any time; and you have the right to receive a pro-rata refund if you have completed 60 percent or less of the scheduled hours in the current payment period in your program through the last day of attendance.
- Cancellation may occur when the student provides a written notice of cancellation at the following address: PREMIERE CAREER COLLEGE 12901 Ramona Blvd., Irwindale, CA 91706. This can be done by mail or by hand delivery.
- 3. The written notice of cancellation, if sent by mail, is effective when deposited in the mail properly addressed with proper postage.
- 4. The written notice of cancellation need not take any particular form and, however expressed, it is effective if it shows that the student no longer wishes to be bound by the Enrollment Agreement.
- 5. If the Enrollment Agreement is cancelled, the School will refund the student any money paid, less \$75.00 nonrefundable registration within 45 days after the notice of cancellation is received.



SCHOOL PERFORMANCE FACT SHEET CALENDAR YEARS 2017 & 2018

GENERAL OFFICE ASSISTANT/BUSINESS COMPUTER APPLICATION – 24 WEEKS

On-Time Completion Rates (Graduation Rates)

Includes data for the two calendar years prior to reporting.							
Calendar	Number of Students Students Number of On- On-Time						
Year	Who Began the	Available for	Time	Completion Rate			
	Program	Graduation	Graduates				
2017	Program 13	Graduation 13	Graduates 9	69%			

Student's Initials: _____ Date: _____

Initial only after you have had sufficient time to read and understand the information.

Students Completing Within 150% of the Published Program Length

Calendar Year	Number of Students Who Began the Program	Students Available for Graduation	150% Graduates	150% Completion Rate
2017	13	13	10	77%
2018	7	7	7	100%

Student's Initials: _____ Date: _____



Job Placement Rates (includes data for the two calendar years prior to reporting)

Calendar Year	Number of Students Who Began the Program	Number of Graduates	Graduates Available for Employment	Graduates Employed in the Field	Placement Rate % Employed in the Field
2017	13	9	5	4	80%
2018	7	7	6	5	83%

To obtain a list of employment positions determined to be within the field for which a student received education and training for the calculation of job placement rates, please refer to the California Employement Development Development website at: http://www.labormarketinfo.edd.ca.gov/occguides/Search.aspx

Gainfully Employed Categories (includes data for the two calendar years prior to reporting)

Calendar Year	Graduate Employed in the Field 20-29 Hours Per Week	Graduates Employed in the Field at Least 30 Hours Per Week	Total Graduates Employed in the Field
2017	0	4	4
2018	0	5	5

Part-Time vs. Full-Time Employment

Single Position vs. Concurrent Aggregated Position

Calendar Year	Graduate Employed in the Field 20-29 Hours Per Week	Graduates Employed in the Field at Least 30 Hours Per Week	Total Graduates Employed in the Field
2017	0	4	4
2018	0	5	5



Self-Employed / Freelance Positions

Calendar Year	Graduates Employed who are Self Employed or Working Freelance	Total Graduates Employed in the Field
2017	0	4
2018	1	5

Institutional Employment

Calendar Year	Graduates Employed in the Field who are Employed by the Institution, an Employer Owned by the Institution, or an Epmployer who Shares Ownership with the Institution	Total Graduates Employed in the Field
2017	2	4
2018	1	5

Student's Initials: _____ Date: _____

Initial only after you have had sufficient time to read and understand the information.

License Examination Passage Rates (includes data for the two calendar years prior to reporting) Graduates from the <u>General Office Assistant/Business Computer Applications</u> program do not need to pass a state licensing examination in order to work in the field

Calendar Year	Number of Graduates in Caldendar Year	Number of Graduates Taking Exam	Number Who Passed First Available Exam	Number Who Failed First Available Exam	Passage Rate
2017	N/A	N/A	N/A	N/A	N/A
2018	N/A	N/A	N/A	N/A	N/A

Student's Initials: _____ Date: _____



Salary and Wage Information (includes data for the two calendar years prior to reporting)

Calendar Year	Graduates Available for Employment	Graduates Employed in Field	\$20,001 - \$25,000	\$35,001 - \$40,000	\$40,001 - \$45,000	\$45,001 - \$50,000	No Salary Information Reported
2017	5	4	0	0	0	0	0
2018	6	5	0	0	0	0	0

A list of sources used to substantiate salary disclosures is available from the school. <u>To obtain a list please visit the</u> <u>Student and Employee Services Department for additional information.</u>

Student's Initials: _____ Date: _____

Initial only after you have had sufficient time to read and understand the information.

Cost of Educational Program

Total charges for the program for students completing on-time in **2017**: \$9,740.00. Additional charges may be incurred if the program is not completed on-time.

Total charges for the program for students completing on-time in **2018**: **\$9,740.00**. Additional charges may be incurred if the program is not completed on-time.

Student's Initials: _____ Date: _____ Initial only after you have had sufficient time to read and understand the information.



Federal Student Loan Debt

Current year(s)	Most recent three year cohort default rate, as reported by the United State Department of Education. ¹	The percentage of enrolled students in 2017/18 receiving federal student loans to pay for this program.	The average amount of federal student loan debt of 2017/18 graduates who took out federal student loans at this institution.	The percentage of graduates in 2017/18 with federal student loans as calculated by the institution.
2017	4.0%	25%	\$5,823.00	13%
2018	4.5%	43%	\$ 1,652.00	43%

¹The percentage of students who defaulted on their federal student loans is called the Cohort Default Rate (CDR). It shows the percentage of this school's students who were more than 270 days (9 months) behind on their federal student loans within three years of when the first payment was due. This is the most recent CDR reported by the U.S. Department of Education.

Student's Initials: _____ Date: _____

Initial only after you have had sufficient time to read and understand the information.

This fact sheet is filed with the Bureau for Private Postsecondary Education. Regardless of any information you may have relating to completion rates, placement rates, starting salaries, or license exam passage rates, this fact sheet contains the information as calculated pursuant to state law.

Any questions a student may have regarding this fact sheet that have not been satisfactorily answered by the institution may be directed to the Bureau for Private Postsecondary Education at 2535 Capitol Oaks Drive, Suite 400, Sacramento, CA 95833, www.bppe.ca.gov, toll-free telephone number (888) 370-7589 or by fax (916) 263-1897.

Student Name - Print

Student Signature

Date

School Official

Date

Published : November 27, 2019 Revised: April 6, 2020, 2020 Page 5 of 8



Definitions

- "Number of Students Who Began the Program" means the number of students who began a program who were scheduled to complete the program within 100% of the published program length within the reporting calendar year and excludes all students who cancelled during the cancellation period.
- "Students Available for Graduation" is the number of students who began the program minus the number of students who have died, been incarcerated, or been called to active military duty.
- "Number of On-time Graduates" is the number of students who completed the program within 100% of the published program length within the reporting calendar year.
- "On-time Completion Rate" is the number of on-time graduates divided by the number of students available for graduation.
- "150% Graduates" is the number of students who completed the program within 150% of the program length (includes on-time graduates).
- "150% Completion Rate" is the number of students who completed the program in the reported calendar year within 150% of the published program length, including on-time graduates, divided by the number of students available for graduation.
- "Graduates Available for Employment" means the number of graduates minus the number of graduates unavailable for employment.
- "Graduates Unavailable for Employment" means the graduates who, after graduation, die, become incarcerated, are called to active military duty, are international students that leave the United States or do not have a visa allowing employment in the United States, or are continuing their education in an accredited or bureau-approved postsecondary institution.
- "Graduates Employed in the Field" means graduates who beginning within six months after a student completes the
 applicable educational program are gainfully employed, whose employment has been reported, and for whom the
 institution has documented verification of employment. For occupations for which the state requires passing an
 examination, the six months period begins after the announcement of the examination results for the first examination
 available after a student completes an applicable educational program.
- "Placement Rate Employed in the Field" is calculated by dividing the number of graduates gainfully employed in the field by the number of graduates available for employment.
- "Number of Graduates Taking Exam" is the number of graduates who took the first available exam in the reported calendar year.
- "First Available Exam Date" is the date for the first available exam after a student completed a program.
- "Passage Rate" is calculated by dividing the number of graduates who passed the exam by the number of graduates who took the reported licensing exam.
- "Number Who Passed First Available Exam" is the number of graduates who took and passed the first available licensing exam after completing the program.
- "Salary" is as reported by graduate or graduate's employer.



• "No Salary Information Reported" is the number of graduates for whom, after making reasonable attempts, the school was not able to obtain salary information.



STUDENT'S RIGHT TO CANCEL

- You have the right to cancel your agreement for a program of instruction, without any penalty or obligations, through attendance at the first class session or the seventh calendar day after enrollment (______ to _____), whichever is later. After the end of the cancellation period (______ to _____), you also have the right to stop school at any time; and you have the right to receive a pro-rata refund if you have completed 60 percent or less of the scheduled hours in the current payment period in your program through the last day of attendance.
- Cancellation may occur when the student provides a written notice of cancellation at the following address: PREMIERE CAREER COLLEGE 12901 Ramona Blvd., Irwindale, CA 91706. This can be done by mail or by hand delivery.
- 3. The written notice of cancellation, if sent by mail, is effective when deposited in the mail properly addressed with proper postage.
- 4. The written notice of cancellation need not take any particular form and, however expressed, it is effective if it shows that the student no longer wishes to be bound by the Enrollment Agreement.
- 5. If the Enrollment Agreement is cancelled, the School will refund the student any money paid, less \$75.00 nonrefundable registration within 45 days after the notice of cancellation is received.



SCHOOL PERFORMANCE FACT SHEET CALENDAR YEARS 2017 & 2018

HOSPITAL CENTRAL SERVICE TECHNICIAN – 30 WEEKS

On-Time Completion Rates (Graduation Rates)

Includes data for the two calendar years prior to reporting.					
Calendar	Number of Students	Students	Number of On-	On-Time	
Year	Who Began the	Available for	Time	Completion Rate	
	Program	Graduation	Graduates		
2017	Program 76	Graduation 76	Graduates 48	63%	

Student's Initials: _____ Date: _____

Initial only after you have had sufficient time to read and understand the information.

Students Completing Within 150% of the Published Program Length

Calendar Year	Number of Students Who Began the Program	Students Available for Graduation	150% Graduates	150% Completion Rate
2017	76	76	55	72%
2018	39	39	39	100%

Student's Initials: _____ Date: _____



Job Placement Rates (includes data for the two calendar years prior to reporting)

Calendar Year	Number of Students Who Began the Program	Number of Graduates	Graduates Available for Employment	Graduates Employed in the Field	Placement Rate % Employed in the Field
2017	76	55	55	38	69%
2018	39	39	38	27	71%

Gainfully Employed Categories (includes data for the two calendar years prior to reporting)

Part-Time vs. Full-Time Employment

Calendar Year	Graduate Employed in the Field 20-29 Hours Per Week	Graduates Employed in the Field at Least 30 Hours Per Week	Total Graduates Employed in the Field
2017	0	38	38
2018	0	27	27

Single Position vs. Concurrent Aggregated Position

Calendar Year	Graduate Employed in the Field 20-29	Graduates Employed in the Field at Least 30 Hours Per	Total Graduates Employed in the Field
	Hours Per Week	Week	
2017	0	38	38
2018	0	27	27

Self-Employed / Freelance Positions

Calendar	Graduates Employed who are Self	Total Graduates Employed in the
Year	Employed or Working Freelance	Field
2017	0	38
2018	0	27



Institutional Employment

Calendar Year	Graduates Employed in the Field who are Employed by the Institution, an Employer Owned by the Institution, or an Epmployer who Shares Ownership with the Institution	Total Graduates Employed in the Field
2017	0	38
2018	0	27

Student's Initials: _____ Date: _____

Initial only after you have had sufficient time to read and understand the information.

License Examination Passage Rates (includes data for the two calendar years prior to reporting) Graduates from the Hospital Central Service Technician program do not need to pass a state licensing

examination in order to work in the field. Calendar Number of Number Who Passage Number of Number Who Passed First Failed First Year Graduates in Graduates Rate Caldendar Year Taking Exam Available Available Exam Exam N/A N/A 2017 N/A N/A N/A 2018 N/A N/A N/A N/A N/A

Student's Initials: _____ Date: _____



Salary and Wage Information (includes data for the two calendar years prior to reporting)

Calendar Year	Graduates Available for Employment	Graduates Employed in Field	\$20,001 - \$25.000	\$35,001 - \$40,000	\$40,001 - \$45,000	\$45,001 - \$50,000	No Salary Information Reported
2017	55	38	0	0	0	0	0
2018	38	27	0	0	0	0	0

A list of sources used to substantiate salary disclosures is available from the school. <u>To obtain a list please visit the</u> <u>Student and Employee Services Department for additional information.</u>

Student's Initials: _____ Date: _____

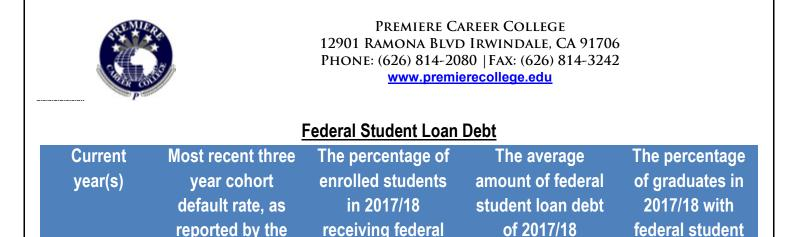
Initial only after you have had sufficient time to read and understand the information.

Cost of Educational Program

Total charges for the program for students completing on-time in **2017**: **\$11,555.00**. Additional charges may be incurred if the program is not completed on-time.

Total charges for the program for students completing on-time in **2018**: **\$11,555.00**. Additional charges may be incurred if the program is not completed on-time.

Student's Initials: _____ Date: _____



student loans to

pay for this

program.

95%

95%

graduates who

took out federal

student loans at

this institution.

\$6,349.00

\$ 5.714.00

¹ The percentage of	students who defaulted or	n their federal student loans	s is called the Cohort Defau	It Rate (CDR). It shows
the percentage of thi	is school's students who w	vere more than 270 days (9	months) behind on their fed	leral student loans within
three years of when	the first payment was due	e. This is the most recent C	DR reported by the U.S. D	epartment of Education.

Student's Initials: _____ Date: _____

United State

Department of

Education.¹

4.0%

4.5%

Initial only after you have had sufficient time to read and understand the information.

This fact sheet is filed with the Bureau for Private Postsecondary Education. Regardless of any information you may have relating to completion rates, placement rates, starting salaries, or license exam passage rates, this fact sheet contains the information as calculated pursuant to state law.

Any questions a student may have regarding this fact sheet that have not been satisfactorily answered by the institution may be directed to the Bureau for Private Postsecondary Education at 2535 Capitol Oaks Drive, Suite 400, Sacramento, CA 95833, www.bppe.ca.gov, toll-free telephone number (888) 370-7589 or by fax (916) 263-1897.

Student Name - Print

2017

2018

Student Signature

Date

School Official

Date

Published : November 27, 2019 Revised: April 6, 2020 Page 5 of 8

loans as

calculated by the

institution.

93%

95%



Definitions

- "Number of Students Who Began the Program" means the number of students who began a program who were scheduled to complete the program within 100% of the published program length within the reporting calendar year and excludes all students who cancelled during the cancellation period.
- "Students Available for Graduation" is the number of students who began the program minus the number of students who have died, been incarcerated, or been called to active military duty.
- "Number of On-time Graduates" is the number of students who completed the program within 100% of the published program length within the reporting calendar year.
- "On-time Completion Rate" is the number of on-time graduates divided by the number of students available for graduation.
- "150% Graduates" is the number of students who completed the program within 150% of the program length (includes on-time graduates).
- "150% Completion Rate" is the number of students who completed the program in the reported calendar year within 150% of the published program length, including on-time graduates, divided by the number of students available for graduation.
- "Graduates Available for Employment" means the number of graduates minus the number of graduates unavailable for employment.
- "Graduates Unavailable for Employment" means the graduates who, after graduation, die, become incarcerated, are called to active military duty, are international students that leave the United States or do not have a visa allowing employment in the United States, or are continuing their education in an accredited or bureau-approved postsecondary institution.
- "Graduates Employed in the Field" means graduates who beginning within six months after a student completes the
 applicable educational program are gainfully employed, whose employment has been reported, and for whom the
 institution has documented verification of employment. For occupations for which the state requires passing an
 examination, the six months period begins after the announcement of the examination results for the first examination
 available after a student completes an applicable educational program.
- "Placement Rate Employed in the Field" is calculated by dividing the number of graduates gainfully employed in the field by the number of graduates available for employment.
- "Number of Graduates Taking Exam" is the number of graduates who took the first available exam in the reported calendar year.
- "First Available Exam Date" is the date for the first available exam after a student completed a program.
- "Passage Rate" is calculated by dividing the number of graduates who passed the exam by the number of graduates who took the reported licensing exam.
- "Number Who Passed First Available Exam" is the number of graduates who took and passed the first available licensing exam after completing the program.
- "Salary" is as reported by graduate or graduate's employer.



• "No Salary Information Reported" is the number of graduates for whom, after making reasonable attempts, the school was not able to obtain salary information.



STUDENT'S RIGHT TO CANCEL

- You have the right to cancel your agreement for a program of instruction, without any penalty or obligations, through attendance at the first class session or the seventh calendar day after enrollment (______ to _____), whichever is later. After the end of the cancellation period (______ to _____), you also have the right to stop school at any time; and you have the right to receive a pro-rata refund if you have completed 60 percent or less of the scheduled hours in the current payment period in your program through the last day of attendance.
- Cancellation may occur when the student provides a written notice of cancellation at the following address: PREMIERE CAREER COLLEGE 12901 Ramona Blvd., Irwindale, CA 91706. This can be done by mail or by hand delivery.
- 3. The written notice of cancellation, if sent by mail, is effective when deposited in the mail properly addressed with proper postage.
- 4. The written notice of cancellation need not take any particular form and, however expressed, it is effective if it shows that the student no longer wishes to be bound by the Enrollment Agreement.
- 5. If the Enrollment Agreement is cancelled, the School will refund the student any money paid, less \$75.00 nonrefundable registration within 45 days after the notice of cancellation is received.



SCHOOL PERFORMANCE FACT SHEET CALENDAR YEARS 2017 & 2018

MEDICAL ASSISTANT FRONT OFFICE – 28 WEEKS

On-Time Completion Rates (Graduation Rates)

Includes data for the two calendar years prior to reporting.

Calendar	Number of Students	Students	Number of On-	On-Time
Year	Who Began the	Available for	Time	Completion Rate
	Program	Graduation	Graduates	
2017	2	2	2	100%
2018	1	1	1	100%

Student's Initials: _____ Date: _____

Initial only after you have had sufficient time to read and understand the information.

Students Completing Within 150% of the Published Program Length

Calendar Year	Number of Students Who Began the Program	Students Available for Graduation	150% Graduates	150% Completion Rate
2017	2	2	2	100%
2018	1	1	1	100%

Student's Initials: _____ Date: _____



Job Placement Rates (includes data for the two calendar years prior to reporting)

Calendar Year	Number of Students Who Began the Program	Number of Graduates	Graduates Available for Employment	Graduates Employed in the Field	Placement Rate % Employed in the Field
2017	2	2	2	2	100%
2018	1	1	1	1	100%

To obtain a list of employment positions determined to be within the field for which a student received education and training for the calculation of job placement rates, please refer to the California Employement Development Development website at: http://www.labormarketinfo.edd.ca.gov/occguides/Search.aspx

Student's Initials: _____ Date: _____

Initial only after you have had sufficient time to read and understand the information.

Gainfully Employed Categories (includes data for the two calendar years prior to reporting)

Calendar Year	Graduate Employed in the Field 20-29 Hours Per Week	Graduates Employed in the Field at Least 30 Hours Per Week	Total Graduates Employed in the Field
2017	0	2	2
2018	0	1	1

Part-Time vs. Full-Time Employment



Single Position vs. Concurrent Aggregated Position

Calendar Year	Graduate Employed in the Field 20-29 Hours Per Week	Graduates Employed in the Field at Least 30 Hours Per Week	Total Graduates Employed in the Field
2017	0	2	2
2018	0	1	1

Self-Employed / Freelance Positions

Calendar	Graduates Employed who are Self	Total Graduates Employed in the
Year	Employed or Working Freelance	Field
2017	0	2
2018	0	1

Institutional Employment

Calendar Year	Graduates Employed in the Field who are Employed by the Institution, an Employer Owned by the Institution, or an Epmployer who Shares Ownership with the Institution	Total Graduates Employed in the Field
2017	0	2
2018	0	1

Student's Initials: _____ Date: _____



License Examination Passage Rates (includes data for the two calendar years prior to reporting)

Graduates from the <u>Medical Assistant Front Office</u> program do not need to pass a state licensing examination in order to work in the field.

Calendar Year	Number of Graduates in Caldendar Year	Number of Graduates Taking Exam	Number Who Passed First Available Exam	Number Who Failed First Available Exam	Passage Rate
2017	N/A	N/A	N/A	N/A	N/A
2018	N/A	N/A	N/A	N/A	N/A

Student's Initials: _____ Date: _____

Initial only after you have had sufficient time to read and understand the information.

Calendar	Graduates	Graduates	\$20,001	\$35,001	\$40,001	\$45,001	No Salary
Year	Available for	Employed	-	-	-	-	Information
	Employment	in Field	\$25,000	\$40,000	\$45,000	\$50,000	Reported
2017	2	2	0	0	0	0	0
2018	1	1	0	0	0	0	0

A list of sources used to substantiate salary disclosures is available from the school. <u>To obtain a list please visit the</u> <u>Student and Employee Services Department for additional information.</u>

Student's Initials: _____ Date: _____



Cost of Educational Program

Total charges for the program for students completing on-time in **2017**: \$13,345.00. Additional charges may be incurred if the program is not completed on-time.

Total charges for the program for students completing on-time in **2018**: \$13,345.00. Additional charges may be incurred if the program is not completed on-time.

Student's Initials: _____ Date: _____

Initial only after you have had sufficient time to read and understand the information.

	Federal Student Loan Debt					
Current year(s)	Most recent three year cohort default rate, as reported by the United State Department of Education. ¹	The percentage of enrolled students in 2017/18 receiving federal student loans to pay for this program.	The average amount of federal student loan debt of 2017/18 graduates who took out federal student loans at this institution.	The percentage of graduates in 2017/18 with federal student loans as calculated by the institution.		
2017	4.0%	50%	\$6,729.00	50%		
2018	4.5%	0%	\$ 0.00	0%		

¹The percentage of students who defaulted on their federal student loans is called the Cohort Default Rate (CDR). It shows the percentage of this school's students who were more than 270 days (9 months) behind on their federal student loans within three years of when the first payment was due. This is the most recent CDR reported by the U.S. Department of Education.

Student's Initials: _____ Date: _____



This fact sheet is filed with the Bureau for Private Postsecondary Education. Regardless of any information you may have relating to completion rates, placement rates, starting salaries, or license exam passage rates, this fact sheet contains the information as calculated pursuant to state law.

Any questions a student may have regarding this fact sheet that have not been satisfactorily answered by the institution may be directed to the Bureau for Private Postsecondary Education at 2535 Capitol Oaks Drive, Suite 400, Sacramento, CA 95833, www.bppe.ca.gov, toll-free telephone number (888) 370-7589 or by fax (916) 263-1897.

Student Name - Print

Student Signature

Date

School Official

Date

Published : November 27, 2019 Revised: April 6, 2020 Page 6 of 9



Definitions

- "Number of Students Who Began the Program" means the number of students who began a program who were scheduled to complete the program within 100% of the published program length within the reporting calendar year and excludes all students who cancelled during the cancellation period.
- "Students Available for Graduation" is the number of students who began the program minus the number of students who have died, been incarcerated, or been called to active military duty.
- "Number of On-time Graduates" is the number of students who completed the program within 100% of the published program length within the reporting calendar year.
- "On-time Completion Rate" is the number of on-time graduates divided by the number of students available for graduation.
- "150% Graduates" is the number of students who completed the program within 150% of the program length (includes on-time graduates).
- "150% Completion Rate" is the number of students who completed the program in the reported calendar year within 150% of the published program length, including on-time graduates, divided by the number of students available for graduation.
- "Graduates Available for Employment" means the number of graduates minus the number of graduates unavailable for employment.
- "Graduates Unavailable for Employment" means the graduates who, after graduation, die, become incarcerated, are called to active military duty, are international students that leave the United States or do not have a visa allowing employment in the United States, or are continuing their education in an accredited or bureau-approved postsecondary institution.
- "Graduates Employed in the Field" means graduates who beginning within six months after a student completes the
 applicable educational program are gainfully employed, whose employment has been reported, and for whom the
 institution has documented verification of employment. For occupations for which the state requires passing an
 examination, the six months period begins after the announcement of the examination results for the first examination
 available after a student completes an applicable educational program.
- "Placement Rate Employed in the Field" is calculated by dividing the number of graduates gainfully employed in the field by the number of graduates available for employment.
- "Number of Graduates Taking Exam" is the number of graduates who took the first available exam in the reported calendar year.
- "First Available Exam Date" is the date for the first available exam after a student completed a program.
- "Passage Rate" is calculated by dividing the number of graduates who passed the exam by the number of graduates who took the reported licensing exam.
- "Number Who Passed First Available Exam" is the number of graduates who took and passed the first available licensing exam after completing the program.
- "Salary" is as reported by graduate or graduate's employer.



• "No Salary Information Reported" is the number of graduates for whom, after making reasonable attempts, the school was not able to obtain salary information.



STUDENT'S RIGHT TO CANCEL

- You have the right to cancel your agreement for a program of instruction, without any penalty or obligations, through attendance at the first class session or the seventh calendar day after enrollment (______ to _____), whichever is later. After the end of the cancellation period (______ to _____), you also have the right to stop school at any time; and you have the right to receive a pro-rata refund if you have completed 60 percent or less of the scheduled hours in the current payment period in your program through the last day of attendance.
- Cancellation may occur when the student provides a written notice of cancellation at the following address: PREMIERE CAREER COLLEGE 12901 Ramona Blvd., Irwindale, CA 91706. This can be done by mail or by hand delivery.
- 3. The written notice of cancellation, if sent by mail, is effective when deposited in the mail properly addressed with proper postage.
- 4. The written notice of cancellation need not take any particular form and, however expressed, it is effective if it shows that the student no longer wishes to be bound by the Enrollment Agreement.
- 5. If the Enrollment Agreement is cancelled, the School will refund the student any money paid, less \$75.00 nonrefundable registration within 45 days after the notice of cancellation is received.



SCHOOL PERFORMANCE FACT SHEET CALENDAR YEARS 2017 & 2018

MEDICAL ASSISTANT FRONT AND BACK OFFICE – 34 WEEKS

On-Time Completion Rates (Graduation Rates)

Includes data for the two calendar years prior to reporting.						
Calendar	Number of Students	Students	Number of On-	On-Time		
Year	Who Began the	Available for	Time	Completion Rate		
	Program	Graduation	Graduates			
2017	Program 41	Graduation 41	Graduates 33	81%		

Student's Initials: _____ Date: _____

Initial only after you have had sufficient time to read and understand the information.

Students Completing Within 150% of the Published Program Length

Calendar Year	Number of Students Who Began the Program	Students Available for Graduation	150% Graduates	150% Completion Rate
2017	41	41	35	85%
2018	14	14	14	100%

Student's Initials: _____ Date: _____



Job Placement Rates (includes data for the two calendar years prior to reporting)

Calendar Year	Number of Students Who Began the Program	Number of Graduates	Graduates Available for Employment	Graduates Employed in the Field	Placement Rate % Employed in the Field
2017	41	35	35	31	89%
2018	14	14	13	11	85%

Gainfully Employed Categories (includes data for the two calendar years prior to reporting)

Part-Time vs. Full-Time Employment

Calendar Year	Graduate Employed in the Field 20-29 Hours Per Week	Graduates Employed in the Field at Least 30 Hours Per Week	Total Graduates Employed in the Field
2017	0	31	31
2018	0	11	11

Single Position vs. Concurrent Aggregated Position

Calendar Year	Graduate Employed in the Field 20-29		Total Graduates Employed in the Field
	Hours Per Week	Week	
2017	0	31	31
2018	0	11	11

Self-Employed / Freelance Positions

Calendar	Graduates Employed who are Self	Total Graduates Employed in the
Year	Employed or Working Freelance	Field
2017	0	31
2018	0	11



Institutional Employment

Calendar Year	Graduates Employed in the Field who are Employed by the Institution, an Employer Owned by the Institution, or an Epmployer who Shares Ownership with the Institution	Total Graduates Employed in the Field
2017	0	31
2018	0	11

Student's Initials: _____ Date: _____

Initial only after you have had sufficient time to read and understand the information.

License Examination Passage Rates (includes data for the two calendar years prior to reporting)

Graduates from the <u>Medical Assistant Front and Back Office</u> program do not need to pass a state licensing examination in order to work in the field.

Calendar Year	Number of Graduates in Caldendar Year	Number of Graduates Taking Exam	Number Who Passed First Available Exam	Number Who Failed First Available Exam	Passage Rate
2017	N/A	N/A	N/A	N/A	N/A
2018	N/A	N/A	N/A	N/A	N/A

Student's Initials: _____ Date: _____



Salary and Wage Information (includes data for the two calendar years prior to reporting)

Calendar	Graduates	Graduates	\$20,001	\$35,001	\$40,001	\$45,001	No Salary
Year	Available for Employment	Employed in Field	- \$25.000	- \$40,000	- \$45,000	- \$50,000	Information Reported
2017	36	31	0	0	0	0	0
2018	13	11	0	0	0	0	0

A list of sources used to substantiate salary disclosures is available from the school. <u>To obtain a list please visit the</u> <u>Student and Employee Services Department for additional information.</u>

Student's Initials: _____ Date: _____

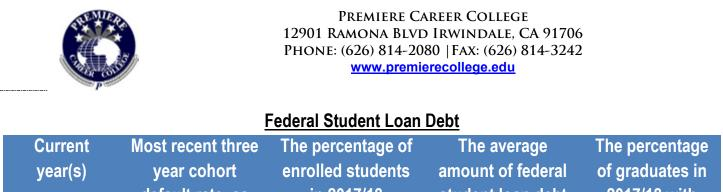
Initial only after you have had sufficient time to read and understand the information.

Cost of Educational Program

Total charges for the program for students completing on-time in **2017**: \$15,395.00. Additional charges may be incurred if the program is not completed on-time.

Total charges for the program for students completing on-time in **2018**: \$15,395.00. Additional charges may be incurred if the program is not completed on-time.

Student's Initials: _____ Date: _____



year(s)	year cohort	enrolled students	amount of federal	of graduates in
	default rate, as	in 2017/18	student loan debt	2017/18 with
	reported by the	receiving federal	of 2017/18	federal student
	United State	student loans to	graduates who	loans as
	Department of	pay for this	took out federal	calculated by the
	Education. ¹	program.	student loans at	institution.
			this institution.	
2017	4.0%	90%	\$7,980.00	89%
2018	4.5%	100%	\$ 7,531.00	100%

¹The percentage of students who defaulted on their federal student loans is called the Cohort Default Rate (CDR). It shows the percentage of this school's students who were more than 270 days (9 months) behind on their federal student loans within three years of when the first payment was due. This is the most recent CDR reported by the U.S. Department of Education.

Student's Initials: _____ Date: _____

Initial only after you have had sufficient time to read and understand the information.

This fact sheet is filed with the Bureau for Private Postsecondary Education. Regardless of any information you may have relating to completion rates, placement rates, starting salaries, or license exam passage rates, this fact sheet contains the information as calculated pursuant to state law.

Any questions a student may have regarding this fact sheet that have not been satisfactorily answered by the institution may be directed to the Bureau for Private Postsecondary Education at 2535 Capitol Oaks Drive, Suite 400, Sacramento, CA 95833, www.bppe.ca.gov, toll-free telephone number (888) 370-7589 or by fax (916) 263-1897.

Student Name - Print

Student Signature

Date

School Official

Date

Published : November 27, 2019 Revised: April 6, 2020 Page 5 of 8



Definitions

- "Number of Students Who Began the Program" means the number of students who began a program who were scheduled to complete the program within 100% of the published program length within the reporting calendar year and excludes all students who cancelled during the cancellation period.
- "Students Available for Graduation" is the number of students who began the program minus the number of students who have died, been incarcerated, or been called to active military duty.
- "Number of On-time Graduates" is the number of students who completed the program within 100% of the published program length within the reporting calendar year.
- "On-time Completion Rate" is the number of on-time graduates divided by the number of students available for graduation.
- "150% Graduates" is the number of students who completed the program within 150% of the program length (includes on-time graduates).
- "150% Completion Rate" is the number of students who completed the program in the reported calendar year within 150% of the published program length, including on-time graduates, divided by the number of students available for graduation.
- "Graduates Available for Employment" means the number of graduates minus the number of graduates unavailable for employment.
- "Graduates Unavailable for Employment" means the graduates who, after graduation, die, become incarcerated, are called to active military duty, are international students that leave the United States or do not have a visa allowing employment in the United States, or are continuing their education in an accredited or bureau-approved postsecondary institution.
- "Graduates Employed in the Field" means graduates who beginning within six months after a student completes the
 applicable educational program are gainfully employed, whose employment has been reported, and for whom the
 institution has documented verification of employment. For occupations for which the state requires passing an
 examination, the six months period begins after the announcement of the examination results for the first examination
 available after a student completes an applicable educational program.
- "Placement Rate Employed in the Field" is calculated by dividing the number of graduates gainfully employed in the field by the number of graduates available for employment.
- "Number of Graduates Taking Exam" is the number of graduates who took the first available exam in the reported calendar year.
- "First Available Exam Date" is the date for the first available exam after a student completed a program.
- "Passage Rate" is calculated by dividing the number of graduates who passed the exam by the number of graduates who took the reported licensing exam.
- "Number Who Passed First Available Exam" is the number of graduates who took and passed the first available licensing exam after completing the program.
- "Salary" is as reported by graduate or graduate's employer.



• "No Salary Information Reported" is the number of graduates for whom, after making reasonable attempts, the school was not able to obtain salary information.



STUDENT'S RIGHT TO CANCEL

- You have the right to cancel your agreement for a program of instruction, without any penalty or obligations, through attendance at the first class session or the seventh calendar day after enrollment (______ to _____), whichever is later. After the end of the cancellation period (______ to _____), you also have the right to stop school at any time; and you have the right to receive a pro-rata refund if you have completed 60 percent or less of the scheduled hours in the current payment period in your program through the last day of attendance.
- Cancellation may occur when the student provides a written notice of cancellation at the following address: PREMIERE CAREER COLLEGE 12901 Ramona Blvd., Irwindale, CA 91706. This can be done by mail or by hand delivery.
- 3. The written notice of cancellation, if sent by mail, is effective when deposited in the mail properly addressed with proper postage.
- 4. The written notice of cancellation need not take any particular form and, however expressed, it is effective if it shows that the student no longer wishes to be bound by the Enrollment Agreement.
- 5. If the Enrollment Agreement is cancelled, the School will refund the student any money paid, less \$75.00 nonrefundable registration within 45 days after the notice of cancellation is received.



SCHOOL PERFORMANCE FACT SHEET CALENDAR YEARS 2016 & 2017

SURGICAL TECHNICIAN – 54 WEEKS

On-Time Completion Rates (Graduation Rates)

Includes data for the two calendar years prior to reporting.

Calendar	Number of Students	Students	Number of On-	On-Time
Year	Who Began the	Available for	Time	Completion Rate
	Program	Graduation	Graduates	
2017	87	87	39	45%
2018	25	25	19	76%

Student's Initials: _____ Date: _____

Initial only after you have had sufficient time to read and understand the information.

Students Completing Within 150% of the Published Program Length

Calendar Year	Number of Students Who Began the Program	Students Available for Graduation	150% Graduates	150% Completion Rate
2017	87	87	62	71%
2018	25	25	25	100%

Student's Initials: _____ Date: _____



Job Placement Rates (includes data for the two calendar years prior to reporting)

Calendar Year	Number of Students Who Began the Program	Number of Graduates	Graduates Available for Employment	Graduates Employed in the Field	Placement Rate % Employed in the Field
2017	87	62	62	46	74%
2018	25	25	24	20	83%

Gainfully Employed Categories (includes data for the two calendar years prior to reporting)

Part-Time vs. Full-Time Employment

Calendar Year	Graduate Employed in the Field 20-29 Hours Per Week	Graduates Employed in the Field at Least 30 Hours Per Week	Total Graduates Employed in the Field
2017	0	46	46
2018	0	20	20

Single Position vs. Concurrent Aggregated Position

Calendar Year	Graduate Employed in the Field 20-29 Hours Per Week	Graduates Employed in the Field at Least 30 Hours Per Week	Total Graduates Employed in the Field
2017	0	46	46
2018	0	20	20

Self-Employed / Freelance Positions

Calendar	Graduates Employed who are Self	Total Graduates Employed in the
Year	Employed or Working Freelance	Field
2017	0	46
2018	0	20



Institutional Employment

Calendar Year	Graduates Employed in the Field who are Employed by the Institution, an Employer Owned by the Institution, or an Epmployer who Shares Ownership with the Institution	Total Graduates Employed in the Field
2017	1	46
2018	0	20

Student's Initials: _____ Date: _____

Initial only after you have had sufficient time to read and understand the information.

License Examination Passage Rates (includes data for the two calendar years prior to reporting)

Graduates from the <u>Surgical Technician</u> program do not need to pass a state licensing examination in order to work in the field.

Calendar Year	Number of Graduates in Caldendar Year	Number of Graduates Taking Exam	Number Who Passed First Available Exam	Number Who Failed First Available Exam	Passage Rate
2017	N/A	N/A	N/A	N/A	N/A
2018	N/A	N/A	N/A	N/A	N/A

Student's Initials: _____ Date: _____



Salary and Wage Information (includes data for the two calendar years prior to reporting)

Calendar Year	Graduates Available for	Graduates Employed	\$20,001 -	\$35,001 -	\$40,001 -	\$45,001 -	No Salary Information
	Employment	in Field	\$25,000	\$40,000	\$45,000	\$50,000	Reported
2017	62	46	0	0	0	0	0
2018	24	20	0	0	0	0	0

A list of sources used to substantiate salary disclosures is available from the school. <u>To obtain a list please visit the</u> <u>Student and Employee Services Department for additional information.</u>

Student's Initials: _____ Date: _____

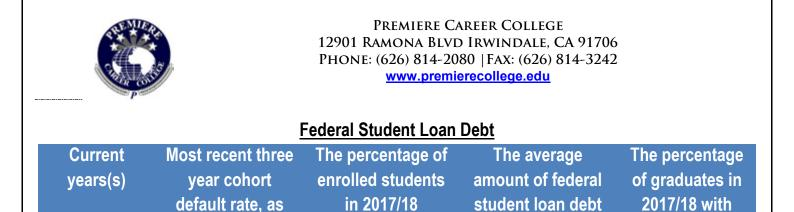
Initial only after you have had sufficient time to read and understand the information.

Cost of Educational Program

Total charges for the program for students completing on-time in **2017**: \$23,255.00. Additional charges may be incurred if the program is not completed on-time.

Total charges for the program for students completing on-time in **2018**: \$23,255.00. Additional charges may be incurred if the program is not completed on-time.

Student's Initials: _____ Date: _____



receiving federal

student loans to

pay for this

program.

94%

100%

of 2017/18

graduates who

took out federal

student loans at

this institution.

\$13,306.00

\$ 13.353.00

¹ The percentage of students who defaulted or	n their federal student loans	s is called the Cohort Defau	It Rate (CDR). It shows
the percentage of this school's students who w	ere more than 270 days (9	months) behind on their fed	eral student loans within
three years of when the first payment was due	. This is the most recent (DR reported by the U.S. Do	epartment of Education.

Student's Initials: _____ Date: _____

reported by the

United State

Department of

Education.¹

4.0%

4.5%

Initial only after you have had sufficient time to read and understand the information.

This fact sheet is filed with the Bureau for Private Postsecondary Education. Regardless of any information you may have relating to completion rates, placement rates, starting salaries, or license exam passage rates, this fact sheet contains the information as calculated pursuant to state law.

Any questions a student may have regarding this fact sheet that have not been satisfactorily answered by the institution may be directed to the Bureau for Private Postsecondary Education at 2535 Capitol Oaks Drive, Suite 400, Sacramento, CA 95833, www.bppe.ca.gov, toll-free telephone number (888) 370-7589 or by fax (916) 263-1897.

Student Name - Print

2017

2018

Student Signature

Date

School Official

Date

Published : November 27, 2019 Revised: April 6, 2020 Page 5 of 8

federal student

loans as

calculated by the

institution.

97%

100%



Definitions

- "Number of Students Who Began the Program" means the number of students who began a program who were scheduled to complete the program within 100% of the published program length within the reporting calendar year and excludes all students who cancelled during the cancellation period.
- "Students Available for Graduation" is the number of students who began the program minus the number of students who have died, been incarcerated, or been called to active military duty.
- "Number of On-time Graduates" is the number of students who completed the program within 100% of the published program length within the reporting calendar year.
- "On-time Completion Rate" is the number of on-time graduates divided by the number of students available for graduation.
- "150% Graduates" is the number of students who completed the program within 150% of the program length (includes on-time graduates).
- "150% Completion Rate" is the number of students who completed the program in the reported calendar year within 150% of the published program length, including on-time graduates, divided by the number of students available for graduation.
- "Graduates Available for Employment" means the number of graduates minus the number of graduates unavailable for employment.
- "Graduates Unavailable for Employment" means the graduates who, after graduation, die, become incarcerated, are called to active military duty, are international students that leave the United States or do not have a visa allowing employment in the United States, or are continuing their education in an accredited or bureau-approved postsecondary institution.
- "Graduates Employed in the Field" means graduates who beginning within six months after a student completes the
 applicable educational program are gainfully employed, whose employment has been reported, and for whom the
 institution has documented verification of employment. For occupations for which the state requires passing an
 examination, the six months period begins after the announcement of the examination results for the first examination
 available after a student completes an applicable educational program.
- "Placement Rate Employed in the Field" is calculated by dividing the number of graduates gainfully employed in the field by the number of graduates available for employment.
- "Number of Graduates Taking Exam" is the number of graduates who took the first available exam in the reported calendar year.
- "First Available Exam Date" is the date for the first available exam after a student completed a program.
- "Passage Rate" is calculated by dividing the number of graduates who passed the exam by the number of graduates who took the reported licensing exam.
- "Number Who Passed First Available Exam" is the number of graduates who took and passed the first available licensing exam after completing the program.
- "Salary" is as reported by graduate or graduate's employer.



• "No Salary Information Reported" is the number of graduates for whom, after making reasonable attempts, the school was not able to obtain salary information.



STUDENT'S RIGHT TO CANCEL

- You have the right to cancel your agreement for a program of instruction, without any penalty or obligations, through attendance at the first class session or the seventh calendar day after enrollment (______ to _____), whichever is later. After the end of the cancellation period (______ to _____), you also have the right to stop school at any time; and you have the right to receive a pro-rata refund if you have completed 60 percent or less of the scheduled hours in the current payment period in your program through the last day of attendance.
- Cancellation may occur when the student provides a written notice of cancellation at the following address: PREMIERE CAREER COLLEGE 12901 Ramona Blvd., Irwindale, CA 91706. This can be done by mail or by hand delivery.
- 3. The written notice of cancellation, if sent by mail, is effective when deposited in the mail properly addressed with proper postage.
- 4. The written notice of cancellation need not take any particular form and, however expressed, it is effective if it shows that the student no longer wishes to be bound by the Enrollment Agreement.
- 5. If the Enrollment Agreement is cancelled, the School will refund the student any money paid, less \$75.00 nonrefundable registration within 45 days after the notice of cancellation is received.



SCHOOL PERFORMANCE FACT SHEET CALENDAR YEARS 2017 & 2018

VOCATIONAL NURSING - 60 WEEKS

On-Time Completion Rates (Graduation Rates)

Includes data for the two calendar years prior to reporting.

Calendar Year	Number of Students Who Began the Program	Students Available for Graduation	Number of On- Time Graduates	On-Time Completion Rate
2017	122	122	90	74%
2018	84	84	63	75%

Student's Initials: _____ Date: _____

Initial only after you have had sufficient time to read and understand the information.

Students Completing Within 150% of the Published Program Length

Calendar Year	Number of Students Who Began the Program	Students Available for Graduation	150% Graduates	150% Completion Rate
2017	122	122	96	79%
2018	84	84	84	100%

Student's Initials: _____ Date: _____



Job Placement Rates (includes data for the two calendar years prior to reporting)

Calendar Year	Number of Students Who Began the Program	Number of Graduates	Graduates Available for Employment	Graduates Employed in the Field	Placement Rate % Employed in the Field
2017	122	96	26	26	100%
2018	84	84	44	44	100%

To obtain a list of employment positions determined to be within the field for which a student received education and training for the calculation of job placement rates, please refer to the California Employement Development Development website at: http://www.labormarketinfo.edd.ca.gov/occguides/Search.aspx

Gainfully Employed Categories (includes data for the two calendar years prior to reporting)

Part-Time vs. Full-Time Employment

Calendar Year	Graduate Employed in the Field 20-29 Hours Per Week	Graduates Employed in the Field at Least 30 Hours Per Week	Total Graduates Employed in the Field
2017	0	26	26
2018	0	44	44

Single Position vs. Concurrent Aggregated Position

Calendar Year	Graduate Employed in the Field 20-29 Hours Per Week	Graduates Employed in the Field at Least 30 Hours Per Week	Total Graduates Employed in the Field
2017	0	26	26
2018	0	44	44



Self-Employed / Freelance Positions

Calendar Year	Graduates Employed who are Self Employed or Working Freelance	Total Graduates Employed in the Field
2017	0	26
2018	0	44

Institutional Employment

Calendar Year	Graduates Employed in the Field who are Employed by the Institution, an Employer Owned by the Institution, or an Epmployer who Shares Ownership with the Institution	Total Graduates Employed in the Field
2017	1	26
2018	0	44

Student's Initials: _____ Date: _____

Initial only after you have had sufficient time to read and understand the information.

License Examination Passage Rates (includes data for the two calendar years prior to reporting)

Calendar	Number of	Number of	Number Who	Number Who	Passage
Year	Graduates in	Graduates	Passed First	Failed First	Rate
	Caldendar Year	Taking Exam	Available	Available	
			F	F	
			Exam	Exam	
2017	182	42	Exam 26	Exam 16	62%

Student's Initials: _____ Date: _____



Salary and Wage Information (includes data for the two calendar years prior to reporting)

Calendar Year	Graduates Available for	Graduates	\$20,001	\$35,001	\$40,001	\$45,001	No Salary Information
Tear	Employment	Employed in Field	- \$25,000	- \$40,000	- \$45,000	- \$50,000	Reported
2017	26	26	0	0	0	0	0
2018	44	44	0	0	0	0	0

A list of sources used to substantiate salary disclosures is available from the school. <u>To obtain a list please visit the</u> <u>Student and Employee Services Department for additional information.</u>

Student's Initials: _____ Date: _____

Initial only after you have had sufficient time to read and understand the information.

Cost of Educational Program

Total charges for the program for students completing on-time in **2017**: \$32,590.00. Additional charges may be incurred if the program is not completed on-time.

Total charges for the program for students completing on-time in **2018**: \$32,590.00. Additional charges may be incurred if the program is not completed on-time.

Student's Initials: _____ Date: _____



Federal Student Loan Debt

Current year(s)	Most recent three year cohort default rate, as reported by the United State Department of Education. ¹	The percentage of enrolled students in 2017/18 receiving federal student loans to pay for this program.	The average amount of federal student loan debt of 2017/18 graduates who took out federal student loans at this institution.	The percentage of graduates in 2017/18 with federal student loans as calculated by the institution.
2017	4.0%	98%	\$18,712.00	100%
2018	4.5%	100%	\$ 18,751.00	100%

¹The percentage of students who defaulted on their federal student loans is called the Cohort Default Rate (CDR). It shows the percentage of this school's students who were more than 270 days (9 months) behind on their federal student loans within three years of when the first payment was due. This is the most recent CDR reported by the U.S. Department of Education.

Student's Initials: _____ Date: _____

Initial only after you have had sufficient time to read and understand the information.

This fact sheet is filed with the Bureau for Private Postsecondary Education. Regardless of any information you may have relating to completion rates, placement rates, starting salaries, or license exam passage rates, this fact sheet contains the information as calculated pursuant to state law.

Any questions a student may have regarding this fact sheet that have not been satisfactorily answered by the institution may be directed to the Bureau for Private Postsecondary Education at 2535 Capitol Oaks Drive, Suite 400, Sacramento, CA 95833, www.bppe.ca.gov, toll-free telephone number (888) 370-7589 or by fax (916) 263-1897.

Student Name - Print

Student Signature

Date

School Official

Date

Published : November 27, 2019 Revised: March 26, 2020 Page 5 of 8



Definitions

- "Number of Students Who Began the Program" means the number of students who began a program who were scheduled to complete the program within 100% of the published program length within the reporting calendar year and excludes all students who cancelled during the cancellation period.
- "Students Available for Graduation" is the number of students who began the program minus the number of students who have died, been incarcerated, or been called to active military duty.
- "Number of On-time Graduates" is the number of students who completed the program within 100% of the published program length within the reporting calendar year.
- "On-time Completion Rate" is the number of on-time graduates divided by the number of students available for graduation.
- "150% Graduates" is the number of students who completed the program within 150% of the program length (includes on-time graduates).
- "150% Completion Rate" is the number of students who completed the program in the reported calendar year within 150% of the published program length, including on-time graduates, divided by the number of students available for graduation.
- "Graduates Available for Employment" means the number of graduates minus the number of graduates unavailable for employment.
- "Graduates Unavailable for Employment" means the graduates who, after graduation, die, become incarcerated, are called to active military duty, are international students that leave the United States or do not have a visa allowing employment in the United States, or are continuing their education in an accredited or bureau-approved postsecondary institution.
- "Graduates Employed in the Field" means graduates who beginning within six months after a student completes the
 applicable educational program are gainfully employed, whose employment has been reported, and for whom the
 institution has documented verification of employment. For occupations for which the state requires passing an
 examination, the six months period begins after the announcement of the examination results for the first examination
 available after a student completes an applicable educational program.
- "Placement Rate Employed in the Field" is calculated by dividing the number of graduates gainfully employed in the field by the number of graduates available for employment.
- "Number of Graduates Taking Exam" is the number of graduates who took the first available exam in the reported calendar year.
- "First Available Exam Date" is the date for the first available exam after a student completed a program.
- "Passage Rate" is calculated by dividing the number of graduates who passed the exam by the number of graduates who took the reported licensing exam.
- "Number Who Passed First Available Exam" is the number of graduates who took and passed the first available licensing exam after completing the program.
- "Salary" is as reported by graduate or graduate's employer.



• "No Salary Information Reported" is the number of graduates for whom, after making reasonable attempts, the school was not able to obtain salary information.



STUDENT'S RIGHT TO CANCEL

- You have the right to cancel your agreement for a program of instruction, without any penalty or obligations, through attendance at the first class session or the seventh calendar day after enrollment (______ to _____), whichever is later. After the end of the cancellation period (______ to _____), you also have the right to stop school at any time; and you have the right to receive a pro-rata refund if you have completed 60 percent or less of the scheduled hours in the current payment period in your program through the last day of attendance.
- Cancellation may occur when the student provides a written notice of cancellation at the following address: PREMIERE CAREER COLLEGE 12901 Ramona Blvd., Irwindale, CA 91706. This can be done by mail or by hand delivery.
- 3. The written notice of cancellation, if sent by mail, is effective when deposited in the mail properly addressed with proper postage.
- 4. The written notice of cancellation need not take any particular form and, however expressed, it is effective if it shows that the student no longer wishes to be bound by the Enrollment Agreement.
- 5. If the Enrollment Agreement is cancelled, the School will refund the student any money paid, less \$75.00 nonrefundable registration within 45 days after the notice of cancellation is received.